QUARTERLY STATEMENT

OF THE

UnitedHealthcare of Kentucky, Ltd.

TO THE

Insurance Department

OF THE

STATE OF

Indiana

FOR THE QUARTER ENDED JUNE 30, 2019

HEALTH

2019

QUARTERLY STATEMENT

OF THE

UnitedHealthcare of Kentucky, Ltd.

TO THE

Insurance Department

OF THE

STATE OF

Kentucky

FOR THE QUARTER ENDED JUNE 30, 2019

HEALTH

2019



HEALTH QUARTERLY STATEMENT

AS OF JUNE 30, 2019 OF THE CONDITION AND AFFAIRS OF THE

UnitedHealthcare of Kentucky, Ltd.

NA	-	707 0707	NAIC Company Co	ode 96644 Employe	er's ID Number	62-1240316
Organized under the Laws of		urrent) (Prior) Kentucky		, State of Domicile or Port	of Entry	КҮ
Country of Domicile			United States	of America		
Licensed as business type:			Health Maintenand	ce Organization	Y	
Is HMO Federally Qualified?	Yes[] No[X]				
Incorporated/Organized	05	5/01/1985		Commenced Business		05/01/1986
Statutory Home Office	230 Lexington Gree		, KY002-1000 ,	2	Lexington, KY,	
Main Administrative Office	(Str	eet and Number)			y or Town, State, Cor	untry and Zip Code)
Main Administrative Office		230 Le:	xington Green Circle (Street and	, Suite 400, KY002-1000 Number)	77	
(City or	Lexington, KY, US Town, State, Country				859-825-6	
Mail Address					(Area Code) (Telep	PROTOS DE 2019-2019 (1990) (19
ividii Address		Lane, MN006-W50 mber or P.O. Box)	,	(City	Minnetonka, MN or Town, State, Co.	
Primary Location of Books and	d Records		9800 Health Care La			•
	Minnetonka, MN, US		(Street and		050.000	1000
(City or	Town, State, Country		·	****	952-936-1 (Area Code) (Telep	
Internet Website Address			www.uh	c.com		
Statutory Statement Contact		Mike E. Koe	epke	20	+1/952	2) 979-6149
		(Name)		· · · · · · · · · · · · · · · · · · ·	(Area Code) (T	elephone Number)
	michael_e_koepke@ (E-mail Addres				952-931-4 (FAX Num	
			OFFICE	ERS		
President, Chief Executive Officer	ſ	Daniel Krajnovich		Chief Financial Officer		Debarah Janu Frantsk
Secretary _		David Keith Hill				Deborah Jean English Peter Marshall Gill
			OTHE	ER		
Steven Marc Bursteil Amy Lynn Johnston Little			Nyle Brent Cottingto	on, Vice President	Richard	Gordon Dunlop, Vice President
	nt Programs		ather Anastasia Lan	g, Assistant Secretary	Jessica	Leigh Zuba, Assistant Secretary
			DIRECTORS OF	RTRUSTEES		
St						
State of		State of	7/1/40	v 5		Ti
County of		County		-	State of County of	Boon
				1880	55%	
related exhibits, schedules and reporting entity as of the report Statement Instructions and Acc not related to accounting practi	e absolute property of t explanations therein co- ing period stated above ounting Practices and I ces and procedures, acc d corresponding electro	the said reporting entity intained, annexed or read, and of its income an exception of the best of the	ty, free and clear from eferred to, is a full and id deductions there from cept to the extent that: their information, know AIC, when required, the	any liens or claims thereon, e true statement of all the asse m for the period ended, and h (1) state law may differ; or, (wledge and belief, respectivel at is an exact copy (except for	except as herein stated, ts and liabilities and of ave been completed in 2) that state rules or re	reporting period stated above, all of the and that this statement, together with the condition and affairs of the said accordance with the NAIC Annual gulations require differences in reporting cope of this attestation by the described is due to electronic filing) of the enclosed
		2	Daniel	ex. Gref		sharsh & Engl
Nyle Brent Cottir	ngton		David Ke	eith Hill		Deborah Jean English
Vice Presider	nt		Secre	tary		Chief Financial Officer
Subscribed and sworn to before	me this	Sub	scribed and sworn to b	efore me this	Ç.,L.,	ribed and sworn to before me this
day of		Ma	day of	a. Is this an original b. If no,	SUSAN R. HILANI Boone County My Commission Exp April 20, 2023 I filing?	ay of July 2019 HALLIN 20, 2023 Yes [X] No []
					ges attached	
					-	100 CH 10

MARGARITA GORDILLO Official Seal Notary Public - State of Illinois My Commission Expires Mar 30, 2023

ASSETS

	7.0	SEIS		1	
		1 Assets	Current Statement Date 2 Nonadmitted Assets	3 Net Admitted Assets	4 December 31 Prior Year Net Admitted Assets
1	Bonds			16,117,410	
		10, 117, 410			10,002,000
۷.	2.1 Preferred stocks	0	0	0	0
	2.2 Common stocks			0	0
3.	Mortgage loans on real estate:				
0.	3.1 First liens	0	0	0	0
		0		0	0
4	Real estate:				
••	4.1 Properties occupied by the company (less \$				
	encumbrances)	0	0	0	0
	4.2 Properties held for the production of income (less				0
		0	0	0	0
	4.3 Properties held for sale (less \$0	0	0	0	0
_	encumbrances)	0	0	0	0
5.	Cash (\$48,215), cash equivalents				
	(\$24,154,875) and short-term				
	investments (\$0)			24,203,090	
	Contract loans (including \$			0	_
	Derivatives				0
8.	Other invested assets				0
9.	Receivables for securities			645	584
10.	Securities lending reinvested collateral assets			0	0
11.	Aggregate write-ins for invested assets				0
12.	Subtotals, cash and invested assets (Lines 1 to 11)	40,321,145	0	40,321,145	37,812,546
13.	Title plants less \$0 charged off (for Title insurers				
	only)			0	
14.	Investment income due and accrued	155,826	0	155,826	147,585
15.	Premiums and considerations:				
	15.1 Uncollected premiums and agents' balances in the course of collection	990,467	99,232	891,235	1,543,145
	15.2 Deferred premiums, agents' balances and installments booked but				
	deferred and not yet due (including \$0				
	earned but unbilled premiums)	0	0	0	0
	15.3 Accrued retrospective premiums (\$0) and				
	contracts subject to redetermination (\$35,618)	35,618	0	35,618	29
16.	Reinsurance:				
	16.1 Amounts recoverable from reinsurers				4,490
	16.2 Funds held by or deposited with reinsured companies			0	0
	16.3 Other amounts receivable under reinsurance contracts				0
17.	Amounts receivable relating to uninsured plans	2,346		,	0
18.1	Current federal and foreign income tax recoverable and interest thereon	403,750			202,956
18.2	Net deferred tax asset	351,653		, , , , , , , , , , , , , , , , , , ,	243,558
19.	Guaranty funds receivable or on deposit			0	0
20.	Electronic data processing equipment and software	0	0	0	0
21.	Furniture and equipment, including health care delivery assets				
	(\$				
22.	Net adjustment in assets and liabilities due to foreign exchange rates				0
23.	Receivables from parent, subsidiaries and affiliates			708 , 168	
24.	Health care (\$4,851,770) and other amounts receivable			4,851,770	3,962,468
25.	Aggregate write-ins for other than invested assets	132,945	6,679	126,266	293,207
26.	Total assets excluding Separate Accounts, Segregated Accounts and Protected Cell Accounts (Lines 12 to 25)	49,066,643	1,218,866	47,847,777	44,209,984
27.	From Separate Accounts, Segregated Accounts and Protected Cell Accounts	0	0	0	0
28.	Total (Lines 26 and 27)	49,066,643	1,218,866	47,847,777	44,209,984
	DETAILS OF WRITE-INS				
1101.					
1102.					
1103.					
1198.	Summary of remaining write-ins for Line 11 from overflow page	0	0	0	0
1199.	Totals (Lines 1101 through 1103 plus 1198)(Line 11 above)	0		0	0
2501.	State Income Tax Recoverable	126,266	0	126,266	293,207
2502.	Prepaid Expenses	6,679	6,679	0	0
2503.	1.00	•			
2598.	Summary of remaining write-ins for Line 25 from overflow page	0	0	0	0
			6,679	1	

LIABILITIES, CAPITAL AND SURPLUS

	LIABILITIES, CAP		Current Period		Prior Year
		1	2	_ 3	4
		Covered	Uncovered	Total	Total
1.	Claims unpaid (less \$0 reinsurance ceded)		0		
2.	Accrued medical incentive pool and bonus amounts				10,312
3.	Unpaid claims adjustment expenses	84,276	0	84,276	81,059
4.	Aggregate health policy reserves, including the liability of				
	\$485,032 for medical loss ratio rebate per the Public				
	Health Service Act		0	4,782,484	2,493,444
5.	Aggregate life policy reserves				0
6.	Property/casualty unearned premium reserve	0	0	0	0
7.	Aggregate health claim reserves	20,453	0	20,453	0
8.	Premiums received in advance	1,791,999	0	1,791,999	2,755,967
9.	General expenses due or accrued	1,235,042	0	1,235,042	2,044,637
10.1	Current federal and foreign income tax payable and interest thereon				
	(including \$0 on realized gains (losses))	0	0	0	0
10.2	Net deferred tax liability			0	0
11.	Ceded reinsurance premiums payable				
12.	Amounts withheld or retained for the account of others				
13.	Remittances and items not allocated			84	0,0 رع
	Borrowed money (including \$0 current) and	04		04	0
14.	,				
	interest thereon \$0 (including	0	0	0	0
	\$0 current)				0
15.	Amounts due to parent, subsidiaries and affiliates				775,387
16.	Derivatives				0
17.	Payable for securities				0
18.	Payable for securities lending	0	0	0	0
19.	Funds held under reinsurance treaties (with \$0				
	authorized reinsurers, \$0 unauthorized				
	reinsurers and \$0 certified reinsurers)	0	0	0	0
20.	Reinsurance in unauthorized and certified (\$0)				
	companies	0	0	0	0
21.	Net adjustments in assets and liabilities due to foreign exchange rates		0	0	0
22.	Liability for amounts held under uninsured plans			0	0
23.	Aggregate write-ins for other liabilities (including \$0				
	current)	0	0	0	0
24	Total liabilities (Lines 1 to 23)				
25.	Aggregate write-ins for special surplus funds				0
26.	Common capital stock		XXX		0
27.	Preferred capital stock				0
	Gross paid in and contributed surplus				6.093.427
28.	Surplus notes				0,093,427
29.					
30.	Aggregate write-ins for other than special surplus funds			0	0
31.	Unassigned funds (surplus)	XXX	XXX	15,550,022	12, /61, 425
32.	Less treasury stock, at cost:				
	32.10 shares common (value included in Line 26				
	\$0)	XXX	XXX	0	0
	32.20 shares preferred (value included in Line 27				
	\$0)				0
33.	Total capital and surplus (Lines 25 to 31 minus Line 32)	XXX	XXX	23,409,874	18,854,852
34.	Total liabilities, capital and surplus (Lines 24 and 33)	XXX	XXX	47,847,777	44,209,984
	DETAILS OF WRITE-INS				
2301.					
2302.					
2303.					
2398.	Summary of remaining write-ins for Line 23 from overflow page			0	n
2399.	Totals (Lines 2301 through 2303 plus 2398)(Line 23 above)	0	0	0	0
1	Section 9010 ACA Subsequent Fee Year Assessment	_	_	ŭ	_
2501.					0
2502.					
2503.					
2598.	Summary of remaining write-ins for Line 25 from overflow page				
2599.	Totals (Lines 2501 through 2503 plus 2598)(Line 25 above)	XXX	XXX	1,766,425	0
3001.		XXX	xxx		
3002.		xxx	xxx		
3003.		XXX			
3098.	Summary of remaining write-ins for Line 30 from overflow page	xxx		0	0
	,				

STATEMENT OF REVENUE AND EXPENSES

		Current Year To Date		Prior Year To Date	Prior Year Ended December 31
		1 Uncovered	2 Total	3 Total	4 Total
1.	Member Months	XXX		173,116	364,605
2.	Net premium income (including \$0 non-health				
	premium income)	XXX	86,228,379	74,805,673	158,573,016
3.	Change in unearned premium reserves and reserve for rate credits	XXX	(497,359)	(3,362)	(4,079)
4.	Fee-for-service (net of \$0 medical expenses)	XXX	0	0	0
5.	Risk revenue			0	0
6.	Aggregate write-ins for other health care related revenues			0	0
7.	Aggregate write-ins for other non-health revenues			0	0
8.	Total revenues (Lines 2 to 7)	XXX	85,731,020	74,802,311	158,568,937
	Hospital and Medical:				
9.	Hospital/medical benefits				
10.	Other professional services			10,853	
11.	Outside referrals				0
12.	Emergency room and out-of-area				0
13.	Prescription drugs				
14.	Aggregate write-ins for other hospital and medical			0	
15.	Incentive pool, withhold adjustments and bonus amounts			7,252	,
16.	Subtotal (Lines 9 to 15)	0	67,459,915	55 , 199 , 944	128,290,265
	Less:	•	0.540		
17.	Net reinsurance recoveries		1		
18.	Total hospital and medical (Lines 16 minus 17)				
19.	Non-health claims (net)	0	0	0	0
20.	Claims adjustment expenses, including \$1,701,294 cost	0	2 241 167	0 050 605	C 000 FC4
04	containment expenses				
21. 22.	General administrative expenses	0	9,031,337	10,069,030 [.	18,961,731
22.	(including \$0 increase in reserves for life only)	0		0	(5,667)
23.	Total underwriting deductions (Lines 18 through 22)				153,315,893
24.	Net underwriting gain or (loss) (Lines 8 minus 23)				5,253,044
25.	Net investment income earned				712,763
26.	Net realized capital gains (losses) less capital gains tax of				712,700
20.	\$(1,915)	0	(7, 237)	(2,399)	(6,106)
27	Net investment gains (losses) (Lines 25 plus 26)			` ′ ′	706,657
28.	Net gain or (loss) from agents' or premium balances charged off [(amount	-			
	recovered \$229)				
	(amount charged off \$(6,635))]	0	(6,406)	(5,875)	(15,740)
29.	Aggregate write-ins for other income or expenses	0	0	0	(1,000)
30.	Net income or (loss) after capital gains tax and before all other federal				
	income taxes (Lines 24 plus 27 plus 28 plus 29)				5,942,961
31.	Federal and foreign income taxes incurred			1,833,835	
32.	Net income (loss) (Lines 30 minus 31)	XXX	5,154,408	4,519,061	4,221,820
	DETAILS OF WRITE-INS				
0601.		XXX			
0602.		XXX	-		
0603.					
0698.	Summary of remaining write-ins for Line 6 from overflow page	XXX	0	0	0
0699.	Totals (Lines 0601 through 0603 plus 0698)(Line 6 above)	XXX	0	0	0
0701.		XXX	ļ		
0702.		XXX			
0703.		XXX	-		
0798.	Summary of remaining write-ins for Line 7 from overflow page	XXX	0	0	0
0799.	Totals (Lines 0701 through 0703 plus 0798)(Line 7 above)	XXX	0	0	0
1401.					
1402.					
1403					
1498.	Summary of remaining write-ins for Line 14 from overflow page	0	0	0	0
1499.	Totals (Lines 1401 through 1403 plus 1498)(Line 14 above)	0	0	0	0
2901.	Fines and Penalties	0	0	0	(1,000)
2902.					
2903					
	Summary of remaining write-ins for Line 29 from overflow page	0	0	0	Ω
2998.					

STATEMENT OF REVENUE AND EXPENSES (Continued)

	STATEMENT OF REVENUE AND EX	PENSES (Continue	
		1 Current Year to Date	2 Prior Year to Date	3 Prior Year Ended December 31
		to Date	to Date	December 31
	CAPITAL AND SURPLUS ACCOUNT			
33.	Capital and surplus prior reporting year			
34.	Net income or (loss) from Line 32			
35.	Change in valuation basis of aggregate policy and claim reserves			
36.	Change in net unrealized capital gains (losses) less capital gains tax of \$0	0	0	0
37.	Change in net unrealized foreign exchange capital gain or (loss)	0	0	0
38.	Change in net deferred income tax	108,095	16,641	(36,867)
39.	Change in nonadmitted assets	(707,481)	(52,963)	247 , 172
40	Change in unauthorized and certified reinsurance	0	0	0
41.	Change in treasury stock	0	0	0
42.	Change in surplus notes	0	0	0
43.	Cumulative effect of changes in accounting principles			
44.	Capital Changes:			
	44.1 Paid in	0	0	0
	44.2 Transferred from surplus (Stock Dividend)			
	44.3 Transferred to surplus			
		0		U
45.	Surplus adjustments:			
	45.1 Paid in	0	0	0
	45.2 Transferred to capital (Stock Dividend)	0	0	0
	45.3 Transferred from capital	0	0	0
46.	Dividends to stockholders	0	0	0
47.	Aggregate write-ins for gains or (losses) in surplus	0	0	0
48.	Net change in capital & surplus (Lines 34 to 47)	4,555,022	4,482,739	4,432,125
49.	Capital and surplus end of reporting period (Line 33 plus 48)	23,409,874	18,905,466	18,854,852
	DETAILS OF WRITE-INS			
4701.				
4702.				
4703.				
4798.	Summary of remaining write-ins for Line 47 from overflow page	0	n	
4799.	Totals (Lines 4701 through 4703 plus 4798)(Line 47 above)	0	0	0
T133.	ויטנמוט נבוווכט דויט ו נווויטעקוו דויטט פועט דויסט (נבוווכ דוי מטטעכן	U	U	U

CASH FLOW

	CASH FLOW			
		1 Current Year To Date	2 Prior Year To Date	3 Prior Year Ended December 31
	Cash from Operations			
1.	Premiums collected net of reinsurance	87,613,292	75,540,911	156,858,469
2.	Net investment income	549,321	389,410	893, 111
3.	Miscellaneous income	0	0	0
4.	Total (Lines 1 to 3)	88,162,613	75,930,321	157,751,580
5.	Benefit and loss related payments	69,651,490	53,324,068	123,390,262
6.	Net transfers to Separate Accounts, Segregated Accounts and Protected Cell Accounts	0	0	0
7.	Commissions, expenses paid and aggregate write-ins for deductions	12,920,281	11,270,013	24,526,955
8.	Dividends paid to policyholders	0	0	0
9.	Federal and foreign income taxes paid (recovered) net of \$0 tax on capital gains (losses)	1,507,043	587,276	1,385,146
10.	Total (Lines 5 through 9)	84,078,814	65,181,357	149,302,363
11.	Net cash from operations (Line 4 minus Line 10)	4,083,799	10,748,964	8,449,217
40	Cash from Investments			
12.	Proceeds from investments sold, matured or repaid:	4 004 040	4 045 400	0.040.450
	12.1 Bonds			
	12.2 Stocks			
	12.3 Mortgage loans			0
	12.5 Other invested assets			
		0	0	0
	12.7 Miscellaneous proceeds		_	2.042.452
10	Cost of investments acquired (long-term only):	1,001,042	1,313,406	3,042,433
13.	13.1 Bonds	2 000 474	1 540 101	2 200 725
	13.2 Stocks			
	13.3 Mortgage loans			
	13.4 Real estate		0	0
	13.5 Other invested assets		0	0
	13.6 Miscellaneous applications	61	502,291	356
	13.7 Total investments acquired (Lines 13.1 to 13.6)	2.088.535	2,044,422	3,399,091
14.	Net increase (or decrease) in contract loans and premium notes	0	0	0,000,001
15.	Net cash from investments (Line 12.8 minus Line 13.7 and Line 14)	(406,693)	(729,016)	(356,638)
15.	Net cash non investments (Line 12.0 minus Line 13.7 and Line 14)	(400,033)	(729,010)	(000,000)
16.	Cash from Financing and Miscellaneous Sources Cash provided (applied):			
	,	0	0	0
	16.2 Capital and paid in surplus, less treasury stock			0
	16.3 Borrowed funds		0	0
	16.4 Net deposits on deposit-type contracts and other insurance liabilities			0
	16.5 Dividends to stockholders			
	16.6 Other cash provided (applied)	(1,483,472)	191,475	1,742,048
17.		(1,483,472)	191,475	1,742,048
	RECONCILIATION OF CASH, CASH EQUIVALENTS AND SHORT-TERM INVESTMENTS			
18.	Net change in cash, cash equivalents and short-term investments (Line 11, plus Lines 15 and 17)	2,193,634	10,211,423	9,834,627
19.	Cash, cash equivalents and short-term investments:			
	19.1 Beginning of year	22,009,456	12 , 174 , 829	12,174,829
	19.2 End of period (Line 18 plus Line 19.1)	24,203,090	22,386,252	22,009,456

Note: Supplemental disclosures of cash flow information for non-cash transactions:		

EXHIBIT OF PREMIUMS, ENROLLMENT AND UTILIZATION

	1	Comprehe (Hospital &	ensive	4	5	6	7	8	9	10
	Total	2 Individual	3 Group	Medicare Supplement	Vision Only	Dental Only	Federal Employees Health Benefit Plan	Title XVIII Medicare	Title XIX Medicaid	Other
Total Members at end of:										
1. Prior Year	32,933	4	32,929	0	0	0	0	0	0	
2. First Quarter	31,349	4	30,909	0	0	0	0	436	0	
Second Quarter	30,781	3	30,098	0	0	0	0	680	0	
4. Third Quarter	0	0	0	0	0	0	0	0	0	
5. Current Year	0	0	0	0	0	0	0	0	0	
6. Current Year Member Months	191,607	22	188,721	0	0	0	0	2,864	0	
Total Member Ambulatory Encounters for Period:										
7 Physician	121,521	28	115,268	0	0	0	0	6,225	0	
8. Non-Physician	7,619	0	4,684	0	0	0	0	2,935	0	
9. Total	129,140	28	119,952	0	0	0	0	9,160	0	
10. Hospital Patient Days Incurred	3,031	0	2,427	0	0	0	0	604	0	
11. Number of Inpatient Admissions	758	0	656	0	0	0	0	102	0	
12. Health Premiums Written (a)	86,316,473	19,404	82,374,972	0	0	0	0	3,922,097	0	
13. Life Premiums Direct	0	0	0	0	0	0	0	0	0	
14. Property/Casualty Premiums Written	0	0	0	0	0	0	0	0	0	
15. Health Premiums Earned	85,819,114	19,404	82,380,611	0	0	0	0	3,419,099	0	
16. Property/Casualty Premiums Earned	0	0	0	0	0	0	0	0	0	
17. Amount Paid for Provision of Health Care Services	69,659,522	21,029	67,248,598	0	0	0	0	2,389,895	0	
18. Amount Incurred for Provision of Health Care Services	67,459,915	(1,732)	64,538,789	0	0	0	0	2,922,858	0	

CLAIMS UNPAID AND INCENTIVE POOL, WITHHOLD AND BONUS (Reported and Unreported)

	Aging Analysis of Unpaid Claims					
1	2	3	4	5	6	7
Account	1 - 30 Days	31 - 60 Days	61 - 90 Days	91 - 120 Days	Over 120 Days	Total
Claims Unpaid (Reported)						
0299999 Aggregate accounts not individually listed-uncovered	0	0	0	0	0	(
0399999 Aggregate accounts not individually listed-covered	5, 138, 975	7,264	2,600	20	6,925	5,155,78
0499999 Subtotals	5, 138, 975	7,264	2,600	20	6,925	5, 155, 78
0599999 Unreported claims and other claim reserves	<u> </u>					11,291,71
0699999 Total amounts withheld						20,46
0799999 Total claims unpaid						16,467,964
0899999 Accrued medical incentive pool and bonus amounts						41 036

~

._

UNDERWRITING AND INVESTMENT EXHIBIT

ANALYSIS OF CLAIMS UNPAID - PRIOR YEAR - NET OF REINSURANCE

ANALYSIS OF CLAIMS UNPAID - PRIOR					_	
	Claims		Liat		5	6
	Year to			rent Quarter		
	1	2	3	4		Estimated Object
			0			Estimated Claim
	On Claims Incurred Prior	On	On Claima Unnaid	On	Claims Incurred in	Reserve and Claim Liability
		On Claims Incurred	Claims Unpaid		Prior Years	
Line of Business	to January 1 of Current Year	During the Year	Dec. 31 of Prior Year	Claims Incurred During the Year	(Columns 1 + 3)	December 31 of Prior Year
Lifte of Business	Current Year	During the Year	of Prior Year	During the Year	(Colulliis 1 + 3)	Pilor fear
Comprehensive (hospital and medical)	12,052,617	55,211,717	709,850	14,874,674	12,762,467	17, 176, 850
O. Madiana Ounglamant	0	۸	0	0	^	Λ
2. Medicare Supplement	0	0			0	
3. Dental Only	0	0	0	0	0	0
,						
	0	•	0	0		^
4. Vision Only	0	0	0	0	0	0
5. Federal Employees Health Benefits Plan	0	0	0	0	0	0
o. Todala Elipojosa Talah Berialia Talah						
6. Title XVIII - Medicare	0	2,389,074	0	903,893	0	0
7 Title XIX - Medicaid	0	0	0	0	0	0
, medical						
	_		_	_	_	_
8. Other health	0	0	0	0	0	0
9. Health subtotal (Lines 1 to 8)	12,052,617	57.600.791	709.850	15,778,567	12,762,467	17, 176, 850
5. Today Subtract (Enco 1 to 0)	12,002,017					
10. Healthcare receivables (a)	502,579	5,077,319	0	384,828	502,579	4,422,827
11. Other non-health	0	n	n	n	n	n
11. Other normalization	0	0	U		0	
12. Medical incentive pools and bonus amounts	1,751	821	4, 189	36,847	5,940	10,312
42 Tatala // inco 0.40 (44.44)	11,551,789	52,524,293	714,039	15,430,586	12,265,828	12,764,335
13. Totals (Lines 9-10+11+12)	11,001,789	32,324,293	7 14,039	10,400,080	12,200,828	12,704,333

NOTES TO FINANCIAL STATEMENTS

1. SUMMARY OF SIGNIFICANT ACCOUNTING POLICIES AND GOING CONCERN

Effective January 1, 2019, UnitedHealthcare Kentucky, Ltd. (the "Partnership") began offering in the Medicare Advantage and Part D product.

A. Accounting Practices

The statutory basis financial statements of the Partnership are presented on the basis of accounting practices prescribed or permitted by the Commonwealth of Kentucky Department of Insurance (the "Department").

The Department recognizes only statutory accounting practices, prescribed or permitted by the Commonwealth of Kentucky, for determining and reporting the financial condition and results of operations of a health maintenance organization ("HMO"), for determining its solvency under Kentucky Insurance Law. The state prescribes the use of the National Association of Insurance Commissioners' ("NAIC") Accounting Practices and Procedures manual ("NAIC SAP") in effect for the accounting periods covered in the statutory basis financial statements.

No significant differences exist between the practices prescribed or permitted by the Commonwealth of Kentucky and those prescribed and permitted by the NAIC SAP which materially affect the statutory basis net income and partnership capital and surplus, as illustrated in the table below:

Net Income	SSAP#	F/S Page #	F/S Line #	June 30, 2019	December 31, 2018
(1) Partnership state basis (Page 4, Line 32, Columns 2 & 4) (2) State prescribed practices that are an increase/(decrease) from NAIC SAP: Not Applicable	XXX	xxx	XXX	\$ 5,154,408	\$ 4,221,820 -
(3) State permitted practices that are an increase/(decrease) from NAIC SAP: Not Applicable					
(4) NAIC SAP (1 - 2 - 3 = 4)	XXX	XXX	XXX	\$ 5,154,408	\$ 4,221,820
Capital and Surplus					
(5) Partnership state basis (Page 3, Line 33, Columns 3 & 4) (6) State prescribed practices that are an increase/(decrease) from NAIC SAP: Not Applicable	XXX	xxx	XXX	\$ 23,409,874	\$ 18,854,852 -
(7) State permitted practices that are an increase/(decrease) from NAIC SAP: Not Applicable					
(8) NAIC SAP (5 - 6 - 7 = 8)	XXX	XXX	XXX	\$ 23,409,874	\$ 18,854,852

B. Use of Estimates in the Preparation of the Statutory Basis Financial Statements

No significant change.

C. Accounting Policy

(1-5) No significant change.

(6) U.S. government and agency securities and corporate debt securities include loan-backed securities (mortgage-backed securities and asset-backed securities), which are valued using the retrospective adjustment methodology. Prepayment assumptions for the determination of the book/adjusted carrying value, commonly referred to as amortized cost, of loan-backed securities are based on a three-month constant prepayment rate history obtained from external data source vendors. The Partnership's investment policy limits investments in nonagency residential mortgage-backed securities, including home equity and sub-prime mortgages, to 10% of total cash and invested assets. Total combined investments in mortgage-backed securities and asset-backed securities cannot exceed more than 30% of total cash and invested assets.

(7–13) No significant change.

D. Going Concern

The Partnership has the ability and will continue to operate for a period of time sufficient to carry out its commitments, obligations and business objectives.

2. ACCOUNTING CHANGES AND CORRECTION OF ERRORS

No significant change.

3. BUSINESS COMBINATIONS AND GOODWILL

A-D. No significant change.

4. DISCONTINUED OPERATIONS

A. Discontinued Operation Disposed of or Classified as Held for Sale

(1-4) No significant change.

- B. Change in Plan of Sale of Discontinued Operations Not applicable.
- C. Nature of any Significant Continuing Involvement with Discontinued Operations after Disposal Not applicable.
- D. Equity Interest Retained in the Discontinued Operation after Disposal Not applicable.

5. INVESTMENTS AND OTHER INVESTED ASSETS

A. Mortgage Loans, including Mezzanine Real Estate Loans

No significant change.

B. Debt Restructuring

No significant change.

C. Reverse Mortgages

No significant change.

D. Loan-Backed Securities

- (1) U.S. government and agency securities and corporate debt securities include loan-backed securities (mortgage-backed securities and asset-backed securities), which are valued using the retrospective adjustment methodology. Prepayment assumptions for the determination of the book/adjusted carrying value, commonly referred to as amortized cost, of loan-backed securities are based on a three-month constant prepayment rate history obtained from external data source vendors.
- (2) The Partnership did not recognize any other-than-temporary impairments ("OTTIs") on loan-backed securities as of June 30, 2019.
- (3) The Partnership did not have any loan-backed securities with an OTTI to report by CUSIP as of June 30, 2019.
- (4) The following table illustrates the fair value, gross unrecognized unrealized losses, and length of time that the loan-backed securities have been in a continuous unrecognized unrealized loss position as of June 30, 2019 and December 31, 2018:

	Ju	ne 30, 2019
The aggregate amount of unrealized losses: 1. Less than 12 months 2. 12 Months or longer	\$	12 48,272
The aggregate related fair value of securities with unrealized losses: 1. Less than 12 months 2. 12 Months or longer		37,988 2,270,390
The aggregate amount of unrealized losses:	Dece	mber 31, 2018
Less than 12 months 2. 12 Months or longer	\$	1,825 120,318

- (5) The Partnership believes that it will collect all principal and interest due on all investments that have an amortized cost in excess of fair value. The unrecognized unrealized losses as of June 30, 2019 were primarily caused by interest rate increases and not by unfavorable changes in the credit ratings associated with these securities.
- E. Dollar Repurchase Agreements and/or Securities Lending Transactions Not applicable.
- F. Repurchase Agreements Transactions Accounted for as Secured Borrowing Not applicable.
- G. Reverse Repurchase Agreements Transactions Accounted for as Secured Borrowing Not applicable.
- H. Repurchase Agreements Transactions Accounted for as a Sale Not applicable.
- I. Reverse Repurchase Agreements Transactions Accounted for as a Sale Not applicable.
- J. Real Estate Not applicable.
- K. Low-Income Housing Tax Credits Not applicable.
- L. Restricted Assets

No significant change.

- M. Working Capital Finance Investments Not applicable.
- N. Offsetting and Netting of Assets and Liabilities

The Partnership does not have any offsetting or netting of assets and liabilities as it relates to derivatives, repurchase and reverse repurchase agreements, and securities borrowing and securities lending activities.

O. Structured Notes

The Partnership does not have any structured notes.

P. 5GI Securities

The Partnership does not have any investments with an NAIC designation of 5GI as of June 30, 2019 and December 31, 2018.

- Q. Short Sales Not applicable.
- R. Prepayment Penalty and Acceleration Fees Not applicable.
- 6. JOINT VENTURES, PARTNERSHIPS, AND LIMITED LIABILITY COMPANIES
 - A-B. No significant change.
- 7. INVESTMENT INCOME
 - A-B. No significant change.
- 8. DERIVATIVE INSTRUMENTS
 - A-H. No significant change.
- 9. INCOME TAXES
 - A-C. No significant change.
 - D. The ratio between the provision for federal income taxes incurred and net income before federal income taxes and net realized capital losses has changed from the prior year primarily due to the annual health insurer fee ("HIF") under Section 9010 of the Patient Protection and Affordable Care Act ("ACA"). The HIF was included in the statutory basis statements of operations, but was non-deductible for income tax purposes in 2018. The Partnership was required to expense 100% of the estimated annual fee on January 1, 2018. The Partnership's HIF expense was \$2,274,776 in 2018, which was paid in September 2018. Due to the moratorium in 2019, there is no HIF included in the 2019 statutory basis statements of operations.
 - **E-I.** No significant change.

10. INFORMATION CONCERNING PARENT, SUBSIDIARIES, AND AFFILIATES

A-O. Material Related Party Transactions

No significant change.

11. DEBT

A–B. The Partnership had no outstanding debt with third-parties or outstanding Federal Home Loan Bank agreements during 2019 and 2018.

12. RETIREMENT PLANS, DEFERRED COMPENSATION, POSTEMPLOYMENT BENEFITS AND COMPENSATED ABSENCES, AND OTHER POSTRETIREMENT BENEFIT PLANS

A-I. The Partnership has no defined benefit plans, defined contribution plans, multiemployer plans, consolidated/holding Partnership plans, postemployment benefits, and compensated absences plans and is not impacted by the Medicare Modernization Act on postretirement benefits, since all personnel are employees of United Healthcare Services Inc., ("UHS"), which provides services to the Partnership under the terms of a management agreement (the "Agreement").

13. CAPITAL AND SURPLUS, SHAREHOLDERS' DIVIDEND RESTRICTIONS, AND QUASI-REORGANIZATIONS

(1-13) No significant change.

14. LIABILITIES, CONTINGENCIES AND ASSESSMENTS

A-E. No significant change.

F. All Other Contingencies

The Partnership has been, or is currently involved, in various governmental investigations, audits and reviews. These include routine, regular and special investigations, audits and reviews by Centers for Medicare and Medicaid Services ("CMS"), state insurance and health and welfare departments and other governmental authorities. Certain aspects of the Partnership's businesses have been reviewed or are currently under review, for reasons including compliance with coding and other requirements under the Medicare risk-adjustment model.

On February 14, 2017, the Department of Justice ("DOJ") announced its decision to pursue certain claims within a lawsuit initially asserted against the Partnership and filed under seal by a whistleblower in 2011. The whistleblower's complaint, which was unsealed on February 15, 2017, alleges that the Partnership made improper risk adjustment submissions and violated the False Claims Act. On February 12, 2018, the court granted in part and denied in part the Partnership's motion to dismiss. In May 2018, the DOJ moved to dismiss the Partnership's counterclaims, which were filed in March 2018, and moved for partial summary judgment. In March 2019, the court denied the government's motion for partial summary judgement and dismissed the Partnership's counterclaims without prejudice. The Partnership cannot reasonably estimate the outcome that may result from this matter given its procedural status.

Risk Adjustment Data Validation Audit - No significant change.

There are no assets that the Partnership considers to be impaired at June 30, 2019.

15. LEASES

A-B. No significant change.

16. INFORMATION ABOUT FINANCIAL INSTRUMENTS WITH OFF-BALANCE-SHEET RISK AND FINANCIAL INSTRUMENTS WITH CONCENTRATIONS OF CREDIT RISK

(1-4) No significant change.

17. SALE, TRANSFER, AND SERVICING OF FINANCIAL ASSETS AND EXTINGUISHMENTS OF LIABILITIES

A–C. The Partnership did not participate in any transfers of receivables, financial assets, or wash sales as of June 30, 2019 or December 31, 2018.

18. GAIN OR LOSS TO THE REPORTING ENTITY FROM UNINSURED PLANS AND THE UNINSURED PORTION OF PARTIALLY INSURED PLANS

A-C. No significant change.

19. DIRECT PREMIUM WRITTEN/PRODUCED BY MANAGING GENERAL AGENTS/THIRD-PARTY ADMINISTRATORS

No significant change.

20. FAIR VALUE MEASUREMENTS

The NAIC SAP defines fair value, establishes a framework for measuring fair value, and outlines the disclosure requirements related to fair value measurements. The fair value hierarchy is as follows:

Level 1 — Quoted (unadjusted) prices for identical assets in active markets.

Level 2 — Other observable inputs, either directly or indirectly, including:

- · Quoted prices for similar assets in active markets;
- Quoted prices for identical or similar assets in nonactive markets (few transactions, limited information, noncurrent prices, high variability over time, etc.);
- Inputs other than quoted prices that are observable for the asset (interest rates, yield curves, volatilities, default rates, etc.);
- Inputs that are derived principally from or corroborated by other observable market data.

Level 3 — Unobservable inputs that cannot be corroborated by observable market data.

The estimated fair values of bonds and cash equivalents are based on quoted market prices, where available. The Partnership obtains one price for each security primarily from a third-party pricing service ("pricing service"), which generally uses quoted prices or other observable inputs for the determination of fair value. The pricing service normally derives the security prices through recently reported trades for identical or similar securities, making adjustments through the reporting date based upon available observable market information. For securities not actively traded, the pricing service may use quoted market prices of comparable instruments or discounted cash flow analyses, incorporating inputs that are currently observable in the markets for similar securities. Inputs that are often used in the valuation methodologies include, but are not limited to, non-binding broker quotes, benchmark yields, credit spreads, default rates and prepayment speeds. As the Partnership is responsible for the determination of fair value, it performs quarterly analyses on the prices received from the pricing service to determine whether the prices are reasonable estimates of fair value. Specifically, the Partnership compares the prices received from the pricing service to a secondary pricing source; prices reported by its custodian, its investment consultant and third-party investment advisors. Additionally, the Partnership compares changes in the reported market values and returns to relevant market indices to test the reasonableness of the reported prices. The Partnership's internal price verification procedures and review of fair value methodology documentation provided by independent pricing services have not historically resulted in an adjustment in the prices obtained from the pricing service.

In instances in which the inputs used to measure fair value fall into different levels of the fair value hierarchy, the fair value measurement has been determined based on the lowest-level input that is significant to the fair value measurement in its entirety. The Partnership's assessment of the significance of a particular item to the fair value measurement in its entirety requires judgment, including the consideration of inputs specific to the asset or liability.

A. Fair Value

(1) Fair Value Measurements at Reporting Date

The following tables present information about the Partnership's financial assets that are measured and reported at fair value at June 30, 2019 and December 31, 2018, in the statutory basis statements of admitted assets, liabilities, and partnership capital and surplus according to the valuation techniques the Partnership used to determine their fair values:

						Jun	e 30, 201	19			
Description for Each Class of Asset or Liability			(Level 1)	(L	evel 2)	(L	evel 3)	١	t Asset /alue NAV)		Total
Assets at fair value: Perpetual preferred stock: Industrial and misc Parent, subsidiaries, and affiliates	(a)	\$	- -	\$	- -	\$	- -	\$	- -	\$	<u>-</u>
Total perpetual preferred stocks		_	-		-		-		-		-
Bonds: U.S. governments Industrial and misc Hybrid securities Parent, subsidiaries, and affiliates		_	- - - -	_	- - -		- - - -		- - - -	_	- - - -
Total bonds		_	-	_	-		-		-	_	
Common stock: Industrial and misc Parent, subsidiaries, and affiliates Total common stock		_	-	_	<u>-</u>		-		-		-
Derivative assets:		-		_		_		_		_	
Interest rate contracts Foreign exchange contracts Credit contracts Commodity futures contracts Commodity forward contracts			- - - - -		- - - -		- - - -		- - - -		- - - -
Total derivatives			-				-		-		-
Money-market funds Separate account assets		_	24,154,875	_	-		<u>-</u>		<u>-</u>		24,154,875
Total assets at fair value/NAV		\$	24,154,875	\$	-	\$	-	\$	-	\$	24,154,875
b. Liabilities at fair value: Derivative liabilities		\$	-	\$	-	\$	-	\$	-		-
Total liabilities at fair value		\$		\$	-	\$		\$	-	\$	-

					1	Dece	mber 31,	2018			
Description for Each Class of Asset or Liability		(L	evel 1)	(L	evel 2)	(L	evel 3)	٧	t Asset /alue NAV)		Total
Assets at fair value: Perpetual preferred stock: Industrial and misc	(a)	\$	-	\$	-	\$	-	\$	-	\$	-
Parent, subsidiaries, and affiliates				_		_		_		_	
Total perpetual preferred stocks				_		_	-	_			
Bonds: U.S. governments Industrial and misc			-		-		-		-		-
Hybrid securities			-						-		-
Parent, subsidiaries, and affiliates			-		-		-		-		-
Total bonds								_	_		
Common stock: Industrial and misc			-		-		-		-		-
Parent, subsidiaries, and affiliates				_	-			_		_	-
Total common stock			-	_	-	_	-	_	-	_	-
Derivative assets:											
Interest rate contracts			-		-		-		-		-
Foreign exchange contracts			-		-		-		-		-
Credit contracts			-		-		-		-		-
Commodity futures contracts			-		-		-		-		-
Commodity forward contracts				_		_		_		_	
Total derivatives			-		-		-		-		-
Money-market funds Separate account assets		21	,756,358		- -		- -		- -		21,756,358
Total assets at fair value/NAV		\$ 21	,756,358	\$	-	\$	-	\$	-	\$	21,756,358
b. Liabilities at fair value: Derivative liabilities		\$	-	\$	-	\$	-	\$	-		-
Total liabilities at fair value		\$		\$	-	\$		\$	-	\$	-

There were no transfers between Levels 1 and 2 during the six months ended June 30, 2019 and the year ended December 31, 2018.

- (2) The Partnership does not have any financial assets with a fair value hierarchy of Level 3 that were measured and reported at fair value for the six months ended June 30, 2019 and the year ended December 31, 2018.
- (3) Transfers between fair value hierarchy levels, if any, are recorded as of the beginning of the reporting period in which the transfer occurs. There were no transfers between Levels 1, 2 or 3 of any financial assets or liabilities during the six months ended June 30, 2019 and the year ended December 31, 2018.
- (4) The Partnership has no investments reported with a fair value hierarchy of Level 2 or Level 3 as of June 30, 2019 and December 31, 2018 and therefore has no valuation technique to disclose.
- (5) The Partnership has no derivative assets and liabilities to disclose.
- **B.** Fair Value Combination Not applicable.

C. Aggregate Fair Value Hierarchy

The aggregate fair value by hierarchy of all financial instruments as of June 30, 2019 and December 31, 2018, is presented in the table below:

				June 30, 201	9			
Type of Financial Instrument	Aggregate Fair Value	Admitted Assets	(Level 1)	(Level 2)	(Level 3)	Net Asset Value (NAV)	Not Pract (Carrying	
U.S. government and agency securities	\$ 4,634,656	\$ 4,601,638	\$ 2,531,567	\$ 2,103,089	\$ -	\$ -	\$	
State and agency municipal securities	1,120,506	1,084,478	-	1,120,506	-	-		-
City and county municipal securities	4,982,132	4,846,220	-	4,982,132	-	-		-
Corporate debt securities	5,644,331	5,585,074	-	5,644,331	-	-		-
Cash equivalents	24,154,875	24,154,875	24,154,875					-
Total bonds and cash equivalents	\$ 40,536,500	\$ 40,272,285	\$26,686,442	\$13,850,058	\$ -	\$ -	\$	-
				December 31,	2018			
Type of Financial Instrument	Aggregate Fair Value	Admitted Assets	(Level 1)	(Level 2)	(Level 3)	Net Asset Value (NAV)	Not Pract (Carrying	
U.S. government and agency securities	\$ 3,823,548	\$ 3,966,060	\$ 1,862,438	\$ 1,961,110	\$ -	\$ -	\$	-
State and agency municipal securities	1,748,934	1,753,046		1,748,934	-	-		-
City and county municipal securities	4,930,861	4,896,964	-	4,930,861	-	-		-
Corporate debt securities	5,068,410	5,186,436	-	5,068,410	-	-		-
Cash equivalents	21,956,153	21,956,153	21,956,153					-
Total bonds and cash equivalents	\$ 37,527,906	\$ 37,758,659	\$23,818,591	\$13,709,315	S -	\$ -	\$	-

- C. Not Practicable to Estimate Fair Value Not applicable.
- D. Investments Measured Using the NAV Practical Expedient Not applicable.

21. OTHER ITEMS

A-H. No significant change.

The Partnership is now including money-market funds in the 2019 Note 20A (1) Fair Value Measurements at Reporting Date table. The Partnership has elected to present similar activity and include the 2018 Note 20A (1) Fair Value Measurements at Reporting Date table for comparability. Similarly, the Partnership is now including cash equivalents (which includes money-market funds) in the 2019 Note 20C Aggregate Fair Value Hierarchy table for comparability.

22. EVENTS SUBSEQUENT

Subsequent events have been evaluated through August 14, 2019, which is the date these statutory basis financial statements were available for issuance.

There are no recognized or non-recognized Type I or Type II events subsequent to June 30, 2019, that require recognition or disclosure.

23. REINSURANCE

A-D. No significant change.

24. RETROSPECTIVELY RATED CONTRACTS AND CONTRACTS SUBJECT TO REDETERMINATION

A-B. No significant change.

C. Pursuant to the ACA, the Partnership's commercial business is subject to retrospectively rated features based on the actual medical loss ratios experienced on the commercial lines of business. The formula is calculated pursuant to the ACA guidance. The total amount of direct premiums written for the commercial lines of business subject to the retrospectively rated features was \$82,394,376 and \$158,733,374, representing 95% and 100% of total direct premiums written as of June 30, 2019 and December 31, 2018, respectively.

Pursuant to the ACA, the Partnership's Medicare business is subject to retrospectively rated features based on the actual medical loss ratios experienced on the Medicare line of business. The formula is calculated pursuant to the ACA guidance. The total amount of direct premiums written for the Medicare line of business subject to the retrospectively rated features was \$3,922,097 and \$0, representing 5% and 0% of total direct premiums written as of June 30, 2019 and December 31, 2018, respectively.

The Partnership has Medicare Part D risk-corridor amounts from CMS which are subject to a retrospectively rated feature related to Part D premiums. The Partnership has estimated accrued retrospective premiums related to certain Part D premiums based on guidelines determined by CMS. The formula is tiered and based on the bid medical loss ratio. The amount of Medicare Part D direct premiums written subject to the retrospectively rated feature was \$236,998 and \$0 representing, less than 1% and 0% of total direct premiums written as of June 30, 2019 and December 31, 2018, respectively.

The Partnership has risk-adjustment amounts from CMS which are subject to a redetermination feature related to Medicare premiums. The Partnership has estimated premium adjustments for changes to each member's health scores based on guidelines determined by CMS. The total amount of Medicare direct premiums written for which a portion is subject to the redetermination feature was \$3,922,097 and \$0 representing, 5% and 0% of total direct premiums written as of June 30, 2019 and December 31, 2018, respectively.

D. The Partnership is required to maintain specific minimum loss ratios on the comprehensive commercial and Medicare lines of business. The following table discloses the minimum medical loss ratio rebate liability for the comprehensive commercial and Medicare lines of business which is included in aggregate health policy reserves in the statutory basis statements of admitted assets, liabilities, and partnership capital and surplus for the six months ended June 30, 2019 and the year ended December 31, 2018:

	1 Individual	2 Small Group Employer	3 Large Group Employer	4 Other Categories with Rebates	5 Total
Prior reporting year: (1) Medical loss ratio rebates incurred (2) Medical loss ratio rebates paid (3) Medical loss rebates unpaid (4) Plus reinsurance assumed amounts (5) Less reinsurance ceded amounts (6) Rebates unpaid net of reinsurance	\$ - - XXX XXX XXX	\$ - - XXX XXX XXX	\$ - - XXX XXX XXX	\$ - - - - - - - - - - - - - - - - - - -	\$ - - - - -
Current reporting year-to-date: (7) Medical loss ratio rebates incurred (8) Medical loss ratio rebates paid (9) Medical loss rebates unpaid (10) Plus reinsurance assumed amounts (11) Less reinsurance ceded amounts (12) Rebates unpaid net of reinsurance	XXX XXX XXX	- - XXX XXX XXX	XXX XXX XXX	485,032 - 485,032 XXX XXX XXX	485,032 - 485,032 - - 485,032

E. Risk-Sharing Provisions of the Affordable Care Act

(1) The Partnership has accident and health insurance premiums in 2019 and 2018 subject to the risk-sharing provisions of the ACA.

The ACA imposed fees and premium stabilization provisions on health insurance issuers offering comprehensive commercial health insurance. The three premium stabilization programs are commonly referred to as the 3Rs – risk adjustment, reinsurance, and risk corridors.

Risk Adjustment – The permanent risk adjustment program, designed to mitigate the potential impact of adverse selection and provide stability for health insurance issuers, applies to all nongrandfathered plans not subject to transitional relief in the individual and small group markets both inside and outside of the insurance exchanges. Premium adjustments pursuant to the risk adjustment program are accounted for as premium subject to redetermination and user fees are accounted for as assessments.

Reinsurance – The transitional reinsurance program was designed to protect issuers in the individual market from an expected increase in large claims due to the elimination of preexisting condition limitations. The transitional reinsurance program was effective from 2014 through 2016 and applied to all issuers of major medical commercial products and third party administrators. Contributions attributable to enrollees in ACA compliant individual plans, including program administrative costs, were accounted for as ceded premium and payments received were accounted for as ceded benefit recoveries. The portion of the individual contributions earmarked for the U.S. Treasury was accounted for as an assessment. Contributions made for enrollees in fully insured plans other than ACA compliant individual plans, including program administrative costs and payments to the U.S. Treasury, were treated as assessments.

Risk Corridors – The temporary risk corridors program, designed to provide some aggregate protection against variability for issuers in the individual and small group markets during the period 2014 through 2016, applied to Qualified Health Plans in the individual and small group markets both inside and outside of the insurance exchanges. Premium adjustments pursuant to the risk corridors program were accounted for as premium adjustments for retrospectively rated contracts.

(2) The following table presents the current year impact of risk-sharing provisions of the ACA on assets, liabilities and operations.

a.	Permanent ACA Risk Adjustment Program	Ju	ne 30, 2019
	Assets		
	 Premium adjustments receivable due to ACA Risk Adjustment (including high-risk pool payments) 	\$	29
	<u>Liabilities</u>		
	2. Risk adjustment user fees payable for ACA Risk Adjustment		32,638
	Premium adjustments payable due to ACA Risk Adjustment (including high-risk pool premium)		4,278,068
	Operations (Revenue & Expense)		
	Reported as revenue in premium for accident and health contracts (written/collected) due to ACA Risk Adjustment		(1,791,649)
	Reported in expenses as ACA risk adjustment user fees (incurred/paid)		12,355
	(illourred/paid)		12,333
b.	Transitional ACA Reinsurance Program		
	<u>Assets</u>		
	Amounts recoverable for claims paid due to ACA Reinsurance	\$	-
	Amounts recoverable for claims unpaid due to ACA Reinsurance (Contra Liability)		-
	Amounts receivable relating to uninsured plans for contributions for ACA Reinsurance		_
	Liabilities		
	4. Liabilities for contributions payable due to ACA Reinsurance		
	- not reported as ceded premium		-
	5. Ceded reinsurance premiums payable due to ACA Reinsurance		-
	6. Liability for amounts held under uninsured plans contributions		
	for ACA Reinsurance Operations (Revenue & Expense)		-
	7. Ceded reinsurance premiums due to ACA Reinsurance		_
	Reinsurance recoveries (income statement) due to ACA		
	reinsurance payments or expected payments		3,542
	9. ACA Reinsurance contributions - not reported as ceded premium		-
C.	Temporary ACA Risk Corridors Program		
	<u>Assets</u>		
	Accrued retrospective premium due to ACA Risk Corridors	\$	-
	Liabilities		
	Reserve for rate credits or policy experience rating refunds due to ACA Risk Corridors		-
	Operations (Revenue & Expense)		
	Effect of ACA Risk Corridors on net premium income (paid/received)		-
	4. Effect of ACA Risk Corridors on change in reserves for rate credits		-

The following table is a rollforward of the prior year ACA risk-sharing provisions for asset and liability balances, along with reasons for adjustments to prior year balances:

	the P on Busin before D	ed During rior Year ness Written lecember 31 Prior Year	the Cur on Busine before De	or Paid as of rent Year ess Written cember 31 rior Year	Prior Year Accrued Less Payments (Col 1 - 3)	Prior Year Accrued Less Payments (Col 2 - 4)	To Prior Year Balances	To Prior Year Balances	-		alances as of orting Date Cumulative Balance from Prior Years (Col 2 - 4 + 8)
	1 Receivable	2 (Payable)	3 Receivable	4 (Pavable)	5 Receivable	6 (Payable)	7 Receivable	8 (Payable)	Ref	9 Receivable	10 (Payable)
Permanent ACA Risk Adjustment Program Premium Adjustment Receivable (including high-risk pool payments) Premium Adjustment (Payable) (including high-risk pool premium)	\$ 29	\$ - _(2,486,419)	\$ - 	\$ - 	\$ 29	\$ -	\$ - 	\$ - (208,715)	A	\$ 29	\$ - (2,695,134)
 Subtotal ACA Permanent Risk Adjustment Program 	29	(2,486,419)			29	(2,486,419)		(208,715)		29	(2,695,134)
Transitional ACA Reinsurance Program Amounts recoverable for claims paid Amounts recoverable for claims	4,490	-	8,032	-	(3,542)	-	3,542	-	С	-	-
unpaid (contra liability) 3. Amounts receivable relating to uninsured plans 4. Liabilities for contributions payable	-	-	-	-	-	-	-	-	D E	-	-
due to ACA Reinsurance—not reported as ceded premium 5. Ceded reinsurance premiums payable 6. Liability for amounts held under uninsured plans		<u> </u>				- -			F G H		
Subtotal ACA Transitional Reinsurance Program	4,490		8,032		(3,542)		3,542				
c. Temporary ACA Risk Corridors Program 1. Accrued retrospective premium 2. Reserve for rate credits or policy experience rating refunds	-	-	-	-	-	-	-	-	I J	-	-
Subtotal ACA Risk Corridors Program											
d. Total for ACA Risk-Sharing Provisions	\$ 4,519	\$(2,486,419)	\$ 8,032	\$ -	\$ (3,513)	\$ (2,486,419)	\$ 3,542	\$ (208,715)		\$ 29	\$ (2,695,134)
Explanation of Adjustments A. N/A B. The risk adjustment payable as of June 30,		sted based on th	e final CMS Sun	nmary Report o	n Permanent Ri	sk Adjustment Tra	insfers for the 20	018 Benefit Year.	The ris	sk adjustment pa	yable as of

December 31, 2018 utilized paid claims through October 31, 2018. The adjustment to the December payable balance reflects the true up to final results for the 2018 Benefit Year.

The Partnership does not have any risk corridor receivables and payables to present in the table below.

			ing the Pric	r	Received or					Adjustments				Unsettled Balances as of the Reporting Date			
	Before	e Dece	ness Writte ember 31 of or Year		Business Written Before December 31 of the Prior Year		of the Prior Less Less		To Prior To Prior Year Year Balances Balances		-	Cumulative Balance from Prior Years (Col 1–3+7)		Cumulative Balance from Prior Years (Col 2-4+8)			
	1		2		3	4	5		6		7	8			9	10	
Risk Corridors Program Year:	Receiv	rable	(Payable)) [Receivable	(Payable)	Receiva	ble	(Payable	e)	Receivable	(Payabl	e) Re	f F	Receivable	(Payable)	
a. 2014																	
Accrued retrospective premium Reserve for rate credits or policy experience rating refunds	\$	-	\$ -	9	-	\$ -	\$		\$ -		\$ -	\$.	A B	\$	-	\$ -	
b. 2015																	
Accrued retrospective premium Reserve for rate credits or policy		-	-		-	-			-		-		С		-	-	
experience rating refunds		-	-		-	-					-		D		-	-	
c. 2016																	
Accrued retrospective premium Reserve for rate credits or policy		-	-		-	-			-		-		- E		-	-	
experience rating refunds		-	-		-	-			-		-		_ F		-	-	
d. Total for Risk Corridors	\$	-	\$ -	\$	-	\$ -	\$		\$ -		\$ -	\$.		\$	-	\$ -	

Explanation of Adjustments

C.

D. E.

The following table discloses ACA risk corridor receivable balances by risk corridor program year.

		1		2	3		4		5		6
	Esti	mated									
Risk Corridors Program Year:	Filed Amount	int to be or Final Filed with MS	An Imp	n-Accrued nounts for pairment or er Reasons	unts received	(Gr	set Balance oss of Non- dmissions) (1-2-3)	No	on-admitted Amount	N	let Admitted Asset (4-5)
a. 2014	\$	-	\$	-	\$ -	\$	-	\$	-	\$	-
b. 2015		13,606		13,606	-		-		-		-
c. 2016		-		-	-		-		-		-
d. Total (a+b+c)	\$	13,606	\$	13,606	\$ -	\$	-	\$	-	\$	-

C. Actual reinsurance receipts exceeded anticipated results due to a higher final coinsurance rate.
D. N/A
D. N/A
F. N/A
G. N/A
H. N/A
J. N/A
J. N/A

25. CHANGE IN INCURRED CLAIMS AND CLAIMS ADJUSTMENT EXPENSES

A. Changes in estimates related to the prior year incurred claims are included in total hospital and medical expenses in the current year in the statutory basis statements of operations. The following tables disclose paid claims, incurred claims, and the balance in claims unpaid, accrued medical incentive pool and bonus amounts, aggregate health claim reserves, health care receivables and reinsurance recoverables at June 30, 2019 and December 31, 2018:

June 30, 2019

(4,427,317)

128.290.265

(23,103)

(1,144,415)

		June 30, 2019	
	Current Year Incurred Claims	Prior Years Incurred Claims	Total
Beginning of year claim reserve Paid claims—net of health care receivables	\$ -	\$ (17,187,162)	\$ (17,187,162)
and reinsurance recoveries collected End of year claim reserve	57,601,611 15,815,414	12,049,879 714,039	69,651,490 16,529,453
Incurred claims excluding the change in health care receivables and reinsurance recoverables as presented below	73,417,025	(4,423,244)	68,993,781
Beginning of year health care receivables and reinsurance recoverables End of year health care receivables	- (E 462 146)	4,427,317	4,427,317
and reinsurance recoverables	(5,462,146)	(502,579)	(5,964,725)
Total incurred claims	\$ 67,954,879	<u>\$ (498,506)</u>	\$ 67,456,373
		December 31, 2018	
	Current Year Incurred Claims	Prior Years Incurred Claims	Total
Beginning of year claim reserve Paid claims—net of health care receivables	\$ -	\$ (11,409,189)	\$ (11,409,189)
and reinsurance recoveries collected End of year claim reserve	116,847,161 16,991,733	6,543,101 195,429	123,390,262 17,187,162
Incurred claims excluding the change in health care receivables and reinsurance recoverables as presented below	133,838,894	(4,670,659)	129,168,235
Beginning of year health care receivables and reinsurance recoverables End of year health care receivables	-	3,549,347	3,549,347

The liability for claims unpaid, accrued medical incentive pool and bonus amounts, and aggregate health claim reserves, net of health care receivables and reinsurance recoverables as of December 31, 2018 was \$12,759,845. As of June 30, 2019, \$12,049,879 has been paid for incurred claims attributable to insured events of prior years. Reserves remaining for prior years, net of healthcare receivables and reinsurance recoverables are now \$211,460, as a result of re-estimation of unpaid claims. Therefore, there has been \$498,506 favorable prior year development since December 31, 2018 to June 30, 2019. The primary drivers consist of favorable development as a result of a change in the provision for adverse deviations in experience of \$847,797, favorable development of \$309,188 in pharmacy rebates and favorable development of \$41,306 in provider settlement activity, offset by an unfavorable development of \$709,132 in retroactivity for inpatient, outpatient, physician, and pharmacy claims. At December 31, 2018, the Partnership recorded \$1,144,415 of favorable development. The primary drivers consist of favorable development as a result of a change in the provision of adverse deviations in experience of \$776.196, and favorable development of \$483,939 in retroactivity for inpatient, outpatient, physician, and pharmacy claims, offset by \$103,058 in unfavorable provider settlement activity. Original estimates are increased or decreased, as additional information becomes known regarding individual claims, which could have an impact to the accruals for medical loss ratio rebates and retrospectively rated contracts. As a result of the prior year effects, on a regular basis, the Partnership adjusts revenue and the corresponding liability and/or receivable related to retrospectively rated policies and the impact of the change is included as a component of change in unearned premium reserves and reserve for rate credits in the statutory basis statements of operations.

(4,404,214)

129,434,680

and reinsurance recoverables

Total incurred claims

The Partnership incurred claims adjustment expenses ("CAE") of \$3,241,167 and \$6,069,564 for the six months ended June 30, 2019 and the year ended December 31, 2018, respectively. These costs are included in the management service fees paid by the Partnership to UHS. The following table discloses paid CAE, incurred CAE, and the balance in unpaid CAE reserve for the six months ended June 30, 2019 and the year ended December 31, 2018:

	June 3	30, 2019	Dece	ember 31, 2018
Total claims adjustment expenses Less: current year unpaid claims adjustment expenses Add: prior year unpaid claims adjustment expenses	,	241,167 (84,276) 81,059	\$	6,069,564 (81,059) 71,695
Total claims adjustment expenses paid	\$ 3,2	237,950	\$	6,060,200

B. The Partnership did not make any significant changes in methodologies and assumptions used in the calculation of the liability for claims unpaid and unpaid CAE in 2019.

26. INTERCOMPANY POOLING ARRANGEMENTS

A-G. No significant change.

27. STRUCTURED SETTLEMENTS

A-B. No significant change.

28. HEALTH CARE RECEIVABLES

A. Pharmacy rebates receivable are recorded when reasonably estimated or billed by the affiliated pharmaceutical benefit manager in accordance with pharmaceutical rebate contract provisions. Information used to support rebates billed to the manufacturer is based on utilization information gathered by the pharmaceutical benefit manager and adjusted for significant changes in pharmaceutical contract provisions.

The Company evaluates admissibility of all pharmacy rebates receivable based on the administration of each underlying pharmaceutical benefit management agreement. The Company has nonadmitted and excluded all pharmacy rebates receivable that do not meet the admissibility criteria of Statement of Statutory Accounting Principles ("SSAP") No. 84, Certain Health Care Receivables and Receivables under Government Insured Plans ("SSAP No. 84") from the statutory basis statements of admitted assets, liabilities, and capital and surplus.

For each pharmaceutical management agreement for which a portion of the total pharmacy rebates receivable can be admitted based on the admissibility criteria of SSAP No. 84, the pharmacy rebate transaction history is summarized as follows:

Quarter	Estimated Pharmacy Rebates as Reported on Financial Statements	Pharmacy Rebates as Billed or Otherwise Confirmed	Actual Rebates Received within 90 Days of Billing	Actual Rebates Received within 91 to 180 Days of Billing	Actual Rebates Received More than 180 Days After Billing
6/30/2019	\$ 3,750,536				
3/31/2019	3,111,442	2,872,035	1,460,816		
12/31/2018	2,992,268	3,124,776	1,582,814	1,167,170	
9/30/2018	2,859,579	2,941,865	1,607,914	1,078,437	181,581
6/30/2018	2,601,956	2,601,364	1,351,904	1,031,495	168,749
3/31/2018	2,009,432	2,079,862	764,998	1,093,595	195,369
12/31/2017	1,991,994	1,937,024	891,553	939,031	82,950
9/30/2017	1,711,012	1,751,800	712,492	876,181	135,463
6/30/2017	1,641,318	1,686,845	453,252	948,953	268,442
3/31/2017	1,467,695	1,500,368	216,178	979,983	283,411
12/31/2016	1,674,872	1,699,005	611,674	733,309	322,387
9/30/2016	1,797,431	1,745,509	564,791	843,312	312,848

Of the amount reported as health care receivables, \$4,851,770 and \$3,962,468 relates to pharmacy rebates receivable as of June 30, 2019 and December 31, 2018, respectively. This increase is primarily due to the change in generic/name brand mix.

B. No significant change.

29. PARTICIPATING POLICIES

No significant change.

30. PREMIUM DEFICIENCY RESERVES

The Partnership has not recorded any premium deficiency reserves as of June 30, 2019 and December 31, 2018. The analysis of premium deficiency reserves was completed as of June 30, 2019 and December 31, 2018. The Partnership did consider anticipated investment income when calculating the premium deficiency reserves.

The following table summarizes the Partnership's premium deficiency reserves as of June 30, 2019 and December 31, 2018:

	June	30, 2019
1. Liability carried for premium deficiency reserves	\$	-
2. Date of the most recent evaluation of this liability	06	/30/2019
3. Was anticipated investment income utilized in this calculation?	Yes X	No
	Decemi	per 31, 2018
1. Liability carried for premium deficiency reserves	\$	-
2. Date of the most recent evaluation of this liability	12	/31/2018
3. Was anticipated investment income utilized in this calculation?	Yes X	No

31. ANTICIPATED SALVAGE AND SUBROGATION

No significant change.

GENERAL INTERROGATORIES

PART 1 - COMMON INTERROGATORIES

GENERAL

1.1	Did the reporting entity experience any material transactions requiring the filing of Disclosure of Material Transactions with the State of Domicile, as required by the Model Act?	Yes [] No [X]
1.2	If yes, has the report been filed with the domiciliary state?	
2.1	Has any change been made during the year of this statement in the charter, by-laws, articles of incorporation, or deed of settlement of the reporting entity?	Yes [] No [X]
2.2	If yes, date of change:	
3.1	Is the reporting entity a member of an Insurance Holding Company System consisting of two or more affiliated persons, one or more of which is an insurer? If yes, complete Schedule Y, Parts 1 and 1A.	Yes [X] No []
3.2	Have there been any substantial changes in the organizational chart since the prior quarter end?	Yes [X] No []
3.3	If the response to 3.2 is yes, provide a brief description of those changes.	
	May 2, 2019: OptumInsight, Inc., a Delaware corporation, transferred certain assets and liabilities relating to its healthcare provider network solutions business to Aperture PDM Holdings, LLC, a Delaware limited liability company.	
	May 2, 2019: OptumInsight, Inc., a Delaware corporation, sold its 100% equity interest in Aperture PDM Holdings, LLC, a Delaware limited liability company, to an outside third party.	
	May 28, 2019: Renai Health Holdings, Inc., a Delaware corporation, became a wholly-owned subsidiary of UnitedHealth Group Ventures, LLC, a Delaware limited liability company, through the repurchase of the 6.5% ownership interest previously held by individuals holding management positions in Renai.	
	June 19, 2019: Collaborative Care Holdings, LLC, a Delaware limited liability company, acquired 100% of the outstanding equity interests of DaVita Medical Holdings, LLC, a California limited liability company, as well as all direct and indirect subsidiaries thereof.	
	June 19, 2019: United HealthCare Services, Inc., a Minnesota corporation, acquired 100% of the outstanding equity interests of PatientsLikeMe, LLC, a Delaware limited liability company.	
	June 21, 2019: DaVita Medical Holdings, LLC, a California limited liability company, changed its name to OptumCare Holdings, LLC.	
	June 28, 2019: All of the outstanding equity interests in Intermountain Medical Holdings Nevada, Inc., a Delaware corporation, were sold to an outside third party by a wholly-owned subsidiary of OptumCare Holdings, LLC, a California limited liability company.	
3.4	Is the reporting entity publicly traded or a member of a publicly traded group?	Yes [X] No []
3.5	If the response to 3.4 is yes, provide the CIK (Central Index Key) code issued by the SEC for the entity/group.	0000731766
4.1	Has the reporting entity been a party to a merger or consolidation during the period covered by this statement?	Yes [] No [X]
4.2	If yes, provide the name of the entity, NAIC Company Code, and state of domicile (use two letter state abbreviation) for any entity that has ceased to exist as a result of the merger or consolidation.	
	1 2 3 Name of Entity NAIC Company Code State of Domicile	
5.	If the reporting entity is subject to a management agreement, including third-party administrator(s), managing general agent(s), attorney-in-fact, or similar agreement, have there been any significant changes regarding the terms of the agreement or principals involved? Yes [If yes, attach an explanation.] No [X] N/A [
6.1	State as of what date the latest financial examination of the reporting entity was made or is being made.	12/31/2017
6.2	State the as of date that the latest financial examination report became available from either the state of domicile or the reporting entity. This date should be the date of the examined balance sheet and not the date the report was completed or released.	12/31/2017
6.3	State as of what date the latest financial examination report became available to other states or the public from either the state of domicile or the reporting entity. This is the release date or completion date of the examination report and not the date of the examination (balance sheet date).	06/10/2019
6.4	By what department or departments?	
6.5	Kentucky Department of Insurance Have all financial statement adjustments within the latest financial examination report been accounted for in a subsequent financial statement filed with Departments?	1 No [1 N/A [X
6.6	Have all of the recommendations within the latest financial examination report been complied with?	
7.1	Has this reporting entity had any Certificates of Authority, licenses or registrations (including corporate registration, if applicable) suspended or revoked by any governmental entity during the reporting period?	Yes [] No [X]
7.2	If yes, give full information:	
8.1	Is the company a subsidiary of a bank holding company regulated by the Federal Reserve Board?	Yes [] No [X]
8.2	If response to 8.1 is yes, please identify the name of the bank holding company.	
8.3	Is the company affiliated with one or more banks, thrifts or securities firms?	Yes [X] No []
8.4	If response to 8.3 is yes, please provide below the names and location (city and state of the main office) of any affiliates regulated by a federal regulatory services agency [i.e. the Federal Reserve Board (FRB), the Office of the Comptroller of the Currency (OCC), the Federal Deposit Insurance Corporation (FDIC) and the Securities Exchange Commission (SEC)] and identify the affiliate's primary federal regulator.	

1	2	3	4	5	6
Affiliate Name	Location (City, State)	FRB	OCC	FDIC	SEC
Optum Bank, Inc.	Salt Lake City, UT	NO	NO	YES	NO
	•				:

GENERAL INTERROGATORIES

9.1	similar functions) of the reporting entity subject to a code of ethics, which includes the following standards? (a) Honest and ethical conduct, including the ethical handling of actual or apparent conflicts of interest between personal and professional relationships; (b) Full, fair, accurate, timely and understandable disclosure in the periodic reports required to be filed by the reporting entity; (c) Compliance with applicable governmental laws, rules and regulations; (d) The prompt internal reporting of violations to an appropriate person or persons identified in the code; and							
9.11	(e) Accountability for adherence to the code. If the response to 9.1 is No, please explain:							
9.2 9.21	Has the code of ethics for senior managers been amended?			Yes [] No [Х]		
9.3 9.31	Have any provisions of the code of ethics been waived for any of the specified officers?			Yes [] No [Х]		
	FINANCIAL							
10.1 10.2	Does the reporting entity report any amounts due from parent, subsidiaries or affiliates on Page 2 of this statement If yes, indicate any amounts receivable from parent included in the Page 2 amount:							
	INVESTMENT							
11.1 11.2	Were any of the stocks, bonds, or other assets of the reporting entity loaned, placed under option agreement, or ot use by another person? (Exclude securities under securities lending agreements.)			Yes [] No [Х]		
12. 13. 14.1 14.2	Amount of real estate and mortgages held in other invested assets in Schedule BA: Amount of real estate and mortgages held in short-term investments: Does the reporting entity have any investments in parent, subsidiaries and affiliates? If yes, please complete the following:		\$			0		
		1 Prior Year-End Book/Adjusted Carrying Value		Во	2 rrent Qua ok/Adjus rrying Va	ted		
14.21	Bonds	.\$0	_					
14.22	Preferred Stock	.\$0		\$		0		
	Common Stock							
	Short-Term Investments							
	Mortgage Loans on Real Estate							
	All Other							
14.27	Total Investment in Parent, Subsidiaries and Affiliates (Subtotal Lines 14.21 to 14.26)	.\$0						
14.28	Total Investment in Parent included in Lines 14.21 to 14.26 above	.\$0		\$		0		
15.1 15.2	Has the reporting entity entered into any hedging transactions reported on Schedule DB?							
16.	For the reporting entity's security lending program, state the amount of the following as of the current statement da	te:						
	16.1 Total fair value of reinvested collateral assets reported on Schedule DL, Parts 1 and 2		\$			0		
	16.2 Total book adjusted/carrying value of reinvested collateral assets reported on Schedule DL, F							
	16.3 Total payable for securities lending reported on the liability page.							

GENERAL INTERROGATORIES

	1 Name of Custoo	dian(s)	2 Custodian Address					
Bank of New York Mel Northern Trust	lon		Global Liquidity Services, 1 Wall St, 14th Floor, New York NY 10286 50 S. LaSalle, Chicago, IL 60675					
For all agreements that ocation and a complet		n the requirements of the NAIC	C Financial Cond	lition Examiners	s Handbook, pro	ovide the name,		
1 2 Name(s) Location(s)				Co	3 omplete Explan	nation(s)		
Have there been any c f yes, give full informa		name changes, in the custodia	n(s) identified in	17.1 during the	current quarter	?	Yes	[] No
1 Old Custo	dian	2 New Custodian	Date	3 of Change		4 Reason		
make investment decis	sions on behalf of th	estment advisors, investment r ne reporting entity. For assets l nent accounts"; "handle secu	that are manage	d internally by e				
RNV Mallon Assat Man	Name of Firm o	or Individual ica	Affilia	tion				
	auelletti Nottii Allet							
Internally Managed								
Internally Managed 17.5097 For those firm	ns/individuals listed	in the table for Question 17.5, nore than 10% of the reporting	do any firms/ind	ividuals unaffilia	ated with the re	porting entity (i.e.	Yes	[X] No
17.5097 For those firm designated wi total assets un	ns/individuals listed ith a "U") manage m viduals unaffiliated v	in the table for Question 17.5, nore than 10% of the reporting with the reporting entity (i.e. deaggregate to more than 50% o	do any firms/ind entity's assets? esignated with a of the reporting e	"U") listed in the	e table for Ques	stion 17.5, does the	Yes	[X] No
17.5097 For those firm designated wi 17.5098 For firms/indivitotal assets unfor those firms or individuable below.	ns/individuals listed ith a "U") manage m viduals unaffiliated v	in the table for Question 17.5, nore than 10% of the reporting with the reporting entity (i.e. deaggregate to more than 50% o table for 17.5 with an affiliation	do any firms/ind entity's assets? esignated with a of the reporting e	ividuals unaffilia "U") listed in the ntity's assets?	e table for Ques	stion 17.5, does the	Yes	[] No
17.5097 For those firm designated wi 17.5098 For firms/indivitotal assets une for those firms or individuable below.	ns/individuals listed ith a "U") manage m viduals unaffiliated v	in the table for Question 17.5, nore than 10% of the reporting with the reporting entity (i.e. deaggregate to more than 50% o	do any firms/ind entity's assets? esignated with a of the reporting e	"U") listed in the	e table for Ques	stion 17.5, does the	Yes ne	[] No
17.5097 For those firm designated will 17.5098 For firms/indivitotal assets under those firms or individuable below.	ns/individuals listed tha "U") manage myiduals unaffiliated widuals unaffiliated wider management a	in the table for Question 17.5, nore than 10% of the reporting with the reporting entity (i.e. de aggregate to more than 50% o table for 17.5 with an affiliation 2	do any firms/ind entity's assets? esignated with a if the reporting e	ividuals unaffilia "U") listed in the ntity's assets? 3 Legal Entity lo	e table for Ques	ovide the information for the 4 Registered With	Yes	5 Investme Managem Agreeme (IMA) Fil
17.5097 For those firm designated will 17.5098 For firms/indivitotal assets under those firms or individuable below.	ns/individuals listed tha "U") manage myiduals unaffiliated widuals unaffiliated wider management a	in the table for Question 17.5, nore than 10% of the reporting with the reporting entity (i.e. de aggregate to more than 50% ottable for 17.5 with an affiliation	do any firms/ind entity's assets? esignated with a if the reporting e	ividuals unaffilia "U") listed in the ntity's assets? iliated) or "U" (u 3 Legal Entity Ic ME7YUCK4NF1W8V	e table for Ques	ovide the information for the	Yes	[] No
17.5097 For those firm designated wi total assets unfor those firms or individuable below. 1 Central Registration Depository Number 105764	ns/individuals listed tha "U") manage moviduals unaffiliated with the management aviduals listed in the second sec	in the table for Question 17.5, nore than 10% of the reporting with the reporting entity (i.e. de aggregate to more than 50% o table for 17.5 with an affiliation 2	do any firms/ind entity's assets? esignated with a if the reporting e	ividuals unaffilia "U") listed in the ntity's assets? iliated) or "U" (u 3 Legal Entity lo	e table for Ques	ovide the information for the Registered With	Yes	5 Investme Managem Agreeme (IMA) Fil
Internally Managed	is/individuals listed ith a "U") manage mividuals unaffiliated viduals unaffiliated vinder management aviduals listed in the viduals listed in the series of the Purpose series	in the table for Question 17.5, nore than 10% of the reporting with the reporting entity (i.e. deaggregate to more than 50% of table for 17.5 with an affiliation 2 Name of Firm or Individual lanagement North America	do any firms/ind entity's assets? esignated with a of the reporting en code of "A" (affill a code of "A" (affill a code of "A") (affill a	ividuals unaffilia "U") listed in the ntity's assets? iliated) or "U" (u 3 Legal Entity Ic ME7YUCK4NF1W8V restment Analys s for each self-dexist or an NAIC st and principal.	dentifier (LEI) M8SP25 is Office been to be compared to the compared	Registered With SEC	Yes Yes	5 Investme Managem Agreeme (IMA) Fil

GENERAL INTERROGATORIES

PART 2 - HEALTH

1. Operating Percentages:

	1.1 A&H loss percent	 			80	0.7 9
	1.2 A&H cost containment percent	 			2	2.0 %
	1.3 A&H expense percent excluding cost containment expenses	 			12	2.3 %
2.1	Do you act as a custodian for health savings accounts?	 Yes [] N	√o [X	.]	
2.2	If yes, please provide the amount of custodial funds held as of the reporting date	\$ 				0
2.3	Do you act as an administrator for health savings accounts?	 Yes [] N	√o [X]	
2.4	If yes, please provide the balance of the funds administered as of the reporting date	\$ 				0
3.	Is the reporting entity licensed or chartered, registered, qualified, eligible or writing business in at least two states?	 Yes [X] N	√o []	
3.1	If no, does the reporting entity assume reinsurance business that covers risks residing in at least one state other than the state of domicile of the reporting entity?	Yes [1 1	1 oV	1	

SCHEDULE S - CEDED REINSURANCE

Showing All New Reinsurance Treaties - Current Year to Date											
1	2	3	4	5	6	7	8	9			
								Effective Date of			
							Certified	Date of			
NAIC					Type of		Reinsurer	Certified			
Company Code	ID	Effective			Reinsurance		Rating	Reinsurer			
Code	Number	Date	Name of Reinsurer	Jurisdiction	Ceded	Type of Reinsurer	(1 through 6)	Rating			

				n ypc oi		T CITIOUT CI	Certified Reinsurer
NAIC Company Code	ID Number	Effective	Domiciliary	Type of Reinsurance Ceded	T (D.)	Reinsurer Rating (1 through 6)	Reinsurer
Code	Number	Date Name of Reinsurer	Jurisdiction	Ceded	Type of Reinsurer	(1 through 6)	Rating
-							
	·						
		NO					
	·						
							,
				·		·	
-	·						
I		-	I.	1	I.	1	

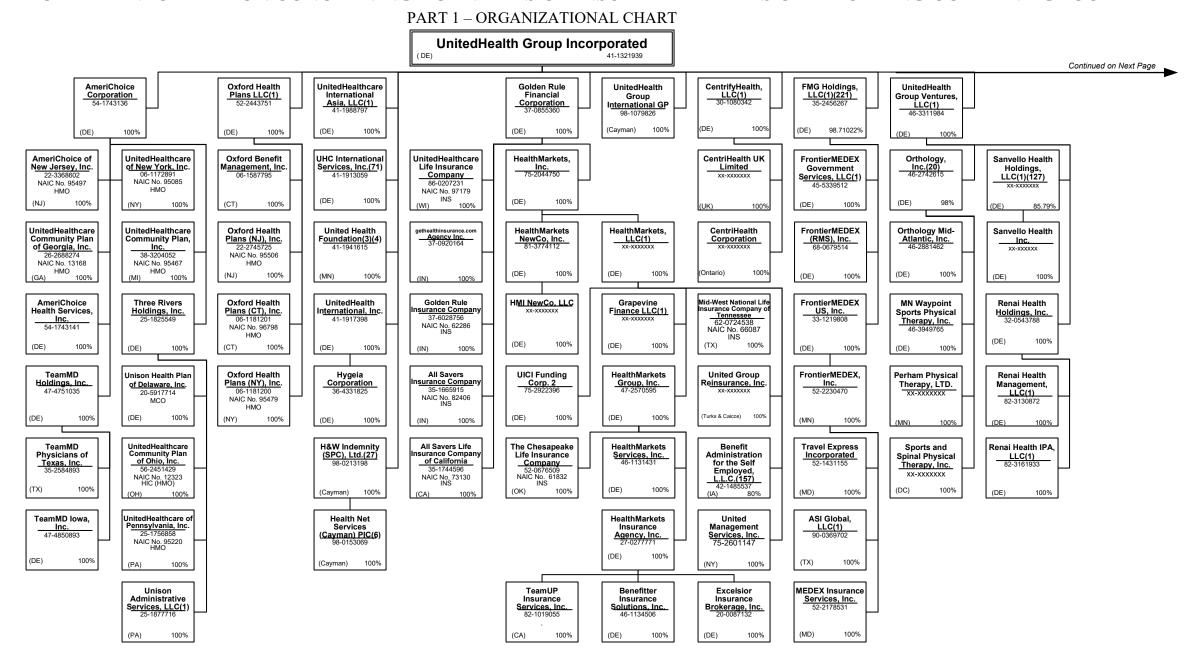
SCHEDULE T - PREMIUMS AND OTHER CONSIDERATIONS

Current Year to Date - Allocated by States and Territories Direct Business Only Federal Employees Life and Health Annuity Property/ Casualty Active Accident and **Benefits** Premiums & Total Status Health Medicare Medicaid Other Columns 2 Deposit-Type Program Premiums States, etc (a) Title XVIII Title XIX Premiums consideration Premiums Through 7 Contracts 1. Alabama ΑL N. 2. Alaska ΑK N 3. Arizona ΑZ N. .0 4. Arkansas AR N 5. California CA N 6. Colorado CO N 7. Connecticut CT N 8. Delaware DE N District of Columbia DC 9. N 10. Florida FL N. .0 11. Georgia GA N 12. Hawaii. ΗΙ N. 13. Idaho ID N 14. Illinois Ш N 15. Indiana IN L 16. lowa. IΑ N 17. Kansas KS N 82.394.376 86.316.473 18. Kentucky 3.922.097 ΚY 19. Louisiana LA .N. .0 .0 20. Maine MF N 21. Maryland MD .N. .0 22. Massachusetts MA N 23. Michigan MI N 24. Minnesota MN N 25. Mississippi MS N 26. Missouri MO N. 27. Montana MT N 28. Nebraska NE N. .0 29. Nevada . ΝV N 30. New Hampshire. NH N 31. New Jersey N.I N 32. New Mexico NM N 33. New York NY N North Carolina 34. NC N 35. North Dakota ND N. .0 36. Ohio OH N 37. Oklahoma OK .N. .0 38. Oregon. OR N 39. Pennsylvania PA N 40. Rhode Island RI N South Carolina 41. SC N 42. South Dakota SD N 43. Tennessee. TN N 44. Texas TX N. .0 45. Utah. UT N 46. Vermont VT N. 47. Virginia. VA N 48. Washington WA N 49. West Virginia WV N 50. Wisconsin . WI N 51. Wyoming WY N. 52. American Samoa AS N 53. Guam GU .N. .0 54. Puerto Rico. PR N 55. U.S. Virgin Islands ... VI N Northern Mariana 56. Islands MP N 57. Canada CAN N Aggregate Other Aliens 58. OT XXX 82 394 376 86 316 473 59. Subtotal XXX 3 922 097 Reporting Entity 60. Contributions for Employee Benefit Plans XXX Totals (Direct Business) 82,394,376 3,922,097 86,316,473 XXX **DETAILS OF WRITE-INS** 58001. XXX 58002. XXX 58998. Summary of remaining write-ins for Line 58 from overflow page ..0 .0 .0 .0 .0 .0 ..0 .0 XXX Totals (Lines 58001 through 58003 plus 58998)(Line 58 above) XXX

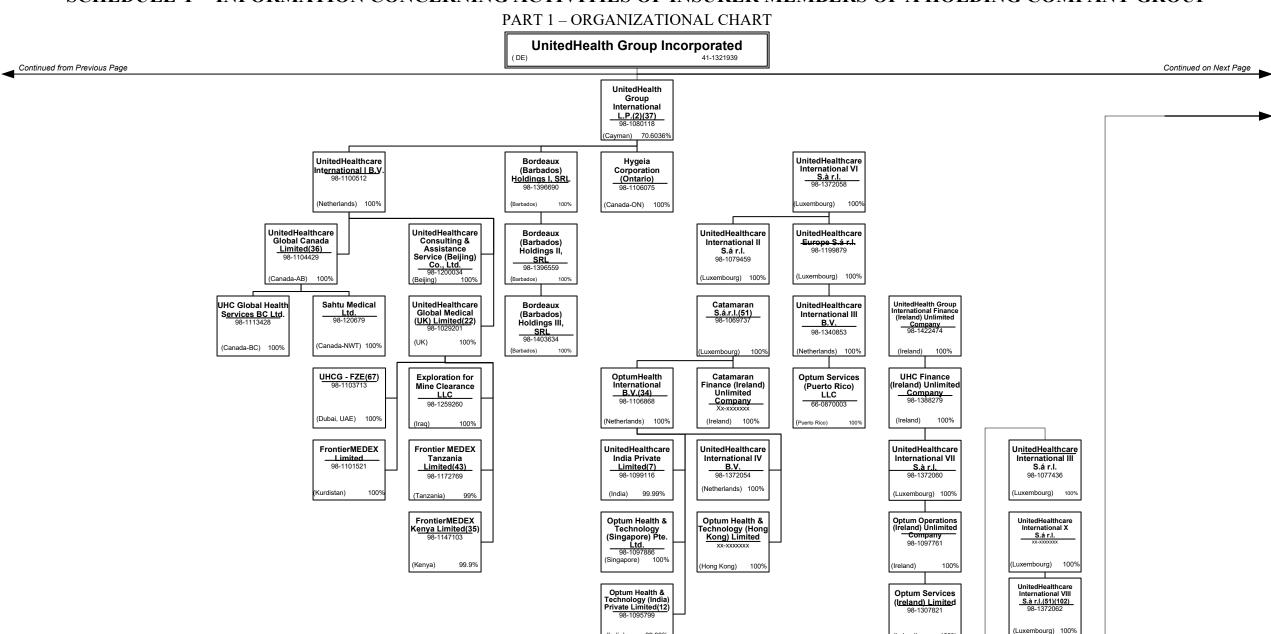
a) Active Status	s Counts:							
L - Licensed	or Chartered - License	d Insurance ca	arrier or domicile	ed RRG		2 R-R	Registered - Non-do	omiciled RRGs.
E - Eligible - I	Reporting entities eligi	ble or approve	d to write surplu	is lines in the sta	te	0 Q-Q	ualified - Qualified	or accredited r

Premiums allocated by state based upon Geographic Market.

SCHEDULE Y – INFORMATION CONCERNING ACTIVITIES OF INSURER MEMBERS OF A HOLDING COMPANY GROUP



SCHEDULE Y - INFORMATION CONCERNING ACTIVITIES OF INSURER MEMBERS OF A HOLDING COMPANY GROUP



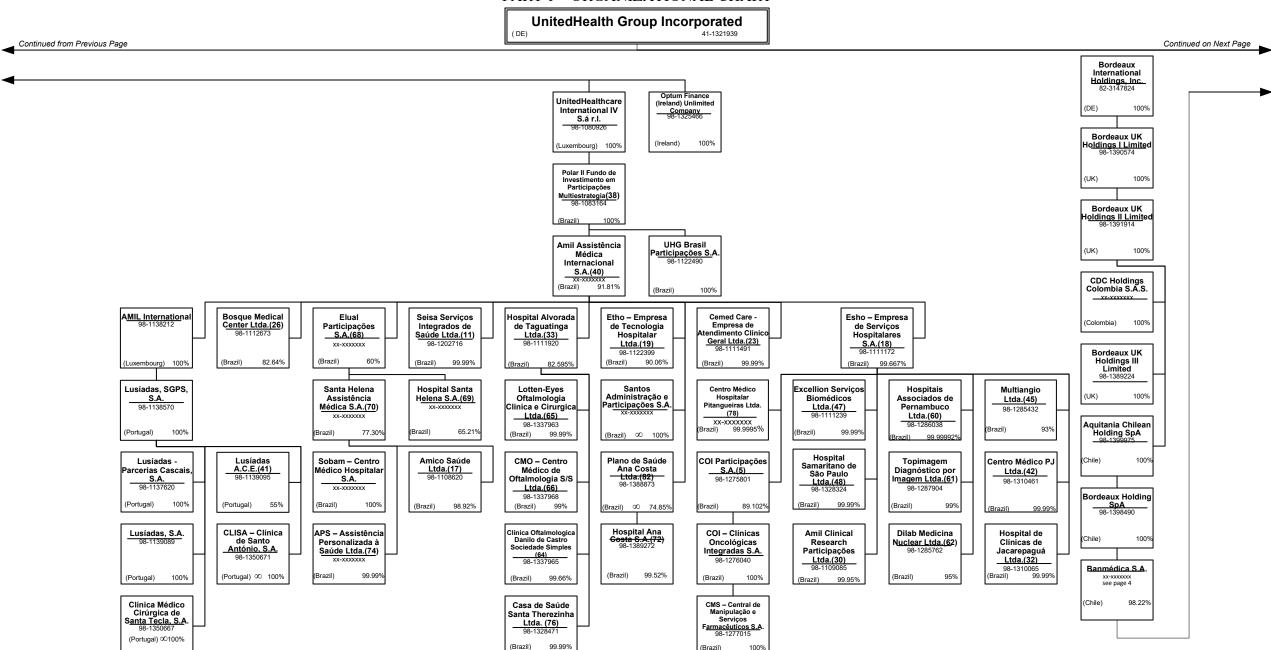
(India)

99.99%

100%

(Ireland)

Attachment B.2.b.v-2c 2019 Q2 Statement to Insurance Department



35

SCHEDULE Y – INFORMATION CONCERNING ACTIVITIES OF INSURER MEMBERS OF A HOLDING COMPANY GROUP

PART 1 – ORGANIZATIONAL CHART UnitedHealth Group Incorporated (DE) Continued from Previous Page United HealthCare Services, Inc. 41-1289245 Banmédica S.A.(236) 98-1444127 (MN) 100% Continued on Next Page 98.22859 (Chile) Vidaintegra S.A.(253) 98-1443076 Clínica Dávila y Saden S.A.(291) Empremédica S. A.(277) Banmédica Colmedica Isapre Vida Tres Inversiones Centro de Internacional Medicina S.A.(286) ervicios Médicos Clínicas Santa Servicios S.A.(246) 98-1446132 María S.A. (265) SpA(297) Prepagada(272) Compartidos Banmédica **S.A.(237)** 98-1450490 99.92% 99.99% 99.999 99.999 (Colombia) 76.279 Chile) 99.99% 99.99% (Chile) 99.99 Pacífico S.A. Banmédica Unidad Médica Help Service Clínica Alameda Servicios Clínica Bío Bío Clínica Vespucio Inmobiliaria Inmobiliaria Diagnóstico S.A.(273) Entidad S.A.(287) S.A.(254) 98-1459640 Integrados de Salud Ltda.(247) S.A.(266) 98-1443171 S.A.(270) Clínica Santa Apoguindo 3600 Colombia SpA Prestadora de María S.A.(238) Ltda.(293) Salud(278) 99.99% Colombia) 100% (Chile) 99.849 (Chile) 99.999 99.7% (Colombia) 92.38% (Chile) (Chile) 99.43% (Chile) Tecnologías de Clínica Sánchez Ferrer S.A.(274) Prosemedic S.A.C.(282) Administradora Clínica Santa Help S.A.(288) Omesa S.A.(255) Servicios Médicos Servicios Médicos Isapre Banmédica Aliansalud Información en Clínica La Colina S.A.S.(302) María S.A.(242) Bío Bío Vespucio S.A.(239) 98-1448096 Salud S.A.(248) Entidad Limitada(267) Ltda.(271) Promotora de XX-XXXXXXX Salud S.A.(294) (Chile) 50% 99.999 99.99% 99.999 99.43% (Chile) 99.99% (Chile) (Chile) Colombia) 50% (Chile) 99% (Chile) 99% 76.29% Clínica San Borja Administradora Servicios de **Home Medical** Centros Médicos y Clínica Ciudad del Sociedad Editorial Oncocare Centro de Central de Fundación S.A.C.(275) (La Esperanza del Country S.A.(292) 98-1446125 Entrenamiento er S.A.(289) 98-1452260 Dentales Multimed Entrenamiento en Reanimación y Mar S.A.(268) Compras SpA para la Ciencia Banmédica Perú S.A.)(283) Competencias Ltda.(256) Limitada. (240) revención Limitad (CERP)(249) Clínicas Ltda.(243) XX-XXXXXXX 1009 80% (Colombia) 50% 99.9% (Chile) 99 99% (Chile) 1009 (Chile) Colombia) 76.299 99.999 99% 99.99% (Chile) Análisis Clínicos Medical Hilfe Administradora Recaudación y Vida Tres Sistema de Clínica del Sociedad de Servicios Médicos Promotora Country S.A.(301 Ciudad del Mar ML S.A.C.(284) Country S.A.(298) Administración S.A.(290) Médica Centrome rversiones Santa Cobranzas Internacional María S.A.(244) S.A.(257) 98-1451601 Ltda.(269) S.A.(241) 98-1444067 Hospitalaria Honoday S.A.C.(276) Ltda.(250) Colombia) 50% (Colombia) 50% 99.74% 74.25% 99% 99.87% (Chile) (Chile) (Chile) (Chile) 99.99% 99.99% Centro Médico Patrimonio Servicios Médicos Centromed Diagnóstico Inmobiliaria Inmobiliaria Doctor + Constructora e S.A.C.(279) Odontológico Autónomo Nueva Santa María Quilpué S.A.(258) Ecotomográfico Viñamed Inmobiliaria Apoquindo Americano Clinica - PANC. Limitada (245) Ltda.(262) lagapog S.A.(25 S.A.(295) Centromed (299) xx-xxxxxx S.A.C.(285) xx-xxxxxxx Ltda.(261) 99 999 93 459 (Colombia) 65.17% 99.18% (Chile) 50% (Chile) (Chile) 99.99% (Chile) Laboratorio ROE Servicios Médicos Diasnóstico por Inmobiliaria Clínica San Felipe Country Scan Ltda.(300) Laboratorios Scanner Inmobiliaria e Apoquindo 3001 S.A.(280) 98-1456202 S.A.(281) 98-1462343 Amed Quilpué Centromed Médicos Amed Imágenes Inversiones Quilpué S.A.(259) S.A.(260) S.A.(296) S.A.(263) Centromed Alameda S.A.(252) Ltda.(264) 98-1460347 Colombia)

99.9%

Attachment B.2.b.v-2c 2019 Q2 Statement to Insurance Department

(Chile)

99.9%

(Chile)

84.5%

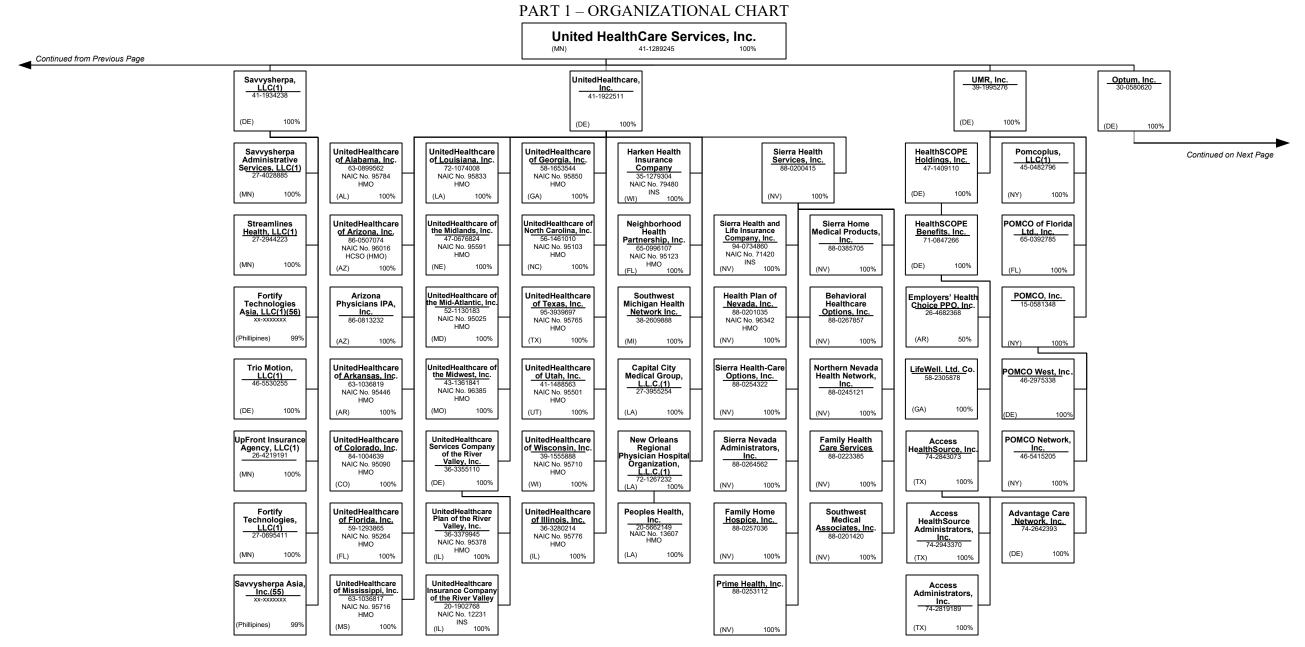
99.98%

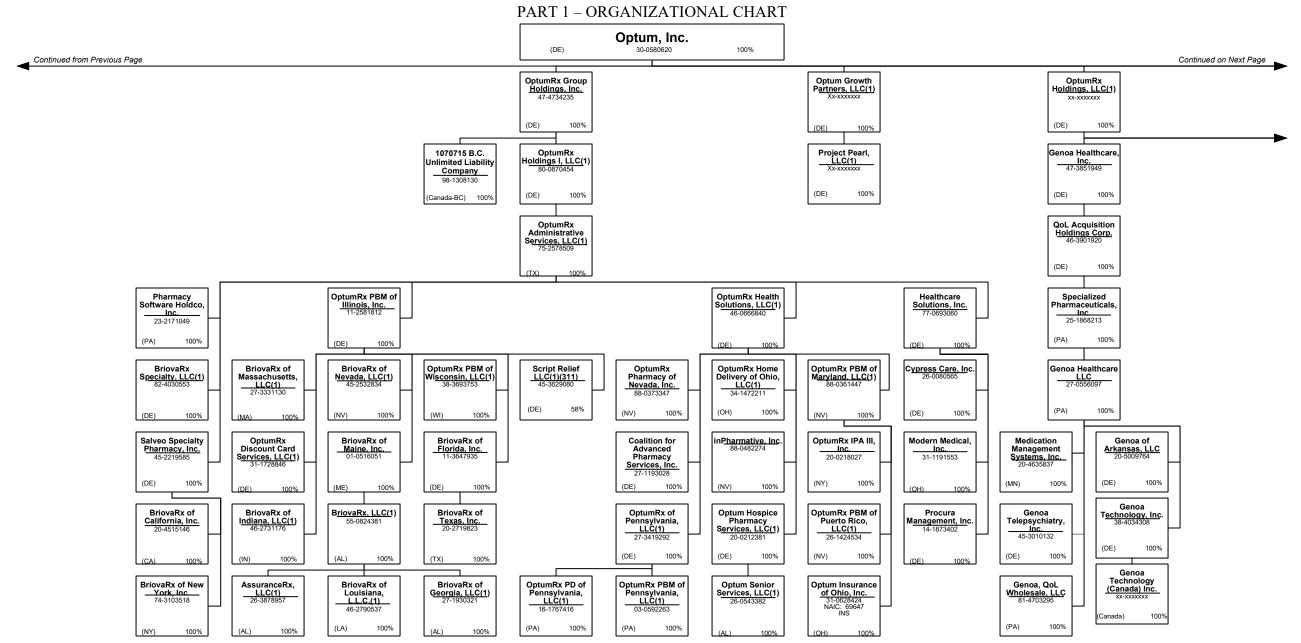
(Chile)

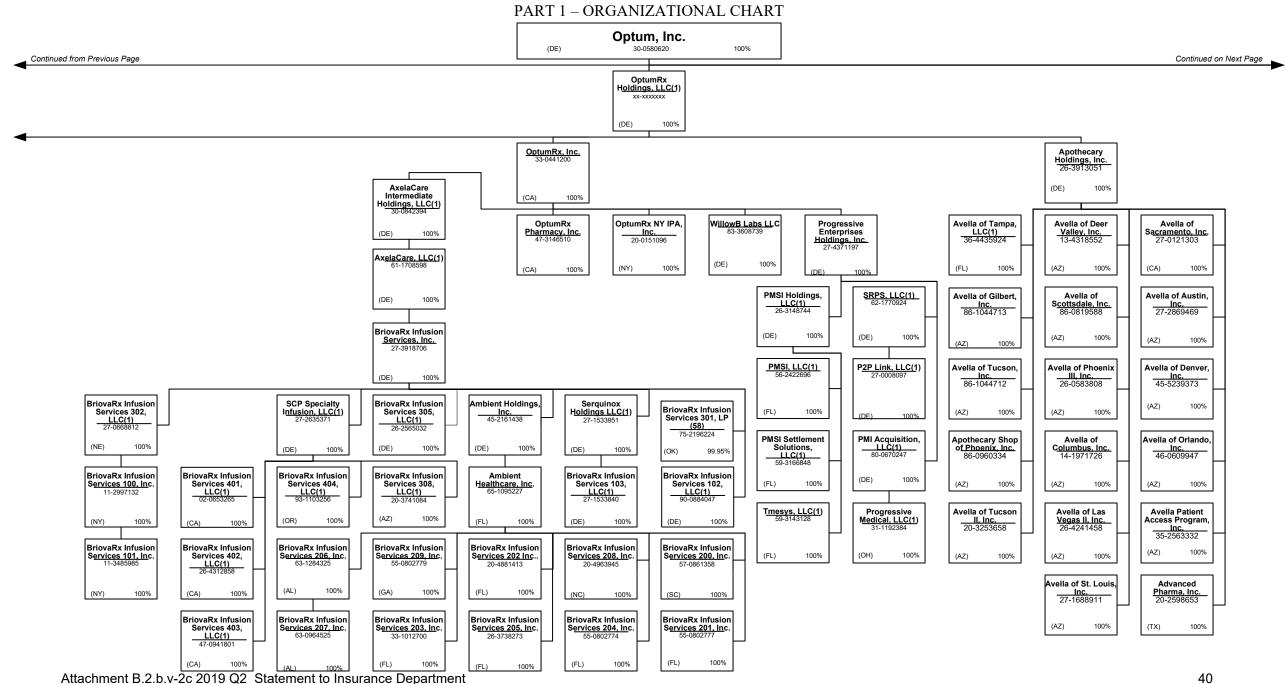
(Chile)

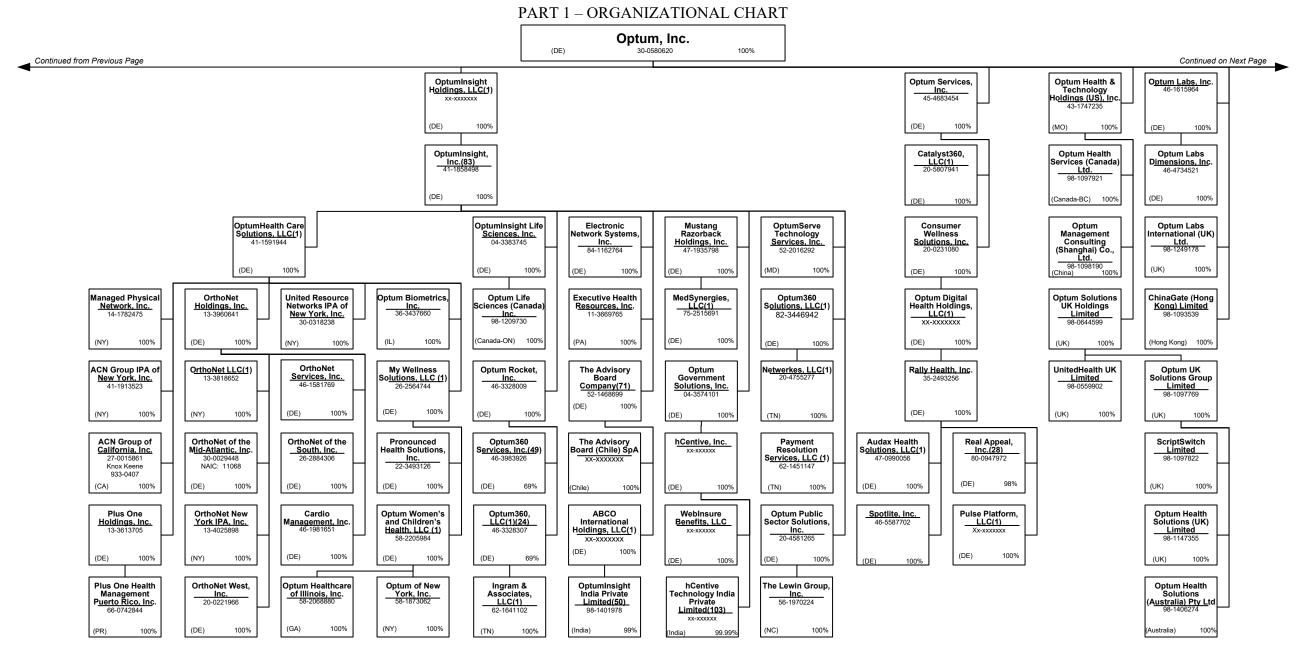
99.99%











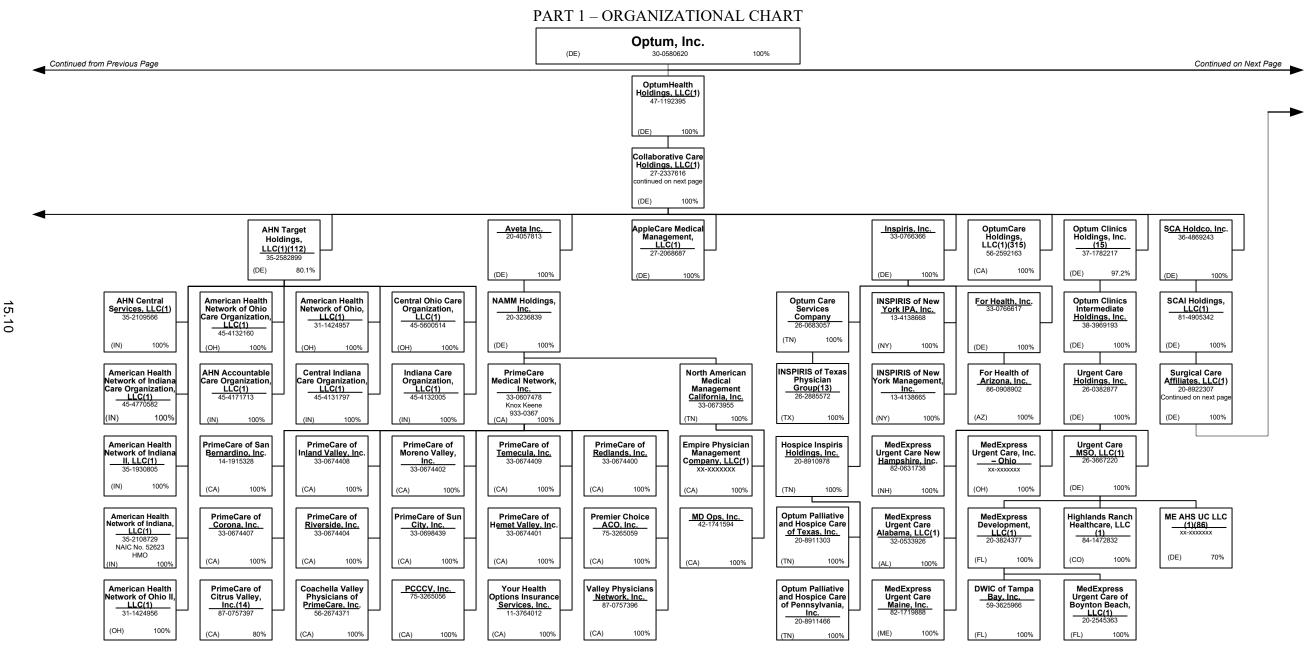
100%

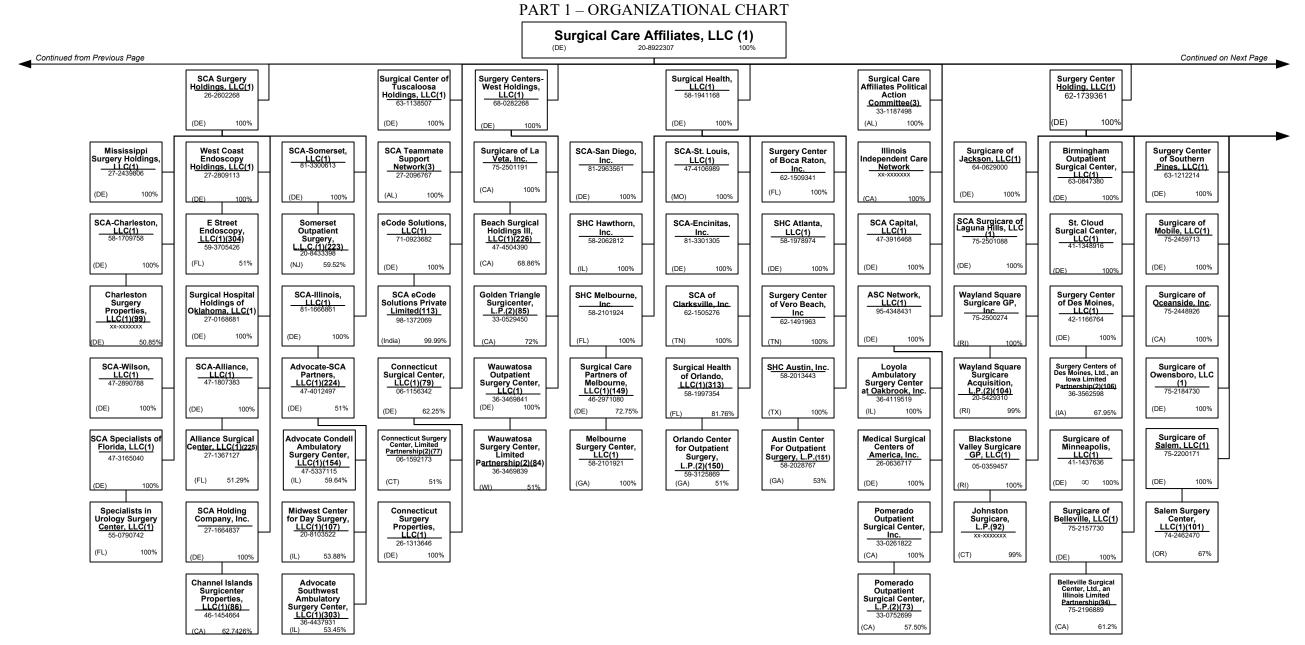
100%

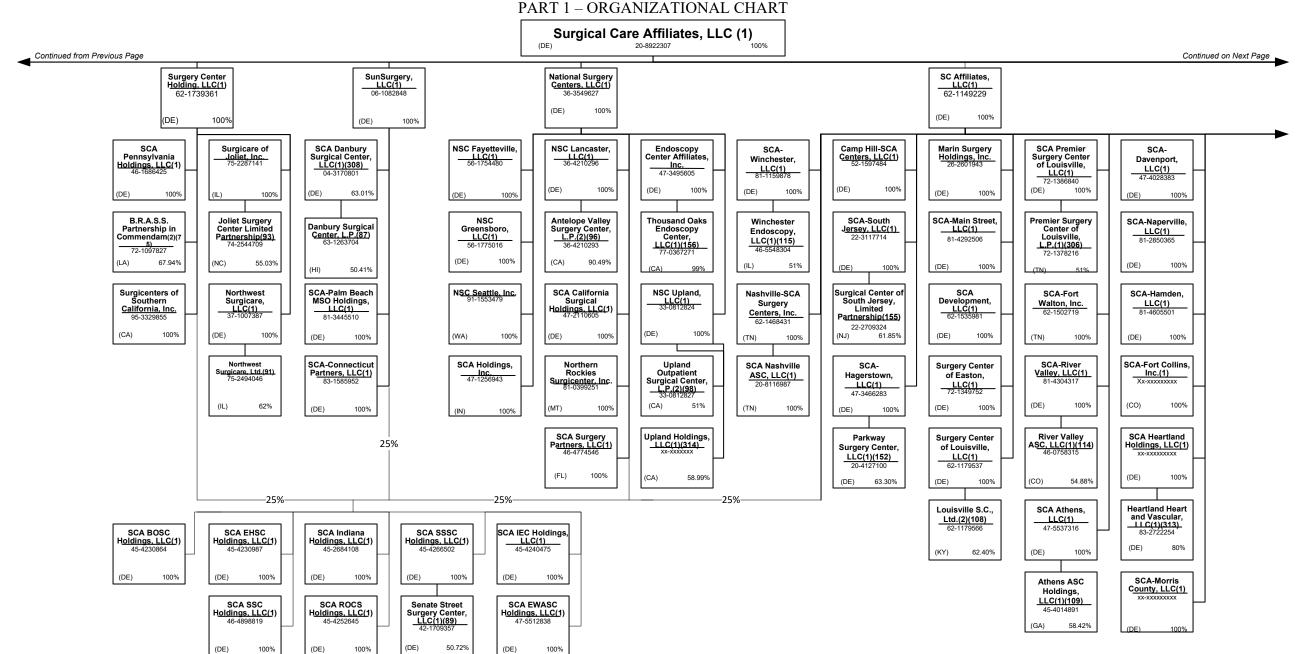
(TX)

2

100%








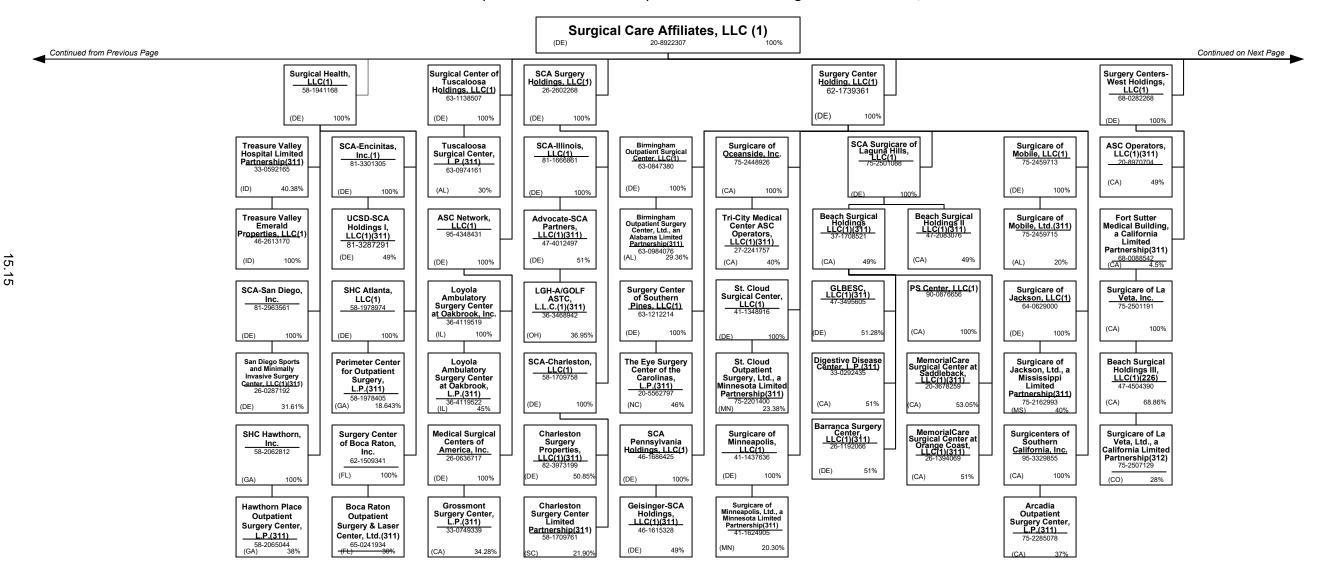
PART 1 – ORGANIZATIONAL CHART Surgical Care Affiliates, LLC (1) 20-8922307 Continued on Next Page Continued from Previous Page SC Affiliates, LLC(1) 62-1149229 (DE) 100% SCA-Albuquerque SCA-PORTLAND SCA-MC VBP, Inc SCA-Palm Beach SCA-Spartanburg SCA Austin SCA-Phoenix, Surgery Center of Summerlin. Redlands-SCA SCA-Swiftpath, LLC(1) SCA-San Luis SCA-Sand LLC(1) 81-4139195 MSO Holdings, Holdings, LLC(1 Surgery Centers, Surgery Properties, Inc. Holdings, LLC(1) LLC(1) 81-1367813 Obispo, LLC(1) Lake, LLC(1) LLC(1) LLC(1) 82-4499088 47-5014406 47-2785908 81-2455241 81-3445510 94-3115627 63-1184216 (DE) 100% (DE) 100% (CA) 100% (DE) 100% (DE) 100% (DE) 100% (DE) 100% (DE) 100% (FL) 100% 100% SCA-Anne SCA-DTC SCA-Midway **Greater Hartford** SCA-Wake Forest **SCA Stonegate** Sand Lake Pueblo-SCA Redlands SCA-Kissing SCA-SCA-Honolulu, Arundel, LLC(1) 82-4763869 Management, LLC(1) Surgery Center, LLC(1) amels Holdings LLC(1) Holdings, LLC(1) ASC, LLC(1) LLC(1) Holdings, LLC(1) Ambulatory Mecklenburg SurgiCenter, LLC(1) Surgery LLC(1)(116) 62-1506650 Development Center(140) Corp. 94-3115625 62-1184188 (FL) 100% (DE) 100% (DE) 100% (DE) 100% (CO) 52.45% (DE) 100% (NC) 100% 100% DTC Surgery Stonegate Surgery Surgery Center at Kissing Camels. SCA-IT Holdings, Charlotte-SC, SCA-Bethesda. SCA-Naples, SCA-Western SCA-Sparta, SCA-Mobile Louisville-SC SCA-Mt. LLC(1) 82-3857984 LLC(1) 82-3002171 LLC(1) 47-3930052 Center. LLC(1) Connecticut. Center. Properties, Inc. LLC(1) LLC(1) Pleasant. LLC(1)(100) LLC(1) L.P.(2)(148) LLC(1)(125) 47-2676325 62-1262567 80-0070617 62-1179538 LLC(1) 82-5181311 20-1211544 62-1506655 100% (DE) (DE) (DE) (DE) 55% 100% (DE) 55% 100% 100% (DE) 100% (DE) 100% (DE) 100% (DE) 100% 100% SCA-ND VBP, Inc SCA-Cherry Creek, LLC(1) PHYSICIANS DAY Massachusetts SCA-Memorial Nestern Connecticu SCA Cedar Park Specialty SCA-Shelby Mt. Pleasant SCA-Colorado SCA-Santa Orthopedic Surgical Ce<u>nter, LLC(1)(170</u>) Avenue Surgery SURGERY City, LLC(1) Holdings, LLC(1) Surgical 81-1347328 Springs, LLC(1) Surgery Center, Development Rosa, Inc. Center CENTER L.P.(2)(117) 62-1506649 Center, Corp. 88-0185362 06-1521999 LLC(1)(142) LLC(1)(136) LLC(1)(227) 62-1179532 20-0815305 (DE) 100% 59-3438026 20-3412545 51% (DE) 56.69% 100% (NV) 100% (TN) 100% (TN) 98% 61.38% 100% Surgery Center at SPINETRACK 20/ SCA-Westover SCA-Pocono, **Memorial City** SCA-Midlands, Cedar Park SCA-Paoli, Memphis-SC, SCA-Mokena, Maryland-SCA Surgery Center of Hills, LLC(1) 82-3689825 Cherry Creek, LLC LLC(1) 47-1620189 LLC(1) 82-2455773 20, Inc. Muskogee, LLC(1) Holdings, Surgery Center. LLC(1) LLC(1) LLC(1) Centers, LLC(1) LLC(1)(167) 82-4964787 LLC(1)(139) 63-1194204 27-2533497 (CO) 55% (DE) 100% (DE) 100% (DE) 100% 100% (DE) 100% (DE) 100% 51% 100% SCA-Franklin, SCA-Mile High Holdings, LLC(1) SCA-Woodlands SCA Hays Holdings, LLC(1) SCA-Freeway **Memorial City** Paoli **Shelby Surgery** SCA-Mokena Maryland Muskogee LLC(1) Partners, LLC(1)(168) Holdings, LLC(1) Holdings, LLC(1) Surgical Investors, Ambulatory Properties, Inc. Properties, Ambulatory 47-3641516 LLC(1) 82-3535257 83-1093787 82-3528300 47-5064834 Surgery LLC(1) 81-132046 Centers(111) 20-4209261 Center(228) 52-1456812 62-1595402 (DE) 100% (DE) 78.879 (DE) 100% (DE) 100% (DE) 100% (TN) 100% (DE) 100% (MD) 50% (PA) 51% 100% 100% Arise Physician Franklin Surgical Freeway **Derry Surgical** Mile High INOV8 Surgical at Surgery Center of Three Rivers Paoli Surgery Memphis-SP, Southwest Montgomery Memorial City, Surgicenter of SurgiCenter, LLC(1)(141) The Woodlands, Surgical Care, L.P.(2)(305) Group 46-4843100 Center. **Surgery Center** Center. LLC(1) Surgery Center. LLC(1)(166) LLC(1)(144) Houston, LLC(1) 47-5640889 LLC(1)(171) L.P.(229) LLC(1)(312) 62-1590324 Limited LLC(1)(131) 62-1547618 36-4369359 Partnership(119) 82-3453993 (xx) 100% 52-1401868 (CO) 55% (OR) 100% (SC) 55.51% (TN) 100% (IL) 64.25% (CA)

15.13



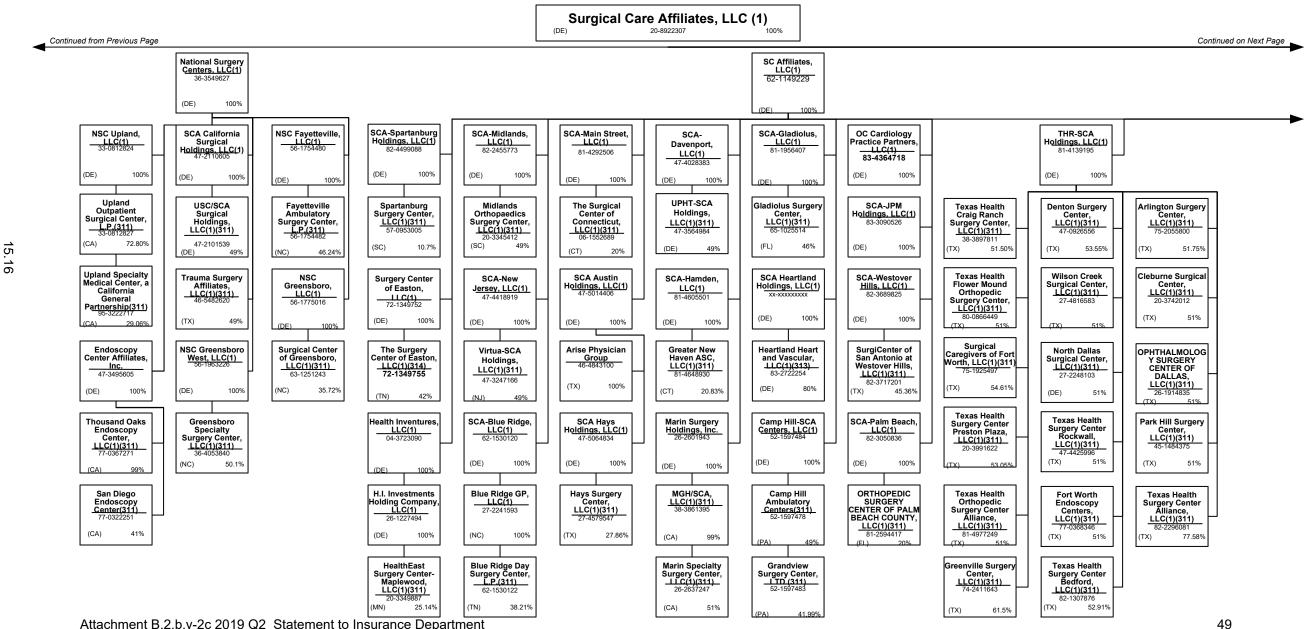
PART 1 – ORGANIZATIONAL CHART

NOTE: All Companies below are minority owned entities of Surgical Care Affiliates, LLC.



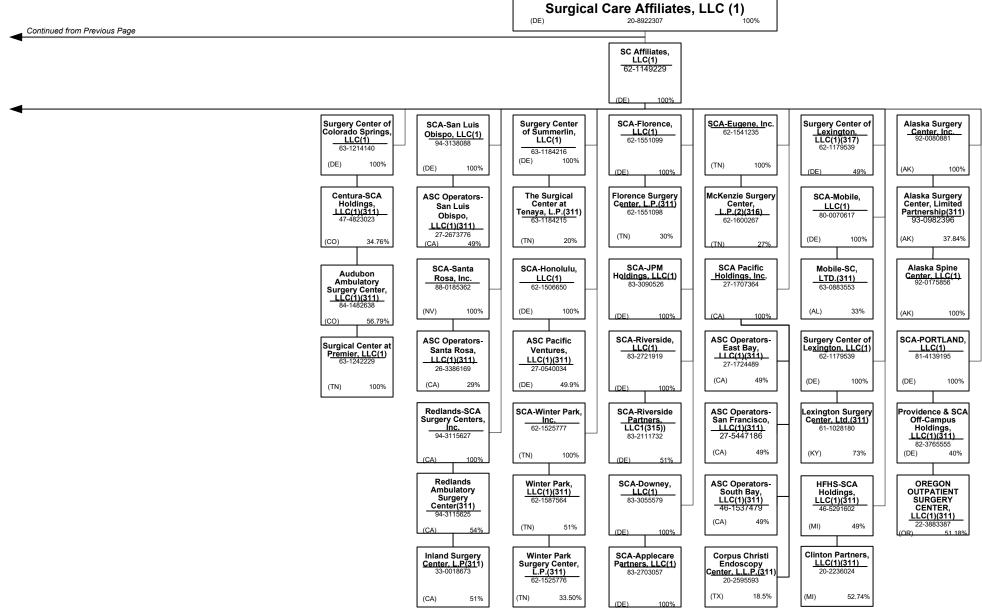
PART 1 – ORGANIZATIONAL CHART

NOTE: All Companies below are minority owned entities of Surgical Care Affiliates, LLC.



PART 1 – ORGANIZATIONAL CHART

NOTE: All Companies below are minority owned entities of Surgical Care Affiliates, LLC.



PART 1 – ORGANIZATIONAL CHART

Physician Owned Entities

	Domiciliary			Domiciliary			Domiciliary	
Name	Location	ID Number	Name	Location	ID Number	Name	Location	ID Number
AppleCare Hospitalists Medical Group, Inc.	CA	14-1890491	MedExpress Primary Care West Virginia, Inc.	wv	82-4401181	Northridge Medical Group, Inc.	CA	
AppleCare Medical ACO, LLC	CA	45-2852872	MedExpress Primary Care Wisconsin, S.C.	WI	81-4563448	NPN IPA Washington, PLLC	WA	
AppleCare Medical Group St. Francis, Inc.	CA	33-0845269	MedExpress Urgent Care - New Jersey, P.C.	NJ	45-5388778	Optum Clinic, P.A.	TX	75-2778455
AppleCare Medical Group, Inc.	CA	33-0898174	MedExpress Urgent Care - Northern New Jersey PC	NJ	83-2089623	Optum Medical Services of California, P.C.	CA	30-0826311
ARTA Health Network, P.C.	CA		MedExpress Urgent Care Arizona, P.C.	AZ	81-4030280	Optum Medical Services, P.C.	NC	45-3866363
ARTA Western California, Inc.	CA		MedExpress Urgent Care Arkansas, P.A.	AR	46-4348120	Physician Associates of the Great San Gabriel Valley	CA.	
Aspectus, Inc.	MA	04-3403101	MedExpress Urgent Care California, P.C.	CA	82-0930142	Physician Partners Medical Group, Inc.	CA	30-0516439
Better Health Value Network, LLC	WA		MedExpress Urgent Care Connecticut, P.C.	CT	81-1956812	Physicians Care Network, L.L.C.	WA	
Bexar Imaging Center, LLC	TX	22-3858211	MedExpress Urgent Care Idaho, P.C.	ID	82-1135336	Polyclinic Management Services Company, LLC	WA	
California Spring Holdings, PC	CA	81-0881243	MedExpress Urgent Care Illinois, P.C.	IL	47-4308614	Primary Care Associated Medical Group, Inc.	CA	33-0527339
Centers for Family Medicine, GP	CA	33-0483510	MedExpress Urgent Care Iowa, P.C.	IA	81-5353472	Prime Community Care, Inc.	CA	30-0516440
Centers for Family Medicine, GP	CA	33-0483510	MedExpress Urgent Care Kansas, P.A.	KS	47-1919283	ProHEALTH Accountable Care Medical Group, PLLC	NY	45-4469117
David Moen, M.D. P.C.	NY		MedExpress Urgent Care Minnesota P.C.	MN	81-1125396	ProHEALTH Ambulatory Surgery Center, Inc.	NY	11-3447394
David R. Ferrell, M.D., P.C.	NV	45-2380022	MedExpress Urgent Care Missouri P.C.	MO	47-3132625	ProHEALTH Care Associates LLP	NY	11-3355604
Day-Op Center of Long Island Inc.	NY	45 2300022	MedExpress Urgent Care North Carolina, P.C.	NC	81-5138747	ProHealth Physicians, P.C.	ст	06-1469068
Durable Medical Equipment, Inc.	MA	04-3106404	MedExpress Urgent Care Oregon, P.C.	OR	82-1919436	ProHealth Physicians. P.C.	CT	06-1469068
Everett Physicians, Inc. P.S.	WA	81-1625636	MedExpress Urgent Care Rhode Island, P.C.	RI	81-5362765	ProHEALTH Urgent Care Medicine of New Jersey LLP	NJ	47-5661535
First Hill Surgery Center, LLC	WA	01-1023030	MedExpress Organi Care Knode Island, P.C. MedExpress Urgent Care South Carolina, P.C.	SC	81-5380706	ProHEALTH Urgent Care Medicine, PLLC	NY	46-1883579
Greater Phoenix Collaborative Care, P.C.	AZ	27-2337725	MedExpress Organi Care Texas, P.A.	TX	47-5147441	Redlands Family Practice Medical Group, Inc.	CA	56-2627067
Greater Phoenix Collaborative Care, P.C.	AZ	27-2337725	MedExpress Orgent Care Vashington, P.C.	WA	82-2443118	Reliant Medical Group The Endoscopy Center, LLC	MA	20-5251393
HealthCare Partners Affiliates Medical Group	CA	27-2557725	MedExpress Orgent Care Washington, P.C. MedExpress Urgent Care Wisconsin, S.C.	WI	81-4281678	Reliant Medical Group, Inc.	MA	22-2912515
HealthCare Partners Associates Medical Group.	CA						NJ.	
			MedExpress Urgent Care, Inc. – West Virginia	wv	26-4546400	Riverside Pediatric Group, P.C.	NV	22-3624555
HealthCare Partners Medical Group, P.C.	CA		MedExpress Urgent Care, P.C. – Georgia	GA	47-1804667	Robert B. McBeath, M.D. II, P.C.		86-0857176
Homecare Dimensions of Florida, Inc.	TX		MedExpress Urgent Care, P.C Indiana	IN	90-0929572	Robert B. McBeath, M.D. III, P.C.	NV	
Homecare Dimensions, Inc.	TX		MedExpress Urgent Care, P.C. – Maryland	MD	45-3461101	Robert B. McBeath, M.D., Professional Corporation	NV	88-0310956
IN Style OPTICAL, LLC	MA	27-3296953	MedExpress Urgent Care, P.C. – Massachusetts	MA	47-1857908	Sanvello Behavioral Health Services, P.A.	DE	84-1754732
Inland Faculty Medical Group, Inc.	CA	33-0618077	MedExpress Urgent Care, P.C. – Michigan	MI	46-4793937	Surgical Eye Experts, LLC	MA	
Inspiris Medical Services of New Jersey, P.C.	NJ	45-2563134	MedExpress Urgent Care, P.C. – Oklahoma	OK	47-1824365	Surgicare of La Veta, Ltd.	CA	75-2507129
INSPIRIS of Michigan Medical Services, P.C.	MI	27-1561674	MedExpress Urgent Care, P.C. – Pennsylvania	PA	26-3750502	Talbert Medical Group, P.C.	CA	100000000000000000000000000000000000000
INSPIRIS of New York Medical Services, P.C.	NY	13-4168739	MedExpress Urgent Care, P.C. – Tennessee	TN	45-4973138	TeamMD Physicians, P.C.	IA	30-0445773
INSPIRIS of Pennsylvania Medical Services, P.C.	PA		MedExpress Urgent Care, P.C Virginia	VA	45-3123110	The Everett Clinic, PLLC	WA	91-0214500
March Vision Care Group, Incorporated	CA	95-4874334	MedExpress Urgent Care, P.S.C Kentucky	KY	83-1565124	The Polyclinic, PLLC	WA	
March Vision Care IPA, Inc.	NY	27-3115058	MedExpress, Inc Delaware	DE	45-5436856	Urgent Care New York, P.C.	NY	82-2400620
Mat-Rx Development, L.L.C.	TX	43-1967820	Medical Support Los Angeles, A Medical Corporation	CA	95-4708497	USMD of Arlington GP, L.L.C.	TX	73-1662757
ME Urgent Care Nebraska, Inc.	NE	81-0936574	Memorial Healthcare IPA, GP	CA	95-4688463	Waypoint Minnesota PC	MN	46-2854394
MedExpress Employed Services, Inc.	DE	81-1265129	Memorial Healthcare IPA, GP	CA	95-4688463	WellMed Medical Group, P.A.	TX	74-2574229
MedExpress Primary Care Arizona P.C.	AZ	81-4550969	MHCH, Inc.	CA	80-0507474	WellMed Network of Florida, Inc.	TX	35-2314192
MedExpress Primary Care Kansas, P.A.	KS	81-4605885	Mobile Medical Services, P.C.	NY	30-0445773	WellMed Networks, Inc.	TX	74-2889447
MedExpress Primary Care Maryland, P.C.	MD	82-3384324	Monarch Health Plan, Inc.	CA	22-3935634	WellMed of Las Cruces, Inc.	TX	92-0183013
MedExpress Primary Care Massachusetts, P.C.	MA	82-1096099	Monarch HealthCare, A Medical Group, Inc.	CA	33-0587660	WND Medical, PLLC	TX	45-2158334
MedExpress Primary Care Minnesota P.C.	MN	81-4396738	Monarch Hospice, LLC	CA	30-0606451	XLHome Michigan, P.C.	MI	46-3537249
MedExpress Primary Care Oklahoma, P.C.	ОК	83-1077265	Mosaic Management Services, Inc.	CA		XLHome Northeast, P.C.	NJ	45-5530241
MedExpress Primary Care South Carolina, P.C.	sc	83-0764858	NAMM Medical Group Holdings, Inc.	CA	56-2627070	XLHome Oklahoma, Inc.	OK	46-2931689
MedExpress Primary Care Virginia, P.C.	VA	82-3395792	NAMM MGH, Inc.	CA	61-1627269	XLHome, P.C.	MD	27-3543997

PART 1 – ORGANIZATIONAL CHART

Notes

All legal entities on the Organization Chart are Corporations unless otherwise indicated.

- (1) Entity is a Limited Liability Company
- (2) Entity is a Partnership
- (3) Entity is a Non-Profit Corporation
- 4) Control of the Foundation is based on sole membership, not the ownership of voting
- COI Participações S.A. is 89.10289% owned by Esho Empresa de Serviços Hospitalares S.A. and 10.8971% owned by COIPAR Participações S.A.
- 6) Health Net Services (Cayman) PIC is a Cayman exempted company
- (7) UnitedHealthcare India Private Limited is 99.999335% owned by OptumHealthInternational B.V. and 0.000665% owned by UnitedHealth International, Inc. OptumHealth International BV holds 100% of the issued preference shares.
- (8) General partnership interests are held by United HealthCare Services, Inc. (89.77%) and by UnitedHealthcare, Inc. (10.23%). United HealthCare Services, Inc. also holds 100% of the limited partnership interests. When combining general and limited partner interests, United HealthCare Services, Inc. owns 94.18% and UnitedHealthcare. Inc. owns 5.83%.
- (9) Newton Holdings, LLC, is 80.1% owned by Collaborative Care Holdings, LLC and the remaining 19.9% is owned by outside shareholders.
- (10) WellMed Medical Management, Inc. is 85% owned by Collaborative Care Holdings, LLC and 15% owned by WMG Healthcare Partners, L.P.
- (11) Seisa Serviços Integrados de Saúde Ltda is 99.99% owned by Amil Assistência Médica Internacional S.A. and 0.00001% owned by Cemed Care – Empresa de Atendimento Clinico Geral Ltda.
- (12) Optum Health & Technology (India) Private Limited is 99.9995% owned by OptumHealth International B.V. and 0.0005 % owned by United Behavioral Health.
- (13) INSPIRIS of Texas Physician Group is a Texas non-profit (taxable) whose sole member is Inspiris Services Company.
- (14) PrimeCare of Citrus Valley, Inc. is 80% owned by PrimeCare Medical Network, Inc. and 20% owned by Citrus Valley Medical Associates, Inc.
- (15) Optum Clinics Holdings, Inc. is 97.2% owned by Collaborative Care Holdings, LLC and 2.8% is owned by external shareholders.
- (16) Optum Global Solutions (India) Private Limited is 99.999466 % owned by Optum Global Solutions International BV and 0.000534% UnitedHealth International, Inc. as nominee of Optum Global Solutions International BV per India requirement to have two shareholders.
- (17) Amico Saúde Ltda. is 98.927933% owned by Santa Helena Assistência Médica S.A. and 1.072067% owned by Cemed Care – Empresa de Atendimento Clinico Geral Ltda.
- (18) Esho Empresa de Serviços Hospitalares S.A. is 99.667% owned by Amil Assistência Médica Internacional S.A.and the remaining 0.31798923769% is owned by external shareholders and 0.01462081847% is owned by Treasury Shares.
- (19) Etho Empresa de Technologia Hospitalar Ltda. 82.642% owned by Amil Assistência Médica Internacional S.A.and 17.358% owned by an external shareholder.
- (20) Orthology, Inc. is 98% owned by UnitedHealth Group Ventures, LLC and 2% owned by external shareholders.
- (21) Medalliance Net Ltda. is owned 99.999985% by Optum Health & Technology Serviços do Brasil Ltda. and 0.000015% by UHG Brasil Participações S.A.
- (22) Branch offices in Iraq and Uganda.

- (23) Cemed Care Empressa de Atendimento Clínico Geral Ltda. Is 99.9999996% owned by Amil Assistência Médica Internacional S.A. and 0.000004% owned by Esho – Empresa de Servicos Hospitalares S.A.
- (24) Optum 360, LLC is 69% owned by Optum Rocket, Inc; the remaining 31% is owned by external holders.(25) Optum Health & Technology Serviços do Brasil Ltda. is 99.998364% owned by Optum Global Solutions International B.V. and the remaining 0.001636% is owned by OptumInsight, Inc.
- (26) Bosque Medical Center Ltda. is 82.64% owned by Amil Assistência Médica Internacional S.A. and 17.3521% owned by Esho Empresa de Servicos Hospitalares S.A.
- (27) H&W Indemnity (SPC), Ltd. is an exempted segregated portfolio company organized under the laws of the Cayman Islands and holds a Cayman insurance license.
- (28) Real Appeal, Inc. is 98% owned by Rally Health, and the remaining 2% is owned by external shareholders.
- (29) Optum Global Solutions (Philippines), Inc. is 99.992% owned by Optum Global Solutions International B.V., and the remaining 0.008% is held by individual shareholders who are directors of the company.
- (30) Amil Clinical Research Participações Ltda. is 99.95% owned by Esho Empresa de Serviços Hospitalares S.A. and 0.05% owned by Cemed Care – Empresa de Atendimento Clinico Geral Ltda.
- (31) Imed Star Serviços de Desempenho Organizacional Ltda. is 99.99998% owned by Optum Health & Technology Serviços do Brasil Ltda and 0.00002% owned by UHG Brasil Participações S.A.
- (32) Hospital de Clínicas de Jacarepaguá Ltda. is 99.999999% owned by Esho Empresa de Serviços Hospitalares S.A. and 0.000001% is owned by Cemed Care – Empresa de Atendimento Clínico Geral Ltda.
- (33) Hospital Alvorada Taguatinga Ltda. is 82.595% owned by Amil Assistência Médica Internacional S.A, 9.90% by Bosque Medical Center Ltda., and 5.06% is owned by Hospital Samaritano de São Paulo Ltda.
- (34) Registered as foreign shareholder in Brazil.
- (35) FrontierMEDEX Kenya Limited is 99.9% owned by UnitedHealthcare Global Medical (UK) Limited and 0.1% owned by UnitedHealthcare International I B.V.
- (36) UnitedHealthcare Global Canada Limited is registered in Nova Scotia and Newfoundland& Labrador.
- (37) The limited partners of UnitedHealth Group International, L.P. include FMG Holdings, LLC (29.39634%), and UnitedHealth Group Incorporated (70.60366%).
- (38) Polar II Fundo de Investimento em Participações is a Brazilian private equity investment fund incorporated in the form of a closed-end condominium.
- (39) Optum Global Solutions International B.V. is 97.48% owned by Optum Technology, Inc. and 2.52% is owned by OptumHealth International B.V.
- (40) Amil Assistência Médica Internacional S.A. is 91.81% owned by Polar II Fundo de Investimento em Participações and the remaining 8.19% is owned by the former controlling shareholders of Amil Assistência Médica Internacional S.A.
- (41) Lusíadas A.C.E. is 55% owned by Lusíadas, SGPS, S.A., 10% owned by Lusíadas Parcerias Cascais, S.A., 20% owned by Lusiadas, S.A., 5% owned by Clínica Médico Cirúrgica de Santa Tecla, S.A. and 10% owned by CLISA – Clínica de Santo António, S.A.
- (42) Centro Médico PJ Ltda. is 99.99998% owned by Esho Empresa de Serviços Hospitalares S.A. and 0.00002% is owned by Cemed Care Empresa de Atendimento Clínico Geral Ltda.
- (43) Frontier Medex Tanzania Limited is 99% owned by UnitedHealthcare Global Medical (UK) Limited. The remaining 1% is owned by a former officer of Frontier MEDEX Limited and is being transferred to UnitedHealthcare International I BV.
- (44) Optum Solutions do Brasil Tecnologia e Serviços de Suporte Ltda., is 99.9999983%owned by Optum Health & Technology Serviços do Brasil Ltda and the remaining 0.000017% (1 quota) is owned by OptumInsight, Inc.

- (45) Multiangio Ltda. is 93% owned by Esho Empresa de Serviços Hospitalares S.A. and the remaining 7% is owned by external shareholders.
- (46) Polo Holdco, LLC is 80.1% owned by Collaborative Care Holdings, LLC and the remaining 19.9% being owned by an outside third party.
- (47) Excellion Serviços Biomédicos Ltda is 99.999997% owned by Esho Empresa de Serviços Hospitalares S.A. and 0.000003% is owned by Cemed Care Empresa de Atendimento Clínico Geral Ltda.
- (48) Hospital Samaritano de São Paulo Ltda. is 99.999998% owned by Esho Empresa de Serviços Hospitalares S.A.and the remaining 0.0000002% is owned by Hospital Alvorada Taguatinga Ltda.
- (49) Optum360 Services, Inc.is 69% owned by Optum Rocket, Inc. and the remaining 31% is owned by external investors.
- (50) OptumInsight India Private Limited is 99% owned by ABCO International Holdings, LLC and 1% owned by The Advisory Board Company.
- (51) Branch office located in the United States.
- (52) UnitedHealthcare Insurance Company has a representative office in Beijing, China.
- (53) ProHEALTH Medical Management, LLC is 80% owned by Collaborative Care Holdings, LLC and 20% owned by an external shareholder.
- (54) ProHEALTH Fitness of Lake Success, LLC is 82.62% owned by ProHEALTH Medical Management, LLC and 17.38% by an external shareholder.
- (55) Savvysherpa Asia, Inc. is 99% owned by Savvysherpa, LLC and the remaining 1% is owned by a number of individual shareholders.
- (56) Fortify Technologies Asia, LLC is 99% owned by Savvysherpa, LLC and the remaining 1% is owned by a number of individual shareholders.
- (57) Virtual Therapeutics Corporation is 67% owned by Savvysherpa, LLC and the remaining 33.4% is owned by an outside third party.
- (58) BriovaRx Infusion Services 301, LP is 99.95% owned by AxelaCare Holdings, Inc. with the remaining 0.05% interest as a limited partner being held by BriovaRx Infusion Services 305, LLC.
- (59) XLHealth Corporation holds 99.998%, UnitedHealth International, Inc. holds .002%.
- (60) Hospitais Associados de Pernambuco Ltda. is 99.99992% owned by Esho Empresa de Serviços Hospitalares S.A. and the remaining 0.00008% is owned by Hospital Alvorada Taguatinga Ltda
- (61) Topimagem Diagnóstico por Imagem Ltda.is 99% owned by Esho Empresa de Serviços Hospitalares S.A., and the remaining 1% interest is owned by external shareholders.
- (62) Dilab Medicina Nuclear Ltda is 95% owned by Esho Empresa de Serviços Hospitalares S.A. and the remaining 5% is owned by external shareholders.
- (63) WellMed Networks DFW, Inc. is 50% owned by WellMed Networks, Inc. and 50% owned by USMD Inc. WellMed Medical Management, Inc. controls 100% of WellMed Networks DFW.
- (64) Clinica Oftalmologica Danilo de Castro Sociedade Simples is 99.66% owned by Hospital Alvorada de Taguatinga Ltda. and the remaining 0.333333% is owned by Lotten-Eyes Oftalmologia Clinica e Cirurgica Ltda.
- (65) Lotten-Eyes Oftalmologia Clinica e Cirurgica Ltda. is 99.99% owned by Hospital Alvorada de Taguatinga Ltda.and the remaining 0.000012% is owned by Esho – Empresa de Serviços Hospitalares S.A.
- (66) CMO Centro Médico de Oftalmologia S/S Ltda. is 99% owned by Hospital Alvorada de Taguatinga Ltda. and the remaining 1% is owned by Lotten-Eyes Oftalmologia Clinica e Cirurgica Ltda.
- (67) UHCG-FZE is registered in the Dubai Silicon Oasis free zone.
- (68) Elual Participações S.A. is 60% owned by Amil Assistência Médica Internacional S.A. and 40% by Esho Empresa de Servicos Hospitalares S.A.

PART 1 – ORGANIZATIONAL CHART

Notes

All legal entities on the Organization Chart are Corporations unless otherwise indicated.

- (69) Hospital Santa Helena S.A. is 65.21% owned by Elual Participações S.A. and 33.60% owned by Esho – Empresa de Servicos Hospitalares S.A. and 1.19% is owned by external shareholder
- (70) Santa Helena Assistência Médica S.A. is 77.30% owned by Elual Participações S.A. and The remaining 22.29222% is owned by Amil Assistência Médica Internacional S.A. and 0.40649% is owned by external shareholder.
- (71) Registered branches in Australia and the UK.
- (72) Hospital Ana Costa S.A. is 99.52% owned by Plano de Saúde Ana Costa Ltda., 0.375900% is owned by Hospital Alvorada de Taguatinga Ltda, and 0.104634107% is owned by external shareholders.
- (73) The remaining 42.50% is owned by multiple sources.
- (74) The remaining 0.0001% is owned by Amil Assistência Médica Internacional S.A.
- (75) The remaining 32.06% is owned by multiple sources.
- (76) Hospital Alvorada de Taquatinga Ltda, decreased its ownership in Casa de Saúde Santa Therezinha S.A. from 100% to 99.99%. The remaining 0.000001% is owned by Esho – Empresa de Servicos Hospitalares S.A.
- (77) The remaining 49% is owned by multiple sources.
- (78) The remaining 0.0005% is owned by Hospital Alvorada Taguatinga Ltda.
- (79) The remaining 37.75% is owned by multiple sources.
- (80) Registered in the Dubai Healthcare City free zone.
- (82) Plano de Saúde Ana Costa Ltda. is 74.85961% owned by Amil Assistência Médica. Internacional S.A. and the remaining 25.14039% is owned by Santos Administração e Participações S.A.
- (83) OptumInsight, Inc. is registered as foreigh shareholders in Brazil.
- (84) The remaining 49% is owned by multiple sources.
- (85) The remaining 28% is owned by multiple sources.
- (86) The remaining 37.26% is owned by multiple sources.
- (87) The remaining 49.59% is owned by multiple sources.
- (88) TBD
- (89) The remaining 49.28% is owned by multiple sources..
- (90) The remaining 23.55% is owned by multiple sources.
- (91) The remaining 38% is owned by multiple sources.
- (92) The remaining 1% is owned by multiple sources.
- (93) The remaining 44.97% is owned by multiple sources.
- (94) The remaining 38.80% is owned by multiple sources.
- (95) TBD
- (96) The remaining 9.51% is owned by multiple sources.
- (97) The remaining 45% is owned by multiple sources.
- (98) The remaining 49% is owned by multiple sources.
- (99) The remaining 49.15% is owned by multiple sources.
- (100) The remaining 45% is owned by multiple sources.
- (101) The remaining 33% is owned by multiple sources.
- (102) UnitedHealthcare International X S á r L holds 100% of the common shares 403 948 524 common shares
 - UnitedHealthcare International III S.á.r.l. holds 100% of the preferred shares, 513.899.520 preferred shares.
- (103) The remaining 0.01% is owned by an individual shareholder.
- (104) The remaining 1% is owned by multiple sources.
- (105) The remaining 49.82% is owned by multiple sources.
- (106) The remaining 32.05% is owned by multiple sources.

- (107) The remaining 46.12% is owned by multiple sources.
- (108) The remaining 37.60% is owned by multiple sources.
- (109) The remaining 41.58% is owned by multiple sources.
- (110) The remaining 21.13% is owned by multiple sources.
- (111) The remaining 50% is owned by multiple sources.
- (112) The remaining 19.9% is owned by Nineteen. Nine Holdings, LLC.
- (113) The remaining 0.01% is owned by an individual shareholder.
- (114) The remaining 45.12% is owned by multiple sources.
- (115) The remaining 49% is owned by multiple sources.
- (116) The remaining 47.55% is owned by multiple sources.
- (117) The remaining 2% is owned by multiple sources. (118) The remaining 46.15% is owned by multiple sources.
- (119) The remaining 23% is owned by multiple sources.
- (120) The remaining 3% is owned by multiple sources.
- (122) The remaining 43% is owned by multiple sources.
- (123) TBD
- (124) The remaining 47.81% is owned by multiple sources.
- (125) The remaining 45% is owned by multiple sources.
- (126) The remaining 41% is owned by multiple sources.
- (127) The co-founders of Pacifica Labs, Inc. own the remaining 14.21%.
- (128) The remaining 50% is owned by multiple sources.
- (129) The remaining 41% is owned by multiple sources.
- (130) The remaining 50% is owned by multiple sources.
- (131) The remaining 40.68% is owned by multiple sources. (132) The remaining 51.50% is owned by multiple sources.
- (133) The remaining 49.9% is owned by multiple sources.
- (134) The remaining 13% is owned by multiple sources.
- (135) The remaining 39.17% is owned by multiple sources.
- (136) The remaining 46.48% is owned by multiple sources.
- (137) The remaining 45.33% is owned by multiple sources.
- (138) The remaining 35% is owned by multiple sources.
- (139) The remaining 48.06% is owned by multiple sources.
- (140) The remaining 46% is owned by multiple sources.
- (141) The remaining 45% is owned by multiple sources.
- (142) The remaining 43.31% is owned by multiple sources.
- (143) The remaining 49.02% is owned by multiple sources.
- (144) The remaining 46.77% is owned by multiple sources.
- (145) The remaining 45% is owned by multiple sources.
- (146) The remaining 27.47% is owned by multiple sources.
- (147) The remaining 45.46% is owned by multiple sources.
- (148) The remaining 41.33% is owned by multiple sources.
- (149) The remaining 27.25% is owned by multiple sources.
- (150) The remaining 49% is owned by multiple sources.
- (151) The remaining 47% is owned by multiple sources.
- (152) The remaining 36.7% is owned by multiple sources.
- (153) The remaining 26.96% is owned by multiple sources.
- (154) The remaining 40.35% is owned by multiple sources (155) The remaining 38.14% is owned by multiple sources.
- (156) The remaining 1% is owned by another source.
- (157) The remainining 20% is owned by an individual manager of the entity.
- (158-165) TBD
- (166) The remaining 29% is owned by multiple sources.

- (167) The remaining 49% is owned by multiple sources.
- (168) The remaining 49% is owned by multiple sources.
- (169) The remaining 50% is owned by multiple sources.
- (170) The remaining 38.62% is owned by multiple sources.
- (171) The remaining 44.49% is owned by multiple sources.
- (172) The remaining 49% is owned by multiple sources.
- (219) The remaining 49% is owned by multiple sources.
- (220) The remaining 50% is owned by multiple sources.
- (221) Hygeia Corporation, a Delaware corporation, acquired a 1.28978% ownership interest in FMG Holdings LLC, a Delaware limited liability company.
- (223) The remaining 40.48% is owned by multiple sources.
- (224) The remaining 49% is owned by multiple sources.
- (225) The remaining 48.7% is owned by multiple sources.
- (226) The remaining 31.14% is owned by multiple sources.
- (227) The remaining 49% is owned by multiple sources.
- (228) The remaining 49% is owned by multiple sources.
- (229) The remaining 35.75% is owned by multiple sources.
- (231) The remaining 49% is owned by multiple sources.
- (232) The remaining 46.55 is owned by multiple sources.
- (233) The remaining 49% is owned by multiple sources.
- (234) The remaining 26% is owned by multiple sources.
- (235) The remaining 49.97% is owned by multiple sources
- (236) The remaining 1.77% is owned by external shareholders.
- (237) The remaining 0.1% is owned by Inversiones Clínicas Santa María S.A.
- (238) Minority ownership is held by thid party shareholders. Corporate name is Inmobiliaria Santa María S A
- (239) The remaining 0.0001% is owned by Clínica Dávila y Servicios Médicos S.A.
- (240) Constructora Inmobiliaria Megapog S.A owns 1 share.
- (241) The remaining 0.0001% is owned by Saden S.A.
- (242) Minority ownership is held by several third party shareholders. (243) In acordance to a capital increase executed on 2018, Clínica Santa María S.A. owns 99.9% of the shares. Minority ownership is held by Sociedad de Inversiones Santa
- (244) The remaining 0.2569% is owned by Clínica Dávila v Servicios Médicos S.A.
- (245) The remaining 0.8238% is owned by Clínica Santa María S.A.
- (246) The remaining 0.009% is owned by Clínica Santa María S.A.
- (247) The remaining 0.10% is owned by Clínica Santa María S.A.
- (248) The remaining 50% is owned by Clínica Santa María S.A.
- (249) The remaining 1% is owned by Servicios Integrados de Salud Ltda.
- (250) The remaining 1% is owned by Servicios Integrados de Salud Ltda.
- (251) The remaining 0.1% is owned by Inmobiliaria Apoquindo 3600 Ltda.
- (252) The remaining 0.02% is owned by Saden S.A.
- (253) The remaining 0.0001% is owned by Saden S.A.
- (254) The remaining 0.159% is owned by Saden S.A.
- (255) The remaining 0.01% is owned by Saden S.A.
- (256) The remaining 0.01% is owned by Clínica Dávila y Servicios Médicos S.A.
- (257) The remaining 25.75% is owned by several third party shareholders.
- (258) The remaining 6.55% is owned by third party shareholders.
- (259) The remaining 0.1% is owned by Servicios Amed Quilbué S.A.

PART 1 – ORGANIZATIONAL CHART

Notes

All legal entities on the Organization Chart are Corporations unless otherwise indicated.

- (260) The remaining 0.1% is owned by Laboratorios Médicos Amed Quilpué S.A.
- (261) The remaining 50% is owned by Gorki Osorio Vargas (25%) and Danilo Valderrama Torrealba (25%).
- (262) The remaining 0.1% is owned by Simón Sacks Link.
- (263) The remaining 15.5% is owned by third pary shareholders.
- (264) The remaining 6,66% is owned by Centromed Quilpué S.A.
- (265) The remaining 0.000065% is owned by Clínica Dávila y Servicios Médicos S.A.
- (266) The remaining 0.0001% is owned by Banmédica S.A.
- (267) The remaining 1% is owned by Saden S.A.
- (268) The remaining 0.0001% is owned by Banmédica S.A.
- (269) The remaining 1% is owned by Saden S.A.
- (270) The remaining 0.0001% is owned by Banmédica S.A.
- (271) The remaining 1% is owned by Saden S.A.
- (272) Inmobiliaria Megapog S.A owns 1 share (0,0000%)
- (273) The remaining 7.62% is owned by Banmédica Colombia S.A. (7.619%), Juan Guillermo Ruiz (0.000142%) and Servicios Legales Corporativos Ltda. (0.000142%).
- (274) No information of the minority shareholder(s) has been provided.
- (275) No information of the minority shareholder(s) has been provided.
- (276) No information of the minority shareholder(s) has been provided.
- (277) No information of the minority shareholder(s) has been provided.
- (278) The other shareholder, with the other 50% is El Pacífico-Peruano Suiza Compañía de Seguros y Reaseguros S.A., part of the Credicorp Group
- (279) No information of the minority shareholder(s) has been provided.
- (280) No information of the minority shareholder(s) has been provided.
- (281) No information of the minority shareholder(s) has been provided.
- (282) No information of the minority shareholder(s) has been provided.
- (283) No information of the minority shareholder(s) has been provided.
- (284) No information of the minority shareholder(s) has been provided.
- (285) No information of the minority shareholder(s) has been provided.
- (286) The remaining 0.0001% is owned by Clínica Dávila y Servicios Médicos S.A.
- (287) The remaining 0.00004% is owned by Saden S.A.
- (288) The remaining 0.00004% is owned by Saden S.A.
- (289) The remaining 0.0017% is owned by Saden S.A.
- (290) The remaining 0.0001% is owned by Saden S.A.
- (291) The remaining 0.08% is owned by Clínica Dávila y Servicios Médicos S.A.
- (292) The remaining 50% is owned by CDC Holdings Colombia S.A.S.
- (293) No information of the other shareholder(s) has been provided.
- (294) The remaining 0.3% is owned by Inmobiliaria Apoguindo 3001 S.A.

- (294) Inmobiliaria Megapoq S.A owns 1 share (0,0000%)
- (295) The remaining 0.0001% is owned by Saden S.A.
- (296) The remaining 0.0008% is owned by Vida Tres Internacional S.A.
- (297) The remaining 0.01% is owned by Saden S.A.
- (298) The remaining 50% is owned by CDC Holdings Colombia S.A.S.
- (299) No information of the other shareholder(s) has been provided
- (300) No information of the other shareholder(s) has been provided
- (301) Banmédica S.A. owns 9.67% and Promotora del Country S.A. (Colombia) owns 0.23%. This Patrimony has two business units (Conuntry and Hill).
- (302) The remaining 50% is owned by CDC Holdings Colombia S.A.S.
- (303) The remaining 46.55% is owned by multiple sources.
- (304) The remaining 49% is owned by multiple sources
- (305) The remaining 27.47% is owned by multiple sources
- (306) The remaining 49% is owned by multiple sources
- (307) The remaining 50% is owned by multiple sources.
- (308) The remaining 36.99% is owned by multiple sources.
- (309) The remaining 44.64% is owned by multiple sources.
- (310) The remaining 19.9% is owned by an external third party.
- (311) The remaining 42% is owned by OptumRx Health Solutions, LLC.
- (312) The remaining 45.7% is owned by multiple sources.
- (313) The remaining 18.24 is owned by multiple sources.
- (314) The remaining 41.01 is owned by multiple sources.
- (315) This entity has numerous direct and indirect subsidiaries domiciled in several different states. Certain of these entities were divested and certain others had (or have planned) name changes, internal reorganizations and/or changes in legal entity formation. Given the complicated and developing nature of this situation, additional details will be forthcoming.

4	2	3	4	5	6	7	8	9	10	11	10	12	14	15	16
1	2	3	4	5	ь	/	8	9	10	111	12	13 If	14	15	16
											Type			1	
											of Control	Control		1	
											(Ownership,	is		ls an	
						Name of Securities			Relation-		Board,	Owner-		SCA	
						Exchange		Domi-	ship		Management,	ship		Filing	
		NAIC				if Publicly Traded	Names of	ciliary	to		Attorney-in-Fact,	Provide		Re-	
Craun			ID	Fodoral			Parent. Subsidiaries			Directly Controlled by			Liltimata Cantrollina	-	.
Group	O No	Company		Federal	0114	(U.S. or		Loca-	Reporting	Directly Controlled by	Influence,	Percen-	Ultimate Controlling	quired?	
Code	Group Name	Code	Number	RSSD	CIK	International)	Or Affiliates	tion	Entity	(Name of Entity/Person)	Other)	tage	Entity(ies)/Person(s)	(Y/N)	<u> </u>
		00000	98-1308130				1070715 B.C. Unlimited Liability Company	CAN	NIA	OptumRx Group Holdings, Inc.	Ownership	100.000	UnitedHealth Group Incorporated		
		00000	27-2624551				310 Canyon Medical, LLC	CA	NI A	Monarch Management Services, Inc	Ownership	100.000	UnitedHealth Group Incorporated		
		00000	35-2607738				5995 Minnetonka, LLC	DE	NI A	UnitedHealthcare Insurance Company	Ownership	100.000	UnitedHealth Group Incorporated		
		00000					ABCO International Holdings, LLC	DE	NI A	The Advisory Board Company	Ownership	100.000	UnitedHealth Group Incorporated		
		00000	74-2819189				Access Administrators, Inc.	TX	NI A	Access HealthSource, Inc.	Ownership	100.000	UnitedHealth Group Incorporated	-	
		00000	74-2943370				Access HealthSource Administrators, Inc	TX	NI A	Access HealthSource, Inc.	Ownership	100.000	UnitedHealth Group Incorporated		
		00000	74-2843073				Access HealthSource, Inc.	TX	NI A	HealthSCOPE Benefits, Inc.	Ownership	100.000	UnitedHealth Group Incorporated	-	
		00000	41-1913523				ACN Group IPA of New York, Inc.	NY	NI A	OptumHealth Care Solutions, LLC	Ownership	100.000	UnitedHealth Group Incorporated		
		00000	27-0015861				ACN Group of California, Inc.	CA	IA	OptumHealth Care Solutions, LLC	Ownership	100.000	UnitedHealth Group Incorporated	.	
		00000	98-1446128				Administradora Clínica La Colina S.A.S.	COL	NIA	Banmédica Internacional SpA	Ownership.	50.000	UnitedHealth Group Incorporated		l
		00000	98-1446128				Administradora Clínica La Colina S.A.S.	COL	NIA	CDC Holdings Colombia S.A.S.	Ownership	_50.000	UnitedHealth Group Incorporated		
		00000	98-1446125	l	l		Administradora Country S.A.	COL	NI A	Banmédica Internacional SpA	Ownership.	50.000	UnitedHealth Group Incorporated	.	1
		00000	98-1446125				Administradora Country S.A.	COL	NIA	CDC Holdings Colombia S.A.S.	Ownership	50.000	UnitedHealth Group Incorporated		
		00000	98-1451601				Administradora Médica Centromed S.A.	CHL	NI A	Vidaintegra S.A.	Ownership.	74.250	UnitedHealth Group Incorporated		2
		00000	20-2598653				Advanced Pharma, Inc.	TX	NIA	Apothecary Holdings, Inc.	Ownership	100.000	UnitedHealth Group Incorporated		
		00000	26-4093335				Advanced Surgical Hospital, LLC	PA	NIA	SCA Southwestern PA. LLC	Ownership.	53.450	UnitedHealth Group Incorporated		22
		00000	74-2642393				Advantage Care Network, Inc.	DE	NIA	Access HealthSource, Inc.	Ownership	100.000	UnitedHealth Group Incorporated		
		00000	14-2042090				Advocate Condell Ambulatory Surgery Center,	UE	NI A	Access Hearthource, The.	Owner Strip	100.000	. Officeunearth droup incorporated		
		00000	47-5337115				LLC	IL	NIA	Advocate-SCA Partners, LLC	Ownership	59.645	United to the Crayer Incorrected	1	22
		00000	47-0337110					IL	NI A	Advocate-SCA Partners, LLC	Ownersnip		UnitedHealth Group Incorporated		2
		00000					Advocate Sherman Ambulatory Surgery Center,			4.1 4.004 B. 4. 110	0 1:	400 000		1	
		00000					LLC	IL	NI A	Advocate-SCA Partners, LLC	Ownership	100.000	UnitedHealth Group Incorporated	,	
							Advocate Southwest Ambulatory Surgery Center,							1	_
		00000	36-4437931				LLC	IL	NI A	Advocate-SCA Partners, LLC	Ownership	53.450	UnitedHealth Group Incorporated		2
		00000	47-4012497				Advocate-SCA Partners, LLC	DE	NIA	SCA-IIIinois, LLC	Ownership	51.000	UnitedHealth Group Incorporated		2
										Amil Assistência Médica Internacional S.A.				1	
		00000					Aeromil Táxi Aéreo Ltda.	BRA	NIA		Influence	20.000	UnitedHealth Group Incorporated		5
		00000	45-4171713				AHN Accountable Care Organization, LLC	IN	NI A	American Health Network of Indiana, LLC	Ownership	100.000	. UnitedHealth Group Incorporated		
		00000	35-2109566				AHN Central Services, LLC	IN	NI A	AHN Target Holdings, LLC	Ownership	100.000	UnitedHealth Group Incorporated		
		00000	35-2582899				AHN Target Holdings, LLC	DE	NI A	Collaborative Care Holdings, LLC	Ownership		UnitedHealth Group Incorporated		2
										Alaska Surgery Center, Limited Partnership				1	
		00000	92-0175856				Alaska Spine Center, LLC	AK	NI A		Influence	100.000	UnitedHealth Group Incorporated		5
		00000	92-0080881				Alaska Surgery Center, Inc.	AK	NI A	SC Affiliates, LLC	Ownership	100.000	UnitedHealth Group Incorporated		
		00000	93-0982396				Alaska Surgery Center, Limited Partnership	AK	NI A	Alaska Surgery Center, Inc.	Influence	37.845	UnitedHealth Group Incorporated		5
		00000	98-1447435				Aliansalud Entidad Promotora de Salud S.A	COL	IA	Banmédica S.A.	Ownership	76.290	UnitedHealth Group Incorporated	.	2
0707 Unite	edHealth Group Incorporated	82406	35-1665915				All Savers Insurance Company	IN	IA	Golden Rule Financial Corporation	Ownership.	100.000	UnitedHealth Group Incorporated		I
							All Savers Life Insurance Company of				,				
0707 Unite	edHealth Group Incorporated	73130	35-1744596				California	CA	IA	Golden Rule Financial Corporation	Ownership.	100.000	UnitedHealth Group Incorporated	. [l
		00000	27-1367127				Alliance Surgical Center, LLC	FL	NIA	SCA-Alliance, LLC	Ownership	51.290	UnitedHealth Group Incorporated		2
		00000	63-1231942				Aloha Surgical Center, LLC	TN	NI A	Surgery Center of Maui, LLC	Ownership.	74.000	UnitedHealth Group Incorporated		2
		00000	65-1095227				Ambient Healthcare, Inc.	FL	NIA	Ambient Holdings, Inc.	Ownership	100.000	UnitedHealth Group Incorporated		
		00000	45-2161438				Ambient Holdings, Inc.	DE	NIA	BriovaRx Infusion Services, Inc.	Ownership.	100.000	UnitedHealth Group Incorporated		I
			2101100				American Health Network of Indiana Care			S	σσ. σ γ		S		
		00000	45-4770582				Organization. LLC	IN	NIA	AHN Target Holdings, LLC	Ownership	100.000	UnitedHealth Group Incorporated	1	
		00000	35-1930805				American Health Network of Indiana II. LLC	IN	NIA	AHN Target Holdings, LLC	Ownership	100.000	UnitedHealth Group Incorporated		
.0707 Unite	edHealth Group Incorporated	52623	35-2108729				American Health Network of Indiana, LLC	IN	I A	AHN Target Holdings, LLC	Ownership	100.000	UnitedHealth Group Incorporated	1	1
טוע טוונפ	suncartii droup incorporated	52020	JJ-2 IU0128				American Health Network of Ohio Care	INC	IA	Inin larger holdings, LLC	Owner out h	100.000	Jointeurearth Group incorporated		
		00000	45-4132160	İ	l		Organization, LLC	0H	NI A	ALM Towart Haldings II C	Ownership.	100.000	United Health Cross Incompany	1	
										AHN Target Holdings, LLC			UnitedHealth Group Incorporated		
		00000	31-1424956				American Health Network of Ohio II, LLC	OH	NI A	AHN Target Holdings, LLC	Ownership	100.000	UnitedHealth Group Incorporated		
		00000	31-1424957				American Health Network of Ohio, LLC	0H	NIA	AHN Target Holdings, LLC	Ownership	100.000	UnitedHealth Group Incorporated		
		00000	54-1743136				AmeriChoice Corporation	DE	NI A	UnitedHealth Group Incorporated	Ownership	100.000	UnitedHealth Group Incorporated		
		00000	54-1743141				AmeriChoice Health Services, Inc.	DE	NI A	AmeriChoice Corporation	Ownership	100.000	UnitedHealth Group Incorporated		
0707 Unite	edHealth Group Incorporated	95497	22-3368602				AmeriChoice of New Jersey, Inc.	NJ	IA	AmeriChoice Corporation	Ownership		UnitedHealth Group Incorporated		
1		00000	98-1108620		l	l	Amico Saúde Ltda.	BRA	NI A	Santa Helena Assistência Médica S.A	Ownership	98.920	UnitedHealth Group Incorporated	. [2

						A - DL I AI				ING COMPANT	O . O . —				
1	2	3	4	5	6	7	8	9	10	11	12	13	14	15	16
											Type	If		ı l	
											of Control	Control		, ,	1
											(Ownership,	is		ls an	
						Name of Securities			Relation-		Board,	Owner-		SCA	1
						Exchange		Domi-	ship		Management,	ship		Filing	1
		NAIC				if Publicly Traded	Names of	ciliary	to		Attorney-in-Fact,	Provide		Re-	1
Group		Company	ID	Federal		(U.S. or	Parent, Subsidiaries	Loca-	Reporting	Directly Controlled by	Influence,	Percen-	Ultimate Controlling	quired?	
Code	Group Name	Code	Number	RSSD	CIK	International)	Or Affiliates	tion	Entity	(Name of Entity/Person)	Other)	tage	Entity(ies)/Person(s)	(Y/N)	*
Oouc	Croup Name	Oouc	Number	NOOD	Oliv	internationar)	Of Attilides	tion	Littly	Cemed Care — Empresa de Atendimento Clínico	Suici)	tage	Littly(103)/1 Cl3011(3)	(1/11)	\vdash
		00000	98-1108620				Amico Saúde Ltda.	BRA	NI A	Geral Ltda.	Ownership	1.072	UnitedHealth Group Incorporated	, ,	2
							Talling Stade Etal.			Polar II Fundo de Investimento em			direction of the control of the cont	,	
		00000					Amil Assistência Médica Internacional S.A	BRA	IA	Participações Multiestrategia	Ownership	91.810	UnitedHealth Group Incorporated	ıl	2
										Esho — Empresa de Serviços Hospitalares				i	
		00000	98-1109085				Amil Clinical Research Participações Ltda	BRA	NI A	S.A	Ownership		UnitedHealth Group Incorporated	l	
										Cemed Care — Empresa de Atendimento Clínico				ı l	
		00000	98–1109085				Amil Clinical Research Participações Ltda	BRA	NI A	Geral Ltda.	Ownership	0.050	UnitedHealth Group Incorporated		
										Amil Assistência Médica Internacional S.A.				, ,	1
		00000	98-1138212				AMIL International	LUX	NI A	0.76	Ownership	100.000	UnitedHealth Group Incorporated		ļ
		00000	98-1454564				Análisis Clínicos ML S.A.C.	PER	NI A	Pacífico S.A. Entidad Prestadora de Salud	Ownership	99.990	UnitedHealth Group Incorporated	₁	1
		00000	36-4210293				Antelope Valley Surgery Center, L.P.	CA	NI A	NSC Lancaster, LLC	Ownership	90.490	UnitedHealth Group Incorporated	,	2
		00000	26-3913051 86-0960334				Apothecary Shop of Phoenix, Inc.	DE	NI A NI A	OptumRx Holdings, LLCApothecary Holdings, Inc.	Ownership	100.000	UnitedHealth Group Incorporated	₁	
		00000	14-1890491				AppleCare Hospitalists Medical Group, Inc	AZ CA	NIA OTH	Physician(s) owned	Uwnership	100.000 0.000	UnitedHealth Group Incorporated UnitedHealth Group Incorporated	,	4
		00000	45-2852872				AppleCare Medical ACO, LLC	CA	DIR	AppleCare Medical Group, Inc	Influence.	0.000	UnitedHealth Group Incorporated		4
		00000	33-0845269				AppleCare Medical Group St. Francis, Inc	CA	DTH	Physician(s) owned	Influence	0.000	UnitedHealth Group Incorporated		4
		00000	33-0898174				AppleCare Medical Group, Inc.	CA	0TH	Physician(s) owned	Influence	0.000	UnitedHealth Group Incorporated		4
		00000	27-2068687				AppleCare Medical Management, LLC	DE	NI A	Collaborative Care Holdings, LLC	Ownership	100.000	UnitedHealth Group Incorporated		
			27 2000007				APS — Assistência Personalizada à Saúde Ltda.			Corraborative saire norunige, LES	owner on p		on tourisatin aroup moorporatou	,	
		00000						BRA	IA	Santa Helena Assistência Médica S.A.	Ownership	99.990	UnitedHealth Group Incorporated	i	<u> </u>
							APS — Assistência Personalizada à Saúde Ltda.			Amil Assistência Médica Internacional S.A.				i l	,
		00000						BRA	IA		Ownership	0.010	UnitedHealth Group Incorporated	il	ļ
		00000	98-1399975				Aquitania Chilean Holding SpA	CHL	NI A	Bordeaux UK Holdings II Limited	Ownership	100.000	UnitedHealth Group Incorporated		
		00000	75–2285078				Arcadia Outpatient Surgery Center, L.P	CA	NI A	Surgicenters of Southern California, Inc	Influence	37.000	UnitedHealth Group Incorporated		5
		00000	46-4843100				Arise Physician Group	TX	NI A	SCA Austin Holdings, LLC	Ownership	100.000	UnitedHealth Group Incorporated		
		00000	86-0813232				Arizona Physicians IPA, Inc.	AZ	IA	UnitedHealthcare, Inc.	Ownership	100.000	UnitedHealth Group Incorporated		
		00000	75–2055800				Arlington Surgery Center, LLC	TX	NIA	THR-SCA Holdings, LLC	Influence	52.754	UnitedHealth Group Incorporated	ı	5
		00000					ARTA Health Network, P.C.	CA	HTQ HTQ	Physician(s) ownedPhysician(s) owned	Influence	0.000 0.000	UnitedHealth Group Incorporated UnitedHealth Group Incorporated		4
		00000	46-3907136				ASC Holdings of New Jersey, LLC	NJ	NIA	SC Affiliates. LLC	Ownership.		UnitedHealth Group Incorporated	·	4
		00000	95-4348431				ASC Network, LLC	NJ	NIA	Surgical Care Affiliates, LLC	Ownership	100.000	UnitedHealth Group Incorporated		
		00000	20-8970704				ASC Operators, LLC	CA	NIA	Surgery Centers-West Holdings, LLC	Influence	49.000	UnitedHealth Group Incorporated		5
		00000	27-1724489				ASC Operators-East Bay, LLC	CA	NIA	SCA Pacific Holdings, Inc.	Influence	49.000	UnitedHealth Group Incorporated		5
		00000	27-5447186				ASC Operators-San Francisco, LLC	CA	NIA	SCA Pacific Holdings, Inc.	Influence	49.000	UnitedHealth Group Incorporated		5
		00000	27-2673776				ASC Operators-San Luis Obispo, LLC	CA	NIA	SCA-San Luis Obispo, LLC	Influence	49.000	UnitedHealth Group Incorporated		5
		00000	26-3386169				ASC Operators-Santa Rosa, LLC	CA	NI A	SCA-Santa Rosa, Inc.	Influence.	29.000	UnitedHealth Group Incorporated	ı	5
		00000	46-1537479				ASC Operators-South Bay, LLC	CA	NI A	SCA Pacific Holdings, Inc.	Influence	49.000	UnitedHealth Group Incorporated	,	5
		00000	90-0369702				ASI Global, LLC	TX	NI A	FrontierMEDEX, Inc.	Ownership	100.000	UnitedHealth Group Incorporated		
		00000	04–3403101				Aspectus, Inc.	MA	HTQ	Physician(s) owned	Influence	0.000	UnitedHealth Group Incorporated		4
		00000	26-3878957				AssuranceRx, LLC	AL	NI A	BriovaRx, LLC	Ownership	100.000	UnitedHealth Group Incorporated		
		00000	45-4014891	-			Athens ASC Holdings, LLC	GA	NI A	SCA Athens, LLC	Ownership	58.420	UnitedHealth Group Incorporated	₁	2
		00000	. 47-0990056				Audax Health Solutions, LLC	DE	NI A	Rally Health, Inc.	Ownership	100.000	UnitedHealth Group Incorporated		
	,	00000	58-2028767				Austin Center for Outpatient Surgery, L.P	GA	NI A	SHC Austin, Inc.	Ownership	53.000	UnitedHealth Group Incorporated	,	2
		00000	27-2869469				Avella of Columbus Jac	AZ	NI A	Apothecary Holdings, Inc.	Ownership	100.000	UnitedHealth Group Incorporated	,	
		00000	14-1971726 13-4318552				Avella of Columbus, Inc	AZ	NI A NI A	Apothecary Holdings, Inc.	Ownership	100.000	UnitedHealth Group Incorporated UnitedHealth Group Incorporated	,	
		00000	45-5239373				Avella of Dever, Inc.	AZ	NIA	Apothecary Holdings, Inc.	Ownership	100.000	UnitedHealth Group Incorporated		
		00000	45-5239373 86-1044713				Avella of Gilbert, Inc.	AZ	NI A NI A	Apothecary Holdings, Inc.	Ownership	100.000	UnitedHealth Group Incorporated	,	
		00000	26-4241458				Avella of Las Vegas II, Inc.	AZ	NIA	Apothecary Holdings, Inc.	Ownership.	100.000	UnitedHealth Group Incorporated		
		00000	46-0609947				Avella of Orlando, Inc.	AZ	NIA	Apothecary Holdings, Inc.	Ownership	100.000	UnitedHealth Group Incorporated		
		00000	26-0583808				Avella of Phoenix III. Inc.	AZ	NIA	Apothecary Holdings, Inc.	Ownership	100.000	UnitedHealth Group Incorporated		
		00000	27-0121303				Avella of Sacramento, Inc.	CA	NI A	Apothecary Holdings, Inc.	Ownership	100.000	UnitedHealth Group Incorporated		
		00000	86-0819588				Avella of Scottsdale, Inc.	AZ	NIA	Apothecary Holdings, Inc.	Ownership	100.000	UnitedHealth Group Incorporated		[
							3001104410,			1 T , 1.0 . d	1 - · · · · · · · · · · · · · · · · · ·				

							L OI INSURAIN	<i>-</i> - ·		IIIO OOMI AIII	0 1 0 1 E III				
1	2	3	4	5	6	7	8	9	10	11	12	13	14	15	16
											Type	If			
											of Control	Control			
											(Ownership,	is		Is an	
						Name of Securities			Relation-		Board,	Owner-		SCA	
						Exchange		Domi-	ship		Management,	ship		Filing	
		NAIC				if Publicly Traded	Names of	ciliary	to		Attorney-in-Fact,	Provide		Re-	
Croun		_	ID	Fodoral			Parent, Subsidiaries			Directly Controlled by	Influence,		Ultimate Controlling	quired?	
Group Code	Croup Name	Company Code		Federal RSSD	CIK	(U.S. or International)	Or Affiliates	Loca-	Reporting Entity	Directly Controlled by		Percen-		(Y/N)	*
Code	Group Name	00000	Number 27-1688911	หออบ	CIK	international)		tion	NIA	(Name of Entity/Person)	Other)	tage	Entity(ies)/Person(s)	(f / N)	
		00000	36-4435924				Avella of St. Louis, Inc	AZ	NIA	Apothecary Holdings, Inc.	Ownership	100.000	UnitedHealth Group Incorporated UnitedHealth Group Incorporated		
		00000	36-4435924				Avella of Tucson II, Inc.	FL	NIA	Apothecary Holdings, Inc.	Ownership	100.000	UnitedHealth Group Incorporated		
		00000	86-1044712				Avella of Tucson, Inc.	AZ	NIA	Apothecary Holdings, Inc.	Ownership	100.000	UnitedHealth Group Incorporated		
		00000	35-2563332				Avella Patient Access Program, Inc.	AZ	NIA	Apothecary Holdings, Inc.	Ownership	100.000	UnitedHealth Group Incorporated		
		00000	20-4057813				Aveta Inc.	DE	NIA	Collaborative Care Holdings, LLC	Ownership	100.000	UnitedHealth Group Incorporated		
		00000	30-0842394				AxelaCare Intermediate Holdings, LLC	DE	NIA	OptumRx. Inc.	Ownership	100.000	UnitedHealth Group Incorporated		
		00000	61-1708598				AxelaCare, LLC	DE	NI A	AxelaCare Intermediate Holdings, LLC	Ownership.	100.000	UnitedHealth Group Incorporated	-	
		00000	72-1097827				B.R.A.S.S. Partnership in Commendam	LA	NIA	Surgery Center Holding, LLC	Ownership	67.940	UnitedHealth Group Incorporated		2
		00000	98-1462787				Banmédica Colombia SpA	COL	NI A	Banmédica Internacional SpA	Ownership.	100.000	UnitedHealth Group Incorporated		
		00000	98-1444151				Banmédica Internacional SpA	CHL	NI A	Banmédica S.A.	Ownership	99.000	UnitedHealth Group Incorporated	.	<u> </u>
		00000	98-1444151				Banmédica Internacional SpA	CHL	NI A	Saden SA	Ownership	1.000	UnitedHealth Group Incorporated		
		00000	98-1444127				Banmédica S.A.	CHL	NI A	Bordeaux Holding SpA	Ownership	98.229	UnitedHealth Group Incorporated	.	2
		00000	26-1192066				Barranca Surgery Center, LLC	DE	NI A	Beach Surgical Holdings LLC	Influence	51.000	UnitedHealth Group Incorporated		5
		00000	47-2083076				Beach Surgical Holdings II LLC	CA	NI A	SCA Surgicare of Laguna Hills, LLC	Influence	49.000	UnitedHealth Group Incorporated		5
		00000	47-4504390				Beach Surgical Holdings III, LLC	CA	NI A	Surgicare of La Veta, Inc.	Ownership	68.860	UnitedHealth Group Incorporated		2
		00000	37-1708521				Beach Surgical Holdings LLC	CA	NI A	SCA Surgicare of Laguna Hills, LLC	Influence	49.000	UnitedHealth Group Incorporated		5
		00000	88-0267857				Behavioral Healthcare Options, Inc.	NV	NI A	Sierra Health Services, Inc.	Ownership	100.000	UnitedHealth Group Incorporated		
							Belleville Surgical Center, Ltd., an Illinoi	s							_
		00000	75–2196889				Limited Partnership	. IL	NI A	Surgicare of Belleville, LLC	Ownership	61.200	UnitedHealth Group Incorporated		2
			10 1105507				Benefit Administration for the Self Employed								
		00000	42-1485537				L.L.C.	IA	NIA	HealthMarkets, LLC	Ownership	80.000	UnitedHealth Group Incorporated		2
		00000	46–1134506				Benefitter Insurance Solutions, Inc.	DE	NIA	HealthMarkets Insurance Agency, Inc Polyclinic, PLLC	Ownership	100.000	UnitedHealth Group Incorporated		
		00000	22-3858211				Better Health Value Network, LLC	WA	0TH	WellMed Networks, Inc.	Influence.	0.000	UnitedHealth Group Incorporated UnitedHealth Group Incorporated		44
		00000	22-3030211				Birmingham Outpatient Surgery Center, Ltd.,	TX	חוע	Birmingham Outpatient Surgical Center, LLC	Intruence				4
		00000	63-0984076				an Alabama Limited Partnership	ΔI	NIA	Brimmigham outpatrent ourgroaf center, LLC	Influence	29.400	UnitedHealth Group Incorporated		5
		00000	63-0847380				Birmingham Outpatient Surgical Center, LLC	DE	NIA	Surgery Center Holding, LLC	Ownership	100.000	UnitedHealth Group Incorporated		
		00000	05-0359457				Blackstone Valley Surgicare GP, LLC	DE	NI A	Surgery Center Holding, LLC	Ownership.	100.000	UnitedHealth Group Incorporated		
		00000	62-1530122				Blue Ridge Day Surgery Center, L.P.	TN	NIA	Blue Ridge GP. LLC	Influence	38.208	UnitedHealth Group Incorporated	-	5
		00000	27-2241593				Blue Ridge GP. LLC	NC	NI A	SCA-Blue Ridge, LLC	Ownership.	100.000	UnitedHealth Group Incorporated		
							Boca Raton Outpatient Surgery & Laser Center								
		00000	65-0241934				Ltd	FL	NI A	Surgery Center of Boca Raton, Inc.	Influence.	20.000	UnitedHealth Group Incorporated		5
							Boca Raton Outpatient Surgery & Laser Center								
		00000	65-0241934				Ltd	FL	NI A	Surgery Center of Boca Raton, Inc	Influence	10.000	UnitedHealth Group Incorporated		5
		00000	98-1396690				Bordeaux (Barbados) Holdings I, SRL	BRB	NI A	UnitedHealth Group International L.P.	Ownership	100.000	UnitedHealth Group Incorporated	.	ļ
		00000	98–1396559				Bordeaux (Barbados) Holdings II, SRL	BRB	NI A	Bordeaux (Barbados) Holdings I, SRL	Ownership	100.000	UnitedHealth Group Incorporated		
		00000	98-1403634				Bordeaux (Barbados) Holdings III, SRL	BRB	NI A	Bordeaux (Barbados) Holdings II, SRL	Ownership	100.000	UnitedHealth Group Incorporated	.	ļ
		00000	98–1398490				Bordeaux Holding SpA	CHL	NI A	Aquitania Chilean Holding SpA	Ownership	100.000	UnitedHealth Group Incorporated		·
		00000	82-3147824				Bordeaux International Holdings, Inc.	DE	NI A	UnitedHealth Group Incorporated	Ownership	100.000	UnitedHealth Group Incorporated	-	·
		00000	98-1390574				Bordeaux UK Holdings I Limited	GBR	NIA	Bordeaux International Holdings, Inc.	Ownership	100.000	UnitedHealth Group Incorporated		·
		00000	98-1391914				Bordeaux UK Holdings II Limited	GBR	NI A	Bordeaux UK Holdings Limited	Ownership	100.000	UnitedHealth Group Incorporated	-	
		00000	98–1389224 45–4147343				Bordeaux UK Holdings III Limited	GBR	NIA NIA	Bordeaux UK Holdings II Limited SCA BOSC Holdings. LLC	Ownership	100.000	UnitedHealth Group Incorporated UnitedHealth Group Incorporated	-	· · · · · · · · · · · · · · · · · · ·
		00000	45-414/343				DUOU NOTGINGS, LLU	IN	NI A	Amil Assistência Médica Internacional S.A.	IIII I uence	49.000	Junitedmeatin Group Incorporated	-	5
		00000	98-1112673				Bosque Medical Center Ltda.	BRA	NIA	Amili Assistencia medica internacional S.A.	Ownership	82.648	_UnitedHealth Group Incorporated		
		00000	30-11120/3				Dosque meurear center Llua.	DriA	N1 A	Esho — Empresa de Serviços Hospitalares	Owner SITIP	02.040	John Leumean Lin Group Theorporated	-	1
		00000	98-1112673				Bosque Medical Center Ltda	BRA	NIA	S.A.	Ownership	17.352	UnitedHealth Group Incorporated		
		00000	20-2387834				Brandon Ambulatory Surgery Center, LC	FL	NIA	SCA-Brandon, LLC	Ownership	54.540	UnitedHealth Group Incorporated	-	2
		00000	11-2997132				BriovaRx Infusion Services 100, Inc.	NY	NIA	BriovaRx Infusion Services, Inc.	Ownership.	100.000	UnitedHealth Group Incorporated		· · · · · · · · · · · · · · · · · · ·
		00000	11-3485985				BriovaRx Infusion Services 101, Inc.	NY	NIA	BriovaRx Infusion Services 100, Inc.	Ownership	100.000	UnitedHealth Group Incorporated		I
		00000	90-0884047				BriovaRx Infusion Services 102, LLC	DE	NIA	BriovaRx Infusion Services. Inc.	Ownership.	_100.000	UnitedHealth Group Incorporated		I
		00000	27-1533840				BriovaRx Infusion Services 103, LLC	DE	NIA	Serquinox Holdings LLC	Ownership	100.000	UnitedHealth Group Incorporated		
		00000	57-0861358				BriovaRx Infusion Services 200, Inc.	SC	NI A	Ambient Healthcare, Inc.	Ownership	100.000	UnitedHealth Group Incorporated		

						4 - DE I AI		<u> </u>		ING COMPANT	SISILIVI				
1	2	3	4	5	6	7	8	9	10	11	12	13	14	15	16
											Type	If			
											of Control	Control			
											(Ownership,	is		Is an	
						Name of Securities			Relation-		Board,	Owner-		SCA	
						Exchange		Domi-	ship		Management,	ship		Filing	
		NAIC				if Publicly Traded	Names of	ciliary	to		Attorney-in-Fact,	Provide		Re-	
Craun			ID	Fodoral		(U.S. or	Parent, Subsidiaries		Reporting	Directly Controlled by	Influence,	Percen-	Ultimate Controlling	quired?	
Group	O No	Company		Federal	Olle	International)	Or Affiliates	Loca-		Directly Controlled by				(Y/N)	
Code	Group Name	Code	Number	RSSD	CIK	international)		tion	Entity	(Name of Entity/Person)	Other)	tage	Entity(ies)/Person(s)	(Y/N)	
		00000	55-0802777				BriovaRx Infusion Services 201, Inc.	FL	NIA	Ambient Healthcare, Inc.	Ownership	100.000	UnitedHealth Group Incorporated		
		00000	20-4881413				BriovaRx Infusion Services 202, Inc.	FL	NIA	Ambient Healthcare, Inc.	Ownership	100.000	UnitedHealth Group Incorporated		
		00000	33-1012700				BriovaRx Infusion Services 203, Inc.	FL	NIA	Ambient Healthcare, Inc.	Ownership	100.000	UnitedHealth Group Incorporated		
		00000	55-0802774 26-3738273				BriovaRx Infusion Services 204, Inc BriovaRx Infusion Services 205. Inc.	FL FL	NIA NIA	Ambient Healthcare, Inc.	Ownership	100.000 100.000	UnitedHealth Group Incorporated		
		00000							NIA	Ambient Healthcare, Inc.	Ownership		UnitedHealth Group Incorporated		
		00000	63-1284325 63-0964525				BriovaRx Infusion Services 206, Inc BriovaRx Infusion Services 207, Inc	AL	NIA	BriovaRx Infusion Services 206. Inc.	Ownership	100.000 100.000	UnitedHealth Group Incorporated UnitedHealth Group Incorporated		
		00000	20-4963945				BriovaRx Infusion Services 207, Inc.	NC	NIA	Ambient Healthcare, Inc.	Ownership.	100.000	UnitedHealth Group Incorporated		
		00000	55-0802779				BriovaRx Infusion Services 206, Inc.	GA	NIA	Ambient Healthcare, Inc.	Ownership	100.000	UnitedHealth Group Incorporated		
		00000	75-2196224				BriovaRx Infusion Services 209, Inc.	OK	NIA	BriovaRx Infusion Services, Inc.	Ownership	99.950	UnitedHealth Group Incorporated		
		00000	75-2196224				BriovaRx Infusion Services 301, LP	OK	NIA	BriovaRx Infusion Services, Inc.	Ownership	0.050	UnitedHealth Group Incorporated		
		00000	27-0668812				BriovaRx Infusion Services 301, LF	NE	NIA	BriovaRx Infusion Services, Inc.	Ownership.	100.000	UnitedHealth Group Incorporated		
		00000	26-2565032				BriovaRx Infusion Services 302, LLC	DE	NIA	BriovaRx Infusion Services, Inc.	Ownership	100.000	UnitedHealth Group Incorporated		
		00000	20-2303032				BriovaRx Infusion Services 305, LLC	AZ	NIA	SCP Specialty Infusion, LLC	Ownership.	100.000	UnitedHealth Group Incorporated		
		00000	02-0653265				BriovaRx Infusion Services 308, LLC	CA	NIA	SCP Specialty Infusion, LLC	Ownership	100.000	UnitedHealth Group Incorporated		
		00000	26-4312858				BriovaRx Infusion Services 401, LLC	CA	NIA	SCP Specialty Infusion, LLC	Ownership.	100.000	UnitedHealth Group Incorporated	-	
		00000	47-0941801				BriovaRx Infusion Services 402, LLC	CA	NIA	SCP Specialty Infusion, LLC	Ownership	100.000	UnitedHealth Group Incorporated		
		00000	93-1103256				BriovaRx Infusion Services 403, LLC	OR	NIA	SCP Specialty Infusion, LLC	Ownership.	100.000	UnitedHealth Group Incorporated	-	
		00000	27-3918706				BriovaRx Infusion Services, Inc.	DE	NIA	AxelaCare, LLC	Ownership	100.000	UnitedHealth Group Incorporated		
		00000	20-4515146				BriovaRx of California, Inc.	CA	NIA	Salveo Specialty Pharmacy, Inc.	Ownership.	100.000	UnitedHealth Group Incorporated		
		00000	11-3647935				Briovanx of Carriornia, Inc.	DE	NIA	OptumRx PBM of Illinois. Inc.	Ownership	100.000	UnitedHealth Group Incorporated		
		00000	27-1930321				Briovanx of Florida, Inc.	AL	NIA	BriovaRx, LLC	Ownership.	100.000	UnitedHealth Group Incorporated		
		00000	46-2731176				BriovaRx of Indiana, LLC	IN	NIA	OptumRx PBM of Illinois, Inc.	Ownership	100.000	UnitedHealth Group Incorporated		
		00000	46-2790537				BriovaRx of Louisiana, L.L.C.	LA	NIA	BriovaRx, LLC	Ownership	100.000	UnitedHealth Group Incorporated		
		00000	01-0516051				BriovaRx of Maine, Inc.	ME	NIA	OptumRx PBM of Illinois, Inc.	Owner ship	100.000	UnitedHealth Group Incorporated		
		00000	27-3331130				BriovaRx of Massachusetts, LLC	MA	NIA	OptumRx PBM of Illinois, Inc.	Ownership	100.000	UnitedHealth Group Incorporated		
		00000	45-2532834				BriovaRx of Nevada, LLC	NV	NIA	OptumRx PBM of Illinois. Inc.	Ownership.	100.000	UnitedHealth Group Incorporated		
		00000	74–3103518				BriovaRx of New York, Inc.	NY	NI A	Salveo Specialty Pharmacy, Inc.	Ownership	100.000	UnitedHealth Group Incorporated	-	
		00000	20-2719823				BriovaRx of Texas. Inc.	TX	NI A	BriovaRx of Florida, Inc.	Ownership.	100.000	UnitedHealth Group Incorporated		
		00000	82-4030553				BriovaRx Specialty, LLC	DE	NIA	OptumRx Administrative Services, LLC	Ownership.	_100.000	UnitedHealth Group Incorporated	-	
		00000	55-0824381				BriovaRx. LLC	AL	NIA	BriovaRx of Maine, Inc.	Ownership	100.000	UnitedHealth Group Incorporated	-	
		00000	45-2314634				BSC Holdings, LLC	IN.	NIA	SCA Indiana Holdings. LLC	Influence	49.000	UnitedHealth Group Incorporated	-	5
		00000	47-4278378				Cabin Enterprises, LLC	DE	NI A	Cabin Holdings, LLC	Ownership.	100.000	UnitedHealth Group Incorporated	-	
		00000	47-4264867				Cabin Holdings, LLC	DE	NIA	OptumHealth Holdings, LLC	Ownership	_100.000	UnitedHealth Group Incorporated		
		00000	61-1732160				California MedTrans Network IPA LLC	CA	NI A	California MedTrans Network MSO LLC	Ownership.	100.000	UnitedHealth Group Incorporated		
		00000	36-4780748				California MedTrans Network MSO LLC	CA	NI A	National MedTrans, LLC	Ownership	_100.000	UnitedHealth Group Incorporated		
		00000	81-0881243				California Spring Holdings, PC	CA	ΩTH	Physician(s) owned	Influence	0.000	.UnitedHealth Group Incorporated		4
		00000	52-1597478				Camp Hill Ambulatory Centers	PA	NI A.	Camp Hill-SCA Centers. LLC	Influence	49.000	UnitedHealth Group Incorporated		5
		00000	52-1597484				Camp Hill-SCA Centers, LLC	DE	NI A	SC Affiliates, LLC	Ownership.	100.000	UnitedHealth Group Incorporated		
		00000	27-3955254				Capital City Medical Group, L.L.C.	LA	NI A	UnitedHealthcare, Inc.	Ownership	100.000	UnitedHealth Group Incorporated		
		00000	46-1981651				Cardio Management, Inc.	DE	NI A.	OrthoNet Holdings, Inc.	Ownership.	_100.000	UnitedHealth Group Incorporated		
		00000	20-8375685				Care Improvement Plus Group Management, LLC	MD	NI A	XLHealth Corporation	Ownership	_100.000	UnitedHealth Group Incorporated		
							Care Improvement Plus of Texas Insurance				,				
0707	UnitedHealth Group Incorporated	12558	45-4976934				Company	TX	IA	XLHealth Corporation	Ownership	100.000	UnitedHealth Group Incorporated		
							Care Improvement Plus South Central Insuran				,				
0707	UnitedHealth Group Incorporated	12567	20-3888112	.			Company	AR	IA	XLHealth Corporation	Ownership	100.000	UnitedHealth Group Incorporated	.	<u> </u>
							Care Improvement Plus Wisconsin Insurance			,			, , , , , , , , , , , , , , , , , , , ,		
0707	UnitedHealth Group Incorporated	14041	27-5038136	.			Company	WI	IA	XLHealth Corporation	Ownership	100.000	UnitedHealth Group Incorporated	.	
		00000	98-1328471				Casa de Saúde Santa Therezinha Ltda.	BRA	NI A	Hospital Alvorada de Taguatinga Ltda	Ownership	99.990			2
										Esho — Empresa de Serviços Hospitalares			·		
		00000	98-1328471				Casa de Saúde Santa Therezinha Ltda	BRA	NI A	S.A	Ownership	0.000	UnitedHealth Group Incorporated		2
		00000	82-5207935	.			Castle Rock SurgiCenter, LLC	CO	NI A	SCA-Castle Rock, LLC	Ownership	55.000	UnitedHealth Group Incorporated		2
		00000	20-5807941				Catalyst360, LLC	DE	NI A	Optum Services, Inc.	Ownership	100.000	UnitedHealth Group Incorporated		

					. T. 17	A - DL I AI	L OI INSURAINO				• • • • • • • • • • • • • • • • • • • •				
1	2	3	4	5	6	7	8	9	10	11	12	13	14	15	16
											Type	If			
											of Control	Control			,
											(Ownership,	is		ls an	,
						Name of Securities			Relation-		Board,	Owner-		SCA	
						Exchange		Domi-	ship		Management,	ship		Filing	,
		NAIC				if Publicly Traded	Names of	ciliary	to		Attorney-in-Fact,	Provide		Re-	,
Craun		_	ID	Codoral						Directly Controlled by			Liltimata Cantrollina	_	. '
Group	O No	Company	ID	Federal	0114	(U.S. or	Parent, Subsidiaries	Loca-	Reporting	Directly Controlled by	Influence,	Percen-	Ultimate Controlling	quired?	_ '
Code	Group Name	Code	Number	RSSD	CIK	International)	Or Affiliates	tion	Entity	(Name of Entity/Person)	Other)	tage	Entity(ies)/Person(s)	(Y/N)	
		00000					Catamaran Finance (Ireland) Unlimited Company	LDI	NII 4		0 1:	100 000			
		00000	98-1069737				Catamaran S.á.r.I.	IRL LUX	NI A NI A	Catamaran S.á.r.l	Ownership	100.000	UnitedHealth Group Incorporated UnitedHealth Group Incorporated		
		00000	96-1009/3/				CDC Holdings Colombia S.A.S.	COL	NI A	Bordeaux UK Holdings II Limited	Ownership	100.000	UnitedHealth Group Incorporated		-
		00000	27-2533497				Cedar Park Surgery Center, LLC	TX	NI A	SCA Cedar Park Holdings, LLC	Ownership	53.520	UnitedHealth Group Incorporated		2
		90000	21-2000431				Cemed Care — Empresa de Atendimento Clínico	۱۸	NI 7	Amil Assistência Médica Internacional S.A.	Owner Strip				
		00000	98-1111491				Geral Ltda.	BRA	NIA	Amili Assistencia medica internacional S.A.	Ownership	99.990	UnitedHealth Group Incorporated		2
							Cemed Care — Empresa de Atendimento Clínico			Esho — Empresa de Serviços Hospitalares	omeren p		on tourself droup moorporated		1
		00000	98-1111491				Geral Ltda.	BRA	NIA	S A	Ownership	0.000	UnitedHealth Group Incorporated		2
		00000	33-0483510				Centers for Family Medicine, GP	CA	OTH	MHIPA Physician Two Holdco	Influence	0.000	UnitedHealth Group Incorporated		4
		00000	33-0483510				Centers for Family Medicine, GP	CA	OTH	MH Physician Three Holdco	Influence	0.000	UnitedHealth Group Incorporated		4
		00000	98-1448150				Central de Compras SpA	CHL	NI A	Inversiones Clínicas Santa María S.A.	Ownership.	100.000	UnitedHealth Group Incorporated		
		00000	45-4131797				Central Indiana Care Organization, LLC	IN	NI A	AHN Target Holdings, LLC	Ownership	100.000	UnitedHealth Group Incorporated		
		00000	45-5600514				Central Ohio Care Organization, LLC	OH	NI A	AHN Target Holdings, LLC	Ownership.	100.000	UnitedHealth Group Incorporated		
		00000	30-1080342				CentrifyHealth, LLC	DE	NI A	UnitedHealth Group Incorporated	Ownership	100.000	_UnitedHealth Group Incorporated		!
		00000					CentriHealth Corporation	CAN	NI A	CentrifyHealth, LLC	Ownership	100.000	UnitedHealth Group Incorporated		
		00000					CentriHealth UK Limited	GBR	NI A	CentrifyHealth, LLC	Ownership	100.000	UnitedHealth Group Incorporated		!
							Centro de Entrenamiento en Reanimación y								,
		00000					Prevención Limitada (CERP)	CH L	NI A	Clínica Dávila y Servicios Médicos S.A	Ownership		UnitedHealth Group Incorporated		
							Centro de Entrenamiento en Reanimación y								,
		00000					Prevención Limitada (CERP)	CHL	NI A	Servicios Integrados de Salud Ltda	Ownership	1.000	UnitedHealth Group Incorporated		
							Centro de Servicios Compartidos Banmédica								'
		00000	98–1450490				S.A	CHL	NI A	Banmédica S.A.	Ownership	99.900	UnitedHealth Group Incorporated		1
								22.1		Esho — Empresa de Serviços Hospitalares		400.000			
	<i></i>	00000					Centro Médico Hospitalar Pitangueiras Ltda.	BRA	NI A	S.A	Ownership	100.000	UnitedHealth Group Incorporated	<i></i>	
		00000	98-1457197				Centro Médico Hospitalar Pitangueiras Ltda.	BRA	NI A	Hospital Alvorada de Taguatinga Ltda.	Ownership	0.001	UnitedHealth Group Incorporated UnitedHealth Group Incorporated		
		00000	98-145/19/				Centro Médico Odontológico Americano S.A.C.	PER	NI A	Pacífico S.A. Entidad Prestadora de Salud . Esho — Empresa de Serviços Hospitalares	Ownership	80.000	Unitedmeaith Group Incorporated		1
		00000	98-1310461				Centro Médico PJ Ltda.	BRA	NI A	S.A.	Ownership	100.000	UnitedHealth Group Incorporated		
		00000	98-1310461				Centro Médico PJ Ltda.	BRA	NI A	Hospital Alvorada de Taguatinga Ltda.	Ownership	0.001	UnitedHealth Group Incorporated		
		00000	98-1451635				Centromed Quilpué S.A.	CH L	NIA	Administradora Médica Centromed S.A.	Ownership	93.450	UnitedHealth Group Incorporated		2
		00000	30-1401000				Centros Médicos y Dentales Multimed Ltda	CHL	NIA	Omesa S.A.	Ownership	99.990	UnitedHealth Group Incorporated		
		00000					Centros Médicos y Dentales Multimed Ltda	CHL	NI A	Clínica Dávila y Servicios Médicos S.A	Ownership.	0.010	UnitedHealth Group Incorporated		1
		00000	47-4823023				Centura-SCA Holdings, LLC	CO	NIA	Surgery Center of Colorado Springs, LLC	Influence	34.760	UnitedHealth Group Incorporated		5
		00000	46-1454664				Channel Islands Surgicenter Properties, LLC	DE	NI A.	SCA Holding Company, Inc.	Ownership	62.743	UnitedHealth Group Incorporated		2
							Charleston Surgery Center Limited Partnership								
 		00000	58-1709761					SC	NI A	SCA-Charleston, LLC	Influence	20.343	UnitedHealth Group Incorporated		5
		00000	82-3973199				Charleston Surgery Properties, LLC	DE	NI A	SCA-Charleston, LLC	Ownership	50.850	UnitedHealth Group Incorporated		2
		00000	56-1449531				Charlotte Surgery Center, LLC	NC	NI A	Charlotte-SC, LLC	Influence	21.780	UnitedHealth Group Incorporated		5
		00000	62-1262567				Charlotte-SC, LLC	DE	NI A	SC Affiliates, LLC	Ownership	100.000	UnitedHealth Group Incorporated		!
		00000	26-2389638				Childrens Surgery Center, LLC	FL	NI A	SCA-Central Florida, LLC	Ownership	52.202	UnitedHealth Group Incorporated		2
		00000	98-1093539				ChinaGate (Hong Kong) Limited	CHN	NI A	Optum, Inc	Ownership	100.000	UnitedHealth Group Incorporated		
		00000	62-1510209				Citrus Regional Surgery Center, L.P.	TN	NI A	SCA-Citrus, Inc.	Ownership	57.000	UnitedHealth Group Incorporated		2
		00000	20-3742012				Cleburne Surgical Center, LLC	TX	NI A	THR-SCA Holdings, LLC	Influence	51.000	UnitedHealth Group Incorporated		5
		00000	98–1459640				Clínica Alameda S.A.	CHL	NI A	Vidaintegra S.A.	Ownership	99.841	UnitedHealth Group Incorporated		
		00000	98–1459640				Clínica Alameda S.A	CHL	NI A	Saden S.A.	Ownership	0.159	UnitedHealth Group Incorporated		¹
		00000	98–1443171				Clínica Bío Bío S.A.	CHL	NI A	Inversiones Clínicas Santa María S.A.	Ownership	100.000	UnitedHealth Group Incorporated		.
		00000	98-1442191				Clínica Ciudad del Mar S.A.	CHL	NI A	Inversiones Clínicas Santa María S.A	Ownership	100.000	UnitedHealth Group Incorporated		
		00000	98–1446132				Clínica Dávila y Servicios Médicos S.A	CHL	NI A	Banmédica S.A.	Ownership	99.991	UnitedHealth Group Incorporated		
		00000	98–1446132				Clínica Dávila y Servicios Médicos S.A	CHL	NI A	Clínica Santa María S.A.	Ownership	0.009	UnitedHealth Group Incorporated		
		00000					Clínica del Country S.A.	COL	NI A	Banmédica Internacional SpA	Ownership	50.000	UnitedHealth Group Incorporated		
ı		00000					Clínica del Country S.A.	DOL	NI A	CDC Holdings Colombia S.A.S.	Ownership	50.000	UnitedHealth Group Incorporated		
í l		00000	00 4050007	1			Clínica Médico Cirúrgica de Santa Tecla, S.A.	DDT	NII A	L(-d 0000 0 A	0	100,000	Heidenberich Conn. Incom. a. 1		
		00000	98–1350667					PRT	NI A	Lusíadas, SGPS, S.A.	Ownership	100.000	. UnitedHealth Group Incorporated		

				1 /		A - DE I AI	L OI INSURAINC	, L I	IOLL		O I O I LIVI				
1	2	3	4	5	6	7	8	9	10	11	12	13	14	15	16
											Type	If			
											of Control	Control			
											(Ownership,	is		Is an	
						Name of Securities			Relation-		Board,	Owner-		SCA	
						Exchange		Domi-	ship		Management,	ship		Filing	
		NAIC				if Publicly Traded	Names of	ciliary	to		Attorney-in-Fact,	Provide		Re-	
0			ID.	Fadanal						Discostin Constrail and but			Lillian ata Cantanillian		
Group	O N	Company	ID	Federal	0114	(U.S. or	Parent, Subsidiaries	Loca-	Reporting	Directly Controlled by	Influence,	Percen-	Ultimate Controlling	quired?	
Code	Group Name	Code	Number	RSSD	CIK	International)	Or Affiliates	tion	Entity	(Name of Entity/Person)	Other)	tage	Entity(ies)/Person(s)	(Y/N)	
		00000	00 4007005				Clinica Oftalmologica Danilo de Castro	DDA				00 000			_
		00000	98-1337965				Sociedade Simples	BRA	NI A	Hospital Alvorada de Taguatinga Ltda.	Ownership	99.660	UnitedHealth Group Incorporated		2
		00000	98-1337965				Clinica Oftalmologica Danilo de Castro	DDA	NI A	Lotten-Eyes Oftalmologia Clinica e Cirurgica Ltda.	Ownership	0.000	UnitedHealth Group Incorporated		2
		00000	90-133/903				Sociedade Simples Clínica San Borja (La Esperanza del Perú	BRA	NI A	Cirurgica Liua.	owner strip	0.333	oniteumeaith Group incorporateu		2
		00000					S.A.)	PER	NIA	Pacífico S.A. Entidad Prestadora de Salud.	Ownership	99.990	UnitedHealth Group Incorporated		1
		00000	98-1462343				Clínica San Felipe S.A.	PER	NIA	Pacífico S.A. Entidad Prestadora de Salud .	Ownership	93.740	UnitedHealth Group Incorporated		11
		00000	98-1455936				Clínica Sánchez Ferrer S.A.	PER	NIA	Pacífico S.A. Entidad Prestadora de Salud .	Ownership.	99.990	UnitedHealth Group Incorporated		11
		00000	98-1442754				Clínica Santa María S.A.	CHL	NIA	Banmédica S.A.	Ownership	99.433	UnitedHealth Group Incorporated		2
		00000	98-1442745				Clínica Vespucio S.A.	CHL	NIA	Inversiones Clínicas Santa María S.A.	Ownership.	100.000	UnitedHealth Group Incorporated		
		00000	20-2236024				Clinton Partners, LLC	MI	NIA	HFHS-SCA Holdings, LLC	Influence	52.700	UnitedHealth Group Incorporated		5
		00000	98-1350671				CLISA — Clínica de Santo António, S.A.	PRT	NI A	Lusíadas, SGPS, S.A.	Ownership	100.000	UnitedHealth Group Incorporated		
							CMO — Centro Médico de Oftalmologia S/S Ltda.								
		00000	98-1337968					BRA	NI A	Hospital Alvorada de Taguatinga Ltda	Ownership	99.000	UnitedHealth Group Incorporated		
							CMO — Centro Médico de Oftalmologia S/S Ltda.			Lotten-Eyes Oftalmologia Clinica e	,				
		00000	98-1337968					BRA	NI A	Cirurgica Ltda.	Ownership	1.000			
							CMS — Central de Manipulação e Serviços			COI — Clínicas Oncológicas Integradas S.A.	·				
		00000	98-1277015				Farmacêuticos S.A.	BRA	NI A		Ownership	100.000	UnitedHealth Group Incorporated		
										Rocky Mountain Health Maintenance					
		00000	71-0873411				CNIC Health Solutions, Inc.	CO	NI A	Organization, Incorporated	Ownership	100.000	UnitedHealth Group Incorporated		
							Coachella Valley Physicians of PrimeCare,								
		00000	56-2674371				Inc	CA	NI A	PrimeCare of Riverside, Inc.	Ownership	100.000	UnitedHealth Group Incorporated		
							Coalition for Advanced Pharmacy Services,								
		00000	27-1193028				Inc	DE	NI A	OptumRx Health Solutions, LLC	Ownership	93.266	_UnitedHealth Group Incorporated		
							Coalition for Advanced Pharmacy Services,								
		00000	27-1193028				Inc.	DE	NI A	OptumRx PBM of Maryland, LLC	Ownership	5.341	UnitedHealth Group Incorporated		
		00000	07 4400000				Coalition for Advanced Pharmacy Services,	DE				4 077			
		00000	27-1193028				Inc.	DE	NIA	Optum Hospice Pharmacy Services, LLC	Ownership	1.277	UnitedHealth Group Incorporated		
		00000	27-1193028				Coalition for Advanced Pharmacy Services,	DE	NIA	OptumRx Home Delivery of Ohio, LLC	Ownership	0.116	UnitedHealth Group Incorporated		
		00000	98-1276040				COI — Clínicas Oncológicas Integradas S.A	BRA	NIA	COI Participações S.A.	Ownership	100.000	UnitedHealth Group Incorporated		
		00000	90-12/0040				COT - CTITICAS OTICOTOGICAS TITLEGIADAS S.A	DNA	NI A	Esho — Empresa de Serviços Hospitalares	owner strip	100.000	Jointeunearth Group Incorporated		
		00000	98-1275801				COI Participações S.A.	BRA	NI A	S.A.	Ownership	89.102	UnitedHealth Group Incorporated		2
		00000	27-2337616				Collaborative Care Holdings, LLC	DE	NIA	OptumHealth Holdings, LLC	Ownership	100.000	UnitedHealth Group Incorporated		£
		00000	27-2337487				Collaborative Care Services, Inc.	DE	NI A	Collaborative Care Holdings, LLC	Ownership.	100.000	UnitedHealth Group Incorporated		
		00000	45-2614005				Collaborative Realty, LLC	NY	NI A	Collaborative Care Holdings, LLC	Ownership	100.000	UnitedHealth Group Incorporated		
		00000					Colmedica Medicina Prepagada	COL	NI A	Banmédica S.A.	Ownership.	76.270	UnitedHealth Group Incorporated		2
		00000	84-1160450				Colorado Springs Surgery Center, Ltd.	CO	NI A	SCA-Colorado Springs, LLC	Ownership	95.000	UnitedHealth Group Incorporated		2
		00000	11-3647007				Comfort Care Transportation, LLC	TX	NIA	WellMed Medical Management, Inc.	Ownership	100.000	UnitedHealth Group Incorporated		
							Connecticut Surgery Center, Limited								
		00000	06-1592173				Partnership	CT	NIA	Connecticut Surgical Center, LLC	Ownership	51.000	.UnitedHealth Group Incorporated		2
		00000	26-1313646	.			Connecticut Surgery Properties, LLC	DE	NI A	Connecticut Surgical Center, LLC	Ownership	100.000	UnitedHealth Group Incorporated		
		00000	06-1156342				Connecticut Surgical Center, LLC	DE	NI A	Surgical Care Affiliates, LLC	Ownership	62.250	.UnitedHealth Group Incorporated		2
		00000	98-1448720				Constructora e Inmobiliaria Magapoq S.A	CHL	NI A	Banmédica S.A.	Ownership	99.900	UnitedHealth Group Incorporated		
		00000	20-0231080				Consumer Wellness Solutions, Inc.	DE	NI A	Optum Services, Inc.	Ownership	100.000	UnitedHealth Group Incorporated		
		00000	20–2595593	-			Corpus Christi Endoscopy Center, L.L.P.	TX	NI A	SCA Pacific Holdings, Inc.	Influence	18.500	UnitedHealth Group Incorporated		5
		00000					Country Scan Ltda.	COL	NI A	Patrimonio Autónomo Nueva Clínica - PANC.	Ownership	51.800	UnitedHealth Group Incorporated		2
		00000	26-0080565				Cypress Care, Inc.	DE	NI A	Healthcare Solutions, Inc.	Ownership	100.000	UnitedHealth Group Incorporated	I	·
		00000	63-1263704				Danbury Surgical Center, L.P.	GA	NIA	SCA Danbury Surgical Center, LLC	Ownership	50.419	UnitedHealth Group Incorporated		2
		00000	45 0000000				David Moen, M.D. P.C.	NY	0TH 0TH	Orthology, Inc.	Influence.	0.000	UnitedHealth Group Incorporated		4
		00000	45-2380022				David R. Ferrell, M.D., P.C.	NY		Physician(s) owned	Influence	0.000	UnitedHealth Group Incorporated		4
		00000					Day-Op Center of Long Island Inc.		OTH NIA	Physician(s) owned	Influence	0.000 100.000	UnitedHealth Group Incorporated		4
		00000	EQ 1011170				Day-Op Surgery Consulting Company, LLC	DE	NIA NIA	ProHEALTH Medical Management, LLC	* • F F	100.000	UnitedHealth Group Incorporated		
		00000	52–1811176				DBP Services of New York IPA, Inc	NY	NI A	Dental Benefit Providers, Inc.	Ownership	<u> 100.000</u>	_UnitedHealth Group Incorporated		

						4 - DL I AI				ING COMPANT	O . O . —						
1	2	3	4	5	6	7	8	9	10	11	12	13		14		15	16
											Type	If				1	
											of Control	Control				1	
											(Ownership,	is				ls an	
						Name of Securities			Relation-		Board,	Owner-				SCA	
								D:									
						Exchange		Domi-	ship		Management,	ship				Filing	
		NAIC				if Publicly Traded	Names of	ciliary	to		Attorney-in-Fact,	Provide				Re-	
Group		Company	ID	Federal		(U.S. or	Parent, Subsidiaries	Loca-	Reporting	Directly Controlled by	Influence,	Percen-		imate Contro		quired?	
Code	Group Name	Code	Number	RSSD	CIK	International)	Or Affiliates	tion	Entity	(Name of Entity/Person)	Other)	tage	Ent	ity(ies)/Perso	on(s)	(Y/N)	*
						,	Dental Benefit Providers of California, Inc.			, , ,	,	Ĭ			` '		
		00000	52-1452809					CA	IIA	Dental Benefit Providers, Inc.	Ownership	100.000	UnitedHealt	Group Incorpo	rated	.	
0707Unite	dHealth Group Incorporated	52053	36-4008355				Dental Benefit Providers of Illinois, Inc	IL	IA.	Dental Benefit Providers, Inc.	Ownership	100.000		Group Incorpo			
		00000	41-2014834				Dental Benefit Providers, Inc.	DE	NIA	United HealthCare Services, Inc.	Ownership	100.000		Group Incorpo			
		00000	47-0926556				Denton Surgery Center, LLC	TX	NIA	THR-SCA Holdings, LLC	Influence	53.600		Group Incorpo			5
		00000	82-1436601				Derry Surgical Center, LLC	NH	NIA	SCA-Derry, LLC	Ownership	71.000		Group Incorpo			2
		00000	98-1460401				Diagnóstico Ecotomográfico Centromed Ltda	CHL	NIA	Administradora Médica Centromed S.A.	Ownership	50.000		Group Incorpo			2
		00000	98-1460347				Diasnóstico por Imágenes Centromed Ltda.	CHL	NIA	Administradora Médica Centromed S.A.	Ownership	93.340		Group Incorpo			
		00000	98-1460347				Diasnóstico por Imágenes Centromed Ltda.	CHL	NIA	Centromed Quilpué S.A.	Ownership	6.660	UnitedHealt	Group Incorpo	rated		
		00000	33-0292435				Digestive Disease Center, L.P.	CA	NIA	Beach Surgical Holdings LLC	Influence	51.000		n Group Incorpo			5
		00000	00-0232400				Digestive Disease Center, L.I.	un	NI /	Esho — Empresa de Serviços Hospitalares	IIII I uelice		. Oili teu lea i ti	i di dup i ilicoi po	nateu		
		00000	98-1285762	I			Dilab Medicina Nuclear Ltda.	BRA	NIA	S.A.	Ownership	95.000	UnitedHeel+	n Group Incorpo	rated	1	2
									NIA								2
		00000	30-0238641				Distance Learning Network, Inc.	DE PER	NIA	OptumHealth Holdings, LLCPacífico S.A. Entidad Prestadora de Salud	Ownership	100.000 99.900		Group Incorpo			1
			00 5004050				Doctor + S.A.C.							Group Incorpo			1
		00000	82-5264853				Dry Creek Surgery Center, LLC	00	NI A	SCA-DRY CREEK, LLC	Ownership	55.000		Group Incorpo		'	2
		00000	82-5181311				DTC Surgery Center, LLC	CO	NI A	SCA-DTC Holdings, LLC	Ownership	55.000		Group Incorpo			2
		00000	27-2103713				Dublin Surgery Center, LLC	0H	NI A	SCA-Dublin, LLC	Ownership	54.670		n Group Incorpo			2
		00000					Duncan Printing Services, LLC	SC	NI A	UnitedHealthcare Insurance Company	Ownership	100.000		Group Incorpo			
		00000	04-3106404				Durable Medical Equipment, Inc.	MA	DTH	Physician(s) owned	Influence	0.000		n Group Incorpo			4
		00000	59-3625966				DWIC of Tampa Bay, Inc.	FL	NI A	MedExpress Development, LLC	Ownership	100.000		n Group Incorpo			
		00000	59-3705426				E Street Endoscopy, LLC	FL	NI A	West Coast Endoscopy Holdings, LLC	Ownership	51.000		n Group Incorpo			2
		00000	95-4660712				Ear Professionals International Corporation .	DE	NI A	Specialty Benefits, LLC	Ownership	0.002		n Group Incorpo			2
		00000	02-0593133				East Brunswick Surgery Center, LLC	NJ	NI A	ASC Holdings of New Jersey, LLC	Ownership	51.000		Group Incorpo			2
		00000	71-0923682				eCode Solutions, LLC	DE	NI A	Surgical Care Affiliates, LLC	Ownership	100.000	UnitedHealtl	Group Incorpo	rated		
		00000	84-1162764				Electronic Network Systems, Inc.	DE	NI A	OptumInsight, Inc.	Ownership	100.000	UnitedHealtl	Group Incorpo	rated		
										Amil Assistência Médica Internacional S.A.						1	
		00000	98-1339173				Elual Participações S.A.	BRA	NI A		Ownership	60.000	UnitedHealtl	Group Incorpo	rated	.	
							. ,			Esho — Empresa de Serviços Hospitalares	·					1	
		00000	98-1339173				Elual Participações S.A.	BRA	NIA	S.A.	Ownership	40.000	UnitedHealt	Group Incorpo	rated	1	
										North American Medical Management							
		00000	33-0181426				Empire Physician Management Company, LLC	CA	NIA	California. Inc.	Ownership	100.000	UnitedHealth	Group Incorpo	rated	1	
		00000	33-0181426				Empire Physicians' Medical Group, Inc.	CA	NIA	NAMM Medical Group Holdings, Inc.	Influence	100.000		Group Incorpo			5
		00000	26-4682368				Employers' Health Choice PPO, Inc.	AR	NI A	HealthSCOPE Benefits, Inc.	Ownership.	50.000		Group Incorpo			2
		00000					Empreyers rearth onoree 170, The	PER	NIA	Banmédica S.A.	Ownership	99.990		Group Incorpo			1
		00000	47-3495605				Endoscopy Center Affiliates, Inc.	DE	NIA	National Surgery Centers, LLC	Ownership.	100.000		n Group Incorpo			
		00000	. 47-0430000				EP Campus I, LLC	DE	NIA	UnitedHealthcare Insurance Company	Ownership	100.000		n Group Incorpo			
			1				Esho — Empresa de Serviços Hospitalares S.A.	UL		Amil Assistência Médica Internacional S.A.	omici sirip	100.000	On teureal ti	i di dup Tilodi po			ļ
		00000		1			Lono - Limpresa de serviços nospitalares 5.A.	BRA	NIA	milli noototenuta meutua iiiternactonat o.A.	Ownership	99.667	lloitodles!#	n Group Incorpo	rated	1	22
		טטטטע	+				Etho — Empresa de Tecnologia Hospitalar Ltda.	DNA	NI A	Amil Assistência Médica Internacional S.A.	Owner 2011 P	39.00/	Uniteumealti	i di dup i ncorpo	лак е й		·····
		00000	00 1100000	1			Etilo — Ellipresa de rechorogra mospitarar Etda.	DDA	NII A	Amili Assistencia medica internacional S.A.	O-manahi-	00.000	Haitadha 14	· Cuau- Imac	+	1	
		00000	98-1122399				Forman Callabaration Calations 1	BRA	NIA	0ki	Ownership	90.060		Group Incorpo			2
		00000	86-0964571				Evercare Collaborative Solutions, Inc.	DE	NIA	Ovations, Inc.	Ownership	100.000		Group Incorpo			·
		00000	81-1070402				Everett MSO, Inc.	WA	NIA	OptumCare Holdings, LLC	Ownership	100.000		Group Incorpo			†
		00000	81-1625636				Everett Physicians, Inc. P.S.	WA	DTH	Physician(s) owned	Influence	0.000	.UnitedHealti	n Group Incorpo	rated		4
				I						Esho — Empresa de Serviços Hospitalares	l					1	1 , 1
		00000	98-1111239				Excellion Serviços Biomédicos Ltda	BRA	NI A	S.A	Ownership	99.990	. UnitedHealtl	n Group Incorpo	rated		2
		1		1	I					Cemed Care — Empresa de Atendimento Clínico							1 . 1
		00000	98-1111239				Excellion Serviços Biomédicos Ltda	BRA	NI A	Geral Ltda.	Ownership	0.000		n Group Incorpo			2
		00000	20-0087132				Excelsior Insurance Brokerage, Inc.	DE	NI A	HealthMarkets Insurance Agency, Inc	Ownership	100.000		n Group Incorpo			l
		00000	11-3669765				Executive Health Resources, Inc.	PA	NI A	OptumInsight, Inc.	Ownership	100.000		n Group Incorpo			
		00000	30-0701899				Executive Surgery Center, LLC	TX	NI A	SCA-Houston Executive, LLC	Ownership	53.850	UnitedHealtl	Group Incorpo	rated		2
				1						UnitedHealthcare Global Medical (UK)				•		1	1
		00000	98-1259260				Exploration for Mine Clearance LLC	IRQ	NI A	Limited	Ownership	100.000	UnitedHealtl	Group Incorpo	rated		
		00000	88-0223385				Family Health Care Services	NV	NI A	Sierra Health Services, Inc.	Ownership	100.000		n Group Incorpo			
		00000	88-0257036				Family Home Hospice, Inc.	NV	NI A	Sierra Health Services, Inc.	Ownership	100.000		Group Incorpo			
							,		p		1 viii p		, tour rout ti	. Livap illouipu			

						·	L OI IIIOOIAIIC		. •	IIIO OOMI AIII	<u> </u>				
1	2	3	4	5	6	7	8	9	10	11	12	13	14	15	16
											Type	If			
											of Control	Control			
											(Ownership,	is		ls an	
						Name of Constition			Deletion			.0			
						Name of Securities			Relation-		Board,	Owner-		SCA	
						Exchange		Domi-	ship		Management,	ship		Filing	
		NAIC				if Publicly Traded	Names of	ciliary	to		Attorney-in-Fact,	Provide		Re-	
Group		Company	ID	Federal		(U.S. or	Parent, Subsidiaries	Loca-	Reporting	Directly Controlled by	Influence,	Percen-	Ultimate Controlling	quired?	
Code	Group Name	Code	Number	RSSD	CIK	International)	Or Affiliates	tion	Entity	(Name of Entity/Person)	Other)	tage	Entity(ies)/Person(s)	(Y/N)	*
						,	Fayetteville Ambulatory Surgery Center, L.P.			, ,	1		3,, (-,		
		00000	56-1754482				a decrease a series of the ser	NC	NIA	NSC Fayetteville, LLC	Influence	46.244	UnitedHealth Group Incorporated		5
		00000					First Hill Surgery Center, LLC	WA	OTH	Polyclinic, PLLC	Influence	55.000	UnitedHealth Group Incorporated		4
		00000	62-1551098				Florence Surgery Center, L.P.	TN	NIA	SCA-Florence, LLC	Influence	30.000	UnitedHealth Group Incorporated		5
		00000	32-0432993				Florida MedTrans Network LLC	FL	NIA	Florida MedTrans Network MSO LLC	Ownership	100.000	UnitedHealth Group Incorporated		
		90000	02 0102000				Trorrad modifiand Notwork EED			Metropolitan Medical Transportation IPA,	owner on p		on tourearth aroup moorporated		
		00000	36-4778512				Florida MedTrans Network MSO LLC	FL	NIA	LLC	Ownership	100.000	UnitedHealth Group Incorporated		
		00000	35-2456267				FMG Holdings, LLC	DE	NIA	UnitedHealth Group Incorporated	Ownership.	98.710	UnitedHealth Group Incorporated		
		00000	35-2456267				FMG Holdings, LLC	DE	NIA	Hygeia Corporation	Ownership	1.290	UnitedHealth Group Incorporated		
		00000	86-0908902				For Health of Arizona, Inc.	AZ	NIA	For Health, Inc.	Owner ship	100.000	UnitedHealth Group Incorporated		
		00000	33-0766617				For Health, Inc.	AZ	NIA	Inspiris. Inc.	Ownership	100.000	UnitedHealth Group Incorporated		
		00000	33-0/0001/					ut		msprits, mc.	owner strip	100.000	oniteumeatti uroup incorporated		
		00000	00 0000540				Fort Sutter Medical Building, a California	04	NII 4	0 0 1 11 11 11 11 11 11	l	4 500			_
		00000	68-0088542	-			Limited Partnership	CA	NI A	Surgery Centers-West Holdings, LLC	Influence	4.500	UnitedHealth Group Incorporated		5
		00000	77-0368346				Fort Worth Endoscopy Centers, LLC	TX	NI A	THR-SCA Holdings, LLC	Influence	51.000	UnitedHealth Group Incorporated		5
		00000	27-0695411				Fortify Technologies, LLC	MN	NI A	Savvysherpa, LLC	Ownership	100.000	UnitedHealth Group Incorporated		
		00000	. 20-3412606				Franklin Surgical Center, LLC	NJ	NI A	SCA-Franklin, LLC	Ownership	53.230	UnitedHealth Group Incorporated		2
		00000	. 82-3453993				Freeway Surgicenter of Houston, LLC	TX	NI A	SCA-Freeway Holdings, LLC	Ownership	59.320	UnitedHealth Group Incorporated		2
										UnitedHealthcare Global Medical (UK)					
		00000	98-1172769				Frontier Medex Tanzania Limited	TZA	NI A	Limited	Ownership	99.000	UnitedHealth Group Incorporated		2
		00000	68-0679514				FrontierMEDEX (RMS), Inc.	DE	NI A	FMG Holdings, LLC	Ownership	100.000	UnitedHealth Group Incorporated		
		00000	45-5339512				FrontierMEDEX Government Services, LLC	DE	NI A	FMG Holdings, LLC	Ownership	100.000	UnitedHealth Group Incorporated		
										UnitedHealthcare Global Medical (UK)			· · ·		
		00000	98-1147103				FrontierMEDEX Kenya Limited	KEN	NI A	Limited	Ownership	99.900	UnitedHealth Group Incorporated		
		00000	98-1147103				FrontierMEDEX Kenya Limited	KEN	NIA	UnitedHealthcare International I B.V.	Ownership	0.100	UnitedHealth Group Incorporated		
							,,,,,,,,,,,,,,,,,,,,,,,,,,,,,,,,,,,,,,,			UnitedHealthcare Global Medical (UK)					
		00000	98-1101521				FrontierMEDEX Limited	IRQ	NIA	Limited	Ownership.	100,000	UnitedHealth Group Incorporated		
		00000	33-1219808				FrontierMEDEX US. Inc.	DE	NIA	FMG Holdings, LLC	Ownership	100.000	UnitedHealth Group Incorporated		
		00000	52-2230470				FrontierMEDEX, Inc.	MN	NIA	FrontierMEDEX US, Inc.	Ownership	100.000	UnitedHealth Group Incorporated		
		00000	02 2200410				Fundación Banmédica	CHL	NIA	Banmédica S.A.	Ownership	100.000	UnitedHealth Group Incorporated		
		00000	63-0833765				Gadsden Surgery Center, LLC	DE	NIA.	SC Affiliates. LLC	Ownership	100.000	UnitedHealth Group Incorporated		
		00000	62-1488653				Gadsden Surgery Center, Ltd.	AL	NIA	Gadsden Surgery Center, LLC	Ownership	58.500	UnitedHealth Group Incorporated		2
		00000	62-1600268				Gainesville Surgery Center, L.P.	TN	NIA	SCA-Northeast Georgia Health, LLC	Ownership	87.000	UnitedHealth Group Incorporated		2
		00000	JZ-1000200				Gainesville Surgery Properties, LLC	DE	NIA	Gainesville Surgery Center, L.P.	Owner ship	100.000	UnitedHealth Group Incorporated		
		00000	46-1615328					DE	NIA	SCA Pennsylvania Holdings, LLC	Influence		UnitedHealth Group Incorporated		5
		00000	27-0556097				Geisinger-SCA Holdings, LLC	PA	NIA	Specialized Pharmaceuticals, Inc.	Ownership	49.000 100.000			G
													UnitedHealth Group Incorporated		
		00000	47-3851949				Genoa Healthcare, Inc.	DE	NI A	OptumRx Holdings, LLC	Ownership	100.000	UnitedHealth Group Incorporated		
		00000	. 20-5009764				Genoa of Arkansas, LLC	AR	NI A	Genoa Healthcare LLC	Ownership	100.000	UnitedHealth Group Incorporated		
		00000	00.400.000				Genoa Technology (Canada) Inc.	CAN	NI A	Genoa Technology, Inc.	Ownership	100.000	UnitedHealth Group Incorporated		
		00000	38-4034308				Genoa Technology, Inc.	DE	NI A	Genoa Healthcare LLC	Ownership	100.000	UnitedHealth Group Incorporated		
		00000	45-3010132	-			Genoa Telepsychiatry, Inc.	DE	NI A	Genoa Healthcare LLC	Ownership	100.000	UnitedHealth Group Incorporated		
		00000	. 81–4703295				Genoa, QoL Wholesale, LLC	DE	NI A	Genoa Healthcare LLC	Ownership	100.000	UnitedHealth Group Incorporated		
		00000	. 37-0920164	.			gethealthinsurance.com Agency Inc.	IN	NI A	Golden Rule Financial Corporation	Ownership	100.000	UnitedHealth Group Incorporated		
		00000	. 65-1025514				Gladiolus Surgery Center, LLC	FL	NI A	SCA-Gladiolus, LLC	Influence	45.981	UnitedHealth Group Incorporated		5
		00000	47-3495605	.			GLBESC, LLC	DE	NI A	Beach Surgical Holdings LLC	Influence	51.280	UnitedHealth Group Incorporated		5
		00000	. 33-0595220				Glenwood Surgical Center, L.P.	CA	NI A	Glenwood-SC, Inc.	Ownership	56.730	UnitedHealth Group Incorporated		2
		00000	62-1601450	.			Glenwood-SC, Inc.	TN	NI A	SC Affiliates, LLC	Ownership	100.000	UnitedHealth Group Incorporated		
		00000	20-3420886				Golden Outlook, Inc.	CA	NI A	Golden Rule Financial Corporation	Ownership	100.000	UnitedHealth Group Incorporated		
		00000	37-0855360				Golden Rule Financial Corporation	DE	NI A	UnitedHealth Group Incorporated	Ownership	100.000	UnitedHealth Group Incorporated		
0707	UnitedHealth Group Incorporated	62286	37-6028756	3057283			Golden Rule Insurance Company	IN	IA	Golden Rule Financial Corporation	Ownership	100.000	UnitedHealth Group Incorporated		
l		00000	33-0529450				Golden Triangle Surgicenter, L.P.	CA	NI A	Surgery Centers-West Holdings, LLC	Ownership	72.000	UnitedHealth Group Incorporated		2
		00000	52-1597483				Grandview Surgery Center, LTD.	PA	NIA	Camp Hill Ambulatory Centers	Influence	41.993	UnitedHealth Group Incorporated		5
		00000	93-1237063				GRANTS PASS SURGERY CENTER, LLC	0R	NIA	SCA-GRANTS PASS, LLC	Ownership	51.000	UnitedHealth Group Incorporated		2
		00000	120,000				Grapevine Finance LLC	DE	NIA	HealthMarkets, LLC	Ownership	100.000	UnitedHealth Group Incorporated		
		00000	1				Greater Hartford ASC, LLC	CT	NIA	SCA-Palm Beach MSO Holdings, LLC	Ownership		UnitedHealth Group Incorporated		
		טטטטע					UI CALCI MAILIUIU MOU, LLU	JVI		JOUNT ATH DEACH MOU HOTHINGS, LLC	Owner 2011 h	100.000	on teanearth group incorporated		

						A - DL I AI			IOLD	ING COMPAINT					
1	2	3	4	5	6	7	8	9	10	11	12	13	14	15	16
-	_			_	_			_			Туре	If			
											of Control	Control			
											(Ownership,	is		Is an	
						Name of Constition			Dalatian						
						Name of Securities			Relation-		Board,	Owner-		SCA	
						Exchange		Domi-	ship		Management,	ship		Filing	,
		NAIC				if Publicly Traded	Names of	ciliary	to		Attorney-in-Fact,	Provide		Re-	,
Group		Company	ID	Federal		(U.S. or	Parent, Subsidiaries	Loca-	Reporting	Directly Controlled by	Influence,	Percen-	Ultimate Controlling	quired?	,
Code	Group Name	Code	Number	RSSD	CIK	International)	Or Affiliates	tion	Entity	(Name of Entity/Person)	Other)	tage	Entity(ies)/Person(s)	(Y/N)	*
		00000	81-4648930				Greater New Haven ASC, LLC	CT	NIA	SCA-Hamden, LLC	Influence	20.830	UnitedHealth Group Incorporated		5
		00000	27-2337725				Greater Phoenix Collaborative Care, P.C	AZ	HTQ	Physician(s) owned	Influence	0.000	UnitedHealth Group Incorporated		4
		00000	27-2337725				Greater Phoenix Collaborative Care, P.C	AZ	HTQ	Collaborative Care Holdings, LLC	Influence	0.000	UnitedHealth Group Incorporated		4
		00000	36-4053840				Greensboro Specialty Surgery Center, LLC	NC	NI A	NSC Greensboro West, LLC	Influence	50 . 100	UnitedHealth Group Incorporated		5
		00000	74-2411643				Greenville Surgery Center, LLC	TX	NI A	THR-SCA Holdings, LLC	Influence	61.500	UnitedHealth Group Incorporated		5
		00000	33-0749339				Grossmont Surgery Center, L.P.	CA	NI A	Medical Surgical Centers of America, Inc	Influence	33.280	UnitedHealth Group Incorporated		5
		00000	33-0749339				Grossmont Surgery Center, L.P.	CA	NIA	SunSurgery, LLC	Influence	1.000	UnitedHealth Group Incorporated		5
		00000	01-0619096				Grove Place Surgery Center, L.L.C.	FL	NI A	SCA-Grove Place, LLC	Ownership	50.030	UnitedHealth Group Incorporated		2
		00000	98-0213198				H&W Indemnity (SPC), Ltd.	CYM	NIA	UnitedHealth Group Incorporated	Ownership	100.000	UnitedHealth Group Incorporated		
		00000	26-1227494				H.I. Investments Holding Company, LLC	DE	NIA	Health Inventures, LLC	Ownership	100.000	UnitedHealth Group Incorporated		
0707	UnitedHealth Group Incorporated	79480	35-1279304				Harken Health Insurance Company	WI	IA	UnitedHealthcare, Inc.	Ownership	100.000	UnitedHealth Group Incorporated		
			50 000=	1]		Hawthorn Place Outpatient Surgery Center,				l	05	l		_
		00000	58-2065044				L.P	GA	NI A	SHC Hawthorn, Inc.	Influence	38.000	UnitedHealth Group Incorporated		5
		00000	27-4579547				Hays Surgery Center, LLC	TX	NI A	SCA Hays Holdings, LLC	Influence	27.900	UnitedHealth Group Incorporated		5
		00000					HCentive Technology India Private Limited	IND	NI A	hCentive, Inc.	Ownership	9.999	UnitedHealth Group Incorporated		2
		00000	27-0549481				hCentive, Inc.	DE	NI A	Optum Government Solutions, Inc.	Ownership	100.000	UnitedHealth Group Incorporated		
		00000	20-5944768				Health Inventures Employment Solutions, LLC .	DE	NI A	Health Inventures, LLC	Ownership	100.000	UnitedHealth Group Incorporated		
		00000	04-3723090				Health Inventures, LLC	DE	NI A	SC Affiliates, LLC	Ownership	100.000	UnitedHealth Group Incorporated		
0707		00000	98-0153069				Health Net Services (Cayman) PIC	CYM	NI A	H&W Indemnity (SPC), Ltd.	Ownership	100.000	UnitedHealth Group Incorporated		
0707	UnitedHealth Group Incorporated	96342	88-0201035				Health Plan of Nevada, Inc.	NV	IA	Sierra Health Services, Inc.	Ownership	100.000	UnitedHealth Group Incorporated		
		00000	95-4763349				HealthAllies, Inc.	DE	NI A	OptumHealth Holdings, LLC	Ownership	100.000	UnitedHealth Group Incorporated		
		00000					HealthCare Partners Affiliates Medical Group	0.1	OTIL	DI	Influence	0.000			, ,
		00000					HealthCare Partners Associates Medical Group,	CA	HTQ	Physician(s) owned	Influence	0.000	UnitedHealth Group Incorporated		4
		00000					P.C.	CA	OTH	Physician(s) owned	Influence	0.000	Ille: A call to 1 Alb. Occurred to a constant		,
		00000					HealthCare Partners Medical Group, P.C.	CA		Physician(s) owned Physician(s) owned	Influence	0.000	UnitedHealth Group Incorporated UnitedHealth Group Incorporated		4 4
		00000	77-0693060				Healthcare Solutions, Inc.	DE	NIA	OptumRx Administrative Services, LLC	Ownership	100.000	UnitedHealth Group Incorporated		4
		00000	20-3349887				HealthEast Surgery Center-Maplewood, LLC	MN	NIA	H.I. Investments Holding Company, LLC	Influence	25.100	UnitedHealth Group Incorporated		5
		00000	20-0043007				HealthFirst IPA, Inc.	CO	NIA	New West Physicians, Inc.	Ownership.	100.000	UnitedHealth Group Incorporated		v
		00000	47-2570595				HealthMarkets Group, Inc.	DE	NIA	HealthMarkets, LLC	Ownership	100.000	UnitedHealth Group Incorporated		
		00000	27-0277771				HealthMarkets Insurance Agency, Inc.	DE	NIA	HealthMarkets Group, Inc.	Ownership	100.000	UnitedHealth Group Incorporated		
		00000	81-3774112				HealthMarkets NewCo, Inc.	DE	NIA	HealthMarkets Inc.	Ownership	100.000	UnitedHealth Group Incorporated		
		00000	46-1131431				HealthMarkets Services, Inc.	DE	NIA	HealthMarkets Group, Inc.	Ownership	100.000	UnitedHealth Group Incorporated		
		00000	75-2044750	4346649			HealthMarkets, Inc.	DE	NIA	Golden Rule Financial Corporation	Ownership	100.000	UnitedHealth Group Incorporated		
		00000		1			HealthMarkets, LLC	DE	NIA	HealthMarkets. Inc.	Ownership	100.000	UnitedHealth Group Incorporated		
		00000	71-0847266				HealthSCOPE Benefits, Inc.	DE	NIA	HealthSCOPE Holdings, Inc.	Ownership	100.000	UnitedHealth Group Incorporated		
		00000	47-1409110				HealthSCOPE Holdings, Inc.	DE	NI A	UMR. Inc.	Ownership.	100.000	UnitedHealth Group Incorporated		
		00000	83-2722254				Heartland Heart and Vascular, LLC	DE	NIA	SCA Heartland Holdings, LLC	Ownership	80.000	UnitedHealth Group Incorporated		2
		00000	98-1443161				Help S.A.	CHL	NI A	Banmédica S.A.	Ownership.	100.000	UnitedHealth Group Incorporated		
		00000	l				Help Service S.A.	CHL	NIA	Banmédica S.A.	Ownership	100.000	UnitedHealth Group Incorporated		
							,			Esho — Empresa de Serviços Hospitalares					
		00000		l			Hemonefro — Hemodiálise e Nefrologia Ltda	BRA	NI A	S.A	Influence	28.500	UnitedHealth Group Incorporated		5
		00000	46-5291602				HFHS-SCA Holdings, LLC	MI	NIA	SC Affiliates, LLC	Influence	49.000	UnitedHealth Group Incorporated		5
		00000	84-1472832				Highlands Ranch Healthcare, LLC	CO	NI A	Urgent Care MSO, LLC	Ownership	100.000	UnitedHealth Group Incorporated		
		00000					HMI NewCo, LLC	DE	NI A	HealthMarkets NewCo, Inc.	Ownership	100.000	UnitedHealth Group Incorporated		
		00000	98-1452260				Home Medical S.A.	CHL	NI A	Help S.A	Ownership	99.998	UnitedHealth Group Incorporated		
		00000	98-1452260				Home Medical S.A.	<u>C</u> HL	NI A	Saden S.A.	Ownership	0.002	UnitedHealth Group Incorporated		
		00000					Homecare Dimensions of Florida, Inc	TX	HTQ	WellMed Networks, Inc.	Influence	0.000	UnitedHealth Group Incorporated		4
		00000					Homecare Dimensions, Inc.	TX	HTQ	WellMed Networks, Inc.	Influence	0.000	UnitedHealth Group Incorporated		4
		00000	20-8910978				Hospice Inspiris Holdings, Inc	TN	NI A	Inspiris, Inc.	Ownership	100.000	UnitedHealth Group Incorporated		
										Esho — Empresa de Serviços Hospitalares					ļ
		00000	98-1286038				Hospitais Associados de Pernambuco Ltda	BRA	NI A	S.A	Ownership	100.000	UnitedHealth Group Incorporated		
										Amil Assistência Médica Internacional S.A.					
		00000					Hospital Alvorada de Taguatinga Ltda	BRA	NIA		Ownership	82.595	UnitedHealth Group Incorporated		2

				'		A - DL I AI				ING COMPAINT	· · · · — · · ·				
1	2	3	4	5	6	7	8	9	10	11	12	13	14	15	16
											Type	If			1 1
											of Control	Control			1
											(Ownership,	is		ls an	1
						Name of Securities			Relation-		Board,	Owner-		SCA	1
						Exchange		Domi-	ship		Management,	ship		Filing	1
		NAIC				if Publicly Traded	Names of	ciliary	to		Attorney-in-Fact,	Provide		Re-	
Group		Company	ID	Federal		(U.S. or	Parent, Subsidiaries	Loca-	Reporting	Directly Controlled by	Influence,	Percen-	Ultimate Controlling	quired?	
Code	Group Name	Code	Number	RSSD	CIK	International)	Or Affiliates	tion	Entity	(Name of Entity/Person)	Other)	tage	Entity(ies)/Person(s)	(Y/N)	*
Couc	Croup Harrie	00000	Hambon	ROOD	Ont	intomationary	Hospital Alvorada de Taguatinga Ltda.	BRA	NIA	Bosque Medical Center Ltda.	Ownership.	9.310	UnitedHealth Group Incorporated	(1/14)	2
		00000					Hospital Alvorada de Taguatinga Ltda.	BRA	NI A	Hospital Samaritano de São Paulo Ltda.	Ownership.	8.094	UnitedHealth Group Incorporated		2
		00000	98-1389272				Hospital Ana Costa S.A.	_BRA	NIA	Plano de Saúde Ana Costa Ltda.	Ownership.		UnitedHealth Group Incorporated		2
		00000	98-1389272				Hospital Ana Costa S.A.	BRA	NI A	Hospital Alvorada de Taguatinga Ltda.	Ownership	0.376	UnitedHealth Group Incorporated		2
										Esho — Empresa de Serviços Hospitalares	·				1
		00000	98-1310065				Hospital de Clínicas de Jacarepaguá Ltda	BRA	NI A	S.A	Ownership	100.000	UnitedHealth Group Incorporated		
										Cemed Care — Empresa de Atendimento Clínico					1
		00000	98–1310065				Hospital de Clínicas de Jacarepaguá Ltda	BRA	NI A	Geral Ltda.	Ownership	0.000	UnitedHealth Group Incorporated		
										Esho — Empresa de Serviços Hospitalares					
		00000	98-1328324				Hospital Samaritano de São Paulo Ltda.	BRA	NI A	S.A	Ownership	99.990	UnitedHealth Group Incorporated		2
		00000	98-1328324				Hospital Samaritano de São Paulo Ltda.	BRA	NIA	Amico Saúde Ltda.	Ownership	0.000	UnitedHealth Group Incorporated		2
		00000	98–1332673				Hospital Santa Helena S.A.	BRA	NI A	Elual Participações S.A.	Ownership	65.210	UnitedHealth Group Incorporated		2
		00000	98-1332673				Hospital Santa Helena S.A.	BRA	NIA	Esho — Empresa de Serviços Hospitalares S.A.	Ownership	33.600	UnitedHealth Group Incorporated		2
		00000	26-2912304				Humedica, Inc.	DE	NIA	United HealthCare Services, Inc.	Ownership		UnitedHealth Group Incorporated		2
		00000	36-4331825				Hygeia Corporation	DE	NIA	United Health International, Inc.	Ownership.		UnitedHealth Group Incorporated		·
		00000	98-1106075				Hygeia Corporation (Ontario)	CAN	NIA	UnitedHealth Group International L.P.	Ownership.		UnitedHealth Group Incorporated		
		00000	45-4148032				IEC Holdings, LLC	IN	NIA	SCA IEC Holdings, LLC	Influence	49.000	UnitedHealth Group Incorporated		5
		00000	82-1341098				Illinois Independent Care Network	DE	NI A	Surgical Care Affiliates, LLC	Ownership	100.000	UnitedHealth Group Incorporated		
							Imed Star — Serviços de Desempenho			Optum Health & Technology Serviços do	5 miles 6 miles		on tourious the droup should be used		[
		00000	98-1122694				Organizacional Ltda.	BRA	NI A	Brasil Ltda.	Ownership	100.000	UnitedHealth Group Incorporated		l
							Imed Star — Serviços de Desempenho								1
		00000	98-1122694				Organizacional Ltda	BRA	NI A	UHG Brasil Participações S.A	Ownership	0.000	UnitedHealth Group Incorporated		
		00000	20-4351923				Impel Consulting Experts, L.L.C.	TX	NI A	Impel Management Services, L.L.C.	Ownership		UnitedHealth Group Incorporated		
		00000	75–2574317				Impel Management Services, L.L.C.	TX	NI A	USMD Holdings, Inc.	Ownership		UnitedHealth Group Incorporated		
		00000	27-3296953				IN Style OPTICAL, LLC	MA	OTH	Physician(s) owned	Influence	0.000	UnitedHealth Group Incorporated		4
		00000	26-0711388				Indian River Surgery Properties, LLC	FL	NI A	Surgery Center of Vero Beach, Inc.	Ownership		UnitedHealth Group Incorporated		
		00000	45-4132005				Indiana Care Organization, LLC	IN	NI A	AHN Target Holdings, LLC	Ownership		UnitedHealth Group Incorporated		
		00000	62-1641102 33-0618077				Ingram & Associates, LLC	TN	NI A OTH	Optum360, LLC	Ownership		UnitedHealth Group Incorporated UnitedHealth Group Incorporated		4
		00000	33-0018673				Inland Surgery Center, L.P.	CA	חוע NIA	Redlands Ambulatory Surgery Center	Influence		UnitedHealth Group Incorporated		4
		00000	33-00 100/3				Inmobiliaria Apoquindo 3001 S.A.	CHL	NIA	Inmobiliaria Apoquindo S.A.	Ownership	99.999	UnitedHealth Group Incorporated		s
		00000					Inmobiliaria Apoquindo 3001 S.A.	CHL	NIA	Vida Tres Internacional S.A.	Ownership.	0.001	UnitedHealth Group Incorporated		
		00000	98-1458683				Inmobiliaria Apoquindo 3600 Ltda.	CHL	NIA	Banmédica S.A.	Ownership	99.700	UnitedHealth Group Incorporated		
		00000	98-1458683				Inmobiliaria Apoquindo 3600 Ltda.	CHL	NIA	Inmobiliaria Apoquindo 3001 S.A.	Ownership.		UnitedHealth Group Incorporated		
		00000	98-1448720				Inmobiliaria Apoquindo 3600 Ltda.	CHL	NIA	Banmédica S.A.	Ownership		UnitedHealth Group Incorporated		
		00000	98-1443174				Inmobiliaria Apoquindo S.A.	CHL	NI A	Banmédica S.A.	Ownership		UnitedHealth Group Incorporated		
		00000	98-1458682				Inmobiliaria Clínica Santa María S.A	CHL	NI A	Banmédica S.A.	Ownership	99.433	UnitedHealth Group Incorporated		2
		00000	98-1454653				Inmobiliaria e Inversiones Alameda S.A	CHL	NI A	Banmédica S.A.	Ownership	99.980	UnitedHealth Group Incorporated		
		00000	98–1454653				Inmobiliaria e Inversiones Alameda S.A	CHL	NI A	Saden S.A.	Ownership	0.020	UnitedHealth Group Incorporated		
		00000	98-1460922				Inmobiliaria Viñamed Ltda	CHL	NI A	Administradora Médica Centromed S.A	Ownership	99.900	UnitedHealth Group Incorporated		2
		00000	47-5640889				INOV8 Surgical at Memorial City, LLC	TX	NI A	Memorial City Partners, LLC	Ownership		UnitedHealth Group Incorporated		
		00000	88-0482274				inPharmative, Inc.	NV	NI A	OptumRx Health Solutions, LLC	Ownership	100.000	UnitedHealth Group Incorporated		
		00000	45 0500407				Inspiris Medical Services of New Jersey, P.C.		OTIL	S		0.000			1 .]
		00000	45-2563134				IMPRIDIC of High gam Hadinal Commission D.C.	NJ	HTQ	Physician(s) owned	Influence	0.000	UnitedHealth Group Incorporated		4
		00000	27-1561674 13-4138668				INSPIRIS of Michigan Medical Services, P.C INSPIRIS of New York IPA. Inc.	MI NY	OTH NIA	Physician(s) owned	Influence	0.000	UnitedHealth Group Incorporated UnitedHealth Group Incorporated		4
		00000	13-4138665				INSPIRIS of New York Management, Inc.	NY	NIA	Inspiris, Inc.	Ownership	100.000	UnitedHealth Group Incorporated		
		00000	13-4138665				INSPIRIS of New York Management, Inc	NY	NTA	Physician(s) owned	Influence		UnitedHealth Group Incorporated		4
		00000	60 1001				INSPIRIS of Pennsylvania Medical Services,		ااالا	Triyororan(o) omica	Tim racinot	9.000	on tourearth droup moorporated		
		00000					P.C.	PA	OTH	Physician(s) owned	Influence	0.000	UnitedHealth Group Incorporated		4
		00000	26-2885572				INSPIRIS of Texas Physician Group	TX	NIA	Optum Care Services Company	Ownership.		UnitedHealth Group Incorporated		
		00000	33-0766366				Inspiris, Inc.	DE	NIA	Collaborative Care Holdings, LLC	Ownership.		UnitedHealth Group Incorporated		
		00000	98-1452273				Inversiones Clínicas Santa María S.A.	CHL	NI A	Banmédica S.A.	Ownership.		UnitedHealth Group Incorporated		

1	2	3	4	5	6	7	8	9	10	11	12	13	14	15	16
											Type	If			
											of Control	Control			
											(Ownership,	is		Is an	
						Name of Securities			Relation-		Board,	Owner-		SCA	
						Exchange		Domi-	ship		Management,	ship		Filing	
		NAIC					Names of		to					Re-	
			ın	F		if Publicly Traded	Names of	ciliary		D'action Octobre 11	Attorney-in-Fact,	Provide	LHC t - O t H'		
Group		Company	, ID	Federal	0114	(U.S. or	Parent, Subsidiaries	Loca-	Reporting	Directly Controlled by	Influence,	Percen-	Ultimate Controlling	quired?	
Code	Group Name	Code	Number	RSSD	CIK	International)	Or Affiliates	tion	Entity	(Name of Entity/Person)	Other)	tage	Entity(ies)/Person(s)	(Y/N)	*
		00000	98-1448096				Isapre Banmédica S.A.	CHL	IA	Banmédica S.A.	Ownership	100.000	UnitedHealth Group Incorporated		
		00000					Isapre Vida Tres S.A	CHL	IA	Banmédica S.A.	Ownership		UnitedHealth Group Incorporated		
			20-5337793				Johnston Surgicare, L.P.	RI	NIA	Blackstone Valley Surgicare GP, LLC	Ownership		UnitedHealth Group Incorporated		
			20-5337793				Johnston Surgicare, L.P.	RI	NI A	Surgery Center Holding, LLC	Ownership		UnitedHealth Group Incorporated		
			74-2544709				Joliet Surgery Center Limited Partnership	IL	NIA	Surgicare of Joliet, Inc.	Ownership		UnitedHealth Group Incorporated		2
			98-1456202				Laboratorio ROE S.A.	PER	NI A	Pacífico S.A. Entidad Prestadora de Salud.	Ownership	99.990	UnitedHealth Group Incorporated		1
		00000					Laboratorios Médicos Amed Quilpué S.A.	CHL	NIA	Centromed Quilpué S.A.	Ownership		UnitedHealth Group Incorporated		
		00000	61-1028180				Laboratorios Médicos Amed Quilpué S.A.	CHL KY	NIA NIA	Servicios Amed Quilpué S.A.	Ownership		UnitedHealth Group Incorporated		5
							Lexington Surgery Center, Ltd.			Surgery Center of Lexington, LLC	***************************************		UnitedHealth Group Incorporated		
		00000	36-3468942				LGH-A/GOLF ASTC, L.L.C.	H	NI A	Advocate-SCA Partners, LLC	Influence	36.950	UnitedHealth Group Incorporated		5
		00000	00 0400500				Lifeprint Accountable Care Organization, LLC	, DE	AULA	0.11.6	Ownership	100,000	Heidelle Ide Ones Income		
			32-0409538				Life with Feet Lee	DE	NI A	Collaborative Care Holdings, LLC	Ownership		UnitedHealth Group Incorporated		
		00000	45-3143218 27-2309024				Lifeprint East, Inc.	DE	NI A NI A	Collaborative Care Holdings, LLC	Ownership	100.000	UnitedHealth Group Incorporated UnitedHealth Group Incorporated		
										Collaborative Care Holdings, LLC	- · · · · · · · · · · · · · · · · · · ·				
			58-2305878 39-1974851				LifeWell. Ltd. Co Logistics Health. Inc.	GA	NI A NI A	HealthSCOPE Benefits, Inc.	Ownership	100.000	UnitedHealth Group Incorporated UnitedHealth Group Incorporated		
		00000	39-19/4851				Lotten-Eyes Oftalmologia Clinica e Cirurgica		NIA	OptumHealth Holdings, LLC	Ownership	100.000	UnitedHealth Group Incorporated		
		00000	98-1337963				Ltda.		NIA	Hospital Alvorada de Taguatinga Ltda.	Ownership	99.990	UnitedHealth Group Incorporated		2
			90-133/903				Lotten-Eyes Oftalmologia Clinica e Cirurgica		NI A	Esho — Empresa de Serviços Hospitalares	Owner Strip	99.990	onitedhearth Group Incorporated		2
		00000	98-1337963				Ltda.		NIA	S.A.	Ownership.	0.000	UnitedHealth Group Incorporated		2
			62-1179566				Louisville S.C., Ltd.	KY	NIA	Surgery Center of Louisville, LLC	Ownership		UnitedHealth Group Incorporated		22
			62-1179538				Louisville-SC Properties, Inc.	KY	NIA	SC Affiliates. LLC	Ownership		UnitedHealth Group Incorporated		
		00000	02-11/9000				Loyola Ambulatory Surgery Center at Oakbrook		NI A	So Allitates, LLC	owner snrp	100.000	Unitednearth Group Incorporated		
		00000	36-4119519				Inc.	·,	NIA	ASC Network, LLC	Ownership	100.000	UnitedHealth Group Incorporated		
		90000	30-4113313				Loyola Ambulatory Surgery Center at Oakbrook			Loyola Ambulatory Surgery Center at	Owner Sirrp	100.000	on teulearth droup monporated		
		00000	36-4119522				L.P.	`, IL	NIA	Oakbrook. Inc.	Influence	45.000	UnitedHealth Group Incorporated		5
			98-1137620				Lusíadas - Parcerias Cascais, S.A.	PRT	NIA	Lusíadas, SGPS, S.A.	Ownership		UnitedHealth Group Incorporated		
			98-1139095				Lusíadas A.C.E.	PRT	NIA	Lusíadas, SGPS, S.A.	Ownership		UnitedHealth Group Incorporated		
			98-1139095				Lusí adas A.C.E.	PRT	NIA	Lusíadas, S.A.	Ownership.		UnitedHealth Group Incorporated		
		00000	98-1139095				Lusíadas A.C.E.	PRT	NIA	CLISA — Clínica de Santo António. S.A.	Ownership		UnitedHealth Group Incorporated		
			98-1139095				Lusíadas A.C.E.	PRT	NIA	Lusíadas - Parcerias Cascais, S.A.	Ownership		UnitedHealth Group Incorporated		
										Clínica Médico Cirúrgica de Santa Tecla,			on tourist of our money rates		1
		00000	98-1139095				Lusíadas A.C.E.	PRT	NIA	S.A.	Ownership	5.000	UnitedHealth Group Incorporated		
			98-1139089				Lusíadas. S.A.	PRT	NIA	Lusíadas, SGPS, S.A.	Ownership		UnitedHealth Group Incorporated		
			98-1138570				Lusíadas, SGPS, S.A.	. PRT	NI A	AMIL International	Ownership.		UnitedHealth Group Incorporated		1
			52-2129787				MAMSI Insurance Resources, LLC	MD	NI A	OneNet PPO, LLC	Ownership		UnitedHealth Group Incorporated		
0707	UnitedHealth Group Incorporated		52-1803283				MAMSI Life and Health Insurance Company	MD	IA	United HealthCare Services, Inc.	Ownership.		UnitedHealth Group Incorporated		
	, , , , , , , , , , , , , , , , , , , ,		14-1782475				Managed Physical Network, Inc.	NY	NI A	OptumHealth Care Solutions, LLC	Ownership		UnitedHealth Group Incorporated		
			20-2880404				March Holdings, Inc.	CA	NIA	Specialty Benefits, LLC	Ownership		UnitedHealth Group Incorporated		2
		00000	95-4874334				March Vision Care Group, Incorporated	CA	HTQ	California Spring Holdings, PC	Influence		UnitedHealth Group Incorporated		4
			27-3115058				March Vision Care IPA, Inc.	NY	HTQ	California Spring Holdings, PC	Influence	0.000	UnitedHealth Group Incorporated		4
			20-3042852				March Vision Care, Inc	CA	NI A	March Holdings, Inc.	Ownership		UnitedHealth Group Incorporated		
			26-2637247				Marin Specialty Surgery Center, LLC	CA	NIA	MGH/SCA, LLC	Influence		UnitedHealth Group Incorporated		5
			26-2601943				Marin Surgery Holdings, Inc	DE	NI A	SC Affiliates, LLC	Ownership		UnitedHealth Group Incorporated		
			52-1456812				Maryland Ambulatory Centers	MD	NI A	Maryland-SCA Centers, LLC	Ownership		UnitedHealth Group Incorporated		2
			52-1401791				Maryland-SCA Centers, LLC	DE	NI A	SC Affiliates, LLC	Ownership		UnitedHealth Group Incorporated		4
		00000					Massachusetts Assurance Co., Ltd	CYM	NIA	Collaborative Care Holdings, LLC	Ownership		UnitedHealth Group Incorporated		
			20-0815305				Massachusetts Avenue Surgery Center, LLC	MD	NI A	SCA-Bethesda, LLC	Ownership		UnitedHealth Group Incorporated		2
		00000	43-1967820				Mat-Rx Development, L.L.C.	TX	HTQ	WellMed Networks, Inc.	Influence	0.000	UnitedHealth Group Incorporated		4
										North American Medical Management	1				
			42-1741594				MD Ops, Inc.	CA	NIA	California, Inc.	Ownership		UnitedHealth Group Incorporated		
0707	UnitedHealth Group Incorporated		52-1169135				MD-Individual Practice Association, Inc	MD	IA	United HealthCare Services, Inc.	Ownership		UnitedHealth Group Incorporated		
			83-1183650				ME AHS UC LLC	DE	NIA	Urgent Care MSO, LLC	Ownership		UnitedHealth Group Incorporated		2
1		00000	81-0936574				ME Urgent Care Nebraska, Inc.	NE	HTQ	Physician(s) owned	Influence	0.000	UnitedHealth Group Incorporated		4

								_							
1	2	3	4	5	6	7	8	9	10	11	12	13	14	15	16
	1										Type	lf			
	1										of Control	Control			
	1										(Ownership,	is		Is an	
	1								5						
	1					Name of Securities			Relation-		Board,	Owner-		SCA	
	1					Exchange		Domi-	ship		Management,	ship		Filing	
	1	NAIC				if Publicly Traded	Names of	ciliary	to		Attorney-in-Fact,	Provide		Re-	
Group	1	Company	ID	Federal		(U.S. or	Parent, Subsidiaries	Loca-	Reporting	Directly Controlled by	Influence.	Percen-	Ultimate Controlling	quired?	,
Code	Group Name	Code	Number	RSSD	CIK	International)	Or Affiliates	tion	Entity	(Name of Entity/Person)	Other)	tage	Entity(ies)/Person(s)	(Y/N)	*
Code	Group Name	Code	Nullibei	KOOD	CIR	international)	Of Affiliates	liUII	Littly		Other)	laye	Littity(les)/Feison(s)	(1/14)	+
	1									Optum Health & Technology Serviços do					
		00000	98-1286220				Medalliance Net Ltda.	BRA	NI A	Brasil Ltda.	Ownership	100.000	UnitedHealth Group Incorporated		
			98-1286220				Medalliance Net Ltda.	BRA	NI A	UHG Brasil Participações S.A	Ownership	0.000	UnitedHealth Group Incorporated		
			52-2178531				MEDEX Insurance Services, Inc.	MD	NI A	FrontierMEDEX, Inc.	Ownership	100.000	UnitedHealth Group Incorporated		
			20-3824377				MedExpress Development, LLC	FL	NI A	Urgent Care MSO, LLC	Ownership	100.000	UnitedHealth Group Incorporated		
		00000	81-1265129				MedExpress Employed Services, Inc	. DE	DTH	Physician(s) owned	Influence	0.000	UnitedHealth Group Incorporated		4
		00000	81-4550969				MedExpress Primary Care Arizona P.C.	AZ	DTH	Physician(s) owned	Influence	0.000	UnitedHealth Group Incorporated	_	4
		00000	81-4605885				MedExpress Primary Care Kansas, P.A.	KS	DTH	Physician(s) owned	Influence	0.000	UnitedHealth Group Incorporated		4
			82-3384324	.			MedExpress Primary Care Maryland, P.C.	MD	DTH	Physician(s) owned	Influence	0.000	UnitedHealth Group Incorporated	.	4
			82-1096099	.]	l	l	MedExpress Primary Care Massachusetts, P.C.	MA	OTH	Physician(s) owned	Influence	0.000	UnitedHealth Group Incorporated	.	4
			81-4396738				MedExpress Primary Care Minnesota P.C.	MN	OTH	Physician(s) owned	Influence	0.000	UnitedHealth Group Incorporated		4
	· · · · · · · · · · · · · · · · · · ·		83-1077265				MedExpress Primary Care Oklahoma, P.C.	OK	0TH	Physician(s) owned	Influence	0.000	UnitedHealth Group Incorporated		4
	1						MedExpress Primary Care South Carolina, P.C.			Triyororan(o) omica	THI Tuonioo		on toulourth droup moorporatou		
	1	00000	83-0764858	1	1		mountapress ir imary vare south varonina, F.U.	SC	0TH	Physician(s) owned	Influence	0.000	UnitedHealth Group Incorporated	1	4
		00000	82-3395792				MadEvarona Brimary Care Virginia D.C	. VA	DTH	Physician(s) owned	Influence	0.000	UnitedHealth Group Incorporated		4
							MedExpress Primary Care Virginia, P.C.								
			82-4401181				MedExpress Primary Care West Virginia, Inc.	WV	OTH	Physician(s) owned	Influence	0.000	UnitedHealth Group Incorporated		4
			81-4563448				MedExpress Primary Care Wisconsin, S.C	WI	DTH	Physician(s) owned	Influence	0.000	UnitedHealth Group Incorporated		4
		00000	45-5388778				MedExpress Urgent Care — New Jersey, P.C	NJ	HTQ	Physician(s) owned	Influence	0.000	UnitedHealth Group Incorporated		4
	1						MedExpress Urgent Care - Northern New Jersey								
		00000	83-2089623				PC	NJ	DTH	Physician(s) owned	Influence	0.000	UnitedHealth Group Incorporated		4
		00000	32-0533926				MedExpress Urgent Care Alabama, LLC	AL	NI A	Urgent Care Holdings, Inc.	Ownership	100.000	UnitedHealth Group Incorporated		
		00000	81-4030280				MedExpress Urgent Care Arizona, P.C	AZ	DTH	Physician(s) owned	Influence	0.000	UnitedHealth Group Incorporated		4
		00000	46-4348120				MedExpress Urgent Care Arkansas, P.A	AR	HTQ	Physician(s) owned	Influence	0.000	UnitedHealth Group Incorporated		4
		00000	82-0930142			l	MedExpress Urgent Care California, P.C.	CA	DTH	Physician(s) owned	Influence	0.000	UnitedHealth Group Incorporated		4
		00000	81-1956812				MedExpress Urgent Care Connecticut, P.C.	CT	OTH	Physician(s) owned	Influence	0.000	UnitedHealth Group Incorporated	_	4
	1		82-1135336				MedExpress Urgent Care Idaho, P.C.	ID	OTH	Physician(s) owned	Influence	0.000	UnitedHealth Group Incorporated		4
		00000	47-4308614				MedExpress Urgent Care Illinois, P.C.	. IL	0TH	Physician(s) owned	Influence	0.000	UnitedHealth Group Incorporated		4
			81-5353472				MedExpress Urgent Care Iowa, P.C.	IA	OTH	Physician(s) owned	Influence	0.000	UnitedHealth Group Incorporated		4
		00000	47-1919283				MedExpress Urgent Care Kansas, P.A.	KS	0TH	Physician(s) owned	Influence	0.000	UnitedHealth Group Incorporated		4
			82-1719888				MedExpress Urgent Care Maine, Inc.	ME	NIA	Urgent Care Holdings, Inc.	Ownership	100.000	UnitedHealth Group Incorporated		
	 -		81-1125396				MedExpress Urgent Care Minnesota P.C.	MN	OTH	Physician(s) owned	Influence.	0.000	UnitedHealth Group Incorporated		4
		00000	47-3132625				MedExpress Urgent Care Missouri P.C.	MO	OTH	Physician(s) owned	Influence	0.000	UnitedHealth Group Incorporated		4
			82-0631738					NH	NIA	Urgent Care Holdings, Inc.	Ownership	100.000			
			81-5138747				MedExpress Urgent Care New Hampshire, Inc MedExpress Urgent Care North Carolina, P.C.	NH	NTA OTH		Influence		UnitedHealth Group Incorporated UnitedHealth Group Incorporated		
		00000	81-3138747						חוע	Physician(s) owned	Influence	0.000	UnitedHealth Group Incorporated		4
	1	00000	00 0545000			1	MedExpress Urgent Care of Boynton Beach, LLC			L		400 000			
		00000	20-2545363	-				FL	NIA	MedExpress Development, LLC	Ownership	100.000	UnitedHealth Group Incorporated		
			82-1919436				MedExpress Urgent Care Oregon, P.C.	OR	HTQ	Physician(s) owned	Influence	0.000	UnitedHealth Group Incorporated		4
			81-5362765				MedExpress Urgent Care Rhode Island, P.C	RI	DTH	Physician(s) owned	Influence	0.000	UnitedHealth Group Incorporated		4
			81-5380706				MedExpress Urgent Care South Carolina, P.C.	SC	DTH	Physician(s) owned	Influence	0.000	UnitedHealth Group Incorporated		4
	,	00000	47-5147441				MedExpress Urgent Care Texas, P.A	TX	DTH	Physician(s) owned	Influence	0.000	UnitedHealth Group Incorporated		4
		00000	82-2443118				MedExpress Urgent Care Washington, P.C	WA	HTQ	Physician(s) owned	Influence	0.000	UnitedHealth Group Incorporated		4
		00000	81-4281678				MedExpress Urgent Care Wisconsin, S.C	WI	DTH	Physician(s) owned	Influence	0.000	UnitedHealth Group Incorporated		4
		00000					MedExpress Urgent Care, Inc Ohio	H	NI A	Urgent Care Holdings, Inc.	Ownership	100.000	UnitedHealth Group Incorporated		
			1	1	1		MedExpress Urgent Care, Inc. — West Virginia			-				1	1
		00000	26-4546400					WV	DTH	Physician(s) owned	Influence	0.000	UnitedHealth Group Incorporated		4
		00000	47-1804667				MedExpress Urgent Care, P.C. — Georgia	GA	0TH	Physician(s) owned	Influence	0.000	UnitedHealth Group Incorporated		4
		00000	90-0929572				MedExpress Urgent Care, P.C. — Indiana	IN	OTH	Physician(s) owned	Influence	0.000	UnitedHealth Group Incorporated		4
		00000	45-3461101				MedExpress Urgent Care, P.C Maryland	MD	0TH	Physician(s) owned	Influence	0.000	UnitedHealth Group Incorporated		4
		00000	10 0701101				MedExpress Urgent Care, P.C. — Maryland		ννΠι	Triyororan(s) omnou	ini radiou		om tourour in droup mourpurated	1	1
	1	00000	47-1857908	1	1		mountaines organic oute, 1.0 massachusetts	MA	DTH	Physician(s) owned	Influence	0.000	UnitedHealth Group Incorporated	1	4
		00000	46-4793937				MadEvarage Urgent Care D.C. Wishig	MI	DIH	Physician(s) owned	Influence	0.000			4
							MedExpress Urgent Care, P.C. — Michigan						UnitedHealth Group Incorporated		
		00000	47-1824365				MedExpress Urgent Care, P.C. — Oklahoma	OK	0TH	Physician(s) owned	Influence	0.000	UnitedHealth Group Incorporated		4
		00000	26-3750502				MedExpress Urgent Care, P.C. — Pennsylvania	PA	DTH	Physician(s) owned	Influence	0.000	UnitedHealth Group Incorporated		4
1		00000	45-4973138				MedExpress Urgent Care, P.C Tennessee	TN	HTQ	Physician(s) owned	Influence	0.000	UnitedHealth Group Incorporated	.	4

1	2	3	4	5	6	7	8	9	10	11	12	13		14	15	16
'	2	"	7	3	U	'	O	3	10	''	Type	If		17	13	10
											of Control	Control			'	
															ls an	
						No			D. L. C.		(Ownership,	is				
						Name of Securities			Relation-		Board,	Owner-			SCA	
						Exchange		Domi-	ship		Management,	ship			Filing	
		NAIC				if Publicly Traded	Names of	ciliary	to		Attorney-in-Fact,	Provide			Re-	
Group		Company	ID	Federal		(U.S. or	Parent, Subsidiaries	Loca-	Reporting	Directly Controlled by	Influence,	Percen-		imate Controlling	quired?	
Code	Group Name	Code	Number	RSSD	CIK	International)	Or Affiliates	tion	Entity	(Name of Entity/Person)	Other)	tage	Ent	ity(ies)/Person(s)	(Y/N)	*
		00000	45-3123110				MedExpress Urgent Care, P.C Virginia	VA	HTQ	Physician(s) owned	Influence	0.000	UnitedHealth	n Group Incorporated		4
		00000	83-1565124				MedExpress Urgent Care, P.S.C Kentucky	KY	HTQ	Physician(s) owned	Influence			n Group Incorporated		4
		00000	45-5436856				MedExpress, Inc. — Delaware	DE	HTQ	Physician(s) owned	Influence			n Group Incorporated		4
	edHealth Group Incorporated	12756	20-3391186				Medica Health Plans of Florida, Inc	FL	IA	United HealthCare Services, Inc	Ownership			n Group Incorporated		
0707 Unite	edHealth Group Incorporated	12155	01-0788576				Medica HealthCare Plans, Inc.	FL	IA	United HealthCare Services, Inc.	Ownership	100.000		n Group Incorporated		
		00000	75-2566987				Medical Clinic of North Texas PLLC	TX	NI A	USMD Affiliated Services	Ownership	100.000		n Group Incorporated		
		00000					Medical Hilfe S.A.	<u>C</u> HL	NI A	Home Medical S.A.	Ownership	100.000	UnitedHealth	n Group Incorporated		
							Medical Support Los Angeles, A Medical								'	
		00000	95-4708497				Corporation	CA	OTH	Physician(s) owned	Influence	0.000		n Group Incorporated		4
		00000	26-0636717				Medical Surgical Centers of America, Inc	DE	NI A	ASC Network, LLC	Ownership			Group Incorporated		
		00000	32-0037402				Medical Transportation Services, LLC	FL	NI A	United HealthCare Services, Inc.	Ownership			n Group Incorporated	[!]	·
		00000	20-4635837				Medication Management Systems, Inc.	MN	NI A	Genoa Healthcare LLC	Ownership	100.000		n Group Incorporated		
		00000	.75-2515691				MedSynergies, LLC	DE	NI A	Mustang Razorback Holdings, Inc.	Ownership			n Group Incorporated	[!]	·
		00000	58-2101921				Melbourne Surgery Center, LLC	GA	NI A	Surgical Care Partners of Melbourne, LLC	Ownership			n Group Incorporated		
		00000	82-4964787				Memorial City Holdings, LLC	DE	NI A	SCA-Memorial City, LLC	Ownership			n Group Incorporated		2
		00000	82-3689933				Memorial City Partners, LLC	DE	NI A	Memorial City Holdings, LLC	Ownership	51.000	UnitedHealth	n Group Incorporated		2
			05 4000400						0.711	MHIPA Physician Two Holdco, A Medical			l		'	
		00000	95-4688463				Memorial Healthcare IPA, GP	CA	DTH	Corporation	Influence	0.000	UnitedHealth	n Group Incorporated		4
		00000	05 4000400				104 00	0.1	OTIL	MH Physician Three Holdco, A Medical		0.000			'	
		00000	95-4688463				Memorial Healthcare IPA, GP	CA	DTH	Corporation	Influence	0.000	UnitedHealth	n Group Incorporated		4
		00000	00 4004000				MemorialCare Surgical Center at Orange Coast,	0.1			Influence	E4 000			'	_ '
		00000	26-1394069				LLC	CA	NI A	Beach Surgical Holdings, LLC	Influence	51.000	UnitedHeaitr	n Group Incorporated		5
		00000	20-3678259				MemorialCare Surgical Center at Saddleback, LLC	CA	NIA	Decelo Occasional Haldings IIIO	Influence	53.050	11-14-31-14	. 0	'	5
		00000	62-1590322			***************************************	Memphis-SC, LLC	TN	NIA	Beach Surgical Holdings, LLC	Ownership			n Group Incorporated n Group Incorporated		s
		00000	62-1590324				Memphis-SC, LLC	TN	NIA	Shelby Surgery Properties, Inc.	Ownership			1 Group Incorporated 1 Group Incorporated		
		00000	27-0203906				Mesquite Liberty, LLC	NV	NIA	Sierra Health Services, Inc.	Ownership			n Group Incorporated n Group Incorporated		
		00000	52-2303928				Metropolitan Medical Partners, LLC	MD	NIA	SCA-Chevy Chase, LLC	Ownership			n Group Incorporated		2
		00000	132-2303926				Metropolitan Medical Transportation IPA, LLC	IND	NI A	SCA-CHEVY CHASE, LLC	Owner Strip	00.630	Uniteunearti	I droup incorporated		· · · · · · · · · · · · · · · · · · ·
		00000	20-8998927				metroporitan medical mansportation if A, LLC	NY	NIA	TriMed. LLC	Ownership	100,000	UnitedHealth	n Group Incorporated	'	
		00000	38-3861395				MGH/SCA, LLC	CA	NIA	Marin Surgery Holdings, Inc.	Influence	99.000		n Group Incorporated		5
		00000	27-2252446				MHC Real Estate Holdings, LLC	CA	NIA	Monarch Management Services, Inc.	Ownership			n Group Incorporated		
		00000	80-0507474				MHCH. Inc.	CA	0TH	Monarch HealthCare. A Medical Group. Inc.	Influence.			n Group Incorporated		4
		00000	36-4600281				MIAMI SURGERY CENTER, LLC	DE	NIA	SCA-Doral, LLC	Ownership			n Group Incorporated		2
		00000	20-3345412				Midlands Orthopaedics Surgery Center, LLC	SC	NIA	SCA-Midlands, LLC	Influence.			n Group Incorporated		5
		00000	20-8103522				Midwest Center for Day Surgery, LLC	IL.	NIA	Advocate-SCA Partners, LLC	Ownership	53.880		n Group Incorporated		2
]				Mid-West National Life Insurance Company of							pp or acco		[
0707 Unite	edHealth Group Incorporated	66087	62-0724538	l	l		Tennessee	TX	I A	HealthMarkets. LLC	Ownership	100.000	UnitedHealth	n Group Incorporated	'	1
		00000	83-0543458				Mile High SurgiCenter, LLC	CO	NI A	SCA-Mile High Holdings, LLC	Ownership			n Group Incorporated		2
		00000	27-2439806				Mississippi Surgery Holdings, LLC	DE	NI A	SCA Surgery Holdings, LLC	Ownership			n Group Incorporated		
		00000	30-0445773				Mobile Medical Services, P.C.	NY	HTQ	Physician(s) owned	Influence.			Group Incorporated		4
		00000	63-0883553				Mobile-SC, LTD.	AL	NI A	SCA-Mobile, LLC	Influence			n Group Incorporated	.	5
		00000	31-1191553				Modern Medical, Inc.	H	NI A	Healthcare Solutions, Inc.	Ownership	100.000	UnitedHealth	n Group Incorporated		
		00000	22-3935634				Monarch Health Plan, Inc.	CA	HTQ	Monarch HealthCare, A Medical Group, Inc.	Influence			n Group Incorporated		4
										MH Physician Three Holdco, A Medical				. ,		
		00000	33-0587660				Monarch HealthCare, A Medical Group, Inc	CA	HTQ	Corporation	Influence	0.000	UnitedHealth	n Group Incorporated		4
		00000	30-0606451				Monarch Hospice, LLC	CA	HTQ	MHCH, Inc.	Influence	0.000		n Group Incorporated		4
		00000	45-3142852				Monarch Management Services, Inc.	DE	NI A	Collaborative Care Holdings, LLC	Ownership	100.000	UnitedHealth	n Group Incorporated		ļ
					1		Montgomery Surgery Center Limited Partnership								1 '	
		00000	52-1401868					MD	NI A	Maryland Ambulatory Centers	Ownership			n Group Incorporated		2
		00000					Mosaic Management Services, Inc.	CA	HTQ	Talbert Medical Group, P.C.	Influence			n Group Incorporated		4
		00000	81-1633765				MSLA Management LLC	DE	NI A	Logistics Health, Inc.	Ownership			n Group Incorporated		
		00000	62-1506649				Mt. Pleasant Surgery Center, L.P.	TN	NI A	SCA-Mt. Pleasant, LLC	Ownership	98.000	UnitedHealth	n Group Incorporated	1'	2

1 2	3	4	5	6	7	8	9	10	11	12	13	14	15	16
' 2	3	4	3	0	'	0	9	10	"	Type	If	14	10	10
														Ĭ
										of Control	Control			Ĭ
										(Ownership,	is		ls an	Ĭ
					Name of Securities			Relation-		Board,	Owner-		SCA	Ĭ
					Exchange		Domi-	ship		Management,	ship		Filina	Ĭ
	NAIC				if Publicly Traded	Names of	ciliary	to		Attorney-in-Fact,	Provide		Re-	Ĭ
Croun	_	ID	Federal		(U.S. or	Parent, Subsidiaries			Directly Controlled by	Influence,	Percen-	Ultimate Controlling	-	Ĭ
Group	Company			0114			Loca-	Reporting	Directly Controlled by				quired?	١
Code Group Name	Code	Number	RSSD	CIK	International)	Or Affiliates	tion	Entity	(Name of Entity/Person)	Other)	tage	Entity(ies)/Person(s)	(Y/N)	<u> </u>
									Esho — Empresa de Serviços Hospitalares					Ĭ
	00000	98-1285432				Multiangio Ltda.	BRA	NI A	S.A	Ownership	93.000	UnitedHealth Group Incorporated		2
	00000	20-4209261				Muskogee Surgical Investors, LLC	0K	NI A	Surgery Center of Muskogee, LLC	Ownership	100.000	UnitedHealth Group Incorporated		.
	00000	47-1935798				Mustang Razorback Holdings, Inc	DE	NI A	OptumInsight, Inc.	Ownership	100.000	UnitedHealth Group Incorporated		
	00000	26-2564744				My Wellness Solutions, LLC	DE	NI A	OptumHealth Care Solutions, LLC	Ownership	100.000	UnitedHealth Group Incorporated		
	00000	20-3236839				NAMM Holdings, Inc.	DE	NIA	Aveta Inc.	Ownership	100.000	UnitedHealth Group Incorporated		1
	00000	56-2627070				NAMM Medical Group Holdings, Inc.	CA	OTH	Physician(s) owned	Influence	0.000	UnitedHealth Group Incorporated		4
	00000	61-1627269				NAMM MGH. Inc.	CA	0TH	Physician(s) owned	Influence	0.000	UnitedHealth Group Incorporated		4
	00000	62-1468431				Nashville-SCA Surgery Centers, Inc.	TN	NI A	SC Affiliates, LLC	Ownership	100.000	UnitedHealth Group Incorporated		
	00000	47-2336925				National MedTrans, LLC	NY	NIA	Specialty Benefits, LLC	Ownership	100.000	UnitedHealth Group Incorporated		l
0707 UnitedHealth Group Incorporated	95251	76-0196559				National Pacific Dental. Inc.	TX	IA	Dental Benefit Providers, Inc.	Ownership	100.000	UnitedHealth Group Incorporated		1
onteunearth droup incorporated	95251						DE	NIA		Ownership	100.000			·····
0707		36-3549627				National Surgery Centers, LLC			Surgical Care Affiliates, LLC			UnitedHealth Group Incorporated		
707 UnitedHealth Group Incorporated	95123	65-0996107				Neighborhood Health Partnership, Inc.	FL	IA	UnitedHealthcare, Inc.	Ownership	100.000	UnitedHealth Group Incorporated		ļ
	00000	20-4755277				Netwerkes, LLC	TN	NI A	Optum360 Solutions, LLC	Ownership	100.000	UnitedHealth Group Incorporated		
707 UnitedHealth Group Incorporated	95758	88-0228572				Nevada Pacific Dental	NV	IA	Dental Benefit Providers, Inc.	Ownership	100.000	UnitedHealth Group Incorporated		ļ
						New Orleans Regional Physician Hospital								1
	00000	72-1267232				Organization, L.L.C.	LA	NI A	UnitedHealthcare, Inc	Ownership	100.000	UnitedHealth Group Incorporated		ļ
	00000	84-1250135				New West Physicians, Inc.	CO	NI A	Newton Holdings, LLC	Ownership	100.000	UnitedHealth Group Incorporated		
	00000					Newton Holdings, LLC	DE	NI A	Collaborative Care Holdings, LLC	Ownership	80.100	UnitedHealth Group Incorporated		2
						North American Medical Management California,								Ĭ
	00000	33-0673955				Inc	TN	NI A	NAMM Holdings, Inc.	Ownership	100.000	UnitedHealth Group Incorporated	l	.1
	00000	27-2248103				North Dallas Surgical Center, LLC	DE	NI A	THR-SCA Holdings, LLC	Influence	51.000	UnitedHealth Group Incorporated		5
	00000	88-0245121				Northern Nevada Health Network, Inc.	NV	NI A	Sierra Health Services, Inc.	Ownership	100.000	UnitedHealth Group Incorporated		1
	00000	81-0399251				Northern Rockies Surgicenter, Inc.	MT	NI A	National Surgery Centers, LLC	Ownership	100.000	UnitedHealth Group Incorporated		
						The them montred daily content, mer			Healthcare Partners Affiliates Medical			on tourcartin droup moorporatou		1
	00000					Northridge Medical Group, Inc.	CA	OTH	Group	Influence	0.000	UnitedHealth Group Incorporated		4
	00000	37-1007387				Northwest Surgicare, LLC	DE	NIA	Surgery Center Holding, LLC	Ownership.	100.000	UnitedHealth Group Incorporated		
	00000	75-2494046				Northwest Surgicare, Ltd.	IL	NIA	Northwest Surgicare, LLC	Ownership	62.000	UnitedHealth Group Incorporated		2
	00000	75-2494046					WA	OTH		Influence				
						NPN IPA Washington, PLLC			Everett Physicians, Inc. P.S.		0.000	UnitedHealth Group Incorporated		4
	00000	56-1754480				NSC Fayetteville, LLC	DE	NI A	National Surgery Centers, LLC	Ownership	100.000	UnitedHealth Group Incorporated		ļ
	00000	56-1775016				NSC Greensboro, LLC	DE	NI A	National Surgery Centers, LLC	Ownership	100.000	UnitedHealth Group Incorporated		
	00000	36-4210296				NSC Lancaster, LLC	DE	NI A	National Surgery Centers, LLC	Ownership	100.000	UnitedHealth Group Incorporated		ļ
	00000	91–1553479				NSC Seattle, Inc.	WA	NI A	National Surgery Centers, LLC	Ownership	100.000	UnitedHealth Group Incorporated		
	00000	33-0812824				NSC Upland, LLC	DE	NI A	National Surgery Centers, LLC	Ownership	100.000	UnitedHealth Group Incorporated		ļ
	00000	83-4364718				OC Cardiology Practice Partners, LLC	DE	NI A	SC Affiliates, LLC	Ownership	100.000	UnitedHealth Group Incorporated		
	00000	98-1454609				Omesa S.A.	CHL	NI A	Vidaintegra S.A.	Ownership	99.990	UnitedHealth Group Incorporated		ļ
	00000	98-1454609				Omesa S.A.	CHL	NI A	Saden S.A.	Ownership	0.010	UnitedHealth Group Incorporated		
	00000	98-1456252				Oncocare S.A.C.	PER	NI A	Pacífico S.A. Entidad Prestadora de Salud .	Ownership	80.000	UnitedHealth Group Incorporated		2
	00000	52-2129786	l			OneNet PPO, LLC	MD	NI A	UnitedHealthcare Insurance Company	Ownership.	100.000	UnitedHealth Group Incorporated	l	1
	00000	26-1914835				OPHTHALMOLOGY SURGERY CENTER OF DALLAS, LLC _	TX	NI A	THR-SCA Holdings, LLC	Influence	51.000	UnitedHealth Group Incorporated		5
	96940	52-1518174				Optimum Choice. Inc.	MD	IA	United HealthCare Services, Inc.	Ownership.	100.000	UnitedHealth Group Incorporated		
on tourbarth droup moorporated	00000	47-0858534	3202702			Optum Bank, Inc.	UT	NIA	OptumHealth Financial Services, Inc.	Ownership	100.000	UnitedHealth Group Incorporated		1
	00000	36-3437660	0202102			Optum Biometrics, Inc.	IL	NIA	OptumHealth Care Solutions, LLC	Ownership.	100.000	UnitedHealth Group Incorporated		1
	00000						TN	NIA	Inspiris. Inc.	Ownership	100.000			l
		26-0683057				Optum Care Services Company						UnitedHealth Group Incorporated		·····
	00000	83-1959511				Optum Care, Inc.	DE	NIA	Collaborative Care Services, Inc.	Ownership	100.000	UnitedHealth Group Incorporated		·····
	00000	75-2778455				Optum Clinic, P.A.	TX	OTH	Physician(s) owned	Influence	0.000	UnitedHealth Group Incorporated		4
	00000	37-1782217				Optum Clinics Holdings, Inc.	DE	NIA	Collaborative Care Holdings, LLC	Ownership	100.000	UnitedHealth Group Incorporated		ļ
	00000	38-3969193				Optum Clinics Intermediate Holdings, Inc	DE	NI A	Optum Clinics Holdings, Inc.	Ownership	100.000	UnitedHealth Group Incorporated		ļ
	00000					Optum Digital Health Holdings, LLC	DE	NI A	Consumer Wellness Solutions, Inc.	Ownership	100.000	UnitedHealth Group Incorporated		
									UnitedHealthcare International VIII S.à					Î
	00000	98-1325466				Optum Finance (Ireland) Unlimited Company	IRL	NI A	r.l	Ownership	100.000	UnitedHealth Group Incorporated		
						Optum Global Solutions (India) Private				· ·				1
	00000	98-1103015	l			Limited	IND	NI A	Optum Global Solutions International B.V.	Ownership	99.999	UnitedHealth Group Incorporated		1

					IZ I I		L OI INSURAINO				0 . 0 . —				
1	2	3	4	5	6	7	8	9	10	11	12	13	14	15	16
											Type	If			
											of Control	Control			
											(Ownership,	is		ls an	
						Name of Securities			Relation-		Board,	Owner-		SCA	
								Domi						Filing	
						Exchange		Domi-	ship		Management,	ship			
_		NAIC				if Publicly Traded	Names of	ciliary	to		Attorney-in-Fact,	Provide		Re-	
Group		Company	ID	Federal		(U.S. or	Parent, Subsidiaries	Loca-	Reporting	Directly Controlled by	Influence,	Percen-	Ultimate Controlling	quired?	
Code	Group Name	Code	Number	RSSD	CIK	International)	Or Affiliates	tion	Entity	(Name of Entity/Person)	Other)	tage	Entity(ies)/Person(s)	(Y/N)	*
							Optum Global Solutions (India) Private								
		00000	98-1103015				Limited	IND	NI A	UnitedHealth International, Inc	Ownership	0.001	UnitedHealth Group Incorporated		
		00000	98-1097776				Optum Global Solutions (Philippines), Inc	PHL	NIA	Optum Global Solutions International B.V	Ownership	99.992	UnitedHealth Group Incorporated		2
		00000	98-1201187				Optum Global Solutions International B.V	NLD	NI A	Optum Technology, Inc	Ownership	97.480	.UnitedHealth Group Incorporated		
		00000	98-1201187				Optum Global Solutions International B.V	NLD	NIA	OptumHealth International B.V	Ownership	2.520	UnitedHealth Group Incorporated		
		00000	04-3574101				Optum Government Solutions, Inc.	DE	NI A	OptumInsight, Inc.	Ownership	100.000	UnitedHealth Group Incorporated		
		00000					Optum Growth Partners, LLC	DE	NI A	Optum, Inc	Ownership	100.000	UnitedHealth Group Incorporated		
							Optum Health & Technology (Hong Kong) Limited								
		00000						CHN	NI A	OptumHealth International B.V.	Ownership	100.000	UnitedHealth Group Incorporated		
				I			Optum Health & Technology (India) Private						1	1	
		00000	98-1095799				Limited	IND	NI A	OptumHealth International B.V.	Ownership	99.999	UnitedHealth Group Incorporated		l
				1			Optum Health & Technology (India) Private				·				
<u> </u>		00000	98-1095799				Limited	IND	NI A	United Behavioral Health	Ownership	0.001	UnitedHealth Group Incorporated		
							Optum Health & Technology (Singapore) Pte.								
		00000	98-1097886				Ltd	SGP	NI A	OptumHealth International B.V	Ownership	100.000	UnitedHealth Group Incorporated		
		00000	20-2149493				Optum Health & Technology (US), LLC	MO	NI A	OptumHealth Holdings, LLC	Ownership.		UnitedHealth Group Incorporated		
							Optum Health & Technology Holdings (US), Inc.								
		00000	43-1747235					MO	NI A	Optum. Inc.	Ownership.	100.000	UnitedHealth Group Incorporated		
							Optum Health & Technology Serviços do Brasil			, ···					
		00000	98-1184561				Ltda.	BRA	NI A	Optum Global Solutions International B.V.	Ownership	99.998	UnitedHealth Group Incorporated		
							Optum Health & Technology Servicos do Brasil			optom drobat corations international bir.			- on tourout a sup montpolated		
		00000	98-1184561				Ltda.	BRA	NI A	OptumInsight, Inc.	Ownership.	0.002	UnitedHealth Group Incorporated		
		00000	98-1276517				Optum Health and Technology FZ-LLC	ARE	NIA	Optum Global Solutions International B.V.	Ownership	100.000	UnitedHealth Group Incorporated		
			12/001/				optum ricartir and recimorogy 12 EEC			Optum Health & Technology Holdings (US),	Office Strip.	100.000	on tealearth aroup meorporated		
		00000	98-1097921				Optum Health Services (Canada) Ltd	CAN	NIA	Inc.	Ownership	100.000	UnitedHealth Group Incorporated		
		00000	98-1406274				Optum Health Solutions (Australia) Pty Ltd	AUS	NIA	Optum UK Solutions Group Limited	Ownership	100.000	UnitedHealth Group Incorporated		
		00000	98-1147355				Optum Health Solutions (VK) Limited	GBR	NIA	Optum UK Solutions Group Limited	Ownership.	100.000	UnitedHealth Group Incorporated		
		00000	58-2068880				Optum Healthcare of Illinois, Inc.	GA	NIA	Optum Women's and Children's Health, LLC	Ownership	100.000	UnitedHealth Group Incorporated		
		00000	20-0212381				Optum Hospice Pharmacy Services, LLC	DE	NIA	OptumRx Health Solutions, LLC	Ownership	100.000	UnitedHealth Group Incorporated		
0707 Unite	edHealth Group Incorporated	69647	31-0628424				Optum Insurance of Ohio, Inc.	OH	IA	OptumRx PBM of Maryland, LLC	Ownership	100.000	UnitedHealth Group Incorporated		
011110	uleartii uloup ilicorporateu	00000	46-4734521				Optum Labs Dimensions. Inc.	DE	NIA	Optum Labs. Inc.	Ownership	100.000	UnitedHealth Group Incorporated		
		00000	98-1249178				Optum Labs International (UK) Ltd.	GBR	NIA	Optum, Inc.	Ownership	100.000	UnitedHealth Group Incorporated		
		00000	46-1615964				Optum Labs, Inc.	DE	NIA	Optum, Inc.	Ownership	100.000	UnitedHealth Group Incorporated		
		00000	98-1209730				Optum Life Sciences (Canada) Inc.	CAN	NIA	OptumInsight Life Sciences, Inc.	Ownership	100.000	UnitedHealth Group Incorporated		
			00-1203100				Optum Management Consulting (Shanghai) Co.,	VAIN	NI /	Optum Health & Technology Holdings (US),	omici sirip	100.000	John tourical till droup illedi por ated	-	
		00000	98-1098190	I			Ltd.	CHN	NIA	Inc	Ownership	_100.000	UnitedHealth Group Incorporated	1	1
		00000	30-0826311				Optum Medical Services of California, P.C	CA	DTH	Physician(s) owned	Influence	0.000	.UnitedHealth Group Incorporated	-	4
		00000	45-3866363				Optum Medical Services of Carriornia, P.C	NC	DTH	Physician(s) owned	Influence	0.000	UnitedHealth Group Incorporated		4
·		00000	40-3000303				Optum Nevada Accountable Care Organization	INU	חוע	rnysician(s) owned	TITT TUETICE	v.vov	Join teumearth Group Incorporated		4
		00000	90-1001805	I			LLC	DE	NIA	Collaborative Care Holdings 110	Ownership	100 000	United Health Group Incom-sected	1	1
	·	0000	58-1873062				Optum of New York, Inc.	NY	NI A NI A	Collaborative Care Holdings, LLC Optum Women's and Children's Health, LLC	Ownership	100.000	UnitedHealth Group Incorporated UnitedHealth Group Incorporated	-	t
			10/3002				Optum Operations (Ireland) Unlimited Company	INT	NI A	UnitedHealthcare International VII S.à r.I.	uwilet strip	100.000	John Leumearth Group Incorporated		
		00000	98-1097761	1			Optum Operations (Trefand) Unifinited Company	IRL	NI A	oniteunearthicare international VII 5.a f.I.	Ownership.	100.000	UnitedHealth Group Incorporated		
		00000	30-103//01				Optum Palliative and Hospice Care of	InL	INI A		Owner SITIP	100.000	on teunearth droup incorporated		·
		00000	20-8911466	I				TNI	NI A	Hooning Inspiris Holdings Inc	Ownership	100.000	United Health Group Incom-sected	1	
		00000	20-0911400				Pennsylvania, Inc.	TN	NI A	Hospice Inspiris Holdings, Inc.	Owner Strip	100.000	UnitedHealth Group Incorporated		1
		00000	20-8911303	1			Optum Palliative and Hospice Care of Texas,	TN	NI A	Hooning Inspiris Holdings Inc	Ownership	100.000	United Health Group Incom-sected		
							Inc.		NI A	Hospice Inspiris Holdings, Inc.			UnitedHealth Group Incorporated	-	
		00000	30-0226127				Optum Palliative and Hospice Care, Inc.	DE	NI A	Collaborative Care Holdings, LLC	Ownership	100.000	UnitedHealth Group Incorporated		ł
		00000	20-4581265				Optum Public Sector Solutions, Inc.	DE	NI A	OptumInsight, Inc.	Ownership	100.000	UnitedHealth Group Incorporated		·
	<i></i>	00000	46-3328009				Optum Rocket, Inc.	DE	NI A	OptumInsight, Inc.	Ownership	100.000	UnitedHealth Group Incorporated		ł
		00000	26-0543382				Optum Senior Services, LLC	AL	NI A	Optum Hospice Pharmacy Services, LLC	Ownership	100.000	UnitedHealth Group Incorporated		·
				1						Optum Operations (Ireland) Unlimited	l				
		00000	98-1307821				Optum Services (Ireland) Limited	IRL	NI A	Company	Ownership		UnitedHealth Group Incorporated		·
		00000	66-0870003				Optum Services (Puerto Rico) LLC	PR	NI A	UnitedHealthcare International III B.V	Ownership	100.000	UnitedHealth Group Incorporated		

						A - DL I AI				ING COMPAN	<u> </u>				
1	2	3	4	5	6	7	8	9	10	11	12	13	14	15	16
											Type	If		ı	İ
											of Control	Control		ı	
											(Ownership,	is		ls an	
						Name of Constition			Deletion		` '	-			
						Name of Securities		D	Relation-		Board,	Owner-		SCA	İ
						Exchange		Domi-	ship		Management,	ship		Filing	İ
		NAIC				if Publicly Traded	Names of	ciliary	to		Attorney-in-Fact,	Provide		Re-	İ
Group		Company	ID	Federal		(U.S. or	Parent, Subsidiaries	Loca-	Reporting	Directly Controlled by	Influence,	Percen-	Ultimate Controlling	quired?	i '
Code	Group Name	Code	Number	RSSD	CIK	International)	Or Affiliates	tion	Entity	(Name of Entity/Person)	Other)	tage	Entity(ies)/Person(s)	(Y/N)	*
	· · · · · · · · · · · · · · · · · · ·	00000	45-4683454			ĺ ,	Optum Services, Inc.	DE	NIA	Optum, Inc.	Ownership	100.000	UnitedHealth Group Incorporated		
							Optum Solutions do Brasil — Tecnologia e			Optum Health & Technology Serviços do			om toured area area more per atou	,	[
		00000	98-1284698				Serviços de Suporte Ltda.	BRA	NIA	Brasil Ltda.	Ownership	100.000	UnitedHealth Group Incorporated	ı	İ
		90000	100 1201000				Optum Solutions do Brasil — Tecnologia e			Druott Ltuu.	- Carrier Griff		on tourself droup monporatou	,	
		00000	98-1284698				Serviços de Suporte Ltda.	BRA	NIA	OptumInsight, Inc.	Ownership	0.000	UnitedHealth Group Incorporated	ı	İ
		00000	130-1204030				Jerviços de Suporte Lida.	nııd		Optum Health & Technology Holdings (US),	Owner strip	9.000	oniteurearth droup incorporated	, <u>-</u>	
		00000	98-0644599				Optum Solutions UK Holdings Limited	GBR	NIA	Inc.	Ownership	100.000	UnitedHealth Group Incorporated	ı	İ
		00000	46-5713629					DE	NIA	Optum, Inc.	Ownership		UnitedHealth Group Incorporated	, -	
		00000	98-1097769				Optum Technology, Inc.	GBR	NIA					ı	
										Optum Solutions UK Holdings Limited	Ownership		UnitedHealth Group Incorporated	i	
		00000	58-2205984	0440004			Optum Women's and Children's Health, LLC	DE	NI A	My Wellness Solutions, LLC	Ownership		UnitedHealth Group Incorporated		
		00000	30-0580620	3119994			Optum, Inc	DE	NI A	United HealthCare Services, Inc.	Ownership		UnitedHealth Group Incorporated	,	
		00000	46-3983926				Optum360 Services, Inc.	DE	NI A	Optum Rocket, Inc.	Ownership	69.000	UnitedHealth Group Incorporated	,	2
		00000	82-3446942				Optum360 Solutions, LLC	DE	NI A	OptumInsight, Inc.	Ownership		UnitedHealth Group Incorporated	₁	·
		00000	46-3328307				Optum360, LLC	DE	NI A	Optum Rocket, Inc.	Ownership		UnitedHealth Group Incorporated		2
		00000	56-2592163				OptumCare Holdings, LLC	CA	NI A	Collaborative Care Holdings, LLC	Ownership		UnitedHealth Group Incorporated	ıl	
		00000	41-1591944				OptumHealth Care Solutions, LLC	DE	NIA	OptumInsight, Inc.	Ownership		UnitedHealth Group Incorporated		
		00000	47-0858530				OptumHealth Financial Services, Inc	. DE	NI A	OptumHealth Holdings, LLC	Ownership		UnitedHealth Group Incorporated	ıl	
		00000	47-1192395				OptumHealth Holdings, LLC	. DE	NIA	Optum, Inc.	Ownership	100.000	UnitedHealth Group Incorporated	ıl	
		00000	98-1106868				OptumHealth International B.V	NLD	NI A	Catamaran S.á.r.I.	Ownership	100.000	UnitedHealth Group Incorporated	ıl	l
		00000					OptumInsight Holdings, LLC	DE	NI A	Optum, Inc	Ownership	100.000	UnitedHealth Group Incorporated		
		00000	98-1401978				OptumInsight India Private Limited	IND	NI A	ABCO International Holdings, LLC	Ownership		UnitedHealth Group Incorporated	ıl	l
		00000	98-1401978				OptumInsight India Private Limited	IND	NIA	The Advisory Board Company	Ownership	0.935	UnitedHealth Group Incorporated	ıl	l
		00000	04-3383745				OptumInsight Life Sciences, Inc.	DE	NI A	OptumInsight, Inc.	Ownership	100.000	UnitedHealth Group Incorporated	ı	l ^J
		00000	41-1858498				OptumInsight, Inc.	DE	NIA	OptumInsight Holdings, LLC	Ownership		UnitedHealth Group Incorporated	1	
		00000	75-2578509				OptumRx Administrative Services, LLC	TX	NIA	OptumRx Holdings I, LLC	Ownership		UnitedHealth Group Incorporated	, ,	[
		00000	31-1728846				OptumRx Discount Card Services, LLC	DE	NIA	OptumRx PBM of Illinois. Inc.	Ownership.	100.000	UnitedHealth Group Incorporated	,	[
		00000	47-4734235				OptumRx Group Holdings, Inc.	DE	NIA	Optum. Inc.	Ownership	100.000	UnitedHealth Group Incorporated	,	[
		00000	46-0666840				OptumRx Health Solutions, LLC	. DE	NIA	OptumRx Administrative Services, LLC	Ownership		UnitedHealth Group Incorporated	,	[
		00000	80-0870454				OptumRx Holdings I, LLC	DE	NIA	OptumRx Group Holdings, Inc.	Ownership		UnitedHealth Group Incorporated	,	[
		00000					OptumRx Holdings, LLC	DE	NIA	Optum. Inc.	Ownership		UnitedHealth Group Incorporated	,	[
		00000	34-1472211				OptumRx Home Delivery of Ohio, LLC	OH	NIA	OptumRx Health Solutions, LLC	Ownership		UnitedHealth Group Incorporated	,	
		00000	20-0218027				OptumRx IPA III, Inc.	NY	NIA	OptumRx PBM of Maryland, LLC	Ownership	100.000	UnitedHealth Group Incorporated		
		00000	20-0210027				OptumRx NY IPA, Inc.	NY	NIA	OptumRx. Inc.	Ownership	100.000	UnitedHealth Group Incorporated	i	
		00000	27-3419292				OptumRx of Pennsylvania, LLC	DE	NIA	OptumRx Health Solutions, LLC	Ownership	100.000	UnitedHealth Group Incorporated	,	
		00000	11-2581812				OptumRx PBM of Illinois. Inc.	DE	NIA	OptumRx Administrative Services, LLC	Ownership.		UnitedHealth Group Incorporated	,	
		00000	88-0361447				OptumEx PBM of Maryland, LLC	. E	NIA	OptumEx Health Solutions, LLC	Ownership		UnitedHealth Group Incorporated		
								PA							
		00000	03-0592263				OptumRx PBM of Pennsylvania, LLC		NI A	OptumRx of Pennsylvania, LLC	Ownership		UnitedHealth Group Incorporated		
		00000	26-1424534				OptumRx PBM of Puerto Rico, LLC	NV	NI A	OptumRx PBM of Maryland, LLC	Ownership		UnitedHealth Group Incorporated	₁	'
		00000	. 38-3693753				OptumRx PBM of Wisconsin, LLC	WI	NI A	OptumRx PBM of Illinois, Inc.	Ownership		UnitedHealth Group Incorporated		
		00000	. 16-1767416				OptumRx PD of Pennsylvania, LLC	PA	NI A	OptumRx of Pennsylvania, LLC	Ownership	100.000	UnitedHealth Group Incorporated		
		00000	88-0373347				OptumRx Pharmacy of Nevada, Inc.	NV	NI A	OptumRx Health Solutions, LLC	Ownership	100.000	UnitedHealth Group Incorporated		
		00000	47-3146510				OptumRx Pharmacy, Inc.	DE	NI A	OptumRx, Inc.	Ownership		UnitedHealth Group Incorporated		
		00000	33-0441200				OptumRx, Inc.	CA	NI A	OptumRx Holdings, LLC	Ownership		UnitedHealth Group Incorporated		
	,	00000	52-2016292				OptumServe Technology Services, Inc	MD	NI A	OptumInsight, Inc.	Ownership		UnitedHealth Group Incorporated	₁	
		00000	22-3883387				OREGON OUTPATIENT SURGERY CENTER, LLC	OR	NI A	Providence & SCA Off-Campus Holdings, LLC	Influence		UnitedHealth Group Incorporated		5
		00000	59-3125869				Orlando Center for Outpatient Surgery, L.P	GA	NI A	Surgical Health of Orlando, LLC	Ownership	51.000	UnitedHealth Group Incorporated		2
		00000	46-2881462				Orthology Mid-Atlantic, Inc.	DE	NI A	Orthology, Inc.	Ownership	100.000	UnitedHealth Group Incorporated		
		00000	46-2742615				Orthology, Inc.	DE	NI A	UnitedHealth Group Ventures, LLC	Ownership	100.000	UnitedHealth Group Incorporated	ıl	
		00000	13-3960641				OrthoNet Holdings, Inc.	DE	NIA	OptumHealth Care Solutions, LLC	Ownership		UnitedHealth Group Incorporated	J	
		00000	13-3818652				OrthoNet LLC	NY	NI A	OrthoNet Holdings, Inc.	Ownership		UnitedHealth Group Incorporated	(<u> </u>	l
		00000	13-4025898				OrthoNet New York IPA. Inc.	NY	NIA	OrthoNet Holdings, Inc.	Ownership		UnitedHealth Group Incorporated		1
0707 Unit	edHealth Group Incorporated	11068	30-0029448				OrthoNet of the Mid-Atlantic, Inc.	DE	IA	OrthoNet Holdings, Inc.	Ownership		UnitedHealth Group Incorporated		
J. 37 SITT	Januar C. Group Moorporated	00000	26-2884306				OrthoNet of the South, Inc.	DE	NIA	OrthoNet Holdings, Inc.	Ownership		UnitedHealth Group Incorporated		[
		00000	46-1581769				OrthoNet Services, Inc.	DE	NIA	OrthoNet Holdings, Inc.	Ownership		UnitedHealth Group Incorporated	,	[
		טטטטע	6071001709				OF CHOINE COST VICES, THC.	. UE	NIM	or thone introductings, the	. Towner 91116	100.000	om teu earth droup meorporated		<u> </u>

1	2	3	4	5	6	7	8	9	10	11	12	13	14	15	16
											Type	If			
											of Control	Control			
											(Ownership,	is		ls an	
						Name of Securities			Relation-		Board,	Owner-		SCA	
						Exchange		Domi-	ship		Management,	ship		Filing	
		NAIC				if Publicly Traded	Names of	ciliary	to		Attorney-in-Fact,	Provide		Re-	
Group		Company	ID	Federal		(U.S. or	Parent, Subsidiaries	Loca-	Reporting	Directly Controlled by	Influence,	Percen-	Ultimate Controlling	quired?	
Code	Group Name	Code	Number	RSSD	CIK	International)	Or Affiliates	tion	Entity	(Name of Entity/Person)	Other)	tage	Entity(ies)/Person(s)	(Y/N)	*
Code	Gloup Name	00000	20-0221966	NOOD	CIN	international)	OrthoNet West, Inc.	DE	NIA	OrthoNet Holdings. Inc.	Ownership.	100,000	UnitedHealth Group Incorporated	(1/11)	+
		00000	20-022 1900				ORTHOPEDIC SURGERY CENTER OF PALM BEACH	VE	NIA	orthowet moralings, Inc.	owner snip		Onitednearth Group Incorporated		
		00000	81-2594417				COUNTY, LLC	FL	NIA	SCA-Palm Beach, LLC	Influence	20.000	UnitedHealth Group Incorporated		5
			41-1921007				Ovations. Inc.	DE	NIA	United HealthCare Services, Inc.	Ownership	100.000	UnitedHealth Group Incorporated		
		00000	06-1587795				Oxford Benefit Management, Inc.	CT	NIA	Oxford Health Plans LLC	Ownership	100.000	UnitedHealth Group Incorporated		
.0707 Unit	tedHealth Group Incorporated	78026	22-2797560				Oxford Health Insurance, Inc.	NY	IA	UnitedHealthcare Insurance Company	Ownership.	100.000	UnitedHealth Group Incorporated		
	tedHealth Group Incorporated	96798	06-1181201				Oxford Health Plans (CT), Inc.	CT	IA	Oxford Health Plans LLC	Ownership	100.000	UnitedHealth Group Incorporated		
	tedHealth Group Incorporated	95506	22-2745725				Oxford Health Plans (NJ). Inc.	NJ	IA	Oxford Health Plans LLC	Ownership.	100.000	UnitedHealth Group Incorporated		
	tedHealth Group Incorporated	95479	06-1181200				Oxford Health Plans (NV), Inc.	NY	IA	Oxford Health Plans LLC	Ownership	100.000	UnitedHealth Group Incorporated		
	teunearth droup incorporateu	93479	52-2443751				Oxford Health Plans LLC	DE	NIA	UnitedHealth Group Incorporated	Ownership.	100.000	UnitedHealth Group Incorporated		
			27-0008097				P2P Link, LLC	DE	NIA	SRPS. LLC	Ownership	100.000	UnitedHealth Group Incorporated		
			21-0000031				PacifiCare Life and Health Insurance Company		IVI M	U# U, LLU	omior attip		John tourieartii oroup Tilcorporateu		ļ'
Unit	tedHealth Group Incorporated	70785	35-1137395				Tractificate Life and nearth insurance company	IN	IA	United HealthCare Services. Inc.	Ownership	100.000	UnitedHealth Group Incorporated		1
	tedHealth Group Incorporated tedHealth Group Incorporated	84506	95-2829463				PacifiCare Life Assurance Company	CO	IA	United HealthCare Services, Inc.	Ownership	100.000	UnitedHealth Group Incorporated		ļ'
	tedHealth Group Incorporated tedHealth Group Incorporated	95617	94-3267522				PacifiCare of Arizona, Inc.	AZ	IA	United HealthCare Services, Inc.	Ownership	100.000	UnitedHealth Group Incorporated		
	tedHealth Group Incorporated tedHealth Group Incorporated		84-1011378				Pacificare of Colorado. Inc.	CO	IA	United HealthCare Services, Inc.	Ownership	100.000	UnitedHealth Group Incorporated		
	tedHealth Group Incorporated	95685	86-0875231				PacifiCare of Nevada, Inc.	NV	IA	United HealthCare Services, Inc.	Ownership.	100.000	UnitedHealth Group Incorporated		
וווט וווע	teunearth droup incorporateu	00000	98-1444613				Pacífico S.A. Entidad Prestadora de Salud	PER	NIA	Empremédica S. A.	Ownership	50.000	UnitedHealth Group Incorporated		2
		00000	62-1595402				Paoli Ambulatory Surgery Center	PA	NIA	SCA-Paoli, LLC	Ownership.	51.000	UnitedHealth Group Incorporated		2
		00000	62-1547618				Paoli Surgery Center, L.P.	TN	NIA	Paoli Ambulatory Surgery Center	Ownership	64.250	UnitedHealth Group Incorporated		2
		00000	45-1484375				Park Hill Surgery Center, LLC	TX	NIA	THR-SCA Holdings, LLC	Influence	51.000	UnitedHealth Group Incorporated		5
			20-4127100				Parkway Surgery Center, LLC	DE	NIA	SCA-Hagerstown, LLC	Ownership	63.300	UnitedHealth Group Incorporated		2
		00000	63-1271644				Pasteur Plaza Surgery Center GP, Inc.	DE	NIA	ASC Network, LLC	Ownership.	100.000	UnitedHealth Group Incorporated		
		00000	127 1044				PatientsLikeMe LLC	DE	NIA	United HealthCare Services, Inc.	Ownership	100.000	UnitedHealth Group Incorporated		
		00000					Patrimonio Autónomo Nueva Clínica - PANC	COL	NIA	Clínica del Country S.A.	Ownership.	65.170	UnitedHealth Group Incorporated		2
		00000					Patrimonio Autónomo Nueva Clínica - PANC	COL	NIA	Banmédica Internacional SpA	Ownership	9.590	UnitedHealth Group Incorporated		2
		00000	62-1451147				Payment Resolution Services, LLC	TN	NIA	OptumInsight, Inc.	Ownership.	100.000	UnitedHealth Group Incorporated		
		00000	75-3265056				PCCCV, Inc.	CA	NIA	PrimeCare Medical Network, Inc.	Ownership	100.000	UnitedHealth Group Incorporated		
			70 0200000				1 0001; 1110.			New Orleans Regional Physician Hospital	Carrier Grifp		on toursarth droup moorporated		
0707 Unit	tedHealth Group Incorporated	13607	20-5662149				Peoples Health, Inc.	LA	IA	Organization, L.L.C.	Ownership	100.000	UnitedHealth Group Incorporated		1
	tourburth droup moorporated	00000	20 0002110				Perham Physical Therapy, LTD.	MN	NIA	Orthology, Inc.	Ownership.	100.000	UnitedHealth Group Incorporated		
							Perimeter Center for Outpatient Surgery, L.P.			or thorogy, mo.	owner entry		on toursal aloup moorporated		
		00000	58-1978405				or the content of catpatront cangery, in	GA	NIA	SHC Atlanta, LLC	Influence	18.643	UnitedHealth Group Incorporated		5
			23-2171049				Pharmacy Software Holdco, Inc.	PA	NIA	OptumRx Administrative Services, LLC	Ownership	100.000	UnitedHealth Group Incorporated		
		00000	35-2288416				PHC Subsidiary Holdings, LLC	TX	NI A	United HealthCare Services, Inc.	Ownership.	100.000	UnitedHealth Group Incorporated		
			81-2902954				Physician Alliance of the Rockies, LLC	CO	NIA	New West Physicians, Inc.	Ownership	100.000	UnitedHealth Group Incorporated		
							Physician Associates of the Great San Gabriel			Healthcare Partners Affiliates Medical					
		00000	1		l		Valley	CA	OTH	Group	Influence	0.000	UnitedHealth Group Incorporated	l	4
		00000	30-0516435				Physician Partners Medical Group, Inc.	CA	OTH	Physician(s) owned	Influence	0.000	UnitedHealth Group Incorporated		4
		00000	l				Physicians Care Network, L.L.C.	WA	0TH	Polyclinic. PLLC	Influence		UnitedHealth Group Incorporated		4
		00000	59-3438026				PHYSICIANS DAY SURGERY CENTER, LLC	FL	NI A	SCA-Naples, LLC	Ownership	51.000	UnitedHealth Group Incorporated	1	2
.Ω707 Unit	tedHealth Group Incorporated	11494	04-3677255				Physicians Health Choice of Texas, LLC	TX	IA	PHC Subsidiary Holdings, LLC	Ownership	100.000	UnitedHealth Group Incorporated		1
			52-1162824				Physicians Health Plan of Maryland, Inc	MD	NI A	United HealthCare Services. Inc.	Ownership	100.000	UnitedHealth Group Incorporated		
			Ĭ				,			Amil Assistência Médica Internacional S.A.					
		00000	98-1388873	l			Plano de Saúde Ana Costa Ltda.	BRA	IA		Ownership	74.860	UnitedHealth Group Incorporated		1
			98-1388873				Plano de Saúde Ana Costa Ltda.	BRA	IA	Santos Administração e Participações S.A	Ownership	25.140	UnitedHealth Group Incorporated		
			1				Plus One Health Management Puerto Rico, Inc.						1		
		00000	66-0742844	l	l			PR	NI A	Plus One Holdings, Inc.	Ownership	100.000	UnitedHealth Group Incorporated	I	1
		00000	13-3613705				Plus One Holdings, Inc.	DE	NI A	OptumHealth Care Solutions, LLC	Ownership	100.000	UnitedHealth Group Incorporated		
		00000	80-0670247				PMI Acquisition, LLC	DE	NI A	Progressive Enterprises Holdings, Inc.	Ownership		UnitedHealth Group Incorporated		
		00000	26-3148744				PMSI Holdings, LLC	DE	NI A	Progressive Enterprises Holdings, Inc.	Ownership		UnitedHealth Group Incorporated		1
			59-3166848				PMSI Settlement Solutions, LLC	FL	NI A	PMSI Holdings, LLC	Ownership		UnitedHealth Group Incorporated		
			56-2422696				PMST. LLC	FL	NIA	PMSI Holdings, LLC	Ownership	100.000	UnitedHealth Group Incorporated		

			4	5	6	7	8	9	10	11	_12	13		14	15	16
											Туре	If				
											of Control	Control				
											(Ownership,	is			Is an	
						Name of Securities			Relation-		Board,	Owner-			SCA	
						Exchange		Domi-	ship		Management,	ship			Filing	
		NAIC				if Publicly Traded	Names of	ciliary	to		Attorney-in-Fact,	Provide			Re-	
Croun		Company	ID	Federal		(U.S. or	Parent, Subsidiaries			Directly Controlled by	Influence.	Percen-	1.114	timate Controlling	auired?	,
Group		1 7			0114			Loca-	Reporting	Directly Controlled by						
Code	Group Name	Code	Number	RSSD	CIK	International)	Or Affiliates	tion	Entity	(Name of Entity/Person)	Other)	tage	⊢⊢En	tity(ies)/Person(s)	(Y/N)	<u> </u>
							Polar II Fundo de Investimento em			UnitedHealthcare International IV S.á r.l.						
		00000	98-1083164				Participações Multiestrategia	BRA	NI A		Ownership	100.000		th Group Incorporated		
		00000	47-5563848				Polo Holdco, LLC	DE	NI A	Collaborative Care Holdings, LLC	Ownership	80 . 100		th Group Incorporated		2
		00000					Polyclinic Management Services Company, LLC .	WA	DTH	Polyclinic, PLLC	Influence	100.000		th Group Incorporated		4
		00000	46-5415205				POMCO Network, Inc.	NY	NIA	POMCO, Inc.	Ownership	100.000		th Group Incorporated		
		00000	65-0392785				POMCO of Florida Ltd., Inc.	FL	NI A	UMR, Inc	Ownership	100.000		th Group Incorporated		
		00000	46-2975338				POMCO West, Inc.	DE	NI A	POMCO, Inc.	Ownership	100.000	_ UnitedHealt	th Group Incorporated		
		00000	15-0581348				POMCO, Inc.	NY	NI A	UMR, Inc	Ownership	100.000		th Group Incorporated		
		00000	45-0482796				Pomcoplus, LLC	NY	NI A	UMR, Inc	Ownership	100.000	UnitedHealt	th Group Incorporated		
		00000	33-0261822				Pomerado Outpatient Surgical Center, Inc	CA	NI A	ASC Network, LLC	Ownership	100.000	_ UnitedHealt	th Group Incorporated		
		00000	33-0752699				Pomerado Outpatient Surgical Center, L.P.	CA	NI A	Pomerado Outpatient Surgical Center, Inc.	Ownership	57.500	UnitedHealt	th Group Incorporated	.	2
		00000	65-0683927				Preferred Care Partners Holding, Corp.	FL	NIA	United HealthCare Services, Inc.	Ownership	100.000	UnitedHealt	th Group Incorporated		
		00000	26-1845018				Preferred Care Partners Medical Group, Inc.	FL	NI A	Preferred Care Partners Holding, Corp	Ownership	_100.000		th Group Incorporated		
0707	UnitedHealth Group Incorporated	11176	65-0885893				Preferred Care Partners, Inc.	FL	IA	Preferred Care Partners Holding, Corp.	Ownership	_100.000		th Group Incorporated		1
		00000	75–3265059				Premier Choice ACO, Inc.	CA	NI A	PrimeCare Medical Network, Inc.	Ownership	100.000		th Group Incorporated		
			70 0200000				1100101 000100 700, 1110.			SCA Premier Surgery Center of Louisville,	omoromp		- On tour loan	in droup moorporated		1
		00000	72-1378216				Premier Surgery Center of Louisville, L.P	TN	NIA	LLC	Ownership	51.000	linitodHoalt	th Group Incorporated		2
		00000	33-0527335				Primary Care Associated Medical Group, Inc.	CA	OTH	Physician(s) owned	Influence	0.000		th Group Incorporatedth		4
		00000	30-0527333				Prime Community Care, Inc.	CA	OTH	Physician(s) owned	Influence	0.000		th Group Incorporatedth		4
		00000	88-0253112				Prime Health, Inc.	NV	NIA	Sierra Health Services. Inc.	Ownership	100.000		th Group Incorporatedth		
		00000	33-0607478				Prime Realth, Inc.	CA	IA		Ownership	100.000				
										NAMM Holdings, Inc.				th Group Incorporated		
		00000	87-0757397				PrimeCare of Citrus Valley, Inc.	CA	NI A	PrimeCare Medical Network, Inc.	Ownership	80.000		th Group Incorporated		2
		00000	33-0674407				PrimeCare of Corona, Inc.	CA	NI A	PrimeCare Medical Network, Inc.	Ownership	100.000		th Group Incorporated		
		00000	33-0674401				PrimeCare of Hemet Valley, Inc.	CA	NI A	PrimeCare Medical Network, Inc.	Ownership	100.000		th Group Incorporated		
		00000	33-0674408				PrimeCare of Inland Valley, Inc.	CA	NI A	PrimeCare Medical Network, Inc.	Ownership	100.000		th Group Incorporated		
		00000	33-0674402				PrimeCare of Moreno Valley, Inc.	CA	NI A	PrimeCare Medical Network, Inc.	Ownership	100.000		th Group Incorporated		
		00000	33-0674400				PrimeCare of Redlands, Inc.	CA	NI A	PrimeCare Medical Network, Inc.	Ownership	100.000		th Group Incorporated		
		00000	33-0674404				PrimeCare of Riverside, Inc.	CA	NI A	PrimeCare Medical Network, Inc.	Ownership	100.000		th Group Incorporated		
		00000	14-1915328				PrimeCare of San Bernardino, Inc.	CA	NI A	PrimeCare Medical Network, Inc.	Ownership	100.000		th Group Incorporated		
		00000	33-0698439				PrimeCare of Sun City, Inc.	CA	NI A	PrimeCare Medical Network, Inc.	Ownership	100.000		th Group Incorporated		
		00000	33-0674409				PrimeCare of Temecula, Inc.	CA	NI A	PrimeCare Medical Network, Inc	Ownership	100.000		th Group Incorporated		
		00000	14-1873402				Procura Management, Inc.	DE	NI A	Healthcare Solutions, Inc.	Ownership	100.000		th Group Incorporated		
		00000	27-4371197				Progressive Enterprises Holdings, Inc	DE	NI A	OptumRx, Inc.	Ownership	100.000		th Group Incorporated		
		00000	31-1192384				Progressive Medical, LLC	OH	NI A	PMI Acquisition, LLC	Ownership	100.000	UnitedHealt	th Group Incorporated		
				l]		ProHEALTH Accountable Care Medical Group,				1	1				
		00000	45-4469117				PLLC	NY	OTH	PROHEALTH CARE ASSOCIATES, L.L.P	Influence	0.000	UnitedHealt	th Group Incorporated		4
l		00000	11-3447394				ProHEALTH Ambulatory Surgery Center, Inc	NY	DTH	Physician(s) owned	Influence	0.000		th Group Incorporated		4
		00000	11-3355604				ProHEALTH Care Associates LLP	NY	0TH	ProHEALTH Medical NY, P.C.	Influence	0.000		th Group Incorporated		4
		00000	32-0229091				ProHEALTH Fitness of Lake Success, LLC	NY	NI A	ProHEALTH Medical Management, LLC	Ownership	82.620		th Group Incorporated		2
		00000	47-1049961				ProHEALTH Medical Management, LLC	DE	NIA	Collaborative Care Holdings, LLC	Ownership	100.000		th Group Incorporated		
		00000	45-5470737				ProHealth Physicians ACO, LLC	CT	NI A.	ProHealth Physicians. Inc.	Ownership.	100.000		th Group Incorporated		1
		00000	06-1446075				ProHealth Physicians, Inc.	CT	NIA	Polo Holdco. LLC	Ownership	100.000		th Group Incorporatedth		1
		00000	06-1469068				ProHealth Physicians, P.C.	CT	0TH	Physician(s) owned	Influence	0.000		th Group Incorporatedth		4
		00000	06-1469068				ProHealth Physicians, P.C.	CT	OTH	ProHealth Physicians, Inc.	Influence	0.000		th Group Incorporatedth		4
		00000	32-0455430				ProHealth Proton Center Management, LLC	DE	NIA	ProHEALTH Medical Management, LLC	Ownership	100.000		th Group Incorporatedth		14
		00000	32-0400400				ProHEALTH Urgent Care Medicine of New Jersey	UE	NI A	TITOTENETI MEGICAL WATAGEMENT, LLC	Owner strip		_ on reuneart	in droup incorporated	-	
		00000	47-5661535				ILLP	NJ	ОТЦ	Physician(s) owned	Influence	0.000	lloitedler 14	th Group Incorrected		4
									DTH					th Group Incorporated		4
		00000	46-1883579				ProHEALTH Urgent Care Medicine, PLLC	NY	OTH	PROHEALTH CARE ASSOCIATES, L.L.P.	Influence	0.000		th Group Incorporated	-	4
		00000					Project Pearl, LLC	DE	NI A	Optum Growth Partners, LLC	Ownership	100.000		th Group Incorporated		
		00000					Promotora Country S.A.	COL	NI A	Banmédica S.A.	Ownership	50.000		th Group Incorporated	-	3
		00000	22-3493126				Pronounced Health Solutions, Inc.	DE	NI A	My Wellness Solutions, LLC	Ownership	100.000		th Group Incorporated		
		00000	98-1444638				Prosemedic S.A.C.	PER	NI A	Pacífico S.A. Entidad Prestadora de Salud.	Ownership	80.000		th Group Incorporated		1
		00000	90-0876656				PS Center, LLC	CA	NI A	Beach Surgical Holdings II LLC	Influence	100.000		th Group Incorporated		5
		00000	93-1068319				Pueblo-SCA Surgery Center, LLC	DE	NI A	SC Affiliates, LLC	Ownership	100.000	_UnitedHealt	th Group Incorporated	.	<u> </u>

						A - DL I AI	L OI IIIOOIAIIO	,	IOLL	HING COMPAINT	O I O I EIVI				
1	2	3	4	5	6	7	8	9	10	11	12	13	14	15	16
											Type	If			
											of Control	Control		1 1	
											(Ownership,	is		Is an	
						Name of Securities			Relation-		Board,	Owner-		SCA	
								D:							
						Exchange		Domi-	ship		Management,	ship		Filing	
_		NAIC				if Publicly Traded	Names of	ciliary	_ to		Attorney-in-Fact,	Provide		Re-	
Group		Company	ID	Federal		(U.S. or	Parent, Subsidiaries	Loca-	Reporting	Directly Controlled by	Influence,	Percen-	Ultimate Controlling	quired?	
Code	Group Name	Code	Number	RSSD	CIK	International)	Or Affiliates	tion	Entity	(Name of Entity/Person)	Other)	tage	Entity(ies)/Person(s)	(Y/N)	*
		00000					Pulse Platform, LLC	DE	NI A	Rally Health, Inc.	Ownership	100.000	UnitedHealth Group Incorporated		
		00000	46-3901920				QoL Acquisition Holdings Corp.	DE	NI A	Genoa Healthcare, Inc.	Ownership	100.000	. UnitedHealth Group Incorporated		
		00000	35-2493256				Rally Health, Inc.	DE	NI A	Optum Digital Health Holdings, LLC	Ownership	100.000	UnitedHealth Group Incorporated		
		00000	80-0947972				Real Appeal, Inc.	DE	NI A	Rally Health, Inc.	Ownership	100.000	UnitedHealth Group Incorporated		
		00000					Recaudación y Cobranzas Honodav Ltda	CHL	NI A	Clínica Dávila y Servicios Médicos S.A	Ownership	99.000	UnitedHealth Group Incorporated		
		00000					Recaudación y Cobranzas Honodav Ltda	CHL	NI A	Servicios Integrados de Salud Ltda	Ownership	1.000	UnitedHealth Group Incorporated		
		00000	94-3115625				Redlands Ambulatory Surgery Center	CA	NI A	Redlands-SCA Surgery Centers, Inc	Ownership	54.000	UnitedHealth Group Incorporated		2
			50 0007007				Redlands Family Practice Medical Group, Inc.		0.711	5					
		00000	56-2627067				B. II. I. 201.0	CA	OTH	Physician(s) owned	Influence	0.000	UnitedHealth Group Incorporated		4
		00000	94–3115627				Redlands-SCA Surgery Centers, Inc.	CA	NI A	SC Affiliates, LLC	Ownership	100.000	UnitedHealth Group Incorporated		
		00000	00 5054000	l			Reliant Medical Group The Endoscopy Center,		OTIL	B		400.000	l]]	
		00000	20-5251393				LLC	MA	DTH	Physician(s) owned	Influence	100.000	UnitedHealth Group Incorporated		4
		00000	22-2912515				Reliant Medical Group, Inc.	MA	DTH	Reliant MSO, LLC	Influence	0.000	UnitedHealth Group Incorporated		4
		00000	82-3745100				Reliant MSO, LLC	DE	NI A	Collaborative Care Holdings, LLC	Ownership	100.000	UnitedHealth Group Incorporated		
		00000	32-0543788 82-3161933				Renai Health Holdings, Inc.	DE	NI A NI A	UnitedHealth Group Ventures, LLC	Ownership	100.000	UnitedHealth Group Incorporated		
		00000						DE	NIA NIA	Renai Health Holdings, Inc.	Ownership	100.000	UnitedHealth Group Incorporated		
		00000	82-3130872 46-0758315				Renai Health Management, LLC	CT	NIA	Renai Health Holdings, IncSCA-River Vallev. LLC	Ownership	54.880	UnitedHealth Group Incorporated UnitedHealth Group Incorporated		2
		00000	32-0500242				Riverside Medical Management, LLC	DE	NIA	ProHEALTH Medical Management, LLC	Ownership		UnitedHealth Group Incorporated		4
		00000	22-3624559				Riverside Medical Management, LLC	NJ	NTA	Physician(s) owned	Influence	0.000	UnitedHealth Group Incorporated		4
		00000	86-0857176				Robert B. McBeath. M.D. II. P.C.	NV	0TH	Physician(s) owned	Influence	0.000	UnitedHealth Group Incorporated		4
		00000	60-0657 170				Robert B. McBeath, M.D. III, P.C.	NV NV	OTH	Physician(s) owned	Influence	0.000	UnitedHealth Group Incorporated		4
		00000					Robert B. McBeath, M.D., Professional		ווע	Triysician(s) owned	I III I uelice		John teurearth droup meorporated		5
		00000	88-0310956				Corporation	NV	OTH	Physician(s) owned	Influence	0.000	UnitedHealth Group Incorporated		4
		90000	00 00 10000				Rocky Mountain Health Maintenance			Triysteran(s) owned	I III I dolloo		John teancartin droup incorporated		
0707	UnitedHealth Group Incorporated	95482	84-0614905				Organization, Incorporated	CO	IA	United HealthCare Services, Inc	Ownership	100.000	UnitedHealth Group Incorporated		
	on tourcartin aroup moorporated	90102					Rocky Mountain Health Management Corporation	00		Rocky Mountain Health Maintenance	Carrier Griff		on tourearth droup moorporated		
		00000	84-1009248				mountain nount in management corporation	CO	NIA	Organization, Incorporated	Ownership	100.000	UnitedHealth Group Incorporated		
										Rocky Mountain Health Maintenance					
		00000	84-1224718				Rocky Mountain HealthCare Options, Inc.	CO	NI A	Organization, Incorporated	Ownership	100.000	UnitedHealth Group Incorporated	.	
		00000	45-4148369				ROCS Holdings, LLC	IN	NI A	SCA ROCS Holdings, LLC	Influence	49.000	UnitedHealth Group Incorporated	.	5
		00000					Saden S.A.	CHL	NI A	Banmédica S.A.	Ownership	99.920	UnitedHealth Group Incorporated	.	
		00000					Saden S.A.	CHL	NI A	Clínica Dávila y Servicios Médicos S.A	Ownership	0.080	UnitedHealth Group Incorporated		
		00000					Sahtu Medical Ltd	CAN	NI A	UnitedHealthcare Global Canada Limited	Ownership	100.000	UnitedHealth Group Incorporated	.	
		00000	74-2462470				Salem Surgery Center, LLC	OR	NI A	Surgicare of Salem, LLC	Ownership	67.000	UnitedHealth Group Incorporated		2
		00000	45-2219585				Salveo Specialty Pharmacy, Inc.	DE	NI A	OptumRx Administrative Services, LLC	Ownership	100.000	UnitedHealth Group Incorporated	.	
		00000	77-0322251				San Diego Endoscopy Center	CA	NI A	Endoscopy Center Affiliates, Inc.	Influence	41.000	UnitedHealth Group Incorporated		5
							San Diego Sports and Minimally Invasive]]	
		00000	26-0287192				Surgery Center, LLC	DE	NI A	SCA-San Diego, Inc.	Influence	31.608	.UnitedHealth Group Incorporated		5
		00000	27-3787593				Sand Lake SurgiCenter, LLC	FL	NI A	SCA-Sand Lake, LLC	Ownership	52.450	UnitedHealth Group Incorporated		2
		00000	91–2127820				Santa Cruz Endoscopy Center, LLC	CA	NI A	SCA Pacific Holdings, Inc.	Ownership	50.000	UnitedHealth Group Incorporated		2
		00000					Santa Helena Assistência Médica S.A	BRA	NI A	Elual Participações S.A.	Ownership	77.301	UnitedHealth Group Incorporated		2
		00000		1			0 + 11 + 1 + 10 + 1111	DP 1	No. 4	Amil Assistência Médica Internacional S.A.		00 000			
		00000	+				Santa Helena Assistência Médica S.A	BRA	NI A	Amil Amil Admir Middi 1 4 1 1 2 1	Ownership	22.292	UnitedHealth Group Incorporated		2
		00000		1			Out Atrinistance - D. M. C.	DD.4	ALL A	Amil Assistência Médica Internacional S.A.	0	100 000	Ille: A call to 1 Ab Const.		
		00000	04 4754700				Santos Administração e Participações S.A	BRA	NIA	Dhariaian (a) amand	Ownership	100.000	UnitedHealth Group Incorporated		
		00000	84-1754732				Sanvello Behavioral Health Services, P.A	DE	DTH	Physician(s) owned	Influence	100.000	UnitedHealth Group Incorporated		4
		00000	83-3057919 47-1920345				Sanvello Health Holdings, LLC	DE	NI A	UnitedHealth Group Ventures, LLC Sanvello Health Holdings, LLC	Ownership		UnitedHealth Group Incorporated UnitedHealth Group Incorporated		2
		00000	47-1920345 27-4028885					DE	NI A NI A	Sanveilo Health Holdings, LLC	Ownership	100.000	UnitedHealth Group Incorporated UnitedHealth Group Incorporated		
		00000	21-4028883				Savvysherpa Administrative Services, LLC Savvysherpa Asia, Inc.	MN	NIA NIA	Savvysherpa, LLC	Ownership.	99.986	UnitedHealth Group Incorporated UnitedHealth Group Incorporated		2
		00000	41-1934238				Savvysherpa, LLC	PnL	NIA	United HealthCare Services, Inc.	Ownership	100.000	UnitedHealth Group Incorporated UnitedHealth Group Incorporated		4
		00000	62-1149229				SC Affiliates, LLC	DE	NIA	Surgical Care Affiliates, LLC	Ownership	100.000	UnitedHealth Group Incorporated UnitedHealth Group Incorporated		
		00000	47-5537316				SCA Athens, LLC	DE	NIA	SC Affiliates, LLC	Ownership	100.000	UnitedHealth Group Incorporated		
		טטטטע	01 6 16 CC-14				OUN AUIGIS, LLU	UC		OU ATTITIONES, LLU	Towner surb	100.000	Jointeunearth Group Incorporated		

						A - DL I AI				ING COMPAINT	· · · · · · · · · · · · · · · · · · ·					
1	2	3	4	5	6	7	8	9	10	11	12	13	14		15	16
											Туре	lf			1	
											of Control	Control			1	
											(Ownership,	is			ls an	
						Name of Securities			Relation-		Board,	Owner-			SCA	
						Exchange		Domi-	ship		Management,	ship			Filing	
		NAIC				if Publicly Traded	Names of	ciliary	to		Attorney-in-Fact,	Provide			Re-	
Group		Company	ID	Federal		(U.S. or	Parent, Subsidiaries	Loca-	Reporting	Directly Controlled by	Influence,	Percen-	Ultimate Cor	ntrollina	quired?	
Code	Group Name	Code	Number	RSSD	CIK	International)	Or Affiliates	tion	Entity	(Name of Entity/Person)	Other)	tage	Entity(ies)/Pe		(Y/N)	*
0000	Group Hamo	00000	47-5014406	ROOD	- Ont	international)	SCA Austin Holdings, LLC	DE	NIA	SC Affiliates. LLC	Ownership	100.000	UnitedHealth Group Inco		(17.1)	+
		00000	45-4230864				SCA BOSC Holdings, LLC	DE	NIA	National Surgery Centers, LLC	Ownership		UnitedHealth Group Inco			
	·	00000	45-4230864				SCA BOSC Holdings, LLC	DE	NI A	SC Affiliates, LLC	Ownership		UnitedHealth Group Inco			
		00000	45-4230864				SCA BOSC Holdings, LLC	DE	NI A	SunSurgery, LLC	Ownership	25.000	UnitedHealth Group Inco		l'	
		00000	45-4230864				SCA BOSC Holdings, LLC	DE	NIA	Surgery Center Holding, LLC	Ownership	25.000	UnitedHealth Group Inco		l'	
		00000	47-2110605				SCA California Surgical Holdings, LLC	DE	NI A	National Surgery Centers, LLC	Ownership	100.000	UnitedHealth Group Inco	orporated		
		00000	47-3916468				SCA Capital, LLC	DE	NI A	Surgical Care Affiliates, LLC	Ownership	100.000	UnitedHealth Group Inco	orporated		
		00000	47-5030792				SCA Cedar Park Holdings, LLC	DE	NI A	SCA Austin Holdings, LLC	Ownership		UnitedHealth Group Inco		<u>'</u>	
		00000	04-3170801				SCA Danbury Surgical Center, LLC	DE	NI A	SunSurgery, LLC	Ownership		UnitedHealth Group Inco			2
		00000	62-1535981				SCA Development, LLC	DE	NI A	SC Affiliates, LLC	Ownership		UnitedHealth Group Inco			·
		00000	98-1372069				SCA eCode Solutions Private Limited	IND	NI A	eCode Solutions, LLC	Ownership		UnitedHealth Group Inco		'	
		00000	98-1372069				SCA eCode Solutions Private Limited	IND	NI A	eCode Solutions, LLC	Ownership	99.990	UnitedHealth Group Inco			·
		00000	45-4230987				SCA EHSC Holdings, LLC	DE	NI A	National Surgery Centers, LLC	Ownership	25.000	UnitedHealth Group Inco		'	
		00000	45-4230987				SCA EHSC Holdings, LLC	DE	NI A	SC Affiliates, LLC	Ownership		UnitedHealth Group Inco			
		00000 00000	45-4230987 45-4230987				SCA EHSC Holdings, LLCSCA EHSC Holdings, LLC	DE	NI A NI A	SunSurgery, LLC	Ownership		UnitedHealth Group Inco			
		00000	47-5512838				SCA EWASC Holdings, LLC	DE	NIA	National Surgery Centers, LLC	Ownership		UnitedHealth Group Inco UnitedHealth Group Inco			
		00000	47-5512838				SCA EWASC Holdings, LLC	DE	NIA	SC Affiliates. LLC	Ownership	25.000	UnitedHealth Group Inco			
		00000	47-5512838				SCA EWASC Holdings, LLC	DE	NI A	SunSurgery, LLC	Ownership	25.000	UnitedHealth Group Inco			
		00000	47-5512838				SCA EWASC Holdings, LLC	DE	NIA	Surgery Center Holding, LLC	Owner ship	25.000	UnitedHealth Group Inco			
		00000	47-5064834				SCA Hays Holdings, LLC	DE	NIA	SCA Austin Holdings. LLC	Owner ship.		UnitedHealth Group Inco			
		00000	147 3004004				SCA Heartland Holdings, LLC	DE	NIA	SC Affiliates, LLC	Ownership		UnitedHealth Group Inco			
		00000	36-4869243				SCA HoldCo, Inc.	DE	NIA	Collaborative Care Holdings, LLC	Ownership		UnitedHealth Group Inco			
		00000	27-1664837				SCA Holding Company, Inc.	DE	NI A	SCA Surgery Holdings, LLC	Ownership		UnitedHealth Group Inco			
		00000	47-1256943				SCA Holdings, Inc.	CA	NI A	National Surgery Centers, LLC	Ownership		UnitedHealth Group Inco			
		00000	45-4240475				SCA IEC Holdings, LLC	DE	NIA	National Surgery Centers, LLC	Ownership	25.000	UnitedHealth Group Inco			
		00000	45-4240475				SCA IEC Holdings, LLC	DE	NI A	SC Affiliates, LLC	Ownership	25.000	UnitedHealth Group Inco	orporated	l'	
		00000	45-4240475				SCA IEC Holdings, LLC	DE	NIA	SunSurgery, LLC	Ownership		UnitedHealth Group Inco			
		00000	45-4240475				SCA IEC Holdings, LLC	DE	NI A	Surgery Center Holding, LLC	Ownership		UnitedHealth Group Inco			
		00000	45-2684108				SCA Indiana Holdings, LLC	DE	NI A	National Surgery Centers, LLC	Ownership		UnitedHealth Group Inco			
		00000	45-2684108				SCA Indiana Holdings, LLC	DE	NI A	SC Affiliates, LLC	Ownership		UnitedHealth Group Inco			
		00000	45-2684108				SCA Indiana Holdings, LLC	DE	NI A	SunSurgery, LLC	Ownership	25.000	UnitedHealth Group Inco			
		00000	45-2684108				SCA Indiana Holdings, LLC	DE	NI A	Surgery Center Holding, LLC	Ownership	25.000	UnitedHealth Group Inco			
		00000	20-8116987				SCA Nashville ASC, LLCSCA Nashville ASC. LLC	TN	NIA NIA	Nashville-SCA Surgery Centers, Inc SC Affiliates. LLC	Ownership.	99.000	UnitedHealth Group Inco UnitedHealth Group Inco			
		00000	62-1505276				SCA of Clarksville, Inc.	IN	NIA	Surgical Health, LLC	Ownership		UnitedHealth Group Inco			
		00000	27-1707364				SCA Pacific Holdings, Inc.	CA	NIA	SC Affiliates, LLC	Ownership.		UnitedHealth Group Inco			
		00000	46-1686425				SCA Pennsylvania Holdings, LLC	DE	NI A	Surgery Center Holding, LLC	Ownership.		UnitedHealth Group Inco			
		00000	. 40-1000423				SCA Premier Surgery Center of Louisville, LLC		NI /L	Surgery center norunny, EEC	Owner strip	100.000	om teurearth droup mot	orporateu		
		00000	72-1386840				San	, DE	NIA	SC Affiliates, LLC	Ownership	100.000	UnitedHealth Group Inco	ornorated	1 '	
		00000	81-5211225				SCA Rockledge JV, LLC	DE	NIA	SCA-Merritt, LLC	Owner ship.	97.000	UnitedHealth Group Inco			2
		00000	45-4252645				SCA ROCS Holdings, LLC	DE	NI A	National Surgery Centers, LLC	Ownership		UnitedHealth Group Inco		1	
		00000	45-4252645				SCA ROCS Holdings, LLC	DE	NI A	SC Affiliates, LLC	Ownership		UnitedHealth Group Inco			
		00000	45-4252645				SCA ROCS Holdings, LLC	DE	NI A	SunSurgery, LLC	Ownership		UnitedHealth Group Inco			1
		00000	45-4252645				SCA ROCS Holdings, LLC	DE	NI A	Surgery Center Holding, LLC	Ownership		UnitedHealth Group Inco			
		00000	47-4928368				SCA Southwestern PA, LLC	DE	NI A	SC Affiliates, LLC	Ownership	100.000	UnitedHealth Group Inco	orporated		
		00000	47-3165040				SCA Specialists of Florida, LLC	DE	NI A	SCA Surgery Holdings, LLC	Ownership	100.000	UnitedHealth Group Inco	orporated		ļ
		00000	46-4898819				SCA SSC Holdings, LLC	DE	NI A	National Surgery Centers, LLC	Ownership	25.000	UnitedHealth Group Inco			
		00000	46-4898819				SCA SSC Holdings, LLC	DE	NI A	SC Affiliates, LLC	Ownership		UnitedHealth Group Inco			
		00000	46-4898819				SCA SSC Holdings, LLC	DE	NI A	SunSurgery, LLC	Ownership		UnitedHealth Group Inco			·
		00000	46-4898819				SCA SSC Holdings, LLC	DE	NI A	Surgery Center Holding, LLC	Ownership		UnitedHealth Group Inco			·
I		00000	45-4266502				SCA SSSC Holdings, LLC	DE	NI A	National Surgery Centers, LLC	Ownership		UnitedHealth Group Inco			·
		00000	45-4266502				SCA SSSC Holdings, LLC	DE	NI A	SC Affiliates, LLC	Ownership		UnitedHealth Group Inco			·'
,		00000	45-4266502				SCA SSSC Holdings, LLC	DE	NI A	SunSurgery, LLC	Ownership	25.000	UnitedHealth Group Inco	orporated	1'	

1	2	3	4	5	6	7	8	9	10	11	12	13	14	15	16
											Type	If			
											of Control	Control			
											(Ownership,	is		ls an	
						Name of Securities			Relation-		Board,	Owner-		SCA	
						Exchange		Domi-	ship		Management,	ship		Filing	
		NAIC				if Publicly Traded	Names of	ciliary	to		Attorney-in-Fact,	Provide		Re-	
Group		Company	ID	Federal		(U.S. or	Parent, Subsidiaries	Loca-	Reporting	Directly Controlled by	Influence,	Percen-	Ultimate Controlling	quired?	
Code	Group Name	Code	Number	RSSD	CIK	International)	Or Affiliates	tion	Entity	(Name of Entity/Person)	Other)	tage	Entity(ies)/Person(s)	(Y/N)	*
0000		00000	45-4266502	11002	0	,	SCA SSSC Holdings, LLC	DE	NIA	Surgery Center Holding, LLC	Ownership	25.000	UnitedHealth Group Incorporated	(1/11)	
			47-5038680				SCA Stonegate Holdings, LLC	DE	NI A	SCA Austin Holdings, LLC	Ownership.	_100.000	UnitedHealth Group Incorporated		
			63-1286887				SCA Surgery Center of Cullman, LLC	DE	NI A	SC Affiliates, LLC	Ownership		UnitedHealth Group Incorporated		
		00000	26-2602268				SCA Surgery Holdings, LLC	DE	NI A	Surgical Care Affiliates, LLC	Ownership	100.000	UnitedHealth Group Incorporated		
		00000	46-4774546				SCA Surgery Partners, LLC	DE	NI A	National Surgery Centers, LLC	Ownership	100.000	UnitedHealth Group Incorporated		
			75-2501088				SCA Surgicare of Laguna Hills, LLC	DE	NI A	Surgery Center Holding, LLC	Ownership		UnitedHealth Group Incorporated		
			27-2096767				SCA Teammate Support Network	AL	NI A	Surgical Care Affiliates, LLC	Ownership		UnitedHealth Group Incorporated		
		00000	74-2555097				SCA-Albuquerque Surgery Properties, Inc	NM	NI A	SC Affiliates, LLC	Ownership		UnitedHealth Group Incorporated		
			47-1807383				SCA-Alliance, LLC	DE	NI A	SCA Surgery Holdings, LLC	Ownership		UnitedHealth Group Incorporated	ļ	·
			82-4763869				SCA-Anne Arundel, LLC	DE	NI A	SC Affiliates, LLC	Ownership		UnitedHealth Group Incorporated		·····
			83-2703057 82-3857984	-			SCA-Applecare Partners, LLCSCA-Bethesda, LLC	DE	NI A	SCA-Downey, LLC SC Affiliates, LLC	Ownership		UnitedHealth Group Incorporated		·
			62-1530120				SCA-Blue Ridge, LLCSCA-Blue Ridge, LLC	DE	NIA	SC Affiliates, LLC	Ownership		UnitedHealth Group Incorporated UnitedHealth Group Incorporated		
		00000	02-1000120				SCA-Bonita Springs. LLC	DE	NI A	SC Affiliates, LLC	Ownership		UnitedHealth Group Incorporated		
			82-1980137				SCA-Brandon, LLC	DE	NI A	SC Affiliates, LLC	Ownership		UnitedHealth Group Incorporated		2
		00000	83-1094012				SCA-Castle Rock, LLC	DE	NIA	SC Affiliates, LLC	Ownership.		UnitedHealth Group Incorporated		2
			47-1535510				SCA-Central Florida, LLC	FL	NI A	SC Affiliates, LLC	Ownership		UnitedHealth Group Incorporated		2
			58-1709758				SCA-Charleston, LLC	DE	NI A	SCA Surgery Holdings, LLC	Ownership.		UnitedHealth Group Incorporated		
			82-4511713				GCA-Chatham, LLC	DE	NI A	SC Affiliates, LLC	Ownership		UnitedHealth Group Incorporated		
			83-1093626				SCA-Cherry Creek, LLC	DE	NI A	SC Affiliates, LLC	Ownership		UnitedHealth Group Incorporated		
			81-3301058				SCA-Chevy Chase, LLC	DE	NI A	SC Affiliates, LLC	Ownership		UnitedHealth Group Incorporated		
			62-1516306				SCA-Citrus, Inc.	TN	NI A	SC Affiliates, LLC	Ownership		UnitedHealth Group Incorporated		
			93-1047471				SCA-Colorado Springs, LLC	DE	NI A	SC Affiliates, LLC	Ownership		UnitedHealth Group Incorporated		
			83-1585952				SCA-Connecticut Partners, LLC	DE	NI A	SunSurgery, LLC	Ownership		UnitedHealth Group Incorporated		
		00000	47-4028383				SCA-Davenport, LLC	DE	NI A	SC Affiliates, LLC	Ownership		UnitedHealth Group Incorporated		
			82-1470227				SCA-Derry, LLC	DE	NI A	SC Affiliates, LLC	Ownership		UnitedHealth Group Incorporated		2
			81-3734814 83-3055579				SCA-Doral, LLCSCA-Downey, LLC	DE	NI A NI A	SC Affiliates, LLCSC Affiliates, LLC	Ownership		UnitedHealth Group Incorporated UnitedHealth Group Incorporated		
			83-1093886				SCA-DRY CREEK, LLC	DE	NIA	SC Affiliates, LLC	Ownership		UnitedHealth Group Incorporated		
		00000	83-1102015				SCA-DTC Holdings, LLC	DE	NI A	SC Affiliates, LLC	Ownership		UnitedHealth Group Incorporated		
			81-1594261				SCA-Dublin, LLC	DE	NIA	SC Affiliates, LLC	Ownership.		UnitedHealth Group Incorporated		
			81-3301305				SCA-Encinitas, Inc.	DE	NIA	Surgical Health, LLC	Ownership		UnitedHealth Group Incorporated		
		00000	62-1541235				SCA-Eugene, Inc.	TN	NI A	SC Affiliates, LLC	Ownership		UnitedHealth Group Incorporated		
		00000					SCA-First Coast, LLC	DE	NI A	SC Affiliates, LLC	Ownership		UnitedHealth Group Incorporated		
			62-1551099				SCA-Florence, LLC	DE	NI A	SC Affiliates, LLC	Ownership		UnitedHealth Group Incorporated		
			93-1067967	-[SCA-Fort Collins, Inc.	CO	NI A	SC Affiliates, LLC	Ownership		UnitedHealth Group Incorporated		ļ
			62-1502719				SCA-Fort Walton, Inc.	TN	NI A	SC Affiliates, LLC	Ownership		UnitedHealth Group Incorporated		·
			47-3641516	-			SCA-Franklin, LLC	DE	NI A	SC Affiliates, LLC	Ownership		UnitedHealth Group Incorporated		·
			81-2727879 82-3535257				SCA-Frederick, LLCSCA-Freeway Holdings, LLC	DE	NIA	SC Affiliates, LLCSC Affiliates, LLC	Ownership		UnitedHealth Group Incorporated		
		00000	02-303020/				SCA-Freeway Holdings, LLC SCA-Ft. Myers, LLC	DE	NI A	SC Affiliates, LLC	Ownership		UnitedHealth Group Incorporated UnitedHealth Group Incorporated	l	†
			62-1547690				SCA-Fi. Myers, LLCSCA-Gainesville. LLC	DE	NIA	SC Affiliates, LLC	Ownership		UnitedHealth Group Incorporated		
			81-1956407				SCA-Gladiolus, LLC	DE	NI A	SC Affiliates, LLC	Ownership.		UnitedHealth Group Incorporated		1
			82-1438326				SCA-GRANTS PASS. LLC	DE	NIA	SC Affiliates, LLC	Ownership		UnitedHealth Group Incorporated		
			81-2376695				SCA-Grove Place, LLC	DE	NI A	SC Affiliates, LLC	Ownership.		UnitedHealth Group Incorporated		
			47-3466283				SCA-Hagerstown, LLC	DE	NI A	SC Affiliates, LLC	Ownership		UnitedHealth Group Incorporated		1
		00000	81-4605501				SCA-Hamden, LLC	DE	NI A	SC Affiliates, LLC	Ownership	100.000	UnitedHealth Group Incorporated		
			47-5229514				SCA-Hilton Head, LLC	DE	NI A	SC Affiliates, LLC	Ownership		UnitedHealth Group Incorporated		ļ
			62-1506650				SCA-Honolulu, LLC	DE	NI A	SC Affiliates, LLC	Ownership		UnitedHealth Group Incorporated		
			81-3445356				SCA-Houston Executive, LLC	DE	NI A	SCA Pacific Holdings, Inc.	Ownership		UnitedHealth Group Incorporated		
			81-4905342				SCAI Holdings, LLC	DE	NI A	SCA HoldCo, Inc.	Ownership		UnitedHealth Group Incorporated		·
			81-1666861				SCA-IIIinois, LLC	DE	NI A	SCA Surgery Holdings, LLC	Ownership		UnitedHealth Group Incorporated		
			47-3930052				SCA-IT Holdings, LLC	DE	NI A	SC Affiliates, LLC	Ownership		UnitedHealth Group Incorporated		ļ
		00000	83-1102109				SCA-Kissing Camels Holdings, LLC	DE	NI A	SC Affiliates, LLC	Ownership	100.000	UnitedHealth Group Incorporated		

							L OI INSURAN	IOL I		IIIO OOMI AIII	O I O I E IVI				
1	2	3	4	5	6	7	8	9	10	11	12	13	14	15	16
											Type	If			
											of Control	Control			
											(Ownership,	is		ls an	
						Name of Securities			Relation-		Board,	Owner-		SCA	
						Exchange		Domi-	ship		Management,	ship		Filing	
		NAIC				if Publicly Traded	Names of	ciliary	to		Attorney-in-Fact,	Provide		Re-	
Group		Company	ID	Federal		(U.S. or	Parent, Subsidiaries	Loca-	Reporting	Directly Controlled by	Influence,	Percen-	Ultimate Controlling	quired?	
Code	Group Name	Code	Number	RSSD	CIK	International)	Or Affiliates	tion	Entity	(Name of Entity/Person)	Other)	tage	Entity(ies)/Person(s)	(Y/N)	*
Code	Group Name	00000	81-4292506	ROOD	CIN	international)	SCA-Main Street, LLC	DE	NIA	SC Affiliates, LLC	Ownership.	100.000	UnitedHealth Group Incorporated	(1/IN)	
		00000	61-4292306				SCA-Marina del Rey, LLC	CA	NIA	SC Affiliates, LLC	Ownership	100.000	UnitedHealth Group Incorporated		
		00000	81-1367813				SCA-MC VBP, Inc.	DE	NIA	SC Affiliates, LLC	Ownership	100.000	UnitedHealth Group Incorporated		-
		00000	62-1184188				SCA-Mecklenburg Development Corp.	NC	NIA	SC Affiliates, LLC	Ownership	100.000	UnitedHealth Group Incorporated		
		00000	81-4616104				SCA-Memorial City, LLC	DE	NIA	SC Affiliates, LLC	Ownership	100.000	UnitedHealth Group Incorporated		-
		00000	81–1771410				SCA-Merritt, LLC	DE	NIA	SC Affiliates, LLC	Ownership	100.000	UnitedHealth Group Incorporated		
		00000	82-2455773				SCA-Midlands, LLC	DE	NIA	SC Affiliates, LLC	Ownership	100.000	UnitedHealth Group Incorporated		
		00000	81-2976543				SCA-Midway Management, LLC	IL	NI A	SC Affiliates, LLC	Ownership	100.000	UnitedHealth Group Incorporated		
		00000	83-1093787				SCA-Mile High Holdings, LLC	DE	NI A	SC Affiliates, LLC	Ownership	100.000	UnitedHealth Group Incorporated		
		00000	80-0070617				SCA-Mobile, LLC	DE	NI A	SC Affiliates, LLC	Ownership	100.000	UnitedHealth Group Incorporated		
		00000	81–1320467				SCA-Mokena Properties, LLC	DE	NI A	SCA-Mokena, LLC	Ownership	100.000	UnitedHealth Group Incorporated		ļ
		00000	81–1065674				SCA-Mokena, LLC	DE	NI A	SC Affiliates, LLC	Ownership	100.000	UnitedHealth Group Incorporated		
		00000	·				SCA-Morris County, LLC	DE	NI A	SC Affiliates, LLC	Ownership	100.000	UnitedHealth Group Incorporated	-	·
		00000	62-1506655				SCA-Mt. Pleasant, LLC	DE	NI A	SC Affiliates, LLC	Ownership	100.000	UnitedHealth Group Incorporated		
		00000	81-2850365				SCA-Naperville, LLC	DE	NI A	SC Affiliates, LLC	Ownership	100.000	UnitedHealth Group Incorporated		
		00000	82-3002171				SCA-Naples, LLC	DE	NI A	SC Affiliates, LLC	Ownership	100.000	UnitedHealth Group Incorporated		
		00000	81-1347328 47-4418919				SCA-ND VBP, Inc.	DE DE	NI A NI A	SC Affiliates, LLCSC Affiliates, LLC	Ownership	100.000	UnitedHealth Group Incorporated		
		00000	47-44 189 19				SCA-New Jersey, LLCSCA-Newport Beach, LLC	DE	NIA NIA	SC Affiliates, LLC	Ownership	100.000	UnitedHealth Group Incorporated UnitedHealth Group Incorporated		
		00000	47-1700003				Scanner Centromed S.A.	CHL	NI A	Administradora Médica Centromed S.A.	Ownership	84.500	_UnitedHealth Group Incorporated		2
		00000	62-1589343				SCA-Northeast Georgia Health, LLC	TN	NIA	SCA-Gainesville, LLC	Ownership	50 . 100	UnitedHealth Group Incorporated		22
		00000	81-3445510				SCA-Palm Beach MSO Holdings, LLC	DE	NIA	SunSurgery, LLC	Ownership	100.000	UnitedHealth Group Incorporated		
		00000	82-3050836				SCA-Palm Beach, LLC	DE	NIA	SC Affiliates, LLC	Ownership	100.000	UnitedHealth Group Incorporated		
		00000	62-1538850				SCA-Paoli, LLC	DE	NIA	SC Affiliates, LLC	Ownership	100.000	UnitedHealth Group Incorporated		
		00000	47-2785908				SCA-Phoenix. LLC	DE	NI A	SC Affiliates, LLC	Ownership	_100.000	UnitedHealth Group Incorporated		
		00000	47-1620189				SCA-Pocono, LLC	DE	NIA	SC Affiliates, LLC	Ownership	100.000	UnitedHealth Group Incorporated		
		00000	81-4139195				SCA-PORTLAND, LLC	DE	NI A	SC Affiliates, LLC	Ownership	100.000	UnitedHealth Group Incorporated		
		00000					SCA-Practice Partners Holdings, LLC	DE	NI A	SC Affiliates, LLC	Ownership	100.000	UnitedHealth Group Incorporated		
		00000	81–4304317				SCA-River Valley, LLC	DE	NI A	SC Affiliates, LLC	Ownership	100.000	UnitedHealth Group Incorporated		
		00000	83–2111732				SCA-Riverside Partners, LLC	DE	NI A	SCA-Riverside, LLC	Ownership	51.000	_UnitedHealth Group Incorporated		2
		00000	83-2721919				SCA-Riverside, LLC	DE	NI A	SC Affiliates, LLC	Ownership	100.000	UnitedHealth Group Incorporated		
		00000	47–1647512				SCA-Rockville, LLC	DE	NI A	SC Affiliates, LLC	Ownership	100.000	UnitedHealth Group Incorporated	-	·
		00000	81-2963561				SCA-San Diego, Inc.	DE DE	NI A	Surgical Health, LLC	Ownership	100.000	UnitedHealth Group Incorporated		
		00000	94-3138088 47-1685878				SCA-San Luis Obispo, LLC	FL	NIA NIA	SC Affiliates, LLCSC Affiliates, LLC	Ownership Ownership	100.000	UnitedHealth Group Incorporated UnitedHealth Group Incorporated		·
		00000	88-0185362				SCA-Santa Rosa, Inc.	NV	NIA NIA	SC Affiliates, LLC	Ownership	100.000	UnitedHealth Group Incorporated		·
		00000	62-1179532				SCA-Shelby Development Corp.	TN	NIA	SC Affiliates, LLC	Ownership.	100.000	UnitedHealth Group Incorporated	-	·
		00000	81-3300613				SCA-Somerset, LLC	DE	NIA	SCA Surgery Holdings, LLC	Ownership	100.000	UnitedHealth Group Incorporated		1
		00000	22-3117714				SCA-South Jersey, LLC	DE	NIA	SC Affiliates, LLC	Ownership	100.000	UnitedHealth Group Incorporated	-	1
		00000	47-2676325				SCA-Sparta, LLC	DE	NI A	SC Affiliates, LLC	Ownership.	100.000	UnitedHealth Group Incorporated		I
		00000	82-4499088				SCA-Spartanburg Holdings, LLC	DE	NI A	SC Affiliates, LLC	Ownership.	100.000	UnitedHealth Group Incorporated		
		00000	47-4106989				SCA-St. Louis, LLC	DE	NI A	Surgical Health, LLC	Ownership	100.000	UnitedHealth Group Incorporated	_	
		00000	82-3270591				SCA-St. Lucie, LLC	DE	NI A	SC Affiliates, LLC	Ownership	100.000	UnitedHealth Group Incorporated		
		00000	81–4371453	.			SCA-SurgiCare, LLC	DE	NI A	SC Affiliates, LLC	Ownership	100.000	UnitedHealth Group Incorporated		
		00000	81–2455241				SCA-Swiftpath, LLC	DE	NI A	SC Affiliates, LLC	Ownership	100.000	UnitedHealth Group Incorporated		
		00000	82-1987225	-			SCA-VERTA, LLC	DE	NI A	SC Affiliates, LLC	Ownership	100.000	UnitedHealth Group Incorporated		·
		00000	82-2294882				SCA-Wake Forest, LLC	DE	NI A	SC Affiliates, LLC	Ownership	100.000	UnitedHealth Group Incorporated		·
		00000	82-1449412				SCA-Western Connecticut, LLC	DE	NI A	SC Affiliates, LLC	Ownership	100.000	UnitedHealth Group Incorporated		·
		00000	82-3689825				SCA-Westover Hills, LLC	DE	NI A	SC Affiliates, LLC	Ownership	100.000	UnitedHealth Group Incorporated		·
		00000	47–2890788				SCA-Wilmington, LLCSCA-Wilson, LLC	DE DE	NI A NI A	SC Affiliates, LLCSCA Surgery Holdings, LLC	Ownership	100.000	UnitedHealth Group Incorporated UnitedHealth Group Incorporated		·
		00000	81-1159878				SCA-Winchester LLC	DEDE	NIA NIA	SCA Surgery Holdings, LLC	Ownership	100.000	UnitedHealth Group Incorporated UnitedHealth Group Incorporated		
		00000	62-1525777				SCA-Winter Park, Inc.	TN	NIA	SC Affiliates, LLC	Ownership	100.000	UnitedHealth Group Incorporated		1
		00000	82-3528300				SCA-Woodlands Holdings, LLC	DE	NIA	SC Affiliates, LLC	Ownership	100.000	UnitedHealth Group Incorporated		1
		טטטטע	02-0020000				OUNTHOUGH AND TOTAL TIES, LLU	UE	NI/\	JOU ATTITUDE CO. LLU	Owner 91116	100.000	- John teunearth droup incorporated		

Sets Services Integration & Seits Services Integration & Services Integration & Seits Services Integr							A - DL I AI			. – –	ING COMPAINT	O . O . —				
No. Color	1	2	3	4	5	6	7	8	9	10	11	12	13	14	15	16
Court Cour												Type	If		1	
Court Cour													Control		1 '	1
Registration															ls an	1
Part							Name of Securities			Pelation-			_			1
Part									Domi							1
Control Cont			NIAIO					NI								1
Coop Coop	_		_								B: " G : "				_	1
Processing Pro																1 . !
Section Sect	Code	Group Name			RSSD	CIK	International)			,		,			(Y/N)	*
Sept Sept															l	
Second S															[J	ļl
Sett Service Integrated & South Life Sett Service Integrated & South Life Sett Service Integrated & South Life Sett Service Integrated & South Life Sett Service Integrated & South Life Sett Service Integrated & South Life Sett Service Integrated & South Life Sett Service Integrated & South Life Sett Service Integrated & South Life Sett Service Integrated & South Life Sett Sett Sett Integrated & South Life Sett Sett Sett Integrated & South Life Sett Sett Sett Integrated & South Life Sett Sett Sett Integrated & South Life Sett Sett Sett Integrated & South Life Sett Sett Sett Integrated & South Life Sett Sett Sett Integrated & South Life Sett Sett Sett Set Integrated & South Life Sett Set Set Set Sett Set Integrated & South Life Sett Set Set Set Set Set Set Set Set Se															l	ļ
March Marc			00000	98–1097822				ScriptSwitch Limited	GBR	NI A		Ownership	100.000	UnitedHealth Group Incorporated	l	ļ
Second Conference 1.00 1											Amil Assistência Médica Internacional S.A.				1	1
Section Sect			00000	98–1202716				Seisa Serviços Integrados de Saúde Ltda	BRA	NI A		Ownership		UnitedHealth Group Incorporated	l	2
Company Comp												1.			1 '	1
Sequence Rollage Land Company															1	2
Servicio de Estimate o Constantina de Constantina															l	2
Clinica State Inc. D. L. M.A. Clinica State Inc. S. D. L. S. D. D. D. D. D. D. D			00000	27-1533951					DE	NI A	BriovaRx Infusion Services, Inc.	Ownership	100.000	UnitedHealth Group Incorporated	l	
Service of Engineen All December 1			00000						01-	A17.5			00.000		, '	1
Colorina Market Colorina M			0000						CHL	NI A	Ulinica Santa Maria S.A.	Uwnership	99.900	UnitedHealth Group Incorporated	l	
Service Integrated to Start Units Service Integrated to Start Units Service Integrated to Start Units Service Integrated to Start Units Service Integrated to Service Integrated to Service Integrated to Service Integrated Service			00000						0.1			0 1:	0.400		, ,	1
Servicios Micros Anti-Originado de Saluel Life. OL. N. N. Olinica Sauta Baria S. Onerthip 0.700 Intellectal for famp Interpreted 0.7000 Servicios Micros Anti-Originado S. O. N. N. A contractiva Micros Anti-Originado S. O. N. N. A contractiva Micros Anti-Originado S. O. N. N. A contractiva Micros Anti-Originado S. O. N. N. A contractiva Micros Anti-Originado S. O. N. N. A contractiva Micros Anti-Originado S. O. N. N. A contractiva Micros Anti-Originado S. O. N. N. N. A contractiva Micros Anti-Originado S. O. N. N. N. N. N. N. N															1	
Service Medicas four duity as 5. O.H. N.M. Centrosed duity as 5. O.H. N.M. Centrosed duity as 5. O.H. N.M. Centrosed duity as 5. O.H. N.M. Centrosed duity as 5. O.H. N.M. Centrosed duity as 5. O.H. N.M. Centrosed duity as 5. O.H. N.M. Centrosed duity as 5. O.H. N.M. O.H. Centrosed duity as 5. O.H.															1	
Service Nédices feed au lipsé S.A. Observation 9.000 Obser															1	
Servicios Meldos Bio Bis L initista O.L. N.A. Clinia Bio Bis S.A. Describje 9,900 Unit-debal th Gray Interpreted Servicios Meldos Clinad del Nor Lifa. O.L. N.A. Clinia Clinad del Nor S.A. Describje 9,000 Unit-debal th Gray Interpreted Servicios Meldos Clinad del Nor Lifa. O.L. N.A. Clinia Clinad del Nor S.A. Describje 9,000 Unit-debal th Gray Interpreted Servicios Meldos Clinad del Nor Lifa. O.L. N.A. Clinia Clinad del Nor S.A. Describje 9,000 Unit-debal th Gray Interpreted Servicios Meldos Clinad del Nor S.A. Describje 0,000 0,															1	}
Servicias Médicas Billo Listifach Ch. M.A. M.A. Sales 5.4. Omerathip 9.000 Interfest this trigo merganated Servicias Médicas (Chied del Nat F.A. Omerathip 9.000 Interfest this rigo merganated Servicias Médicas (Chied del Nat F.A. Omerathip 1.000 Omerathip 1.000 Ontrobe 1.000 On															1	
Description Melicion Ciudad de Im PL Ltd. D. L. IN.A. Description Melicion Ciudad de Im PL Ltd. D. L. IN.A. Safer 3.4. Description Melicion State In Institute D. L. IN.A. D															1	
Servicios Médicos Ciudad de Iler Ltda. CAL NAL Sicienda de Inversiones State Baria Limitade CAL NAL Sicienda de Inversiones State Baria Limitade CAL NAL Clinica State Baria Is A. Describip 59,707 Unitedestit for component of the Compon																
Servicies Medices Santa Maria Linitada D.L. M.A. Sociedad de Inversiones Santa Maria S.A. Owership. 99.7% Unitedestit firming incorporated															1	
9,000 Servicion Medicos Sequel to Life																
Servicios Médicos Vesquoi o Ltda. CH. MIA Cliffice Vesquoi o S.A. Comeratinip															1	
Service Melicos Vespucio Lota CPL NIA Sades S. Omership 1.00 Unit ledeal th Group Incorporated																
Set Set				4E 4222E76												
Second S		,														
Section Sect																
Description Description				58-2062812												
Selby Surgery Properties. Inc. DN NA Scattlitiates, LLC Demership 100,000 United the afth Group Incorporated 17420 94-0734860 Inc. Serra Health Services, Inc. DN NA Services, Inc. Demership 100,000 United the afth Group Incorporated 100,000 Services DN DN DN DN DN DN DN D																
															,	
				02 1220270							00 MITITUO, 220	l more arre-		on tourcartin droup moorporated	1	
Sierra Health Services, Inc. M. N.A. Sierra Health Services, Inc. M. N.A. Sierra Health Services, Inc. Ownership. 100.000 UnitedHealth Group Incorporated	0707 United	dHealth Group Incorporated	71420	94-0734860					NV	IA	Sierra Health Services Inc	Ownership	100 000	UnitedHealth Group Incorporated	1 '	1
Sierra Meal thr-Care Options, Inc. M. Ni A Sierra Heal thr Services, Inc. Ownership. 100,000 UnitedHeal th Group Incorporated Ni IntedHeal th G		and the droup moorporated													,	
Sierra Home Medical Products, Inc. NV. NIA Sierra Health Services, Inc. Ownership. 100.000 UnitedHealth Group Incorporated															1	[
Sierra Nevada Administrators Inc. N/. NIA Sierra Health Services Inc. Ownership. 100.000 UnitedHealth Group Incorporated									NV	NI A		Ownership.			1	
Sistema de Administración Hospitalar ia S.A.C. FFR NIA Pacífico S.A. Entidad Prestadora de Salud Onership. 99.870 Unitedhalth Group Incorporated 99.870 99.870 99.870 99.870 99.870 99.870 99.870 99.870 99.870 99.870 99.870 99.870 99.870 99.870 99.870 99.870 99.870 99.870 9															1	
PER. NIA Pacífico S.A. Entidad Prestadora de Salud Ownership. 99,870 Unitedhealth Group Incorporated Sobam - Centro Médico Hospitalar S.A. BRA I.A. Santa Helena Assistènica Médico S.A. Ownership. 100.000 Unitedhealth Group Incorporated 99,743 99,743 Unitedhealth Group Incorporated 99,743 99,743 99,743 Unitedhealth Group Incorporated 99,743 99,743 99,743 99,743 99,743 99,743 99,743 99,743 99,743 99,743 99,743 99,743 99,743 99,743 99,743 99,743 99,744								Sistema de Administración Hospitalaria S.A.C.			······				1	1
Sobam - Centro Médico Hospitalar S.A. BRA 1A Santa Helena Assistência Médica S.A. Ownership. 100.000 UnitedHeal th Group Incorporated Sociedad de Inversiones Santa María S.A. OHL NIA Clínica Banta María S.A. Ownership. 99.743 UnitedHeal th Group Incorporated Ownership. 99.745 UnitedHeal th Group Incorporated Ownership. 0.257 UnitedHeal th Group Incorporated Ownership. Owners			00000						PER	NI A	Pacífico S.A. Entidad Prestadora de Salud .	Ownership	99.870	UnitedHealth Group Incorporated	l [!]	1
Description								Sobam — Centro Médico Hospitalar S.A	BRA	IA			100.000		1	
Sociedad de Inversiones Santa María S.A. Omership. Om									CHL	NI A	Clínica Santa María S.A.	Ownership	99.743	UnitedHealth Group Incorporated		J
Description of the control of the co			00000	98-1453235					<u>C</u> HL	NI A	Clínica Dávila y Servicios Médicos S.A	Ownership			[
Description of the control of the co								Sociedad Editorial para la Ciencia Limitada.						·	, '	1
Southwest Medical Associates, Inc. NV NIA Sierra Health Services, Inc. Ownership. 100.000 UnitedHealth Group Incorporated								·								2
Southwest Michigan Health Network Inc. MI NIA UnitedHealthcare, Inc. Ownership. 100.000 UnitedHealth Group Incorporated Ownership. 54.300 UnitedHealth Group Incorporated Ownership. 554.300 UnitedHealth Group Incorporated Ownership. 554.300 UnitedHealth Group Incorporated Ownership. 554.300 UnitedHealth Group Incorporated Ownership. 552.190 UnitedHealth Group Incorporated Ownership. 552.190 UnitedHealth Group Incorporated Ownership. 552.190 UnitedHealth Group Incorporated Ownership. 552.190 UnitedHealth Group Incorporated Ownership. Spartanburg Surgery Center, LLC Sc. NIA SCA-Spartanburg Holdings, LLC Ownership. 10.000 UnitedHealth Group Incorporated Ownership. Specialists in UnitedHealth Group Incorporated Ownership. 10.000 UnitedHealth Group Incorporated Ownership. 10.000 UnitedHealth Group Incorporated Ownership. 100.000 UnitedHealth Group Incorporated Owners															l []]	2
Southwest Surgery Center, LLC													100.000			
Space Coast Surgical Center, Ltd. FL NIA SCA Rockledge JV, LLC Ownership. 52.190 UnitedHealth Group Incorporated One Company Spartanburg Surgery Center, LLC Sc. NIA SCA-Spartanburg Holdings, LLC Influence 10.700 UnitedHealth Group Incorporated Spacialists in Urology Surgery Center, LLC FL NIA SCA-Specialists of Florida, LLC Ownership. 10.000 UnitedHealth Group Incorporated Specialized Pharmaceuticals, Inc. PA NIA SCA-Specialists of Florida, LLC Ownership. 100.000 UnitedHealth Group Incorporated Specialized Pharmaceuticals, Inc. PA NIA Od Acquisition Holdings Corp. Ownership. 100.000 UnitedHealth Group Incorporated Specialized Pharmaceuticals, Inc. PA NIA Od Acquisition Holdings Corp. Ownership. 100.000 UnitedHealth Group Incorporated Specialized Pharmaceuticals, Inc. PA NIA Od Acquisition Holdings Corp. Ownership. 100.000 UnitedHealth Group Incorporated Specialized Pharmaceuticals, Inc. PA NIA Od Acquisition Holdings Corp. Ownership. 100.000 UnitedHealth Group Incorporated Specialized Pharmaceuticals, Inc. PA NIA Od Acquisition Holdings Corp. Ownership. 100.000 UnitedHealth Group Incorporated Specialized Pharmaceuticals, Inc. PA NIA Od Acquisition Holdings Corp. Ownership. 100.000 UnitedHealth Group Incorporated Specialized Pharmaceuticals, Inc. PA NIA Odd Acquisition Holdings Corp. Ownership. 100.000 UnitedHealth Group Incorporated Specialized Pharmaceuticals, Inc. PA NIA Odd Acquisition Holdings Corp. Ownership. 100.000 UnitedHealth Group Incorporated Specialized Pharmaceuticals, Inc. PA NIA Odd Acquisition Holdings Corp. Ownership. 100.000 UnitedHealth Group Incorporated Specialized Pharmaceuticals, Inc. PA NIA Odd Acquisition Holdings Corp. Ownership. 100.000 UnitedHealth Group Incorporated Specialized Pharmaceuticals, Inc. PA NIA Odd Acquisition Holdings Corp. Ownership. 100.000 UnitedHealth Group Incorporated Specialized Pharmaceuticals, Inc. PA NIA Odd Acquisition Holdings Corp. Ownership. 100.000 UnitedHealth Group Incorporated Specialized Pharmaceuticals, Inc. PA NIA Odd Acquisition Holdings Corp. 100.															l	
Spartanburg Surgery Center, LLC SC NIA SCA-Spartanburg Holdings, LLC Influence 10.700 UnitedHealth Group Incorporated 50.0000															l ^l	2
				75–2516426											l	2
																5
															l	ļl
Specialty Benefits, LLC															l	
		<u></u>	00000	41-1921983				Specialty Benefits, LLC	DE	NI A	United HealthCare Services, Inc	Ownership	100.000	UnitedHealth Group Incorporated	<u> </u>	<u> </u>

1	2	3	4	5	6	7	8	9	10	11	12	13	14	15	16
'	2	3	-	3	0	,	8	9	10	11	Type	If	14	13	10
											of Control	Control			1 1
											(Ownership.	is		ls an	1
						N			D. L. C.		(F)				1
						Name of Securities			Relation-		Board,	Owner-		SCA	1
						Exchange		Domi-	ship		Management,	ship		Filing	1
		NAIC				if Publicly Traded	Names of	ciliary	to		Attorney-in-Fact,	Provide		Re-	1
Group		Company	ID	Federal		(U.S. or	Parent, Subsidiaries	Loca-	Reporting	Directly Controlled by	Influence,	Percen-	Ultimate Controlling	quired?	1
Code	Group Name	Code	Number	RSSD	CIK	International)	Or Affiliates	tion	Entity	(Name of Entity/Person)	Other)	tage	Entity(ies)/Person(s)	(Y/N)	*
		00000	20-3412545				Specialty Surgical Center, LLC	NJ	NIA	SCA-Sparta, LLC	Ownership	51.000	UnitedHealth Group Incorporated		2
		00000	71-0886811				Spectera of New York, IPA, Inc.	NY	NI A	Spectera, Inc.	Ownership	100.000	UnitedHealth Group Incorporated		ıl
		00000	52-1260282				Spectera, Inc.	MD	NIA	Specialty Benefits, LLC	Ownership		UnitedHealth Group Incorporated		ļ
		00000	81-1387232				SPINETRACK 20/20, Inc.	CA	NI A	SCA-ND VBP, Inc.	Ownership	100.000	UnitedHealth Group Incorporated		
		00000	46-5587702				Spotlite, Inc.	DE	NIA	Rally Health, Inc.	Ownership	100.000	UnitedHealth Group Incorporated		·
		00000	62-1770924				SRPS, LLC	DE	NI A	Progressive Enterprises Holdings, Inc	Ownership		UnitedHealth Group Incorporated		
		00000	45-4148167				SSSC Holdings, LLC	IN	NI A	SCA SSSC Holdings, LLC	Influence	49.000	UnitedHealth Group Incorporated		5
							St. Cloud Outpatient Surgery, Ltd., a								1 _
		00000	75-2201400				Minnesota Limited Partnership	MN	NIA	St. Cloud Surgical Center, LLC	Influence	23.383	UnitedHealth Group Incorporated		5
			41-1348916				St. Cloud Surgical Center, LLC	DE	NI A	Surgery Center Holding, LLC	Ownership		UnitedHealth Group Incorporated		
			20-1211544				Stonegate Surgery Center, L.P.	TX	NI A	SCA Stonegate Holdings, LLC	Ownership	58.670	UnitedHealth Group Incorporated		2
		00000	27-2944223				Streamlines Health, LLC	MN	NI A	Savvysherpa, LLC	Ownership		UnitedHealth Group Incorporated		
		00000	 82-5207693				SunSurgery, LLC Surgery Center at Kissing Camels, LLC	DE	NI A NI A	Surgical Care Affiliates, LLC	Ownership		UnitedHealth Group Incorporated UnitedHealth Group Incorporated		2
		00000	62-1739361				Surgery Center at Kissing Camers, LLC	DE	NIA	SCA-Kissing Camels Holdings, LLC Surgical Care Affiliates, LLC	Ownership				
		00000	62-1509341				Surgery Center of Boca Raton, Inc.	FL	NIA	Surgical Health, LLC	Ownership		UnitedHealth Group Incorporated UnitedHealth Group Incorporated		······
			62-1509341				Surgery Center of Boca Haton, Inc.	TN	NI A	Surgical Health, LLC	Ownership	99.900	UnitedHealth Group Incorporated		2
		00000	63-1214140				Surgery Center of Colorado Springs, LLC	DE	NIA	SC Affiliates, LLC	Ownership	100.000	UnitedHealth Group Incorporated		
		00000	42-1166764				Surgery Center of Des Moines, LLC	DE	NIA	Surgery Center Holding, LLC	Ownership		UnitedHealth Group Incorporated		[
		00000	72-1349752				Surgery Center of Easton, LLC	DE	NIA	SC Affiliates, LLC	Ownership		UnitedHealth Group Incorporated		[
		00000	63-1212213				Surgery Center of Ellicott City, Inc.	DE	NIA	SC Affiliates, LLC	Ownership		UnitedHealth Group Incorporated		(
			20-1733152				Surgery Center of Erricott City, Inc.	DE	NIA	SunSurgery, LLC	Influence		UnitedHealth Group Incorporated		5
			62-1179537				Surgery Center of Louisville, LLC	DE	NIA	SC Affiliates. LLC	Ownership.		UnitedHealth Group Incorporated		
		00000	63-1231944				Surgery Center of Maui, LLC	DE	NIA	SC Affiliates, LLC	Ownership.	100.000	UnitedHealth Group Incorporated		
		00000	63-1194204				Surgery Center of Muskogee, LLC	DE	NIA	SC Affiliates, LLC	Ownership.		UnitedHealth Group Incorporated		
		00000	11-3701564				Surgery Center of Rockville, L.L.C.	MD	NIA	SCA-Rockville, LLC	Ownership		UnitedHealth Group Incorporated		2
		00000	63-1212214				Surgery Center of Southern Pines, LLC	DE	NI A	Surgery Center Holding, LLC	Ownership		UnitedHealth Group Incorporated		
		00000	63-1178497				Surgery Center of Spokane, LLC	DE	NIA	SC Affiliates, LLC	Ownership		UnitedHealth Group Incorporated		L
		00000	63-1184216				Surgery Center of Summerlin, LLC	DE	NI A	SC Affiliates, LLC	Ownership	100.000	UnitedHealth Group Incorporated		Il
		00000	82-3448050				Surgery Center of The Woodlands, LLC	TX	NI A	SCA-Woodlands Holdings, LLC	Ownership	55.510	UnitedHealth Group Incorporated		2
		00000	62-1491963				Surgery Center of Vero Beach, Inc	TN	NI A	Surgical Health, LLC	Ownership	100.000	UnitedHealth Group Incorporated		ıl
							Surgery Center of Wilmington Properties, LLC								1 1
		00000						NC	NI A	Surgery Center of Wilmington, LLC	Ownership	100.000	UnitedHealth Group Incorporated		
		00000					Surgery Center of Wilmington, LLC	NC	NIA	SCA-Wilmington, LLC	Ownership	100.000	UnitedHealth Group Incorporated		ļl
							Surgery Centers of Des Moines, Ltd., an Iowa								ı
		00000	36-3562598				Limited Partnership	IA	NI A	Surgery Center Holding, LLC	Ownership		UnitedHealth Group Incorporated		2
		00000	68-0282268				Surgery Centers-West Holdings, LLC	DE	NI A	Surgical Care Affiliates, LLC	Ownership	100.000	UnitedHealth Group Incorporated		·
		00000	00 4407400				Surgical Care Affiliates Political Action		A17.5			400 000			1
		00000	33-1187498				Committee	AL	NI A	Surgical Care Affiliates, LLC	Ownership		UnitedHealth Group Incorporated		
		00000	20-8922307				Surgical Care Affiliates, LLC	DE	NI A	SCAI Holdings, LLC	Ownership		UnitedHealth Group Incorporated		
		00000	46-2971080				Surgical Care Partners of Melbourne, LLC	DE	NI A	SHC Melbourne, Inc.	Ownership		UnitedHealth Group Incorporated		2
		00000	75-1925497				Surgical Caregivers of Fort Worth, LLC	TX	NI A	THR-SCA Holdings, LLC	Influence	56.423	UnitedHealth Group Incorporated		5
		00000	63-1242229				Surgical Center at Premier, LLC	TN	NIA NIA	Audubon Ambulatory Surgery Center, LLC	Influence		UnitedHealth Group Incorporated		5
		00000	120 1243				Surgical Center of Greensboro, LLC Surgical Center of South Jersey, Limited	NU	NI A	NSC Greensboro, LLC	ITIT Tuerice	35.720	UnitedHealth Group Incorporated		5
		00000	22-2709324				Partnership	NJ	NI A	SCA-South Jersey, LLC	Ownership	61.853	UnitedHealth Group Incorporated		2
			63-1138507				Surgical Center of Tuscaloosa Holdings, LLC	NJ	NIA	Surgical Care Affiliates, LLC	Ownership		UnitedHealth Group Incorporated		
		00000	100001				Surgical Eye Experts, LLC	MA	OTH	Physician(s) owned	Influence	0.000	UnitedHealth Group Incorporated		4
		00000	58-1997354				Surgical Health of Orlando, LLC	FL	NIA	Surgical Health, LLC	Ownership	81.760	UnitedHealth Group Incorporated		2
		00000	58-1941168				Surgical Health, LLC	DE	NIA	Surgical Care Affiliates, LLC	Ownership		UnitedHealth Group Incorporated		
		00000	27-0168681				Surgical Hospital Holdings of Oklahoma, LLC	DE	NIA	SCA Surgery Holdings, LLC	Ownership		UnitedHealth Group Incorporated		
		00000	75-2157730				Surgicare of Belleville, LLC	DE	NIA	Surgery Center Holding, LLC	Ownership		UnitedHealth Group Incorporated		
			64-0629000				Surgicare of Jackson, LLC	DE	NIA	Surgery Center Holding, LLC	Ownership		UnitedHealth Group Incorporated		
		90000	101 00E0000				ourground of backson, LLO		INI //	Jourgon, contor norunny, LLC	omioi on p	100.000	om tourouttii droup moorporated		·

Name of Securities Name of								L OI INOONAINO			IIIO OOMI AIII					
Name of Securities Fundamental Name of Securities Fundamental Name of Securities Fundamental Name of Securities Name of	1	2	3	4	5	6	7	8	9	10	11	12	13	14	15	16
Name of Security Name of Security Secu												Type	lf			
No. Company Part												of Control	Control			
NAME Company Decoration Product Prod															ls an	
March Company Compan							Name of Conurition			Dolotion		(
Court Cour									Domi							
Crosp Company December Company December Company December Company December Company December Company December Company December Company December																
Code Code Number Code Number Code Code Number Code C																
Supplier of June 2015 Supp																
Compared Compared	Code	Group Name	Code	Number	RSSD	CIK	International)	Or Affiliates	tion	Entity	(Name of Entity/Person)	Other)	tage	Entity(ies)/Person(s)	(Y/N)	*
								Surgicare of Jackson, Ltd., a Mississippi								
1,000 1,00			00000	75-2162993				Limited Partnership	MS	NI A	Surgicare of Jackson, LLC	Influence	40.000	UnitedHealth Group Incorporated		5
Second S			00000	75-2287141				Surgicare of Joliet, Inc.	IL	NI A	Surgery Center Holding, LLC	Ownership	100.000	UnitedHealth Group Incorporated		
2,000			0000Q	75-2501191				Surgicare of La Veta, Inc.	CA	NI A	Surgery Centers-West Holdings, LLC	Ownership	100.000	UnitedHealth Group Incorporated		
A - 1970 A -			00000					Surgicare of La Veta, Ltd.		OTH		Influence	0.000			4
September Sept			00000	41-1437636				Surgicare of Minneapolis, LLC	DE	NI A		Ownership.	100.000	UnitedHealth Group Incorporated		
September West E. C. S. S. September West E. C. S. S. September West E. C. S. S. September West E. C. S. S. September West E. C. S. S. September West E. C. S. S. September West E. C. S. S. September West E. C. S. S. S. September West E. C. S. S. S. S. S. S. S								Surgicare of Minneapolis, Ltd., a Minnesota				•				
Surgicine of Marchite, Lt. d. A. A. A. A. A. Surgicine of Marchite, Lt. C. Influence 5.0.000 United this first processaried 5.0.000 C.			0000Q	41-1624905				Limited Partnership		NI A	Surgicare of Minneapolis, LLC	Influence	20.000	UnitedHealth Group Incorporated		5
Springer of Research (c) Springer of Searc									DE	NI A			100.000			ļ
Supplement Sup																5
December December	ļ															
Description Description			00000							NI A		Ownership				
Description Description												Ownership				
Description Section			00000	35-1975122				Surgicare, LLC	IN	NI A		Ownership	53.680			2
December December						1		SurgiCenter of San Antonio at Westover Hills,				·				
2077 Unit today in force Interpretated 244-103/16 254-204-20 257-204-204-20 257-204-204-204-204-204-204-204-204-204-204			00000	82-3717201				LLC	TX	NI A	SCA-Westover Hills, LLC	Influence	45.360	UnitedHealth Group Incorporated		5
			00000	95-3329855				Surgicenters of Southern California, Inc	CA	NI A	Surgery Center Holding, LLC	Ownership	100.000	UnitedHealth Group Incorporated		
1			00000	46-1536748				Symphonix Health Holdings, LLC	DE	NI A	United HealthCare Services, Inc.	Ownership	100.000	UnitedHealth Group Incorporated		
Taber Net Relical Ltd.	0707	UnitedHealth Group Incorporated	84549	38-2044243				Symphonix Health Insurance, Inc.	IL	IA	Symphonix Health Holdings, LLC	Ownership	100.000	UnitedHealth Group Incorporated		
Failbert Medical Group, P.C. CA. OPH. Group Post Theore Patterner Affiliates Medical Influence D.000 United this frozp Interpretated A.			00000	98-1260384				Taidene Medical Ltd.		NI A	UnitedHealthcare Global Canada Limited	Influence	49.000	UnitedHealth Group Incorporated		5
Carbon C			00000					Talbert Medical Group, P.C.	CA	DTH	Group	Influence	0.000	UnitedHealth Group Incorporated		4
			00000	47-4751035				TeamMD Holdings, Inc.		NI A	AmeriChoice Corporation	Ownership	100.000	UnitedHealth Group Incorporated		
Description Description			00000	47-4850893				TeamMD Iowa, Inc.	DE	NI A	TeamMD Holdings, Inc.	Ownership	100.000	UnitedHealth Group Incorporated		
Description Description			00000	35-2584893				TeamMD Physicians of Texas, Inc.	TX	NI A	TeamMD Holdings, Inc.	Ownership	100.000	UnitedHealth Group Incorporated		
			00000	30-0445773				TeamMD Physicians, P.C.	IA	DTH	Physician(s) owned	Influence	0.000			4
			00000	82-1019055					CA	NI A		Ownership	100.000	UnitedHealth Group Incorporated		
Taxas Health Craig Ranch Surgery Center , LLC			00000					Tecnologías de Información en Salud S.A	CHL	NI A	Clínica Santa María S.A.	Ownership	50.000	UnitedHealth Group Incorporated		
Texas Health Flouer Mound Orthopedic Surgery Center LLC Life LLC Influence			00000						CHL	NI A	Clínica Dávila y Servicios Médicos S.A	Ownership	50.000	UnitedHealth Group Incorporated		
Fexas Health Floer Mund Orthopedic Surgery Center LLC Texas Health Orthopedic Surgery Center All Jance, LLC Titluence S1.000 UnitedHealth Group Incorporated S5.0000 S2-2598.081 Texas Health Surgery Center All Jance, LLC TX NIA THS-SCA Holdings, LLC Influence S1.000 UnitedHealth Group Incorporated S5.0000 S2-2598.081 Texas Health Surgery Center Halliance, LLC TX NIA THS-SCA Holdings, LLC Influence S7.583 UnitedHealth Group Incorporated S5.0000 S2-2598.081 Texas Health Surgery Center Bedford, LLC TX NIA THS-SCA Holdings, LLC Influence S2.900 UnitedHealth Group Incorporated S5.0000 S2.00000 S2.00000 S2.00000 S2.00000 S2.000000 S2.0000000 S2.0000000 S2.0000000 S2.0000000 S2.0000000 S2.0000000 S2.0000000 S2.0000000 S2.00000000 S2.00000000 S2.000000000 S2.0000000000000 S2.00000000000 S2.000000000000000000000000000000000000								Texas Health Craig Ranch Surgery Center, LLC			·					
Center LLC			00000	38-3897811					TX	NI A	THR-SCA Holdings, LLC	Influence	51.500	.UnitedHealth Group Incorporated		5
Texas Health Orthopedic Surgery Center All Jance, LLC TX NIA TH-SCA Holdings, LLC Influence 51,000 UnitedHealth Group Incorporated 5.5																
No. No.			00000	80-0866449					TX	NI A	THR-SCA Holdings, LLC	Influence	51.000	.UnitedHealth Group Incorporated		5
Texas Health Surgery Center Alliance, LLC TX, NIA, THR-SCA Holdings, LLC Influence, T7,583 UnitedHealth Group Incorporated 5.5						1										
Texas Heal th Surgery Center Bedford, LLC																5
Texas Health Surgery Center Preston Plaza, LLC																5
LLC			00000	82-1307876					TX	NI A	THR-SCA Holdings, LLC	Influence	52.900	UnitedHealth Group Incorporated		5
Texas Health Surgery Center Rockwall, LLC TX NIA THR-SCA Holdings, LLC Influence. .51,000 UnitedHealth Group Incorporated .55 .50,000 .55 .50,00						I										
Description Description																5
Decorate Decorate				47-4425996												5
UnitedHealth Group Incorporated 6,61832 52-0676509 The Chesapeáke Life Insurance Company																
The Everett Clinic, PLC The Eyer Surgery Center of the Carolinas, L.P.																
The Eye Surgery Center of the Carolinas, L.P. D0000 20-5562797 The Lewin Group, Inc. The Utpatient Surgery Center of Hilton Head, LLC The Outpatient Surgery Center of Hilton Head, LLC The Polyclinic MSO, LLC DE NIA Collaborative Care Holdings, LLC Ownership O0000 63-1184215 The Surgery Center of Southern Pines, LLC NIA Surgery Center of Southern Pines, LLC NIA Surgery Center of Southern Pines, LLC Ownership Ow	0707	UnitedHealth Group Incorporated														
Double 1 Section 2 Section 2 Section 3 Surgery Center of Southern Pines, LLC Influence			00000	91-0214500					WA	DTH	Everett Physicians, Inc. P.S	Influence	0.000	UnitedHealth Group Incorporated		4
The Lewin Group, Inc. D0000 Fe-1970224 The Lewin Group, Inc. NC NIA Optum Public Sector Solutions, Inc. Ownership 100.000 UnitedHealth Group Incorporated						I		The Eye Surgery Center of the Carolinas, L.P.								
The Outpatient Surgery Center of Hilton Head, LLC																5
Description Description			00000	56-1970224					NC	NI A	Optum Public Sector Solutions, Inc	Ownership	100.000	UnitedHealth Group Incorporated		
The Polyclinic MSO, LLC DE NIA Collaborative Care Holdings, LLC Ownership. 80.100 UnitedHealth Group Incorporated 2 Description of the Polyclinic Holdings, P.C. Influence 100.000 UnitedHealth Group Incorporated 4 Description of the Polyclinic Holdings, P.C. Influence 100.000 UnitedHealth Group Incorporated 4 Description of the Polyclinic Holdings, P.C. Influence 20.000 UnitedHealth Group Incorporated 5 Description of the Polyclinic Holdings, P.C. Influence 20.000 UnitedHealth Group Incorporated 5 Description of the Polyclinic Holdings, P.C. Influence 20.000 UnitedHealth Group Incorporated 5 Description of the Polyclinic Holdings, LLC Ownership. 80.100 UnitedHealth Group Incorporated 2 Description of the Polyclinic Holdings, P.C. Influence 20.000 UnitedHealth Group Incorporated 5 Description of the Polyclinic Holdings, P.C. Influence 20.000 UnitedHealth Group Incorporated 5 Description of the Polyclinic Holdings, P.C. Influence 20.000 UnitedHealth Group Incorporated 5 Description of the Polyclinic Holdings, P.C. Influence 20.000 UnitedHealth Group Incorporated 5 Description of the Polyclinic Holdings, P.C. Influence 20.000 UnitedHealth Group Incorporated 5 Description of the Polyclinic Holdings, P.C. Influence 20.000 UnitedHealth Group Incorporated 5 Description of the Polyclinic Holdings, P.C. Influence 20.000 UnitedHealth Group Incorporated 5 Description of the Polyclinic Holdings Description of the Polyclinic Holdings Description of the Polyclinic Holdings Description of the Polyclinic Holdings Description of the Polyclinic Holdings Description of the Polyclinic Holdings Description of the Polyclinic Holdings Description of the Polyclinic Holdings Description of the Polyclinic Holdings Description of the Polyclinic Holdings Description of the Polyclinic Holdings Description of the Polyclinic Holdings Description of the Polyclinic Holdings Description of the Polyclinic Holdings Description of the Polyclinic Holdings Description of the Polyclinic Holdings Description of the Polyclinic Holdings Description of th						I										
The Polyclinic MSO, LLC DE NIA. Collaborative Care Holdings, LLC Ownership80.100 UnitedHealth Group Incorporated2				61-1409045								- · · · · · · · · · · · · · · · · · · ·		UnitedHealth Group Incorporated		2
														UnitedHealth Group Incorporated		2
																4
								The Surgical Center at Tenaya, L.P								5
			00000	06-1552689				The Surgical Center of Connecticut, LLC	CT	NI A	SCA-Main Street, LLC	Influence	20.000	UnitedHealth Group Incorporated		5

						A - DLIAI		<i>-</i> -	IOLL	HING COMPAINT	O I O I LIVI				
1	2	3	4	5	6	7	8	9	10	11	12	13	14	15	16
											Type	If			
											of Control	Control			
											(Ownership,	is		ls an	
						Name of Securities			Dolotion		Board,			SCA	
								D	Relation-			Owner-			
						Exchange		Domi-	ship		Management,	ship		Filing	
_		NAIC				if Publicly Traded	Names of	ciliary	to		Attorney-in-Fact,	Provide		Re-	
Group		Company	ID	Federal		(U.S. or	Parent, Subsidiaries	Loca-	Reporting	Directly Controlled by	Influence,	Percen-	Ultimate Controlling	quired?	
Code	Group Name	Code	Number	RSSD	CIK	International)	Or Affiliates	tion	Entity	(Name of Entity/Person)	Other)	tage	Entity(ies)/Person(s)	(Y/N)	*
							THE SURGICAL CENTER OF THE TREASURE COAST,								
		00000	37–1446353				L.L.C	FL	NI A	SCA-St. Lucie, LLC	Ownership	51.000	.UnitedHealth Group Incorporated		2
		00000	. 26-1479919				Thomas Johnson Surgery Center, LLC	MD	NI A	SCA-Frederick, LLC	Ownership	65.000	_UnitedHealth Group Incorporated		2
		00000	77-0367271				Thousand Oaks Endoscopy Center, LLC	CA	NI A	Endoscopy Center Affiliates, Inc.	Ownership	99.000	UnitedHealth Group Incorporated		2
		00000	25-1825549				Three Rivers Holdings, Inc.	DE	NI A	AmeriChoice Corporation	Ownership	100.000	UnitedHealth Group Incorporated		
		00000	63-1194203				Three Rivers Surgical Care, L.P.	TN	NI A	Muskogee Surgical Investors, LLC	Ownership	72.530	UnitedHealth Group Incorporated		2
		00000	59–3143128				Tmesys, LLC	FL	NI A	PMSI Holdings, LLC	Ownership	100.000	UnitedHealth Group Incorporated		
		00000	00 4007001				T . D. /	DD.		Esho — Empresa de Serviços Hospitalares		00 000			
		00000	98-1287904				Topimagem Diagnóstico por Imagem Ltda.	BRA	NIA	S.A	Ownership	89.000	UnitedHealth Group Incorporated		2
		00000	40 5400000				Trails Edge Surgery Center, LLC	FL	NI A	SCA-Bonita Springs, LLC	Ownership	59.000	UnitedHealth Group Incorporated		2
		00000	46-5482620				Trauma Surgery Affiliates, LLC	TX	NIA	National Surgery Centers, LLC	Influence	49.000	UnitedHealth Group Incorporated	-	5
		00000	52–1431155				Travel Express Incorporated	MD	NI A	FrontierMEDEX, Inc.	Ownership	100.000	UnitedHealth Group Incorporated		
		00000	46-2613170				Traceure Valley Emerald Branerties 110	ID	NIA	Treasure Valley Hospital Limited	Influence	100,000	United to the Cross Incorporated		_
		00000	40-20131/0				Treasure Valley Hearital Limited Bostocabia	U	NI A	Partnership	IIII Tuence	100.000	UnitedHealth Group Incorporated		כ
		00000	33-0592165				Treasure Valley Hospital Limited Partnership	ID	NI A	Surgical Health, LLC	Influence	40.375	UnitedHealth Group Incorporated		_
		00000	27-2241757				Tri-City Medical Center ASC Operators, LLC	CA	NIA	Surgicar earth, LLC	Influence	40.000	UnitedHealth Group Incorporated		5
		00000	47-5088596				TriMed, LLC	UT	NI A	National MedTrans. LLC	Ownership	100.000	UnitedHealth Group Incorporated		G
		00000	46-5530255				Trio Motion, LLC	DE	NIA	Savvysherpa, LLC	Ownership	100.000	UnitedHealth Group Incorporated		
		00000	40-3330233				TITO MOLIOII, LLC	UE	NI A	Surgical Center of Tuscaloosa Holdings, LLC	ownersinp		Jointeunearth Group Incorporated		
		00000	63-0974161				Tuscaloosa Surgical Center, L.P.	AL	NIA	Surgical center of fuscarousa norunings, EEC	Influence	30.000	UnitedHealth Group Incorporated		5
		00000	94-3077084				U.S. Behavioral Health Plan, California	CA	IA	United Behavioral Health	Ownership.	100.000	UnitedHealth Group Incorporated		
		00000	81-3287291				UCSD-SCA Holdings I, LLC	DE	NIA	SCA-Encinitas. Inc.	Influence	49.000	UnitedHealth Group Incorporated		5
		00000	81-3144140				UCSD-SCA Holdings II, LLC	DE	NI A	SCA-San Diego, Inc.	Influence	47.961	UnitedHealth Group Incorporated		5
							0000 000 101011g0 11, EE0			UnitedHealth Group International Finance			on tour our out of more portation		
		00000	98-1388279				UHC Finance (Ireland) Unlimited Company	IRL	NIA	(Ireland) Unlimited Company	Ownership	100.000	UnitedHealth Group Incorporated		
		00000	98-1113428				UHC Global Health Services BC Ltd.	CAN	NIA	UnitedHealthcare Global Canada Limited	Ownership	100.000	UnitedHealth Group Incorporated		
		00000	41-1913059				UHC International Services, Inc.	DE	NI A	UnitedHealth Group Incorporated	Ownership	100.000	UnitedHealth Group Incorporated		
		00000	95-2931460				UHC of California	CA	IA	United HealthCare Services, Inc.	Ownership	100.000	UnitedHealth Group Incorporated		
										UnitedHealthcare Global Medical (UK)	·		· · ·		
		00000	98-1103713				UHCG - FZE	ARE	NI A	Limited	Ownership	100.000	UnitedHealth Group Incorporated		
		00000	98-1372063				UHCG Holdings (Ireland) Limited	IRL	NI A	United HealthCare Services, Inc.	Ownership	100.000	UnitedHealth Group Incorporated		
		00000	98-1372064				UHCG Services (Ireland) Limited	IRL	NI A	UHCG Holdings (Ireland) Limited	Ownership	100.000	UnitedHealth Group Incorporated		
]								Polar II Fundo de Investimento em					
		00000	98–1122490				UHG Brasil Participações S.A	BRA	NI A	Participações Multiestrategia	Ownership	100.000	_UnitedHealth Group Incorporated		
		00000	41-1921008				UHIC Holdings, Inc.	DE	NI A	United HealthCare Services, Inc.	Ownership	100.000	UnitedHealth Group Incorporated		ļ
		00000	75–2922396				UICI Funding Corp. 2	DE	NI A	HealthMarkets, LLC	Ownership	100.000	UnitedHealth Group Incorporated		
		00000	39–1995276				UMR, Inc	DE	NI A	United HealthCare Services, Inc.	Ownership	100.000	UnitedHealth Group Incorporated	.	ļ
		00000	98-1444648				Unidad Médica Diagnóstico S.A.	COL	NI A	Colmedica Medicina Prepagada	Ownership	92.380	UnitedHealth Group Incorporated		2
0707		00000	98-1444648				Unidad Médica Diagnóstico S.A.	COL	NIA	Banmédica Colombia S.A.	Ownership	7.619	UnitedHealth Group Incorporated		2
0707	UnitedHealth Group Incorporated	91529	52-1996029				Unimerica Insurance Company	WI	IA	OptumHealth Holdings, LLC	Ownership	100.000	UnitedHealth Group Incorporated		
0707	Heidelle Ide Occur	44500	04 0007440				Unimerica Life Insurance Company of New York	ND/		I la d'A a d'I la d'Abanna d'ann	0	100 000	Heider Heelde Orene I		
0707	UnitedHealth Group Incorporated	11596	01-0637149				Unit and Administration 2011	NY PA	IA	UnitedHealthcare Insurance Company	Ownership	100.000	UnitedHealth Group Incorporated		
		00000	25-1877716				Unison Administrative Services, LLC	PA DE	NI A	Three Rivers Holdings, Inc.	Ownership	100.000	UnitedHealth Group Incorporated	.	
		00000	20-5917714				Unison Health Plan of Delaware, Inc United Behavioral Health		IA NIA	Three Rivers Holdings, Inc.	Ownership	100.000	UnitedHealth Group Incorporated UnitedHealth Group Incorporated		
		00000	94–2649097				United Behavioral Health of New York, I.P.A.,	CA	NI A	optunnearth notatings, LLC	Owner Sill P	100.000	Join teunearth Group Incorporated		
		00000	41-1868911				Inc.	NY	NIA	United Behavioral Health	Ownership	100.000	UnitedHealth Group Incorporated		
		00000	75-2583080				United Group Reinsurance, Inc.	TCA	NIA	HealthMarkets, LLC	Ownership	100.000	UnitedHealth Group Incorporated		
		00000	41-1941615				United Health Foundation	MN	NIA	UnitedHealth Group Incorporated	Ownership	100.000	UnitedHealth Group Incorporated		
		00000	41-1289245	3410132			United HealthCare Services, Inc.	MN	UDP	UnitedHealth Group Incorporated	Ownership	100.000	UnitedHealth Group Incorporated		
		00000	75-2601147	V7 10 102			United Management Services, Inc.	NY	NIA	HealthMarkets. LLC	Ownership	100.000	UnitedHealth Group Incorporated		
			70 2001147				United Resource Networks IPA of New York,			nour trimurnots, LLV	omior dirip		John tourout in Group Incorporated		
		00000	30-0318238				Inc.	NY	NI A	OptumHealth Care Solutions, LLC	Ownership	100.000	UnitedHealth Group Incorporated		
			10200						,	Lopianiourin ouro obrations, LLO	V VI VIII P		- o comounti or oup moorporatou		

		1		_					7.7	1.2				
1 2	3	4	5	6	7	8	9	10	11	12	13	14	15	16
										Type	If			1
										of Control	Control			1
										(Ownership,	is		Is an	1
					Name of Securities			Relation-		Board,	Owner-		SCA	1
					Exchange		Domi-	ship		Management,	ship		Filing	1
	NAIC				if Publicly Traded	Names of	ciliary			Attorney-in-Fact,	Provide		Re-	1
		ID.					,	to	Discoult Construit to			LING and a Constantion		1
Group	Company		Federal	0114	(U.S. or	Parent, Subsidiaries	Loca-	Reporting	Directly Controlled by	Influence,	Percen-	Ultimate Controlling	quired?	_
Code Group Name	Code	Number	RSSD	CIK	International)	Or Affiliates	tion	Entity	(Name of Entity/Person)	Other)	tage	Entity(ies)/Person(s)	(Y/N)	
	00000	01-0538317				UnitedHealth Advisors, LLC	ME	NIA	United HealthCare Services, Inc	Ownership	100.000	UnitedHealth Group Incorporated		
	00000	41-1321939	4665014	0000731766		UnitedHealth Group Incorporated	DE	UIP	Self	Ownership	0.000	UnitedHealth Group Incorporated		2
						UnitedHealth Group International Finance								i
	00000	98-1422474				(Ireland) Unlimited Company	IRL	NI A	UnitedHealthcare Europe S.á r.l	Ownership	100.000	UnitedHealth Group Incorporated		
	00000	98-1079826				UnitedHealth Group International GP	CYM	NI A	UnitedHealth Group Incorporated	Ownership	100.000	UnitedHealth Group Incorporated		
	00000	98-1080118				UnitedHealth Group International L.P	CYM	NI A	UnitedHealth Group Incorporated	Ownership	70.604	UnitedHealth Group Incorporated		
	00000	98-1080118				UnitedHealth Group International L.P.	CYM	NIA	FMG Holdings, LLC	Ownership	29.396	UnitedHealth Group Incorporated		
	00000	46-3311984				UnitedHealth Group Ventures, LLC	DE	NI A	UnitedHealth Group Incorporated	Ownership	100.000	UnitedHealth Group Incorporated		
	00000	41-1917398				UnitedHealth International, Inc.	DE	NI A	UnitedHealth Group Incorporated	Ownership	100.000	UnitedHealth Group Incorporated		
						UnitedHealth Military & Veterans Services,								1
	00000	26-2574977				LLC	DE	NI A	United HealthCare Services, Inc.	Ownership	100.000	UnitedHealth Group Incorporated		
	00000	98-0559902				UnitedHealth UK Limited	GBR	NI A	Optum Solutions UK Holdings Limited	Ownership	100.000	UnitedHealth Group Incorporated		
707 UnitedHealth Group Incorporated	95174	33-0115163				UnitedHealthcare Benefits of Texas, Inc	TX	IA	United HealthCare Services, Inc.	Ownership	100.000	UnitedHealth Group Incorporated		
						UnitedHealthcare Benefits Plan of California								1 1
	00000	47-3221444	.				CA	IA	United HealthCare Services, Inc	Ownership	100.000	UnitedHealth Group Incorporated		
						UnitedHealthcare Community Plan of								i
	00000	46-4348775				California, Inc.	CA	IA	United HealthCare Services, Inc	Ownership	100.000	UnitedHealth Group Incorporated		
						UnitedHealthcare Community Plan of Georgia,			·					1
0707 UnitedHealth Group Incorporated	13168	26-2688274				Inc	GA	IA	AmeriChoice Corporation	Ownership	100.000	UnitedHealth Group Incorporated		1
····						UnitedHealthcare Community Plan of Ohio, Inc.			•					i
	12323	56-2451429					0H	IA	Three Rivers Holdings, Inc.	Ownership	100.000	UnitedHealth Group Incorporated		l
						UnitedHealthcare Community Plan of Texas,			3.,					
0707 UnitedHealth Group Incorporated	11141	91-2008361				L.L.C.	TX	IA	Ovations. Inc.	Ownership	100.000	UnitedHealth Group Incorporated		l
O707UnitedHealth Group Incorporated	95467	38-3204052				UnitedHealthcare Community Plan, Inc.	MI	IA	AmeriChoice Corporation	Ownership	100.000	UnitedHealth Group Incorporated		
· ·						UnitedHealthcare Consulting & Assistance			·					1
	00000	98-1200034				Service (Beijing) Co., Ltd.	CHN	NIA	UnitedHealthcare International I B.V.	Ownership	100.000	UnitedHealth Group Incorporated		l
						, , , , ,			UnitedHealthcare International VI S.à r.I.					
	00000	98-1199879				UnitedHealthcare Europe S.á r.l.	LUX	NI A		Ownership	100.000	UnitedHealth Group Incorporated		
	00000	98-1104429				UnitedHealthcare Global Canada Limited	CAN	NI A	UnitedHealthcare International I B.V.	Ownership	100.000	UnitedHealth Group Incorporated		
						UnitedHealthcare Global Medical (UK) Limited								
	00000	98-1029201					GBR	NI A	UnitedHealthcare International I B.V.	Ownership	100.000	UnitedHealth Group Incorporated		i
	00000	98-1099116				UnitedHealthcare India Private Limited	IND	NIA	OptumHealth International B.V.	Ownership	99.999	UnitedHealth Group Incorporated		
	00000	98-1099116				UnitedHealthcare India Private Limited	IND	NI A	UnitedHealth International, Inc.	Ownership.	0.001	UnitedHealth Group Incorporated		
0707UnitedHealth Group Incorporated	79413	36-2739571				UnitedHealthcare Insurance Company	CT	IA	UHIC Holdings, Inc.	Ownership	_100.000	UnitedHealth Group Incorporated		
			1			UnitedHealthcare Insurance Company of				F				[
0707 UnitedHealth Group Incorporated	60318	36-3800349	l			Illinois	IL	IA	UnitedHealthcare Insurance Company	Ownership	100.000	UnitedHealth Group Incorporated		1
						UnitedHealthcare Insurance Company of New			and the second s					
0707 UnitedHealth Group Incorporated	60093	11-3283886				York	NY	IA	UnitedHealthcare Insurance Company	Ownership	100.000	UnitedHealth Group Incorporated		1 1
		0200000	1			UnitedHealthcare Insurance Company of the			UnitedHealthcare Services Company of the			The state of the s		[
0707 UnitedHealth Group Incorporated	12231	20-1902768				River Valley	IL	IA	River Valley, Inc.	Ownership	100.000	UnitedHealth Group Incorporated		
			1			UnitedHealthcare Insurance Designated						The state of the s		[
	00000	98-1372065				Activity Company	IRL	IA	UHCG Holdings (Ireland) Limited	Ownership	100.000	UnitedHealth Group Incorporated		1
UnitedHealth Group Incorporated	00000	86-0618309				UnitedHealthcare Integrated Services, Inc	AZ	IA	Ovations, Inc.	Ownership.	100.000	UnitedHealth Group Incorporated		[
and an oap moorporated	00000	41-1988797				UnitedHealthcare International Asia, LLC	DE	NI A	UnitedHealth Group Incorporated	Ownership	100.000	UnitedHealth Group Incorporated		
	00000	98-1100512				UnitedHealthcare International I B.V.	NLD	NI A	UnitedHealth Group International L.P.	Ownership.	100.000	UnitedHealth Group Incorporated		[
						The state of the s			UnitedHealthcare International VI S.à r.I.	op		The state of the s		(
	00000	98-1079459				UnitedHealthcare International II S.á r.l	LUX	NIA		Ownership.	100.000	UnitedHealth Group Incorporated		1 1
	00000	98-1340853				UnitedHealthcare International III B.V.	NLD	NI A	UnitedHealthcare Europe S.á r.l.	Ownership.	100.000	UnitedHealth Group Incorporated		
	00000	98-1077436				UnitedHealthcare International III S.á r.l.	LUX	NI A	Optum Services (Ireland) Limited	Ownership	100.000	UnitedHealth Group Incorporated		[
	00000	98–1372054				UnitedHealthcare International IV B.V.	NLD	NIA	OptumHealth International B.V.	Ownership.	100.000	UnitedHealth Group Incorporated		
	00000					on tourcarthours international IV D.V.	1841/		UnitedHealthcare International VIII S.à	omioi on p		om tourout in droup moorporated		
	00000	98-1080926				UnitedHealthcare International IV S.á r.l	LUX	NIA	r.l.	Ownership	100.000	UnitedHealth Group Incorporated		1 1
	00000	98-1372058				UnitedHealthcare International VI S.à r.I	LUX	NI A	UnitedHealth Group International L.P.	Ownership	100.000	UnitedHealth Group Incorporated		
	00000	98-1372060				UnitedHealthcare International VII S.à r.l.	LUX	NIA	UHC Finance (Ireland) Unlimited Company	Ownership.		UnitedHealth Group Incorporated		
	טטטטע	30-13/2000				om teunearthicare miternational vii 5.a f.l	LUX	NIA	ono i mance (irenano) uni miteo company	Omitet 2011h	100.000	on teamearth aroup incorporated		

						4 - DLIAI		, – .		HING COMPAINT	OIOILI				
1	2	3	4	5	6	7	8	9	10	11	12	13	14	15	16
											Type	If			1 '
											of Control	Control			1 '
											(Ownership,	is		ls an	1 '
						Name of Securities			Deletion		Board,			SCA	1 '
								D	Relation-			Owner-			1 '
						Exchange		Domi-	ship		Management,	ship		Filing	1 '
_		NAIC				if Publicly Traded	Names of	ciliary	to		Attorney-in-Fact,	Provide		Re-	1 '
Group		Company	ID	Federal		(U.S. or	Parent, Subsidiaries	Loca-	Reporting	Directly Controlled by	Influence,	Percen-	Ultimate Controlling	quired?	1 . '
Code	Group Name	Code	Number	RSSD	CIK	International)	Or Affiliates	tion	Entity	(Name of Entity/Person)	Other)	tage	Entity(ies)/Person(s)	(Y/N)	*
							UnitedHealthcare International VIII S.à r.I.								
		00000	98-1372062					LUX	NI A	UnitedHealthcare International X S.à r.l.	Ownership	100.000	. UnitedHealth Group Incorporated		ļ'
										UnitedHealthcare International III S.á r.I.					1 '
		00000					UnitedHealthcare International X S.à r.l	LUX	NI A		Ownership	100.000	. UnitedHealth Group Incorporated		ļ'
	UnitedHealth Group Incorporated	97179	86-0207231				UnitedHealthcare Life Insurance Company	WI	IA	Golden Rule Financial Corporation	Ownership	100.000	UnitedHealth Group Incorporated		'
	UnitedHealth Group Incorporated	95784	63-0899562				UnitedHealthcare of Alabama, Inc	AL	IA	UnitedHealthcare, Inc.	Ownership	100.000	UnitedHealth Group Incorporated		'
	UnitedHealth Group Incorporated	96016	86-0507074				UnitedHealthcare of Arizona, Inc.	AZ	IA	UnitedHealthcare, Inc.	Ownership	100.000	UnitedHealth Group Incorporated		}'
	UnitedHealth Group Incorporated	95446	63-1036819				UnitedHealthcare of Arkansas, Inc.	AR	IA	UnitedHealthcare, Inc.	Ownership	100.000	UnitedHealth Group Incorporated		ļ'
	UnitedHealth Group Incorporated	95090	84-1004639				UnitedHealthcare of Colorado, Inc.	00	IA	UnitedHealthcare, Inc.	Ownership	100.000	UnitedHealth Group Incorporated	-	¹
	UnitedHealth Group Incorporated	95264	. 59-1293865				UnitedHealthcare of Florida, Inc.	FL	IA	UnitedHealthcare, Inc.	Ownership	100.000	UnitedHealth Group Incorporated		
	UnitedHealth Group Incorporated	95850	58-1653544				UnitedHealthcare of Georgia, Inc.	GA	IA	UnitedHealthcare, Inc.	Ownership	100.000	UnitedHealth Group Incorporated	-	
	UnitedHealth Group Incorporated	95776	36-3280214				UnitedHealthcare of Illinois, Inc.	IL	IA	UnitedHealthcare, Inc.	Ownership	100.000	UnitedHealth Group Incorporated		
	UnitedHealth Group Incorporated	96644 96644	62-1240316				UnitedHealthcare of Kentucky, Ltd UnitedHealthcare of Kentucky, Ltd	KY	RE	United HealthCare Services, Inc.	Ownership	94.170 5.830	UnitedHealth Group Incorporated		
	UnitedHealth Group Incorporated	95833	72-1074008				UnitedHealthcare of Kentucky, Ltd	KY	RE	UnitedHealthcare, Inc.	Ownership	5.830	UnitedHealth Group Incorporated UnitedHealth Group Incorporated		
	UnitedHealth Group Incorporated UnitedHealth Group Incorporated	95716	63-1036817				UnitedHealthcare of Mississippi, Inc.	LA	IA	UnitedHealthcare, Inc.	Ownership	100.000	UnitedHealth Group Incorporated		
	UnitedHealth Group Incorporated	95149	05-0413469				UnitedHealthcare of New England, Inc.	RI	IA	United HealthCare Services, Inc.	Ownership	100.000	UnitedHealth Group Incorporated		
	UnitedHealth Group Incorporated	13214	26-2697886				UnitedHealthcare of New Mexico, Inc.	NI	IA	United Healthcare Insurance Company	Ownership	100.000	UnitedHealth Group Incorporated		
	UnitedHealth Group Incorporated	95085	06-1172891				UnitedHealthcare of New York, Inc.	NY	IA	AmeriChoice Corporation	Ownership	100.000	UnitedHealth Group Incorporated		
	UnitedHealth Group Incorporated	95103	56-1461010				UnitedHealthcare of North Carolina, Inc.	NC	IA	UnitedHealthcare, Inc.	Ownership	100.000	UnitedHealth Group Incorporated		
	UnitedHealth Group Incorporated	95186	31-1142815				UnitedHealthcare of Ohio. Inc.	OH	IA	United HealthCare Services, Inc.	Ownership	100.000	UnitedHealth Group Incorporated		
	UnitedHealth Group Incorporated	96903	33-0115166				UnitedHealthcare of Oklahoma, Inc.	OK	I A	United HealthCare Services, Inc.	Ownership	100.000	UnitedHealth Group Incorporated		ļ
	UnitedHealth Group Incorporated	95893	93-0938819				UnitedHealthcare of Oregon, Inc.	OR	ΙΔ	United HealthCare Services, Inc.	Ownership	100.000	UnitedHealth Group Incorporated		
	UnitedHealth Group Incorporated	95220	25-1756858				UnitedHealthcare of Pennsylvania, Inc.	PA	IA	Three Rivers Holdings, Inc.	Ownership	100.000	UnitedHealth Group Incorporated		f
	UnitedHealth Group Incorporated	95765	95-3939697				UnitedHealthcare of Texas, Inc.	TX	IA	UnitedHealthcare, Inc.	Ownership	100.000	UnitedHealth Group Incorporated		[
	UnitedHealth Group Incorporated	95025	52-1130183				UnitedHealthcare of the Mid-Atlantic, Inc	MD	IA	UnitedHealthcare, Inc.	Ownership	100.000	UnitedHealth Group Incorporated		·
	UnitedHealth Group Incorporated	95591	47-0676824				UnitedHealthcare of the Midlands. Inc.	NE	IA	UnitedHealthcare, Inc.	Ownership	100.000	UnitedHealth Group Incorporated		[
	UnitedHealth Group Incorporated	96385	43-1361841				UnitedHealthcare of the Midwest, Inc.	MO	IA	UnitedHealthcare, Inc.	Ownership	100.000	UnitedHealth Group Incorporated		l'
0707	UnitedHealth Group Incorporated	95501	41-1488563				UnitedHealthcare of Utah, Inc.	UT	IA	UnitedHealthcare, Inc.	Ownership	100.000	UnitedHealth Group Incorporated		
0707	UnitedHealth Group Incorporated	48038	91-1312551				UnitedHealthcare of Washington, Inc.	WA	IA	United HealthCare Services, Inc.	Ownership	100.000	UnitedHealth Group Incorporated		'
0707	UnitedHealth Group Incorporated	95710	39-1555888				UnitedHealthcare of Wisconsin, Inc	WI	IA	UnitedHealthcare, Inc.	Ownership	100.000	UnitedHealth Group Incorporated		'
							UnitedHealthcare Plan of the River Valley,			UnitedHealthcare Services Company of the					1 '
9707	UnitedHealth Group Incorporated	95378	36-3379945				Inc	IL	IA	River Valley, Inc.	Ownership	100.000	UnitedHealth Group Incorporated		. '
		00000	47-0854646				UnitedHealthcare Service LLC	DE	NI A	UnitedHealthcare Insurance Company	Ownership	100.000	UnitedHealth Group Incorporated		. '
			[1	1		UnitedHealthcare Services Company of the								1
		00000	36-3355110				River Valley, Inc.	DE	NI A	UnitedHealthcare, Inc.	Ownership	100.000	UnitedHealth Group Incorporated	.	[']
		00000	01-0518346				UnitedHealthcare Specialty Benefits, LLC	ME	NI A	Specialty Benefits, LLC	Ownership	100.000	UnitedHealth Group Incorporated		[!]
		00000	41-1922511				UnitedHealthcare, Inc.	DE	UDP	United HealthCare Services, Inc.	Ownership	100.000	UnitedHealth Group Incorporated		[!]
		00000	.26-4219191				UpFront Insurance Agency, LLC	MN	NI A	Savvysherpa, LLC	Ownership	100.000	UnitedHealth Group Incorporated		[<u>-</u>
		00000	47-3564984				UPHT-SCA Holdings, LLC	DE	NIA	SCA-Davenport, LLC	Influence	49.000	UnitedHealth Group Incorporated		5
		00000	00.0010007				Upland Holdings, LLC	CA	NIA	NSC Upland, LLC	Ownership	58.990	UnitedHealth Group Incorporated		2
		00000	33-0812827				Upland Outpatient Surgical Center, L.P.	CA	NI A	NSC Upland, LLC	Ownership	51.000	UnitedHealth Group Incorporated		2
		00000	95-3222717	1	1		Upland Specialty Medical Center, a California	CA	NIA	Il-land Out-ationt Commiss Comts: D	Influence	29.060	United the Create Incompany		5
		00000	26-0382877				General Partnership	DE	NIA NIA	Upland Outpatient Surgical Center, L.P Optum Clinics Intermediate Holdings, Inc	Ownership	100.000	UnitedHealth Group Incorporated UnitedHealth Group Incorporated		C
		00000	26-3667220				Urgent Care MSO, LLC	DE	NIA	Urgent Care Holdings, Inc	Ownership	100.000	UnitedHealth Group Incorporated UnitedHealth Group Incorporated		
		00000	82-2400620				Urgent Care MsU, LLC	DE	OTH	Physician(s) owned	Influence	0.000	UnitedHealth Group Incorporated		4
		00000	75-2613230				Urology Associates of North Texas, P.L.L.C.	TX	NIA	USMD Affiliated Services	Ownership	100.000	UnitedHealth Group Incorporated		
		00000	20-8048861				USMD Administrative Services, L.L.C.	TX	NIA	USMD Inc.	Ownership	100.000	UnitedHealth Group Incorporated		
		00000	27-2956222				USMD Affiliated Services	TX	NIA	USMD Inc.	Ownership	100.000	UnitedHealth Group Incorporated		
		00000	27-2866866				USMD Holdings. Inc.	DE	NIA	WellMed Medical Management, Inc.	Ownership	100.000	UnitedHealth Group Incorporated		
		00000	20-8050318				USMD Inc.	TX	NIA	USMD Holdings. Inc.	Ownership.	100.000	UnitedHealth Group Incorporated		
		00000	73-1662757				USMD of Arlington GP, L.L.C.	TX	OTH	Mat-Rx Development, L.L.C.	Influence	0.000	UnitedHealth Group Incorporated		4
			35-2446102				USMD PPM. LLC	TX	NIA	USMD Inc.	Ownership.	100.000	UnitedHealth Group Incorporated		
			1-0				, ===								

1	2	2	1		6	7	0	9	10	11	12	13	14	15	16
'	2	3	-	3	U	/	0	9	10	''	Type	If	14	13	10
											of Control	Control			
											(Ownership,	is		ls an	
						Name of Securities			Relation-		Board,	Owner-		SCA	
						Exchange		Domi-	ship		Management,	ship		Filing	
		NAIC				if Publicly Traded	Names of	ciliary	to		Attorney-in-Fact,	Provide		Re-	
Group		Company	ID	Federal		(U.S. or	Parent, Subsidiaries	Loca-	Reporting	Directly Controlled by	Influence.	Percen-	Ultimate Controlling	auired?	
Code	Group Name	Code	Number	RSSD	CIK	International)	Or Affiliates	tion	Entity	(Name of Entity/Person)	Other)	tage	Entity(ies)/Person(s)	(Y/N)	*
	0.000	00000	63-1182191				Valley Hospital, L.L.C.	WA	NIA	Surgery Center of Spokane, LLC	Ownership	50.000	UnitedHealth Group Incorporated	()	2
			87-0757396				Valley Physicians Network, Inc.	CA		PrimeCare Medical Network, Inc.	Ownership	100.000	UnitedHealth Group Incorporated		
		00000	81-4629242				VERTA MANAGEMENT SERVICES, LLC	DE	NIA	SCA-VERTA. LLC	Ownership	50.000	UnitedHealth Group Incorporated		2
		00000	98-1444067				Vida Tres Internacional S.A.	CHL	NIA	Banmédica S.A.	Ownership	100.000	UnitedHealth Group Incorporated		
			98-1443076				Vidaintegra S.A.	CHL	NIA	Banmédica S.A.	Ownership	100.000	UnitedHealth Group Incorporated		
		00000					Virtual Therapeutics Corporation	DE	NI A	United HealthCare Services. Inc.	Influence	33.000	UnitedHealth Group Incorporated		
		00000	47-3247166				Virtua-SCA Holdings, LLC	NJ	NIA	SCA-New Jersey, LLC	Influence	49.000	UnitedHealth Group Incorporated		5
			36-3469841				Wauwatosa Outpatient Surgery Center, LLC	DE	NI A	Surgery Centers-West Holdings, LLC	Ownership.	100.000	UnitedHealth Group Incorporated		
							Wauwatosa Surgery Center, Limited Partnership								
		00000	36-3469839					WI	NI A	Wauwatosa Outpatient Surgery Center, LLC	Ownership	51.000	UnitedHealth Group Incorporated		2
			20-5429310				Wayland Square Surgicare Acquisition, L.P.	RI	NIA	Wayland Square Surgicare GP, Inc.	Ownership	99.000	UnitedHealth Group Incorporated		2
		00000	75-2500274				Wayland Square Surgicare GP, Inc.	RI	NIA	Surgery Center Holding, LLC	Ownership	100.000	UnitedHealth Group Incorporated		
		00000	46-2854394				Waypoint Minnesota PC	MN	OTH	Physician(s) owned	Influence	0.000	UnitedHealth Group Incorporated		4
		00000					WebInsure Benefits, LLC	DE	NI A	hCentive, Inc.	Ownership.	100.000	UnitedHealth Group Incorporated		
		00000	74-2574229				WellMed Medical Group, P.A.	TX	0TH	Physician(s) owned	Influence	0.000	UnitedHealth Group Incorporated		4
		00000	74-2797745				WellMed Medical Management of Florida, Inc.	FL	NI A	WellMed Medical Management, Inc.	Ownership	100.000	UnitedHealth Group Incorporated		
		00000	74-2786364				WellMed Medical Management, Inc.	TX	NI A	Collaborative Care Holdings, LLC	Ownership	85.000	UnitedHealth Group Incorporated		2
		00000	35-2314192				WellMed Network of Florida, Inc.	TX	HTQ	WellMed Networks, Inc.	Influence	0.000	UnitedHealth Group Incorporated		4
		00000	74-2889447				WellMed Networks, Inc.	TX	DTH	Physician(s) owned	Influence	0.000	UnitedHealth Group Incorporated		4
		00000	92-0183013				WellMed of Las Cruces, Inc.	TX	HTQ	WellMed Networks, Inc.	Influence	0.000	UnitedHealth Group Incorporated		4
		00000	27-2809113				West Coast Endoscopy Holdings, LLC	DE	NI A	SCA Surgery Holdings, LLC	Ownership	100.000	UnitedHealth Group Incorporated		
							Western Connecticut Orthopedic Surgical								
		00000	06-1521999				Center, LLC	CT	NI A	SCA-Western Connecticut, LLC	Ownership	61.380	UnitedHealth Group Incorporated		2
		00000	45-0636596				WESTMED Practice Partners LLC	DE	NI A	Collaborative Care Holdings, LLC	Ownership	100.000	UnitedHealth Group Incorporated		
		00000	83-3608739				WillowB Labs LLC	DE	NI A	OptumRx, Inc.	Ownership	100.000	UnitedHealth Group Incorporated		
		00000					Wilmington ASC, LLC	NC	NIA	SCA-Wilmington, LLC	Ownership	100.000	UnitedHealth Group Incorporated		
		00000	27-4816583				Wilson Creek Surgical Center, LLC	TX	NI A	THR-SCA Holdings, LLC	Influence	51.000	UnitedHealth Group Incorporated		5
		00000	46-5548304				Winchester Endoscopy, LLC	IL	NIA	SCA-Winchester, LLC	Ownership	51.000	UnitedHealth Group Incorporated		2
			62-1525776				Winter Park Surgery Center, L.P.	TN	NI A	Winter Park, LLC	Influence	33.500	UnitedHealth Group Incorporated		5
		00000	62-1525776				Winter Park Surgery Center, L.P.	TN	NI A	SCA-Winter Park, Inc.	Influence	1.000	UnitedHealth Group Incorporated	ļ	5
		00000	62-1587564				Winter Park, LLC	TN	NIA	SCA-Winter Park, Inc.	Ownership	51.000	UnitedHealth Group Incorporated		2
		00000	45-2158334				WND Medical, PLLC	TX	HTQ	WellMed Networks, Inc.	Influence	0.000	UnitedHealth Group Incorporated	ļ	4
		00000	52-2102846				XLHealth Corporation	MD	NI A	United HealthCare Services, Inc.	Ownership	100.000	UnitedHealth Group Incorporated		
			98-1107695				XLHealth Corporation India Private Limited	IND	NI A	XLHealth Corporation	Ownership	99.998	UnitedHealth Group Incorporated	[
			98-1107695				XLHealth Corporation India Private Limited	IND	NIA	UnitedHealth International, Inc.	Ownership	0.002	UnitedHealth Group Incorporated		·····
		00000	46-3537245				XLHome Michigan, P.C.	MI	0TH	Physician(s) owned	Influence	0.000	UnitedHealth Group Incorporated		4
		00000	45-5530241				XLHome Northeast, P.C.	NJ	DTH	Physician(s) owned	Influence	0.000	UnitedHealth Group Incorporated	ļ	4
		00000	46-2931689				XLHome Oklahoma, Inc.	0K	0TH	Physician(s) owned	Influence	0.000	UnitedHealth Group Incorporated		4
		00000	27-3543997				XLHome, P.C.	MD	HTQ	Physician(s) owned	Influence	0.000	UnitedHealth Group Incorporated		4
		00000	44 0704040				Your Health Options Insurance Services, Inc.	0.1			l	400.000			
		00000	11-3764012					CA	NI A	PrimeCare Medical Network, Inc.	Ownership	100.000	UnitedHealth Group Incorporated		
											,				l

Asterisk	Explanation
1	TBD - Majority and/or Minority or additional shareholder information will be disclosed in a future reporting period.
2	The remaining percentage is owned by either: 1) non-affiliated entity(ies), 2) external shareholders, 3) outside investors or 4) multiple sources.
3	Currently undergoing a liquidation procedure.
4	Represents a physician or physicians' owned entity, where the entity is deemed to be influenced by the ultimate owner.
5	Represents a minority-owned entity (with respect to the ultimate owner), where the ultimate owner is deemed to have influence over the entity.

SUPPLEMENTAL EXHIBITS AND SCHEDULES INTERROGATORIES

The following supplemental reports are required to be filed as part of your statement filing. However, in the event that your company does not transact the type of business for which the special report must be filed, your response of NO to the specific interrogatory will be accepted in lieu of filing a "NONE" report and a bar code will be printed below. If the supplement is required of your company but is not being filed for whatever reason enter SEE EXPLANATION and provide an explanation following the interrogatory questions.

		Response
1.	Will the Medicare Part D Coverage Supplement be filed with the state of domicile and the NAIC with this statement?	NO
	Explanation:	
1.		
1.	Bar Code: Medicare Part D Coverage Supplement [Document Identifier 365]	

OVERFLOW PAGE FOR WRITE-INS

NONE

SCHEDULE A - VERIFICATION

Real Estate

		1	2
			Prior Year Ended
		Year to Date	December 31
1.	Book/adjusted carrying value, December 31 of prior year		
2.	Cost of acquired:		
	2.1 Actual cost at time of acquisition		
	2.2 Additional investment made after acquisition		
3.	Current year change in encumbrances		
4.	Total gain (loss) on disposals		
5.	Deduct amounts received on disposals		
6.	Total foreign exchange change in book/adjusted rying		
7.	Deduct current year's other than temporary impairment recognized		
8.	Deduct current year's depreciation		
9.	Book/adjusted carrying value at the end of current period (Lines 1+2+3+4-5+6-7-8)		
10.	Deduct total nonadmitted amounts		
11.	Statement value at end of current period (Line 9 minus Line 10)		

SCHEDULE B - VERIFICATION

Mortgage Loans

		1	2
			Prior Year Ended
		Year to Date	December 31
1.	Book value/recorded investment excluding accrued interest, December 31 of prior year	-	
2.	Cost of acquired:		
	2.1 Actual cost at time of acquisition		
	2.2 Additional investment made after acquisition		
3.	Capitalized deferred interest and other		
4.	Accrual of discount		
5.	Unrealized valuation increase (decrease)		
6.	Total gain (loss) on disposals		
7.	Deduct amounts received on disposals		
8.	Deduct amortization of premium and mortgage in lest plan and mittre less		
9.	Total foreign exchange change in book value/recorded investment exchange accrued interest		
10.	Deduct current year's other than temporary impairment recognized		
11.	Book value/recorded investment excluding accrued interest at end of current period (Lines 1+2+3+4+5+6-7-8+9-10)		
12.	Total valuation allowance		
13.	Subtotal (Line 11 plus Line 12)		
14.	Deduct total nonadmitted amounts		
15.	Statement value at end of current period (Line 13 minus Line 14)		

SCHEDULE BA - VERIFICATION

Other Long-Term Invested Assets

	-	1	2
			Prior Year Ended
		Year to Date	December 31
1.	Book/adjusted carrying value, December 31 of prior year		
2.	Cost of acquired:		
	2.1 Actual cost at time of acquisition		
	2.2 Additional investment made after acquisition		
3.	Capitalized deferred interest and other		
4.	Accrual of discount		
5.	Unrealized valuation increase (decrease)		
6.	Total gain (loss) on disposals		
7.	Deduct amounts received on disposals		
8.	Deduct amortization of premium and depreciation		
9.	Total foreign exchange change in book/adjusted carrying value		
10.	Deduct current year's other than temporary impairment recognized		
11.	Book/adjusted carrying value at end of current period (Lines 1+2+3+4+5+6-7-8+9-10)		
12.	Deduct total nonadmitted amounts		
13.	Statement value at end of current period (Line 11 minus Line 12)		

SCHEDULE D - VERIFICATION

Bonds and Stocks

		1	2
			Prior Year Ended
		Year to Date	December 31
1.	Book/adjusted carrying value of bonds and stocks, December 31 of prior year	15,802,507	15,654,828
2.	Cost of bonds and stocks acquired	2,088,474	3,398,735
3.	Accrual of discount	2,044	4,227
4.	Unrealized valuation increase (decrease)	0	0
5.	Total gain (loss) on disposals	(9, 152)	(7,336)
6.	Deduct consideration for bonds and stocks disposed of	1,681,842	3,042,453
7.	Deduct amortization of premium	84,620	205,494
8.	Total foreign exchange change in book/adjusted carrying value	0	0
9.	Deduct current year's other than temporary impairment recognized	0	0
10.	Total investment income recognized as a result of prepayment penalties and/or acceleration fees	0	0
11.	Book/adjusted carrying value at end of current period (Lines 1+2+3+4+5-6-7+8-9+10)	16, 117, 411	15,802,507
12.	Deduct total nonadmitted amounts	0	0
13.	Statement value at end of current period (Line 11 minus Line 12)	16,117,411	15,802,507

SCHEDULE D - PART 1B

Showing the Acquisitions, Dispositions and Non-Trading Activity
During the Current Quarter for all Bonds and Preferred Stock by NAIC Designation

Daning C	ne Current Quarter for 1	2	3	4	5	6	7	8
	Book/Adjusted				Book/Adjusted	Book/Adjusted	Book/Adjusted	Book/Adjusted
	Carrying Value Beginning	Acquisitions During	Dispositions During	Non-Trading Activity During	Carrying Value End of	Carrying Value End of	Carrying Value End of	Carrying Value December 31
NAIC Designation	of Current Quarter	Current Quarter	Current Quarter	Current Quarter	First Quarter	Second Quarter	Third Quarter	Prior Year
· · · · · · · · · · · · · · · · · · ·								
BONDS								
1. NAIC 1 (a)	14,760,701	494,222	343,984	(38,588)	14,760,701	14,872,351	0	14,651,524
2. NAIC 2 (a)	1,150,033	96,261	0	(1,235)	1, 150, 033	1,245,059	0	1,350,776
3. NAIC 3 (a)	0	0	0	0	0	0	0	0
4. NAIC 4 (a)	0	0	0	0	0	0	0	0
5. NAIC 5 (a)	0	0	0	0	0	0	0	0
6. NAIC 6 (a)	0	0	0	0	0	0	0	0
7. Total Bonds	15,910,734	590,483	343,984	(39,823)	15,910,734	16,117,410	0	16,002,300
PREFERRED STOCK								
PREFERRED STOCK								
8. NAIC 1	0	0	0	0	0	0	0	0
9. NAIC 2	0	0	0	0	0	0	0	0
10. NAIC 3	0	0	0	0	0	0	0	0
11. NAIC 4	0	0	0	0	0	0	0	0
12. NAIC 5	0	0	0	0	0	0	0	0
13. NAIC 6	. 0	0	0	0	0	0	0	0
14. Total Preferred Stock	0	0	0	0	0	0	0	0
15. Total Bonds and Preferred Stock	15,910,734	590,483	343,984	(39,823)	15,910,734	16,117,410	0	16,002,300

(a) Book/Adjusted Carrying Value column for the end of the current reporting period includes the following amount of short-term and cash equivalent bonds by NAIC designation:

NAIC 1 \$ ______0; NAIC 2 \$ _____0; NAIC 3 \$ _____0 NAIC 4 \$ _____0; NAIC 5 \$ _____0; NAIC 6 \$ _____0

Schedule DA - Part 1 - Short-Term Investments

NONE

Schedule DA - Verification - Short-Term Investments

NONE

Schedule DB - Part A - Verification - Options, Caps, Floors, Collars, Swaps and Forwards

NONE

Schedule DB - Part B - Verification - Futures Contracts

NONE

Schedule DB - Part C - Section 1 - Replication (Synthetic Asset) Transactions (RSATs) Open **NONE**

Schedule DB-Part C-Section 2-Reconciliation of Replication (Synthetic Asset) Transactions Open **NONE**

Schedule DB - Verification - Book/Adjusted Carrying Value, Fair Value and Potential Exposure of Derivatives

NONE

SCHEDULE E - PART 2 - VERIFICATION

(Cash Equivalents)

	, , ,	1	2
		Year To Date	Prior Year Ended December 31
1.	Book/adjusted carrying value, December 31 of prior year	21,956,154	12, 128,093
2.	Cost of cash equivalents acquired	29, 162, 930	54,885,202
3.	Accrual of discount	305	77
4.	Unrealized valuation increase (decrease)	0	0
5.	Total gain (loss) on disposals		
6.	Deduct consideration received on disposals	26,964,513	45,057,218
7.	Deduct amortization of premium	0	0
8.	Total foreign exchange change in book/adjusted carrying value	0	0
9.	Deduct current year's other than temporary impairment recognized	0	0
10.	Book/adjusted carrying value at end of current period (Lines 1+2+3+4+5-6-7+8-9)	24, 154, 876	21,956,154
11.	Deduct total nonadmitted amounts	0	0
12.	Statement value at end of current period (Line 10 minus Line 11)	24,154,876	21,956,154

Schedule A - Part 2 - Real Estate Acquired and Additions Made **NONE**

Schedule A - Part 3 - Real Estate Disposed **NONE**

Schedule B - Part 2 - Mortgage Loans Acquired and Additions Made NONE

Schedule B - Part 3 - Mortgage Loans Disposed, Transferred or Repaid **N O N E**

Schedule BA - Part 2 - Other Long-Term Invested Assets Acquired and Additions Made NONE

Schedule BA - Part 3 - Other Long-Term Invested Assets Disposed, Transferred or Repaid **NONE**

SCHEDULE D - PART 3

Show All Long-Term Bonds and Stock Acquired During the Current Quarter

			Snow Ai	Long-Term Bonds and Stock Acquired During the Current Qua	irter				
1	2	3	4	5	6	7	8	9	10 NAIC
									Designation
									and
									Admini-
									strative
								5	Symbol/
					Number of			Paid for Accrued	Market
CUSIP			Date		Shares of			Interest and	Indicator
Identification	Description	Foreign	Acquired	Name of Vendor	Stock	Actual Cost	Par Value	Dividends	(a)
	US Treasury Note 2.375% 05/15/29		05/31/2019	Merrill Lynch		45,951	45,000	55	
	total - Bonds - U.S. Governments					45,951	45,000	55	XXX
3140FX-HZ-8	FNMA Pool BF0247 MBS 4.500% 06/01/51		04/12/2019	Nomura Securities		39, 161		65	
	FNMA Pool CA2539 MBS 4.000% 10/01/48		05/29/2019	Nomura Securities		39 , 182		123	
	MICHIGAN ST FIN Rev Bond Cont Call 2.862% 09/01/49		04/03/2019	CitiGroup		25,000	25,000		1FE
	total - Bonds - U.S. Special Revenues					103,343	100,096	188	XXX
	CarMax Auto Owne CARMX 2019-2 A3 ABS 2.680% 03/15/24		04/09/2019	RBC Capital Markets		64,993	65,000	0	1FE
24422E-UQ-0	JOHN DEERE CAP Corp Note Non Call 3.200% 01/10/22		04/03/2019	Various		10 , 168	10,000	75	1FE
31620M-BJ-4	FIDELITY NATL IN Corp Note Call MW 3.750% 05/21/29		05/14/2019	JP Morgan Chase		9,983	10,000	0	2FE
	Fifth Third Auto FITAT 2019-1 A2A ABS 2.660% 05/16/22		04/30/2019	Credit Suisse		49,997	50,000	0	1FE
36257A-AD-3	GMALT 2019-2 A4 GMALT 2019-2 A3 ABS 2.670% 03/21/22		04/30/2019	JP Morgan Chase		49,998	50,000	0	1FE
65473Q-BE-2 655844-BZ-0	NI-CALLO7/18 Corp Note Call 3.490% 05/15/27		04/05/2019	Merrill Lynch		29,869	30,000		2FE
655844-BZ-0	NORFOLK SOUTHERN Corp Note Call MW 3.800% 08/01/28		05/01/201905/09/2019	Various		41,410 14,999	40,000 15,000	399	2FE
74456Q-BY-1	PUBLIC SERVICE Corp Note Call MW 3.200% 05/01/29		05/09/2019	Mizuho Investor Sec Co		14,999	30,000		1FE
	BANK OF MONTREAL Corp Note Vari Min 3.200% 03/13/29	Λ	06/25/2019	BIND HARRIS BANK N.A.		29,003		0	1FF
	otal - Bonds - Industrial and Miscellaneous (Unaffiliated)	n		DIIIO TIANNI TO DANK N.A.		386,288	385.000	893	XXX
	I - Bonds - Part 3					535,582	530.096	1.136	XXX
8399998. Total	I - Bonds - Part 5					XXX	XXX	XXX	XXX
8399999. Tota						535,582	530,096	1,136	XXX
8999997. Tota	I - Preferred Stocks - Part 3					0	XXX	0	XXX
	I - Preferred Stocks - Part 5					XXX	XXX	XXX	XXX
	I - Preferred Stocks					0	XXX	0	XXX
9799997. Tota	I - Common Stocks - Part 3					0	XXX	0	XXX
9799998. Tota	I - Common Stocks - Part 5					XXX	XXX	XXX	XXX
9799999. Tota	I - Common Stocks		•			0	XXX	0	XXX
9899999. Tota	I - Preferred and Common Stocks					0	XXX	0	XXX
9999999 - Tota	als					535.582	XXX	1.136	XXX

⁽a) For all common stock bearing the NAIC market indicator "U" provide: the number of such issues

SCHEDULE D - PART 4

Show All Long-Term Bonds and Stock Sold, Redeemed or Otherwise Di	sposed of During the Current Quarter

			Onow	7 til E0119	,	nao ana otoo	nt Cola, I too	ioonnoa or c	- 11101 11100 1	Biopocoa c	n Daning a	ie Guirent Quarter		,					
1	2	3 4	5 6	6	7	8	9	10	Cł	nange In Boo	ok/Adjusted	Carrying Value	16	17	18	19	20	21	22
									11	12	13	14 15	1						NAIC
										12	10	14 15							
																			Desig-
												Total Total							nation
											_								
											Current	Change in Foreign							and
											Year's	Book/ Exchange	Book/				Bond		Admini-
											rear s	BOOK/ Exchange							
								Prior Year		Current	Other Than	Adjusted Change in	Adjusted	Foreign			Interest/	Stated	strative
								Book/	Unrodized				Carrying	Exchange	Realized		Stock	Con-	Symbol
									Unrealized	Year's	Temporary	Carrying Book							
CUSIP			Numl	ber of				Adjusted	Valuation	(Amor-	Impairment	Value /Adjusted	Value at	Gain	Gain	Total Gain	Dividends	tractual	/Market
ldent-		For- Disposal	Name Shar	es of (Conoid		Actual			,		,	Dianocal	(Looo) on	(Looo) on	(Loon) on	Received	Maturity	Indicator
			1		Consid-			Carrying	Increase/	tization)/	Recog-	(11 + 12 - Carrying	Disposal	(Loss) on	(Loss) on	(Loss) on			Indicator
ification	Description	eign Date	of Purchaser Sto	ock	eration	Par Value	Cost	Value	(Decrease)	Accretion	nized	13) Value	Date	Disposal	Disposal	Disposal	DuringYear	Date	(a)
21220 07 4	FHLMC Pool 2B5622 MBS 2.594% 09/01/46		Paydown		4,689	4.689	4,841	4.838	0	(149)	Λ.	(149) 0	4.689		٠ ،		52	09/01/2046	1 '
			/																4
31326L-G8-2	FHLMC Pool 2B5623 MBS 2.519% 09/01/46		Paydown		5,924	5,924	6,113	6, 109		(184)			5,924					09/01/2046	I
3132WF-3C-1	FHLMC Pool Q42594 MBS 3.000% 08/01/46		Paydown		4,898	4,898	5, 128	5, 119	0	(221)	0		4,898	0	0	0	62	08/01/2046	1
31335A-YC-6	FHLMC Pool G60707 MBS 3.000% 09/01/46		Paydown		3,045	3,045	3, 189	3, 183	0	(139)	0	(139)0	3,045	0	0	0	39	09/01/2046	1
3138ER-AU-4	FNMA Pool AL9018 MBS 2.574% 09/01/46		Paydown		4,667	4,667	4,821	4,817	0	(150)	^	(150)0	4,667	0	0	0		09/01/2046	1
														0					
3138ER-FX-3	FNMA Pool AL9181 MBS 3.000% 10/01/46		Paydown		4,715	4,715	4,886	4,878	0	(163)	0		4,715	0	0	0		10/01/2046	1
3138WF-TH-9	FNMA Pool AS5951 MBS 4.000% 10/01/45		Paydown		3,710	3,710	4,041	4,030	0	(320)	0		3,710	0	0	0	63	10/01/2045	1
	FNMA Pool BA3982 MBS 3.000% 02/01/46		Paydown	J	1.047	1.047	1.096	1.095	n	(48)	n		1.047	n	n	n		02/01/2046	1
																			1
3140F4-WG-7	FNMA Pool BC8746 MBS 4.000% 06/01/46		Paydown		7, 121	7,121	7,782	7,760		(638)	⁰		7, 121	0				06/01/2046	ļ
3140F9-SP-1	FNMA Pool BD2325 MBS 3.500% 06/01/46		Paydown		5,734	5,734	6, 148	6 , 135	L0	(401)	0	0	5,734	0	0	0	99 [06/01/2046	1
3140FF-K8-3	FNMA Pool BD7518 MBS 3.500% 09/01/46		Paydown	L	7,421	7,421	7,951	7,933	0	(512)	0		7,421	0	0	0	88	09/01/2046	1
3140FF-TT-8	FNMA Pool BD7761 MBS 3.500% 09/01/46		Paydown		3,461	3,461	3,711	3,703	n	(242)	n	(242)0	3,461	0	0	0		09/01/2046	1
															0				4
3140FF-TX-9	FNMA Pool BD7765 MBS 4.000% 08/01/46		Paydown		624	624	682	680	0	(56)	0	(56)0	624	0	0	0		08/01/2046	ļ
3140FG-E3-9	FNMA Pool BD8253 MBS 3.500% 09/01/46		Paydown		1,397	1,397	1,497	1,494	L0	(97)	0	0	1,397	0	0	0	20	09/01/2046	1
3140FG-EW-5	FNMA Pool BD8248 MBS 3.000% 09/01/46		Pavdown		3,253	3,253	3,388	3,383	0	(130)	0	(130)0	3,253	0	0	0	41	09/01/2046	1
3140FX-HZ-8	FNMA Pool BF0247 MBS 4.500% 06/01/51		Paydown		1,091	1,091	1, 152	D	0	(61)	Λ		1,091	0	0	Λ		06/01/2051	1
			1 - 1 -																4
	FNMA Pool CA0487 MBS 3.500% 10/01/47	06/01/2019 .	Paydown		1,716	1,716	1,717	1,717		(1)	0		1,716	0	0	0		10/01/2047	L
3140Q9-ZD-8	FNMA Pool CA2539 MBS 4.000% 10/01/48		Paydown		958	958	988	0	0	(29)	0	0	958	0	0	0	3	10/01/2048	1
31418C-4G-6	FNMA Pool MA3522 MBS 4.500% 11/01/48	06/01/2019	Paydown		2,765	2,765	2,872	0	0	(107)	0	0	2,765	0	0	0	23	11/01/2048	1
	FNMA Pool MA3444 MBS 4.500% 08/01/48	06/01/2019			3.006	3.006	3, 121	۸	0	(115)	^	(115)0	3.006	0	^	^		08/01/2048	1
					,		,	U		,									L
3199999.	Subtotal - Bonds - U.S. Special Reven	ues			71,242	71,242	75, 124	66,874	0	(3,763)	0	(3,763) 0	71,242	0	0	0	935	XXX	XXX
	AmeriCredit Auto AMCAR 2016-1 B ABS 2.300%																		
03065V-AE-7	03/08/21	00/00/0010	Davida		04 400	04 400	24 220	01 100		(32)		(20)	31,128			0	000	00/00/0001	1FE
U3U03V-AE-7			Paydown		31 , 128	31,128	31,339	31, 160		(32)		(32)0	الاالا	0	0	0	296	03/08/2021	IFE
	AmeriCredit Auto AMCAR 2018-2 A2A ABS																		
03066L-AB-4	2.860% 11/18/21	06/18/2019 .	Paydown		29,290	29,290	29,288	29,288	0	2	0		29,290	0	0	0	342	11/18/2021	1FE
	COMM MORTGAGE TR COMM 2016-COR1 A1 CMBS					•	•												
12594M-AY-4	1.516% 04/10/21		Paydawa		4,302	4,302	4 202	4 201	0	4	۸.	1 0	4 202	0	0	0	27	04/40/2024	4EM
12394NI-A1-4		06/01/2019 .	Paydown		4,302	4,302	4,302	4,301					4,302				21	04/10/2021	IFM
	CarMax Auto Owne CARMX 2018-4 A2B ABS																		
14315E-AH-3	2.594% 02/15/22	06/17/2019 .	Paydown		2,005	2,005	2,005	0	0	0	0	0 L0	2,005	0	0	0	23	02/15/2022	1FE
	CITIGROUP COMMER CGCMT 2017-C4 A1 CMBS				, ,	,	, ,						, .						
17326F-AA-5	2.121% 10/12/50		Paydawa		1,725	1,725	1,725	1,724	0	0	۸.		1,725	0	0	0	15	10/12/2050	4EM
1/320F-AA-3			Paydown		1,720	1,720	1,120	1,724		0			1,120				ii	10/ 12/ 2000	IFM
	Drive Auto Recei DRIVE 2018-4 A2A ABS																		
26209B-AB-5	2.780% 10/15/20		Paydown		27,036	27,036	27,035	27,035	0	1	0	L1 L0	27,036	0	0	0	277	10/15/2020	1FE
1	Ford Credit Auto FORDO 2017-A A3 ABS 1.670%	1			, .		· · · · ·	,			1		1		1	1	[
34531E-AD-8	06/15/21		Paydown		8,285	8,285	8,285	8,285	^	0	^		8,285	0	_	0	58	06/15/2021	1FE
04-00 IE-ND-8		10/2019 .	Paydown		0,200	0,200	0,200	0,200	t	ļ	t				ļ			yu/ IJ/ ZUZ I	n L
1	FHLMC SCRT SCRT 2019-1 M55D RMBS 4.000%	1	1						I		l		1		1	1			
35563P-JK-6	07/25/58		Paydown		2,021	2,021	2,070	0	٥	(49)	٥		2,021	0	0	0	20	07/25/2058	1FE
I	GS MORTGAGE SECU GSMS 2016-GS3 A1 CMBS								ĺ		l								
36251P-AA-2	1.429% 10/10/49		Paydown		4,034	4,034	4,034	4,033	^	4	^	1 1	4,034	^	^	^	24	10/10/2049	1EM
002J IF -AA-Z			Paydown				4,004				t				10			10/ 2045	11 MC
1	Honda Auto Recei HAROT 2016-4 A3 ABS 1.210%	1 1.	1						I		l		1		1	1			
43814R-AC-0	12/18/20		Paydown		16,575	16,575	16,574	16,574	L	0	L	ļ0 ļ0	16,575	0	L0	0	83	12/18/2020	1FE
1	Mercedes-Benz Au MBALT 2017-A A3 ABS 1.790%	1 1	1						I		l		1		1	1			
58769D-AD-2	04/15/20		Paydown		29,529	29,529	29,582	29,536	n	(6)	n	(6) 0	29,529	n	n	n	218	04/15/2020	1FF
J010JD ND Z			aydomi		20,020		20,002	23,300									Z10	D4/ 13/ 2020	II L
1	Santander Drive SDART 2016-3 B ABS 1.890%		L .								1		1	_		1 .			l
80284R-AE-9	06/15/21		Paydown		14,300	14,300	14,297	14,299	0	0	0	ļ0 ļ0	14,300	0	0	0	104	06/15/2021	1FE
I	Toyota Auto Rece TAOT 2018-C A2A ABS 2.770%								ĺ		l								
89231A-AB-7	08/16/21		Paydown		15,312	15,312	15,311	15,311	n	1	n	1 0	15,312	n	n	n	179	08/16/2021	1FF
0050 IV-VD-1					13,312						t		13,012		10			00/ 10/ 2021	
	World Omni Auto WOART 2017-B A2B ABS 2.494%		L .						ĺ		l								
98161T-AC-9	02/16/21		Paydown		9,608	9,608	9,608	9,608	L0	0	0	0	9,608	0	0	0	104	02/16/2021	1FE
	World Omni Auto WOART 2018-C A2 ABS 2.800%	1	1						I		l		1		1	1			
98163E-AB-2	01/18/22		Paydown		22,593	22,593	22,593	22,593	n	n	n	0 0	22,593	0	n	n	265	01/18/2022	1FE
			,																
<u>389</u> 9999.	Subtotal - Bonds - Industrial and Misce	eiianeous (Unaffil	iated)		217,743	217,743	218,048	213,747	0	(81)	0	(81) 0	217,743	0	0	0	2,035	XXX	XXX
8399997	Total - Bonds - Part 4	•			288.985	288,985	293.172	280,621	0	(3,844)	0	(3.844) 0	288.985	0	0	0	2.970	XXX	XXX
											v	(-, ,	7						
<u>839</u> 9998.	Total - Bonds - Part 5				XXX	XXX	XXX	XXX	XXX	XXX	XXX	XXX XXX	XXX	XXX	XXX	XXX	XXX	XXX	XXX
	Total - Bonds				288.985	288.985	293.172	280.621	^	(3.844)	0	(3.844) 0	288.985	0	^	0	2.970	XXX	XXX
	i viai - DVIIUS			1	∠öö. ଖö⊃	∠öö. ⋊öÖ	293.1/2	Z0U.021	· U	(3.844)	. 0	1 (3.844)) 0	∠00.985	. 0	. 0	. 0	2.9/0	\sim	^^^

SCHEDULE D - PART 4

Show All Long-Term Bonds and Stock Sold, Redeemed or Otherwise Disposed of During the Current Quarter

1	2	3	4	5	6	7	8	9	10	Ch	ange In Boo	ok/Adjusted	Carrying Va	lue	16	17	18	19	20	21	22
										11	12	13	14	15							NAIC
																					Desig-
													Total	Total							nation
												Current	Change in	Foreign							and
												Year's	Book/	Exchange	Book/				Bond		Admini-
									Prior Year		Current	Other Than	Adjusted	Change in	Adjusted	Foreign			Interest/	Stated	strative
									Book/	Unrealized	Year's	Temporary	Carrying	Book	Carrying	Exchange	Realized		Stock	Con-	Symbol
CUSIP					Number of				Adjusted	Valuation	(Amor-	Impairment	Value	/Adjusted	Value at	Gain	Gain	Total Gain	Dividends	tractual	/Market
ldent-		For-	Disposal	Name	Shares of	Consid-		Actual	Carrying	Increase/	tization)/	Recog-	(11 + 12 -	Carrying	Disposal	(Loss) on	(Loss) on	(Loss) on	Received	Maturity	Indicator
ification	Description	eign	Date	of Purchaser	Stock	eration	Par Value	Cost	Value	(Decrease)	Accretion	nized	13)	Value	Date	Disposal	Disposal	Disposal	DuringYear	Date	(a)
8999997. 7	Total - Preferred Stocks - Part 4					0	XXX	0	0	0	0	0	0	0	0	0	0	0	0	XXX	XXX
8999998. 7	Total - Preferred Stocks - Part 5					XXX	XXX	XXX	XXX	XXX	XXX	XXX	XXX	XXX	XXX	XXX	XXX	XXX	XXX	XXX	XXX
8999999. 7	Total - Preferred Stocks					0	XXX	0	0	0	0	0	0	0	0	0	0	0	0	XXX	XXX
9799997. 7	Total - Common Stocks - Part 4					0	XXX	0	0	0	0	0	0	0	0	0	0	0	0	XXX	XXX
9799998. 7	Total - Common Stocks - Part 5					XXX	XXX	XXX	XXX	XXX	XXX	XXX	XXX	XXX	XXX	XXX	XXX	XXX	XXX	XXX	XXX
9799999. 7	Total - Common Stocks					0	XXX	0	0	0	0	0	0	0	0	0	0	0	0	XXX	XXX
9899999. 7	Total - Preferred and Common Stock	S				0	XXX	0	0	0	0	0	0	0	0	0	0	0	0	XXX	XXX
	Totals					288,985	XXX	293.172	280.621		(3,844)		(3.844)		288.985				2,970	XXX	XXX

⁽a) For all common stock bearing the NAIC market indicator "U" provide: the number of such issues......

Schedule DB - Part A - Section 1 - Options, Caps, Floors, Collars, Swaps and Forwards Open NONE

Schedule DB - Part B - Section 1 - Futures Contracts Open NONE

Schedule DB - Part B - Section 1B - Brokers with whom cash deposits have been made **NONE**

Schedule DB - Part D - Section 1 - Counterparty Exposure for Derivative Instruments Open **N O N E**

Schedule DB - Part D-Section 2 - Collateral for Derivative Instruments Open - Pledged By

NONE

Schedule DB - Part D-Section 2 - Collateral for Derivative Instruments Open - Pledged To **NONE**

Schedule DL - Part 1 - Reinvested Collateral Assets Owned NONE

Schedule DL - Part 2 - Reinvested Collateral Assets Owned **NONE**

SCHEDULE E - PART 1 - CASH Month End Depository Balances

1	2	3	4	5		lance at End of Eaduring Current Quart		9
			Amount of Interest Received	Amount of Interest Accrued	6	7	8	
		Rate of	During Current	at Current				
Depository	Code	Interest	Quarter	Statement Date	First Month	Second Month	Third Month	*
JPMorgan Chase New York, NY		0.000	0	0	50,890	47,529	48,215	XXX
0199998. Deposits in 0 depositories that do not exceed the allowable limit in any one depository (See instructions) - Open Depositories	XXX	xxx	0	0	0	0	0	VVV
	XXX	XXX	0	0	50,890	47,529	48,215	XXX
0199999. Totals - Open Depositories 0299998. Deposits in 0 depositories that do not exceed the allowable limit in any one depository (See instructions) - Suspended Depositories	XXX	XXX	0	0	30,690	47,529	46,213	XXX
0299999. Totals - Suspended Depositories	XXX	XXX	0	0	0	0	0	XXX
0399999. Total Cash on Deposit	XXX	XXX	0	0	50,890	47,529	48,215	XXX
0499999. Cash in Company's Office	XXX	XXX	XXX	XXX	0	0	0	XXX
0599999. Total - Cash	XXX	XXX	0	0	50,890	47,529	48,215	XXX

SCHEDULE E - PART 2 - CASH EQUIVALENTS

Show Investments Owned End of Current Quarter

CUSIP 0599999. Total -	Description					Book/Adjusted	Amount of Interest	Amount Received
		Code	Date Acquired	Rate of Interest	Maturity Date	Carrying Value	Due and Accrued	During Year
						0	0	0
	- All Other Government Bonds					0	0	0
	U.S. States, Territories and Possessions Bonds					0	0	0
	· U.S. Political Subdivisions Bonds					0	0	0
	· U.S. Special Revenues Bonds					0	0	0
	· Industrial and Miscellaneous (Unaffiliated) Bonds					0	0	0
	· Hybrid Securities					0	0	0
5599999. Total -	Parent, Subsidiaries and Affiliates Bonds					0	0	0
6099999. Subtota	tal - SVO Identified Funds					0	0	0
6599999. Subtota	tal - Bank Loans					0	0	0
7799999. Total -	Issuer Obligations					0	0	0
7899999. Total -	Residential Mortgage-Backed Securities					0	0	0
	Commercial Mortgage-Backed Securities					0	0	0
	Other Loan-Backed and Structured Securities					0	0	0
	SVO Identified Funds					0	0	0
8299999. Total -						0	0	0
8399999. Total B						0	0	
	Sorius Treasury Obligations Fund Z		06/03/2019	0.000		1,913,461	0	9.886
	Soldman Sachs Financial Square Federal Fund		06/03/2019	0.000		367,935	0	2,061
60934N-50-0 Fe	ederated Treasury Oblig Mmkt		06/03/2019	0.000		2,059,331	0	11,663
61747C-58-2 Mo	Organ Stanley Institutional Liquidity Fund Treasury Port			0.000		1,204,755	0	7,345
	Invesco AIM STIT TREASURY MMF Wells Fargo Treasury Plus MMKT Fund - Inst		06/14/2019	0.000			0	7,862 3,447
				0.000				
8599999. Subtotal - Exempt Money Market Mutual Funds - as Identified by the SVO 147539-67-0 DEUTSCHE INV MGT CASH ACCT GOV/AGENCY DIIS-IST 06/03/2019 0.000 2.852.493							0	42,264 16,393
	JECUTSONE TWY MIGHT GOVERNMENT DISSETS STATE		06/03/2019	0.000		2,852,493		15,557
26200X-20-9 Dr	Orevfus Inst Pred Govt MMF-Hamilton			0.000		678,931	0	3,584
31846V-56-7 Fi	First American Government Obligations Fund Z		06/14/2019	0.000		1,630,894	0	3,215
38141W-27-3 Go	Goldman Sachs Government Fund		06/14/2019	0.000		3,048,774	0	15,243
	ISBC HSBC US GOVT MMKT-I			0.000		2,708,375	0	15,664
	Vorthern Inst Govt Select Port			0.000		95,619 2.419.884		116 9.623
	tal - All Other Money Market Mutual Funds			0.000		16,067,169		79.395
ooggagg. Gublold	ai - Aii Other Money Market Mutual Fullus					10,067,169	U	79,395
								I
								h
								, I
8899999 - Total (Cash Equivalents			h	***************************************	24.154.876	0	121.659