QUARTERLY STATEMENT
OF THE
UnitedHealthcare of Kentucky, Ltd.
TO THE
Insurance Department
OF THE
STATE OF
Kentucky
FOR THE QUARTER ENDED MARCH 31, 2019 HEALTH



HEALTH QUARTERLY STATEMENT

AS OF MARCH 31, 2019 OF THE CONDITION AND AFFAIRS OF THE

UnitedHealthcare of Kentucky, Ltd.

ganized under the Laws of	(Prior) Kentucky	, State of Domicile or Port of Ent	ry KY
ountry of Domicile	United States	of America	
ensed as business type:	Health Maintenan	ce Organization	
HMO Federally Qualified? Yes [] No [X]			
corporated/Organized 05/01/19	985	Commenced Business	05/01/1986
atutory Home Office230 Lexington Green Circ	cle, Suite 400, KY002-1000 ,	L	exington, KY, US 40503
(Street an	nd Number)	(City or To	wn, State, Country and Zip Code)
ain Administrative Office	230 Lexington Green Circle (Street and		
Lexington, KY, US 40503 (City or Town, State, Country and	3		859-825-6132
ail Address 9800 Health Care Lane	 A second s	ALC: NO CONTRACTOR	Code) (Telephone Number)
(Street and Number	the second s		innetonka, MN, US 55343 wm, State, Country and Zip Code)
rimary Location of Books and Records	9800 Health Care L	ane, MN006-W500	
Minnetonka, MN, US 5534	(Street and	Number)	952-936-1300
(City or Town, State, Country and	Zip Code)	(Area	Code) (Telephone Number)
ternet Website Address	www.uh	ic.com	
tatutory Statement Contact	Mike E. Koepke (Name)		+1(952) 979-6149
michael e koepke@uhc.co			(Area Code) (Telephone Number) 952-931-4651
(E-mail Address)		22427	(FAX Number)
President, Chief Executive	OFFIC	ERS	
	l Krajnovich d Keith Hill	Chief Financial Officer Treasurer	Deborah Jean English Peter Marshall Gill
bookingbank	94-1		Peter Watshali Gili
Steven Marc Burstein, Assistant Secretary	OTH Nyle Brent Cottingt	on, Vice President	Richard Gordon Dunlop, Vice President
Heather Anastasia Lang, Assistant Secretary	Jessica Leigh Zuba,	Assistant Secretary	
tate of Indiana	State of County of	an <u></u>	State ofCODIC
The officers of this reporting entity being duly swom, each dependence of the sale of the	d reporting entity, free and clear from ed, annexed or referred to, is a full and of its income and deductions there fro hares manual except to the extent that g to the best of their information, kno ling with the NAIC, when required, th	any liens or claims thereon, except id true statement of all the assets and mn for the period ended, and have be to the statement of all the assets and whether and the statement of the statement whether and belief, respectively. Fur hat is an exact copy (except for formathe enclosed statement.	as herein stated, and that this statement, together with liabilities and of the condition and affairs of the said en completed in accordance with the NAIC Annual state rules or regulations require differences in reporting rithermore, the scope of this attestation by the described
Subscribed and sworn to before me this 29 BBy of April 2019	Subscribed and sworn to	before me this	Subscribed and swom to before me this 23 rd day of Apr; 1, 20, Magal: E. Muldon

	A53	SETS			
			Current Statement Date		4
		1 Assets	2 Nonadmitted Assets	3 Net Admitted Assets (Cols. 1 - 2)	December 31 Prior Year Net Admitted Assets
4	Danda				
	Bonds		0		15,802,506
2.	Stocks:				
	2.1 Preferred stocks	0	0	0	0
	2.2 Common stocks	0	0	0	0
3.	Mortgage loans on real estate:				
	3.1 First liens	0	0	0	0
	3.2 Other than first liens		0		0
4					
4.	Real estate:				
	4.1 Properties occupied by the company (less \$0				
	encumbrances)	0	0	0	0
	4.2 Properties held for the production of income (less				
	\$0 encumbrances)	0	0	0	0
	4.3 Properties held for sale (less \$0				
	encumbrances)	0	0	0	0
-	Cash (\$				
5.					
	(\$24,588,220) and short-term				
	investments (\$0)		0	24,634,994	
6.	Contract loans (including \$0 premium notes)	0	0	0	0
7.	Derivatives	0	0	0	0
8.	Other invested assets			0	0
9.	Receivables for securities				
-	Securities lending reinvested collateral assets				
10.					0
11.	Aggregate write-ins for invested assets				0
12.	Subtotals, cash and invested assets (Lines 1 to 11)	40,547,224	0	40,547,224	
13.	Title plants less \$0 charged off (for Title insurers				
	only)	0	0	0	0
14.	Investment income due and accrued		0		
15.	Premiums and considerations:			,	
10.	15.1 Uncollected premiums and agents' balances in the course of collection	1 604 929	27.052	1 577 775	1 542 145
		1,004,020			
	15.2 Deferred premiums, agents' balances and installments booked but				
	deferred and not yet due (including \$0				
	earned but unbilled premiums)	0	0	0	0
	15.3 Accrued retrospective premiums (\$4,514) and				
	contracts subject to redetermination (\$		0		
16.	Reinsurance:				
	16.1 Amounts recoverable from reinsurers	0	0	0	
	16.2 Funds held by or deposited with reinsured companies			0	
	16.3 Other amounts receivable under reinsurance contracts			0	
17.	Amounts receivable relating to uninsured plans	0	0	0	0
18.1	Current federal and foreign income tax recoverable and interest thereon	0			
18.2	Net deferred tax asset		0		
19.	Guaranty funds receivable or on deposit			0	0
20.	Electronic data processing equipment and software			0	0
	Furniture and equipment, including health care delivery assets				
21.		•	0	_	^
	(\$				0
22.	Net adjustment in assets and liabilities due to foreign exchange rates	0	0	0	0
23.	Receivables from parent, subsidiaries and affiliates	0	0		0
24.	Health care (\$4,311,126) and other amounts receivable	4,912,029			3,962,468
25.	Aggregate write-ins for other than invested assets				
26.	Total assets excluding Separate Accounts, Segregated Accounts and				
	Protected Cell Accounts (Lines 12 to 25)		636,939		
27.	From Separate Accounts, Segregated Accounts and Protected Cell				
	Accounts	0	0	0	0
28.	Total (Lines 26 and 27)	48,068,969	636,939	47,432,030	44,209,984
	DETAILS OF WRITE-INS				
1101.					
1102.					
1103.			0	0	~
1198.	Summary of remaining write-ins for Line 11 from overflow page		0	0	0
1199.	Totals (Lines 1101 through 1103 plus 1198)(Line 11 above)	0	0	0	0
2501.	State Income Tax Recoverable		0		
2502.	Prepaid Expenses			0	0
2503.					
	Summary of remaining write-ins for Line 25 from overflow page			0	
2598.					0
2599.	Totals (Lines 2501 through 2503 plus 2598)(Line 25 above)	82,131	8,983	73,148	293,207

ASSETS

LIABILITIES, CAPITAL AND SURPLUS

r				' 	Drior Voor
	-	1	Current Period 2	3	Prior Year 4
		Covered	Uncovered	Total	Total
1.	Claims unpaid (less \$0 reinsurance ceded)		0		
2.	Accrued medical incentive pool and bonus amounts		0		
3.	Unpaid claims adjustment expenses		0		
4.	Aggregate health policy reserves, including the liability of				
	\$				
	Health Service Act				
5.	Aggregate life policy reserves				
6.	Property/casualty unearned premium reserve				0
7.	Aggregate health claim reserves				0
8.	Premiums received in advance				2,755,967
9.	General expenses due or accrued		0		2,044,637
10.1	Current federal and foreign income tax payable and interest thereon				
	(including \$0 on realized gains (losses))				0
10.2	Net deferred tax liability	0	0	0	0
11.	Ceded reinsurance premiums payable		0	14,615	14,566
12.	Amounts withheld or retained for the account of others		0		
13.	Remittances and items not allocated	0	0	0	0
14.	Borrowed money (including \$0 current) and				
	interest thereon \$0 (including				
	\$0 current)	0	0	0	0
15.	Amounts due to parent, subsidiaries and affiliates	1,533,283	0	1,533,283	
16.	Derivatives	0	0	0	0
17.	Payable for securities	0	0	0	0
18.	Payable for securities lending	0	0	0	0
19.	Funds held under reinsurance treaties (with \$0				
	authorized reinsurers, \$0 unauthorized				
	reinsurers and \$0 certified reinsurers)	0	0	0	0
20.	Reinsurance in unauthorized and certified (\$0)				
	companies	0	0	0	0
21.	Net adjustments in assets and liabilities due to foreign exchange rates		0	0	0
22.	Liability for amounts held under uninsured plans				0
23.	Aggregate write-ins for other liabilities (including \$0				
	current)	0	0	0	0
24.	Total liabilities (Lines 1 to 23)		0		
25.	Aggregate write-ins for special surplus funds				0
26.	Common capital stock			0	0
27.	Preferred capital stock	xxx		0	0
28.	Gross paid in and contributed surplus			6,093,427	6,093,427
29.	Surplus notes			0	0
30.	Aggregate write-ins for other than special surplus funds			0	0
31.	Unassigned funds (surplus)				
32.	Less treasury stock, at cost:				
	32.10 shares common (value included in Line 26				
	\$0)			0	0
	32.20 shares preferred (value included in Line 27				
				0	0
33.					
34.	Total liabilities, capital and surplus (Lines 24 and 33)	XXX	XXX	47,432,030	44,209,984
	DETAILS OF WRITE-INS			, ,	, ,
2301.					
2302.					
2302.					
2303. 2398.	Summary of remaining write-ins for Line 23 from overflow page		0	n	n
2399.	Totals (Lines 2301 through 2303 plus 2398)(Line 23 above)	0	0	0	0
1	Section 9010 ACA Subsequent Fee Year Assessment			-	0
2501.					
2502.			XXX		
2503.					
2598.	Summary of remaining write-ins for Line 25 from overflow page		XXX		0
2599.	Totals (Lines 2501 through 2503 plus 2598)(Line 25 above)	XXX	XXX	855,693	0
3001.					
3002.					
3003.					
3098.	Summary of remaining write-ins for Line 30 from overflow page				0
3099.	Totals (Lines 3001 through 3003 plus 3098)(Line 30 above)	XXX	XXX	0	0

STATEMENT OF REVENUE AND EXPENSES

		Current To D		Prior Year To Date	Prior Year Ended December 31
		1 Uncovered	2 Total	3 Total	4 Total
1.	Member Months	XXX			
2.	Net premium income (including \$0 non-health				
	premium income)				
3.	Change in unearned premium reserves and reserve for rate credits				
4.	Fee-for-service (net of \$				0
5.	Risk revenue		0	0	0
6.	Aggregate write-ins for other health care related revenues			-	0
7.	Aggregate write-ins for other non-health revenues		0	0	0
8.	Total revenues (Lines 2 to 7)		41,706,685		
	Hospital and Medical:				
9.	Hospital/medical benefits				
10.	Other professional services		15,844		
11.	Outside referrals		0	0	0
12.	Emergency room and out-of-area				0
13.	Prescription drugs				
14.	Aggregate write-ins for other hospital and medical				0
15.	Incentive pool, withhold adjustments and bonus amounts		14,302		
16.	Subtotal (Lines 9 to 15)	0			
	Less:				
17.	Net reinsurance recoveries		3,542		0
18.	Total hospital and medical (Lines 16 minus 17)				
19.	Non-health claims (net)	0	0	0	0
20.	Claims adjustment expenses, including \$				
	containment expenses				
21.	General administrative expenses	0	4,543,999	6,464,229	
22.	Increase in reserves for life and accident and health contracts	0		0	(5,007)
	(including \$0 increase in reserves for life only)				
23.	Total underwriting deductions (Lines 18 through 22)				
24.	Net underwriting gain or (loss) (Lines 8 minus 23)				5,253,044
25.	Net investment income earned		230,443	130,477	712,763
26.	s	0	(7. 225)	(102)	(6.106)
27	Vet investment gains (losses) (Lines 25 plus 26)				
27.	Net gain or (loss) from agents' or premium balances charged off [(amount				
20.	recovered \$				
	(amount charged off \$(4,749))]	0	(4,520)	(444)	(15 740)
29.	Aggregate write-ins for other income or expenses			. ,	(1,000)
30.	Net income or (loss) after capital gains tax and before all other federal				
	income taxes (Lines 24 plus 27 plus 28 plus 29)	XXX	3,361,450		5,942,961
31.	Federal and foreign income taxes incurred	XXX	801,277		1,721,141
32.	Net income (loss) (Lines 30 minus 31)	XXX	2,560,173	(157,164)	4,221,820
	DETAILS OF WRITE-INS				
0601.		XXX			
0602.		XXX			
0603.					
0698.	Summary of remaining write-ins for Line 6 from overflow page		0	0	0
0699.	Totals (Lines 0601 through 0603 plus 0698)(Line 6 above)	XXX	0	0	0
0701.					
0702.		XXX			
0703.					
0798.	Summary of remaining write-ins for Line 7 from overflow page				0
0799.	Totals (Lines 0701 through 0703 plus 0798)(Line 7 above)	XXX	0	0	0
1401.					
1402.					
1403					
1498.	Summary of remaining write-ins for Line 14 from overflow page			0	 N
1496. 1499.	Totals (Lines 1401 through 1403 plus 1498)(Line 14 above)	0	0	0	0
2901.	Fines and Penalties		0	-	
			U		(1,000)
2902.					
2903 2998.	Summary of remaining write-ins for Line 29 from overflow page				
	Summary of remaining write-ins for Line 29 from Overflow hade		0	0	0

STATEMENT OF REVENUE AND EXPENSES (Continued)

	STATEMENT OF REVENUE AND EX	1 Current Year to Date	2 Prior Year to Date	3 Prior Year Ended December 31
		to Date	to Date	December 31
	CAPITAL AND SURPLUS ACCOUNT			
33.	Capital and surplus prior reporting year			
34.	Net income or (loss) from Line 32	2,560,173	(157,164)	4,221,820
35.	Change in valuation basis of aggregate policy and claim reserves	0	0	0
36.	Change in net unrealized capital gains (losses) less capital gains tax of \$0	0	0	0
37.	Change in net unrealized foreign exchange capital gain or (loss)	0	0	0
38.	Change in net deferred income tax		(38,059)	(36,867)
39.	Change in nonadmitted assets	(125,554)		
40	Change in unauthorized and certified reinsurance	0	0	0
41.	Change in treasury stock	0	0	0
42.	Change in surplus notes	0	0	0
43.	Cumulative effect of changes in accounting principles	0	0	0
44.	Capital Changes:			
	44.1 Paid in	0	0	0
	44.2 Transferred from surplus (Stock Dividend)	0	0	0
	44.3 Transferred to surplus	0	0	0
45.	Surplus adjustments:			
	45.1 Paid in	0	0	0
	45.2 Transferred to capital (Stock Dividend)	0	0	0
	45.3 Transferred from capital	0	0	0
46.	Dividends to stockholders	0	0	0
47.	Aggregate write-ins for gains or (losses) in surplus	0	0	0
48.	Net change in capital & surplus (Lines 34 to 47)	2,559,929		4,432,125
49.	Capital and surplus end of reporting period (Line 33 plus 48)	21,414,781	14,501,256	18,854,852
	DETAILS OF WRITE-INS			
4701.				
4702.				
4703.				
4798.	Summary of remaining write-ins for Line 47 from overflow page	0	0	0
4799.	Totals (Lines 4701 through 4703 plus 4798)(Line 47 above)	0	0	0

CASH FLOW

	CASH FLOW			
		1 Current Year To Date	2 Prior Year To Date	3 Prior Year Ended December 31
	Cash from Operations			
1.	Premiums collected net of reinsurance			
2.	Net investment income			
3.	Miscellaneous income	0	0	0
4.	Total (Lines 1 to 3)	43,095,596	37,619,305	157,751,580
5.	Benefit and loss related payments			
6.	Net transfers to Separate Accounts, Segregated Accounts and Protected Cell Accounts	0	0	0
7.	Commissions, expenses paid and aggregate write-ins for deductions	7,081,883	4,906,391	
8.	Dividends paid to policyholders	0	0	0
9.	Federal and foreign income taxes paid (recovered) net of \$0 tax on capital			
	gains (losses)	(202,957)	(537,721)	1,385,146
10.	Total (Lines 5 through 9)	41,067,009	29,036,147	149,302,363
11.	Net cash from operations (Line 4 minus Line 10)	2,028,586	8,583,158	8,449,217
	Cash from Investments			
12.	Proceeds from investments sold, matured or repaid:			
	12.1 Bonds	1,392,858		3,042,453
	12.2 Stocks	0	0	0
	12.3 Mortgage loans	0	0	0
	12.4 Real estate	0	0	0
	12.5 Other invested assets	0	0	0
	12.6 Net gains or (losses) on cash, cash equivalents and short-term investments	0	0	0
	12.7 Miscellaneous proceeds	0	0	0
	12.8 Total investment proceeds (Lines 12.1 to 12.7)	1,392,858		3,042,453
13.	Cost of investments acquired (long-term only):			
	13.1 Bonds	1,552,892		
	13.2 Stocks	0	0	0
	13.3 Mortgage loans		0	0
	13.4 Real estate	0	0	0
	13.5 Other invested assets	0	0	0
	13.6 Miscellaneous applications	911	4,867	356
	13.7 Total investments acquired (Lines 13.1 to 13.6)	1,553,803	559,696	3,399,091
14.	Net increase (or decrease) in contract loans and premium notes	0	0	0
15.	Net cash from investments (Line 12.8 minus Line 13.7 and Line 14)	(160,945)	(97,202)	(356,638)
	Cash from Financing and Miscellaneous Sources			
16.	Cash provided (applied):			
	16.1 Surplus notes, capital notes		0	0
	16.2 Capital and paid in surplus, less treasury stock	0	0	0
	16.3 Borrowed funds	0	0	0
	16.4 Net deposits on deposit-type contracts and other insurance liabilities		0	0
	16.5 Dividends to stockholders	0	0	0
	16.6 Other cash provided (applied)	757,897	131,983	1,742,048
17.	Net cash from financing and miscellaneous sources (Line 16.1 through Line 16.4 minus Line 16.5 plus Line 16.6)	757,897	131,983	1,742,048
	RECONCILIATION OF CASH, CASH EQUIVALENTS AND SHORT-TERM INVESTMENTS			
18.	Net change in cash, cash equivalents and short-term investments (Line 11, plus Lines 15 and 17)	2,625,538		9,834,627
19.	Cash, cash equivalents and short-term investments:			
	19.1 Beginning of year			12, 174,829
	19.2 End of period (Line 18 plus Line 19.1)	24,634,994	20,792,768	22,009,456
√ote: Si	upplemental disclosures of cash flow information for non-cash transactions:			

EXHIBIT OF PREMIUMS, ENROLLMENT AND UTILIZATION

	1	Comprel (Hospital 8	nensive Medical)	4	5	6	7	8	9	10
	Total	2 Individual	3 Group	Medicare Supplement	Vision Only	Dental Only	Federal Employees Health Benefit Plan	Title XVIII Medicare	Title XIX Medicaid	Other
Fotal Members at end of:		manadar	Croup	oupplement	Only	Only	T tan	Wedloare	Wedleard	Oulei
1. Prior Year		4		0	0	0	0	0	0	
2. First Quarter		4		0	0	0	0	436	0	
3. Second Quarter	0	0	0	0	0	0	0	0	0	
4. Third Quarter	0	0	0	0	0	0	0	0	0	
5. Current Year	0	0	0	0	0	0	0	0	0	
6. Current Year Member Months	93,739	12	92,659	0	0	0	0	1,068	0	
otal Member Ambulatory Encounters for Period:										
7 Physician		10		0	0	0	0	2,581	0	
8. Non-Physician	3,431	0	1,998	0	0	0	0	1,433	0	
9. Total	75,894	10	71,870	0	0	0	0	4,014	0	
10. Hospital Patient Days Incurred	1,048	0	902	0	0	0	0	146	0	
11. Number of Inpatient Admissions	301	0	270	0	0	0	0	31	0	
12. Health Premiums Written (a)		10,539	40,799,970	0	0	0	0	1,451,851	0	
13. Life Premiums Direct	0	0	0	0	0	0	0	0	0	
14. Property/Casualty Premiums Written	0	0	0	0	0	0	0	0	0	
15. Health Premiums Earned		10,539	40,802,787	0	0	0	0		0	
16. Property/Casualty Premiums Earned	0	0	0	0	0	0	0	0	0	
17. Amount Paid for Provision of Health Care Services		11,337		0	0	0	0	753 , 138	0	
 Amount Incurred for Provision of Health Care Services For health premiums written: amount of Medicare Title XVIII exempt from state taxes or fees 	<u>32,422,816</u> \$ 1,451,851	(16,735)	31,385,481	0	0	0	0	1,054,070	0	

(a) For health premiums written: amount of Medicare Title XVIII exempt from state taxes or fees \$1,451,851

CLAIMS UNPAID AND INCENTIVE POOL, WITHHOLD AND BONUS (Reported and Unreported)

1 2 3 4 5 6 7 Claims Unpaid (Reported) 1.30 Days 31.60 Days 91.120 Days 91.120 Days 70 Claims Unpaid (Reported) 1	Agin	ng Analysis of Unpaid Claims					
Claims Unpaid (Reported) Image:	1	2		4	5	6	7
239999 Agregate accounts not individually listed-uncovered 0 </th <th></th> <th>1 - 30 Days</th> <th>31 - 60 Days</th> <th>61 - 90 Days</th> <th>91 - 120 Days</th> <th>Over 120 Days</th> <th>Total</th>		1 - 30 Days	31 - 60 Days	61 - 90 Days	91 - 120 Days	Over 120 Days	Total
239999 Agregate accounts not individually listed-uncovered 0 </td <td>Claims Unpaid (Reported)</td> <td></td> <td></td> <td></td> <td></td> <td></td> <td></td>	Claims Unpaid (Reported)						
039999 Aggregate accounts not individually listed-covered 5,07,233 9,882 8,273 0 102 5,025,490 049999 Subtotals 5,007,233 9,882 8,273 0 102 5,025,490 059999 Unreported claims and other claim reserves 5,007,233 9,882 8,273 0 102 5,025,490 0699999 Total amounts withheld 5,007,233 9,882 8,273 0 102 5,025,490 0799999 Total amounts withheld 5,007,233 9,882 8,273 0 102 5,025,490 0799999 Total claims unpaid 5,007,233 9,882 8,273 0 102 5,025,490 0799999 Total claims unpaid 5,007,233 9,882 8,273 0 102 5,025,490							
039999 Aggregate accounts not individually listed-covered 5,07,233 9,882 8,273 0 102 5,025,490 049999 Subtotals 5,007,233 9,882 8,273 0 102 5,025,490 059999 Unreported claims and other claim reserves 5,007,233 9,882 8,273 0 102 5,025,490 0699999 Total amounts withheld 5,007,233 9,882 8,273 0 102 5,025,490 0799999 Total amounts withheld 5,007,233 9,882 8,273 0 102 5,025,490 0799999 Total claims unpaid 5,007,233 9,882 8,273 0 102 5,025,490 0799999 Total claims unpaid 5,007,233 9,882 8,273 0 102 5,025,490							
039999 Aggregate accounts not individually listed-covered 5,07,233 9,882 8,273 0 102 5,025,490 049999 Subtotals 5,007,233 9,882 8,273 0 102 5,025,490 059999 Unreported claims and other claim reserves 5,007,233 9,882 8,273 0 102 5,025,490 0699999 Total amounts withheld 5,007,233 9,882 8,273 0 102 5,025,490 0799999 Total amounts withheld 5,007,233 9,882 8,273 0 102 5,025,490 0799999 Total claims unpaid 5,007,233 9,882 8,273 0 102 5,025,490 0799999 Total claims unpaid 5,007,233 9,882 8,273 0 102 5,025,490							
039999 Aggregate accounts not individually listed-covered 5,07,233 9,882 8,273 0 102 5,025,490 049999 Subtotals 5,007,233 9,882 8,273 0 102 5,025,490 059999 Unreported claims and other claim reserves 5,007,233 9,882 8,273 0 102 5,025,490 0699999 Total amounts withheld 5,007,233 9,882 8,273 0 102 5,025,490 0799999 Total amounts withheld 5,007,233 9,882 8,273 0 102 5,025,490 0799999 Total claims unpaid 5,007,233 9,882 8,273 0 102 5,025,490 0799999 Total claims unpaid 5,007,233 9,882 8,273 0 102 5,025,490							
039999 Aggregate accounts not individually listed-covered 5,07,233 9,882 8,273 0 102 5,025,490 049999 Subtotals 5,007,233 9,882 8,273 0 102 5,025,490 059999 Unreported claims and other claim reserves 5,007,233 9,882 8,273 0 102 5,025,490 0699999 Total amounts withheld 5,007,233 9,882 8,273 0 102 5,025,490 0799999 Total amounts withheld 5,007,233 9,882 8,273 0 102 5,025,490 0799999 Total claims unpaid 5,007,233 9,882 8,273 0 102 5,025,490 0799999 Total claims unpaid 5,007,233 9,882 8,273 0 102 5,025,490							
039999 Aggregate accounts not individually listed-covered 5,07,233 9,882 8,273 0 102 5,025,490 049999 Subtotals 5,007,233 9,882 8,273 0 102 5,025,490 059999 Unreported claims and other claim reserves 5,007,233 9,882 8,273 0 102 5,025,490 0699999 Total amounts withheld 5,007,233 9,882 8,273 0 102 5,025,490 0799999 Total amounts withheld 5,007,233 9,882 8,273 0 102 5,025,490 0799999 Total claims unpaid 5,007,233 9,882 8,273 0 102 5,025,490 0799999 Total claims unpaid 5,007,233 9,882 8,273 0 102 5,025,490							
039999 Aggregate accounts not individually listed-covered 5,07,233 9,882 8,273 0 102 5,025,490 049999 Subtotals 5,007,233 9,882 8,273 0 102 5,025,490 059999 Unreported claims and other claim reserves 5,007,233 9,882 8,273 0 102 5,025,490 0699999 Total amounts withheld 5,007,233 9,882 8,273 0 102 5,025,490 0799999 Total amounts withheld 5,007,233 9,882 8,273 0 102 5,025,490 0799999 Total claims unpaid 5,007,233 9,882 8,273 0 102 5,025,490 0799999 Total claims unpaid 5,007,233 9,882 8,273 0 102 5,025,490							
039999 Aggregate accounts not individually listed-covered 5,07,233 9,882 8,273 0 102 5,025,490 049999 Subtotals 5,007,233 9,882 8,273 0 102 5,025,490 059999 Unreported claims and other claim reserves 5,007,233 9,882 8,273 0 102 5,025,490 0699999 Total amounts withheld 5,007,233 9,882 8,273 0 102 5,025,490 0799999 Total amounts withheld 5,007,233 9,882 8,273 0 102 5,025,490 0799999 Total claims unpaid 5,007,233 9,882 8,273 0 102 5,025,490 0799999 Total claims unpaid 5,007,233 9,882 8,273 0 102 5,025,490							
039999 Aggregate accounts not individually listed-covered 5,07,233 9,882 8,273 0 102 5,025,490 049999 Subtotals 5,007,233 9,882 8,273 0 102 5,025,490 059999 Unreported claims and other claim reserves 5,007,233 9,882 8,273 0 102 5,025,490 0699999 Total amounts withheld 5,007,233 9,882 8,273 0 102 5,025,490 0799999 Total amounts withheld 5,007,233 9,882 8,273 0 102 5,025,490 0799999 Total claims unpaid 5,007,233 9,882 8,273 0 102 5,025,490 0799999 Total claims unpaid 5,007,233 9,882 8,273 0 102 5,025,490							
039999 Aggregate accounts not individually listed-covered 5,07,233 9,882 8,273 0 102 5,025,490 049999 Subtotals 5,007,233 9,882 8,273 0 102 5,025,490 059999 Unreported claims and other claim reserves 5,007,233 9,882 8,273 0 102 5,025,490 0699999 Total amounts withheld 5,007,233 9,882 8,273 0 102 5,025,490 0799999 Total amounts withheld 5,007,233 9,882 8,273 0 102 5,025,490 0799999 Total claims unpaid 5,007,233 9,882 8,273 0 102 5,025,490 0799999 Total claims unpaid 5,007,233 9,882 8,273 0 102 5,025,490							
039999 Aggregate accounts not individually listed-covered 5,07,233 9,882 8,273 0 102 5,025,490 049999 Subtotals 5,007,233 9,882 8,273 0 102 5,025,490 059999 Unreported claims and other claim reserves 5,007,233 9,882 8,273 0 102 5,025,490 0699999 Total amounts withheld 5,007,233 9,882 8,273 0 102 5,025,490 0799999 Total amounts withheld 5,007,233 9,882 8,273 0 102 5,025,490 0799999 Total claims unpaid 5,007,233 9,882 8,273 0 102 5,025,490 0799999 Total claims unpaid 5,007,233 9,882 8,273 0 102 5,025,490							
039999 Aggregate accounts not individually listed-covered 5,07,233 9,882 8,273 0 102 5,025,490 049999 Subtotals 5,007,233 9,882 8,273 0 102 5,025,490 059999 Unreported claims and other claim reserves 5,007,233 9,882 8,273 0 102 5,025,490 0699999 Total amounts withheld 5,007,233 9,882 8,273 0 102 5,025,490 0799999 Total amounts withheld 5,007,233 9,882 8,273 0 102 5,025,490 0799999 Total claims unpaid 5,007,233 9,882 8,273 0 102 5,025,490 0799999 Total claims unpaid 5,007,233 9,882 8,273 0 102 5,025,490							
039999 Aggregate accounts not individually listed-covered 5,07,233 9,882 8,273 0 102 5,025,490 049999 Subtotals 5,007,233 9,882 8,273 0 102 5,025,490 059999 Unreported claims and other claim reserves 5,007,233 9,882 8,273 0 102 5,025,490 0699999 Total amounts withheld 5,007,233 9,882 8,273 0 102 5,025,490 0799999 Total amounts withheld 5,007,233 9,882 8,273 0 102 5,025,490 0799999 Total claims unpaid 5,007,233 9,882 8,273 0 102 5,025,490 0799999 Total claims unpaid 5,007,233 9,882 8,273 0 102 5,025,490							
039999 Aggregate accounts not individually listed-covered 5,07,233 9,882 8,273 0 102 5,025,490 049999 Subtotals 5,007,233 9,882 8,273 0 102 5,025,490 059999 Unreported claims and other claim reserves 5,007,233 9,882 8,273 0 102 5,025,490 0699999 Total amounts withheld 5,007,233 9,882 8,273 0 102 5,025,490 0799999 Total amounts withheld 5,007,233 9,882 8,273 0 102 5,025,490 0799999 Total claims unpaid 5,007,233 9,882 8,273 0 102 5,025,490 0799999 Total claims unpaid 5,007,233 9,882 8,273 0 102 5,025,490							
039999 Aggregate accounts not individually listed-covered 5,07,233 9,882 8,273 0 102 5,025,490 049999 Subtotals 5,007,233 9,882 8,273 0 102 5,025,490 059999 Unreported claims and other claim reserves 5,007,233 9,882 8,273 0 102 5,025,490 0699999 Total amounts withheld 5,007,233 9,882 8,273 0 102 5,025,490 0799999 Total amounts withheld 5,007,233 9,882 8,273 0 102 5,025,490 0799999 Total claims unpaid 5,007,233 9,882 8,273 0 102 5,025,490 0799999 Total claims unpaid 5,007,233 9,882 8,273 0 102 5,025,490							
039999 Aggregate accounts not individually listed-covered 5,07,233 9,882 8,273 0 102 5,025,490 049999 Subtotals 5,007,233 9,882 8,273 0 102 5,025,490 059999 Unreported claims and other claim reserves 5,007,233 9,882 8,273 0 102 5,025,490 0699999 Total amounts withheld 5,007,233 9,882 8,273 0 102 5,025,490 0799999 Total amounts withheld 5,007,233 9,882 8,273 0 102 5,025,490 0799999 Total claims unpaid 5,007,233 9,882 8,273 0 102 5,025,490 0799999 Total claims unpaid 5,007,233 9,882 8,273 0 102 5,025,490							
039999 Aggregate accounts not individually listed-covered 5,07,233 9,882 8,273 0 102 5,025,490 049999 Subtotals 5,007,233 9,882 8,273 0 102 5,025,490 059999 Unreported claims and other claim reserves 5,007,233 9,882 8,273 0 102 5,025,490 0699999 Total amounts withheld 5,007,233 9,882 8,273 0 102 5,025,490 0799999 Total amounts withheld 5,007,233 9,882 8,273 0 102 5,025,490 0799999 Total claims unpaid 5,007,233 9,882 8,273 0 102 5,025,490 0799999 Total claims unpaid 5,007,233 9,882 8,273 0 102 5,025,490							
039999 Aggregate accounts not individually listed-covered 5,07,233 9,882 8,273 0 102 5,025,490 049999 Subtotals 5,007,233 9,882 8,273 0 102 5,025,490 059999 Unreported claims and other claim reserves 5,007,233 9,882 8,273 0 102 5,025,490 0699999 Total amounts withheld 5,007,233 9,882 8,273 0 102 5,025,490 0799999 Total amounts withheld 5,007,233 9,882 8,273 0 102 5,025,490 0799999 Total claims unpaid 5,007,233 9,882 8,273 0 102 5,025,490 0799999 Total claims unpaid 5,007,233 9,882 8,273 0 102 5,025,490							
039999 Aggregate accounts not individually listed-covered 5,07,233 9,882 8,273 0 102 5,025,490 049999 Subtotals 5,007,233 9,882 8,273 0 102 5,025,490 059999 Unreported claims and other claim reserves 5,007,233 9,882 8,273 0 102 5,025,490 0699999 Total amounts withheld 5,007,233 9,882 8,273 0 102 5,025,490 0799999 Total amounts withheld 5,007,233 9,882 8,273 0 102 5,025,490 0799999 Total claims unpaid 5,007,233 9,882 8,273 0 102 5,025,490 0799999 Total claims unpaid 5,007,233 9,882 8,273 0 102 5,025,490							
039999 Aggregate accounts not individually listed-covered 5,07,233 9,882 8,273 0 102 5,025,490 049999 Subtotals 5,007,233 9,882 8,273 0 102 5,025,490 059999 Unreported claims and other claim reserves 5,007,233 9,882 8,273 0 102 5,025,490 0699999 Total amounts withheld 5,007,233 9,882 8,273 0 102 5,025,490 0799999 Total amounts withheld 5,007,233 9,882 8,273 0 102 5,025,490 0799999 Total claims unpaid 5,007,233 9,882 8,273 0 102 5,025,490 0799999 Total claims unpaid 5,007,233 9,882 8,273 0 102 5,025,490							
0499999 Subtotals 5,007,233 9,882 8,273 0 102 5,025,490 0599999 Unreported claims and other claim reserves 0 102 5,025,490 10,840,339 0699999 Total amounts withheld 0 0 9,882 8,273 0 10,840,339 0799999 Total claims unpaid 0 0 0 9,882 8,273 0 10,840,339 079999 Total claims unpaid 0 0 0 0 9,440 9,440		0	0		0	0	C
0599999 Unreported claims and other claim reserves 10,840,339 0699999 Total amounts withheld 9,440 0799999 Total claims unpaid 15,875,269	0399999 Aggregate accounts not individually listed-covered						
0699999 Total amounts withheld 9,440 0799999 Total claims unpaid 15,875,269	0499999 Subtotals	5,007,233	9,882	8,273	0	102	
0799999 Total claims unpaid 15,875,269	0599999 Unreported claims and other claim reserves						
	0699999 Total amounts withheld						
	0799999 Total claims unpaid						
	0899999 Accrued medical incentive pool and bonus amounts						

ω

UNDERWRITING AND INVESTMENT EXHIBIT

ANALYSIS OF CLAIMS UNPAID - PRIOR YEAR - NET OF REINSURANCE

		s Paid	Liab		5	6
	Year to			End of Current Quarter		
	1	2	3	4		
			0			Estimated Claim
	On		On	0	Claims Incurred in	Reserve and
	Claims Incurred Prior	On	Claims Unpaid	On	Prior Years	Claim Liability
Line of Business	to January 1 of Current Year	Claims Incurred During the Year	Dec. 31 of Prior Year	Claims Incurred During the Year	(Columns 1 + 3)	December 31 of Prior Year
Line of Business	Current Year	During the Year	of Prior Year	During the Year	(Columns 1 + 3)	Prior Year
1. Comprehensive (hospital and medical)			2, 143, 533		14,568,763	
2. Medicare Supplement	0	0	0	0	0	0
3. Dental Only	0	n	0	٥	0	٥
5. Dental Only			0			
4. Vision Only	0	0	0	0	0	0
5. Federal Employees Health Benefits Plan	0	0	0	0	0	0
6. Title XVIII - Medicare	0		0	455,277	0	0
			•	•	0	0
7 Title XIX - Medicaid			0		0	0
8. Other health	0	0	0	0	0	0
9. Health subtotal (Lines 1 to 8)	12,425,230	21,766,221		13,736,041		
		2,801,246	0			4,422,827
10. Healthcare receivables (a)		2,001,240	0		1,744,530	
11. Other non-health	0	0	0	0	0	0
12. Medical incentive pools and bonus amounts		0				
			,	,	,	,
13. Totals (Lines 9-10+11+12)	10,681,822	18,964,975	2,150,980	13,385,833	12,832,802	12,764,335
$\frac{13. 10 \text{ (a) S} (-10 + 11 + 12)}{0}$	10,001,022	10,000,010	2,100,000	10,000,000	12,002,002	12,104,000

(a) Excludes \$0 loans or advances to providers not yet expensed.

NOTES TO FINANCIAL STATEMENTS

1. SUMMARY OF SIGNIFICANT ACCOUNTING POLICIES AND GOING CONCERN

Effective January 1, 2019, UnitedHealthcare Kentucky, Ltd. (the "Partnership") began offering in the Medicare Advantage and Part D product.

A. Accounting Practices

The statutory basis financial statements of the Partnership are presented on the basis of accounting practices prescribed or permitted by the Commonwealth of Kentucky Department of Insurance (the "Department").

The Department recognizes only statutory accounting practices, prescribed or permitted by the Commonwealth of Kentucky, for determining and reporting the financial condition and results of operations of a health maintenance organization ("HMO"), for determining its solvency under Kentucky Insurance Law. The state prescribes the use of the National Association of Insurance Commissioners' ("NAIC") Accounting Practices and Procedures manual ("NAIC SAP") in effect for the accounting periods covered in the statutory basis financial statements.

No significant differences exist between the practices prescribed or permitted by the Commonwealth of Kentucky and those prescribed and permitted by the NAIC SAP which materially affect the statutory basis net income and partnership capital and surplus, as illustrated in the table below:

March 31

December 31

	SSAP #	F/S Page #	F/S Line #	2019	2018
Net Income					
 Partnership state basis (Page 4, Line 32, Columns 2 & 4) State prescribed practices that are an increase/(decrease) from NAIC SAP: Not Applicable 	XXX	XXX	XXX	\$ 2,560,173 -	\$ 4,221,820 -
(3) State permitted practices that are an increase/(decrease) from NAIC SAP: Not Applicable					
(4) NAIC SAP (1 - 2 - 3 = 4)	XXX	XXX	XXX	\$ 2,560,173	\$ 4,221,820
Capital and Surplus					
 (5) Partnership state basis (Page 3, Line 33, Columns 3 & 4) (6) State prescribed practices that are an increase/(decrease) from NAIC SAP: Not Applicable 	XXX	XXX	XXX	\$ 21,414,781 -	\$ 18,854,852 -
(7) State permitted practices that are an increase/(decrease) from NAIC SAP: Not Applicable					
(8) NAIC SAP (5 - 6 - 7 = 8)	XXX	XXX	XXX	\$ 21,414,781	\$ 18,854,852

B. Use of Estimates in the Preparation of the Statutory Basis Financial Statements

No significant change.

C. Accounting Policy

(1-5) No significant change.

(6) U.S. government and agency securities and corporate debt securities include loan-backed securities (mortgage-backed securities and asset-backed securities), which are valued using the retrospective adjustment methodology. Prepayment assumptions for the determination of the book/adjusted carrying value, commonly referred to as amortized cost, of loan-backed securities are based on a three-month constant prepayment rate history obtained from external data source vendors. The Partnership's investment policy limits investments in nonagency residential mortgage-backed securities, including home equity and sub-prime mortgages, to 10% of total cash and invested assets. Total combined investments in mortgage-backed securities and asset-backed securities and asset-backed securities and asset-backed securities and asset-backed securities.

(7-13) No significant change.

D. Going Concern

The Partnership has the ability and will continue to operate for a period of time sufficient to carry out its commitments, obligations and business objectives.

2. ACCOUNTING CHANGES AND CORRECTION OF ERRORS

No significant change.

3. BUSINESS COMBINATIONS AND GOODWILL

A-D. No significant change.

4. DISCONTINUED OPERATIONS

A. Discontinued Operation Disposed of or Classified as Held for Sale

(1-4) No significant change.

- B. Change in Plan of Sale of Discontinued Operations Not applicable.
- C. Nature of any Significant Continuing Involvement with Discontinued Operations after Disposal Not applicable.
- D. Equity Interest Retained in the Discontinued Operation after Disposal Not applicable.

5. INVESTMENTS AND OTHER INVESTED ASSETS

A. Mortgage Loans, including Mezzanine Real Estate Loans

No significant change.

B. Debt Restructuring

No significant change.

C. Reverse Mortgages

No significant change.

D. Loan-Backed Securities

- (1) U.S. government and agency securities and corporate debt securities include loan-backed securities (mortgage-backed securities and asset-backed securities), which are valued using the retrospective adjustment methodology. Prepayment assumptions for the determination of the book/adjusted carrying value, commonly referred to as amortized cost, of loan-backed securities are based on a three-month constant prepayment rate history obtained from external data source vendors.
- (2) The Partnership did not recognize any other-than-temporary impairments ("OTTIs") on loanbacked securities as of March 31, 2019.
- (3) The Partnership did not have any loan-backed securities with an OTTI to report by CUSIP as of March 31, 2019.
- (4) The following table illustrates the fair value, gross unrecognized unrealized losses, and length of time that the loan-backed securities have been in a continuous unrecognized unrealized loss position as of March 31, 2019 and December 31, 2018:

	Mar	ch 31, 2019
The aggregate amount of unrealized losses: 1. Less than 12 months 2. 12 Months or longer	\$	8 82,439
The aggregate related fair value of securities with unrealized losses:1. Less than 12 months2. 12 Months or longer		122,034 2,420,983
The aggregate amount of unrealized losses: 1. Less than 12 months 2. 12 Months or longer	Decer \$	nber 31, 2018 1,825 120,318

- (5) The Partnership believes that it will collect all principal and interest due on all investments that have an amortized cost in excess of fair value. The unrecognized unrealized losses as of March 31, 2019 were primarily caused by interest rate increases and not by unfavorable changes in the credit ratings associated with these securities.
- E. Dollar Repurchase Agreements and/or Securities Lending Transactions Not applicable.
- F. Repurchase Agreements Transactions Accounted for as Secured Borrowing Not applicable.
- **G.** Reverse Repurchase Agreements Transactions Accounted for as Secured Borrowing Not applicable.
- H. Repurchase Agreements Transactions Accounted for as a Sale Not applicable.
- I. Reverse Repurchase Agreements Transactions Accounted for as a Sale Not applicable.
- J. Real Estate Not applicable.
- K. Low-Income Housing Tax Credits ("LIHTC") Not applicable.

L. Restricted Assets

No significant change.

M. Working Capital Finance Investments - Not applicable.

N. Offsetting and Netting of Assets and Liabilities

The Partnership does not have any offsetting or netting of assets and liabilities as it relates to derivatives, repurchase and reverse repurchase agreements, and securities borrowing and securities lending activities.

O. Structured Notes

The Partnership does not have any structured notes.

P. 5GI Securities

The Partnership does not have any investments with an NAIC designation of 5GI as of March 31, 2019 and December 31, 2018.

- Q. Short Sales Not applicable.
- R. Prepayment Penalty and Acceleration Fees Not applicable.

6. JOINT VENTURES, PARTNERSHIPS, AND LIMITED LIABILITY COMPANIES

A–B. No significant change.

7. INVESTMENT INCOME

A-B. No significant change.

8. DERIVATIVE INSTRUMENTS

A–H. No significant change.

9. INCOME TAXES

- A-C. No significant change.
- D. The ratio between the provision for federal income taxes incurred and net income before federal income taxes and net realized capital losses has changed from the prior year primarily due to the annual health insurer fee ("HIF") under Section 9010 of the Patient Protection and Affordable Care Act ("ACA"). The HIF was included in the statutory basis statements of operations, but was non-deductible for income tax purposes in 2018. The Partnership was required to expense 100% of the estimated annual fee on January 1, 2018. The Partnership's HIF expense was \$2,274,776 in 2018, which was paid in September 2018. Due to the moratorium in 2019, there is no HIF included in the 2019 statutory basis statements of operations.
- E-I. No significant change.

10. INFORMATION CONCERNING PARENT, SUBSIDIARIES, AND AFFILIATES

A–O. Material Related Party Transactions

No significant change.

11. DEBT

A–B. The Partnership had no outstanding debt with third-parties or outstanding Federal Home Loan Bank agreements during 2019 and 2018.

12. RETIREMENT PLANS, DEFERRED COMPENSATION, POSTEMPLOYMENT BENEFITS AND COMPENSATED ABSENCES, AND OTHER POSTRETIREMENT BENEFIT PLANS

A-I. The Partnership has no defined benefit plans, defined contribution plans, multiemployer plans, consolidated/holding Partnership plans, postemployment benefits, and compensated absences plans and is not impacted by the Medicare Modernization Act on postretirement benefits, since all personnel are employees of United Healthcare Services Inc., ("UHS"), which provides services to the Partnership under the terms of a management agreement (the "Agreement").

13. CAPITAL AND SURPLUS, SHAREHOLDERS' DIVIDEND RESTRICTIONS, AND QUASI-REORGANIZATIONS

(1-13) No significant change.

14. LIABILITIES, CONTINGENCIES AND ASSESSMENTS

A-E. No significant change.

F. All Other Contingencies

The Partnership has been, or is currently involved, in various governmental investigations, audits and reviews. These include routine, regular and special investigations, audits and reviews by Centers for Medicare and Medicaid Services ("CMS"), state insurance and health and welfare departments and other governmental authorities. Certain aspects of the Partnership's businesses have been reviewed or are currently under review, for reasons including compliance with coding and other requirements under the Medicare risk-adjustment model.

On February 14, 2017, the Department of Justice ("DOJ") announced its decision to pursue certain claims within a lawsuit initially asserted against the Partnership and filed under seal by a whistleblower in 2011. The whistleblower's complaint, which was unsealed on February 15, 2017, alleges that the Partnership made improper risk adjustment submissions and violated the False Claims Act. On February 12, 2018, the court granted in part and denied in part the Partnership's motion to dismiss. In May 2018, the DOJ moved to dismiss the Partnership's counterclaims, which were filed in March 2018, and moved for partial summary judgment. In March 2019, the court denied the government's motion for partial summary judgement and dismissed the Partnership's counterclaims without prejudice. The Partnership cannot reasonably estimate the outcome that may result from this matter given its procedural status.

Risk Adjustment Data Validation Audit - No significant change.

There are no assets that the Partnership considers to be impaired at March 31, 2019.

15. LEASES

A–B. No significant change.

16. INFORMATION ABOUT FINANCIAL INSTRUMENTS WITH OFF-BALANCE-SHEET RISK AND FINANCIAL INSTRUMENTS WITH CONCENTRATIONS OF CREDIT RISK

(1-4) No significant change.

17. SALE, TRANSFER, AND SERVICING OF FINANCIAL ASSETS AND EXTINGUISHMENTS OF LIABILITIES

A–C. The Partnership did not participate in any transfers of receivables, financial assets, or wash sales as of March 31, 2019 or December 31, 2018.

18. GAIN OR LOSS TO THE REPORTING ENTITY FROM UNINSURED PLANS AND THE UNINSURED PORTION OF PARTIALLY INSURED PLANS

A–B. No significant change.

C. Medicare or Other Similarly Structured Cost Based Reimbursement Contract

The Medicare Part D program is a partially insured plan. The Partnership recorded a payable in liability for amounts held under uninsured plans in the statutory basis statements of admitted assets, liabilities, and partnership capital and surplus of \$86,911 and \$0 as of March 31, 2019 and December 31, 2018, respectively, for cost reimbursement under the Medicare Part D program for the catastrophic reinsurance and low-income member cost-sharing subsidies. The Partnership also recorded a payable of \$15 and \$0 as of March 31, 2019 and December 31, 2018, respectively, for the Medicare Part D Coverage Gap Discount Program in liability for amounts held under uninsured plans in the statutory basis statements of admitted assets, liabilities, and partnership capital and surplus.

19. DIRECT PREMIUM WRITTEN/PRODUCED BY MANAGING GENERAL AGENTS/THIRD-PARTY ADMINISTRATORS

No significant change.

20. FAIR VALUE MEASUREMENTS

The NAIC SAP defines fair value, establishes a framework for measuring fair value, and outlines the disclosure requirements related to fair value measurements. The fair value hierarchy is as follows:

Level 1 — Quoted (unadjusted) prices for identical assets in active markets.

Level 2 — Other observable inputs, either directly or indirectly, including:

- Quoted prices for similar assets in active markets;
- Quoted prices for identical or similar assets in nonactive markets (few transactions, limited information, noncurrent prices, high variability over time, etc.);
- Inputs other than quoted prices that are observable for the asset (interest rates, yield curves, volatilities, default rates, etc.);
- Inputs that are derived principally from or corroborated by other observable market data.

Level 3 — Unobservable inputs that cannot be corroborated by observable market data.

The estimated fair values of bonds and cash equivalents are based on quoted market prices, where available. The Partnership obtains one price for each security primarily from a third-party pricing service ("pricing service"), which generally uses quoted prices or other observable inputs for the determination of fair value. The pricing service normally derives the security prices through recently reported trades for identical or similar securities, making adjustments through the reporting date based upon available observable market information. For securities not actively traded, the pricing service may use quoted market prices of comparable instruments or discounted cash flow analyses, incorporating inputs that are currently observable in the markets for similar securities. Inputs that are often used in the valuation methodologies include, but are not limited to, non-binding broker quotes, benchmark yields, credit spreads, default rates and prepayment speeds. As the Partnership is responsible for the determination of fair value, it performs quarterly analyses on the prices received from the pricing service to determine whether the prices are reasonable estimates of fair value. Specifically, the Partnership compares the prices received from the pricing service to a secondary pricing source; prices reported by its custodian, its investment consultant and third-party investment advisors. Additionally, the Partnership compares changes in the reported market values and returns to relevant market indices to test the reasonableness of the reported prices. The Partnership's internal price verification procedures and review of fair value methodology documentation provided by independent pricing services have not historically resulted in an adjustment in the prices obtained from the pricing service.

In instances in which the inputs used to measure fair value fall into different levels of the fair value hierarchy, the fair value measurement has been determined based on the lowest-level input that is significant to the fair value measurement in its entirety. The Partnership's assessment of the significance of a particular item to the fair value measurement in its entirety requires judgment, including the consideration of inputs specific to the asset or liability.

A. Fair Value

(1) Fair Value Measurements at Reporting Date

The following tables present information about the Partnership's financial assets that are measured and reported at fair value at March 31, 2019 and December 31, 2018, in the statutory basis statements of admitted assets, liabilities, and partnership capital and surplus according to the valuation techniques the Partnership used to determine their fair values:

	March 31, 2019										
Description for Each Class of Asset or Liability			(Level 1)	(L	evel 2)	(L	evel 3)	Ň	t Asset /alue NAV)		Total
a. Assets at fair value: Perpetual preferred stock: Industrial and misc Parent, subsidiaries, and affiliates	(a)	\$	-	\$	-	\$	-	\$	-	\$	-
Total perpetual preferred stocks		_	-		-		-		-		
Bonds: U.S. governments Industrial and misc Hybrid securities Parent, subsidiaries, and affiliates			- - -		- - -		- - -		- - -		- - - -
Total bonds					-		-		-		
Common stock: Industrial and misc Parent, subsidiaries, and affiliates			-		-		-		-		-
Total common stock			-		-		-		-		-
Derivative assets: Interest rate contracts Foreign exchange contracts Credit contracts Commodity futures contracts Commodity forward contracts			- - - - -		- - - -		- - - -		- - - -		- - - -
Total derivatives			-		-		-		-		-
Money-market funds Additional write-ins Separate account assets			24,588,220 - -		-		-		-		24,588,220 - -
Total assets at fair value/NAV		\$	24,588,220	\$	-	\$	-	\$	-	\$	24,588,220
b. Liabilities at fair value: Derivative liabilities Additional write-ins		\$	-	\$	-	\$	-	\$	-		-
Total liabilities at fair value		\$	-	\$	-	\$	-	\$	-	\$	-

	December 31, 2018											
Description for Each Class of Asset or Liability		(Le	evel 1)	(L	evel 2)	(Le	evel 3)	\	t Asset /alue NAV)		Total	
a. Assets at fair value: Perpetual preferred stock: Industrial and misc Parent, subsidiaries, and affiliates	(a)	\$	-	\$	-	\$	-	\$	-	\$	-	
Total perpetual preferred stocks			-		-		-		-		-	
Bonds: U.S. governments Industrial and misc Hybrid securities Parent, subsidiaries, and affiliates			- - -		- - -		- - -		- - -		- - -	
Total bonds			-		-		-		-		-	
Common stock: Industrial and misc Parent, subsidiaries, and affiliates			-		-		-		-		-	
Total common stock			-		-		-		-		-	
Derivative assets: Interest rate contracts Foreign exchange contracts Credit contracts Commodity futures contracts Commodity forward contracts			- - - -		- - - -		- - - -		- - - -		- - - - -	
Total derivatives			-		-		-		-		-	
Money-market funds Additional write-ins		21,7	56,358 -		-		-		-		21,756,358 -	
Separate account assets			-		-		-		-		-	
Total assets at fair value/NAV		\$21,7	56,358	\$	-	\$	-	\$	-	\$	21,756,358	
b. Liabilities at fair value: Derivative liabilities Additional write-ins		\$	-	\$	-	\$	-	\$	-		- -	
Total liabilities at fair value		\$	-	\$	-	\$	-	\$	-	\$		

There were no transfers between Levels 1 and 2 during the three months ended March 31, 2019 and the year ended December 31, 2018.

- (2) The Partnership does not have any financial assets with a fair value hierarchy of Level 3 that were measured and reported at fair value for the three months ended March 31, 2019 and the year ended December 31, 2018.
- (3) Transfers between fair value hierarchy levels, if any, are recorded as of the beginning of the reporting period in which the transfer occurs. There were no transfers between Levels 1, 2 or 3 of any financial assets or liabilities during the three months ended March 31, 2019 and the year ended December 31, 2018.
- (4) The Partnership has no investments reported with a fair value hierarchy of Level 2 or Level 3 as of March 31, 2019 and the year ended December 31, 2018 and therefore has no valuation technique to disclose.
- (5) The Partnership has no derivative assets and liabilities to disclose.

B. Fair Value Combination — Not applicable.

C. Aggregate Fair Value Hierarchy

The aggregate fair value by hierarchy of all financial instruments as of March 31, 2019 and December 31, 2018, is presented in the table below:

				March 31, 20	19		
Type of Financial Instrument	Aggregate Fair Value	Admitted Assets	(Level 1)	(Level 2)	(Level 3)	sset Value (NAV)	Practicable /ing Value)
U.S. government and agency securities State and agency municipal securities	\$ 4,493,064 1,091,007	\$ 4,555,448 1,066,000	\$ 2,425,365 -	\$ 2,067,699 1,091,007	\$ - -	\$ -	\$ -
City and county municipal securities	4,970,901	4,871,754	-	4,970,901	-	-	-
Corporate debt securities	5,393,557	5,417,533	-	5,393,557	-	-	-
Cash equivalents	24,588,220	24,588,220	24,588,220	-		 -	 -
Total bonds and cash equivalents	\$ 40,536,749	\$ 40,498,955	\$ 27,013,585	\$ 13,523,164	<u>\$ -</u>	\$ -	\$ -
				December 31, 2	2018		
Type of Financial Instrument	Aggregate Fair Value	Admitted Assets	(Level 1)	(Level 2)	(Level 3)	sset Value (NAV)	Practicable /ing Value)
U.S. government and agency securities	\$ 3,823,548	\$ 3,966,060	\$ 1,862,438	\$ 1,961,110	\$ -	\$ -	\$ -
State and agency municipal securities	1,748,934	1,753,046	-	1,748,934	-	-	-
City and county municipal securities	4,930,861	4,896,964	-	4,930,861	-	-	-
Corporate debt securities	5,068,410	5,186,436	-	5,068,410	-	-	-
Cash equivalents	21,956,153	21,956,153	21,956,153		<u> </u>	 -	 -
Total bonds and cash equivalents	\$ 37,527,906	\$ 37,758,659	\$ 23,818,591	\$ 13,709,315	\$ -	\$ -	\$ -

D. Not Practicable to Estimate Fair Value — Not applicable.

E. Investments Measured Using the NAV Practical Expedient - Not applicable.

21. OTHER ITEMS

A–H. No significant change.

The Partnership is now including money-market funds in the 2019 Note 20A (1) Fair Value Measurements at Reporting Date table. The Partnership has elected to present similar activity and include the 2018 Note 20A (1) Fair Value Measurements at Reporting Date table for comparability. Similarly, the Partnership is now including cash equivalents (which includes money-market funds) in the 2019 Note 20C Aggregate Fair Value Hierarchy table for comparability.

22. EVENTS SUBSEQUENT

Subsequent events have been evaluated through May 14, 2019, which is the date these statutory basis financial statements were available for issuance.

There are no recognized or non-recognized Type I or Type II events subsequent to March 31, 2019, that require recognition or disclosure.

23. REINSURANCE

A-D. No significant change.

24. RETROSPECTIVELY RATED CONTRACTS AND CONTRACTS SUBJECT TO REDETERMINATION

A-B. No significant change.

C. Pursuant to the ACA, the Partnership's commercial business is subject to retrospectively rated features based on the actual medical loss ratios experienced on the commercial lines of business. The formula is calculated pursuant to the ACA guidance. The total amount of direct premiums written for the commercial lines of business subject to the retrospectively rated features was \$40,810,509 and \$158,733,374, representing 97% and 100% of total direct premiums written as of March 31, 2019 and December 31, 2018, respectively.

Pursuant to the ACA, the Partnership's Medicare business is subject to retrospectively rated features based on the actual medical loss ratios experienced on the Medicare line of business. The formula is calculated pursuant to the ACA guidance. The total amount of direct premiums written for the Medicare line of business subject to the retrospectively rated features was \$1,451,851 and \$0, representing 3% and 0% of total direct premiums written as of March 31, 2019 and December 31, 2018, respectively.

The Partnership has Medicare Part D risk-corridor amounts from CMS which are subject to a retrospectively rated feature related to Part D premiums. The Partnership has estimated accrued retrospective premiums related to certain Part D premiums based on guidelines determined by CMS. The formula is tiered and based on the bid medical loss ratio. The amount of Medicare Part D direct premiums written subject to the retrospectively rated feature was \$85,889 and \$0 representing, less than 1% and 0% of total direct premiums written as of March 31, 2019 and December 31, 2018, respectively.

The Partnership has risk-adjustment amounts from CMS which are subject to a redetermination feature related to Medicare premiums. The Partnership has estimated premium adjustments for changes to each member's health scores based on guidelines determined by CMS. The total amount of Medicare direct premiums written for which a portion is subject to the redetermination feature was \$1,451,851 and \$0 representing, 3% and 0% of total direct premiums written as of March 31, 2019 and December 31, 2018, respectively.

D. The Partnership is required to maintain specific minimum loss ratios on the comprehensive commercial and Medicare lines of business. The following table discloses the minimum medical loss ratio rebate liability for the comprehensive commercial and Medicare lines of business which is included in aggregate health policy reserves in the statutory basis statements of admitted assets, liabilities, and partnership capital and surplus for the three months ended March 31, 2019 and the year ended December 31, 2018:

	1 Individual	2 Small Group Employer	3 Large Group Employer	4 Other Categories with Rebates	5 Total
	maiviauai	Linpioyei	Linpioyer	with Repates	Total
Prior reporting year:					
Medical loss ratio rebates incurred	\$ -	\$-	\$-	\$-	\$-
(2) Medical loss ratio rebates paid	-	-	-	-	-
(3) Medical loss rebates unpaid	-	-	-	-	-
(4) Plus reinsurance assumed amounts	XXX	XXX	XXX	XXX	-
(5) Less reinsurance ceded amounts	XXX	XXX	XXX	XXX	-
(6) Rebates unpaid net of reinsurance	XXX	XXX	XXX	XXX	-
Current reporting year-to-date:					
(7) Medical loss ratio rebates incurred	-	-	-	519,980	519,980
(8) Medical loss ratio rebates paid	-	-	-	-	-
(9) Medical loss rebates unpaid	-	-	-	519,980	519,980
(10) Plus reinsurance assumed amounts	XXX	XXX	XXX	XXX	-
(11) Less reinsurance ceded amounts	XXX	XXX	XXX	XXX	-
(12) Rebates unpaid net of reinsurance	XXX	XXX	XXX	XXX	519,980

E. Risk-Sharing Provisions of the Affordable Care Act

(1) The Partnership has accident and health insurance premiums in 2019 and 2018 subject to the risk-sharing provisions of the ACA.

The ACA imposed fees and premium stabilization provisions on health insurance issuers offering comprehensive commercial health insurance. The three premium stabilization programs are commonly referred to as the 3Rs – risk adjustment, reinsurance, and risk corridors.

Risk Adjustment – The permanent risk adjustment program, designed to mitigate the potential impact of adverse selection and provide stability for health insurance issuers, applies to all non-grandfathered plans not subject to transitional relief in the individual and small group markets both inside and outside of the insurance exchanges. Premium adjustments pursuant to the risk adjustment program are accounted for as premium subject to redetermination and user fees are accounted for as assessments.

Reinsurance – The transitional reinsurance program was designed to protect issuers in the individual market from an expected increase in large claims due to the elimination of preexisting condition limitations. The transitional reinsurance program was effective from 2014 through 2016 and applied to all issuers of major medical commercial products and third party administrators. Contributions attributable to enrollees in ACA compliant individual plans, including program administrative costs, were accounted for as ceded premium and payments received were accounted for as ceded benefit recoveries. The portion of the individual contributions earmarked for the U.S. Treasury was accounted for as an assessment. Contributions made for enrollees in fully insured plans other than ACA compliant individual plans, including program administrative costs and payments to the U.S. Treasury, were treated as assessments.

Risk Corridors – The temporary risk corridors program, designed to provide some aggregate protection against variability for issuers in the individual and small group markets during the period 2014 through 2016, applied to Qualified Health Plans in the individual and small group markets both inside and outside of the insurance exchanges. Premium adjustments pursuant to the risk corridors program were accounted for as premium adjustments for retrospectively rated contracts.

(2) The following table presents the current year impact of risk-sharing provisions of the ACA on assets, liabilities and operations.

a.	Permanent ACA Risk Adjustment Program	Mar	ch 31, 2019
	Assets		
	 Premium adjustments receivable due to ACA Risk Adjustment (including high-risk pool payments) 	\$	320,827
	Liabilities		
	2. Risk adjustment user fees payable for ACA Risk Adjustment		26,560
	Premium adjustments payable due to ACA Risk Adjustment (including high-risk pool premium)		3,563,425
	Operations (Revenue & Expense)		
	 Reported as revenue in premium for accident and health contracts (written/collected) due to ACA Risk Adjustment 		(756,208)
	5. Reported in expenses as ACA risk adjustment user fees		(700,200)
	(incurred/paid)		6,277
b.	Transitional ACA Reinsurance Program		
	Assets		
	1. Amounts recoverable for claims paid due to ACA Reinsurance	\$	-
	2. Amounts recoverable for claims unpaid due to ACA Reinsurance (Contra Liability)		-
	Amounts receivable relating to uninsured plans for contributions for ACA Reinsurance		-
	Liabilities		
	4. Liabilities for contributions payable due to ACA Reinsurance		
	- not reported as ceded premium		-
	 Ceded reinsurance premiums payable due to ACA Reinsurance Liability for amounts held under uninsured plans contributions 		-
	for ACA Reinsurance		-
	Operations (Revenue & Expense)		
	7. Ceded reinsurance premiums due to ACA Reinsurance		-
	8. Reinsurance recoveries (income statement) due to ACA		0.540
	reinsurance payments or expected payments 9. ACA Reinsurance contributions - not reported as ceded premium		3,542
c	Temporary ACA Risk Corridors Program		
0.	Assets		
	1. Accrued retrospective premium due to ACA Risk Corridors	\$	_
	Liabilities	Ψ	
	2. Reserve for rate credits or policy experience rating refunds		
	due to ACA Risk Corridors		-
	<u>Operations (Revenue & Expense)</u>		
	3. Effect of ACA Risk Corridors on net premium income (paid/received)		-
	4. Effect of ACA Risk Corridors on change in reserves for rate credits		-

(3) The following table is a rollforward of the prior year ACA risk-sharing provisions for asset and liability balances, along with reasons for adjustments to prior year balances:

					Diffe	erences	Adju	stments		Balances as of orting Date	
	the F on Busin before D	ued During Prior Year ness Written December 31 Prior Year	the Cur on Busine before De of the F	or Paid as of rent Year ess Written ecember 31 Prior Year	Prior Year Accrued Less Payments (Col 1 - 3)	Prior Year Accrued Less Payments (Col 2 - 4)	To Prior Year Balances	To Prior Year Balances	-	Cumulative Balance from Prior Years (Col 1 - 3 + 7)	Cumulative Balance from Prior Years (Col 2 - 4 + 8)
	1 Receivable	2 (Payable)	3 Receivable	4 (Payable)	5 Receivable	6 (Payable)	7 Receivable	8 (Payable)	Ref	9 Receivable	10 (Payable)
 Permanent ACA Risk Adjustment Program Premium Adjustment Receivable (including 											
high-risk pool payments) 2. Premium Adjustment (Payable) (including	\$ 29	\$-	\$-	\$-	\$ 29	\$-	\$-	\$-	А	\$ 29	\$-
high-risk pool premium)		(2,486,419)		<u> </u>		(2,486,419)		(15,197)	В		(2,501,616)
3. Subtotal ACA Permanent Risk Adjustment Program	29	(2,486,419)			29	(2,486,419)		(15,197)		29	(2,501,616)
 b. Transitional ACA Reinsurance Program 1. Amounts recoverable for claims paid 2. Amounts recoverable for claims 	4,490	-	8,032		(3,542)	-	3,542	-	С	-	
unpaid (contra liability) 3. Amounts receivable relating to	-	-	-	-	-	-	-	-	D	-	-
uninsured plans 4. Liabilities for contributions payable due to ACA Reinsurance—not	-		-						E		-
reported as ceded premium 5. Ceded reinsurance premiums payable	-						-	-	F		-
 6. Liability for amounts held under uninsured plans 	-			-	-		-	-	н	-	
7. Subtotal ACA Transitional Reinsurance Program	4,490		8,032		(3,542)		3,542				<u> </u>
 c. Temporary ACA Risk Corridors Program 1. Accrued retrospective premium 2. Reserve for rate credits or policy 	-	-	-	-	-	-	-	-	I	-	-
experience rating refunds									J		
3. Subtotal ACA Risk Corridors Program		<u> </u>									
d. Total for ACA Risk-Sharing Provisions	\$ 4,519	\$ (2,486,419)	\$ 8,032	<u>\$ -</u>	\$ (3,513)	\$ (2,486,419)	\$ 3,542	\$ (15,197)		\$ 29	\$ (2,501,616)
Explanation of Adjustments											

Explanation of Adjustments

Explanation of Adjustments
 A N/A
 A N/A
B. The risk adjustment payable as of March 31, 2019 was adjusted based on estimated state risk transfer factors by risk pool utilizing paid claims through December 31, 2018. The risk adjustment payable as of December 31, 2018
 utilized paid claims through October 31, 2018. The risk adjustment to the December payable balance reflects the impact of the additional two months of paid claim information on the expected payable at the legal entity, state and market level.
C. Actual reinsurance receipts exceeded anticipated results due to a higher final coinsurance rate.
D. N/A
F. N/A
F. N/A
G. N/A
I. N/A
J. N/A
J. N/A

(4) The Partnership does not have any risk corridor receivables and payables to present in the table below.

	Accr	ued Du	ring th	e Prior	Received or Paid as of			as of	Differences			Adjustments					Unsettled Balances as of the Reporting Date				
	Year Befo	on Bus	iness \ ember	ness Written ember 31 of		mber 31	Vritten Before 31 of the Prior /ear		Acc Lo Payr	r Year crued ess ments I 1–3)	Acc L Pay	r Year crued ess ments I 2–4)	To Prior Year Balances		ear Yea			Cumula Balance Prior Ye (Col 1–3	from ears	Balan Prior	ulative ce from Years 2–4+8)
		1		2		3		4		5		6		7	;	8		9			10
Risk Corridors Program Year:	Rece	ivable	(Pay	/able)	Rece	eivable	(Pa	yable)	Rece	ivable	(Pa	yable)	Rece	ivable	(Pay	able)	Ref	Receiva	able	(Pay	/able)
a. 2014																					
 Accrued retrospective premium Reserve for rate credits or policy experience rating refunds 	\$	-	\$	-	\$	-	\$	-	\$	-	\$	-	\$	-	\$	-	A B	\$	-	\$	-
b. 2015																					
 Accrued retrospective premium Reserve for rate credits or policy experience rating refunds 		-		-		-		-		-		-		-		-	C D		-		-
c. 2016																					
 Accrued retrospective premium Reserve for rate credits or policy experience rating refunds 		-		-		-		-		-		-		-		-	E F		-		-
d. Total for Risk Corridors	\$	-	\$	-	\$	-	\$	-	\$	-	\$	-	\$	-	\$	-	• •	\$		\$	
	Ψ		Ŷ		¥		Ψ		Ŷ		¥		Ŷ		Ψ			Ÿ		¥	

Explanation of Adjustments



(5) The following table discloses ACA risk corridor receivable balances by risk corridor program year.

		1		2		3		4	5		6
Risk Corridors Program Year:	to be Fil Amount	ed Amount ed or Final Filed with CMS	Amo Impa	-Accrued ounts for irment or r Reasons	Am	ounts received from CMS	(G	sset Balance cross of Non- admissions) (1-2-3)	 n-admitted Amount	Net A	Admitted Asset (4-5)
a. 2014	\$	-	\$	-	\$	-	\$	-	\$ -	\$	-
b. 2015		13,606		13,606		-		-	-		-
c. 2016		-		-		-		-	-		-
d. Total (a+b+c)	\$	13,606	\$	13,606	\$	-	\$	-	\$ -	\$	-

25. CHANGE IN INCURRED CLAIMS AND CLAIMS ADJUSTMENT EXPENSES

A. Changes in estimates related to the prior year incurred claims are included in total hospital and medical expenses in the current year in the statutory basis statements of operations. The following tables disclose paid claims, incurred claims, and the balance in claims unpaid, accrued medical incentive pool and bonus amounts, aggregate health claim reserves, health care receivables and reinsurance recoverables at March 31, 2019 and December 31, 2018:

	March 31, 2019						
		Current Year Incurred Claims		Prior Years Incurred Claims		Total	
Beginning of year claim reserve Paid claims—net of health care receivables	\$	-	\$	(17,187,162)	\$	(17,187,162)	
and reinsurance recoveries collected End of year claim reserve		21,766,221 13,752,085		12,421,862 2,150,980		34,188,083 15,903,065	
Incurred claims excluding the change in health care receivables and reinsurance recoverables as presented below		35,518,306		(2,614,320)		32,903,986	
Beginning of year health care receivables and reinsurance recoverables End of year health care receivables		-		4,427,317		4,427,317	
and reinsurance recoverables		(3,167,498)	_	(1,744,531)		(4,912,029)	
Total incurred claims	\$	32,350,808	\$	68,466	\$	32,419,274	

	December 31, 2018							
		Current Year Incurred Claims		Prior Years Incurred Claims		Total		
Beginning of year claim reserve Paid claims—net of health care receivables	\$	-	\$	(11,409,189)	\$	(11,409,189)		
and reinsurance recoveries collected		116,847,161		6,543,101		123,390,262		
End of year claim reserve		16,991,733		195,429		17,187,162		
Incurred claims excluding the change in health care receivables and reinsurance recoverables as presented below		133,838,894		(4,670,659)		129,168,235		
Beginning of year health care receivables and reinsurance recoverables End of year health care receivables		-		3,549,347		3,549,347		
and reinsurance recoverables	_	(4,404,214)		(23,103)		(4,427,317)		
Total incurred claims	\$	129,434,680	\$	(1,144,415)	\$	128,290,265		

The liability for claims unpaid, accrued medical incentive pool and bonus amounts, and aggregate health claim reserves, net of health care receivables and reinsurance recoverables as of December 31, 2018 was \$12,759,845. As of March 31, 2019, \$12,421,862 has been paid for incurred claims attributable to insured events of prior years. Reserves remaining for prior years, net of healthcare receivables and reinsurance recoverables are now \$406,449, as a result of re-estimation of unpaid claims. Therefore, there has been \$68,466 unfavorable prior year development since December 31, 2018 to March 31, 2019. The primary drivers consist of unfavorable development of \$982,057 in retroactivity for inpatient, outpatient, physician, and pharmacy claims, offset by a favorable development as a result of a change in the provision for adverse deviations in experience of \$725,776, favorable development of \$164,015 in pharmacy rebates and favorable development of \$17,548 in provider settlement activity. At December 31, 2018, the Partnership recorded \$1,144,415 of favorable development. The primary drivers consist of favorable development as a result of a change in the provision of adverse deviations in experience of \$776,196, and favorable development of \$483,939 in retroactivity for inpatient, outpatient, physician, and pharmacy claims, offset by \$103,058 in unfavorable provider settlement activity. Original estimates are increased or decreased, as additional information becomes known regarding individual claims, which could have an impact to the accruals for medical loss ratio rebates and retrospectively rated contracts. As a result of the prior year effects, on a regular basis, the Partnership adjusts revenue and the corresponding liability and/or receivable related to retrospectively rated policies and the impact of the change is included as a component of change in unearned premium reserves and reserve for rate credits in the statutory basis statements of operations.

The Partnership incurred claims adjustment expenses ("CAE") of \$1,600,650 and \$6,069,564 for the three months ended March 31, 2019 and the year ended December 31, 2018, respectively. These costs are included in the management service fees paid by the Partnership to UHS. The following table discloses paid CAE, incurred CAE, and the balance in unpaid CAE reserve for the three months ended March 31, 2019 and the year ended December 31, 2018:

	Ma	arch 31, 2019	Dece	ember 31, 2018
Total claims adjustment expenses Less: current year unpaid claims adjustment expenses	\$	1,600,650 (87,809)	\$	6,069,564 (81,059)
Add: prior year unpaid claims adjustment expenses		81,059		71,695
Total claims adjustment expenses paid	\$	1,593,900	\$	6,060,200
P The Deuter archive did not used a survey invition at the survey in the		the set of a second second	4	

B. The Partnership did not make any significant changes in methodologies and assumptions used in the calculation of the liability for claims unpaid and unpaid CAE in 2019.

26. INTERCOMPANY POOLING ARRANGEMENTS

A-G. No significant change.

27. STRUCTURED SETTLEMENTS

A–B. No significant change.

28. HEALTH CARE RECEIVABLES

A-B. No significant change.

29. PARTICIPATING POLICIES

No significant change.

30. PREMIUM DEFICIENCY RESERVES

The Partnership has not recorded any premium deficiency reserves as of March 31, 2019 and December 31, 2018. The analysis of premium deficiency reserves was completed as of March 31, 2019 and December 31, 2018. The Partnership did consider anticipated investment income when calculating the premium deficiency reserves.

The following table summarizes the Partnership's premium deficiency reserves as of March 31, 2019 and December 31, 2018:

	March 31	, 2019
1. Liability carried for premium deficiency reserves	\$	-
2. Date of the most recent evaluation of this liability	03/31/	2019
3. Was anticipated investment income utilized in this calculation?	Yes X	No
	December	31, 2018
1. Liability carried for premium deficiency reserves	\$	-
2. Date of the most recent evaluation of this liability	12/31/	2018
3. Was anticipated investment income utilized in this calculation?	Yes X	No

31. ANTICIPATED SALVAGE AND SUBROGATION

No significant change.

GENERAL INTERROGATORIES

PART 1 - COMMON INTERROGATORIES

GENERAL

1.1	Did the reporting entity experience any material transactions requiring the filing of Disclosure of Material Transactions with the State of Domicile, as required by the Model Act?	Yes [] No [X]
1.2	If yes, has the report been filed with the domiciliary state?	Yes [] No []
2.1	Has any change been made during the year of this statement in the charter, by-laws, articles of incorporation, or deed of settlement of the reporting entity?	Yes [] No [X]
2.2	If yes, date of change:	
3.1	Is the reporting entity a member of an Insurance Holding Company System consisting of two or more affiliated persons, one or more of which is an insurer?	Yes [X] No []
3.2	Have there been any substantial changes in the organizational chart since the prior quarter end?	Yes [X] No []
3.3	If the response to 3.2 is yes, provide a brief description of those changes. February 1, 2019:	
	Handles Merger Sub, Inc., a Delaware corporation, merged with and into HealthMarkets, Inc., a Delaware corporation, with HealthMarkets, Inc. being the surviving entity in the merger. As a result of the merger, HealthMarkets, Inc. became a wholly owned subsidiary of Golden Rule Financial Corporation, a Delaware corporation.	
	HealthMarkets, Inc. owns 100% of the equity interests in HealthMarkets NewCo, Inc., a Delaware corporation, which owns 100% of the membership interests in HMI NewCo, LLC, a Delaware limited liability company.	
	 HealthMarkets, Inc. is the sole member of HealthMarkets, LLC, a Delaware limited liability company. HealthMarkets, LLC owns 100% of the membership interests/equity interests in: Grapevine Finance LLC, a Delaware limited liability company Mid-West National Life Insurance Company of Tennessee, a Texas corporation and insurance company United Group Reinsurance, Inc., a Turks & Caicos corporation UICI Funding Corp. 2, a Delaware corporation United Management Services, Inc., a New York corporation HealthMarkets Group, Inc., a Delaware corporation, which owns 100% of the equity interests in: o HealthMarkets Services, Inc., a Delaware corporation o The Chesapeake Life Insurance Company, an Oklahoma corporation and insurance company o HealthMarkets Insurance Solutions, Inc., a Delaware corporation, which owns 100% of the equity interests in: a Delaware, a Delaware corporation The Chesapeake Life Insurance Company, an Oklahoma corporation and insurance company b HealthMarkets Insurance Solutions, Inc., a Delaware corporation c HealthMarkets Insurance Solutions, Inc., a Delaware corporation b HealthMarkets Insurance Solutions, Inc., a Delaware corporation c HealthMarkets Insurance Solutions, Inc., a Delaware corporation c HealthMarkets Insurance Solutions, Inc., a Delaware corporation c HealthMarkets Insurance Solutions, Inc., a Delaware corporation 	
	HealthMarkets, LLC owns an 80% membership interest in Benefit Administration for the Self Employed, L.L.C., an lowa limited liability company. The remaining 20% is owned by an individual manager of the entity.	
3.4	Is the reporting entity publicly traded or a member of a publicly traded group?	Yes [X] No []
3.5	If the response to 3.4 is yes, provide the CIK (Central Index Key) code issued by the SEC for the entity/group.	0000731766
4.1	Has the reporting entity been a party to a merger or consolidation during the period covered by this statement? If yes, complete and file the merger history data file with the NAIC for the annual filing corresponding to this period.	Yes [] No [X]
4.2	If yes, provide the name of the entity, NAIC Company Code, and state of domicile (use two letter state abbreviation) for any entity that has ceased to exist as a result of the merger or consolidation.	
	1 2 3 Name of Entity NAIC Company Code State of Domicile	
5.] No [X] N/A []
5.	Name of Entity NAIC Company Code State of Domicile If the reporting entity is subject to a management agreement, including third-party administrator(s), managing general agent(s), attorney- in-fact, or similar agreement, have there been any significant changes regarding the terms of the agreement or principals involved?] No [X] N/A [] 12/31/2017
	Name of Entity NAIC Company Code State of Domicile If the reporting entity is subject to a management agreement, including third-party administrator(s), managing general agent(s), attorney- in-fact, or similar agreement, have there been any significant changes regarding the terms of the agreement or principals involved?	12/31/2017
6.1	Name of Entity NAIC Company Code State of Domicile If the reporting entity is subject to a management agreement, including third-party administrator(s), managing general agent(s), attorney- in-fact, or similar agreement, have there been any significant changes regarding the terms of the agreement or principals involved?	12/31/2017
6.1 6.2	Name of Entity NAIC Company Code State of Domicile If the reporting entity is subject to a management agreement, including third-party administrator(s), managing general agent(s), attorney- in-fact, or similar agreement, have there been any significant changes regarding the terms of the agreement or principals involved? Yes [If yes, attach an explanation. Yes State as of what date the latest financial examination of the reporting entity was made or is being made.	12/31/2017 12/31/2012 03/07/2014
6.16.26.36.4	Name of Entity NAIC Company Code State of Domicile If the reporting entity is subject to a management agreement, including third-party administrator(s), managing general agent(s), attorney- in-fact, or similar agreement, have there been any significant changes regarding the terms of the agreement or principals involved? Yes [If yes, attach an explanation. Yes [State as of what date the latest financial examination of the reporting entity was made or is being made.	12/31/2017 12/31/2012 03/07/2014] No [] N/A [X]
6.16.26.36.46.5	Name of Entity NAIC Company Code State of Domicile If the reporting entity is subject to a management agreement, including third-party administrator(s), managing general agent(s), attorney- in-fact, or similar agreement, have there been any significant changes regarding the terms of the agreement or principals involved? Yes [If yes, attach an explanation. State as of what date the latest financial examination of the reporting entity was made or is being made.	12/31/2017 12/31/2012 03/07/2014] No [] N/A [X]
 6.1 6.2 6.3 6.4 6.5 6.6 	Name of Entity NAIC Company Code State of Domicile If the reporting entity is subject to a management agreement, including third-party administrator(s), managing general agent(s), attorney- in-fact, or similar agreement, have there been any significant changes regarding the terms of the agreement or principals involved? Yes [If yes, attach an explanation. State as of what date the latest financial examination of the reporting entity was made or is being made.	12/31/2017 12/31/2012 03/07/2014] No [] N/A [X]] No [] N/A [X]
 6.1 6.2 6.3 6.4 6.5 6.6 7.1 	Name of Entity NAIC Company Code State of Domicile If the reporting entity is subject to a management agreement, including third-party administrator(s), managing general agent(s), attorney- in-fact, or similar agreement, have there been any significant changes regarding the terms of the agreement or principals involved? Yes [If yes, attach an explanation. Yes [State as of what date the latest financial examination of the reporting entity was made or is being made.	12/31/2017 12/31/2012 03/07/2014] No [] N/A [X]] No [] N/A [X] Yes [] No [X]
 6.1 6.2 6.3 6.4 6.5 6.6 7.1 7.2 	Name of Entity NAIC Company Code State of Domicile If the reporting entity is subject to a management agreement, including third-party administrator(s), managing general agent(s), attorney- in-fact, or similar agreement, have there been any significant changes regarding the terms of the agreement or principals involved?	12/31/2017 12/31/2012 03/07/2014] No [] N/A [X]] No [] N/A [X] Yes [] No [X]
 6.1 6.2 6.3 6.4 6.5 6.6 7.1 7.2 8.1 	Name of Entity NAIC Company Code State of Domicile If the reporting entity is subject to a management agreement, including third-party administrator(s), managing general agent(s), attorney- in-fact, or similar agreement, have there been any significant changes regarding the terms of the agreement or principals involved? Yes [If yes, attach an explanation. State as of what date the latest financial examination of the reporting entity was made or is being made.	12/31/2017 12/31/2012 03/07/2014 03/07/2014 No [] N/A [X] No [] N/A [X] Yes [] No [X] Yes [] No [X]

8.4 If response to 8.3 is yes, please provide below the names and location (city and state of the main office) of any affiliates regulated by a federal regulatory services agency [i.e. the Federal Reserve Board (FRB), the Office of the Comptroller of the Currency (OCC), the Federal Deposit Insurance Corporation (FDIC) and the Securities Exchange Commission (SEC)] and identify the affiliate's primary federal regulator.

1	2	3	4	5	6
Affiliate Name	Location (City, State)	FRB	OCC	FDIC	SEC
Optum Bank, Inc.	Salt Lake City, UT	N0	NO	YES	NO
					1

GENERAL INTERROGATORIES

9.1 9.11	 Are the senior officers (principal executive officer, principal financial officer, principal accounting officer or controller, or persons performing similar functions) of the reporting entity subject to a code of ethics, which includes the following standards? (a) Honest and ethical conduct, including the ethical handling of actual or apparent conflicts of interest between personal and professional relationships; (b) Full, fair, accurate, timely and understandable disclosure in the periodic reports required to be filed by the reporting entity; (c) Compliance with applicable governmental laws, rules and regulations; (d) The prompt internal reporting of violations to an appropriate person or persons identified in the code; and (e) Accountability for adherence to the code. If the response to 9.1 is No, please explain: 	Yes [X] N	No []	
9.2 9.21	Has the code of ethics for senior managers been amended? If the response to 9.2 is Yes, provide information related to amendment(s).	Yes [] N	No [X]	
9.3 9.31	Have any provisions of the code of ethics been waived for any of the specified officers? If the response to 9.3 is Yes, provide the nature of any waiver(s).	Yes [] N	No [X]	
	FINANCIAL				
10.1 10.2	Does the reporting entity report any amounts due from parent, subsidiaries or affiliates on Page 2 of this statement?] N	No [X])

INVESTMENT

11.1 11.2	Were any of the stocks, bonds, or other assets of the reporting entity loaned, placed under option agreement, or ot use by another person? (Exclude securities under securities lending agreements.)			Yes [] No [
12.	Amount of real estate and mortgages held in other invested assets in Schedule BA:				
13.	Amount of real estate and mortgages held in short-term investments:				
14.1 14.2	If yes, please complete the following:			Yes [] NO [Y]
14.2	ii yes, please complete the following.	1		2	
		Prior Year-End Book/Adjusted Carrying Value		Current Qua Book/Adjust Carrying Va	ted
	Bonds	_\$	0	Carrying Va \$	0
	Preferred Stock			\$	
	Common Stock			\$	0
	Short-Term Investments			\$	
	Mortgage Loans on Real Estate			\$	
	All Other			\$	0
14.27	Total Investment in Parent, Subsidiaries and Affiliates (Subtotal Lines 14.21 to 14.26)	.\$	0	\$	
14.28	Total Investment in Parent included in Lines 14.21 to 14.26 above	_\$	0	\$	0
15.1	Has the reporting entity entered into any hedging transactions reported on Schedule DB?			Yes [] No [X]
15.2	If yes, has a comprehensive description of the hedging program been made available to the domiciliary state? If no, attach a description with this statement.			Yes [] NO [1
16.	For the reporting entity's security lending program, state the amount of the following as of the current statement da				
	16.1 Total fair value of reinvested collateral assets reported on Schedule DL, Parts 1 and 2		\$		0
	16.2 Total book adjusted/carrying value of reinvested collateral assets reported on Schedule DL, F	Parts 1 and 2	\$		0
	16.3 Total payable for securities lending reported on the liability page.		\$		0

GENERAL INTERROGATORIES

Excluding items in Schedule E - Part 3 - Special Deposits, real estate, mortgage loans and investments held physically in the reporting entity's offices, vaults or safety deposit boxes, were all stocks, bonds and other securities, owned throughout the current year held pursuant to a custodial agreement with a qualified bank or trust company in accordance with Section 1, III - General Examination Considerations, F. 17. Outsourcing of Critical Functions, Custodial or Safekeeping Agreements of the NAIC Financial Condition Examiners Handbook? For all agreements that comply with the requirements of the NAIC Financial Condition Examiners Handbook, complete the following: 17.1

Yes [X] No []

] No [X]

Yes [

o 1, f		
1		2
Name of Custodian(s)	Custodian Address
Bank of New York Mellon		Global Liquidity Services, 1 Wall St, 14th Floor, New York NY 10286 .
Northern Trust		50 S. LaSalle, Chicago, IL 60675
For all agreements that do not comply with the r location and a complete explanation:	equirements of the NAIC	Financial Condition Examiners Handbook, provide the name,
1	2	2

Location(s) Name(s) Complete Explanation(s)

Have there been any changes, including name changes, in the custodian(s) identified in 17.1 during the current guarter? 17.3 If yes, give full information relating thereto: 17.4

17

1	2	3	4
Old Custodian	New Custodian	Date of Change	Reason

Investment management – Identify all investment advisors, investment managers, broker/dealers, including individuals that have the authority to make investment decisions on behalf of the reporting entity. For assets that are managed internally by employees of the reporting entity, note as such. ["...that have access to the investment accounts"; "...handle securities"] 17.5

1	2
Name of Firm or Individual	Affiliation
Internally Managed	I
BNY Mellon Asset Management North America	U
Ů	

17.5097 For those firms/individuals listed in the table for Question 17.5, do any firms/individuals unaffiliated with the reporting entity (i.e. Yes [X] No [] designated with a "U") manage more than 10% of the reporting entity's assets?

17.5098 For firms/individuals unaffiliated with the reporting entity (i.e. designated with a "U") listed in the table for Question 17.5, does the total assets under management aggregate to more than 50% of the reporting entity's assets?..... Yes [X] No []

17.6 For those firms or individuals listed in the table for 17.5 with an affiliation code of "A" (affiliated) or "U" (unaffiliated), provide the information for the

1	2	3	4	5 Investment Management
Central Registration				Agreement
Depository Number	Name of Firm or Individual	Legal Entity Identifier (LEI)	Registered With	(IMA) Filed
105764	BNY Mellon Asset Management North America	ME7YUCK4NF1W8VM8SP25	SEC	NO
, , ,	GI securities, the reporting entity is certifying the following e	•	-	
, , ,	GI securities, the reporting entity is certifying the following e n necessary to permit a full credit analysis of the security do	•	-	
security is not				
-	is an actual expectation of ultimate payment of all contracte			
	ity self-designated 5GI securities?			Yes [] No [
By solf designating E	LGI securities, the reporting entity is certifying the following	elements of each solf designated PL	Gl socurity:	
, , ,	as purchased prior to January 1, 2018.	elements of each sen-designated FL	or security.	
,	entity is holding capital commensurate with the NAIC Design	nation reported for the security		

c. The NAIC Designation was derived from the credit rating assigned by an NAIC CRP in its legal capacity as a NRSRO which is shown

on a current private letter rating held by the insurer and available for examination by state insurance regulators. d. The reporting entity is not permitted to share this credit rating of the PL security with the SVO.

Has the reporting entity self-designated PLGI securities? Yes [] No [X]

GENERAL INTERROGATORIES

PART 2 - HEALTH

1. Operating Percentages:

	1.1 A&H loss percent	
	1.2 A&H cost containment percent	2.0 %
	1.3 A&H expense percent excluding cost containment expenses	
2.1	Do you act as a custodian for health savings accounts?	Yes [] No [X]
2.2	If yes, please provide the amount of custodial funds held as of the reporting date	0
2.3	Do you act as an administrator for health savings accounts?	Yes [] No [X]
2.4	If yes, please provide the balance of the funds administered as of the reporting date	0
3.	Is the reporting entity licensed or chartered, registered, qualified, eligible or writing business in at least two states?	Yes [X] No []
3.1	If no, does the reporting entity assume reinsurance business that covers risks residing in at least one state other than the state of domicile of the reporting entity?	Yes [] No []

SCHEDULE S - CEDED REINSURANCE

Showing All New Reinsurance Treaties - Current Year to Date

	-	-	Showing All New Relinsura	nce meaties	- Current rear to Date			
1	2	3	Showing All New Reinsural	5	6	7	8	9
NAIC Company Code	ID Number	Effective Date	Name of Reinsurer	Domiciliary Jurisdiction	Type of Reinsurance Ceded	Type of Reinsurer	Certified Reinsurer Rating (1 through 6)	Effective Date of Certified Reinsurer Rating
· · · · · · · · · · · · · · · · · · ·	•••••							
· · · · · · · · · · · · · · · · · · ·								
· · · · · · · · · · · · · · · · · · ·	•							
	•							
·····								
· · · · · · · · · · · · · · · · · · ·								
· · · · · · · · · · · · · · · · · · ·	• • • • • • • • • • • • • • • • • • • •							
	•		-					
			· · · · · · · · · · · · · · · · · · ·					
·····								
· · · · · · · · · · · · · · · · · · ·	• • • • • • • • • • • • • • • • • • • •		· · · · · · · · · · · · · · · · · · ·					
· · · · · · · · · · · · · · · · · · ·								
	•••••							
·								
	•••••							
·								
				ļ				
		+						
		+						
		+						

SCHEDULE T - PREMIUMS AND OTHER CONSIDERATIONS

Current Year to Date - Allocated by States and Territories

		1	1 Direct Business Only								
				2	3	4	5	6	7	8	9
							Federal Employees	Life and			
			Active	Accident and			Health Benefits	Annuity Premiums &	Property/	Total	Description
	States, etc.		Status (a)	Health Premiums	Medicare Title XVIII	Medicaid Title XIX	Program Premiums	Other Considerations	Casualty Premiums	Columns 2 Through 7	Deposit-Type Contracts
1.		AL	N		.0	0	0	0	0	0	
2.	Alaska	AK .	N	0	0	0	0	0	0	0	0
3.	Arizona	AZ .	N	0	0	0	0	0	0	0	0
4.	-	AR .	N	0	0	0	0	0	0	0	0
5.		CA .	N	0	0	0	0	0	0	0	0
6.		CO	NNN	0 0	0 0	0 0	0	0	0	0	0
7. 8.		CT DE	NNNNN	0	0	0	0	0	0	0	
9.	District of Columbia		NN.	0	0	0	0	0	0	0	0
10.		FL	N	0	0	0	0	0	0	0	0
11.		GA	N	0	0	0	0	0	0	0	0
12.	Hawaii	HI .	N	0	0	0	0	0	0	0	0
13.		ID .	N	0	0	0	0	0	0	0	0
14.	Illinois	IL -	N	0	0	0	0	0	0	0	0
15.		IN .	L N	0 0	0	0	0	0	0 0	0	0
16. 17.		IA KS	NNNNN	0	0 0	0		0	0		0
17.	-	KS KY	ıv I	40,810,509	1,451,851				0 0		
19.	-	LA .	N				0	0			0
20.		ME .	N			Ö	0	0	0	0	0
21.		MD .	N	0	0	0	0	0	0	0	0
22.	Massachusetts	MA	N	۵	0	0	0	0	0	۵	0
23.	-	MI	N	0	0	0	0	0	0	0	0
24.		MN .	N	0	0	0	0	0	0	0	0
25. 26.		MS .	N N	0	0	0	0	0	0	0	0
20. 27.	-	MO MT	NN	0	<u>u</u> 0	0		0	0		0
28.	-	NE .	NNNNN	0 0	<u>0</u> 0	0	0	0		0	0
29.		NV	N	0	0	0	0	0	0	0	0
30.	New Hampshire		N			0	0	0	0	0	0
31.	New Jersey I		N	0	0	0	0	0	0	0	0
32.	New Mexico I	NM .	N	0	0	0	0	0	0	0	0
33.		NY	N	0	0	0	0	0	0	0	0
34.	North Carolina		N	0	0	0	0	0	0	0	0
35.		ND .	N	0 0	0	0	0	0	0	0	0
36. 37.		OH .	N N	0		0		0	0	0	0
38.	â	OK OR	NN	0		0	0	0	0	0	0
39.	Pennsylvania		N	0	0	0	0	0	0	0	0
40.	Rhode Island		N	0	0		0	0	0	0	0
41.	South Carolina		N	0	0	0	0	0	0	0	0
42.	South Dakota	SD .	N	0	0	0	0	0	0	0	0
43.	Tennessee		N	0	0	0	0	0	0	0	0
44.		TX .	N	0	0	0	0	0	0	0	0
45.	Utah		N	0	0	0	0	0	0	0	0
46. 47	Vermont	•••	N N	0 0	0 0	0 0	0 0	0	0	0	0
47. 48.	Virginia Washington		NI	0	0 0	0 0	0 0	0 0	0 0	0 0	0
40. 49.	West Virginia		NNNNN	0	0	U	U 0	0	0	0	
50.	Wisconsin		N	0	0	0	0	0	0	0	0
51.	Wyoming		N	0		0	0	0	0	0	0
52.	American Samoa	-	N	0	0	0	0	0	0	0	0
53.	Guam		N	0	0	0	0	0	0	0	0
54.	Puerto Rico		N	0	0	0	0	0	0	0	0
55.	U.S. Virgin Islands V	VI	N	0	0	0	0	0	0	0	0
56.	Northern Mariana Islands	MP .	N	0	0	0	0	0	0	0	0
57.	Canada		N.		0	0	0	0	0	0	0
58.	Aggregate Other										
50	Aliens		XXX	0	0	0	0	0	0		0
59. 60.	Subtotal Reporting Entity Contributions for Emp		XXX	40,810,509	1,451,851	0	0	Q	0	42,262,360	0
	Benefit Plans		XXX	0	0	0	0	0	0	0	0
61.	Totals (Direct Busines		XXX	40,810,509	1,451,851	0	0	0	0	42,262,360	0
58001.	DETAILS OF WRITE-										
58002.			XXX								
58003.			XXX								
58998.	Summary of remaining write-ins for Line 58 fro	om 🛛	~~~	0	0	0	0	0	0	0	0
58999.	overflow page Totals (Lines 58001 th 58003 plus 58998)(Lin	rough	XXX			0	0	0	0	0	0
	above) e Status Counts: censed or Chartered - L		XXX	0	0	0	0 2 R - Regis	0 stered - Non-don	0	0	0

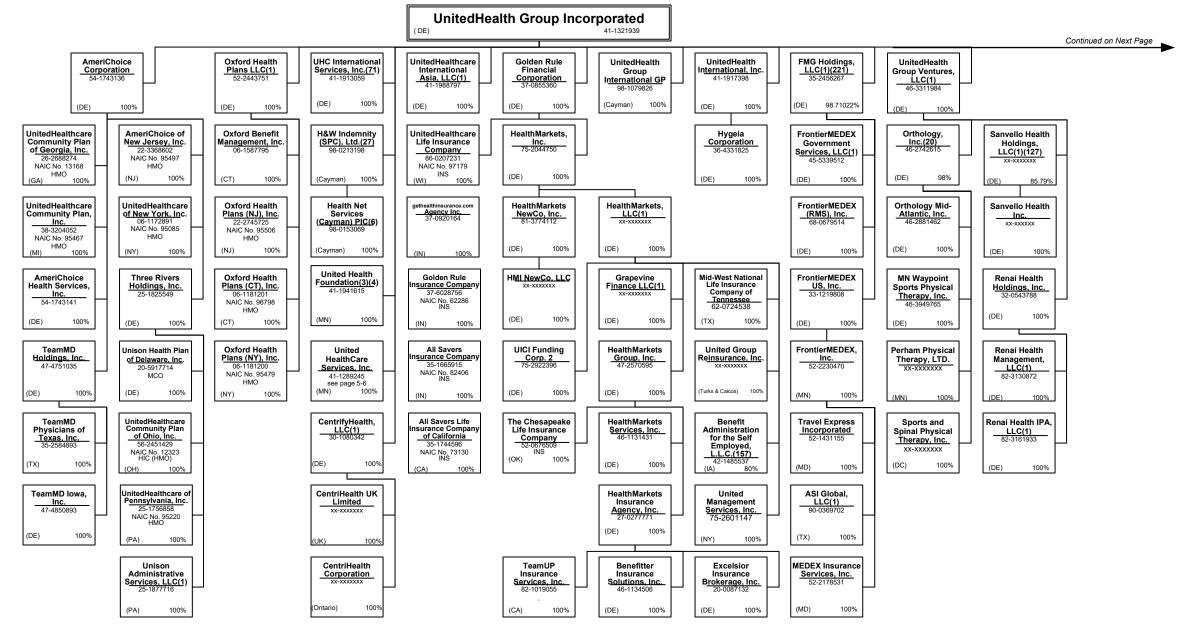
L - Licensed or Chartered - Licensed Insurance carrier or domiciled RRG... R - Registered - Non-domiciled RRGs... Q - Qualified - Qualified or accredited reinsurer_____0

Premiums allocated by state based upon Geographic Market.

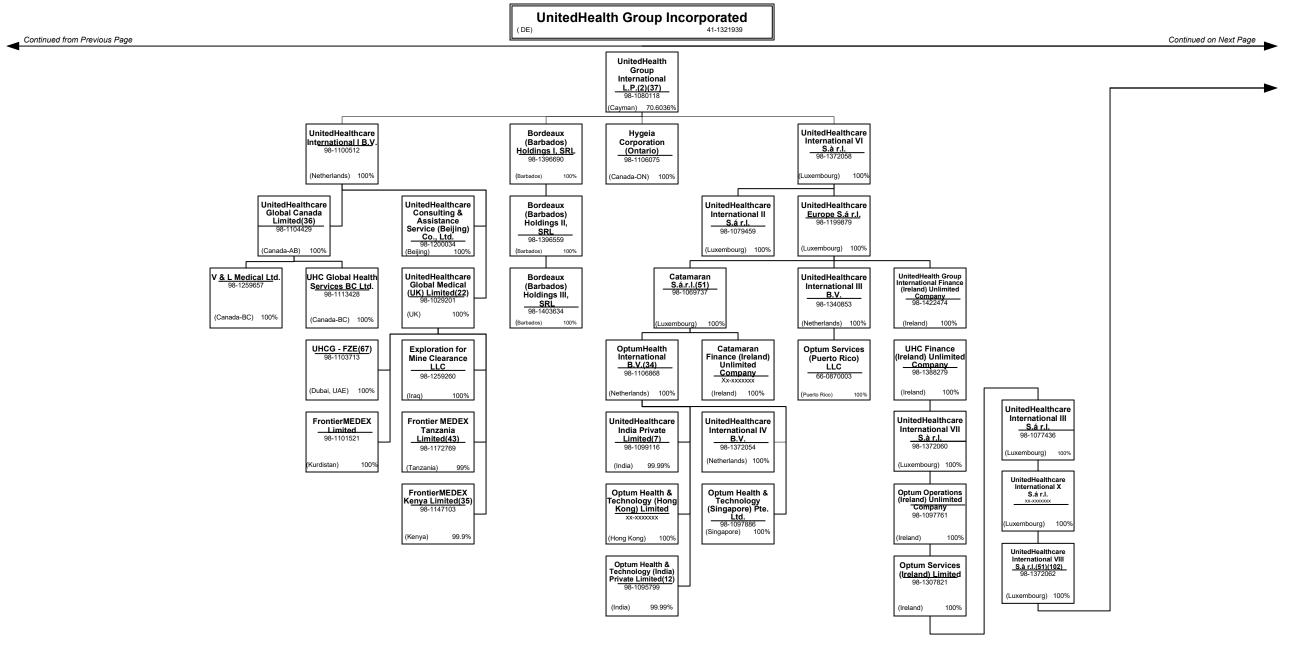
0

.55

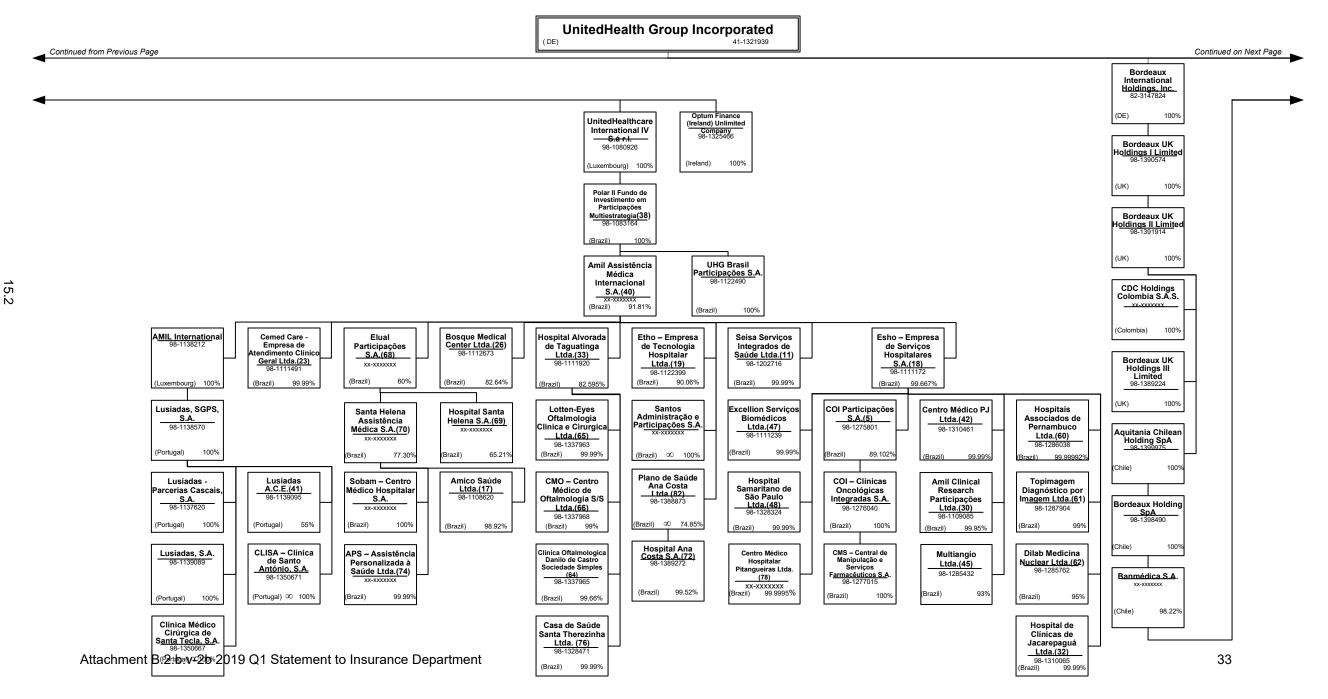
PART 1 - ORGANIZATIONAL CHART

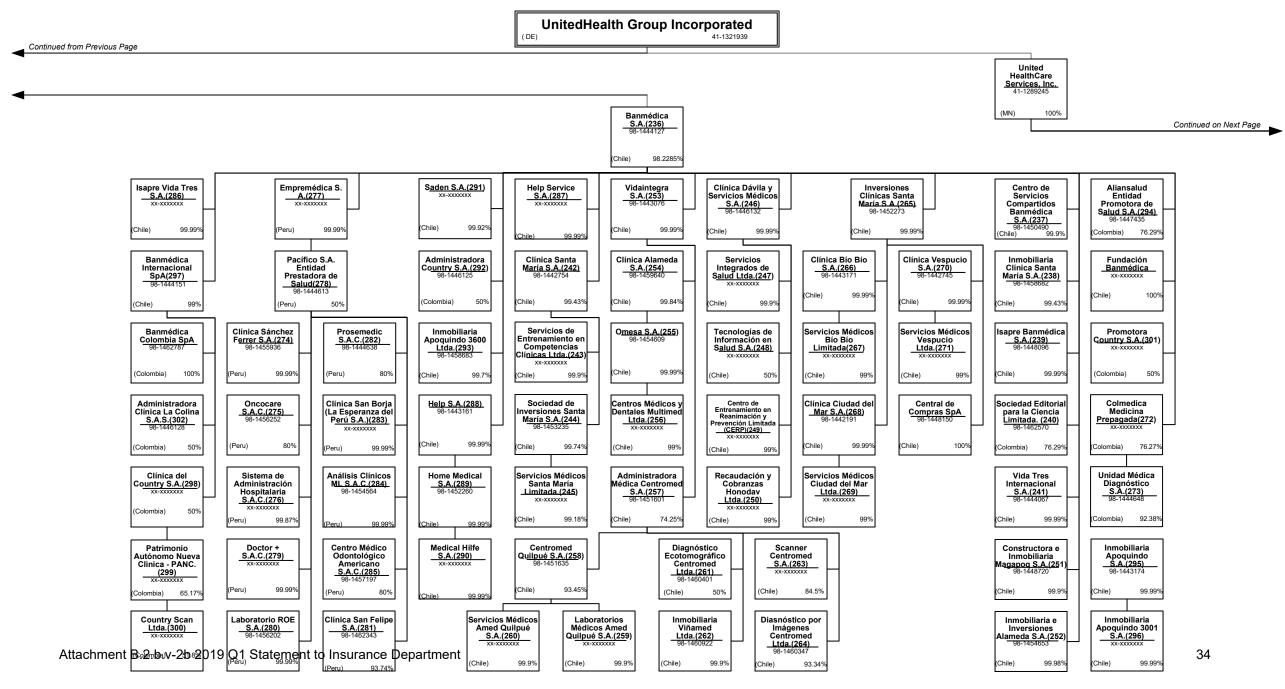



PART 1 - ORGANIZATIONAL CHART

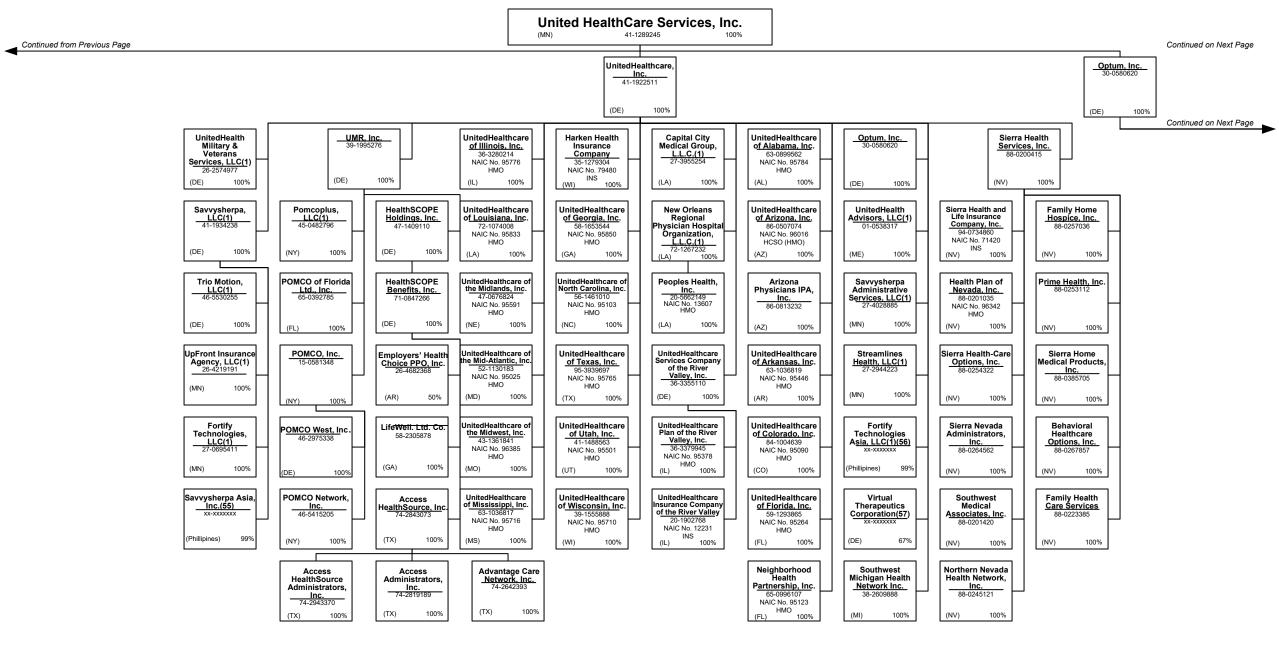


<u>5</u>

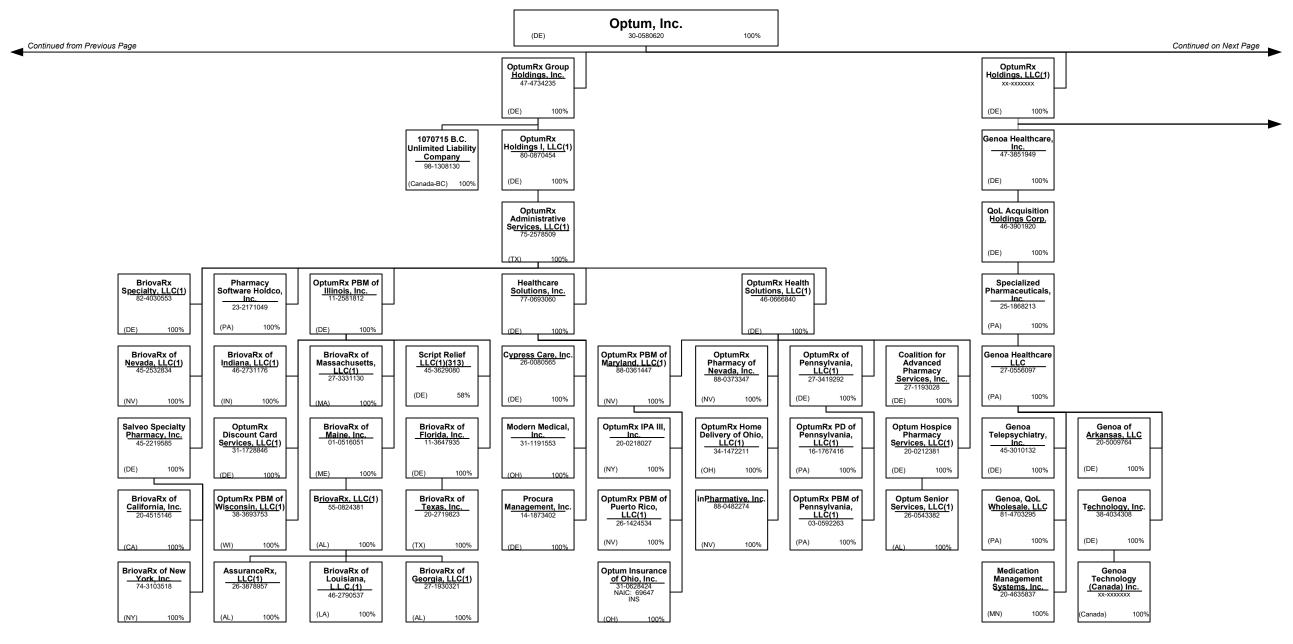




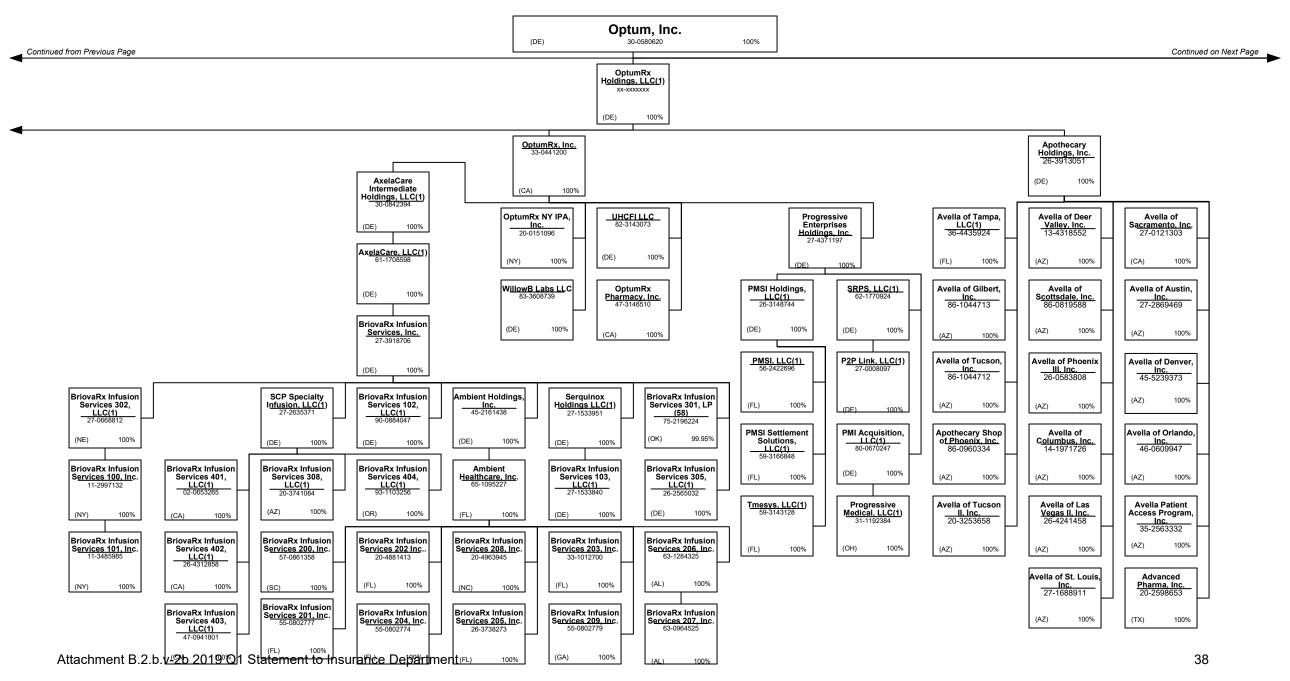




PART 1 - ORGANIZATIONAL CHART

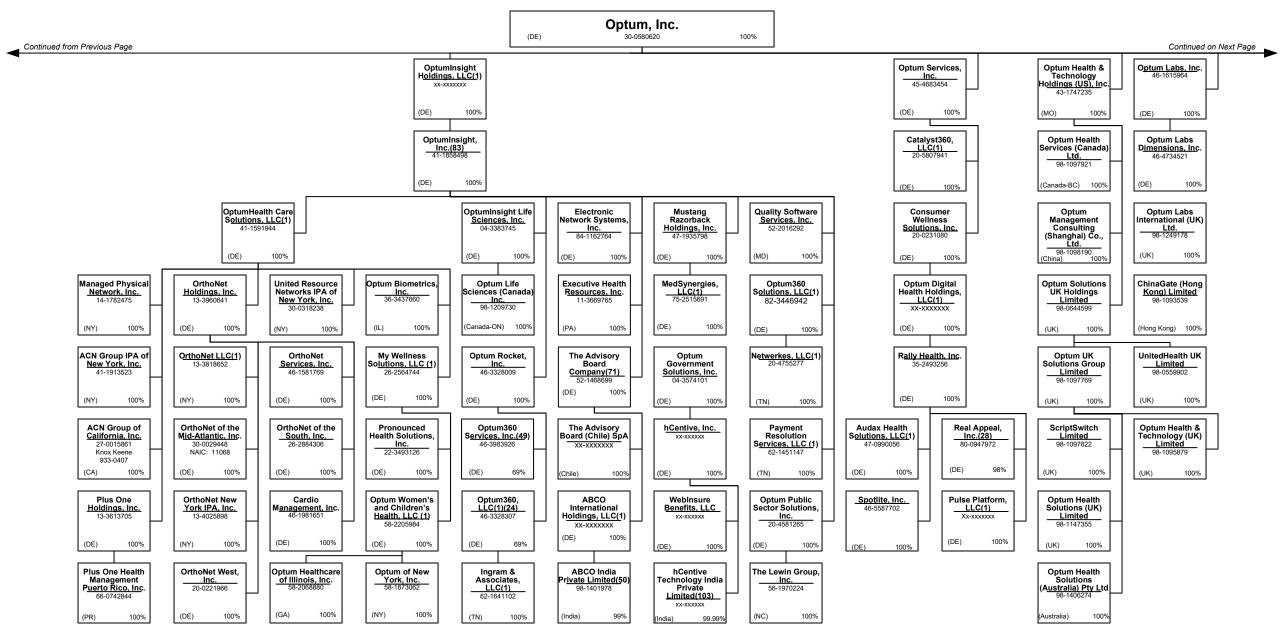


PART 1 - ORGANIZATIONAL CHART

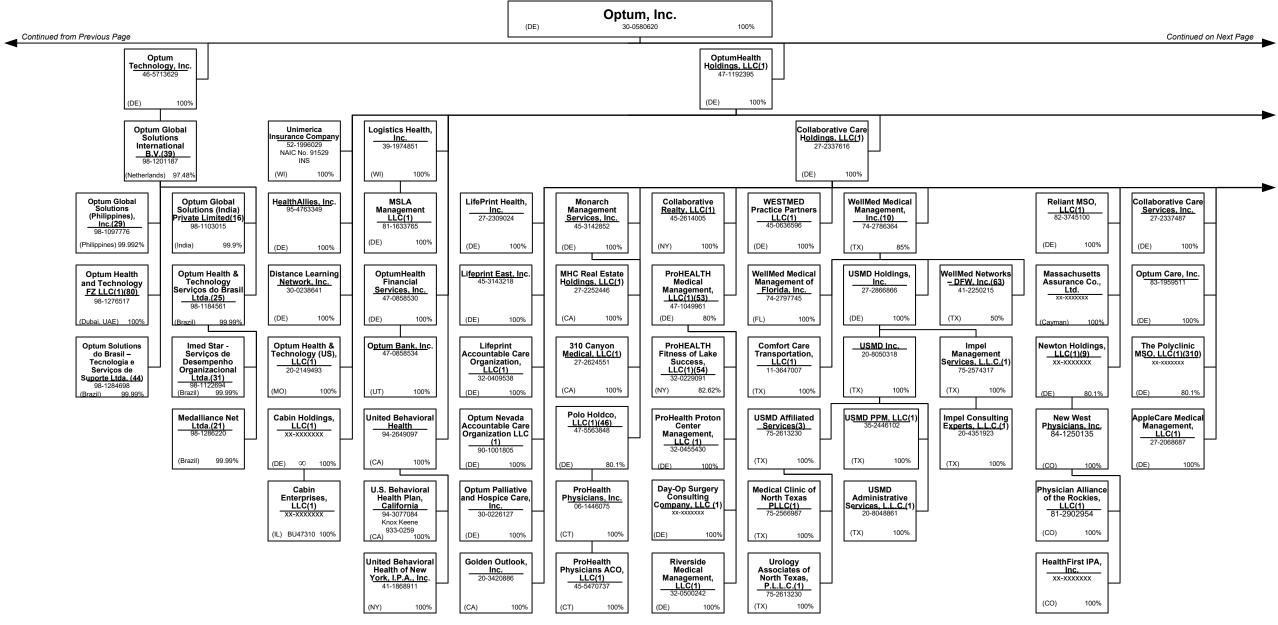


15.7

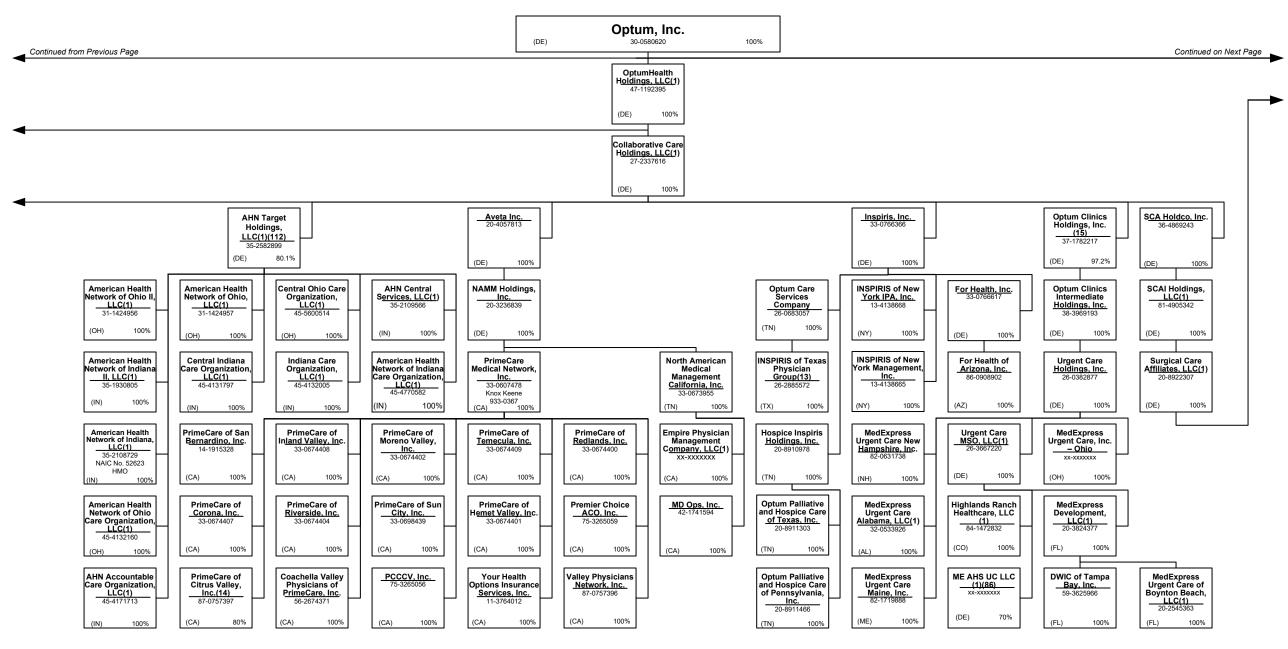
PART 1 - ORGANIZATIONAL CHART



PART 1 - ORGANIZATIONAL CHART

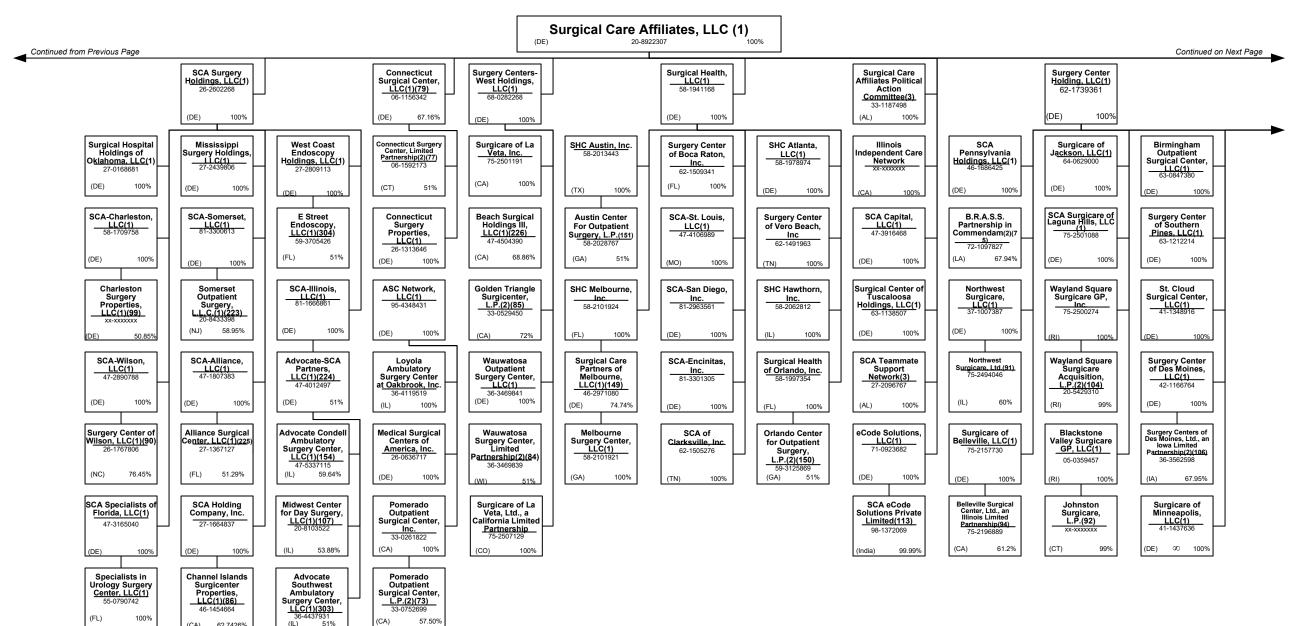


PART 1 - ORGANIZATIONAL CHART



15.10

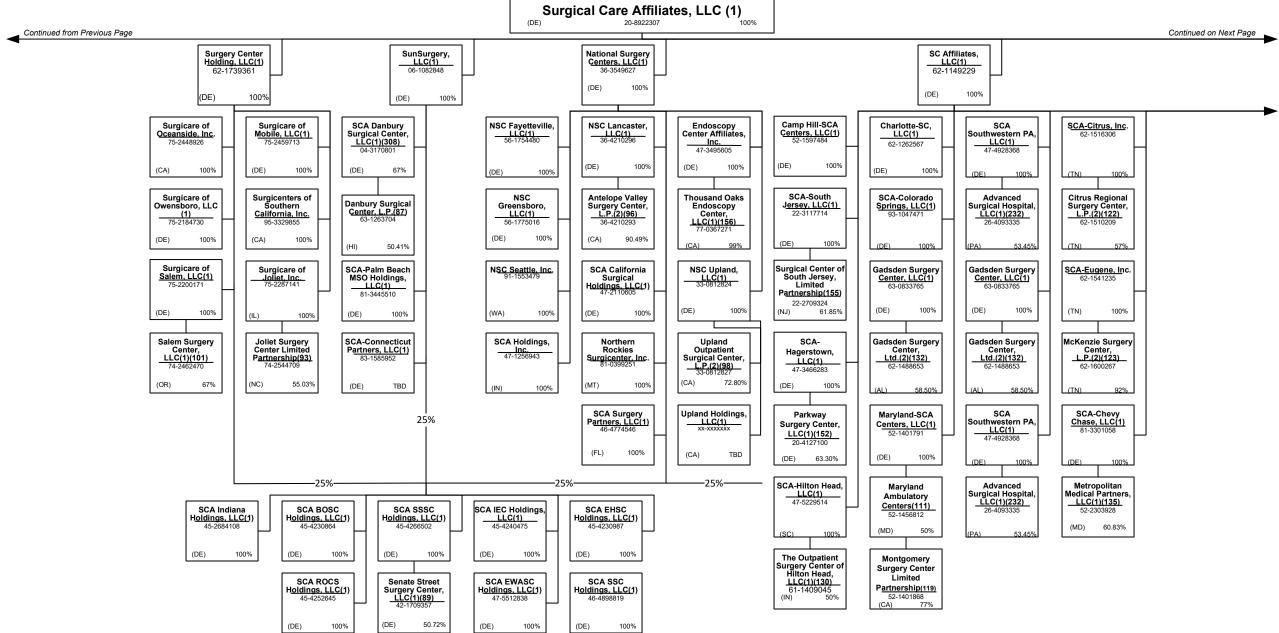
PART 1 – ORGANIZATIONAL CHART



62 7426%

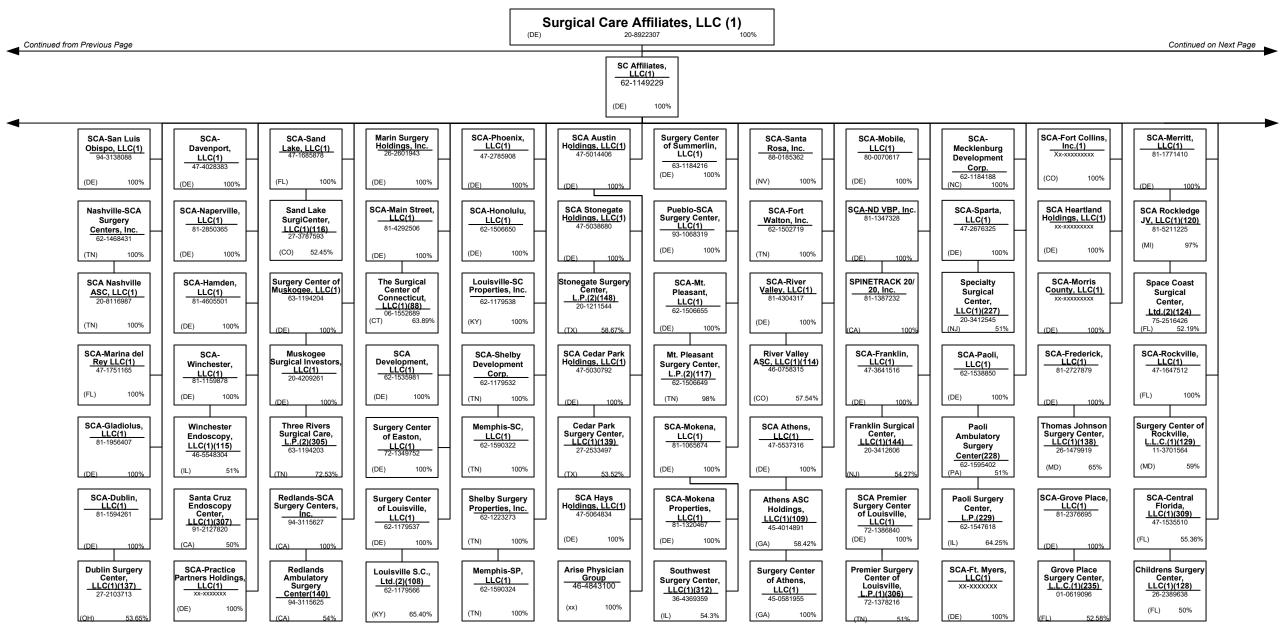
თ ___

PART 1 - ORGANIZATIONAL CHART




Attachment B.2.b.v-2b 2019 Q1 Statement to Insurance Department

PART 1 - ORGANIZATIONAL CHART



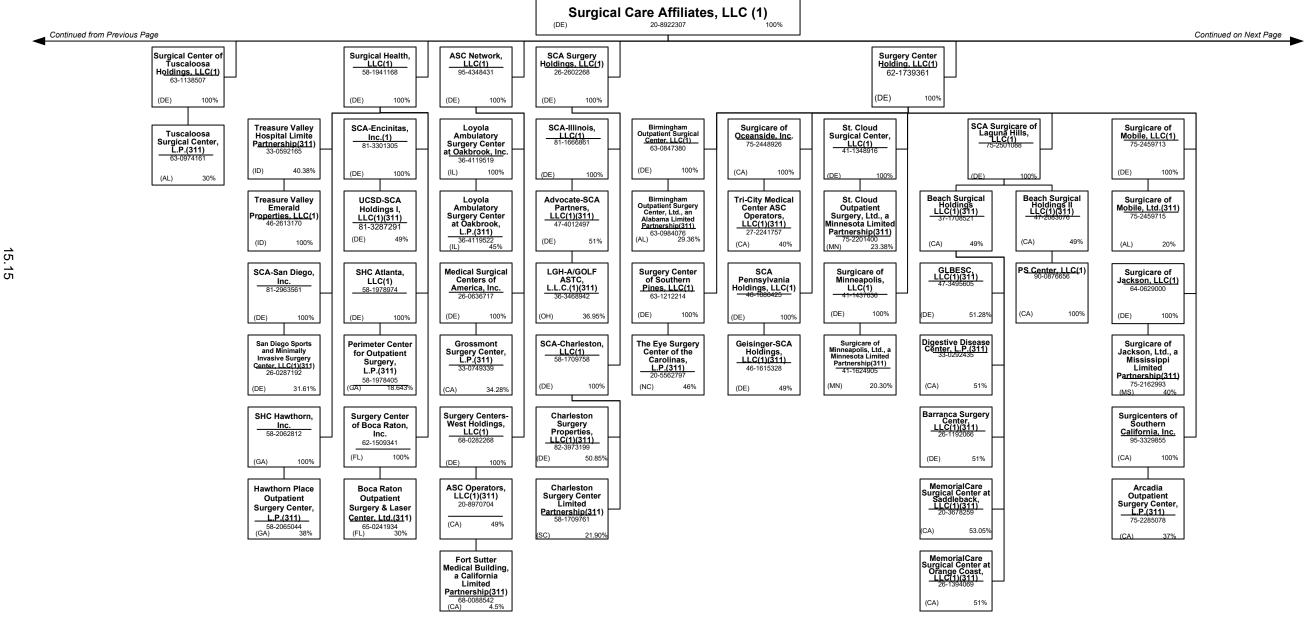
PART 1 - ORGANIZATIONAL CHART



15.14

PART 1 - ORGANIZATIONAL CHART

NOTE: All Companies below are minority owned entities of Surgical Care Affiliates, LLC.

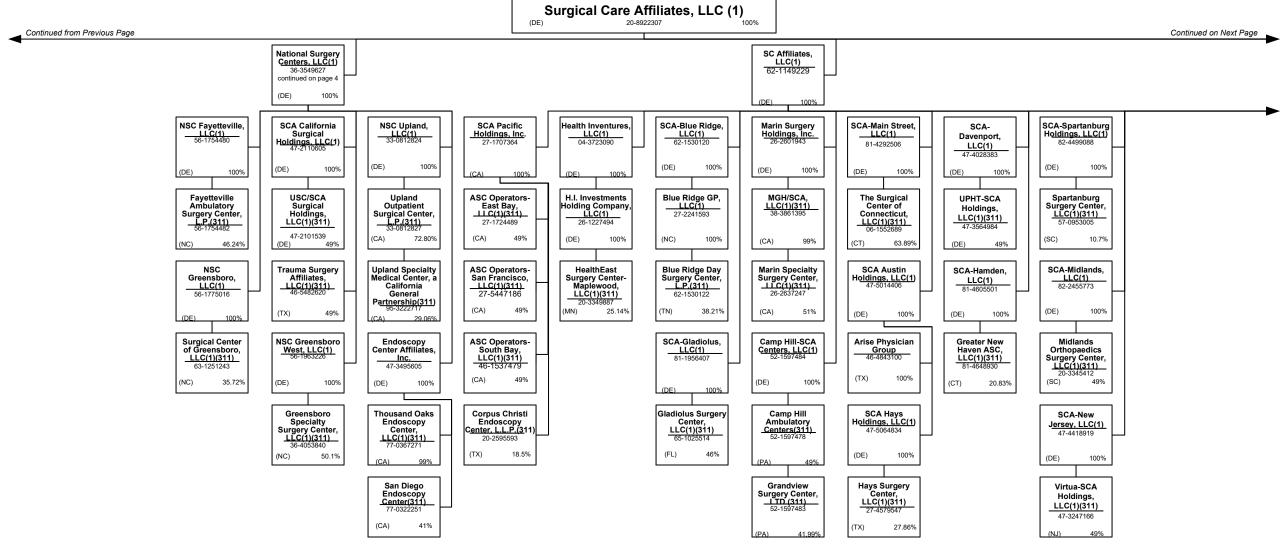


STATEMENT AS OF MARCH 31, 2019 OF THE UnitedHealthcare of Kentucky, Ltd.

SCHEDULE Y - INFORMATION CONCERNING ACTIVITIES OF INSURER MEMBERS OF A HOLDING COMPANY GROUP

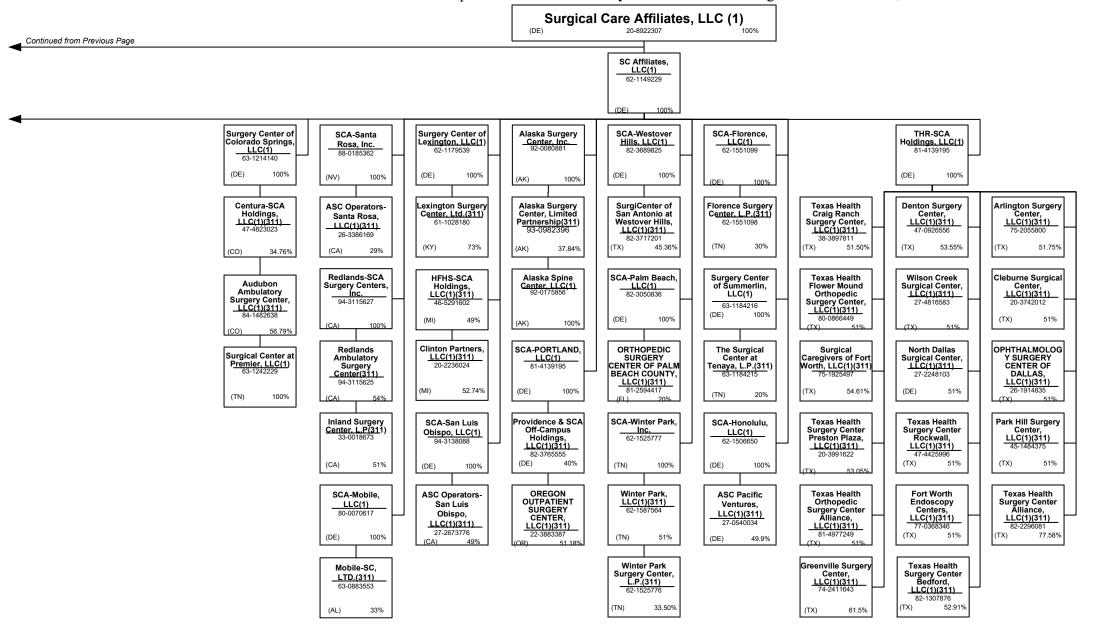
PART 1 - ORGANIZATIONAL CHART

NOTE: All Companies below are minority owned entities of Surgical Care Affiliates, LLC.



PART 1 - ORGANIZATIONAL CHART

NOTE: All Companies below are minority owned entities of Surgical Care Affiliates, LLC.



PART 1 – ORGANIZATIONAL CHART

Physician Owned Entities

	Domiciliary			Domiciliary			Domiciliary	
Name	Location	1D Number	Name	Location	ID Number	Name	Location	ID Number
AppleCare Hospitalists Medical Group, Inc.	CA	14-1890491	MedExpress Primary Care Wisconsin, S.C.	WI	81-4563448	Monarch Health Plan, Inc.	CA	22-3935634
AppleCare Medical ACO, LLC	CA	45-2852872	MedExpress Urgent Care - New Jersey, P.C.	NJ	45-5388778	Monarch HealthCare, A Medical Group, Inc.	CA	33-0587660
AppleCare Medical Group St. Francis, Inc.	CA	33-0845269	MedExpress Urgent Care - Northern New Jersey PC	NJ	83-2089623	Monarch Hospice, LLC	CA	30-0606451
AppleCare Medical Group, Inc.	CA	33-0898174	MedExpress Urgent Care Arizona, P.C.	AZ	81-4030280	NAMM Medical Group Holdings, Inc.	CA	56-2627070
Aspectus, Inc.	MA	04-3403101	MedExpress Urgent Care Arkansas, P.A.	AR	46-4348120	NAMM MGH, Inc.	CA	61-1627269
Bexar Imaging Center, LLC	TX	22-3858211	MedExpress Urgent Care California, P.C.	CA	82-0930142	Optum Clinic, P.A.	TX	75-2778455
California Spring Holdings, PC	CA	81-0881243	MedExpress Urgent Care Connecticut, P.C.	CT	4-1956812	Optum Medical Services of California, P.C.	CA	30-0826311
Centers for Family Medicine, GP	CA	33-0483510	MedExpress Urgent Care Idaho, P.C.	ID	82-1135336	Optum Medical Services, P.C.	NC	45-3866363
Centers for Family Medicine, GP	CA	33-0483510	MedExpress Urgent Care Illinois, P.C.	IL	47-4308614	Physician Partners Medical Group, Inc.	CA	30-0516435
David Moen, M.D. P.C.	NY		MedExpress Urgent Care Iowa, P.C.	IA	81-5353472	Primary Care Associated Medical Group, Inc.	CA	33-0527335
David R. Ferrell, M.D., P.C.	NV	45-2380022	MedExpress Urgent Care Kansas, P.A.	KS	47-1919283	Prime Community Care, Inc.	CA	30-0516440
Day-Op Center of Long Island Inc.	NY		MedExpress Urgent Care Minnesota P.C.	MN	81-1125396	ProHEALTH Accountable Care Medical Group, PLLC	NY	45-4469117
Durable Medical Equipment, Inc.	MA	04-3106404	MedExpress Urgent Care Missouri P.C.	MO	47-3132625	ProHEALTH Ambulatory Surgery Center, Inc.	NY	11-3447394
Empire Physicians' Medical Group, Inc.	CA	33-0181426	MedExpress Urgent Care North Carolina, P.C.	NC	81-5138747	ProHEALTH Care Associates LLP	NY	11-3355604
Greater Phoenix Collaborative Care, P.C.	AZ	27-2337725	MedExpress Urgent Care Oregon, P.C.	OR	82-1919436	ProHealth Physicians, P.C.	CT	06-1469068
Greater Phoenix Collaborative Care, P.C.	AZ	27-2337725	MedExpress Urgent Care Rhode Island, P.C.	RI	81-5362765	ProHEALTH Urgent Care Medicine of New Jersey LLP	NJ	47-5661535
Homecare Dimensions of Florida, Inc.	TX		MedExpress Urgent Care South Carolina, P.C.	SC	81-5380706	ProHEALTH Urgent Care Medicine, PLLC	NY	46-1883579
Homecare Dimensions, Inc.	TX		MedExpress Urgent Care Texas, P.A.	TX	47-5147441	Redlands Family Practice Medical Group, Inc.	CA	56-2627067
IN Style OPTICAL, LLC	MA	27-3296953	MedExpress Urgent Care Washington, P.C.	WA	82-2443118	Reliant Medical Group, Inc.	MA	22-2912515
Inland Faculty Medical Group, Inc.	CA	33-0618077	MedExpress Urgent Care Wisconsin, S.C.	WI	81-4281678	Riverside Pediatric Group, P.C.	NJ	22-3624559
Inspiris Medical Services of New Jersey, P.C.	NJ	45-2563134	MedExpress Urgent Care, Inc West Virginia	wv	26-4546400	Robert B. McBeath, M.D. II, P.C.	NV	86-0857176
INSPIRIS of Michigan Medical Services, P.C.	MI	27-1561674	MedExpress Urgent Care, P.C Georgia	GA	47-1804667	Robert B. McBeath, M.D. III, P.C.	NV	
INSPIRIS of New York Medical Services, P.C.	NY	13-4168739	MedExpress Urgent Care, P.C Indiana	IN	90-0929572	Robert B. McBeath, M.D., Professional Corporation	NV	88-0310956
INSPIRIS of Pennsylvania Medical Services, P.C.	PA		MedExpress Urgent Care, P.C Maryland	MD	45-3461101	Surgical Eye Experts, LLC	MA	
March Vision Care Group, Incorporated	CA	95-4874334	MedExpress Urgent Care, P.C. – Massachusetts	MA	47-1857908	Surgicare of La Veta, Ltd.	CA	75-2507129
March Vision Care IPA, Inc.	NY	27-3115058	MedExpress Urgent Care, P.C Michigan	MI	46-4793937	TeamMD Physicians, P.C.	IA	30-0445773
Mat-Rx Development, L.L.C.	TX	43-1967820	MedExpress Urgent Care, P.C. – Oklahoma	OK	47-1824365	Urgent Care New York, P.C.	NY	82-2400620
ME Urgent Care Nebraska, Inc.	NE	81-0936574	MedExpress Urgent Care, P.C Pennsylvania	PA	26-3750502	USMD of Arlington GP, L.L.C.	TX	73-1662757
MedExpress Employed Services, Inc.	DE	81-1265129	MedExpress Urgent Care, P.C. – Tennessee	TN	45-4973138	Waypoint Minnesota PC	MN	46-2854394
MedExpress Primary Care Arizona P.C.	AZ	81-4550969	MedExpress Urgent Care, P.C. – Virginia	VA	45-3123110	WellMed Medical Group, P.A.	TX	74-2574229
MedExpress Primary Care Kansas, P.A.	KS	81-4605885	MedExpress Urgent Care, P.S.C Kentucky	KY	83-1565124	WellMed Network of Florida, Inc.	TX	35-2314192
MedExpress Primary Care Maryland, P.C.	MD	82-3384324	MedExpress, Inc Delaware	DE	45-5436856	WellMed Networks, Inc.	TX	74-2889447
MedExpress Primary Care Massachusetts, P.C.	MA	82-1096099	Medical Clinic of North Texas, PLLC	TX	75-2566987	WellMed of Las Cruces, Inc.	TX	92-0183013
MedExpress Primary Care Minnesota P.C.	MN	81-4396738	Medical Support Los Angeles, A Medical Corporation	CA	95-4708497	WND Medical, PLLC	TX	45-2158334
MedExpress Primary Care Oklahoma, P.C.	OK	83-1077265	Memorial Healthcare IPA, GP	CA	95-4688463	XLHome Michigan, P.C.	MI	46-3537245
MedExpress Primary Care South Carolina, P.C.	SC	83-0764858	Memorial Healthcare IPA, GP	CA	95-4688463	XLHome Northeast, P.C.	NJ	45-5530241
MedExpress Primary Care Virginia, P.C.	VA	82-3395792	MHCH, Inc.	CA	80-0507474	XLHome Oklahoma, Inc.	OK	46-2931689
MedExpress Primary Care West Virginia, Inc.	wv	82-4401181	Mobile Medical Services, P.C.	NY	30-0445773	XLHome, P.C.	MD	27-3543997

Note: Represents physician-owned entities where the ultimate owner is deemed to have influence over the entity.

PART 1 - ORGANIZATIONAL CHART

Notes

- All legal entities on the Organization Chart are Corporations unless otherwise indicated.
- (1) Entity is a Limited Liability Company
- (2) Entity is a Partnership
- (3) Entity is a Non-Profit Corporation
- (4) Control of the Foundation is based on sole membership, not the ownership of voting securities
- (5) COI Participações S.A. is 89.10289% owned by Esho Empresa de Serviços Hospitalares S.A. and 10.8971% owned by COIPAR Participações S.A.
- (6) Health Net Services (Cayman) PIC is a Cayman exempted company
 (7) UnitedHealthcare India Private Limited is 99.999335% owned by
- (7) United Healthcare India Private Limited is 99.999335% owned by OptumHealthInternational B.V. and 0.000665% owned by UnitedHealth International, Inc. OptumHealth International BV holds 100% of the issued preference shares.
- (8) General partnership interests are held by United HealthCare Services, Inc. (89.77%) and by UnitedHealthcare, Inc. (10.23%). United HealthCare Services, Inc. also holds 100% of the limited partnership interests. When combining general and limited partner interests, United HealthCare Services, Inc. owns 94.18% and UnitedHealthcare, Inc. owns 5.83%.
- (9) Newton Holdings, LLC, is 80.1% owned by Collaborative Care Holdings, LLC and the remaining 19.9% is owned by outside shareholders.
- (10) WellMed Medical Management, Inc. is 85% owned by Collaborative Care Holdings, LLC and 15% owned by WMG Healthcare Partners, L.P.
- (11) Seisa Serviços Integrados de Saúde Ltda is 99.99% owned by Amil Assistência Médica Internacional S.A. and 0.00001% owned by Cerned Care – Empresa de Atendimento Clinico Geral Ltda.
- (12) Optum Health & Technology (India) Private Limited is 99.9995% owned by OptumHealth International B.V. and 0.0005 % owned by United Behavioral Health.
- (13) INSPIRIS of Texas Physician Group is a Texas non-profit (taxable) whose sole member is Inspiris Services Company.
- (14) PrimeCare of Citrus Valley, Inc. is 80% owned by PrimeCare Medical Network, Inc. and 20% owned by Citrus Valley Medical Associates, Inc.
- (15) Optum Clinics Holdings, Inc. is 97.2% owned by Collaborative Care Holdings, LLC and 2.8% is owned by external shareholders.
- (16) Optum Global Solutions (India) Private Limited is 99.999466 % owned by Optum Global Solutions International BV and 0.000534% UnitedHealth International, Inc. as nominee of Optum Global Solutions International BV per India requirement to have two shareholders.
- (17) Amico Saúde Ltda. is 98.927933% owned by Santa Helena Assistência Médica S.A. and 1.072067% owned by Cemed Care – Empresa de Atendimento Clinico Geral Ltda.
- (18) Esho Empresa de Serviços Hospitalares S.A. is 99.667% owned by Amil Assistência Médica Internacional S.A. and the remaining 0.31798923769% is owned by external shareholders and 0.01462081847% is owned by Treasury Shares.
- (19) Etho Empresa de Technologia Hospitalar Ltda. 82.642% owned by Amil Assistência Médica Internacional S.A.and 17.358% owned by an external shareholder.
- (20) Orthology, Inc. is 98% owned by UnitedHealth Group Ventures, LLC and 2% owned by external shareholders.
- (21) Medalliance Net Ltda. is owned 99.999985% by Optum Health & Technology Serviços do Brasil Ltda. and 0.000015% by UHG Brasil Participações S.A.
- (22) Branch offices in Iraq and Uganda.
- (23) Cemed Care Empressa de Atendimento Clínico Geral Ltda. Is 99.9999996% owned by Amil Assistência Médica Internacional S.A. and 0.000004% owned by Esho – Empresa de Serviços Hospitalares S.A.
- (24) Optum 360, LLC is 69% owned by Optum Rocket, Inc; the remaining 31% is owned by external holders.

- (25) Optum Health & Technology Serviços do Brasil Ltda. is 99.9964% owned by Optum Global Solutions International B.V. and .0036% owned by OptumInsight, Inc.
 (26) Bosque Medical Center Ltda. is 82.64% owned by Amil Assistência Médica
- 26) Bosque Medical Center Ltda. Is 82:64% owned by Amil Assistencia Medica Internacional S.A.and 17.3521% owned by Esho – Empresa de Servicos Hospitalares S.A.
- (27) H&W Indemnity (SPC), Ltd. is an exempted segregated portfolio company organized under the laws of the Cayman Islands and holds a Cayman insurance license.
- (28) Real Appeal, Inc. is 98% owned by Rally Health, and the remaining 2% is owned by external shareholders.
- (29) Optum Global Solutions (Philippines), Inc. is 99.992% owned by Optum Global Solutions International B.V., and the remaining 0.008% is held by individual shareholders who are directors of the company.
- (30) Amil Clinical Research Participações Ltda. is 99.95% owned by Esho Empresa de Serviços Hospitalares S.A. and 0.05% owned by Cemed Care – Empresa de Atendimento Clinico Geral Ltda.
- (31) Imed Star Serviços de Desempenho Organizacional Ltda. is 99.99998% owned by Optum Health & Technology Serviços do Brasil Ltda and 0.00002% owned by UHG Brasil Participações S.A.
- (32) Hospital de Clínicas de Jacarepaguá Ltda. is 99.999999% owned by Esho Empresa de Serviços Hospitalares S.A. and 0.000001% is owned by Cemed Care – Empresa de Atendimento Clínico Geral Ltda.
- (33) Hospital Alvorada Taguatinga Ltda. is 82.595% owned by Amil Assistência Médica Internacional S.A, 9.90% by Bosque Medical Center Ltda., and 5.06% is owned by Hospital Samaritano de São Paulo Ltda.
- (34) Registered as foreign shareholder in Brazil.
- (35) FrontierMEDEX Kenya Limited is 99.9% owned by UnitedHealthcare Global Medical (UK) Limited and 0.1% owned by UnitedHealthcare International I B.V.
- (36) UnitedHealthcare Global Canada Limited is registered in Nova Scotia and Newfoundland& Labrador.
- (37) The limited partners of UnitedHealth Group International, L.P. include FMG Holdings, LLC (29.39634%), and UnitedHealth Group Incorporated (70.60366%).
- (38) Polar II Fundo de Investimento em Participações is a Brazilian private equity investment fund incorporated in the form of a closed-end condominium.
- (39) Optum Global Solutions International B.V. is 97.48% owned by Optum Technology, Inc. and 2.52% is owned by OptumHealth International B.V.
- (40) Amil Assistência Médica Internacional S.A. is 91.81% owned by Polar II Fundo de Investimento em Participações and the remaining 8.19% is owned by the former controlling shareholders of Amil Assistência Médica Internacional S.A.
- (41) Lusíadas A.C.E. is 55% owned by Lusíadas, SGPS, S.A., 10% owned by Lusíadas – Parcerias Cascais, S.A., 20% owned by Lusiadas, S.A., 5% owned by Clínica Médico Cirúrgica de Santa Tecla, S.A. and 10% owned by CLISA – Clínica de Santo António, S.A.
- (42) Centro Médico PJ Ltda. is 99.99998% owned by Esho Empresa de Serviços Hospitalares S.A. and 0.00002% is owned by Cemed Care – Empresa de Atendimento Clínico Geral Ltda.
- (43) Frontier Medex Tanzania Limited is 99% owned by UnitedHealthcare Global Medical (UK) Limited. The remaining 1% is owned by a former officer of Frontier MEDEX Limited and is being transferred to UnitedHealthcare International I BV.
- (44) Optum Solutions do Brasil Tecnologia e Serviços de Suporte Ltda., is 99.999998% owned by Optum Global Solutions International B.V.and 0.00002% owned by OptumInsight, Inc.
- (45) Multiangio Ltda. is 93% owned by Esho Empresa de Serviços Hospitalares S.A. and the remaining 7% is owned by external shareholders.

- (46) Polo Holdco, LLC is 80.1% owned by Collaborative Care Holdings, LLC and the remaining 19.9% being owned by an outside third party.
- (47) Excellion Serviços Biomédicos Ltda is 99.999997% owned by Esho Empresa de Serviços Hospitalares S.A. and 0.000003% is owned by Cemed Care - Empresa de Atendimento Clínico Geral Ltda.
- (48) Hospital Samaritano de São Paulo Ltda. is 99.9999998% owned by Esho Empresa de Serviços Hospitalares S.A.and the remaining 0.0000002% is owned by Hospital Alvorada Taguatinga Ltda.
- (49) Optum360 Services, Inc. is 69% owned by Optum Rocket, Inc. and the remaining 31% is owned by external investors.
- (50) ABCO India Private Limited is 99% owned by ABCO International Holdings, LLC and 1% owned by The Advisory Board Company.
- (51) Branch office located in the United States.
- (52) UnitedHealthcare Insurance Company has a representative office in Beijing, China.
 (53) ProHEALTH Medical Management, LLC is 80% owned by Collaborative Care Holdings,
- LLC and 20% owned by an external shareholder.
- (54) ProHEALTH Fitness of Lake Success, LLC is 82.62% owned by ProHEALTH Medical Management, LLC and 17.38% by an external shareholder.
- (55) Savvysherpa Asia, Inc. is 99% owned by Savvysherpa, LLC and the remaining 1% is owned by a number of individual shareholders.
- (56) Fortify Technologies Asia, LLC is 99% owned by Savvysherpa, LLC and the remaining 1% is owned by a number of individual shareholders.
- (57) Virtual Therapeutics Corporation is 67% owned by Savvysherpa, LLC and the remaining 33.4% is owned by an outside third party.
- (58) BriovaRx Infusion Services 301, LP is 99.95% owned by AxelaCare Holdings, Inc. with the remaining 0.05% interest as a limited partner being held by BriovaRx Infusion Services 305, LLC.
- (59) XLHealth Corporation holds 99.998%, UnitedHealth International, Inc. holds .002%.
- (60) Hospitais Associados de Pernambuco Ltda. is 99.99992% owned by Esho Empresa de Serviços Hospitalares S.A. and the remaining 0.00008% is owned by Hospital Alvorada Taguatinga Ltda
- (61) Topimagem Diagnóstico por Imagem Ltda.is 99% owned by Esho Empresa de Serviços Hospitalares S.A., and the remaining 1% interest is owned by external shareholders.
- (62) Dilab Medicina Nuclear Ltda is 95% owned by Esho Empresa de Serviços Hospitalares S.A. and the remaining 5% is owned by external shareholders.
- (63) WellMed Networks DFW, Inc. is 50% owned by WellMed Networks, Inc. and 50% owned by USMD Inc. WellMed Medical Management, Inc. controls 100% of WellMed Networks DFW.
- (64) Clinica Oftalmologica Danilo de Castro Sociedade Simples is 99.66% owned by Hospital Alvorada de Taguatinga Ltda. and the remaining 0.333333% is owned by Lotten-Eyes Oftalmologia Clinica e Cirurgica Ltda.
- (65) Lotten-Eyes Oftalmologia Clinica e Cirurgica Ltda. is 99.99% owned by Hospital Alvorada de Taguatinga Ltda.and the remaining 0.000012% is owned by Esho – Empresa de Serviços Hospitalares S.A.
- (66) CMO Centro Médico de Oftalmologia S/S Ltda. is 99% owned by Hospital Alvorada de Taguatinga Ltda. and the remaining 1% is owned by Lotten-Eyes Oftalmologia Clinica e Cirurgica Ltda.
- (67) UHCG-FZE is registered in the Dubai Silicon Oasis free zone.
- (68) Elual Participações S.A. is 60% owned by Amil Assistência Médica Internacional S.A. and 40% by Esho – Empresa de Serviços Hospitalares S.A.
- (69) Hospital Santa Helena S.A. is 65.21% owned by Elual Participações S.A. and 33.60% owned by Esho – Empresa de Serviços Hospitalares S.A. and 1.19% is owned by external shareholder

Attachment B.2.b.v-2b 2019 Q1 Statement to Insurance Department

PART 1 – ORGANIZATIONAL CHART

All legal entities on the Organization Chart are Corporations unless otherwise indicated.

- (70) Santa Helena Assistência Médica S.A. is 77.30% owned by Elual Participações S.A. and The remaining 22.29222% is owned by Amil Assistência Médica Internacional S.A. and 0.40649% is owned by external shareholder.
- (71) Registered branches in Australia and the UK.(72) Hospital Ana Costa S.A. is 99.52% owned by Plano de Saúde Ana Costa Ltda., 0.375900% is owned by Hospital Alvorada de Taguatinga Ltda. and 0.104634107% is owned by external shareholders.
- (73) The remaining 42.50% is owned by multiple sources.
- (74) The remaining 0.0001% is owned by Amil Assistência Médica Internacional S.A.
- (75) The remaining 32.06% is owned by multiple sources.
- (76) Hospital Alvorada de Taguatinga Ltda. decreased its ownership in Casa de Saúde Santa Therezinha S.A. from 100% to 99.99%. The remaining 0.000001% is owned by Esho – Empresa de Serviços Hospitalares S.A.
- (77) The remaining 49% is owned by multiple sources.
- (78) The remaining 0.0005% is owned by Hospital Alvorada Taguatinga Ltda.
- (79) The remaining 32.85% is owned by multiple sources.
- (80) Registered in the Dubai Healthcare City free zone.
- (81) TBD

15.20

- (82) Plano de Saúde Ana Costa Ltda. is 74.85961% owned by Amil Assistência Médica. Internacional S.A. and the remaining 25.14039% is owned by Santos Administração e Participações S.A.
- (83) OptumInsight, Inc. is registered as foreigh shareholders in Brazil.
- (84) The remaining 49% is owned by multiple sources.
- (85) The remaining 28% is owned by multiple sources.
- (86) The remaining 37.26% is owned by multiple sources.
- (87) The remaining 49.59% is owned by multiple sources.
- (88) The remaining 36.11% is owned by multiple sources.
- (89) The remaining 49.28% is owned by multiple sources..
- (90) The remaining 23.55% is owned by multiple sources.
- (91) The remaining 40% is owned by multiple sources.
- (92) The remaining 1% is owned by multiple sources.
- (93) The remaining 44.97% is owned by multiple sources.
- (94) The remaining 38.80% is owned by multiple sources.
- (95) TBD
- (96) The remaining 9.51% is owned by multiple sources.
- (97) The remaining 45% is owned by multiple sources.
- (98) The remaining 27.20% is owned by multiple sources.
- (99) The remaining 49.15% is owned by multiple sources.
- (100) The remaining 45% is owned by multiple sources.
- (101) The remaining 33% is owned by multiple sources.
- (102) UnitedHealthcare International X S.á.r.l. holds 100% of the common shares, 403,948,524 common shares.
 - UnitedHealthcare International III S.á.r.I. holds 100% of the preferred shares, 513,899,520 preferred shares.
- (103) The remaining 0.01% is owned by an individual shareholder.
- (104) The remaining 1% is owned by multiple sources.
- (105) The remaining 49.82% is owned by multiple sources.
- (106) The remaining 32.05% is owned by multiple sources.
- (107) The remaining 46.12% is owned by multiple sources.
- (108) The remaining 34.6% is owned by multiple sources.
- (109) The remaining 41.58% is owned by multiple sources.

<u>Notes</u>

(110) The remaining 21.13% is owned by multiple sources. (111) The remaining 50% is owned by multiple sources. (112) The remaining 19.9% is owned by Nineteen.Nine Holdings, LLC. (113) The remaining 0.01% is owned by an individual shareholder. (114) The remaining 42.46% is owned by multiple sources. (115) The remaining 49% is owned by multiple sources. (116) The remaining 47.55% is owned by multiple sources. (117) The remaining 2% is owned by multiple sources. (118) The remaining 45.91% is owned by multiple sources. (119) The remaining 23% is owned by multiple sources. (120) The remaining 3% is owned by multiple sources. (121) TBD (122) The remaining 43% is owned by multiple sources. (123) The remaining 8% is owned by multiple sources. (124) The remaining 47.81% is owned by multiple sources. (125) The remaining 45% is owned by multiple sources. (126)The remaining 41% is owned by multiple sources. (127) The co-founders of Pacifica Labs. Inc. own the remaining 14,21%. (128) The remaining 50% is owned by multiple sources. (129) The remaining 41% is owned by multiple sources. (130) The remaining 50% is owned by multiple sources. (131) The remaining 40.68% is owned by multiple sources. (132) The remaining 51.50% is owned by multiple sources. (133) The remaining 49.9% is owned by multiple sources. (134) The remaining 13% is owned by multiple sources. (135) The remaining 39.17% is owned by multiple sources. (136) The remaining 46.48% is owned by multiple sources. (137) The remaining 46.34% is owned by multiple sources. (138) The remaining 35% is owned by multiple sources. (139) The remaining 48.06% is owned by multiple sources. (140) The remaining 46% is owned by multiple sources. (141) The remaining 45% is owned by multiple sources. (142) The remaining 43.31% is owned by multiple sources. (143) The remaining 49.02% is owned by multiple sources. (144) The remaining 45.73% is owned by multiple sources. (145) The remaining 45% is owned by multiple sources. (146) The remaining 27.47% is owned by multiple sources. (147) The remaining 45.46% is owned by multiple sources. (148) The remaining 41.33% is owned by multiple sources. (149) The remaining 23.26% is owned by multiple sources. (150) The remaining 49% is owned by multiple sources. (151) The remaining 49% is owned by multiple sources. (152)The remaining 36.7% is owned by multiple sources. (153) The remaining 26.96% is owned by multiple sources. (154) The remaining 40.35% is owned by multiple sources (155) The remaining 38,14% is owned by multiple sources. (156) The remaining 1% is owned by another source. (157) The remaining 20% is owned by an individual manager of the entity. (158-165) TBD (166) The remaining 29% is owned by multiple sources. (167) The remaining 49% is owned by multiple sources. (168) The remaining 49% is owned by multiple sources. (169) The remaining 50% is owned by multiple sources.

(170) The remaining 40.41% is owned by multiple sources. (171) The remaining 44.49% is owned by multiple sources. (172) The remaining 49% is owned by multiple sources. (173-218) TBD (219) The remaining 49% is owned by multiple sources. (220) The remaining 50% is owned by multiple sources. (221) Hygeia Corporation, a Delaware corporation, acquired a 1.28978% ownership interest in FMG Holdings LLC, a Delaware limited liability company. (223) The remaining 41.06% is owned by multiple sources. (224) The remaining 49% is owned by multiple sources. (225) The remaining 48.7% is owned by multiple sources. (226) The remaining 31.14% is owned by multiple sources. (227) The remaining 49% is owned by multiple sources. (228) The remaining 49% is owned by multiple sources. (229) The remaining 35.75% is owned by multiple sources. (230) TBD (231) The remaining 49% is owned by multiple sources. (232) The remaining 46.55 is owned by multiple sources. (233) The remaining 49% is owned by multiple sources. (234) The remaining 26% is owned by multiple sources. (235) The remaining 47.42% is owned by multiple sources (236) The remaining 1.77% is owned by external shareholders. (237) The remaining 0.1% is owned by Inversiones Clínicas Santa María S.A. (238) Minority ownership is held by thid party shareholders. Corporate name is Inmobiliaria Santa María S.A. (239) The remaining 0.0001% is owned by Clínica Dávila v Servicios Médicos S.A. (240) Constructora Inmobiliaria Megapog S.A owns 1 share. (241) The remaining 0.0001% is owned by Saden S.A. (242) Minority ownership is held by several third party shareholders. (243) In acordance to a capital increase executed on 2018, Clínica Santa María S.A. owns 99.9% of the shares. Minority ownership is held by Sociedad de Inversiones Santa María S A (244) The remaining 0.2569% is owned by Clínica Dávila y Servicios Médicos S.A. (245) The remaining 0.8238% is owned by Clínica Santa María S.A. (246) The remaining 0.009% is owned by Clínica Santa María S.A. (247) The remaining 0.10% is owned by Clínica Santa María S.A. (248) The remaining 50% is owned by Clínica Santa María S.A. (249) The remaining 1% is owned by Servicios Integrados de Salud Ltda. (250) The remaining 1% is owned by Servicios Integrados de Salud Ltda. (251) The remaining 0.1% is owned by Inmobiliaria Apoquindo 3600 Ltda. (252) The remaining 0.02% is owned by Saden S.A. (253) The remaining 0.0001% is owned by Saden S.A. (254) The remaining 0.159% is owned by Saden S.A. (255) The remaining 0.01% is owned by Saden S.A.

- (256) The remaining 0.01% is owned by Clínica Dávila y Servicios Médicos S.A.
- (257) The remaining 25.75% is owned by several third party shareholders.
- (258) The remaining 6.55% is owned by third party shareholders.
- (259) The remaining 0.1% is owned by Servicios Amed Quilpué S.A.

PART 1 - ORGANIZATIONAL CHART

Notes

All legal entities on the Organization Chart are Corporations unless otherwise indicated.

- (260) The remaining 0.1% is owned by Laboratorios Médicos Amed Quilpué S.A.
- (261) The remaining 50% is owned by Gorki Osorio Vargas (25%) and Danilo Valderrama Torrealba (25%).
- (262) The remaining 0.1% is owned by Simón Sacks Link.
- (263) The remaining 15.5% is owned by third pary shareholders.
- (264) The remaining 6,66% is owned by Centromed Quilpué S.A.
- (265) The remaining 0.000065% is owned by Clínica Dávila y Servicios Médicos S.A.
- (266) The remaining 0.0001% is owned by Banmédica S.A.
- (267) The remaining 1% is owned by Saden S.A.
- (268) The remaining 0.0001% is owned by Banmédica S.A.
- (269) The remaining 1% is owned by Saden S.A.
- (270) The remaining 0.0001% is owned by Banmédica S.A.
- (271) The remaining 1% is owned by Saden S.A.
- (272) Inmobiliaria Megapoq S.A owns 1 share (0,0000%)
- (273) The remaining 7.62% is owned by Banmédica Colombia S.A. (7.619%), Juan Guillermo Ruiz (0.000142%) and Servicios Legales Corporativos Ltda. (0.000142%).
- (274) No information of the minority shareholder(s) has been provided.
- (275) No information of the minority shareholder(s) has been provided.
- (276) No information of the minority shareholder(s) has been provided.
- (277) No information of the minority shareholder(s) has been provided.
- (278) The other shareholder, with the other 50% is El Pacífico-Peruano Suiza Compañía de Seguros y Reaseguros S.A., part of the Credicorp Group
- (279) No information of the minority shareholder(s) has been provided.
- (280) No information of the minority shareholder(s) has been provided.
- (281) No information of the minority shareholder(s) has been provided.
- (282) No information of the minority shareholder(s) has been provided.
- (283) No information of the minority shareholder(s) has been provided.
- (284) No information of the minority shareholder(s) has been provided.
- (285) No information of the minority shareholder(s) has been provided.
- (286) The remaining 0.0001% is owned by Clínica Dávila y Servicios Médicos S.A.
- (287) The remaining 0.00004% is owned by Saden S.A.
- (288) The remaining 0.00004% is owned by Saden S.A.
- (289) The remaining 0.0017% is owned by Saden S.A.
- (290) The remaining 0.0001% is owned by Saden S.A.
- (291) The remaining 0.08% is owned by Clínica Dávila y Servicios Médicos S.A. (292) TBD
- (293) No information of the other shareholder(s) has been provided.
- (294) The remaining 0.3% is owned by Inmobiliaria Apoquindo 3001 S.A.

- (294) Inmobiliaria Megapoq S.A owns 1 share (0,0000%)
- (295) The remaining 0.0001% is owned by Saden S.A.
- (296) The remaining 0.0008% is owned by Vida Tres Internacional S.A.
- (297) The remaining 0.01% is owned by Saden S.A.
- (298) Currently undergoing a liquidation procedure
- (299) No information of the other shareholder(s) has been provided
- (300) No information of the other shareholder(s) has been provided
- (301) Banmédica S.A. owns 9.67% and Promotora del Country S.A. (Colombia)
 - owns 0.23%. This Patrimony has two business units (Conuntry and Hill).
- (302) The remaining 49.2% is owned by third party shareholders.
- (303) The remaining 49% is owned by multiple sources.
- (304) The remaining 49% is owned by multiple sources
- (305) The remaining 27.47% is owned by multiple sources
- (306) The remaining 49% is owned by multiple sources
- (307) The remaining 50% is owned by multiple sources.
- (308) The remaining 33% is owned by multiple sources.
- (309) The remaining 44.64% is owned by multiple sources.
- (310) The remaining 19.9% is owned by an external third party.
- (311) This entity is a minority-owned entity for which the ultimate owner, UnitedHealth Group, Inc., is deemed to have influence over the entity. The remaining ownership is by a non-affiliated entity or entities.
- (312) The remaining 45.7% is owned by multiple sources.
- (313) The remaining 42% is owned by OptumRx Health Solutions, LLC.

1	2	3	4	5	6	7	8	9	10	11	12	13	14	15	16
											Туре	lf			
											of Control	Control			
											(Ownership,	is		ls an	
						Name of Securities			Relation-		Board,	Owner-		SCA	
						Exchange		Domi-	ship		Management,	ship		Filing	
		NAIC				if Publicly Traded	Names of	ciliary	to		Attorney-in-Fact,	Provide		Re-	
Group		Company	ID	Federal		(U.S. or	Parent, Subsidiaries	Loca-	Reporting	Directly Controlled by	Influence,	Percen-	Ultimate Controlling	auired?	7
Code	Group Name	Code	Number	RSSD	CIK	International)	Or Affiliates	tion	Entity	(Name of Entity/Person)	Other)	tage	Entity(ies)/Person(s)	(Y/N)	*
oouc	Gleap Name		98-1308130	ROOD	OIIX	international)	1070715 B.C. Unlimited Liability Company	CAN	NIA	OptumRx Group Holdings, Inc.	Ownership	100.000	UnitedHealth Group Incorporated	(1/13)	+
			27-2624551				310 Canyon Medical, LLC	CA	NIA	Monarch Management Services, Inc.	Ownership		UnitedHealth Group Incorporated		
			35-2607738				5995 Minnetonka, LLC	DE	NIA	UnitedHealthcare Insurance Company	Ownership	100.000	UnitedHealth Group Incorporated		
			98-1401978				ABCO India Private Limited	IND	NIA	ABCO International Holdings, LLC	Ownership		UnitedHealth Group Incorporated		
			98-1401978				ABCO India Private Limited	IND	NIA	The Advisory Board Company	Ownership	0.935	UnitedHealth Group Incorporated		
							ABCO International Holdings. LLC	DE	NIA	The Advisory Board Company	Ownership	100.000	UnitedHealth Group Incorporated		
			74-2819189				Access Administrators. Inc.	TX	NIA	Access HealthSource. Inc.	Ownership	100.000	UnitedHealth Group Incorporated		
			74-2943370				Access HealthSource Administrators. Inc.	TX	NIA	Access HealthSource, Inc.	Ownership	100.000	UnitedHealth Group Incorporated		
			74-2843073				Access HealthSource. Inc.	TX	NIA	HealthSCOPE Benefits. Inc.	Ownership	100.000	UnitedHealth Group Incorporated		
			41-1913523				ACN Group IPA of New York, Inc.	NY	NIA	OptumHealth Care Solutions, LLC	Ownership	100.000	UnitedHealth Group Incorporated	1	1
			27-0015861				ACN Group of California. Inc.	CA	IA	OptumHealth Care Solutions, LLC	Ownership	100.000	UnitedHealth Group Incorporated		
			98-1446128				Administradora Clínica La Colina S.A.S.	COL	NIA	Banmédica Internacional SpA	Ownership	50.000	UnitedHealth Group Incorporated	I	1
			98-1446125				Administradora Country S.A.	COL	NIA	Banmédica S.A.	Ownership	50.000	UnitedHealth Group Incorporated		1
			98-1451601				Administradora Médica Centromed S.A.	CHL	NIA	Vidaintegra S.A.	Ownership		UnitedHealth Group Incorporated		
			20-2598653				Advanced Pharma. Inc.	ТХ	NIA	Apothecary Holdings, Inc.	Ownership	100.000	UnitedHealth Group Incorporated		
			26-4093335				Advanced Surgical Hospital, LLC	PA	NIA	SCA Southwestern PA, LLC	Ownership	53.450	UnitedHealth Group Incorporated		2
			74-2642393				Advantage Care Network, Inc.	ТХ	NIA	Access HealthSource. Inc.	Ownership	100.000	UnitedHealth Group Incorporated		
							Advocate Condell Ambulatory Surgery Center,								
			47-5337115				LLC	IL	NIA	Advocate-SCA Partners, LLC	Ownership		UnitedHealth Group Incorporated		2
							Advocate Sherman Ambulatory Surgery Center.			······································					
							LLC	IL	NIA	Advocate-SCA Partners, LLC	Ownership	100.000	UnitedHealth Group Incorporated		
							Advocate Southwest Ambulatory Surgery Center,			·····					
			36-4437931				LLC	IL	NIA	Advocate-SCA Partners, LLC	Ownership		UnitedHealth Group Incorporated		2
			47-4012497				Advocate-SCA Partners, LLC	DE	NIA	SCA-IIIinois, LLC	Ownership	51.000	UnitedHealth Group Incorporated		
										Amil Assistência Médica Internacional S.A.					
							Aeromil Táxi Aéreo Ltda.	BRA	NIA		Influence		UnitedHealth Group Incorporated		
		00000	45-4171713				AHN Accountable Care Organization, LLC	IN	NIA	American Health Network of Indiana, LLC	Ownership		UnitedHealth Group Incorporated		
			35-2109566				AHN Central Services, LLC	IN	NIA	AHN Target Holdings, LLC	Ownership		UnitedHealth Group Incorporated		
		00000	35-2582899				AHN Target Holdings, LLC	DE	NI A	Collaborative Care Holdings, LLC	Ownership		UnitedHealth Group Incorporated		
										Alaska Surgery Center, Limited Partnership					
			92-0175856				Alaska Spine Center, LLC	AK	NI A		Influence		UnitedHealth Group Incorporated		
			92-0080881				Alaska Surgery Center, Inc	AK	NIA	SC Affiliates, LLC	Ownership		UnitedHealth Group Incorporated		
			93-0982396				Alaska Surgery Center, Limited Partnership	AK	NIA	Alaska Surgery Center, Inc	Influence		UnitedHealth Group Incorporated		
			98-1447435				Aliansalud Entidad Promotora de Salud S.A.	COL	IA	Banmédica S.A.	Ownership		UnitedHealth Group Incorporated		
0707 U	InitedHealth Group Incorporated		35-1665915				All Savers Insurance Company	IN	I A	Golden Rule Financial Corporation	Ownership		UnitedHealth Group Incorporated		
							All Savers Life Insurance Company of								1
0707 U	InitedHealth Group Incorporated		35-1744596				California	CA	IA	Golden Rule Financial Corporation	Ownership		UnitedHealth Group Incorporated		
			27-1367127				Alliance Surgical Center, LLC	FL	NI A	SCA-Alliance, LLC	Ownership		UnitedHealth Group Incorporated		2
			63-1231942				Aloha Surgical Center, LLC	TN	NIA	Surgery Center of Maui, LLC	Ownership		UnitedHealth Group Incorporated		2
			65-1095227				Ambient Healthcare, Inc	FL	NI A	Ambient Holdings, Inc	Ownership		UnitedHealth Group Incorporated		
		00000	45-2161438				Ambient Holdings, Inc	DE	NI A	BriovaRx Infusion Services, Inc	Ownership		UnitedHealth Group Incorporated		
							American Health Network of Indiana Care								
			45-4770582				Organization, LLC	IN	NI A	AHN Target Holdings, LLC	Ownership		UnitedHealth Group Incorporated		
			35-1930805				American Health Network of Indiana II, LLC	IN	NI A	AHN Target Holdings, LLC	Ownership		UnitedHealth Group Incorporated		
0707 U	UnitedHealth Group Incorporated		35-2108729				American Health Network of Indiana, LLC	IN	IA	AHN Target Holdings, LLC	Ownership		UnitedHealth Group Incorporated		
							American Health Network of Ohio Care			.					
			45-4132160				Organization, LLC	0H	NIA	AHN Target Holdings, LLC	Ownership		UnitedHealth Group Incorporated		
			31-1424956				American Health Network of Ohio II, LLC	OH	NI A	AHN Target Holdings, LLC	Ownership		UnitedHealth Group Incorporated		
			31-1424957				American Health Network of Ohio, LLC	OH	NIA	AHN Target Holdings, LLC	Ownership		UnitedHealth Group Incorporated		
			54-1743136				AmeriChoice Corporation	DE	NI A	UnitedHealth Group Incorporated	Ownership		UnitedHealth Group Incorporated		
			54-1743141				AmeriChoice Health Services, Inc.	DE	NIA	AmeriChoice Corporation	Ownership		UnitedHealth Group Incorporated		
0707 U	UnitedHealth Group Incorporated		22-3368602				AmeriChoice of New Jersey, Inc.	NJ	IA	AmeriChoice Corporation	Ownership		UnitedHealth Group Incorporated		
1		00000	98-1108620				Amico Saúde Ltda.	BRA	NIA	Santa Helena Assistência Médica S.A.	Ownership	98.920	UnitedHealth Group Incorporated		2

											••••				
1	2	3	4	5	6	7	8	9	10	11	12	13	14	15	16
		-		-	-				-		Туре	lf		-	
											of Control				
												Control			
											(Ownership,	is		ls an	
						Name of Securities			Relation-		Board.	Owner-		SCA	
						Exchange		Domi-	ship		Management,	ship		Filing	
								-				· ·			
		NAIC				if Publicly Traded	Names of	ciliary	to		Attorney-in-Fact,	Provide		Re-	
Group		Company	ID	Federal		(U.S. or	Parent, Subsidiaries	Loca-	Reporting	Directly Controlled by	Influence,	Percen-	Ultimate Controlling	auired?	
Code	Group Name	Code	Number	RSSD	CIK	International)	Or Affiliates	tion	Entity	(Name of Entity/Person)	Other)	tage	Entity(ies)/Person(s)	(Y/N)	*
oouc	Gloup Hume	oouc	Number	ROOD	OIIX	international)	Of 7 tillidics	uon	Linuty	Cemed Care — Empresa de Atendimento Clínico	Outery	lage			
															-
			98-1108620				Amico Saúde Ltda	BRA	NI A	Geral Ltda	Ownership	1.072	UnitedHealth Group Incorporated		2
										Polar II Fundo de Investimento em					
							Amil Assistência Médica Internacional S.A	BRA	IA	Participações Multiestrategia	Ownership	91.810	UnitedHealth Group Incorporated		2
										Esho — Empresa de Serviços Hospitalares					
			98-1109085				Amil Clinical Research Participações Ltda	BRA	NIA	S.A.	Ownership	99.950	UnitedHealth Group Incorporated		
							Amiri orinical nesearch rarticipações Etua			Cemed Care — Empresa de Atendimento Clínico	Owner Simp		on realearth droup meorporated		
		00000	98-1109085				Amil Clinical Research Participações Ltda	BRA	NI A	Geral Ltda	Ownership	0.050	UnitedHealth Group Incorporated		
										Amil Assistência Médica Internacional S.A.					
			98-1138212				AMIL International	LUX	NIA		Ownership.	100.000	UnitedHealth Group Incorporated		
		00000	98-1454564				Análisis Clínicos ML S.A.C.	PER	NIA	Pacífico S.A. Entidad Prestadora de Salud	Ownership	99.990	UnitedHealth Group Incorporated		1
			36-4210293				Antelope Valley Surgery Center, L.P.		NIA	NSC Lancaster, LLC	Ownership	90.490	UnitedHealth Group Incorporated		2
															4
		00000	26-3913051				Apothecary Holdings, Inc.	DE	NI A	OptumRx Holdings, LLC	Ownership		UnitedHealth Group Incorporated		
			86-0960334				Apothecary Shop of Phoenix, Inc	AZ	NIA	Apothecary Holdings, Inc	Ownership		UnitedHealth Group Incorporated		
			14-1890491				AppleCare Hospitalists Medical Group, Inc	CA	NI A	Physician(s) owned	Influence		UnitedHealth Group Incorporated		4
		00000	45-2852872				AppleCare Medical ACO, LLC	CA	NIA	AppleCare Medical Group, Inc	Influence	0.000	UnitedHealth Group Incorporated		4
			33-0845269				AppleCare Medical Group St. Francis, Inc	CA	NI A	Physician(s) owned	Influence	0.000	UnitedHealth Group Incorporated		4
			33-0898174				AppleCare Medical Group, Inc.	CA	NIA	Physician(s) owned	Influence	0.000	UnitedHealth Group Incorporated		4
													United earth Group Incorporated		
		00000	27-2068687				AppleCare Medical Management, LLC	DE	NI A	Collaborative Care Holdings, LLC	Ownership		UnitedHealth Group Incorporated		
							APS — Assistência Personalizada à Saúde Ltda	-							
								BRA	IA	Santa Helena Assistência Médica S.A.	Ownership		UnitedHealth Group Incorporated		
							APS — Assistência Personalizada à Saúde Ltda			Amil Assistência Médica Internacional S.A.					
								BRA	IA		Ownership	0.010	UnitedHealth Group Incorporated		
			98-1399975						NIA	Bordeaux UK Holdings II Limited					
		00000					Aquitania Chilean Holding SpA	CHL			Ownership		UnitedHealth Group Incorporated		
			75-2285078				Arcadia Outpatient Surgery Center, L.P	CA	NI A	Surgicenters of Southern California, Inc	Influence		UnitedHealth Group Incorporated		5
			46-4843100				Arise Physician Group	TX	NIA	SCA Austin Holdings, LLC	Ownership		UnitedHealth Group Incorporated		
							Arizona Physicians IPA, Inc		IA	UnitedHealthcare, Inc.	Ownership	100.000	UnitedHealth Group Incorporated		
		00000	75-2055800				Arlington Surgery Center, LLC	TX	NIA	THR-SCA Holdings, LLC	Influence	52.754	UnitedHealth Group Incorporated		
			46-3907136				ASC Holdings of New Jersey, LLC	NJ	NIA	SC Affiliates. LLC	Ownership		UnitedHealth Group Incorporated		9
			95-4348431				ASC Network, LLC		NIA						
		00000								Surgical Care Affiliates, LLC	Ownership		UnitedHealth Group Incorporated		
		00000	20-8970704				ASC Operators, LLC	CA	NI A	Surgery Centers-West Holdings, LLC	Influence		UnitedHealth Group Incorporated		5
			27-1724489				ASC Operators-East Bay, LLC	CA	NI A	SCA Pacific Holdings, Inc.	Influence		UnitedHealth Group Incorporated		5
			27-5447186				ASC Operators-San Francisco, LLC	CA	NI A	SCA Pacific Holdings, Inc.	Influence		UnitedHealth Group Incorporated		5
		00000	27-2673776				ASC Operators-San Luis Obispo, LLC	CA	NIA	SCA-San Luis Obispo, LLC	Influence	49.000	UnitedHealth Group Incorporated		5
			26-3386169	1			ASC Operators-Santa Rosa, LLC	CA	NIA	SCA-Santa Rosa. Inc.	Influence	39.000	UnitedHealth Group Incorporated		5
			46-1537479				ASC Operators-South Bay, LLC	CA	NIA	SCA Pacific Holdings, Inc.	Influence		UnitedHealth Group Incorporated		5
															نذ
		00000	90-0369702				ASI Global, LLC	TX	NI A	FrontierMEDEX, Inc.	Ownership		UnitedHealth Group Incorporated		
		00000	04-3403101				Aspectus, Inc	MA	NI A	Physician(s) owned	Influence		UnitedHealth Group Incorporated		4
			26-3878957				AssuranceRx, LLC	AL	NI A	BriovaRx, LLC	Ownership		UnitedHealth Group Incorporated		
			45-4014891				Athens ASC Holdings, LLC	GA.	NIA	SCA Athens. LLC	Ownership		UnitedHealth Group Incorporated		2
		00000	47-0990056				Audax Health Solutions, LLC		NIA	Rally Health. Inc.	Ownership	100.000	UnitedHealth Group Incorporated		
								GA	NIA	SHC Austin. Inc.	Ownership	51.000	UnitedHealth Group Incorporated		2
							Austin Center for Outpatient Surgery, L.P								2
		00000	27-2869469				Avella of Austin, Inc.	AZ	NI A	Apothecary Holdings, Inc.	Ownership		UnitedHealth Group Incorporated		
		00000	14-1971726				Avella of Columbus, Inc	AZ	NI A	Apothecary Holdings, Inc	Ownership		UnitedHealth Group Incorporated		
			13-4318552				Avella of Deer Valley, Inc	AZ	NI A	Apothecary Holdings, Inc.	Ownership		UnitedHealth Group Incorporated		
1 1			45-5239373				Avella of Denver, Inc.	AZ	NIA	Apothecary Holdings, Inc.	Ownership	100.000	UnitedHealth Group Incorporated		
			86-1044713				Avella of Gilbert, Inc.		NIA	Apothecary Holdings, Inc.	Ownership	100.000	UnitedHealth Group Incorporated		
							Avella of Las Vegas II, Inc.		NIA	Apothecary Holdings, Inc.	Ownership		UnitedHealth Group Incorporated		
		00000	46-0609947				Avella of Orlando, Inc.	AZ	NI A	Apothecary Holdings, Inc.	Ownership		UnitedHealth Group Incorporated		
		00000	26-0583808				Avella of Phoenix III, Inc	AZ	NI A	Apothecary Holdings, Inc.	Ownership		UnitedHealth Group Incorporated		
			27-0121303				Avella of Sacramento, Inc.	CA	NIA	Apothecary Holdings, Inc.	Ownership		UnitedHealth Group Incorporated		
			86-0819588				Avella of Scottsdale, Inc.		NIA	Apothecary Holdings, Inc.	Ownership	100.000	UnitedHealth Group Incorporated		
		00000	27-1688911				Avella of St. Louis, Inc.	AZ	NIA	Apothecary Holdings, Inc.	Ownership	100.000	UnitedHealth Group Incorporated		
		00000	36-4435924					FL	NIA		Ownership	100.000			
			30-4435924				Avella of Tampa, LLC	1FL	NIA	Apothecary Holdings, Inc.	Uwnership		UnitedHealth Group Incorporated		

											••••				
1	2	3	4	5	6	7	8	9	10	11	12	13	14	15	16
											Туре	lf			
											of Control	Control			
											(Ownership,	is		ls an	
						Name of Securities			Relation-		Board.	Owner-		SCA	
								- ·							
						Exchange		Domi-	ship		Management,	ship		Filing	
		NAIC				if Publicly Traded	Names of	ciliary	to		Attorney-in-Fact,	Provide		Re-	
Group		Company	ID	Federal		(U.S. or	Parent, Subsidiaries	Loca-	Reporting	Directly Controlled by	Influence,	Percen-	Ultimate Controlling	quired?	2
Code	Group Name	Code	Number	RSSD	CIK	International)	Or Affiliates	tion	Entity	(Name of Entity/Person)	Other)	tage	Entity(ies)/Person(s)	(Y/N)	*
	•		20-3253658				Avella of Tucson II. Inc.		NIA	Apothecary Holdings, Inc.	Ownership		UnitedHealth Group Incorporated		
			86-1044712				Avella of Tucson, Inc.	AZ	NIA	Apothecary Holdings, Inc.	Ownership.	100.000	UnitedHealth Group Incorporated		
			35-2563332				Avella Patient Access Program, Inc.	AZ	NIA	Apothecary Holdings, Inc.	Ownership	100.000	UnitedHealth Group Incorporated		
			20-4057813				Aveta Inc.	DE	NIA	Collaborative Care Holdings, LLC	Ownership		UnitedHealth Group Incorporated		
			30-0842394				AxelaCare Intermediate Holdings, LLC	DE	NIA	OptumRx. Inc.	Ownership		UnitedHealth Group Incorporated		
			61-1708598				AxelaCare, LLC		NIA	AxelaCare Intermediate Holdings, LLC	Ownership		UnitedHealth Group Incorporated		
		00000	72-1097827				B.R.A.S.S. Partnership in Commendam	LA	NIA	Surgery Center Holding, LLC	Ownership	67.940	UnitedHealth Group Incorporated		2
			98-1462787				Banmédica Colombia SpA		NIA	Banmédica Internacional SpA	Ownership		UnitedHealth Group Incorporated		
			98-1444151				Banmédica Internacional SpA	CHL	NIA	Banmédica S.A.	Ownership		UnitedHealth Group Incorporated		
			98-1444151				Banmédica Internacional SpA	CHL	NIA	Saden S.A.	Ownership		UnitedHealth Group Incorporated		
			98-1444151				Banmédica S.A.		NIA	Bordeaux Holding SpA	Ownership		UnitedHealth Group Incorporated		2
			26-1192066				Barranca Surgery Center, LLC		NIA	Beach Surgical Holdings LLC	Influence		UnitedHealth Group Incorporated		
			47-2083076				Barranca Surgery Center, LLC Beach Surgical Holdings II LLC		NIA	SCA Surgicare of Laguna Hills, LLC	Influence		UnitedHealth Group Incorporated		
			47-2083076					CA	NIA NIA		Ownership		UnitedHealth Group Incorporated		
			47-4504390				Beach Surgical Holdings III, LLC		NIA NIA	Surgicare of La Veta, Inc.					
							Beach Surgical Holdings LLC			SCA Surgicare of Laguna Hills, LLC	Influence		UnitedHealth Group Incorporated		
			88-0267857				Behavioral Healthcare Options, Inc.	NV	NIA	Sierra Health Services, Inc	Ownership		UnitedHealth Group Incorporated		
							Belleville Surgical Center, Ltd., an Illino	is							
		00000	75-2196889				Limited Partnership	IL	NI A	Surgicare of Belleville, LLC	Ownership	61.200	UnitedHealth Group Incorporated		
							Benefit Administration for the Self Employed								
			42-1485537				L.L.C	I A	NI A	HealthMarkets, LLC	Ownership		UnitedHealth Group Incorporated		
			46-1134506				Benefitter Insurance Solutions, Inc	DE	NI A	HealthMarkets Insurance Agency, Inc	Ownership		UnitedHealth Group Incorporated		
		00000	22-3858211				Bexar Imaging Center, LLC	TX	NIA	WellMed Networks, Inc	Influence		UnitedHealth Group Incorporated		
							Birmingham Outpatient Surgery Center, Ltd.,			Birmingham Outpatient Surgical Center, LLC					
		00000	63-0984076				an Alabama Limited Partnership	AL	NI A		Influence		UnitedHealth Group Incorporated		
		00000	63-0847380				Birmingham Outpatient Surgical Center, LLC .	DE	NI A	Surgery Center Holding, LLC	Ownership		UnitedHealth Group Incorporated		
			05-0359457				Blackstone Valley Surgicare GP, LLC	DE	NIA	Surgery Center Holding, LLC	Ownership		UnitedHealth Group Incorporated		
			62-1530122				Blue Ridge Day Surgery Center, L.P	TN	NI A	Blue Ridge GP, LLC	Influence		UnitedHealth Group Incorporated		
			27-2241593				Blue Ridge GP, LLC	NC	NIA	SCA-Blue Ridge, LLC	Ownership		UnitedHealth Group Incorporated		
							Boca Raton Outpatient Surgery & Laser Center	r,							
			65-0241934				Ltd		NIA	Surgery Center of Boca Raton, Inc.	Influence		UnitedHealth Group Incorporated		
							Boca Raton Outpatient Surgery & Laser Center	r.							
		00000	65-0241934				Ltd.		NIA	Surgery Center of Boca Raton, Inc.	Influence	10.000	UnitedHealth Group Incorporated		
			98-1396690				Bordeaux (Barbados) Holdings I, SRL	BRB	NIA	UnitedHealth Group International L.P.	Ownership.	100.000	UnitedHealth Group Incorporated		
			98-1396559				Bordeaux (Barbados) Holdings II, SRL	BRB	NIA	Bordeaux (Barbados) Holdings I. SRL	Ownership		UnitedHealth Group Incorporated		I
			98-1403634				Bordeaux (Barbados) Holdings III, SRL	BRB	NIA	Bordeaux (Barbados) Holdings II, SRL	Ownership		UnitedHealth Group Incorporated		T
			98-1398490				Bordeaux (Darbados) Hordings 111, one	CHL	NIA	Aquitania Chilean Holding SpA	Ownership		UnitedHealth Group Incorporated		
			82-3147824				Bordeaux International Holdings, Inc.	DE	NIA	UnitedHealth Group Incorporated	Ownership		UnitedHealth Group Incorporated		
			98-1390574				Bordeaux UK Holdings Limited		NIA	Bordeaux International Holdings, Inc.	Ownership	100.000	UnitedHealth Group Incorporated		
			98-1390374				Bordeaux UK Holdings II Limited		NIA	Bordeaux UK Holdings Limited	Ownership		UnitedHealth Group Incorporated		
			98-1391914				Bordeaux UK Holdings III Limited		NIA	Bordeaux UK Holdings II Limited	Ownership		UnitedHealth Group Incorporated		
			45-4147343				BOSC Holdings, LLC		NIA	SCA BOSC Holdings, LLC	Influence		UnitedHealth Group Incorporated		5
			40-414/040				DUGU HUTUTHYS, LLU	-	INI A	Amil Assistência Médica Internacional S.A.			on teonearth droup meorporated		····· ····
		00000	98-1112673				Bosque Medical Center Ltda.	BRA	NIA	Amiti Assistencia medica internacional S.A.	Ownership	00 640	UnitedHealth Group Incorporated	1	
			30-11120/3				busque medical center Ltda.		INI A	Fabra Emanana da Canalizza Una italia	ownersnip		uniteunearth broup incorporated		
		00000	00 1110070				Des us Medical Contra Ltda	004	NIL A	Esho — Empresa de Serviços Hospitalares	0	17.050	In the disc lab. On the later starts in	1	
			98-1112673				Bosque Medical Center Ltda.	BRA	NIA	5.A	Ownership		UnitedHealth Group Incorporated		
			20-2387834				Brandon Ambulatory Surgery Center, LC	FL	NIA	SCA-Brandon, LLC	Ownership		UnitedHealth Group Incorporated		
			11-2997132				BriovaRx Infusion Services 100, Inc.	NY	NIA	BriovaRx Infusion Services, Inc.	Ownership		UnitedHealth Group Incorporated		
		00000	11-3485985				BriovaRx Infusion Services 101, Inc.	NY	NI A	BriovaRx Infusion Services 100, Inc	Ownership		UnitedHealth Group Incorporated		
			90-0884047				BriovaRx Infusion Services 102, LLC	DE	NI A	BriovaRx Infusion Services, Inc.	Ownership		UnitedHealth Group Incorporated		
			27-1533840				BriovaRx Infusion Services 103, LLC	DE	NI A	Serquinox Holdings LLC	Ownership		UnitedHealth Group Incorporated		
			57-0861358				BriovaRx Infusion Services 200, Inc.	SC	NI A	Ambient Healthcare, Inc	Ownership		UnitedHealth Group Incorporated		
		00000	55-0802777				BriovaRx Infusion Services 201, Inc.	FL	NI A	Ambient Healthcare, Inc	Ownership		UnitedHealth Group Incorporated		
		00000	00 4004440	1		1	Determine Determine Operations 000 last		NIA	Ambient Healthcare, Inc.	Ownership	100.000	UnitedHealth Group Incorporated	1	1
			20-4881413 33-1012700				BriovaRx Infusion Services 202, Inc BriovaRx Infusion Services 203, Inc	FL FL	NIA NIA	Ambient Healthcare, Inc.	Ownership		UnitedHealth Group Incorporated		

1	2	3	4	5	6	7	8	9	10	11	12	13	14	15	16
											Туре	lf			
											of Control	Control			
											(Ownership,	is		ls an	
						Name of Securities			Relation-		Board,	Owner-		SCA	
						Exchange		Domi-	ship		Management,	ship		Filing	
		NAIC				if Publicly Traded	Names of	ciliary	to		Attorney-in-Fact,	Provide		Re-	
Group		Company	ID	Federal		(U.S. or	Parent, Subsidiaries	Loca-	Reporting	Directly Controlled by	Influence,	Percen-	Ultimate Controlling	quired?	
Code	Group Name	Code	Number	RSSD	CIK	International)	Or Affiliates	tion	Entity	(Name of Entity/Person)	Other)	tage	Entity(ies)/Person(s)	(Y/N)	*
			55-0802774				BriovaRx Infusion Services 204, Inc.	FL	NIA	Ambient Healthcare, Inc.	Ownership	100.000	UnitedHealth Group Incorporated		
			26-3738273				BriovaRx Infusion Services 205, Inc.	FL	NI A	Ambient Healthcare, Inc.	Ownership	100.000	UnitedHealth Group Incorporated		
			63-1284325				BriovaRx Infusion Services 206, Inc.	AL	NIA	Ambient Healthcare, Inc.	Ownership	100.000	UnitedHealth Group Incorporated		
			63-0964525				BriovaRx Infusion Services 207, Inc.	AL		BriovaRx Infusion Services 206, Inc	Ownership	100.000	UnitedHealth Group Incorporated		
			20-4963945				BriovaRx Infusion Services 208, Inc.	NC	NIA	Ambient Healthcare, Inc.	Ownership	100.000	UnitedHealth Group Incorporated		
			55-0802779				BriovaRx Infusion Services 209, Inc.	GA	NIA	Ambient Healthcare, Inc.	Ownership	100.000	UnitedHealth Group Incorporated		
			75-2196224				BriovaRx Infusion Services 301, LP BriovaRx Infusion Services 301, LP	0K		BriovaRx Infusion Services, Inc BriovaRx Infusion Services 305. LLC	Ownership	99.950	UnitedHealth Group Incorporated		
			27-0668812				BriovaRx Infusion Services 301, LP BriovaRx Infusion Services 302, LLC	0K NE		BriovaRx Infusion Services 305, LLC BriovaRx Infusion Services, Inc.	Ownership Ownership	0.050	UnitedHealth Group Incorporated UnitedHealth Group Incorporated		
			26-2565032				BriovaRx Infusion Services 302, LLC	DE		BriovaRx Infusion Services, Inc.	Ownership	100.000	UnitedHealth Group Incorporated		
			20-2505052				BriovaRx Infusion Services 305, LLC	DE		SCP Specialty Infusion, LLC	Ownership	100.000	UnitedHealth Group Incorporated		
			02-0653265				Briovanx Infusion Services 300, LLC			SCP Specialty Infusion, LLC	Ownership	100.000	UnitedHealth Group Incorporated	·	1
			26-4312858				Briovanx Infusion Services 401, LLC	CA		SCP Specialty Infusion, LLC	Ownership	100.000	UnitedHealth Group Incorporated		
			47-0941801				BriovaRx Infusion Services 402, LLC	CA	NIA	SCP Specialty Infusion, LLC	Ownership.	100.000	UnitedHealth Group Incorporated		1
			93-1103256				BriovaRx Infusion Services 404, LLC	0R		SCP Specialty Infusion, LLC	Ownership	100.000	UnitedHealth Group Incorporated		
			27-3918706				BriovaRx Infusion Services, Inc.	DE	NIA	AxelaCare, LLC	Ownership	100.000	UnitedHealth Group Incorporated		
			20-4515146				BriovaRx of California. Inc.	CA	NIA	Salveo Specialty Pharmacy, Inc.	Ownership	100.000	UnitedHealth Group Incorporated		
			11-3647935				BriovaRx of Florida, Inc.	DE		OptumRx PBM of Illinois, Inc.	Ownership	100.000	UnitedHealth Group Incorporated		
			27-1930321				BriovaRx of Georgia, LLC	AL	NI A	BriovaRx, LLC	Ownership	100.000	UnitedHealth Group Incorporated		
			46-2731176				BriovaRx of Indiana, LLC	IN	NIA	OptumRx PBM of Illinois, Inc	Ownership	100.000	UnitedHealth Group Incorporated		
			46-2790537				BriovaRx of Louisiana, L.L.C	LA		BriovaRx, LLC	Ownership	100.000	UnitedHealth Group Incorporated		
			01-0516051				BriovaRx of Maine, Inc	ME		OptumRx PBM of Illinois, Inc	Ownership	100.000	UnitedHealth Group Incorporated		
			27-3331130				BriovaRx of Massachusetts, LLC	MA		OptumRx PBM of Illinois, Inc	Ownership		UnitedHealth Group Incorporated		
			45-2532834				BriovaRx of Nevada, LLC	NV		OptumRx PBM of Illinois, Inc	Ownership	100.000	UnitedHealth Group Incorporated		
			74-3103518				BriovaRx of New York, Inc	NY		Salveo Specialty Pharmacy, Inc.	Ownership	100.000	UnitedHealth Group Incorporated		
			20-2719823				BriovaRx of Texas, Inc.	TX		BriovaRx of Florida, Inc.	Ownership	100.000	UnitedHealth Group Incorporated		
			82-4030553				BriovaRx Specialty, LLC	DE		OptumRx Administrative Services, LLC	Ownership	100.000	UnitedHealth Group Incorporated		
			55-0824381 45-2314634				BriovaRx, LLC BSC Holdings, LLC	AL		BriovaRx of Maine, Inc SCA Indiana Holdings, LLC	Ownership Influence	100.000 49.000	UnitedHealth Group Incorporated UnitedHealth Group Incorporated		
			45-2314634				Cabin Enterprises, LLC	DE		Cabin Holdings, LLC	Ownership	100.000	UnitedHealth Group Incorporated		5
			47-4264867				Cabin Holdings, LLC	DE		OptumHealth Holdings, LLC	Ownership	100.000	UnitedHealth Group Incorporated		
			61-1732160				California MedTrans Network IPA LLC	CA		California MedTrans Network MSO LLC	Ownership	100.000	UnitedHealth Group Incorporated		
			36-4780748				California MedTrans Network MSO LLC	CA		National MedTrans. LLC	Ownership.	100.000	UnitedHealth Group Incorporated		
			81-0881243				California Spring Holdings, PC	CA		Physician(s) owned	Influence	0.000	UnitedHealth Group Incorporated		4
			52-1597478				Camp Hill Ambulatory Centers		NIA	Camp Hill-SCA Centers, LLC	Influence	49.000	UnitedHealth Group Incorporated		5
[]			52-1597484				Camp Hill-SCA Centers, LLC	DE	NIA	SC Affiliates, LLC	Ownership	_100.000	UnitedHealth Group Incorporated		
			27-3955254				Capital City Medical Group, L.L.C.	LA	NI A	UnitedHealthcare, Inc.	Ownership	100.000	UnitedHealth Group Incorporated		
			46-1981651				Cardio Management, Inc.	DE	NI A	OrthoNet Holdings, Inc.	Ownership	_100.000	UnitedHealth Group Incorporated		
			20-8375685				Care Improvement Plus Group Management, LLC _	MD	NI A	XLHealth Corporation	Ownership	100.000	UnitedHealth Group Incorporated		
							Care Improvement Plus of Texas Insurance								
0707 Un it	tedHealth Group Incorporated		45-4976934				Company	TX	IA	XLHealth Corporation	Ownership	100.000	UnitedHealth Group Incorporated		
							Care Improvement Plus South Central Insurance								
0707 Unit	tedHealth Group Incorporated		20-3888112				Company	AR	IA	XLHealth Corporation	Ownership	100.000	UnitedHealth Group Incorporated		
							Care Improvement Plus Wisconsin Insurance								
0707 Unit	tedHealth Group Incorporated		27-5038136				Company	WI	IA	XLHealth Corporation	Ownership	100.000	UnitedHealth Group Incorporated		
		00000	98-1328471				Casa de Saúde Santa Therezinha Ltda	BRA		Hospital Alvorada de Taguatinga Ltda	Ownership		UnitedHealth Group Incorporated	-	2
		00000	00 4000474					004		Esho — Empresa de Serviços Hospitalares		0.000			
			98-1328471				Casa de Saúde Santa Therezinha Ltda.	BRA	NIA	S.A.	Ownership		UnitedHealth Group Incorporated	-	2
			82-5207935 20-5807941				Castle Rock SurgiCenter, LLC Catalyst360, LLC	CO DE	NIA NIA	SCA-Castle Rock, LLC Optum Services, Inc.	Ownership	55.000	UnitedHealth Group Incorporated UnitedHealth Group Incorporated		2
		00000	20-080/941				Catalyst360, LLC Catamaran Finance (Ireland) Unlimited Company		NI A	optum Services, inc.	Ownership		Unitedmeatin Group Incorporated	.	
							Gatamatan Finance (Trefanu) Unifiniteu Company	IRL	NIA	Catamaran S.á.r.l.	Ownership	100.000	UnitedHealth Group Incorporated		
			98-1069737				Catamaran S.á.r.l.	LUX		UnitedHealthcare Europe S.á r.I.	Ownership		UnitedHealth Group Incorporated		
[00000					CDC Holdings Colombia S.A.S.	COL		Bordeaux UK Holdings II Limited	Ownership		UnitedHealth Group Incorporated	.	1
L							1000			Serveran on norunigo II Elimitou	1 v		anteshourth or oup moor poratou		<u></u>

1 1	2	3	4	5	6	7	8	9	10	11	12	13	14	15	16
											Туре	If			
											of Control	Control			
											(Ownership,	is		ls an	
						Name of Securities			Relation-		Board,	Owner-		SCA	
						Exchange		Domi-	ship		Management,	ship		Filing	
		NAIC				if Publicly Traded	Names of	ciliary	to		Attorney-in-Fact,	Provide		Re-	
0		-	10	Fadaral						Disc attack of a stand load by a			Lillting at a Compton IIin a		,
Group		Company	ID	Federal		(U.S. or	Parent, Subsidiaries	Loca-	Reporting	Directly Controlled by	Influence,	Percen-	Ultimate Controlling	quired?	<i>.</i>
Code	Group Name	Code	Number	RSSD	CIK	International)	Or Affiliates	tion	Entity	(Name of Entity/Person)	Other)	tage	Entity(ies)/Person(s)	(Y/N)	*
		00000	27-2533497				Cedar Park Surgery Center, LLC	TX	NIA	SCA Cedar Park Holdings, LLC	Ownership		UnitedHealth Group Incorporated		
							Cemed Care — Empresa de Atendimento Clínico			Amil Assistência Médica Internacional S.A.					
			98-1111491				Geral Ltda.	BRA	NIA		Ownership	99, 990	UnitedHealth Group Incorporated		
							Cemed Care — Empresa de Atendimento Clínico			Esho — Empresa de Servicos Hospitalares					
		00000	98-1111491				Geral Ltda.	BRA	NIA	S.A.	Ownership	0.000	UnitedHealth Group Incorporated		
			33-0483510				Centers for Family Medicine, GP	CA	NIA	MHIPA Physician Two Holdco	Influence.		UnitedHealth Group Incorporated		
								CA	NIA						
			33-0483510				Centers for Family Medicine, GP			MH Physician Three Holdco	Influence		UnitedHealth Group Incorporated		
		00000	98–1448150				Central de Compras SpA	CHL	NI A	Inversiones Clínicas Santa María S.A	Ownership		UnitedHealth Group Incorporated		
		00000	45-4131797				Central Indiana Care Organization, LLC	IN	NIA	AHN Target Holdings, LLC	Ownership		UnitedHealth Group Incorporated		
			45-5600514				Central Ohio Care Organization, LLC	0H DE	NI A	AHN Target Holdings, LLC	Ownership		UnitedHealth Group Incorporated		
			30-1080342				CentrifyHealth, LLC	DE	NI A	UnitedHealth Group Incorporated	Ownership	100.000	UnitedHealth Group Incorporated		
		00000					CentriHealth UK Limited	GBR		CentrifyHealth, LLC	Ownership		UnitedHealth Group Incorporated		
							Centro de Entrenamiento en Reanimación y				owner owner.				
							Prevención Limitada (CERP)	CHL	NIA	Clínica Dávila y Servicios Médicos S.A	Ownership.	99.000	UnitedHealth Group Incorporated		
								UNL	NIA	CITITICA DAVITA Y SELVICIOS MEUTOOS S.A	Owner strip		on teunearth droup moorporated		
							Centro de Entrenamiento en Reanimación y								
		00000					Prevención Limitada (CERP)	CHL	NI A	Servicios Integrados de Salud Ltda	Ownership	1.000	UnitedHealth Group Incorporated		
							Centro de Servicios Compartidos Banmédica								
		00000	. 98-1450490				S.A.	CHL	NIA	Banmédica S.A.	Ownership		UnitedHealth Group Incorporated		1
										Esho — Empresa de Serviços Hospitalares					
							Centro Médico Hospitalar Pitangueiras Ltda.	BRA	NIA	S.A.	Ownership	100.000	UnitedHealth Group Incorporated		
							Centro Médico Hospitalar Pitangueiras Ltda.	BRA	NIA	Hospital Alvorada de Taguatinga Ltda	Ownership		UnitedHealth Group Incorporated		
			98-1457197				Centro Médico Odontológico Americano S.A.C.	PER		Pacífico S.A. Entidad Prestadora de Salud	Ownership		UnitedHealth Group Incorporated		1
							Centro medico odontorogico Americano S.A.C.			Esho — Empresa de Servicos Hospitalares	owner simp		on teulearth droup meorporateu		
		00000	00.4040404					BRA			o 1.	100,000			
		00000					Centro Médico PJ Ltda.			S.A	Ownership		UnitedHealth Group Incorporated		
		00000	98-1310461				Centro Médico PJ Ltda	BRA	NI A	Hospital Alvorada de Taguatinga Ltda	Ownership		UnitedHealth Group Incorporated		
		00000	98-1451635				Centromed Quilpué S.A.	CHL	NIA	Administradora Médica Centromed S.A.	Ownership		UnitedHealth Group Incorporated		
		00000					Centros Médicos y Dentales Multimed Ltda	CHL	NIA	Omesa S.A.	Ownership		UnitedHealth Group Incorporated		
							Centros Médicos y Dentales Multimed Ltda	CHL	NIA	Clínica Dávila y Servicios Médicos S.A	Ownership		UnitedHealth Group Incorporated		
			47-4823023				Centura-SCA Holdings, LLC	CO	NIA	Surgery Center of Colorado Springs, LLC	Influence		UnitedHealth Group Incorporated		
			46-1454664				Channel Islands Surgicenter Properties, LLC	DE		SCA Holding Company, Inc.	Ownership		UnitedHealth Group Incorporated		2
							Charleston Surgery Center Limited Partnership			contributing company, the.					
			58-1709761				Charleston Surgery Center Limited Partnership	SC.	NIA	SCA-Charleston, LLC	Influence	20,343	UnitedHealth Group Incorporated		5
		00000	. 82-3973199				Charleston Surgery Properties, LLC	DE	NI A	SCA-Charleston, LLC	Ownership		UnitedHealth Group Incorporated		
		00000	56-1449531				Charlotte Surgery Center, LLC	NC		Charlotte-SC, LLC	Influence		UnitedHealth Group Incorporated	.	
		00000	62-1262567				Charlotte-SC, LLC	DE		SC Affiliates, LLC	Ownership		UnitedHealth Group Incorporated		
			26-2389638				Childrens Surgery Center, LLC	FL	NI A	SCA-Central Florida, LLC	Ownership	52.202	UnitedHealth Group Incorporated	.	2
			98-1093539				ChinaGate (Hong Kong) Limited	CHN	NIA	Optum, Inc.	Ownership.	100.000	UnitedHealth Group Incorporated		
			62-1510209				Citrus Regional Surgery Center, L.P.	TN	NIA	SCA-Citrus, Inc.	Ownership		UnitedHealth Group Incorporated		2
			20-3742012				Cleburne Surgical Center, LLC	TX	NIA	THR-SCA Holdings. LLC	Influence		UnitedHealth Group Incorporated	1	5
			98-1459640				Clínica Alameda S.A.		NIA	Vidaintegra S.A.	Ownership		UnitedHealth Group Incorporated		
			98-1459640				Clínica Alameda S.A.	CHL	NIA	Saden S.A.	Ownership			·	
													UnitedHealth Group Incorporated		
		00000					Clínica Bío Bío S.A.	CHL	NI A	Inversiones Clínicas Santa María S.A	Ownership		UnitedHealth Group Incorporated	·	
		00000	98–1442191				Clínica Ciudad del Mar S.A	CHL	NIA	Inversiones Clínicas Santa María S.A	Ownership		UnitedHealth Group Incorporated		
		00000	98-1446132				Clínica Dávila y Servicios Médicos S.A	CHL	NI A	Banmédica S.A	Ownership		UnitedHealth Group Incorporated	.	
		00000	98-1446132				Clínica Dávila y Servicios Médicos S.A	CHL	NIA	Clínica Santa María S.A	Ownership		UnitedHealth Group Incorporated		
			l				Clínica del Country S.A.	COL	NIA	Banmédica Internacional SpA	Ownership		UnitedHealth Group Incorporated		
			1				Clínica Médico Cirúrgica de Santa Tecla, S.A.				· · · · · · · · · · · · · · · · · · ·		the second se		1
		00000	98-1350667			1		PRT	NIA	Lusíadas, SGPS, S.A.	Ownership	100.000	UnitedHealth Group Incorporated		
		00000					Clinica Oftalmologica Danilo de Castro			Lusiaudo, UUIO, O.A.	omiorallip		on tourearth group moorporated		
		00000	00 1007005					004	ALC A	Use that Alexande de T. Al. 141	0	00,000			~
		00000	98–1337965				Sociedade Simples	BRA	NI A	Hospital Alvorada de Taguatinga Ltda	Ownership		UnitedHealth Group Incorporated		
			1			1	Clinica Oftalmologica Danilo de Castro		1	Lotten-Eyes Oftalmologia Clinica e	1				
						1	Sociedade Simples	BRA	NI A	Cirurgica Ltda.	Ownership	0.333	UnitedHealth Group Incorporated	1	
		00000	98-1337965					DHA	NIA	ullulyida Liua.	Owner Simp		on teunearth droup moorporateu		
		00000	98–1337965				Clínica San Borja (La Esperanza del Perú		NIA		owner ant p		on teunearth group moorporated		

	<u>^</u>	•			•	-	•	-	10		10	10		1 1 -	
1	2	3	4	5	6	7	8	9	10	11	12	13	14	15	16
											Type	lf			
											of Control	Control			
											(Ownership,			ls an	
												is			
						Name of Securities			Relation-		Board,	Owner-		SCA	
						Exchange		Domi-	ship		Management,	ship		Filing	
		NAIC				if Publicly Traded	Names of	ciliary	to		Attorney-in-Fact,	Provide		Re-	
		-													
Group		Company	ID	Federal		(U.S. or	Parent, Subsidiaries	Loca-	Reporting	Directly Controlled by	Influence,	Percen-	Ultimate Controlling	quired?	
Code	Group Name	Code	Number	RSSD	CIK	International)	Or Affiliates	tion	Entity	(Name of Entity/Person)	Other)	tage	Entity(ies)/Person(s)	(Y/N)	*
	•	00000	98-1462343				Clínica San Felipe S.A.	PER	NIA	Pacífico S.A. Entidad Prestadora de Salud .	Ownership	93.740	UnitedHealth Group Incorporated		1
			98-1455936				Clínica Sánchez Ferrer S.A.	PER	NIA	Pacífico S.A. Entidad Prestadora de Salud	Ownership		UnitedHealth Group Incorporated		4
			98-1442754				Clínica Santa María S.A.	CHL	NIA	Banmédica S.A.			UnitedHealth Group Incorporated		
											Ownership				£
		00000	98–1442745				Clínica Vespucio S.A	CHL	NI A	Inversiones Clínicas Santa María S.A	Ownership		UnitedHealth Group Incorporated		
		00000	20-2236024				Clinton Partners, LLC	MI	NI A	HFHS-SCA Holdings, LLC	Influence		UnitedHealth Group Incorporated		5
			98-1350671				CLISA - Clínica de Santo António, S.A.	PRT	NI A	Lusíadas, SGPS, S.A.	Ownership		UnitedHealth Group Incorporated		
							CMO - Centro Médico de Oftalmologia S/S Ltda.				·				
			98-1337968					BRA	NIA	Hospital Alvorada de Taguatinga Ltda	Ownership	99 000	UnitedHealth Group Incorporated		
							CMO — Centro Médico de Oftalmologia S/S Ltda.	p in		Lotten-Eyes Oftalmologia Clinica e	owner amp				
		00000	00 1007000				uno – centro medico de ortannorogia 5/5 Elda.	004			0	1 000	In the distribution of the second states of the sec	1	
		00000	98–1337968					BRA		Cirurgica Ltda.	Ownership	1.000	UnitedHealth Group Incorporated		
			1			1	CMS — Central de Manipulação e Serviços	1		COI — Clínicas Oncológicas Integradas S.A.	1			1	
			98-1277015				Farmacêuticos S.A.	BRA	NI A		Ownership		UnitedHealth Group Incorporated		
								1		Rocky Mountain Health Maintenance				1	
		00000	71-0873411				CNIC Health Solutions, Inc.	CO	NIA	Organization, Incorporated	Ownership	100 000	UnitedHealth Group Incorporated	1	
							Coachella Vallev Physicians of PrimeCare.			organization, moorporatoa					
		00000	56-2674371			1	Inc.	CA	NIA	PrimeCare of Riverside. Inc.	Ownership.	100,000	UnitedHealth Group Incorporated	1	
								UA	NIA	Primecare of Riverside, Inc.	Ownership		UnitedHealth Group Incorporated		
							Coalition for Advanced Pharmacy Services,								
			27-1193028				Inc	DE	NIA	OptumRx Health Solutions, LLC	Ownership		UnitedHealth Group Incorporated		
							Coalition for Advanced Pharmacy Services,				-				
		00000	27-1193028				Inc.	DE	NIA	OptumRx PBM of Maryland, LLC	Ownership	5 341	UnitedHealth Group Incorporated		
							Coalition for Advanced Pharmacy Services,			op taning i bin of mary rand, EEO					
		00000	07 1100000					DE	NIL A	0 ton line in Rhamman Ormiters 110	O manaki i	1 077	In the late Course Incomented		
		00000	27-1193028				Inc.	DE	NI A	Optum Hospice Pharmacy Services, LLC	Ownership		UnitedHealth Group Incorporated		
							Coalition for Advanced Pharmacy Services,								
		00000	27-1193028				Inc	DE	NI A	OptumRx Home Delivery of Ohio, LLC	Ownership	0.116	UnitedHealth Group Incorporated		
		00000	98-1276040				COI - Clínicas Oncológicas Integradas S.A	BRA	NI A	COI Participações S.A.	Ownership		UnitedHealth Group Incorporated		
										Esho — Empresa de Serviços Hospitalares					
			98-1275801				COI Participações S.A	BRA		S.A.	Ownership		UnitedHealth Group Incorporated		2
			27-2337616				Collaborative Care Holdings, LLC	DE		OptumHealth Holdings, LLC	Ownership		UnitedHealth Group Incorporated		····· · · · · · · · · · · · · · · · ·
		00000	27-2337487				Collaborative Care Services, Inc	DE		Collaborative Care Holdings, LLC	Ownership		UnitedHealth Group Incorporated		
		00000	45-2614005				Collaborative Realty, LLC	NY		Collaborative Care Holdings, LLC	Ownership		UnitedHealth Group Incorporated		
							Colmedica Medicina Prepagada	COL	NI A	Banmédica S.A.	Ownership		UnitedHealth Group Incorporated		
			84-1160450				Colorado Springs Surgery Center, Ltd.	CO	NI A	SCA-Colorado Springs, LLC	Ownership	95.000	UnitedHealth Group Incorporated		2
			11-3647007				Comfort Care Transportation, LLC	TX		WellMed Medical Management, Inc.	Ownership.		UnitedHealth Group Incorporated		
							Connecticut Surgery Center, Limited			and a mourour management, no	ee. ep.				
		00000	06-1592173				Partnership	CT	NIA	Connecticut Surgical Center, LLC	Ownership	E4 000	UnitedHealth Group Incorporated	1	<u>^</u>
															2
		00000	26-1313646				Connecticut Surgery Properties, LLC	DE	NIA	Connecticut Surgical Center, LLC	Ownership		UnitedHealth Group Incorporated		+
		00000	06-1156342				Connecticut Surgical Center, LLC	DE	NI A	Surgical Care Affiliates, LLC	Ownership		UnitedHealth Group Incorporated		2
		00000	98-1448720				Constructora e Inmobiliaria Magapoq S.A	CHL	NI A	Banmédica S.A.	Ownership		UnitedHealth Group Incorporated		
			98-1448720				Constructora e Inmobiliaria Magapoq S.A	CHL	NIA	Inmobiliaria Apoquindo 3600 Ltda.	Ownership		UnitedHealth Group Incorporated		1
			20-0231080				Consumer Wellness Solutions. Inc.	DE		Optum Services. Inc.	Ownership		UnitedHealth Group Incorporated		
			20-2595593				Corpus Christi Endoscopy Center, L.L.P.	TX		SCA Pacific Holdings, Inc.	Influence		UnitedHealth Group Incorporated		5
															······ ·····
		00000					Country Scan Ltda.	COL		Patrimonio Autónomo Nueva Clínica - PANC.	Ownership		UnitedHealth Group Incorporated		
		00000	26-0080565				Cypress Care, Inc.	DE	NI A	Healthcare Solutions, Inc	Ownership		UnitedHealth Group Incorporated		
		00000	63-1263704				Danbury Surgical Center, L.P.	GA		SCA Danbury Surgical Center, LLC	Ownership		UnitedHealth Group Incorporated		2
							David Moen, M.D. P.C.	NY	NIA	Orthology, Inc.	Influence		UnitedHealth Group Incorporated		4
			45-2380022				David R. Ferrell, M.D., P.C.	NV	NIA	Physician(s) owned	Influence		UnitedHealth Group Incorporated		4
		00000					Day-Op Center of Long Island Inc.	NY	NIA	Physician(s) owned	Influence		UnitedHealth Group Incorporated		4
								DE							
			50.404.470				Day-Op Surgery Consulting Company, LLC			ProHEALTH Medical Management, LLC	Ownership		UnitedHealth Group Incorporated		+
		00000	52–1811176				DBP Services of New York IPA, Inc.	NY	NI A	Dental Benefit Providers, Inc	Ownership		UnitedHealth Group Incorporated		
			1			1	Dental Benefit Providers of California, Inc.	1			1			1	1
			52-1452809					CA	IA	Dental Benefit Providers, Inc.	Ownership		UnitedHealth Group Incorporated		
0707 United	Health Group Incorporated		36-4008355				Dental Benefit Providers of Illinois, Inc.	IL	IA	Dental Benefit Providers, Inc.	Ownership		UnitedHealth Group Incorporated		
	and a start and a start	00000	41-2014834				Dental Benefit Providers. Inc.			United HealthCare Services, Inc.	Ownership		UnitedHealth Group Incorporated		[
		00000	47-0926556				Denton Surgery Center, LLC	TX		THR-SCA Holdings, LLC	Influence		UnitedHealth Group Incorporated		5
1			141-0920000				Denion Surgery Center, LLC	I I Å	LNI A	INN-SUA NUIDINGS, LLU	IIIIIuence		Unitedmealth Group Incorporated		Q

														r	
1	2	3	4	5	6	7	8	9	10	11	12	13	14	15	16
											Type	lf			
												0			
											of Control	Control			
											(Ownership,	is		ls an	
						Name of Securities			Relation-		Board.	Owner-		SCA	
								Dami			,				
						Exchange		Domi-	ship		Management,	ship		Filing	
		NAIC				if Publicly Traded	Names of	ciliary	to		Attorney-in-Fact,	Provide		Re-	
Group		Company	ID	Federal		(U.Ś. or	Parent, Subsidiaries	Loca-	Reporting	Directly Controlled by	Influence,	Percen-	Ultimate Controlling	quired?	
Code	Group Name	Code	Number	RSSD	CIK	International)	Or Affiliates	tion	Entity	(Name of Entity/Person)	Other)	tage	Entity(ies)/Person(s)	(Y/N)	*
Coue	Gloup Name			ROOD	UIN	international)						<u> </u>		(1/N)	
		00000	. 82-1436601				Derry Surgical Center, LLC	NH	NI A	SCA-Derry, LLC	Ownership		UnitedHealth Group Incorporated		2
			98-1460401				Diagnóstico Ecotomográfico Centromed Ltda	CHL	NI A	Administradora Médica Centromed S.A.	Ownership		UnitedHealth Group Incorporated		
			98-1460347				Diasnóstico por Imágenes Centromed Ltda.	CHL	NIA	Administradora Médica Centromed S.A.	Ownership		UnitedHealth Group Incorporated		
			98-1460347				Diasnóstico por Imágenes Centromed Ltda.	CHL	NIA	Centromed Quilpué S.A.	Ownership	6.660	UnitedHealth Group Incorporated		
		00000	33-0292435				Digestive Disease Center, L.P.	CA	NIA	Beach Surgical Holdings LLC	Influence	51.000	UnitedHealth Group Incorporated		5
							Digestive Disease Genter, L.F.	UA	NIA		IIII Iuelice		onitedhearth droup meorporated		····· · ····
										Esho — Empresa de Serviços Hospitalares					
		00000	98-1285762				Dilab Medicina Nuclear Ltda.	BRA	NIA	S.A	Ownership		UnitedHealth Group Incorporated		2
			30-0238641				Distance Learning Network, Inc.	DE	NIA	OptumHealth Holdings, LLC	Ownership		UnitedHealth Group Incorporated		
							Doctor + S.A.C.	PER	NIA	Pacífico S.A. Entidad Prestadora de Salud	Ownership	99.900	UnitedHealth Group Incorporated		1
			82-5264853				Dry Creek Surgery Center, LLC		NIA	SCA-DRY CREEK. LLC	Ownership		UnitedHealth Group Incorporated		2
		00000	82-5181311				DTC Surgery Center, LLC	CO	NIA	SCA-DTC Holdings. LLC		55.000	UnitedHealth Group Incorporated		
											Ownership				2
			. 27-2103713				Dublin Surgery Center, LLC	OH	NI A	SCA-Dublin, LLC	Ownership		UnitedHealth Group Incorporated		2
		00000		.			Duncan Printing Services, LLC	SC	NI A	UnitedHealthcare Insurance Company	Ownership		UnitedHealth Group Incorporated		
			04-3106404				Durable Medical Equipment, Inc.	MA	NIA	Physician(s) owned	Influence	0.000	UnitedHealth Group Incorporated		4
			59-3625966				DWIC of Tampa Bay, Inc.	FL	NIA	MedExpress Development, LLC	Ownership	100.000	UnitedHealth Group Incorporated		
			59-3705426				E Street Endoscopy, LLC		NIA	West Coast Endoscopy Holdings, LLC	Ownership	51.000			2
								FL					UnitedHealth Group Incorporated		2
		00000	. 95-4660712				Ear Professionals International Corporation .	DE	NI A	Specialty Benefits, LLC	Ownership		UnitedHealth Group Incorporated		
			02-0593133				East Brunswick Surgery Center, LLC	NJ	NIA	ASC Holdings of New Jersey, LLC	Ownership		UnitedHealth Group Incorporated		2
			71-0923682				eCode Solutions, LLC	DE	NI A	Surgical Care Affiliates, LLC	Ownership	100.000	UnitedHealth Group Incorporated		
		00000	84-1162764				Electronic Network Systems, Inc.	DE.	NIA	OptumInsight, Inc.	Ownership	100.000	UnitedHealth Group Incorporated		
							Liectionic Network Systems, Inc.	UL			owner simp		on teulearth droup meorporated		
										Amil Assistência Médica Internacional S.A.					
		00000	. 98-1339173				Elual Participações S.A.	BRA	NIA		Ownership		UnitedHealth Group Incorporated		
										Esho — Empresa de Serviços Hospitalares					
		00000	98-1339173				Elual Participações S.A.	BRA	NIA	S.A.	Ownership	40.000	UnitedHealth Group Incorporated		
										North American Medical Management					
							Empire Physician Management Company, LLC	CA	NIA	California, Inc.	Ownership		UnitedHealth Group Incorporated		
		00000	. 33-0181426				Empire Physicians' Medical Group, Inc	CA	NI A	NAMM Medical Group Holdings, Inc	Influence		UnitedHealth Group Incorporated		5
			26-4682368				Employers' Health Choice PPO, Inc.	AR	NIA	HealthSCOPE Benefits, Inc.	Ownership		UnitedHealth Group Incorporated		2
							Empremédica S. A.	PER	NIA	Banmédica S.A.	Ownership		UnitedHealth Group Incorporated		1
		00000	47-3495605				Endoscopy Center Affiliates, Inc.	DE	NIA	National Surgery Centers, LLC	Ownership	100.000	UnitedHealth Group Incorporated		
							EP Campus I, LLC		NIA	UnitedHealthcare Insurance Company	Ownership	100.000	UnitedHealth Group Incorporated		
								DE	NIA		ownership		unitedhearth droup mcorporated		
			1				Esho — Empresa de Serviços Hospitalares S.A.			Amil Assistência Médica Internacional S.A.	la sa				
		00000						BRA	NI A		Ownership		UnitedHealth Group Incorporated		2
		1					Etho - Empresa de Tecnologia Hospitalar Ltda.			Amil Assistência Médica Internacional S.A.				I	
			98-1122399					BRA	NIA		Ownership	90.060	UnitedHealth Group Incorporated		2
			86-0964571				Evercare Collaborative Solutions, Inc.	DE	NIA	Ovations, Inc.	Ownership	100.000	UnitedHealth Group Incorporated		
										Esho — Empresa de Serviços Hospitalares	•				·
		00000	00 4444000					224				00,000			
		00000	. 98-1111239				Excellion Serviços Biomédicos Ltda.	BRA	NI A	S.A	Ownership		UnitedHealth Group Incorporated		2
			1							Cemed Care — Empresa de Atendimento Clínico					
		00000	98-1111239				Excellion Serviços Biomédicos Ltda.	BRA	NI A	Geral Ltda.	Ownership		UnitedHealth Group Incorporated		2
			20-0087132				Excelsion Insurance Brokerage, Inc.	DE.	NIA	HealthMarkets Insurance Agency, Inc.	Ownership.	100.000	UnitedHealth Group Incorporated		
			11-3669765				Executive Health Resources, Inc.	PA	NIA	OptumInsight, Inc.	Ownership	100.000	UnitedHealth Group Incorporated		
															·····
		00000	. 30-0701899				Executive Surgery Center, LLC	TX	NI A	SCA-Houston Executive, LLC	Ownership		UnitedHealth Group Incorporated		2
			1							UnitedHealthcare Global Medical (UK)					
			98-1259260				Exploration for Mine Clearance LLC	I RQ	NI A	Limited	Ownership		UnitedHealth Group Incorporated		
		00000	88-0223385				Family Health Care Services	NV	NIA	Sierra Health Services, Inc	Ownership	100.000	UnitedHealth Group Incorporated	I	
		00000	88-0257036				Family Home Hospice, Inc.	NV	NIA	Sierra Health Services, Inc.	Ownership	100.000	UnitedHealth Group Incorporated		
										010114 Hoartin Outvioto, 110.	omior 311 p		on toaloarth or oup moor porated		
							Fayetteville Ambulatory Surgery Center, L.P.								
		00000	56-1754482					NC	NI A	NSC Fayetteville, LLC	Influence		UnitedHealth Group Incorporated		5
		00000	. 62-1551098				Florence Surgery Center, L.P.	TN	NI A	SCA-Florence, LLC	Influence		UnitedHealth Group Incorporated		5
			32-0432993			· · · · · · · · · · · · · · · · · · ·	Florida MedTrans Network LLC	FL	NIA	Florida MedTrans Network MSO LLC	Ownership	100.000	UnitedHealth Group Incorporated		
										Metropolitan Medical Transportation IPA,					
		00000	06 4770540				Elevide MedTrens Natural: 400 110		NIA	LLC	Ownership	100,000			
			. 36-4778512				Florida MedTrans Network MSO LLC	FL			Ownership		UnitedHealth Group Incorporated		
		00000	. 35-2456267		<u></u>		FMG Holdings, LLC	DE	NI A	UnitedHealth Group Incorporated	Ownership		UnitedHealth Group Incorporated		

1	2	3	4	5	6	7	8	Q	10	11	12	13	14	15	16
	2	Ŭ	-	J	Ŭ	'	6	J	10		Type	lf	тт Т	10	10
											of Control	Control			
											(Ownership.	is		ls an	
						Name of Securities			Relation-		Board,	Owner-		SCA	
								Dami							
						Exchange		Domi-	ship		Management,	ship		Filing	
		NAIC				if Publicly Traded	Names of	ciliary	to		Attorney-in-Fact,	Provide		Re-	
Group		Company	ID	Federal		(U.S. or	Parent, Subsidiaries	Loca-	Reporting	Directly Controlled by	Influence,	Percen-	Ultimate Controlling	quired?	
Code	Group Name	Code	Number	RSSD	CIK	International)	Or Affiliates	tion	Entity	(Name of Entity/Person)	Other)	tage	Entity(ies)/Person(s)	(Y/N)	*
		00000	35-2456267				FMG Holdings, LLC	DE	NI A	Hygeia Corporation	Ownership	1.290	UnitedHealth Group Incorporated		
		00000	86-0908902				For Health of Arizona, Inc	AZ	NI A	For Health, Inc	Ownership		UnitedHealth Group Incorporated		
		00000	33-0766617				For Health, Inc	DE	NI A	Inspiris, Inc	Ownership		UnitedHealth Group Incorporated		
							Fort Sutter Medical Building, a California								
		00000	68-0088542				Limited Partnership	CA	NIA	Surgery Centers-West Holdings, LLC	_ Influence	4.500	UnitedHealth Group Incorporated		5
			77-0368346				Fort Worth Endoscopy Centers, LLC	TX	NI A	THR-SCA Holdings, LLC	Influence		UnitedHealth Group Incorporated		5
		00000	27-0695411				Fortify Technologies, LLC	MN	NI A	Savvysherpa, LLC	Ownership	100.000	UnitedHealth Group Incorporated		
			20-3412606				Franklin Surgical Center, LLC	NJ	NI A	SCA-Franklin, LLC	Ownership		UnitedHealth Group Incorporated		2
		00000	82-3453993				Freeway Surgicenter of Houston, LLC	TX	NIA	SCA-Freeway Holdings, LLC	Ownership	59.320	UnitedHealth Group Incorporated		
1										UnitedHealthcare Global Medical (UK)					
		00000	98-1172769				Frontier Medex Tanzania Limited	TZA	NIA	Limited	Ownership	99.000	UnitedHealth Group Incorporated	.	
		00000	68-0679514				FrontierMEDEX (RMS), Inc.	DE	NI A	FMG Holdings, LLC	Ownership		UnitedHealth Group Incorporated		
		0000Q	45-5339512				FrontierMEDEX Government Services, LLC	DE	NI A	FMG Holdings, LLC	Ownership		UnitedHealth Group Incorporated	.	
1										UnitedHealthcare Global Medical (UK)					
		00000	98-1147103				FrontierMEDEX Kenya Limited		NI A	Limited	. Ownership		UnitedHealth Group Incorporated		
		00000	98–1147103				FrontierMEDEX Kenya Limited		NI A	UnitedHealthcare International B.V	Ownership	0.100	UnitedHealth Group Incorporated		
										UnitedHealthcare Global Medical (UK)					
		00000	98-1101521				FrontierMEDEX Limited	IRQ	NIA	Limited	Ownership		UnitedHealth Group Incorporated		
		00000					FrontierMEDEX US, Inc	DE	NI A	FMG Holdings, LLC	Ownership		UnitedHealth Group Incorporated		
		00000	52-2230470				FrontierMEDEX, Inc.	MN	NI A	FrontierMEDEX US, Inc.	Ownership		UnitedHealth Group Incorporated		
		00000					Fundación Banmédica	CHL	NI A	Banmédica S.A.	Ownership		UnitedHealth Group Incorporated		
		00000	63-0833765				Gadsden Surgery Center, LLC	DE	NIA	SC Affiliates, LLC	. Ownership		UnitedHealth Group Incorporated		
		00000	62-1488653				Gadsden Surgery Center, Ltd	AL	NI A	Gadsden Surgery Center, LLC	Ownership		UnitedHealth Group Incorporated		
		00000	62-1600268				Gainesville Surgery Center, L.P	TN	NI A	SCA-Northeast Georgia Health, LLC	Ownership		UnitedHealth Group Incorporated		
		00000					Gainesville Surgery Properties, LLC	DE	NI A	Gainesville Surgery Center, L.P	Ownership		UnitedHealth Group Incorporated		
		00000	46-1615328				Geisinger-SCA Holdings, LLC	DE	NIA	SCA Pennsylvania Holdings, LLC	Influence		UnitedHealth Group Incorporated		
		00000	27-0556097				Genoa Healthcare LLC	PA	NI A	Specialized Pharmaceuticals, Inc.	. Ownership		UnitedHealth Group Incorporated		
		00000	47-3851949				Genoa Healthcare, Inc	DE	NIA	OptumRx Holdings, LLC	Ownership		UnitedHealth Group Incorporated		
		00000	20-5009764				Genoa of Arkansas, LLC	AR	NI A	Genoa Healthcare LLC	Ownership		UnitedHealth Group Incorporated		
		00000					Genoa Technology (Canada) Inc.	CAN	NIA	Genoa Technology, Inc.	Ownership		UnitedHealth Group Incorporated		
		00000					Genoa Technology, Inc	DE	NI A	Genoa Healthcare LLC	Ownership		UnitedHealth Group Incorporated		
		00000	45-3010132				Genoa Telepsychiatry, Inc.	DE	NIA	Genoa Healthcare LLC	Ownership		UnitedHealth Group Incorporated		
		00000	81-4703295				Genoa, QoL Wholesale, LLC	DE	NI A	Genoa Healthcare LLC	Ownership		UnitedHealth Group Incorporated		
		00000	37-0920164				gethealthinsurance.com Agency Inc.	IN	NIA	Golden Rule Financial Corporation	Ownership		UnitedHealth Group Incorporated		
			65-1025514				Gladiolus Surgery Center, LLC	FL	NI A	SCA-Gladiolus, LLC	Influence		UnitedHealth Group Incorporated		
		00000	47-3495605				GLBESC, LLC	DE	NIA	Beach Surgical Holdings LLC	Influence		UnitedHealth Group Incorporated	.	
			33-0595220				Glenwood Surgical Center, L.P.	CA	NI A	Glenwood-SC, Inc.	Ownership		UnitedHealth Group Incorporated		2
		00000	62-1601450				Glenwood-SC, Inc.	TN	NI A	SC Affiliates, LLC	Ownership		UnitedHealth Group Incorporated	.	
		00000	98-1260839				GLGC Medical Ltd	CAN	NI A	UnitedHealthcare Global Canada Limited	Influence		UnitedHealth Group Incorporated		
		00000	20-3420886				Golden Outlook, Inc	CA	NI A	Collaborative Care Holdings, LLC	Ownership	100.000	UnitedHealth Group Incorporated	.	
		00000					Golden Rule Financial Corporation	DE	NI A	UnitedHealth Group Incorporated	Ownership		UnitedHealth Group Incorporated		
0707 United	dHealth Group Incorporated		37-6028756	3057283			Golden Rule Insurance Company	IN	IA	Golden Rule Financial Corporation	Ownership		UnitedHealth Group Incorporated		
		00000	33-0529450				Golden Triangle Surgicenter, L.P.	CA	NI A	Surgery Centers-West Holdings, LLC	Ownership		UnitedHealth Group Incorporated		
		00000					Grandview Surgery Center, LTD	PA	NI A	Camp Hill Ambulatory Centers	Influence	41.993	UnitedHealth Group Incorporated		5
		00000	93-1237063				GRANTS PASS SURGERY CENTER, LLC	OR	NI A	SCA-GRANTS PASS, LLC	Ownership		UnitedHealth Group Incorporated		2
		00000					Grapevine Finance LLC	DE	NI A	HealthMarkets, LLC	Ownership		UnitedHealth Group Incorporated		
		00000	81-4648930				Greater New Haven ASC, LLC	CT	NI A	SCA-Hamden, LLC	Influence		UnitedHealth Group Incorporated		5
		00000	27-2337725				Greater Phoenix Collaborative Care, P.C		NI A	Physician(s) owned	. Influence	0.00	UnitedHealth Group Incorporated		4
		00000	27-2337725				Greater Phoenix Collaborative Care, P.C	AZ	NI A	Collaborative Care Holdings, LLC	Influence	0.000	UnitedHealth Group Incorporated		
		00000					Greensboro Specialty Surgery Center, LLC	NC	NI A	NSC Greensboro West, LLC	Influence		UnitedHealth Group Incorporated		
		00000	74-2411643				Greenville Surgery Center, LLC	TX	NI A	THR-SCA Holdings, LLC	Influence		UnitedHealth Group Incorporated		5
		00000					Grossmont Surgery Center, L.P	CA	NI A	Medical Surgical Centers of America, Inc.	. Influence		UnitedHealth Group Incorporated		
		00000	33-0749339				Grossmont Surgery Center, L.P.	CA	NI A	SunSurgery, LLC	Influence		UnitedHealth Group Incorporated		
1		00000	01-0619096				Grove Place Surgery Center, L.L.C.		NI A	SCA-Grove Place, LLC	Ownership		UnitedHealth Group Incorporated		

1	2	3	4	5	6	7	8	9	10	11	12	13	14	15	16
											Туре	lf			
											of Control	Control			
											(Ownership,	is		ls an	
						Name of Securities			Relation-		Board,	Owner-		SCA	
						Exchange		Domi-	ship		Management,	ship		Filing	
		NAIC				if Publicly Traded	Names of	ciliary	to		Attorney-in-Fact,	Provide		Re-	
Group		Company	ID	Federal		(U.S. or	Parent, Subsidiaries	Loca-	Reporting	Directly Controlled by	Influence,	Percen-	Ultimate Controlling	quired?	,
Code	Group Name	Code	Number	RSSD	CIK	International)	Or Affiliates	tion	Entity	(Name of Entity/Person)	Other)	tage	Entity(ies)/Person(s)	(Y/N)	*
Coue	Gloup Name		98-0213198	ROOD	CIK	International)					•••••			(1/N)	-
			98-0213198 26-1227494				H&W Indemnity (SPC), Ltd.	<u>CYM</u>	NIA	UnitedHealth Group Incorporated Health Inventures. LLC	Ownership Ownership		UnitedHealth Group Incorporated		
0707 Unit	tedHealth Group Incorporated		35-1279304				H.I. Investments Holding Company, LLC Harken Health Insurance Company	UE	NIA IA	UnitedHealthcare. Inc.	Ownership Ownership		UnitedHealth Group Incorporated UnitedHealth Group Incorporated		
	teomeanth Group Incorporated		30-12/9304				Hawthorn Place Outpatient Surgery Center,			Unitedhealthcare, Inc.	ownersnip		Unitedmeatth Group Incorporated		
		00000	58-2065044				L.P.	GA	NIA	SHC Hawthorn, Inc	Influence		UnitedHealth Group Incorporated		5
			27-4579547				Hays Surgery Center, LLC	TX	NIA	SCA Hays Holdings, LLC	Influence		UnitedHealth Group Incorporated		
			27-0549481				hCentive. Inc.	TA DE	NIA	Optum Government Solutions. Inc.	Ownership		UnitedHealth Group Incorporated		····· 0 ·····
			20-5944768				Health Inventures Employment Solutions. LLC	DE	NIA	Health Inventures. LLC	Ownership		UnitedHealth Group Incorporated		
			04-3723090				Health Inventures, LLC	DE	NIA	SC Affiliates, LLC	Ownership		UnitedHealth Group Incorporated		
			98-0153069				Health Net Services (Cayman) PIC	CYM	NIA.	H&W Indemnity (SPC), Ltd.	Ownership		UnitedHealth Group Incorporated		
0707 Unit	tedHealth Group Incorporated		88-0201035				Health Plan of Nevada. Inc.	NV	IA	Sierra Health Services. Inc.	Ownership		UnitedHealth Group Incorporated		
	······································		95-4763349				HealthAllies. Inc.	DE	NIA	OptumHealth Holdings, LLC	Ownership		UnitedHealth Group Incorporated		
			77-0693060				Healthcare Solutions, Inc.		NIA	OptumRx Administrative Services, LLC	Ownership		UnitedHealth Group Incorporated		
			20-3349887				HealthEast Surgery Center-Maplewood, LLC	MN	NIA	H.I. Investments Holding Company, LLC	Influence		UnitedHealth Group Incorporated		
		00000					HealthFirst IPA, Inc.	CO	NI A	New West Physicians, Inc.	Ownership		UnitedHealth Group Incorporated		
			47-2570595				HealthMarkets Group, Inc.	DE	NIA	HealthMarkets, LLC	Ownership		UnitedHealth Group Incorporated		
		00000	27-0277771				HealthMarkets Insurance Agency, Inc.	DE	NI A	HealthMarkets Group, Inc.	0wnership		UnitedHealth Group Incorporated		
			81-3774112				HealthMarkets NewCo, Inc.	DE	NIA	HealthMarkets, Inc.	Ownership		UnitedHealth Group Incorporated		
			46-1131431				HealthMarkets Services, Inc	DE	NI A	HealthMarkets Group, Inc	Ownership		UnitedHealth Group Incorporated		
			75-2044750	4346649			HealthMarkets, Inc	DE	NI A	Golden Rule Financial Corporation	Ownership		UnitedHealth Group Incorporated		
		00000					HealthMarkets, LLC	DE	NI A	HealthMarkets, Inc	Ownership		UnitedHealth Group Incorporated		
		00000	71-0847266				HealthSCOPE Benefits, Inc.	DE	NI A	HealthSCOPE Holdings, Inc.	Ownership		UnitedHealth Group Incorporated		
			47-1409110				HealthSCOPE Holdings, Inc	DE	NI A	UMR, Inc	Ownership		UnitedHealth Group Incorporated		
			98-1443161				Help S.A	CHL	NIA	Banmédica S.A.	Ownership		UnitedHealth Group Incorporated		
		00000					Help Service S.A	CHL	NI A	Banmédica S.A	Ownership		UnitedHealth Group Incorporated		
										Esho — Empresa de Serviços Hospitalares					_
		00000					Hemonefro — Hemodiálise e Nefrologia Ltda	BRA	NI A	S.A.	Influence		UnitedHealth Group Incorporated		5
			46-5291602				HFHS-SCA Holdings, LLC	MI	NIA	SC Affiliates, LLC	Influence		UnitedHealth Group Incorporated		5
			84-1472832				Highlands Ranch Healthcare, LLC		NI A	Urgent Care MSO, LLC	Ownership		UnitedHealth Group Incorporated		
							HMI NewCo, LLC	DE	NIA	HealthMarkets NewCo, Inc.	Ownership		UnitedHealth Group Incorporated		
			98-1452260 98-1452260				Home Medical S.A.	CHL CHL	NIA	Help S.A. Saden S.A.	Ownership		UnitedHealth Group Incorporated		
		00000	98-1452260				Home Medical S.A. Homecare Dimensions of Florida. Inc.	UHL	NIA	WellMed Networks. Inc.	Ownership Influence		UnitedHealth Group Incorporated UnitedHealth Group Incorporated		4
		00000					Homecare Dimensions. Inc.	TX	NIA NIA	WellMed Networks, Inc.	Influence		UnitedHealth Group Incorporated		4
			20-8910978				Hospice Inspiris Holdings, Inc.	TN	NIA	Inspiris. Inc.	Ownership		UnitedHealth Group Incorporated	• •••••	
			20-0310310				nooproe moprins noruniys, me.		NI A	Esho — Empresa de Servicos Hospitalares			on teurearth droup meorporated		
		00000	98-1286038				Hospitais Associados de Pernambuco Ltda	BRA	NIA	S.A.	Ownership	100.000	UnitedHealth Group Incorporated		
			00 1200000							Amil Assistência Médica Internacional S.A.			on toulour in droup moorporated		
		00000					Hospital Alvorada de Taguatinga Ltda.	BRA	NIA		Ownership	82.595	UnitedHealth Group Incorporated		
							Hospital Alvorada de Taguatinga Etda.	BRA	NIA	Bosque Medical Center Ltda.	Ownership		UnitedHealth Group Incorporated		2
							Hospital Alvorada de Taguatinga Ltda.	BRA	NIA	Hospital Samaritano de São Paulo Ltda.	Ownership		UnitedHealth Group Incorporated		
			98-1389272				Hospital Ana Costa S.A.	BRA	NIA	Plano de Saúde Ana Costa Ltda.	Ownership		UnitedHealth Group Incorporated		
			98-1389272				Hospital Ana Costa S.A.	BRA	NIA.	Hospital Alvorada de Taguatinga Ltda.	Ownership		UnitedHealth Group Incorporated	1	
										Esho — Empresa de Serviços Hospitalares					
			98-1310065				Hospital de Clínicas de Jacarepaguá Ltda	BRA	NIA	S.A.	Ownership		UnitedHealth Group Incorporated		
										Cemed Care — Empresa de Atendimento Clínico					
			98-1310065				Hospital de Clínicas de Jacarepaguá Ltda	BRA	NIA	Geral Ltda.	Ownership		UnitedHealth Group Incorporated		
		1								Esho — Empresa de Serviços Hospitalares					
			98-1328324				Hospital Samaritano de São Paulo Ltda.	BRA	NIA	S.A.	Ownership		UnitedHealth Group Incorporated		
			98-1328324				Hospital Samaritano de São Paulo Ltda.	BRA	NI A	Amico Saúde Ltda.	Ownership		UnitedHealth Group Incorporated		
			98-1332673				Hospital Santa Helena S.A.	BRA	NIA	Elual Participações S.A.	Ownership		UnitedHealth Group Incorporated		
		1								Esho — Empresa de Serviços Hospitalares			· ·		
			98-1332673				Hospital Santa Helena S.A.	BRA	NIA	S.A	Ownership		UnitedHealth Group Incorporated		
		00000	26-2912304				Humedica, Inc	DE	NI A	United HealthCare Services, Inc	Ownership		UnitedHealth Group Incorporated		

1	2	3	4	5	6	7	8	9	10	11	12	13	14	15	16
											Туре	lf			
											of Control	Control			
											(Ownership,	is		ls an	
						Name of Securities			Relation-		Board,	Owner-		SCA	
						Exchange		Domi-	ship		Management,	ship		Filing	
		NAIC				if Publicly Traded	Names of	ciliary	to		Attorney-in-Fact,	Provide		Re-	
Group		Company		Federal		(U.S. or	Parent, Subsidiaries	Loca-	Reporting	Directly Controlled by	Influence,	Percen-	Ultimate Controlling	quired?	2.
Code	Group Name	Code	Number	RSSD	CIK	International)	Or Affiliates	tion	Entity	(Name of Entity/Person)	Other)	tage	Entity(ies)/Person(s)	(Y/N)	*
		00000	36-4331825				Hygeia Corporation	DE	NIA	UnitedHealth International, Inc	Ownership		UnitedHealth Group Incorporated		
		00000					Hygeia Corporation (Ontario)	CAN	NI A	UnitedHealth Group International L.P	Ownership		UnitedHealth Group Incorporated		
			45-4148032				IEC Holdings, LLC	IN	NI A	SCA IEC Holdings, LLC	Influence		UnitedHealth Group Incorporated		5
		00000	82–1341098				Illinois Independent Care Network	DE	NI A	Surgical Care Affiliates, LLC	Ownership		UnitedHealth Group Incorporated		
		00000	00 4400004				Imed Star - Serviços de Desempenho	004		Optum Health & Technology Serviços do		400.000			
		00000					Organizacional Ltda.	BRA	NI A	Brasil Ltda.	Ownership		UnitedHealth Group Incorporated		
		00000	98-1122694				Imed Star — Serviços de Desempenho Organizacional Ltda.	BRA	NIA	UHG Brasil Participações S.A	Ownership	0.000	In the distribution of the second second		
			20-4351923				Impel Consulting Experts, L.L.C.		NIA NIA	Impel Management Services, L.L.C.	Ownership Ownership	100.000	UnitedHealth Group Incorporated UnitedHealth Group Incorporated		
			75-2574317				Impel Management Services, L.L.C.		NIA	USND Holdings, Inc.	Ownership	100.000	UnitedHealth Group Incorporated		
			27-3296953				IN Style OPTICAL, LLC		NIA NIA	Physician(s) owned	Influence	0.000	UnitedHealth Group Incorporated		4
[26-0711388	-1			Indian River Surgery Properties, LLC		NIA NIA	Surgery Center of Vero Beach. Inc.	Ownership	100.000	UnitedHealth Group Incorporated		· · · · · · · · · · · · · · · · · · ·
			45-4132005				Indiana Care Organization. LLC		NIA NIA	AHN Target Holdings, LLC	Ownership		UnitedHealth Group Incorporated		
			62-1641102				Ingram & Associates, LLC		NIA	Optum360. LLC	Ownership	100.000	UnitedHealth Group Incorporated		
			33-0618077				Inland Faculty Medical Group. Inc.		NIA	NAMM Medical Group Holdings. Inc.	Influence	0.000	UnitedHealth Group Incorporated		4
			33-0018673				Inland Surgery Center, L.P.		NIA	Redlands Ambulatory Surgery Center	Influence	51.000	UnitedHealth Group Incorporated		5
							Inmobiliaria Apoquindo 3001 S.A.		NIA	Inmobiliaria Apoquindo S.A.	Ownership	99,999	UnitedHealth Group Incorporated		
							Inmobiliaria Apoquindo 3001 S.A.	CHL	NIA	Vida Tres Internacional S.A.	Ownership	0.001	UnitedHealth Group Incorporated		
			98-1458683				Inmobiliaria Apoquindo 3600 Ltda.	CHL	NIA	Banmédica S.A.	Ownership	99.700	UnitedHealth Group Incorporated		
			98-1458683				Inmobiliaria Apoquindo 3600 Ltda.	CHL	NI A	Inmobiliaria Apoguindo 3001 S.A.	Ownership	0.300	UnitedHealth Group Incorporated		
			98-1443174				Inmobiliaria Apoquindo S.A.	CHL	NI A	Banmédica S.A.	Ownership	100.000	UnitedHealth Group Incorporated		
			98-1458682				Inmobiliaria Clínica Santa María S.A.	CHL	NI A	Banmédica S.A.	Ownership	99.433	UnitedHealth Group Incorporated		
		00000					Inmobiliaria e Inversiones Alameda S.A		NI A	Banmédica S.A.	Ownership		UnitedHealth Group Incorporated		
		00000	98-1460922				Inmobiliaria Viñamed Ltda.		NIA	Administradora Médica Centromed S.A.	Ownership		UnitedHealth Group Incorporated		
		00000	47-5640889				INOV8 Surgical at Memorial City, LLC	TX	NI A	Memorial City Partners, LLC	Ownership		UnitedHealth Group Incorporated		
		00000					inPharmative, Inc.	NV	NI A	OptumRx Health Solutions, LLC	Ownership		UnitedHealth Group Incorporated		
							Inspiris Medical Services of New Jersey, P.(
		00000	45-2563134					NJ	NIA	Physician(s) owned	Influence		UnitedHealth Group Incorporated		
		00000	27-1561674				INSPIRIS of Michigan Medical Services, P.C.	MI	NI A	Physician(s) owned	Influence		UnitedHealth Group Incorporated		
			13-4138668				INSPIRIS of New York IPA, Inc.	NY	NI A	Inspiris, Inc	Ownership		UnitedHealth Group Incorporated		
		00000	13-4138665				INSPIRIS of New York Management, Inc	NY	NI A	Inspiris, Inc	Ownership	100.000	UnitedHealth Group Incorporated		
		00000	13-4168739				INSPIRIS of New York Medical Services, P.C.	NY	NIA	Physician(s) owned	Influence	0.000	UnitedHealth Group Incorporated		
		00000					INSPIRIS of Pennsylvania Medical Services,				Influence	0.000			
			00.0005570				P.C.	PA	NIA	Physician(s) owned		0.000	UnitedHealth Group Incorporated		
			26-2885572 33-0766366				INSPIRIS of Texas Physician Group	TX DE	NIA NIA	Optum Care Services Company Collaborative Care Holdings, LLC	Ownership Ownership		UnitedHealth Group Incorporated UnitedHealth Group Incorporated		
			98-1452273				Inspiris, inc. Inversiones Clínicas Santa María S.A.		NIA	Banmédica S.A.	Ownersnip	100.000	UnitedHealth Group Incorporated		
			98-1452273 98-1448096				Inversiones clinicas Santa Maria S.A Isapre Banmédica S.A		NIA IA	Banmédica S.A. Banmédica S.A.	Ownersnip		UnitedHealth Group Incorporated		
[90-1440090	-1			Isapre Vida Tres S.A.		IA	Banmédica S.A.	Ownership	100.000	UnitedHealth Group Incorporated		1
			20-5337793				Johnston Surgicare, L.P.		NIA	Blackstone Valley Surgicare GP, LLC	Ownership		UnitedHealth Group Incorporated		
[20-5337793	-			Johnston Surgicare, L.P.	RI	NIA NIA	Surgery Center Holding, LLC	Ownership	1.000	UnitedHealth Group Incorporated	1	1
			74-2544709				Joliet Surgery Center Limited Partnership		NIA	Surgicare of Joliet, Inc.	Ownership	55.030	UnitedHealth Group Incorporated		2
			98-1456202				Laboratorio ROE S.A.	PER	NIA	Pacífico S.A. Entidad Prestadora de Salud	Ownership.	99.990	UnitedHealth Group Incorporated		1
							Laboratorios Médicos Amed Quilpué S.A.	CHL	NIA	Centromed Quilpué S.A.	Ownership	99.900	UnitedHealth Group Incorporated		
							Laboratorios Médicos Amed Quilpué S.A.	CHL	NI A	Servicios Médicos Amed Quilpué S.A.	Ownership	0.100	UnitedHealth Group Incorporated		
			61-1028180				Lexington Surgery Center, Ltd.	KY.	NI A	Surgery Center of Lexington, LLC	Influence	73.000	UnitedHealth Group Incorporated		
			36-3468942				LGH-A/GOLF ASTC, L.L.C.	OH	NIA	Advocate-SCA Partners, LLC	Influence	36.950	UnitedHealth Group Incorporated		
							Lifeprint Accountable Care Organization, LL								
			32-0409538						NIA	Collaborative Care Holdings, LLC	Ownership		UnitedHealth Group Incorporated		
			45-3143218				Lifeprint East, Inc.	DE	NI A	Collaborative Care Holdings, LLC	Ownership	100.000	UnitedHealth Group Incorporated		
			27-2309024				LifePrint Health, Inc.	DE	NIA	Collaborative Care Holdings, LLC	Ownership	100.000	UnitedHealth Group Incorporated		
		00000					LifeWell. Ltd. Co	GA	NI A	HealthSCOPE Benefits, Inc.	Ownership		UnitedHealth Group Incorporated		
			39-1974851				Logistics Health, Inc.		NIA	OptumHealth Holdings, LLC	Ownership	100.000	UnitedHealth Group Incorporated		

	2	3	4	5	6									15	16
					1 1		0	9	10	11	12	13	14	10	
											Туре	lf			
											of Control	Control			
											(Ownership,	is		ls an	
					N	ame of Securities			Relation-		Board,	Owner-		SCA	
.					1.46	Exchange		Domi-	ship		Management,	ship		Filing	.
.								-						5	
.		NAIC			it	f Publicly Traded	Names of	ciliary	to		Attorney-in-Fact,	Provide		Re-	
Group		Company	ID	Federal		(U.S. or	Parent, Subsidiaries	Loca-	Reporting	Directly Controlled by	Influence,	Percen-	Ultimate Controlling	quired?	?
Code	Group Name	Code	Number	RSSD	CIK	International)	Or Affiliates	tion	Entity	(Name of Entity/Person)	Other)	tage	Entity(ies)/Person(s)	(Y/N)	*
							Lotten-Eyes Oftalmologia Clinica e Cirurgica			(.			
.			98-1337963				Ltda.	BRA	NIA	Hospital Alvorada de Taguatinga Ltda	Ownership	.99.990	UnitedHealth Group Incorporated		
			30-100/300				Lotten-Eyes Oftalmologia Clinica e Cirurgica			Esho — Empresa de Serviços Hospitalares	owner simp		on teanearth aroup meorporated		
.		00000	98-1337963				Ltda.	BRA		S.A.	Ownership	0.000	UnitedHealth Group Incorporated		2
								DRA				65.400			2
			62-1179566				Louisville S.C., Ltd.			Surgery Center of Louisville, LLC	Ownership		UnitedHealth Group Incorporated		
		00000	62-1179538				Louisville-SC Properties, Inc.	КҮ	NI A	SC Affiliates, LLC	Ownership	100.000	UnitedHealth Group Incorporated		
.							Loyola Ambulatory Surgery Center at Oakbrook,								
		00000	36-4119519				Inc	IL	NI A	ASC Network, LLC	Ownership		UnitedHealth Group Incorporated		
.							Loyola Ambulatory Surgery Center at Oakbrook,			Loyola Ambulatory Surgery Center at					
		00000	36-4119522				L.P.	IL	NI A	Oakbrook, Inc.	Influence		UnitedHealth Group Incorporated		
			98-1137620				Lusíadas - Parcerias Cascais, S.A.	PRT	NIA	Lusíadas, SGPS, S.A.	Ownership	100.000	UnitedHealth Group Incorporated		
			98-1139095				Lusíadas A.C.E.	PRT	NI A	Lusíadas, SGPS, S.A.	Ownership.		UnitedHealth Group Incorporated		
			98-1139095				Lusíadas A.C.E.	PRT	NIA	Lusíadas, S.A.	Ownership	20.000	UnitedHealth Group Incorporated		
			98-1139095				Lusíadas A.C.E.	PRT		CLISA — Clínica de Santo António, S.A	Ownership	10.000	UnitedHealth Group Incorporated		
			98-1139095				Lusíadas A.C.E.	PRT		Lusíadas - Parcerias Cascais, S.A.	Ownership		UnitedHealth Group Incorporated		
			30-1103030				LUSI AUAS A.U.L.			Clínica Médico Cirúrgica de Santa Tecla,	owner simp		on teanearth aroup meorporated		
.		00000	00 4400005					PRT			a	5 000			
			98-1139095				Lusíadas A.C.E.	PRT	NI A	S.A	Ownership		UnitedHealth Group Incorporated		
			98-1139089				Lusíadas, S.A.		NI A	Lusíadas, SGPS, S.A.	Ownership	100.000	UnitedHealth Group Incorporated		
			98-1138570				Lusíadas, SGPS, S.A	PRT	NI A	AMIL International	Ownership		UnitedHealth Group Incorporated		
		00000	52-2129787				MAMSI Insurance Resources, LLC	MD	NIA	OneNet PPO, LLC	Ownership		UnitedHealth Group Incorporated		
0707 Ur	nitedHealth Group Incorporated		52-1803283				MAMSI Life and Health Insurance Company	MD	IA	United HealthCare Services, Inc	Ownership		UnitedHealth Group Incorporated		
			14-1782475				Managed Physical Network, Inc.	NY	NIA	OptumHealth Care Solutions, LLC	Ownership		UnitedHealth Group Incorporated		
		00000	20-2880404				March Holdings, Inc.	CA	NI A	Specialty Benefits, LLC	Ownership		UnitedHealth Group Incorporated		
			95-4874334				March Vision Care Group, Incorporated	CA	NIA	California Spring Holdings, PC	Influence	0.000	UnitedHealth Group Incorporated		
.			27-3115058				March Vision Care IPA. Inc.	NY	NIA	California Spring Holdings, PC	Influence	0.000	UnitedHealth Group Incorporated		4
			20-3042852				March Vision Care, Inc.	CA.	NIA	March Holdings, Inc.	Ownership	100.000	UnitedHealth Group Incorporated	-	
			26-2637247				Marin Specialty Surgery Center, LLC	CA	NIA	MGH/SCA. LLC	Influence	51.000	UnitedHealth Group Incorporated		5
			26-2601943				Marin Surgery Holdings, Inc.	DE		SC Affiliates, LLC	Ownership	100.000	UnitedHealth Group Incorporated		
			52-1456812				Maryland Ambulatory Centers	MD	NIA	Maryland-SCA Centers, LLC	Ownership		UnitedHealth Group Incorporated		
			52-1401791				Maryland-SCA Centers, LLC	DE		SC Affiliates, LLC	Ownership	100.000	UnitedHealth Group Incorporated		
			52-1401/91				Massachusetts Assurance Co., Ltd.			Collaborative Care Holdings. LLC	Ownership				
			20-0815305					UYML					UnitedHealth Group Incorporated		
							Massachusetts Avenue Surgery Center, LLC		NIA	SCA-Bethesda, LLC	Ownership	56.690	UnitedHealth Group Incorporated		
		00000	43-1967820				Mat-Rx Development, L.L.C.	TX	NI A	WellMed Networks, Inc.	Influence	0.000	UnitedHealth Group Incorporated		
		00000	62-1600267				McKenzie Surgery Center, L.P.	TN	NIA	SCA-Eugene, Inc.	Ownership	92.000	UnitedHealth Group Incorporated		
.										North American Medical Management		1			1
		00000	42-1741594				MD Ops, Inc	CA	NIA	California, Inc	Ownership	100.000	UnitedHealth Group Incorporated		
0707 Ur	nitedHealth Group Incorporated	96310	52-1169135				MD-Individual Practice Association, Inc	MD	IA	United HealthCare Services, Inc	Ownership		UnitedHealth Group Incorporated		
		00000	83-1183650				ME AHS UC LLC	DE	NIA	Urgent Care MSO, LLC	Ownership		UnitedHealth Group Incorporated		
			81-0936574				ME Urgent Care Nebraska, Inc.	NE	NIA	Physician(s) owned	Influence	0.000	UnitedHealth Group Incorporated		4
										Optum Health & Technology Servicos do				-	
			98-1286220				Medalliance Net Ltda.	BRA	NIA	Brasil Ltda.	Ownership	100.000	UnitedHealth Group Incorporated		1
			98-1286220				Medalliance Net Ltda.	BRA	NIA	UHG Brasil Participações S.A.	Ownership	0.000	UnitedHealth Group Incorporated		
			52-2178531				MEDEX Insurance Services, Inc.	MD	NIA	FrontierMEDEX, Inc.	Ownership	100.000	UnitedHealth Group Incorporated		
			20-3824377				MedExpress Development, LLC	FL	NIA	Urgent Care MSO. LLC	Ownership	100.000	UnitedHealth Group Incorporated		
			81-1265129				MedExpress Development, LLC	FL	NIA NIA	Physician(s) owned	Influence	0.000	UnitedHealth Group Incorporated		4
			81-4550969				MedExpress Primary Care Arizona P.C.	AZ	NI A	Physician(s) owned	Influence		UnitedHealth Group Incorporated		
			81-4605885				MedExpress Primary Care Kansas, P.A.	KS	NI A	Physician(s) owned	Influence	0.000	UnitedHealth Group Incorporated		4
		00000	82-3384324				MedExpress Primary Care Maryland, P.C	MD	NI A	Physician(s) owned	Influence	0.000	UnitedHealth Group Incorporated		
			82-1096099				MedExpress Primary Care Massachusetts, P.C	MA	NIA	Physician(s) owned	Influence	0.00	UnitedHealth Group Incorporated		
			81-4396738				MedExpress Primary Care Minnesota P.C	MN	NI A	Physician(s) owned	Influence		UnitedHealth Group Incorporated		
			83-1077265				MedExpress Primary Care Oklahoma, P.C.	OK	NIA	Physician(s) owned	Influence	0.000	UnitedHealth Group Incorporated		
1-							MedExpress Primary Care South Carolina, P.C.								
		00000	83-0764858				,,,,	SC	NIA	Physician(s) owned	Influence	0.000	UnitedHealth Group Incorporated		4
			82-3395792				MedExpress Primary Care Virginia, P.C.	VA	NIA	Physician(s) owned	Influence	0.000	UnitedHealth Group Incorporated		4

r								1			(1		
1	2	3	4	5	6	7	8	9	10	11	12	13	14	15	16
											Туре	lf			
											of Control	Control			
														1	
											(Ownership,	is		ls an	
						Name of Securities			Relation-		Board,	Owner-		SCA	
						Exchange		Domi-	ship		Management,	ship		Filing	
		NAIO					N	-						0	
		NAIC				if Publicly Traded	Names of	ciliary	to		Attorney-in-Fact,	Provide		Re-	
Group		Company	ID	Federal		(U.S. or	Parent, Subsidiaries	Loca-	Reporting	Directly Controlled by	Influence,	Percen-	Ultimate Controlling	quired?	
Code	Group Name	Code	Number	RSSD	CIK	International)	Or Affiliates	tion	Éntity	(Name of Entity/Person)	Other)	tage	Entity(ies)/Person(s)	(Y/N)	*
0000		00000	82-4401181	ROOD	0111	international)			NIA					(1/14)	4
							MedExpress Primary Care West Virginia, Inc.	WV		Physician(s) owned		0.000	UnitedHealth Group Incorporated		4
		00000	81-4563448				MedExpress Primary Care Wisconsin, S.C		NI A	Physician(s) owned	Influence	0.000	UnitedHealth Group Incorporated		4
		00000	45-5388778				MedExpress Urgent Care - New Jersey, P.C	NJ	NIA	Physician(s) owned	Influence		UnitedHealth Group Incorporated		4
							MedExpress Urgent Care - Northern New Jersey								
			83-2089623				PC	NJ	NIA	Physician(s) owned	Influence	0.000	UnitedHealth Group Incorporated		4
			32-0533926				MedExpress Urgent Care Alabama, LLC	AL	NIA	Urgent Care Holdings, Inc.	Ownership	100.000	UnitedHealth Group Incorporated		
			81-4030280					AZ			Influence	0.000			
							MedExpress Urgent Care Arizona, P.C.		NIA	Physician(s) owned			UnitedHealth Group Incorporated		4
			46-4348120				MedExpress Urgent Care Arkansas, P.A	AR	NIA	Physician(s) owned	Influence		UnitedHealth Group Incorporated		
			82-0930142				MedExpress Urgent Care California, P.C.	CA	NIA	Physician(s) owned	Influence	0.000	UnitedHealth Group Incorporated		4
1			81-1956812				MedExpress Urgent Care Connecticut, P.C.	CT	NIA	Physician(s) owned	Influence	0.000	UnitedHealth Group Incorporated	1	4
			82-1135336				MedExpress Urgent Care Idaho, P.C.	ID	NIA	Physician(s) owned	Influence	0.000	UnitedHealth Group Incorporated		4
			47-4308614				MedExpress Urgent Care Illinois, P.C.	IL	NI A	Physician(s) owned	Influence		UnitedHealth Group Incorporated		4
			81-5353472				MedExpress Urgent Care Iowa, P.C.	IA	NI A	Physician(s) owned	Influence	0.000	UnitedHealth Group Incorporated	.	4
		00000	47-1919283				MedExpress Urgent Care Kansas, P.A.	KS	NIA	Physician(s) owned	Influence		UnitedHealth Group Incorporated		4
			82-1719888				MedExpress Urgent Care Maine, Inc.	ME	NIA	Urgent Care Holdings, Inc.	Ownership	100.000	UnitedHealth Group Incorporated	1	
			81-1125396				MedExpress Urgent Care Minnesota P.C.	MN	NIA	Physician(s) owned	Influence	0.000	UnitedHealth Group Incorporated		4
			47-3132625				MedExpress Urgent Care Missouri P.C	MO	NI A	Physician(s) owned	Influence	0.000	UnitedHealth Group Incorporated		4
			82-0631738				MedExpress Urgent Care New Hampshire, Inc	NH	NIA	Urgent Care Holdings, Inc	Ownership	100.000	UnitedHealth Group Incorporated		
		00000	81-5138747				MedExpress Urgent Care North Carolina, P.C.	NC	NIA	Physician(s) owned	Influence		UnitedHealth Group Incorporated		4
							MedExpress Urgent Care of Boynton Beach, LLC								
		00000	20-2545363				mode.sproco orgone ouro or pojnton pouon, eeo	FL	NIA	MedExpress Development, LLC	Ownership	100.000	UnitedHealth Group Incorporated		
			82-1919436				MedExpress Urgent Care Oregon, P.C.	OR	NIA	Physician(s) owned	Influence	0.000	UnitedHealth Group Incorporated		4
			81-5362765				MedExpress Urgent Care Rhode Island, P.C	RI	NI A	Physician(s) owned	Influence	0.000	UnitedHealth Group Incorporated		4
			81-5380706				MedExpress Urgent Care South Carolina, P.C.	SC	NIA	Physician(s) owned	Influence	0.000	UnitedHealth Group Incorporated		
			47-5147441				MedExpress Urgent Care Texas, P.A.	ТХ	NIA	Physician(s) owned	Influence	0.000	UnitedHealth Group Incorporated		4
			82-2443118				MedExpress Urgent Care Washington, P.C.	WA	NIA	Physician(s) owned	Influence	0.000	UnitedHealth Group Incorporated		4
			81-4281678				MedExpress Urgent Care Wisconsin, S.C	WI	NI A	Physician(s) owned	Influence	0.000	UnitedHealth Group Incorporated		4
		00000					MedExpress Urgent Care, Inc Ohio	0H	NIA	Urgent Care Holdings, Inc	Ownership	100.000	UnitedHealth Group Incorporated		
							MedExpress Urgent Care, Inc West Virginia								
			26-4546400				··· · · · · · · · · · · · · · · · · ·	WV	NIA	Physician(s) owned	Influence	0.000	UnitedHealth Group Incorporated		4
			47-1804667				MedExpress Urgent Care, P.C Georgia	GA	NIA	Physician(s) owned	Influence	0.000	UnitedHealth Group Incorporated		4
			90-0929572					IN							
							MedExpress Urgent Care, P.C Indiana		NIA	Physician(s) owned	Influence	0.000	UnitedHealth Group Incorporated		4
		00000	45-3461101				MedExpress Urgent Care, P.C Maryland	MD	NI A	Physician(s) owned	Influence	0.000	UnitedHealth Group Incorporated		4
							MedExpress Urgent Care, P.C Massachusetts	1				1		1	
I			47-1857908					MA	NIA	Physician(s) owned	Influence	0.000	UnitedHealth Group Incorporated		4
			46-4793937				MedExpress Urgent Care, P.C Michigan	MI	NIA	Physician(s) owned	Influence	0.000	UnitedHealth Group Incorporated		4
			47-1824365				MedExpress Urgent Care, P.C Oklahoma	OK	NIA	Physician(s) owned	Influence	0.000	UnitedHealth Group Incorporated		4
			26-3750502				MedExpress Urgent Care, P.C Pennsylvania -	PA	NI A	Physician(s) owned	Influence	0.000	UnitedHealth Group Incorporated	.	4
			45-4973138				MedExpress Urgent Care, P.C Tennessee	TN	NIA	Physician(s) owned	Influence		UnitedHealth Group Incorporated		4
I			45-3123110				MedExpress Urgent Care, P.C Virginia	VA	NI A	Physician(s) owned	Influence	0.000	UnitedHealth Group Incorporated		4
1			83-1565124				MedExpress Urgent Care, P.S.C Kentucky	KY.	NIA	Physician(s) owned	Influence	0.000	UnitedHealth Group Incorporated		4
			45-5436856				MedExpress. Inc Delaware	DE	NIA	Physician(s) owned	Influence	0.000	UnitedHealth Group Incorporated		
0707															
	tedHealth Group Incorporated		20-3391186				Medica Health Plans of Florida, Inc	FL	IA	United HealthCare Services, Inc.	Ownership	100.000	UnitedHealth Group Incorporated		
0707 Unit	tedHealth Group Incorporated		01-0788576				Medica HealthCare Plans, Inc	FL	I A	United HealthCare Services, Inc	Ownership		UnitedHealth Group Incorporated		
		00000	75-2566987				Medical Clinic of North Texas PLLC	TX	NIA	USMD Affiliated Services	Ownership	100.000	UnitedHealth Group Incorporated		
		00000					Medical Hilfe S.A.	CHL	NIA	Home Medical S.A.	Ownership	100.000	UnitedHealth Group Incorporated		
							Medical Support Los Angeles, A Medical					1		1	Ι
		00000	05 4700407					01	ALC A	Diversision (a) annual	1-11	0.000		1	
		00000	95-4708497				Corporation	CA	NI A	Physician(s) owned	Influence		UnitedHealth Group Incorporated		
			26-0636717				Medical Surgical Centers of America, Inc	DE	NIA	ASC Network, LLC	Ownership	100.000	UnitedHealth Group Incorporated		
			32-0037402				Medical Transportation Services, LLC	FL	NI A	United HealthCare Services, Inc	Ownership	100.000	UnitedHealth Group Incorporated		
			20-4635837				Medication Management Systems, Inc.	MN	NIA	Genoa Healthcare LLC	Ownership	100.000	UnitedHealth Group Incorporated		
			75-2515691				MedSynergies, LLC	DE	NIA	Mustang Razorback Holdings, Inc.	Ownership	100.000	UnitedHealth Group Incorporated		
1								DE GA							
			58-2101921				Melbourne Surgery Center, LLC		NIA	Surgical Care Partners of Melbourne, LLC	Ownership	100.000	UnitedHealth Group Incorporated		
		00000	82-4964787	1	1	1	Memorial City Holdings, LLC	DE	NIA	SCA-Memorial City, LLC	Ownership	51.000	UnitedHealth Group Incorporated	1	2

1	2	3	4	5	6	7	8	9	10	11	12	13	14	15	16
											Туре	lf			
											of Control	Control			
											(Ownership,	is		ls an	
									Deterior			-			
						Name of Securities		_	Relation-		Board,	Owner-		SCA	
						Exchange		Domi-	ship		Management,	ship		Filing	
		NAIC				if Publicly Traded	Names of	ciliary	to		Attorney-in-Fact,	Provide		Re-	
Group		Company	ID	Federal		(U.Ś. or	Parent, Subsidiaries	Loca-	Reporting	Directly Controlled by	Influence.	Percen-	Ultimate Controlling	auired?	•
Code	Group Name	Code	Number	RSSD	CIK	International)	Or Affiliates	tion	Éntity	(Name of Entity/Person)	Other)	tage	Entity(ies)/Person(s)	(Y/N)	*
0000	eredp Hame	00000	82-3689933		0	linternationaly	Memorial City Partners, LLC		NIA	Memorial City Holdings, LLC	Ownership		UnitedHealth Group Incorporated	(1/14)	
										MHIPA Physician Two Holdco. A Medical	owner on p				
		00000	95-4688463				Memorial Healthcare IPA, GP	CA	NIA	Corporation	Influence	0.000	UnitedHealth Group Incorporated		4
							memorial real field of the second sec			MH Physician Three Holdco, A Medical					
		00000	95-4688463				Memorial Healthcare IPA, GP	CA	NIA	Corporation	Influence	0.000	UnitedHealth Group Incorporated		4
							MemorialCare Surgical Center at Orange Coast						on teulearth droup meorporated		
		00000	26-1394069				LLC		NIA	Beach Surgical Holdings, LLC	Influence	51.000	UnitedHealth Group Incorporated		5
							MemorialCare Surgical Center at Saddleback,			Deach Surgical Horunigs, LLC	IIIIIuence		on teulearth droup meorporated		
		00000	20-3678259				LLC	CA	NIA	Beach Surgical Holdings, LLC	Influence	53.050	UnitedHealth Group Incorporated		5
							Memphis-SC, LLC		NIA NIA	SCA-Shelby Development Corp.	Ownership	53.050	UnitedHealth Group Incorporated		G
			62-1590322				Memphis-SC, LLC	IN	NIA NIA	Shelby Surgery Properties, Inc.	Ownership Ownership	100.000	UnitedHealth Group Incorporated		
															· · · · ·
		00000					Mesquite Liberty, LLC			Sierra Health Services, Inc.	Ownership		UnitedHealth Group Incorporated		2
		00000		-			Metropolitan Medical Partners, LLC	MD	NI A	SCA-Chevy Chase, LLC	Ownership	60.830	UnitedHealth Group Incorporated		2
					1		Metropolitan Medical Transportation IPA, LLC					400.000			
		00000	20-8998927	-				NY	NI A	TriMed, LLC	Ownership	100.000	UnitedHealth Group Incorporated		
		00000	38-3861395				MGH/SCA, LLC	CA	NI A	Marin Surgery Holdings, Inc.	Influence		UnitedHealth Group Incorporated		5
		00000	27-2252446				MHC Real Estate Holdings, LLC	CA	NI A	Monarch Management Services, Inc.	Ownership	100.000	UnitedHealth Group Incorporated		
		00000	80-0507474				MHCH, Inc	CA	NI A	Monarch HealthCare, A Medical Group, Inc	Influence		UnitedHealth Group Incorporated		
		00000	36-4600281				MIAMI SURGERY CENTER, LLC	DE	NI A	SCA-Doral, LLC	Ownership		UnitedHealth Group Incorporated		2
		00000	20-3345412				Midlands Orthopaedics Surgery Center, LLC	SC	NI A	SCA-Midlands, LLC	Influence		UnitedHealth Group Incorporated		5
		00000	20-8103522				Midwest Center for Day Surgery, LLC	IL	NI A	Advocate-SCA Partners, LLC	0wnership		UnitedHealth Group Incorporated		2
							Mid-West National Life Insurance Company of								
	UnitedHealth Group Incorporated		62-0724538				Tennessee	TX	IA	HealthMarkets, LLC	Ownership		UnitedHealth Group Incorporated		
		00000	83-0543458				Mile High SurgiCenter, LLC	CO	NI A	SCA-Mile High Holdings, LLC	Ownership		UnitedHealth Group Incorporated		
		00000	27-2439806				Mississippi Surgery Holdings, LLC	DE	NI A	SCA Surgery Holdings, LLC	Ownership		UnitedHealth Group Incorporated		
			46-3949765				MN Waypoint Sports Physical Therapy, Inc	DE	NI A	Orthology, Inc.	Ownership	100.000	UnitedHealth Group Incorporated		
			30-0445773				Mobile Medical Services, P.C.	NY	NI A	Physician(s) owned	Influence		UnitedHealth Group Incorporated		
		00000	63-0883553				Mobile-SC, LTD.		NI A	SCA-Mobile, LLC	Influence		UnitedHealth Group Incorporated		
			31-1191553				Modern Medical, Inc.	OH	NI A	Healthcare Solutions, Inc.	Ownership		UnitedHealth Group Incorporated		
			22-3935634				Monarch Health Plan, Inc.	CA	NIA	Monarch HealthCare, A Medical Group, Inc.	Influence		UnitedHealth Group Incorporated		
										MH Physician Three Holdco, A Medical					
			33-0587660				Monarch HealthCare, A Medical Group, Inc	CA	NI A	Corporation	Influence		UnitedHealth Group Incorporated		
			30-0606451				Monarch Hospice, LLC	CA	NI A	MHCH, Inc	Influence		UnitedHealth Group Incorporated		
			45-3142852				Monarch Management Services, Inc.	DE	NI A	Collaborative Care Holdings, LLC	Ownership	100.000	UnitedHealth Group Incorporated		
1							Montgomery Surgery Center Limited Partnership								1
		00000	52-1401868					MD	NI A	Maryland Ambulatory Centers	Ownership	77.000	UnitedHealth Group Incorporated		
			81-1633765				MSLA Management LLC	DE	NI A	Logistics Health, Inc.	Ownership		UnitedHealth Group Incorporated		
		00000	62-1506649				Mt. Pleasant Surgery Center, L.P	TN	NI A	SCA-Mt. Pleasant, LLC	Ownership		UnitedHealth Group Incorporated		
					1					Esho — Empresa de Serviços Hospitalares	-				
			98-1285432				Multiangio Ltda.	BRA	NI A	S.A	Ownership		UnitedHealth Group Incorporated		
			20-4209261				Muskogee Surgical Investors, LLC	OK	NIA	Surgery Center of Muskogee, LLC	Ownership		UnitedHealth Group Incorporated		
			47-1935798				Mustang Razorback Holdings, Inc.	DE	NI A	OptumInsight, Inc.	Ownership	100.000	UnitedHealth Group Incorporated		
			26-2564744				My Wellness Solutions, LLC	DE	NI A	OptumHealth Care Solutions, LLC	Ownership.	100.000	UnitedHealth Group Incorporated		
			20-3236839				NAMM Holdings, Inc.		NI A	Aveta Inc.	Ownership	100.000	UnitedHealth Group Incorporated		
			56-2627070				NAMM Medical Group Holdings, Inc.	CA	NI A	Physician(s) owned	Influence	0.000	UnitedHealth Group Incorporated		4
			61-1627269				NAMM MGH, Inc.	CA	NI A	Physician(s) owned	Influence		UnitedHealth Group Incorporated		4
		00000	62-1468431				Nashville-SCA Surgery Centers, Inc.		NIA	SC Affiliates, LLC	Ownership	100.000	UnitedHealth Group Incorporated		I
	1	00000	47-2336925				National MedTrans, LLC	NY	NIA	Specialty Benefits, LLC	Ownership	100.000	UnitedHealth Group Incorporated		
0707	UnitedHealth Group Incorporated		76-0196559				National Pacific Dental, Inc.	ΤΧ	14	Dental Benefit Providers, Inc.	Ownership	100.000	UnitedHealth Group Incorporated		
	an toaloarth droup moorporatou						National Surgery Centers, LLC	DE	NIA	Surgical Care Affiliates. LLC	Ownership	100.000	UnitedHealth Group Incorporated		
0707	UnitedHealth Group Incorporated		65-0996107				Neighborhood Health Partnership, Inc.		IA	UnitedHealthcare. Inc.	Ownership	100.000	UnitedHealth Group Incorporated		
							Netwerkes, LLC	TN	NIA	Optum360 Solutions, LLC	Ownership	100.000	UnitedHealth Group Incorporated		
0707	UnitedHealth Group Incorporated		88-0228572				Nevada Pacific Dental	NV	IA	Dental Benefit Providers, Inc.	Ownership	100.000	UnitedHealth Group Incorporated		
	on realeanth aroup incorporated		00-0220012				INCVAUA FAUITIC Delitat			Dental Denetit Floviders, Inc.	owner 2006		on realeanth aroup meanporated		

						r			-				1		
1	2	3	4	5	6	7	8	9	10	11	12	13	14	15	16
											Туре	lf			
											of Control	Control			
											(Ownership,	is		ls an	
						Name of Converting			Deletion						
						Name of Securities			Relation-		Board,	Owner-		SCA	
						Exchange		Domi-	ship		Management,	ship		Filing	
		NAIC				if Publicly Traded	Names of	ciliary	to		Attorney-in-Fact,	Provide		Re-	
Group		Company	ID	Federal		(U.Ś. or	Parent, Subsidiaries	Loca-	Reporting	Directly Controlled by	Influence.	Percen-	Ultimate Controlling	auired	1?
Code	Group Name	Code	Number	RSSD	CIK	International)	Or Affiliates	tion	Entity	(Name of Entity/Person)	Other)	tage	Entity(ies)/Person(s)	(Y/N)	<u>۰</u>
0000		0000	Humber	TROOD	O II (international)	New Orleans Regional Physician Hospital	uon	Entry	(Italie of Enargh broon)	Guidi)	lage			
			72-1267232				Organization. L.L.C.	LA	NIA	UnitedHealthcare. Inc.	Ownership	100.000	UnitedHealth Group Incorporated		
			84-1250135				New West Physicians, Inc.	LA	NIA NIA	Newton Holdings, LLC	Ownership	100.000	UnitedHealth Group Incorporated		
			64-1200100					CO	NIA	Collaborative Care Holdings, LLC	Ownership				2
							Newton Holdings, LLC	UE	NIA	Collaborative care Holdings, LLC	Ownersnip		UnitedHealth Group Incorporated		
		00000	00 0070055				North American Medical Management California,	T 11			a 1.	400,000			
			33-0673955				Inc.	TN	NI A	NAMM Holdings, Inc.	Ownership		UnitedHealth Group Incorporated		
			27-2248103				North Dallas Surgical Center, LLC	DE	NIA	THR-SCA Holdings, LLC	Influence		UnitedHealth Group Incorporated		5
			88-0245121				Northern Nevada Health Network, Inc	NV	NI A	Sierra Health Services, Inc.	Ownership		UnitedHealth Group Incorporated		
			81-0399251				Northern Rockies Surgicenter, Inc	MT	NIA	National Surgery Centers, LLC	Ownership	100.000	UnitedHealth Group Incorporated		
			37-1007387				Northwest Surgicare, LLC	DE	NIA	Surgery Center Holding, LLC	Ownership		UnitedHealth Group Incorporated		
			75-2494046				Northwest Surgicare, Ltd	IL	NI A	Northwest Surgicare, LLC	Ownership	60.000	UnitedHealth Group Incorporated		2
			56-1754480				NSC Fayetteville, LLC	DE	NI A	National Surgery Centers, LLC	Ownership		UnitedHealth Group Incorporated		
			56-1775016				NSC Greensboro, LLC	DE	NI A	National Surgery Centers, LLC	Ownership		UnitedHealth Group Incorporated		
			36-4210296				NSC Lancaster, LLC	DE	NIA	National Surgery Centers, LLC	Ownership		UnitedHealth Group Incorporated		
			91-1553479				NSC Seattle, Inc.	WA	NIA	National Surgery Centers, LLC	Ownership	100.000	UnitedHealth Group Incorporated		
			33-0812824				NSC Upland, LLC	DE	NI A	National Surgery Centers, LLC	Ownership		UnitedHealth Group Incorporated		
			98-1454609				Omesa S.A.		NIA	Vidaintegra S.A.	Ownership		UnitedHealth Group Incorporated		
		00000	98-1454609				Omesa S.A.	CHL	NIA	Saden S.A.	Ownership	0.010	UnitedHealth Group Incorporated		
			98-1456252				Oncocare S.A.C.	PER	NIA	Pacífico S.A. Entidad Prestadora de Salud .	Ownership		UnitedHealth Group Incorporated		2
			52-2129786				OneNet PPO. LLC	MD	NIA	UnitedHealthcare Insurance Company	Ownership	100.000	UnitedHealth Group Incorporated		
			26-1914835				OPHTHALMOLOGY SURGERY CENTER OF DALLAS, LLC	TX	NIA	THR-SCA Holdings. LLC	Influence	51.000	UnitedHealth Group Incorporated		
	UnitedHealth Group Incorporated		52-1518174				Optimum Choice, Inc.	MD	IA	United HealthCare Services, Inc.	Ownership	100.000	UnitedHealth Group Incorporated		
	en toulour in aloup moorporatou		47-0858534	3202702			Optum Bank, Inc.	UT	NIA	OptumHealth Financial Services, Inc.	Ownership	100.000	UnitedHealth Group Incorporated		
		00000	36-3437660	0202702			Optum Biometrics, Inc.	IL	NIA	OptumHealth Care Solutions, LLC	Ownership	100.000	UnitedHealth Group Incorporated		
			26-0683057				Optum Care Services Company	TN	NIA	Inspiris. Inc.	Ownership	100.000	UnitedHealth Group Incorporated		
			83-1959511				Optum Care, Inc.	DE	NIA	Collaborative Care Services, Inc.	Ownership	100.000	UnitedHealth Group Incorporated		
			75-2778455				Optum Clinic, P.A.	TX	NIA	Physician(s) owned	Influence	0.000	UnitedHealth Group Incorporated		4
			37-1782217				Optum Clinics Holdings, Inc.	DE	NIA	Collaborative Care Holdings, LLC	Ownership	100.000	UnitedHealth Group Incorporated		
			38-3969193				Optum Clinics Intermediate Holdings, Inc		NIA	Optum Clinics Holdings, Inc.	Ownership	100.000	UnitedHealth Group Incorporated		
			00 0000 100				Optum Digital Health Holdings, LLC	DE	NIA	Consumer Wellness Solutions, Inc.	Ownership	100.000	UnitedHealth Group Incorporated		
							optum brightar nearth hordings, EEO			UnitedHealthcare International VIII S.à	owner amp				
		00000	98-1325466				Optum Finance (Ireland) Unlimited Company	IRL	NIA		Ownership	100.000	UnitedHealth Group Incorporated		
			30 1023400				Optum Global Solutions (India) Private			1.1.	owner amp				
		00000	98-1103015				Limited	IND	NIA	Optum Global Solutions International B.V.	Ownership	99,999	UnitedHealth Group Incorporated		
			30-1103013				Optum Global Solutions (India) Private		NIA	optum orobal solutions international D.V.	owner ant p			· [
		00000	98-1103015				Limited	IND	NIA	UnitedHealth International. Inc.	Ownership	0.001	UnitedHealth Group Incorporated		
														·	
			98-1097776				Optum Global Solutions (Philippines), Inc	PHL	NIA	Optum Global Solutions International B.V.	Ownership		UnitedHealth Group Incorporated	·	2
			98-1201187				Optum Global Solutions International B.V	NLD	NIA	Optum Technology, Inc.	Ownership		UnitedHealth Group Incorporated	·	
			98-1201187				Optum Global Solutions International B.V	NLD	NIA	OptumHealth International B.V.	Ownership		UnitedHealth Group Incorporated		
		00000	04-3574101				Optum Government Solutions, Inc.	DE	NI A	OptumInsight, Inc	Ownership		UnitedHealth Group Incorporated	-	
							Optum Health & Technology (Hong Kong) Limited								
		00000						CHN	NI A	OptumHealth International B.V.	Ownership	100.000	UnitedHealth Group Incorporated	-	
							Optum Health & Technology (India) Private				1				
		00000	98-1095799				Limited	IND	NI A	OptumHealth International B.V	Ownership		UnitedHealth Group Incorporated		
							Optum Health & Technology (India) Private								
		00000	98-1095799				Limited	IND	NI A	United Behavioral Health	Ownership		UnitedHealth Group Incorporated		
							Optum Health & Technology (Singapore) Pte.								
		00000	98-1097886				Ltd	SGP	NI A	OptumHealth International B.V.	Ownership		UnitedHealth Group Incorporated		
			98-1095879				Optum Health & Technology (UK) Limited	GBR	NIA	Optum UK Solutions Group Limited	Ownership	100.000	UnitedHealth Group Incorporated		
			20-2149493				Optum Health & Technology (US), LLC	MO	NI A	OptumHealth Holdings, LLC	Ownership		UnitedHealth Group Incorporated		
							Optum Health & Technology Holdings (US), Inc.								
			43-1747235					MO	NIA	Optum, Inc.	Ownership	100.000	UnitedHealth Group Incorporated		
							Optum Health & Technology Serviços do Brasil			op can; mor	•				
		00000	98-1184561				I tha	BRA	NIA	Optum Global Solutions International B.V.	Ownership	99,998	UnitedHealth Group Incorporated		
			30-1104301				L I UA.		NIA	optum oronal outurions international D.V.	UNITED 3111P		Jointeunearth droup meorporated		

1	2	3	4	5	6	7	8	9	10	11	12	13	14	15	16
											Туре	lf			
											of Control	Control			
											(Ownership,	is		ls an	
						Name of Securities			Relation-		Board.	Owner-		SCA	
						Exchange		Domi-			Management,	ship		Filing	
		NAIC				if Publicly Traded	Names of	ciliary			Attorney-in-Fact,	Provide		Re-	
Group		Company	ID	Federal		(U.S. or	Parent. Subsidiaries	Loca-		Directly Controlled by	Influence.	Percen-	Ultimate Controlling	auired?	,
Code	Group Name	Code	Number	RSSD	СІК	International)	Or Affiliates	tion	Entity	(Name of Entity/Person)	Other)	tage	Entity(ies)/Person(s)	(Y/N)	*
Coue	Croup Name	Code	Number	ROOD		international)	Optum Health & Technology Serviços do Brasil	uon	Linuty	(Name of Entity/Ferson)	Other)	lage			
			98-1184561				Ltda.	BRA	NIA	OptumInsight, Inc.	Ownership	.0.002	UnitedHealth Group Incorporated		
		00000	98-1276517				Optum Health and Technology FZ-LLC	ARE	NIA	Optum Global Solutions International B.V.	Ownership	100.000	UnitedHealth Group Incorporated		
							op tam nour th and roomorogy 12 220			Optum Health & Technology Holdings (US),					
		00000	98-1097921				Optum Health Services (Canada) Ltd.	CAN	NIA	Inc.	Ownership	100.000	UnitedHealth Group Incorporated		
		00000	98-1406274				Optum Health Solutions (Australia) Pty Ltd	AUS	NIA	Optum UK Solutions Group Limited	Ownership	100.000	UnitedHealth Group Incorporated		
			98-1147355				Optum Health Solutions (UK) Limited	GBR	NI A.	Optum UK Solutions Group Limited	Ownership	100.000	UnitedHealth Group Incorporated		
			58-2068880				Optum Healthcare of Illinois, Inc.	GA	NI A	Optum Women's and Children's Health, LLC	Ownership		UnitedHealth Group Incorporated		
		00000	20-0212381				Optum Hospice Pharmacy Services, LLC	DE	NI A	OptumRx Health Solutions, LLC	Ownership	100.000	UnitedHealth Group Incorporated		
	UnitedHealth Group Incorporated	69647	31-0628424				Optum Insurance of Ohio, Inc	0H	IA	OptumRx PBM of Maryland, LLC	Ownership		UnitedHealth Group Incorporated		
		00000	46-4734521				Optum Labs Dimensions, Inc	DE	NIA	Optum Labs, Inc	Ownership	100.000	UnitedHealth Group Incorporated		·
			98–1249178				Optum Labs International (UK) Ltd	GBR	NI A	Optum, Inc	Ownership		UnitedHealth Group Incorporated		
			46-1615964				Optum Labs, Inc.	DE	NIA	Optum, Inc.	Ownership	100.000	UnitedHealth Group Incorporated		·
			. 98-1209730				Optum Life Sciences (Canada) Inc.	CAN		OptumInsight Life Sciences, Inc.	Ownership	100.000	UnitedHealth Group Incorporated		
		00000	00.4000400	1			Optum Management Consulting (Shanghai) Co.,	0171		Optum Health & Technology Holdings (US),		400.000			
			. 98-1098190				Ltd.	CHN	NIA	Inc	Ownership		UnitedHealth Group Incorporated		
							Optum Medical Services of California, P.C	CA	NIA NIA	Physician(s) owned	Influence Influence	0.000	UnitedHealth Group Incorporated		4 4
		00000	45-3866363				Optum Medical Services, P.C.	NC	NIA	Physician(s) owned	Influence		UnitedHealth Group Incorporated		4
		00000	90-1001805				Optum Nevada Accountable Care Organization	DE	NIA	Collaborative Care Holdings, LLC	Ownership	100.000	UnitedHealth Group Incorporated		
			58-1873062				Optum of New York, Inc		NIA	Optum Women's and Children's Health. LLC	Ownership		UnitedHealth Group Incorporated		
							Optum Operations (Ireland) Unlimited Company		NIA	UnitedHealthcare International VII S.à r.I.	owner simp		unitednearth droup moorporated		
			98-1097761				optum operations (merand) on minited company	IRL	NIA	on teuleartheare international vir 5.a i.i.	Ownership		UnitedHealth Group Incorporated		
							Optum Palliative and Hospice Care of				owner simp		on tealearth aroup meetporated		
			20-8911466				Pennsylvania, Inc.	TN	NIA	Hospice Inspiris Holdings, Inc.	Ownership	100.000	UnitedHealth Group Incorporated		
			20 0011100				Optum Palliative and Hospice Care of Texas.			nooproo nopriro nordingo, nor					
			20-8911303				Inc.	TN	NIA	Hospice Inspiris Holdings, Inc.	Ownership	100.000	UnitedHealth Group Incorporated		
			30-0226127				Optum Palliative and Hospice Care, Inc.	DE	NIA	Collaborative Care Holdings, LLC	Ownership		UnitedHealth Group Incorporated		
		00000	20-4581265				Optum Public Sector Solutions, Inc.	DE	NI A	OptumInsight, Inc.	Ownership		UnitedHealth Group Incorporated		
			46-3328009				Optum Rocket, Inc	DE	NI A	OptumInsight, Inc	Ownership		UnitedHealth Group Incorporated		
			. 26-0543382				Optum Senior Services, LLC	AL	NI A	Optum Hospice Pharmacy Services, LLC	Ownership		UnitedHealth Group Incorporated		
										Optum Operations (Ireland) Unlimited					
							Optum Services (Ireland) Limited	IRL	NIA	Company	Ownership		UnitedHealth Group Incorporated		
			66-0870003	-			Optum Services (Puerto Rico) LLC	PR	NIA	UnitedHealthcare International III B.V	Ownership	100.000	UnitedHealth Group Incorporated		
			. 45-4683454				Optum Services, Inc Optum Solutions do Brasil - Tecnologia e	DE	NI A	Optum, Inc. Optum Health & Technology Servicos do	Ownership		UnitedHealth Group Incorporated		
		00000	98-1284698	1			Serviços de Suporte Ltda.	BRA	NIA	Brasil Ltda.	Ownership.	100.000	UnitedHealth Group Incorporated	1	
							Optum Solutions do Brasil - Tecnologia e		NI A	טומסוו בועמ.	owner ant p		on reunearth droup meorporated		
			98-1284698	1			Serviços de Suporte Ltda.	BRA	NIA	OptumInsight, Inc	Ownership.		UnitedHealth Group Incorporated		
							serviçes de ouper le Elda.	⁽¹		Optum Health & Technology Holdings (US),			entes out in a cup mon por a cu		1
			98-0644599	1			Optum Solutions UK Holdings Limited	GBR	NIA	Inc.	Ownership	100.000	UnitedHealth Group Incorporated	1	
			46-5713629				Optum Technology, Inc.	DE	NIA	Optum, Inc.	Ownership	100.000	UnitedHealth Group Incorporated		
			98-1097769				Optum UK Solutions Group Limited	GBR	NIA	Optum Solutions UK Holdings Limited	Ownership		UnitedHealth Group Incorporated		
			58-2205984				Optum Women's and Children's Health, LLC	DE	NI A	My Wellness Solutions, LLC	Ownership		UnitedHealth Group Incorporated		
			30-0580620	3119994			Optum, Inc.	DE	NI A	United HealthCare Services, Inc	Ownership	100.000	UnitedHealth Group Incorporated		
		00000	46-3983926				Optum360 Services, Inc.	DE	NI A	Optum Rocket, Inc.	Ownership		UnitedHealth Group Incorporated		
			82-3446942				Optum360 Solutions, LLC	DE	NIA	OptumInsight, Inc	Ownership		UnitedHealth Group Incorporated		
		00000	46-3328307				Optum360, LLC	DE	NI A	Optum Rocket, Inc	Ownership		UnitedHealth Group Incorporated		2
			41-1591944				OptumHealth Care Solutions, LLC	DE	NI A	OptumInsight, Inc	Ownership	100.000	UnitedHealth Group Incorporated		
			47-0858530				OptumHealth Financial Services, Inc	DE	NI A	OptumHealth Holdings, LLC	Ownership	100.000	UnitedHealth Group Incorporated		
			47-1192395				OptumHealth Holdings, LLC	DE	NIA	Optum, Inc.	Ownership		UnitedHealth Group Incorporated		
							OptumHealth International B.V.	NLD	NIA	Catamaran S.á.r.I.	Ownership		UnitedHealth Group Incorporated		
			04.0000745				OptumInsight Holdings, LLC	DE DE	NIA NIA	Optum, Inc.	Ownership		UnitedHealth Group Incorporated		
		00000	. 04-3383745				OptumInsight Life Sciences, Inc.	UE	NIA	OptumInsight, Inc.	Ownership	100.000	UnitedHealth Group Incorporated		<u></u>

Processor Provide Provide Distribution Provide Distribution Openation Distribution Openation <		5 1
Coop Nume Federal Names of Descrites Realizer Coop Coop and Coop a		
Comp MAIC Federal Name of Securities Dame of Securities Dame of Securities Description		
Book NAUC D Exchange Exchange Names of (U.S. or Parto Statement Dom Ship and Statement Management, Statement Management, Parto Statement Management, Parto Statement Process (U.S. or Parto Statement Utilization of Parto Statement Management, Parto Statement Process (U.S. or Parto Statement Utilization of Parto Statement Process (U.S. or Parto Statement Utilization of Parto Statement Process (U.S. or Parto Statement Utilization of Parto Statement Utilization of Parto Statement Utilization of Parto Statement Process (U.S. or Parto Statement Utilization of Parto Statement Process (U.S. or Parto Statement Process (U.S. or Parto Statement Utilization of Parto Statement Process (U.S. or Parto Statement Process (U.S. or Parto Statement Utilization of Parto Statement Process (U.S. or Parto Statement Process (U.S. or Parto Statement Utilization of Parto Statement Process (U.S. or Parto Statement Utilization of Parto Statement	ls ar	an
Broom NAIC/ Company ID Number Fadorage (IS 2) Exchange (IS 2) Names of (IS 2) Dim (IS 2) Exchange (IS 2) Names of (IS 2) Dim (IS 2) Exchange (IS 2) Status (IS 2) Dim (IS 2) Exchange (IS 2) Status (IS 2) Dim (IS 2) Exchange (IS 2) Dim (IS 2) Exchange (IS 2) Item (IS 2) Dim (IS 2) Exchange (IS 2) Status (IS 2) Dim (IS 2) Exchange (IS 2) Status (IS 2) Dim (IS 2) <thdim (IS 2) <thdim (IS 2) <thd< td=""><td>SCA</td><td>A</td></thd<></thdim </thdim 	SCA	A
Corpo drop Arms Corpo Arms Corpo Arms Corpo Arms Corpo Arms Corpo Arms Corpo Arms Dimensional of Arms Dimension	Filing	ng
Corputane Corputane Corputane Corputane Corputane Corputane Parent. Directly Controlled by the finite finite. Percent Utilitation Percent Utilitation Percent	Re-	
Code Group Name Code Number RSSD Clk International Optimization Status Status <th< td=""><td>quired</td><td>ed?</td></th<>	quired	ed?
0000 H-198988 Containing Inc. B M.A. Spatialized Holding ILC Ownership 100.00 Bit televisit for an incorporated by the formal incorp	(Y/N	
Image: space of the s		
Summer Student Broken Student		
Bit Mark Bit Mark Statistics Operating and Statistics <td></td> <td></td>		
Image: space of the s		
Image: state in the s		
m m Mill Starting m Mill Starting moreship Monocold Mill Starting Mill Mill Mill Mill Starting Mill Mill Mill Starting Mill Mill <td></td> <td></td>		
memory 00000 46-284482 memory 100.000 101-1264a11h Group Incorporated 00000 46-284485 00000 13-386641 00000 101-1264a11h Group Incorporated 00000 101-1264a11h Group Inco		5
Image: Second		2
		5
1		
2010 Interferent of oup incorporated 25685 86-0875231 Particlare of Newada, Inc		
Dood 98-144613		
Description of the contract of		
D0000 62-1547618 Paoli Surgery Center, L.P		
D0000 45-1494375 Park Hill Surgery Center, LLC TX NIA THR-SCA Holdings, LLC Influence		5

			1	1									1 r		
1	2	3	4	5	6	7	8	9	10	11	12	13	14	15	16
											Туре	lf	1	ł	
											of Control	Control	1	1	
											(Ownership,	is	1	ls an	
						Name of Securities			Relation-		Board,	Owner-	1	SCA	
						Exchange		Domi-	ship			ship	1	Filing	
								-			Management,	· · ·	1	0	
_		NAIC				if Publicly Traded	Names of	ciliary	to		Attorney-in-Fact,	Provide		Re-	
Group		Company	ID	Federal		(U.S. or	Parent, Subsidiaries	Loca-	Reporting	Directly Controlled by	Influence,	Percen-		quired?	
Code	Group Name	Code	Number	RSSD	CIK	International)	Or Affiliates	tion	Entity	(Name of Entity/Person)	Other)	tage	Entity(ies)/Person(s)	(Y/N)	*
							Patrimonio Autónomo Nueva Clínica - PANC	COL	NIA	Banmédica Internacional SpA	Ownership		UnitedHealth Group Incorporated		1
		00000	62-1451147				Payment Resolution Services. LLC	TN	NIA	OptumInsight. Inc.	Ownership	100.000	UnitedHealth Group Incorporated	1	
		00000	75-3265056				PCCCV. Inc.	CA	NIA	PrimeCare Medical Network, Inc.	Ownership	100.000	UnitedHealth Group Incorporated	1	
										New Orleans Regional Physician Hospital				1	
			20-5662149				Peoples Health, Inc.	LA	IA	Organization, L.L.C.	Ownership	100.000	UnitedHealth Group Incorporated	i	
							Perham Physical Therapy, LTD.	MN	NIA	Orthology, Inc.	Ownership.		UnitedHealth Group Incorporated	1	
							Perimeter Center for Outpatient Surgery, L.P.				6 million 6 million				
			58-1978405				for imeter conter for catpationt cargory, 211	GA	NIA	SHC Atlanta. LLC	Influence	18.643	UnitedHealth Group Incorporated	i	5
			23-2171049				Pharmacy Software Holdco, Inc.	PA	NIA	OptumRx Administrative Services. LLC	Ownership	100.000	UnitedHealth Group Incorporated		
			35-2288416				PHC Subsidiary Holdings, LLC	TX	NIA	United HealthCare Services, Inc.	Ownership.		UnitedHealth Group Incorporated	 I	1
		00000	81-2902954				Physician Alliance of the Rockies, LLC		NIA	New West Physicians. Inc.	Ownership		UnitedHealth Group Incorporated	 I	
			30-0516435				Physician Partners Medical Group, Inc.	CA	NIA	Physician(s) owned	Influence		UnitedHealth Group Incorporated	 I	4
			59-3438026				PHYSICIANS DAY SURGERY CENTER, LLC	FL	NIA NIA	SCA-Naples. LLC	Ownership		UnitedHealth Group Incorporated		2
0707	UnitedHealth Group Incorporated		04-3677255				Physicians Health Choice of Texas, LLC	fl	NIA IA	PHC Subsidiary Holdings, LLC	Ownership		UnitedHealth Group Incorporated	 I	1
וסוע	on teunearth droup moorporated		52-1162824				Physicians Health Plan of Maryland, Inc	IX	NIA	United HealthCare Services, Inc.	Ownership		UnitedHealth Group Incorporated	1	
			52-1102024				Physicians mealth Plan of Maryland, Inc	WD	NIA	Amil Assistência Médica Internacional S.A.	Owner snip		Unitedmearth Group Incorporated	1	
		00000	98-1388873				Direc de Oróde Ana Orada Libita	BRA	IA	Amiti Assistencia medica internacional 5.A.	0	74.000	In the date of the Constant	ł	
							Plano de Saúde Ana Costa Ltda Plano de Saúde Ana Costa Ltda.				Ownership		UnitedHealth Group Incorporated	1	
			98-1388873					BRA	IA	Santos Administração e Participações S.A	Ownership		UnitedHealth Group Incorporated		
							Plus One Health Management Puerto Rico, Inc.					100.000		ł	
			66-0742844					PR	NIA	Plus One Holdings, Inc.	Ownership		UnitedHealth Group Incorporated		
			13-3613705				Plus One Holdings, Inc	DE	NI A	OptumHealth Care Solutions, LLC	Ownership		UnitedHealth Group Incorporated		
			80-0670247				PMI Acquisition, LLC	DE	NI A	Progressive Enterprises Holdings, Inc	Ownership		UnitedHealth Group Incorporated		
			26-3148744				PMSI Holdings, LLC	DE	NI A	Progressive Enterprises Holdings, Inc	Ownership		UnitedHealth Group Incorporated		
			59-3166848				PMSI Settlement Solutions, LLC	FL	NIA	PMSI Holdings, LLC	Ownership		UnitedHealth Group Incorporated		
			56-2422696				PMSI, LLC	FL	NI A	PMSI Holdings, LLC	Ownership		UnitedHealth Group Incorporated		
							Polar II Fundo de Investimento em			UnitedHealthcare International IV S.á r.I.			1	ł	
		00000	98-1083164				Participações Multiestrategia	BRA	NI A		Ownership		UnitedHealth Group Incorporated		
			47-5563848				Polo Holdco, LLC	DE	NI A	Collaborative Care Holdings, LLC	Ownership		UnitedHealth Group Incorporated		
			46-5415205				POMCO Network, Inc.	NY	NI A	POMCO, Inc.	Ownership		UnitedHealth Group Incorporated		
		00000	65-0392785				POMCO of Florida Ltd., Inc.	FL	NIA	UMR, Inc.	Ownership		UnitedHealth Group Incorporated		
			46-2975338				POMCO West, Inc.	DE	NI A	POMCO, Inc	Ownership		UnitedHealth Group Incorporated		
			15-0581348				POMCO, Inc	NY	NI A	UMR, Inc.	Ownership	100.000	UnitedHealth Group Incorporated	l	
			45-0482796				Pomcoplus, LLC	NY	NIA	UMR, Inc.	Ownership		UnitedHealth Group Incorporated	1	
			33-0261822				Pomerado Outpatient Surgical Center, Inc.	CA	NIA	ASC Network, LLC	Ownership	100.000	UnitedHealth Group Incorporated	1	
			33-0752699				Pomerado Outpatient Surgical Center, L.P	CA	NIA	Pomerado Outpatient Surgical Center, Inc.	Ownership		UnitedHealth Group Incorporated		
			65-0683927				Preferred Care Partners Holding, Corp.		NI A	United HealthCare Services, Inc.	Ownership		UnitedHealth Group Incorporated	 	
			26-1845018				Preferred Care Partners Medical Group, Inc.	FL	NIA	Preferred Care Partners Holding, Corp.	Ownership	100.000	UnitedHealth Group Incorporated		
	UnitedHealth Group Incorporated		65-0885893				Preferred Care Partners, Inc.	FL	ΙΑ	Preferred Care Partners Holding, Corp	Ownership	100.000	UnitedHealth Group Incorporated	 	
		00000	75-3265059				Premier Choice ACO, Inc.	CA	NIA	PrimeCare Medical Network, Inc.	Ownership		UnitedHealth Group Incorporated	1	
										SCA Premier Surgery Center of Louisville.			in the second		1
		00000	72-1378216	1			Premier Surgery Center of Louisville, L.P		NIA		Ownership	51,000	UnitedHealth Group Incorporated	1	2
			33-0527335				Primary Care Associated Medical Group, Inc.	CA	NIA	Physician(s) owned	Influence		UnitedHealth Group Incorporated	 	4
			30-0516440				Prime Community Care, Inc.	CA	NIA	Physician(s) owned	Influence		UnitedHealth Group Incorporated		4
			88-0253112				Prime Health. Inc.	NV	NIA	Sierra Health Services, Inc.	Ownership	100.000	UnitedHealth Group Incorporated		1
			33-0607478				Prime Realth, Inc	NV	NIA	NAMM Holdings. Inc.	Ownership		UnitedHealth Group Incorporated	 I	1
			87-0757397				PrimeCare of Citrus Valley, Inc.	CA		PrimeCare Medical Network. Inc.	Ownership		UnitedHealth Group Incorporated	 	2
			33-0674407				PrimeCare of Corona, Inc.	CA	NIA NIA	PrimeCare Medical Network, Inc.	Ownership		UnitedHealth Group Incorporated	I	· · · · · · · · · · · · · · · · · · ·
			33-0674407				PrimeCare of Hemet Valley, Inc.	CA	NIA	PrimeCare Medical Network, Inc.	Ownership	100.000	UnitedHealth Group Incorporated	1	
		00000	33-0674401					CA CA	NIA NIA					1	
							PrimeCare of Inland Valley, Inc.			PrimeCare Medical Network, Inc.	Ownership		UnitedHealth Group Incorporated	1	
			33-0674402				PrimeCare of Moreno Valley, Inc.	CA	NIA	PrimeCare Medical Network, Inc.	Ownership		UnitedHealth Group Incorporated	1	
			33-0674400				PrimeCare of Redlands, Inc.	CA	NIA	PrimeCare Medical Network, Inc.	Ownership		UnitedHealth Group Incorporated		
			33-0674404				PrimeCare of Riverside, Inc.	CA	NI A	PrimeCare Medical Network, Inc.	Ownership		UnitedHealth Group Incorporated	1	
			14-1915328				PrimeCare of San Bernardino, Inc.	CA	NIA	PrimeCare Medical Network, Inc.	Ownership		UnitedHealth Group Incorporated		
		00000	33-0698439				PrimeCare of Sun City, Inc	CA	NI A	PrimeCare Medical Network, Inc	Ownership		UnitedHealth Group Incorporated	<u></u>	<u></u>

1	2	3	4	5	6	7	8	9	10	11	12	13	14	15	16
											Туре	lf			
											of Control	Control			
											(Ownership,	is		ls an	
						Name of Securities			Relation-		Board,	Owner-		SCA	
						Exchange		Domi-	ship		Management,	ship		Filing	
		NAIC				if Publicly Traded	Names of	ciliary	to		Attorney-in-Fact,	Provide		Re-	
Group		Company	ID	Federal		(U.S. or	Parent, Subsidiaries	Loca-	Reporting	Directly Controlled by	Influence.	Percen-	Ultimate Controlling	auired?	
Code	Group Name	Code	Number	RSSD	CIK	International)	Or Affiliates	tion	Entity	(Name of Entity/Person)	Other)	tage	Entity(ies)/Person(s)	(Y/N)	*
0000		00000	33-0674409	TROOP	0111	internationaly	PrimeCare of Temecula, Inc.	CA	NIA	PrimeCare Medical Network, Inc.	Ownership		UnitedHealth Group Incorporated	(1/14)	1
			14-1873402				Procura Management, Inc.		NIA	Healthcare Solutions, Inc.	Ownership		UnitedHealth Group Incorporated		
			27-4371197				Progressive Enterprises Holdings, Inc.			OptumRx, Inc.	Ownership		UnitedHealth Group Incorporated		
			31-1192384				Progressive Medical. LLC	OH		PMI Acquisition, LLC	Ownership		UnitedHealth Group Incorporated		
							ProHEALTH Accountable Care Medical Group.				6 m 6 m 6				
			45-4469117				PLLC	NY	NIA	PROHEALTH CARE ASSOCIATES, L.L.P.	Influence	0.000	UnitedHealth Group Incorporated		4
			11-3447394				ProHEALTH Ambulatory Surgery Center, Inc.	NY	NIA	Physician(s) owned	Influence		UnitedHealth Group Incorporated		4
			11-3355604				ProHEALTH Care Associates LLP	NY	NIA	ProHEALTH Medical NY. P.C.	Influence		UnitedHealth Group Incorporated		4
			32-0229091				ProHEALTH Fitness of Lake Success, LLC	NY	NI A	ProHEALTH Medical Management, LLC	Ownership		UnitedHealth Group Incorporated		2
			47-1049961				ProHEALTH Medical Management, LLC	DE		Collaborative Care Holdings, LLC	Ownership		UnitedHealth Group Incorporated		
			45-5470737				ProHealth Physicians ACO, LLC	CT		ProHealth Physicians, Inc.	Ownership		UnitedHealth Group Incorporated		
			06-1446075				ProHealth Physicians, Inc.	CT	NI A	Polo Holdco, LLC	Ownership		UnitedHealth Group Incorporated		
			06-1469068				ProHealth Physicians, P.C.	CT	NI A	Physician(s) owned	Influence		UnitedHealth Group Incorporated		
		00000	06-1469068				ProHealth Physicians, P.C.	CT		ProHealth Physicians, Inc.	Influence	0.000	UnitedHealth Group Incorporated		
		00000	32-0455430				ProHealth Proton Center Management, LLC	DE	NI A	ProHEALTH Medical Management, LLC	Ownership	100.000	UnitedHealth Group Incorporated		
							ProHEALTH Urgent Care Medicine of New Jersey								
		00000	47-5661535				LLP	NJ		Physician(s) owned	Influence		UnitedHealth Group Incorporated		
		00000	46-1883579				ProHEALTH Urgent Care Medicine, PLLC	NY		PROHEALTH CARE ASSOCIATES, L.L.P.	Influence		UnitedHealth Group Incorporated		
		00000					Promotora Country S.A	COL		Banmédica S.A	Ownership		UnitedHealth Group Incorporated		3
			22-3493126				Pronounced Health Solutions, Inc	DE	NI A	My Wellness Solutions, LLC	Ownership		UnitedHealth Group Incorporated		
			98-1444638				Prosemedic S.A.C.	PER		Pacífico S.A. Entidad Prestadora de Salud	Ownership		UnitedHealth Group Incorporated		1
			90-0876656				PS Center, LLC	CA		Beach Surgical Holdings II LLC	Influence		UnitedHealth Group Incorporated		5
			93-1068319				Pueblo-SCA Surgery Center, LLC	DE	NI A	SC Affiliates, LLC	Ownership		UnitedHealth Group Incorporated		
		00000					Pulse Platform, LLC	DE		Rally Health, Inc.	Ownership		UnitedHealth Group Incorporated		
		00000	46-3901920				QoL Acquisition Holdings Corp	DE		Genoa Healthcare, Inc.	0wnership		UnitedHealth Group Incorporated		
			52-2016292				Quality Software Services, Inc.	MD	NI A	OptumInsight, Inc.	Ownership		UnitedHealth Group Incorporated		
			35-2493256				Rally Health, Inc.	DE		Optum Digital Health Holdings, LLC	Ownership		UnitedHealth Group Incorporated		
			80-0947972				Real Appeal, Inc.	DE		Rally Health, Inc.	Ownership		UnitedHealth Group Incorporated		
							Recaudación y Cobranzas Honodav Ltda	CHL		Clínica Dávila y Servicios Médicos S.A	0wnership		UnitedHealth Group Incorporated		
			04.0445005				Recaudación y Cobranzas Honodav Ltda.	CHL		Servicios Integrados de Salud Ltda.	0wnership		UnitedHealth Group Incorporated		
			.94-3115625				Redlands Ambulatory Surgery Center	CA	NI A	Redlands-SCA Surgery Centers, Inc	0wnership		UnitedHealth Group Incorporated		2
		00000	FC 0007007				Redlands Family Practice Medical Group, Inc.	~	NUA	Dhusisian (s) summed	Influence	0.000			
		00000	56-2627067 94-3115627				Redlands-SCA Surgery Centers, Inc.	CA CA		Physician(s) owned SC Affiliates. LLC	Ownership		UnitedHealth Group Incorporated UnitedHealth Group Incorporated		
			22-2912515				Reliands-SCA Surgery Centers, Inc Reliant Medical Group, Inc			Reliant MSO. LLC	Uwnership Influence		UnitedHealth Group Incorporated UnitedHealth Group Incorporated		·····
			82-3745100				Reliant Medical Group, Inc Reliant MSO, LLC	MA DE		Collaborative Care Holdings, LLC	Ownership		UnitedHealth Group Incorporated UnitedHealth Group Incorporated		4
			32-0543788				Renai Health Holdings. Inc.	DE		UnitedHealth Group Ventures, LLC	Ownership Ownership		UnitedHealth Group Incorporated		·†
			82-3161933				Renai Health Holdings, Inc Benai Health IPA. LLC	DE		Renai Health Holdings. Inc.	Ownership		UnitedHealth Group Incorporated		1
			82-3161933				Renai Health Management, LLC	DE		Renai Health Holdings, Inc.	Ownership		UnitedHealth Group Incorporated		1
			46-0758315				River Vallev ASC. LLC			SCA-River Vallev. LLC	Ownership		UnitedHealth Group Incorporated		2
			32-0500242				River valley ASC, LLC		NIA	ProHEALTH Medical Management, LLC	Ownership		UnitedHealth Group Incorporated		·····
			22-3624559				Riverside Pediatric Group, P.C.			Physician(s) owned	Influence		UnitedHealth Group Incorporated		4
			86-0857176				Robert B. McBeath, M.D. II, P.C.	NU	NIA	Physician(s) owned	Influence		UnitedHealth Group Incorporated		4
							Robert B. McBeath, M.D. III, P.C.	NV	NIA	Physician(s) owned	Influence		UnitedHealth Group Incorporated		4
							Robert B. McBeath, M.D. Professional						on toulour in a oup moor por a cou		
			88-0310956				Corporation	NV	NIA	Physician(s) owned	Influence	0.000	UnitedHealth Group Incorporated		4
							Rocky Mountain Health Maintenance						en tea ea th' aroup moorporatou		
0707	UnitedHealth Group Incorporated	95482	84-0614905				Organization, Incorporated	CO	IA	United HealthCare Services, Inc	Ownership	100.000	UnitedHealth Group Incorporated		1
							Rocky Mountain Health Management Corporation			Rocky Mountain Health Maintenance					1
		00000	84-1009248					CO		Organization, Incorporated	Ownership	100.000	UnitedHealth Group Incorporated		1
										Rocky Mountain Health Maintenance					1
			84-1224718				Rocky Mountain HealthCare Options, Inc	CO	NIA	Organization, Incorporated	Ownership	100.000	UnitedHealth Group Incorporated		l
		00000	45-4148369				ROCS Holdings. LLC	IN		SCA ROCS Holdings. LLC	Influence		UnitedHealth Group Incorporated		5
		00000					Saden S.A.	CHL		Banmédica S.A.	Ownership		UnitedHealth Group Incorporated		
							oaueii o.H.	1VIL	INI A	Danmeulca S.A.	ownersnip		uniteunearth group incorporated		

Ump Ump <th></th>																
NGC NGC <td>1</td> <td>2</td> <td>3</td> <td>4</td> <td>5</td> <td>6</td> <td>7</td> <td>8</td> <td>9</td> <td>10</td> <td>11</td> <td>12</td> <td>13</td> <td>14</td> <td>15</td> <td>16</td>	1	2	3	4	5	6	7	8	9	10	11	12	13	14	15	16
NGC NGC <td></td> <td></td> <td>-</td> <td></td> <td>-</td> <td>-</td> <td></td> <td>-</td> <td>-</td> <td></td> <td></td> <td></td> <td>If</td> <td></td> <td></td> <td></td>			-		-	-		-	-				If			
Desc Participants Number of p																1
Cook Concentry Con													Control			1
Deck Deck <th< td=""><td></td><td></td><td></td><td></td><td></td><td></td><td></td><td></td><td></td><td></td><td></td><td>(Ownership,</td><td>is</td><td></td><td>ls an</td><td>1</td></th<>												(Ownership,	is		ls an	1
Deck Deck <th< td=""><td></td><td></td><td></td><td></td><td></td><td></td><td>Name of Securities</td><td></td><td></td><td>Pelation-</td><td></td><td>Board</td><td>Owner-</td><td></td><td>SCA</td><td>1</td></th<>							Name of Securities			Pelation-		Board	Owner-		SCA	1
Construct Construct Protocy									D							1
Global Company Dir Feeder U.S. or Indexec. Prent. Bascalaries into all sets in the set in the sets in the set in t									-	snip						1
Conc Grang Name Conc Number Rest Desc Finity Other of Emily Specify Other upp Emily Specify (V) 000 No. 2010			NAIC				if Publicly Traded	Names of	ciliary	to		Attorney-in-Fact,	Provide		Re-	1
Conc Grang Name Conc Number Rest Desc Finity Other of Emily Specify Other upp Emily Specify (V) 000 No. 2010	Group		Company	ID	Federal		(ILS or	Parent Subsidiaries		Reporting	Directly Controlled by	Influence	Percen-	Liltimate Controlling	auired?	1
Mont Desc Sub Mark Bins Spars (scale lines) Sub Mark Spars (scale lines) S		Crown Nome														*
John J. John J. 262(1)	Code	Group Marrie		Indunioer	K99D	CIK	international)					/			(1/N)	1
B B			00000					Saden S.A.		NIA		Ownership		UnitedHealth Group Incorporated		
Jong Jong Market String Response Jong Market String Response <			00000	74-2462470				Salem Surgery Center, LLC	OR	NI A	Surgicare of Salem, LLC	Ownership		UnitedHealth Group Incorporated		2
Jong Jong Market String Response Jong Market String Response <			00000	45-2219585				Salveo Specialty Pharmacy Inc.	DF	NIA	OntumBx Administrative Services IIC	Ownership	100 000	UnitedHealth Group Incorporated		1
Image: Section of the Unit of the Unitof the Unitof the Unit of the Unit of the Unit of the Unit of the																
Image: state in the s									UN		Endoscopy center Arritates, me.					
etc. etc. product prod				~~~~~												-
Bit Dot Dislog- Form Bit Dot Dislog- Form Dot Dislog- Form Dot Dislog- Form Dot Dislog- Form Dislog- Form <thdislog- form<="" td="" th<=""><td></td><td></td><td></td><td></td><td></td><td></td><td></td><td></td><td></td><td></td><td>SCA-San Diego, Inc.</td><td></td><td></td><td></td><td></td><td>5</td></thdislog->											SCA-San Diego, Inc.					5
Bath Home Austrices (Highs 3.4. PK U. Each Home Austrices (Highs 3.4. Ownering T.7.20 United to face incorported Image and the austrices (Highs 3.4. PK U.				27-3787593				Sand Lake SurgiCenter, LLC	FL	NIA	SCA-Sand Lake, LLC	Ownership		UnitedHealth Group Incorporated		2
Bath Home Austrices (Highs 3.4. PK U. Each Home Austrices (Highs 3.4. Ownering T.7.20 United to face incorported Image and the austrices (Highs 3.4. PK U.				91-2127820				Santa Cruz Endoscopy Center, LLC	CA	NIA	SCA Pacific Holdings, Inc.	Ownership	50.000	UnitedHealth Group Incorporated		2
Accord Accord<										NIA	Elual Participações S A	Ownership				2
John Sont Mires Sorting King 5 Å. Sont Mires Sorting King				1										the story most point of the		[]
Image: State in the state of the state of the state in the state of the state in the s			00000					Conto Halana Angiatânai - Midis- 0 A	DD /	NI A	Amini Assistencia meurca internacional S.A.	Ormanahia	00,000	Unitadulan Ith Onour Incomposited		
Bits Bits State Assistance Prolifiques 5.4 File Nile Description State St				+				Santa melena Assistencia Medica S.A.	BHA	NIA	l	ownersnip		Unitedmeaith Group Incorporated		2
Barrel hastin high, LL E. M.A. Mittabula this for a forwards. S. 70 In table this for a forwards. - <td< td=""><td></td><td></td><td></td><td></td><td></td><td></td><td></td><td></td><td></td><td></td><td>Amil Assistência Médica Internacional S.A.</td><td></td><td></td><td></td><td></td><td>1 1</td></td<>											Amil Assistência Médica Internacional S.A.					1 1
Barrel hastin high, LL E. M.A. Mittabula this for a forwards. S. 70 In table this for a forwards. - <td< td=""><td></td><td></td><td></td><td></td><td></td><td></td><td></td><td>Santos Administração e Participações S.A</td><td>BRA</td><td>NI A</td><td></td><td>Ownership</td><td>100.000</td><td>UnitedHealth Group Incorporated</td><td></td><td></td></td<>								Santos Administração e Participações S.A	BRA	NI A		Ownership	100.000	UnitedHealth Group Incorporated		
Image: Image:<				83-3057919							UnitedHealth Group Ventures IIC					1 1
m m Na Serveptrage LLC ML NA Serveptrage LLC Outer this Directed in the form form part of the properties																
m m Swingbarg ALC FAL NAL Swingbarg ALC Overating Solid Section																
m m m Barvgetrings LLC LE N.A. bit is this fur Service, inc. Description 100.00 it is the last is forget increpted at last, LLC Description 100.00 it is the last is forget increpted at last, LLC Description 100.00 it is the last is forget increpted at last, LLC Description 100.00 it is the last is forget increpted at last, LLC Description 100.00 it is the last is forget increpted at last, LLC Description 100.00 it is the last is forget increpted at last, LLC Description 200.00 it is the last is forget increpted at last, LLC Description 200.00 it is the last is forget increpted at last, LLC Description 200.00 it is the last is forget increpted at last, LLC Description 200.00 It is the last is forget increpted at last, LLC Description 200.00 It is the last is forget increpted at last, LLC Description 200.00 It is the last is forget increpted at last, LLC Description 200.00 It is the last is forget increpted at last, LLC Description 200.00 It is the last is forget increpted at last, LLC Description 200.00 It is the last is forget increpted at last, LLC Descriptin 200.00 It is the last is for				. 27-4028885												
Bit Bit <td></td> <td></td> <td>00000</td> <td></td> <td></td> <td></td> <td></td> <td>Savvysherpa Asia, Inc</td> <td>PHL</td> <td>NI A</td> <td>Savvysherpa, LLC</td> <td>Ownership</td> <td></td> <td>UnitedHealth Group Incorporated</td> <td></td> <td>2</td>			00000					Savvysherpa Asia, Inc	PHL	NI A	Savvysherpa, LLC	Ownership		UnitedHealth Group Incorporated		2
m 0000 6-14923 Sci Affinities, LLC LE N.K. Singla Gra Affinities, LLC Ownerhip. 0000 Interfails 00000 Interfails 0000 </td <td></td> <td></td> <td>00000</td> <td>41-1934238</td> <td></td> <td></td> <td></td> <td>Savvysherpa, LLC</td> <td>DE</td> <td>NIA</td> <td>United HealthCare Services, Inc.</td> <td>Ownership</td> <td>100.000</td> <td>UnitedHealth Group Incorporated</td> <td></td> <td>1</td>			00000	41-1934238				Savvysherpa, LLC	DE	NIA	United HealthCare Services, Inc.	Ownership	100.000	UnitedHealth Group Incorporated		1
m m SXA Math Nelling L/E N/A SX Ministic L/C Derrahin 100.00 Unitabilit frag proported m 0000 45-2394 SX Math Nelling L/C E N/A SX Ministic L/C Derrahin SX 00 NiteBial L/C			00000	62-1149229					DF	NIA	Surgical Care Affiliates IIC	Ownership	100 000	UnitedHealth Group Incorporated		
m m SX Artificate_LC LE NA SX Artificate_LC Ownerhip NO Nickels In Free properties m 0000 44-20884 SX BSX bitings, LC LE NA Nickels In Free properties ZS 000 Nickels In Free properties ZS 0000 Nickels In Free properties ZS 000 Nickels In Free properties ZS 000 Nickels In Free properties ZS 00000 Nickels In Free properise ZS 000 Nickels In Free properise ZS 0000																
m m m pic A 423884 m pic A 4123884 mersin_ 2.500 mitoshait frage incorporated m monoto d+-23884 mersin_ d mersin_ 2.500 mitoshait frage incorporated mersin_ 2.500 mitoshait frag																
Image: Constraint of the second sec			00000							NIA	National Surgery Centers, LLC	Ownership		UnitedHealth Group Incorporated		
				45-4230864				SCA BOSC Holdings, LLC	DE	NI A	SC Affiliates, LLC	Ownership	25.000	UnitedHealth Group Incorporated		1
			00000	45-4230864				SCA BOSC Holdings IIC	DF	NIA	SunSurgery LLC	Ownership	25 000	UnitedHealth Group Incorporated		1
0000 47-381648 SX Capital, LC DE NA. Surgical Care Affiliates, LC Description 100.00 Unitediatilitärio prosprated -											Surgery center Horunig, LLC					
00000 47-303782 SR. Gehr Park Holdings, LC DE NAA Sr. Adust In Holdings, LC Omerating. 100.000 Unitedex Ith Group Incorporated Image: SR. Gehr Park Holdings, LC DE NAA Sr. Mattin Holdings, LC Omerating. B7.000 Unitedex Ith Group Incorporated Image: SR. Gehr Park Holdings, LC Description 100.000 Unitedex Ith Group Incorporated Image: SR. Gehr Park Holdings, LC Description 100.000 Unitedex Ith Group Incorporated Image: SR. Gehr Park Holdings, LC Description 100.000 Unitedex Ith Group Incorporated Image: SR. Gehr Park Holdings, LC Description 100.000 Unitedex Ith Group Incorporated Image: SR. Gehr Park Holdings, LC Description 100.000 Unitedex Ith Group Incorporated Image: SR. Gehr Park Holdings, LC Description 100.000 Unitedex Ith Group Incorporated Image: SR. Gehr Park Holdings, LC Description 20.000 Image: SR. Gehr Park Holdings, LC Description Z. Gehr Park Holdings, LC Descripin Z. Gehr Park Holdings, LC																
								SCA Capital, LLC		NI A		Ownership		UnitedHealth Group Incorporated		
Image: state of the s				47-5030792				SCA Cedar Park Holdings, LLC	DE	NIA	SCA Austin Holdings, LLC	Ownership	100.000	UnitedHealth Group Incorporated		
Image: state of the s			00000	04-3170801				SCA Danhury Surgical Center IIC	DF	NIA	SunSurgery LLC	Ownership	67 000	UnitedHealth Group Incorporated		2
								SCA Davelopment IIC								
96-472089 SCA 6x68 Solutions Private Limited JND NIA ecode Solutions, LLC Queership 99.990 Unitedeal through Incorporated 90000 45-423987 SCA 6x68 Solutions, LLC JE NIA Nationary Control 25.000 Unitedeal through Incorporated 99.990 Unitedeal through Incorporated 90000 45-423987 SCA 6x68 Solutions, LLC JE NIA Nationary Control 25.000 Unitedeal through Incorporated 90000 45-423987 SCA 6x68 Voldings, LLC JE NIA Nationary Surgery Center Holding, LLC Unitedeal through Incorporated 90000 47-551338 SCA Ex68 Voldings, LLC JE NIA Nationary Surgery Center Holding, LLC Unitedeal through Incorporated 90000 47-551338 SCA Ex68 Voldings, LLC JE NIA Nationary Surgery Center Holding, LLC Unereship 25.000 Unitedeal through Incorporated 900000 47-551338 SCA Ex68 Voldings, LLC JE NIA Nationary Surgery Center Holding, LC Unereship 25.000 Unitedeal through Incorporated 900000 47-554388 SCA Holdings, LLC JE NIA Nationary Surgery Center Holding, L																
m .0000 45-423087 SA PBC holdings, LLC .0E NA. National Surgery Centers, LLC Omership. .25.000 Unitedwalth Group Incorporated .0000 45-423087 SA PBC holdings, LLC .0E NA. Staffiliates, LLC Omership. .25.000 Unitedwalth Group Incorporated																
m																
Image: Science of the second secon								SCA EHSC Holdings, LLC		NI A	National Surgery Centers, LLC	Ownership		UnitedHealth Group Incorporated		l
Image: Science of the second secon				45-4230987				SCA EHSC Holdings, LLC	DE	NIA	SC Affiliates, LLC	Ownership	25.000	UnitedHealth Group Incorporated		1
Image: Source of the state of the																1
science																
Image: Sch ElikS: Pholdings, LLC DE NIA. SC Affiliates, LLC Ownership. 25,000 UnitedHealth Group Incorporated Image: Sch ElikS: Pholdings, LLC DE NIA. SunSurgery, LLC Ownership. 25,000 UnitedHealth Group Incorporated Image: Sch ElikS: Pholdings, LLC DE NIA. SunSurgery, LLC Ownership. 25,000 UnitedHealth Group Incorporated Image: Sch ElikS: Pholdings, LLC DE NIA. SCA Austithiates, LLC Ownership. 100,000 UnitedHealth Group Incorporated Image: Sch ElikS: Pholdings, LLC DE NIA. SCA Austithiates, LLC Ownership. 100,000 UnitedHealth Group Incorporated Image: Sch ElikS: Pholdings, LLC DE NIA. SCA Austithiates, LLC Ownership. 100,000 UnitedHealth Group Incorporated Image: Sch ElikS: Pholdings, LLC DE NIA. SCA Sch Sch Vidings, LLC Ownership. 100,000 UnitedHealth Group Incorporated Image: Sch Biologing Sch Bio																
Image: Sche Bilder Bilder, Sche Bildings, LLC DE NIA. Sunsurgery, LLC. Ownership. 25.000 UnitedHealth Group Incorporated Image: Sche Bilder, Sche Bildings, LLC DE NIA. Sunsurgery, LLC. Ownership. 25.000 UnitedHealth Group Incorporated Image: Sche Bildings, LLC DE NIA. Sunsurgery, LLC. Ownership. 100.000 UnitedHealth Group Incorporated Image: Sche Bildings, LLC DE NIA. Sch Austrichted LLC Ownership. 100.000 UnitedHealth Group Incorporated Image: Sche Bildings, LLC DE NIA. Sch Austrichted LLC Ownership. 100.000 UnitedHealth Group Incorporated Image: Sche Bildings, LLC DE NIA. Sch Austrichted LLC Ownership. 100.000 UnitedHealth Group Incorporated Image: Sche Bildings, LLC DE NIA. Sch Stargery Holdings, LLC Ownership. 100.000 UnitedHealth Group Incorporated Image: Sche Bildings, LLC DE NIA. Sch Stargery Centers, LLC Ownership. 100.000 UnitedHealth Group Incorporated Image: Sche Bildings, LLC DE NIA. Natoral Surgery Centers, LLC Ownership. <td< td=""><td></td><td></td><td></td><td></td><td></td><td></td><td></td><td></td><td></td><td></td><td></td><td></td><td></td><td></td><td></td><td></td></td<>																
Image: Sch EllikS: Poldings, LLC DE NIA Surgery Center Holding, LLC Ownership, 25,000 UnitedHeal th Group Incorporated Image: Sch Hays Holdings, LLC DE NIA SCA Austin Holdings, LLC Ownership, 100,000 UnitedHeal th Group Incorporated Image: Sch Hays Holdings, LLC Ownership, 100,000 UnitedHeal th Group Incorporated Image: Sch Hays Holdings, LLC Ownership, 100,000 UnitedHeal th Group Incorporated Image: Sch Hays Holdings, LLC Ownership, 100,000 UnitedHeal th Group Incorporated Image: Sch Holding, LLC Ownership, 100,000 UnitedHeal th Group Incorporated Image: Sch Holding, LLC Ownership, 100,000 UnitedHeal th Group Incorporated Image: Sch Holding, LLC Ownership, 100,000 UnitedHeal th Group Incorporated Image: Sch Holding, LLC Ownership, 100,000 UnitedHeal th Group Incorporated Image: Sch Holding, LLC Image: Sch Holding, LLC Ownership, 100,000 UnitedHeal th Group Incorporated Image: Sch Holding, LLC Image: Sch Holding, LLC Ownership, 100,000 UnitedHeal th Group Incorporated Image: Sch Holding, LLC Image: Sch Holding, LLC <td< td=""><td></td><td></td><td></td><td></td><td></td><td></td><td></td><td></td><td></td><td></td><td></td><td></td><td></td><td></td><td></td><td>Įl</td></td<>																Įl
Image: Sch EllikS: Poldings, LLC DE NIA Surgery Center Holding, LLC Ownership, 25,000 UnitedHeal th Group Incorporated Image: Sch Hays Holdings, LLC DE NIA SCA Austin Holdings, LLC Ownership, 100,000 UnitedHeal th Group Incorporated Image: Sch Hays Holdings, LLC Ownership, 100,000 UnitedHeal th Group Incorporated Image: Sch Hays Holdings, LLC Ownership, 100,000 UnitedHeal th Group Incorporated Image: Sch Hays Holdings, LLC Ownership, 100,000 UnitedHeal th Group Incorporated Image: Sch Holding, LLC Ownership, 100,000 UnitedHeal th Group Incorporated Image: Sch Holding, LLC Ownership, 100,000 UnitedHeal th Group Incorporated Image: Sch Holding, LLC Ownership, 100,000 UnitedHeal th Group Incorporated Image: Sch Holding, LLC Ownership, 100,000 UnitedHeal th Group Incorporated Image: Sch Holding, LLC Image: Sch Holding, LLC Ownership, 100,000 UnitedHeal th Group Incorporated Image: Sch Holding, LLC Image: Sch Holding, LLC Ownership, 100,000 UnitedHeal th Group Incorporated Image: Sch Holding, LLC Image: Sch Holding, LLC <td< td=""><td></td><td></td><td></td><td>47-5512838</td><td></td><td></td><td></td><td>SCA EWASC Holdings, LLC</td><td>DE</td><td>NIA</td><td>SunSurgery, LLC</td><td>Ownership</td><td></td><td>UnitedHealth Group Incorporated</td><td></td><td>[</td></td<>				47-5512838				SCA EWASC Holdings, LLC	DE	NIA	SunSurgery, LLC	Ownership		UnitedHealth Group Incorporated		[
Image: Sch Hays Holdings, LLC DE NIA Sch Aust in Holdings, LLC Ownership 100.000 UnitedHealth Group Incorporated Image: Sch Heart 1and Holdings, LLC DE NIA Sch Affiliates, LLC Ownership 100.000 UnitedHealth Group Incorporated Image: Sch Hold Co, Lnc Desch Hold Co, Lnc										NIA						1
Image: Sch Heart land Holdings, LLC DE NIA SC Affii liates, LLČ Ownership 100.000 UnitedHealth Group Incorporated Image: Sch Holding, Company, Inc. DE NIA SC Affii liates, LLČ Ownership 100.000 UnitedHealth Group Incorporated Image: Sch Holding, Company, Inc. DE NIA SCA Surgery Holdings, LLC Ownership 100.000 UnitedHealth Group Incorporated Image: Sch Holding, Company, Inc. DE NIA SCA Surgery Holdings, LLC Ownership 100.000 UnitedHealth Group Incorporated Image: Sch Holding, LLC DE NIA SCA Killing, LLC DE NIA SCA Surgery Holdings, LLC Ownership 100.000 UnitedHealth Group Incorporated Image: Sch Holding, LLC Sch Holding, LLC DE NIA SCA Holding, LLC Ownership 25.000 UnitedHealth Group Incorporated Image: Sch Holding, LLC DE NIA Sch Holding, LLC DE NIA Sch Holding, LLC Ownership 25.000 UnitedHealth Group Incorporated Image: Sch Holding, LLC DE NIA Sch Holding, LLC DE NIA Sch Holding, LLC Ownership 25.000					1											
									DE							
			00000	27-1664837				SCA Holding Company, Inc.	DE	NI A	SCA Surgery Holdings, LLC	Ownership		UnitedHealth Group Incorporated		1l
				47-1256943						NIA						1 1
																[
									VL		CO Affiliates 110					
								SCA IEC Holdings, LLC	DE	NIA	Surgery Center Holding, LLC	Ownership		UnitedHealth Group Incorporated		[l
			00000	45-2684108				SCA Indiana Holdings, LLC	DE	NIA	National Surgery Centers IIC	Ownership	25 000			1 1
									DE							[]
00000 20_2116027 CN NUA Nachvilla SC LLC CN NUA Nachvilla SCA Surgary Contara Las Constation OD 000 United Added to Constant																
			00000	20-8116987				SCA Nashville ASC, LLC	TN	NI A	Nashville-SCA Surgery Centers, Inc	Ownership		UnitedHealth Group Incorporated		[]

	Incorporated Incorporated Incorporated Incorporated Incorporated Incorporated Incorporated	Is an SCA Filing Re- quired? (Y/N)	
Group Company Coop Faderal (Company Coop Faderal (Company Coop Faderal (Company (Company Coop Faderal (Company (Company Coop Faderal (Coop Name of Securities (Coop Name of Securities (Coop Relation (Coop Relation (Coop Directly Controlled by (Coop Directly Controlled by (Coop <thdirectly by<br="" controlled="">(Coop Directly</thdirectly>)/Person(s) Incorporated Incorporated Incorporated Incorporated Incorporated Incorporated Incorporated Incorporated Incorporated Incorporated	SCA Filing Re- quired?	
Name Name Securities Exchange Name of Securities (Company LD Code Name of Securities (LUS, Company LD RSSD Name of Securities (LUS, RSSD Name of Securities (LUS, RSSD <th< td=""><td>)/Person(s) Incorporated Incorporated Incorporated Incorporated Incorporated Incorporated Incorporated Incorporated Incorporated Incorporated</td><td>SCA Filing Re- quired?</td><td></td></th<>)/Person(s) Incorporated Incorporated Incorporated Incorporated Incorporated Incorporated Incorporated Incorporated Incorporated Incorporated	SCA Filing Re- quired?	
Bits NACC Group NACC Code Federal Company Code Excharge (FUS) or international Status Excharge (FUS) or international Status Names of Parent, Sussidiaries (U.S. or international Status Dome Status Bits (IIII) Directly Controlled by Directly Controlled by)/Person(s) Incorporated Incorporated Incorporated Incorporated Incorporated Incorporated Incorporated Incorporated Incorporated Incorporated	Filing Re- quired?	
Group Code NAIC Code ID Number Pederal Federal (U.S. or Pederal IF ebilicy Traded (U.S. or Pederal Patholicy Traded (U.S. or Pederal Directly Controlled by International Attors/-pi-rac, Directly Controlled by (Name of Entity/Person) Attors/-pi-rac, Directly Controlled by (Name of Entity/Person) Provide Utilize Utilize Attors/-pi-rac, Directly Controlled by (Name of Entity/Person))/Person(s) Incorporated Incorporated Incorporated Incorporated Incorporated Incorporated Incorporated Incorporated Incorporated Incorporated	Re- quired?	
Croup Code Company Code Code Source Code Number Parent: Subjicitaires Loca ⁻ Reporting Directly Controlled by Other Directly Controle Directly Controlled by Other)/Person(s) Incorporated Incorporated Incorporated Incorporated Incorporated Incorporated Incorporated Incorporated Incorporated Incorporated	quired?	*
Code Number RSSD Cik International Or Affiliates tion Entity/escol Oncerting total 0000 83-H1887 SX Netwirk RS, LLG TN NX SX Netwirk RS, RLS SX Netwirk RS, RLS NX SX Netwirk RS, RLS NX SX Netwirk RS, RLS SX Netwirk RS, RLS <td< td=""><td>)/Person(s) Incorporated Incorporated Incorporated Incorporated Incorporated Incorporated Incorporated Incorporated Incorporated Incorporated</td><td></td><td>*</td></td<>)/Person(s) Incorporated Incorporated Incorporated Incorporated Incorporated Incorporated Incorporated Incorporated Incorporated Incorporated		*
Description State Number Vie 482, U.C. NN NA State Number Vie 482, U.C. Description 1.000 Unterdesting fragment 0.0000 R2-150276 State Network Vie 482, U.C. NN NA State Network Vie 482, U.C. Description 1.000, Unterdesting fragment 0.0000 R2-150284 State Network Vie 482, U.C. NN NA State Network Vie 482, U.C. Description 1.000, Unterdesting fragment 0.0000 R2-150244 State Network Vie 482, U.C. Description Description 1.000, Unterdesting fragment 0.0000 R2-150244 State Network Vie 484, U.C. Description	Incorporated Incorporated Incorporated Incorporated Incorporated Incorporated Incorporated Incorporated		
SA of Clarksville, Inc. NL NA Straight Health, LC Omeranip 100.00 UniteRest In Graps 00000 22-170734 SX of Clarksville, Inc. O.N. NA SX of Tilliates, LLC Omeranip 100.00 UniteRest In Graps 00000 22-180805 SX of Tilliates, LLC Omeranip 100.00 UniteRest In Graps 00000 22-180805 SX of Tilliates, LLC Omeranip 100.00 UniteRest In Graps 00000 42-452845 SX of Tilliates, LLC Omeranip 20.000 IniteRest In Graps 100.00 UniteRest In Graps 100.00 <	Incorporated Incorporated Incorporated Incorporated Incorporated Incorporated Incorporated		
	Incorporated Incorporated Incorporated Incorporated Incorporated Incorporated		
SX Persy varia kijdings, LC LC NA Surgery Center Holding, LLC Denership. 100.000 IniteReal H Grap 0.0000 61-52125 SX Rodiege J/, LLC E NA SX Hilliates, LC Onnership. 100.000 IniteReal H Grap 0.0000 61-522545 SX Rodiege J/, LLC E NA SX Hilliates, LC Onnership. 20.000 IniteReal H Grap 0.0000 64-522545 SX Rodiedge J/, LLC E NA SX Hilliates, LC Onnership. 25.000 IniteReal H Grap 0.0000 64-522545 SX Rodiedge J/, LLC E NA SX Hilliates, LC Onnership. 25.000 IniteReal H Grap 0.0000 64-522545 SX Rodiedge J/, LLC E NA Sargery Center Holding, LC Onnership. 26.000 IniteReal H Grap 0.0000 64-522545 SX Rodiedge J/, LLC E NA Sargery Center Holding, LC Onnership. 26.000 IniteReal H Grap 0.0000 64-522545 SX Rodiedge J/, LLC E NA Sargery Frider Holding, LC On	Incorporated Incorporated Incorporated Incorporated Incorporated		
Image: constraint of the set of	Incorporated Incorporated Incorporated Incorporated		
	Incorporated Incorporated Incorporated Incorporated		
	Incorporated Incorporated Incorporated		
	Incorporated Incorporated		2
Image: Science of the state of the	Incorporated		
Sck ADS: holdings. LC DE NA. Surgery Center Holding. LC Omership. 25.000 Unitedeal th Group 00000 47-3495888 SCA ADS: Holdings. LC DE NNA. SCA Surgery Holdings. LC Omership. 100.000 Unitedeal th Group 00000 46-498819 SCA Surgery Holdings. LC DE NNA. SCA Surgery Holdings. LC Omership. 25.000 Unitedeal th Group 00000 46-498819 SCA SSC Holdings. LC DE NNA. SCA Firitates. LC Omership. 25.000 Unitedeal th Group 00000 46-498819 SCA SSC Holdings. LC DE NNA. SCA Firitates. LC Omership. 25.000 Unitedeal th Group 00000 46-498819 SCA SSC Holdings. LC DE NNA. Surgery Center Holding. LC Omership. 25.000 Unitedeal th Group 00000 45-428502 SCA SSC Holdings. LC DE NNA. Surgery Center Holding. LC Omership. 25.000 Unitedeal th Group 00000 45-428502 SCA SSC Holdings. LC DE NNA. <t< td=""><td></td><td></td><td></td></t<>			
Image: Science in the second stress of the second stress is the second			
Image: CA SSC Holdings, LC DE NIA SC Attiliates, LC Demonship, 25,000 UnitedHealth Group 00000 46-4989819 SCA SSC Holdings, LC DE NIA Surgery Center Holding, LC Onnership, 25,000 UnitedHealth Group 00000 46-4989819 SCA SSC Holdings, LC DE NIA Surgery Center Holding, LC Onnership, 25,000 UnitedHealth Group 00000 45-426502 SCA SSC Holdings, LC DE NIA Nationary Center Holding, LC Onnership, 25,000 UnitedHealth Group 00000 45-426502 SCA SSC Holdings, LC DE NIA Sca Affiliates, LC Onnership, 25,000 UnitedHealth Group 00000 45-426502 SCA SSC Holdings, LC DE NIA Surgery Center Holding, LC Onnership, 25,000 UnitedHealth Group 00000 45-426502 SCA SSC Holdings, LC DE NIA Surgery Center Holding, LC Onnership, 25,000 UnitedHealth Group 00000 45-426502 SCA Stonegate Holdings, LC DE NIA <td></td> <td></td> <td></td>			
Image: Second			
00000 82–1980137 SCA-Brandon, LLC DE NIA SC Affiliates. LLC Ownership 50.980 UnitedHealth Group			
00000 083-1094012			
00000 83-107162 0000 000 000 000 000 000 000 000 000			
	Incorporated		
			2
00000 81-3732814			· · · · · · · · · · · · · · · · · · ·
	Incorporated		
			-
0000 93-1070977 00.000 0110ettee LLo 0000 93-1070977 00.000 0110ettee LLo 0000 0110ettee LLo 000000000000000000000000000000000	Incorporated	-	1

1	2	3	4	5	6	7	8	9	10	11	12	13	14	15	16
•	2	0	-	Ŭ	0	I	0	J	10		Type	lf	17	10	10
											of Control	Control			
											(Ownership,	is		ls an	
						Name of Securities			Relation-		Board,	Owner-		SCA	
						Exchange		Domi-	ship			ship		Filing	
		NIAIO					Names of				Management,	· ·		5	
		NAIC	10	F		if Publicly Traded	Names of	ciliary	to		Attorney-in-Fact,	Provide		Re-	
Group		Company	ID	Federal	0.11	(U.S. or	Parent, Subsidiaries	Loca-	Reporting	Directly Controlled by	Influence,	Percen-	Ultimate Controlling	quired?	
Code	Group Name	Code	Number	RSSD	CIK	International)	Or Affiliates	tion	Entity	(Name of Entity/Person)	Other)	tage	Entity(ies)/Person(s)	(Y/N)	^
		00000	62-1502719				SCA-Fort Walton, Inc.	TN	NIA	SC Affiliates, LLC	Ownership		UnitedHealth Group Incorporated		
			47-3641516 81-2727879				SCA-Franklin, LLC SCA-Frederick, LLC	DE DE		SC Affiliates, LLC SC Affiliates, LLC	Ownership Ownership		UnitedHealth Group Incorporated UnitedHealth Group Incorporated		
			82-3535257				SCA-Freeway Holdings, LLC	DE		SC Affiliates, LLC	Ownership		UnitedHealth Group Incorporated		
		00000	02-0000201				SCA-Ft. Myers, LLC	DE		SC Affiliates, LLC	Ownership		UnitedHealth Group Incorporated		
			62-1547690				SCA-Gainesville, LLC	DE	NIA	SC Affiliates, LLC	Ownership	100.000	UnitedHealth Group Incorporated		
			81-1956407				SCA-Gladiolus, LLC	DE		SC Affiliates. LLC	Ownership	100.000	UnitedHealth Group Incorporated		
			82-1438326				SCA-GRANTS PASS, LLC	DE		SC Affiliates, LLC	Ownership		UnitedHealth Group Incorporated		
			81-2376695				SCA-Grove Place, LLC	DE		SC Affiliates, LLC	Ownership		UnitedHealth Group Incorporated		
			47-3466283				SCA-Hagerstown, LLC	DE	NI A	SC Affiliates, LLC	Ownership		UnitedHealth Group Incorporated		
			81-4605501				SCA-Hamden, LLC	DE		SC Affiliates, LLC	Ownership		UnitedHealth Group Incorporated		
			47-5229514				SCA-Hilton Head, LLC	DE		SC Affiliates, LLC	Ownership		UnitedHealth Group Incorporated		
			62-1506650				SCA-Honolulu, LLC	DE	NI A	SC Affiliates, LLC	Ownership	100.000	UnitedHealth Group Incorporated		
			81-3445356				SCA-Houston Executive, LLC	DE		SCA Pacific Holdings, Inc.	Ownership		UnitedHealth Group Incorporated		
			81-4905342				SCAI Holdings, LLC	DE		SCA HoldCo, Inc.	Ownership		UnitedHealth Group Incorporated		
			81-1666861				SCA-IIIinois, LLC	DE		SCA Surgery Holdings, LLC	Ownership		UnitedHealth Group Incorporated		
			47-3930052				SCA-IT Holdings, LLC	DE		SC Affiliates, LLC	Ownership		UnitedHealth Group Incorporated		
			83-1102109				SCA-Kissing Camels Holdings, LLC	DE		SC Affiliates, LLC	Ownership		UnitedHealth Group Incorporated		
		00000 00000	81-4292506				SCA-Main Street, LLC SCA-Marina del Rey, LLC	DE		SC Affiliates, LLC SC Affiliates, LLC	Ownership Ownership		UnitedHealth Group Incorporated UnitedHealth Group Incorporated		
			81-1367813				SCA-Marina del Rey, LLC	CA DE		SC Affiliates, LLC	Ownership		UnitedHealth Group Incorporated		
			62-1184188				SCA-Mc VBP, Inc. SCA-Mecklenburg Development Corp.	DE		SC Affiliates, LLC	Ownership	100.000	UnitedHealth Group Incorporated		
			81-4616104				SCA-MeeckTenburg Development Corp.	DE		SC Affiliates, LLC	Ownership	100.000	UnitedHealth Group Incorporated		
			81-1771410				SCA-Merritt, LLC	DE		SC Affiliates, LLC	Ownership		UnitedHealth Group Incorporated		
			82-2455773				SCA-Midlands, LLC	DE		SC Affiliates, LLC	Ownership	100.000	UnitedHealth Group Incorporated		
			81-2976543				SCA-Midway Management, LLC	IL		SC Affiliates, LLC	Ownership		UnitedHealth Group Incorporated		
			83-1093787				SCA-Mile High Holdings, LLC	DE		SC Affiliates, LLC	Ownership		UnitedHealth Group Incorporated		
			80-0070617				SCA-Mobile, LLC	DE		SC Affiliates, LLC	Ownership		UnitedHealth Group Incorporated		
			81-1320467				SCA-Mokena Properties, LLC	DE		SCA-Mokena, LLC	Ownership		UnitedHealth Group Incorporated		
			81-1065674				SCA-Mokena, LLC	DE		SC Affiliates, LLC	Ownership		UnitedHealth Group Incorporated		
							SCA-Morris County, LLC	DE		SC Affiliates, LLC	Ownership		UnitedHealth Group Incorporated		
			62-1506655				SCA-Mt. Pleasant, LLC	DE		SC Affiliates, LLC	Ownership	100.000	UnitedHealth Group Incorporated		
			81-2850365				SCA-Naperville, LLC	DE		SC Affiliates, LLC	Ownership		UnitedHealth Group Incorporated		
			82-3002171				SCA-Naples, LLC	DE		SC Affiliates, LLC	Ownership	100.000	UnitedHealth Group Incorporated		
		00000	81-1347328 47-4418919				SCA-ND VBP, Inc SCA-New Jersey, LLC	DE DE		SC Affiliates, LLC SC Affiliates, LLC	Ownership Ownership		UnitedHealth Group Incorporated UnitedHealth Group Incorporated		
			47-44 169 19				SCA-Newport Beach, LLC	DE	NIA	SC Affiliates, LLC	Ownership	100.000	UnitedHealth Group Incorporated		
		00000	47-1700003				Scanner Centromed S.A.	CHL	NIA	Administradora Médica Centromed S.A.	Ownership		UnitedHealth Group Incorporated		2
[62-1589343				SCA-Northeast Georgia Health, LLC			SCA-Gainesville. LLC	Ownership		UnitedHealth Group Incorporated		2
			81-3445510				SCA-Palm Beach MSO Holdings, LLC	DE	NIA	SunSurgery, LLC	Ownership		UnitedHealth Group Incorporated		· · · · · · · · · · · · · · · · · · ·
[]			82-3050836				SCA-Palm Beach, LLC	DE		SC Affiliates, LLC	Ownership		UnitedHealth Group Incorporated		1
			62-1538850				SCA-Paoli. LLC	DE		SC Affiliates, LLC	Ownership		UnitedHealth Group Incorporated		
			47-2785908				SCA-Phoenix, LLC	DE		SC Affiliates, LLC	Ownership		UnitedHealth Group Incorporated		
		00000	47-1620189				SCA-Pocono, LLC	DE	NI A	SC Affiliates, LLC	Ownership		UnitedHealth Group Incorporated		
		00000	81-4139195				SCA-PORTLAND, LLC	DE		SC Affiliates, LLC	Ownership		UnitedHealth Group Incorporated		
		00000					SCA-Practice Partners Holdings, LLC	DE		SC Affiliates, LLC	Ownership		UnitedHealth Group Incorporated		
			81-4304317				SCA-River Valley, LLC	DE		SC Affiliates, LLC	Ownership		UnitedHealth Group Incorporated		
			47-1647512				SCA-Rockville, LLC	DE		SC Affiliates, LLC	Ownership		UnitedHealth Group Incorporated		
			81-2963561				SCA-San Diego, Inc.	DE		Surgical Health, LLC	Ownership		UnitedHealth Group Incorporated		
			94-3138088				SCA-San Luis Obispo, LLC	DE		SC Affiliates, LLC	Ownership		UnitedHealth Group Incorporated		
		00000	47-1685878				SCA-Sand Lake, LLC	FL		SC Affiliates, LLC	Ownership		UnitedHealth Group Incorporated		
			88-0185362 62-1179532				SCA-Santa Rosa, Inc. SCA-Shelby Development Corp.	NV TN		SC Affiliates, LLC SC Affiliates, LLC	Ownership Ownership		UnitedHealth Group Incorporated UnitedHealth Group Incorporated		
			81-3300613				SCA-Snerby Development Corp.	IN		SCATTITIATES, LLC SCA Surgery Holdings, LLC	Ownership		UnitedHealth Group Incorporated		
			01-3300013				SUA-SUMELSEL, LLU	UE	NIA	SUA SUIVELY MOIDINGS, LLC	owner snip		uniteuneatin Group Incorporated		

1	2	3	4	5	6	7	8	9	10	11	12	13	14	15	16
		-		-	-		-	-			Туре	lf		-	-
											of Control	Control			
											(Ownership.	is		ls an	
						Name of Securities			Relation-		Board.	Owner-		SCA	
						Exchange		Domi-	ship		Management,	ship		Filing	
		NAIC				if Publicly Traded	Names of	ciliary	to		Attorney-in-Fact,	Provide		Re-	
Crown			ID	Federal						Directly Controlled by			Liltimete Centrelling		
Group Code	Oracina Niama	Company	ID Number	Federal RSSD		(U.S. or	Parent, Subsidiaries Or Affiliates	Loca-	Reporting	Directly Controlled by	Influence,	Percen-		quired?	
Code	Group Name	Code	Number	RSSD	CIK	International)		tion	Entity	(Name of Entity/Person)	Other)	tage	Entity(ies)/Person(s)	(Y/N)	
			22-3117714				SCA-South Jersey, LLC	DE	NIA	SC Affiliates, LLC	Ownership		UnitedHealth Group Incorporated		
		00000	47-2676325				SCA-Sparta, LLC	DE	NIA	SC Affiliates, LLC	Ownership		UnitedHealth Group Incorporated		
			82-4499088				SCA-Spartanburg Holdings, LLC	DE	NIA	SC Affiliates, LLC	Ownership		UnitedHealth Group Incorporated		
			47-4106989				SCA-St. Louis, LLC	DE		Surgical Health, LLC	Ownership Ownership	100.000 100.000	UnitedHealth Group Incorporated		
			82-32/0591				SCA-St. Lucie, LLC SCA-SurgiCare, LLC	DE	NIA	SC Affiliates, LLC SC Affiliates, LLC			UnitedHealth Group Incorporated UnitedHealth Group Incorporated		
			81-4371453					DE		SC Affiliates, LLC	Ownership Ownership	100.000	UnitedHealth Group Incorporated		
			81-2400241				SCA-Swiftpath, LLC SCA-VERTA, LLC	DE		SC Affiliates, LLC	Ownersnip	100.000	UnitedHealth Group Incorporated		
			82-1987225				SCA-VERTA, LLC	DE		SC Affiliates, LLC	Ownership	100.000	UnitedHealth Group Incorporated		
			82-2294882				SCA-Wake Forest, LLC SCA-Western Connecticut, LLC	DE		SC Affiliates, LLC	Ownership		UnitedHealth Group Incorporated	-	+
			82-1449412				SCA-Western Connecticut, LLC SCA-Westover Hills, LLC			SC Affiliates, LLC	Ownership	100.000	UnitedHealth Group Incorporated		
			02-0000020				SCA-Westover Hills, LLC SCA-Wilmington, LLC	DE		SC Affiliates, LLC	Ownership	100.000	UnitedHealth Group Incorporated	-	1
			47-2890788				SCA-WIImington, LLC			SCATTITIATES, LLC	Ownership		UnitedHealth Group Incorporated		
			81-1159878				SCA-WIISON, LLC SCA-Winchester. LLC			SCA Surgery Holdings, LLC	Ownership	100.000	UnitedHealth Group Incorporated	-	1
			62-1525777				SCA-Winchester, LLC SCA-Winter Park, Inc.			SC Affiliates, LLC	Ownership	100.000	UnitedHealth Group Incorporated		
			82-3528300				SCA-Winter Park, Inc. SCA-Woodlands Holdings. LLC			SC Affiliates, LLC	Ownership		UnitedHealth Group Incorporated	-	1
			27-2635371				SCP Specialty Infusion, LLC			BriovaRx Infusion Services, Inc.	Ownership		UnitedHealth Group Incorporated		
			45-3629080				Script Relief LLC	DE		OptumRx PBM of Illinois. Inc.	Ownership	58.000	UnitedHealth Group Incorporated		
			45-3629080				Script Relief LLC			OptumRx Health Solutions, LLC	Ownership		UnitedHealth Group Incorporated		
			98-1097822				ScriptSwitch Limited	GBR		Optum UK Solutions Group Limited	Ownership	100.000	UnitedHealth Group Incorporated		
			90-109/022					uon		Amil Assistência Médica Internacional S.A.	ownership		on teunearth droup meorporated		
		00000	98-1202716				Seisa Serviços Integrados de Saúde Ltda	BRA	NIA	AIIIT ASSISTENCIA MEGICA INTERNACIONAL S.A.	Ownership.	99,990	UnitedHealth Group Incorporated		
			30-12027 10				Sersa Serviços integrados de Sadde Etda			Cemed Care — Empresa de Atendimento Clínico	owner sinp		on teulearth droup meorporated		· · · · · · · · · · · · · · · · · · ·
		00000	98-1202716				Seisa Serviços Integrados de Saúde Ltda.	BRA	NIA	Geral Ltda.	Ownership	0.000	UnitedHealth Group Incorporated		
			42-1709357				Senate Street Surgery Center, LLC		NIA	SCA SSSC Holdings. LLC	Ownership	50.720	UnitedHealth Group Incorporated		2
			27-1533951				Serguinox Holdings LLC	DE		BriovaRx Infusion Services, Inc.	Ownership		UnitedHealth Group Incorporated		
			27 1000001				Servicios de Entrenamiento en Competencias				owner amp				
							Clínicas Ltda.	CHL	NIA	Clínica Santa María S.A.	Ownership	99,900	UnitedHealth Group Incorporated		
							Servicios de Entrenamiento en Competencias				owner en p				
		00000					Clínicas Ltda.	CHL	NIA	Sociedad de Inversiones Santa María S.A.	Ownership	0.100	UnitedHealth Group Incorporated		
							Servicios Integrados de Salud Ltda.	CHL	NIA	Clínica Dávila y Servicios Médicos S.A.	Ownership.	99,900	UnitedHealth Group Incorporated		
		00000					Servicios Integrados de Salud Ltda.	CHL		Clínica Santa María S.A.	Ownership	0.100	UnitedHealth Group Incorporated		
							Servicios Médicos Amed Quilpué S.A.	CHL		Centromed Quilpué S.A.	Ownership.		UnitedHealth Group Incorporated		
		00000					Servicios Médicos Amed Quilpué S.A.	CHL	NIA	Laboratorios Médicos Amed Quilpué S.A.	Ownership	0.100	UnitedHealth Group Incorporated		
		00000					Servicios Médicos Bío Bío Limitada	CHL	NIA	Clínica Bío Bío S.A.	Ownership		UnitedHealth Group Incorporated		Ι
							Servicios Médicos Bío Bío Limitada	CHL		Saden S.A.	Ownership	1.000	UnitedHealth Group Incorporated		
							Servicios Médicos Ciudad del Mar Ltda.	CHL	NIA	Clínica Ciudad del Mar S.A.	Ownership	99.000	UnitedHealth Group Incorporated		1
							Servicios Médicos Ciudad del Mar Ltda.	CHL	NIA	Saden S.A.	Ownership	1.000	UnitedHealth Group Incorporated		
							Servicios Médicos Santa María Limitada	CHL	NIA	Sociedad de Inversiones Santa María S.A	Ownership		UnitedHealth Group Incorporated		
							Servicios Médicos Santa María Limitada	CHL	NI A	Clínica Santa María S.A.	Ownership		UnitedHealth Group Incorporated		
							Servicios Médicos Vespucio Ltda.	CHL	NI A	Clínica Vespucio S.A.	Ownership		UnitedHealth Group Incorporated		
							Servicios Médicos Vespucio Ltda.	CHL	NI A	Saden S.A.	Ownership		UnitedHealth Group Incorporated		
			45-4233576				SharedClarity LLC	DE	NIA	United HealthCare Services, Inc.	Ownership		UnitedHealth Group Incorporated		
		00000	58-1978974				SHC Atlanta, LLC	DE		Surgical Health, LLC	Ownership		UnitedHealth Group Incorporated		
			58-2013443				SHC Austin, Inc.	GA	NI A	Surgical Health, LLC	Ownership	100.000	UnitedHealth Group Incorporated		
			58-2062812				SHC Hawthorn, Inc.	GA	NI A	Surgical Health, LLC	Ownership		UnitedHealth Group Incorporated		
			58-2101924				SHC Melbourne, Inc.	GA		Surgical Health, LLC	Ownership		UnitedHealth Group Incorporated		
			62-1223273				Shelby Surgery Properties, Inc	TN		SC Affiliates, LLC	Ownership		UnitedHealth Group Incorporated		
							Sierra Health and Life Insurance Company,					1			
	dHealth Group Incorporated		94-0734860				Inc	NV		Sierra Health Services, Inc	Ownership		UnitedHealth Group Incorporated		
	•		88-0200415				Sierra Health Services, Inc	NV	NIA	UnitedHealthcare, Inc.	Ownership		UnitedHealth Group Incorporated		
			88-0254322				Sierra Health-Care Options, Inc	NV		Sierra Health Services, Inc	Ownership		UnitedHealth Group Incorporated	.	
			88-0385705				Sierra Home Medical Products, Inc	NV		Sierra Health Services, Inc	Ownership		UnitedHealth Group Incorporated		
1 1		00000	88-0264562			1	Sierra Nevada Administrators. Inc.	NV	NIA	Sierra Health Services, Inc	Ownership	100.000	UnitedHealth Group Incorporated	1	

	•	-		-	-	_	-	-							
1	2	3	4	5	6	7	8	9	10	11	12	13	14	15	16
											Туре	lf			
											of Control	Control			
											(Ownership,	is		ls an	
						Name of Securities			Relation-		Board.	Owner-		SCA	
								Dami							
						Exchange		Domi-	ship		Management,	ship		Filing	
		NAIC				if Publicly Traded	Names of	ciliary	to		Attorney-in-Fact,	Provide		Re-	
Group		Company	ID	Federal		(U.S. or	Parent, Subsidiaries	Loca-	Reporting	Directly Controlled by	Influence,	Percen-	Ultimate Controlling	quired?	1
Code	Group Name	Code	Number	RSSD	CIK	International)	Or Affiliates	tion	Entity	(Name of Entity/Person)	Other)	tage	Entity(ies)/Person(s)	(Y/N)	*
							Sistema de Administración Hospitalaria S.A.C			(*************************************				()	+
		00000							NIA	Pacífico S.A. Entidad Prestadora de Salud .	Ownership	99.870	UnitedHealth Group Incorporated		4
		00000					Sobam — Centro Médico Hospitalar S.A.	BRA	IA	Santa Helena Assistência Médica S.A.	Ownership	100.000	UnitedHealth Group Incorporated		
			98-1453235												
		00000					Sociedad de Inversiones Santa María S.A.	CHL CHL	NIA NIA	Clínica Santa María S.A.	Ownership		UnitedHealth Group Incorporated		
		00000	98-1453235				Sociedad de Inversiones Santa María S.A.	URL	NIA	Clínica Dávila y Servicios Médicos S.A	Ownership	0.257	UnitedHealth Group Incorporated		
							Sociedad Editorial para la Ciencia Limitada.								
		00000	98-1462570					COL	NIA	Banmédica S.A.	Ownership		UnitedHealth Group Incorporated		
		00000	20-8433398				Somerset Outpatient Surgery, L.L.C.	NJ	NI A	SCA-Somerset, LLC	Ownership		UnitedHealth Group Incorporated		
		00000	88-0201420				Southwest Medical Associates, Inc.	NV	NIA	Sierra Health Services, Inc	Ownership	100.000	UnitedHealth Group Incorporated		
		00000	38-2609888				Southwest Michigan Health Network Inc.	MI	NIA	UnitedHealthcare, Inc.	Ownership		UnitedHealth Group Incorporated		
		00000	36-4369359				Southwest Surgery Center, LLC	IL	NIA	SCA-Mokena, LLC	Ownership	54.300	UnitedHealth Group Incorporated		
		00000	75-2516426				Space Coast Surgical Center, Ltd.		NIA	SCA Rockledge JV, LLC	Ownership.		UnitedHealth Group Incorporated		
			57-0953005				Spartanburg Surgery Center, LLC	SC	NIA	SCA-Spartanburg Holdings, LLC	Influence		UnitedHealth Group Incorporated		
		00000	55-0790742				Specialists in Urology Surgery Center, LLC	FL	NIA	SCA Specialists of Florida, LLC	Ownership	100.000	UnitedHealth Group Incorporated		
			25-1868213				Specialized Pharmaceuticals, Inc.	PA	NIA	QoL Acquisition Holdings Corp.	Ownership	100.000	UnitedHealth Group Incorporated		
			41-1921983				Specialty Benefits, LLC		NIA	United HealthCare Services. Inc.	Ownership	100.000	UnitedHealth Group Incorporated		
			20-3412545						NIA	SCA-Sparta, LLC	Ownership		UnitedHealth Group Incorporated		
		00000					Specialty Surgical Center, LLC	NJ NY	NIA NIA						2
		00000	71-0886811				Spectera of New York, IPA, Inc.			Spectera, Inc.	Ownership		UnitedHealth Group Incorporated		
		00000	52-1260282				Spectera, Inc.	MD	NI A	Specialty Benefits, LLC	Ownership		UnitedHealth Group Incorporated		
			81-1387232				SPINETRACK 20/20, Inc.	CA	NI A	SCA-ND VBP, Inc.	Ownership		UnitedHealth Group Incorporated		
		00000					Sports and Spinal Physical Therapy, Inc	DC	NI A	Orthology, Inc	Ownership		UnitedHealth Group Incorporated		
		00000	46-5587702				Spotlite, Inc.	DE	NI A	Rally Health, Inc.	Ownership		UnitedHealth Group Incorporated		
		00000	62-1770924				SRPS, LLC	DE	NI A	Progressive Enterprises Holdings, Inc	Ownership		UnitedHealth Group Incorporated		
			45-4148167				SSSC Holdings, LLC	IN	NIA	SCA SSSC Holdings, LLC	Influence		UnitedHealth Group Incorporated		
							St. Cloud Outpatient Surgery, Ltd., a								
		00000	75-2201400				Minnesota Limited Partnership	MN	NIA	St. Cloud Surgical Center, LLC	Influence		UnitedHealth Group Incorporated		5
			41-1348916				St. Cloud Surgical Center, LLC	DE	NIA	Surgery Center Holding, LLC	Ownership.	100.000	UnitedHealth Group Incorporated		
			20-1211544				Stonegate Surgery Center, L.P.	TX	NIA	SCA Stonegate Holdings, LLC	Ownership	58.670	UnitedHealth Group Incorporated		2
			27-2944223				Streamlines Health, LLC	MN	NIA	Savvysherpa, LLC	Ownership	100.000	UnitedHealth Group Incorporated		
			06-1082848				SunSurgery, LLC		NIA	Surgical Care Affiliates, LLC	Ownership	100.000	UnitedHealth Group Incorporated		
			82-5207693				Surgery Center at Kissing Camels, LLC		NIA.	SCA-Kissing Camels Holdings, LLC	Ownership		UnitedHealth Group Incorporated		2
		00000							NIA NIA		Ownership Ownership	100.000			
			62-1739361				Surgery Center Holding, LLC			Surgical Care Affiliates, LLC			UnitedHealth Group Incorporated		
		00000	45-0581955				Surgery Center of Athens, LLC	GA	NIA	Athens ASC Holdings, LLC	Ownership		UnitedHealth Group Incorporated		
		00000	62-1509341				Surgery Center of Boca Raton, Inc.	FL	NIA	Surgical Health, LLC	Ownership	100.000	UnitedHealth Group Incorporated		
			62-1506370				Surgery Center of Clarksville, L.P.	TN	NIA	Surgical Health, LLC	Ownership		UnitedHealth Group Incorporated		
		00000	63-1214140				Surgery Center of Colorado Springs, LLC	DE	NIA	SC Affiliates, LLC	Ownership	100.000	UnitedHealth Group Incorporated		
		00000	42-1166764				Surgery Center of Des Moines, LLC	DE	NI A	Surgery Center Holding, LLC	Ownership		UnitedHealth Group Incorporated		
		00000	72-1349752				Surgery Center of Easton, LLC	DE	NI A	SC Affiliates, LLC	Ownership		UnitedHealth Group Incorporated		
			63-1212213				Surgery Center of Ellicott City, Inc.	DE	NI A	SC Affiliates, LLC	Ownership		UnitedHealth Group Incorporated		
		00000	20-1733152				Surgery Center of Fairfield County, LLC	DE	NI A	SunSurgery, LLC	Influence		UnitedHealth Group Incorporated		
			62-1179539				Surgery Center of Lexington, LLC	DE	NIA	SC Affiliates. LLC	Ownership.	100.000	UnitedHealth Group Incorporated		
			62-1179537				Surgery Center of Louisville, LLC	DE	NIA	SC Affiliates, LLC	Ownership	100.000	UnitedHealth Group Incorporated		
			63-1231944	1			Surgery Center of Maui, LLC		NIA	SC Affiliates, LLC	Ownership	100.000	UnitedHealth Group Incorporated		T
			63-1194204				Surgery Center of Muskogee, LLC		NIA	SC Affiliates, LLC	Ownership	100.000	UnitedHealth Group Incorporated		
			11-3701564				Surgery Center of Rockville, L.L.C.		NIA	SCA-Rockville, LLC	Ownership		UnitedHealth Group Incorporated		
			63-1212214				Surgery Center of Southern Pines, LLC		NIA	Surgery Center Holding, LLC	Ownership		UnitedHealth Group Incorporated		····· 4 ·····
			63-1178497				Surgery Center of Spokane, LLC	DE	NIA	SC Affiliates, LLC	Ownership		UnitedHealth Group Incorporated		
			63-1184216				Surgery Center of Summerlin, LLC	DE	NI A	SC Affiliates, LLC	Ownership		UnitedHealth Group Incorporated		
			82-3448050				Surgery Center of The Woodlands, LLC	TX	NIA	SCA-Woodlands Holdings, LLC	Ownership		UnitedHealth Group Incorporated		
		00000	62-1491963				Surgery Center of Vero Beach, Inc	TN	NI A	Surgical Health, LLC	Ownership		UnitedHealth Group Incorporated		
							Surgery Center of Wilmington Properties, LLC				1				1
		00000						NC	NI A	Surgery Center of Wilmington, LLC	Ownership		UnitedHealth Group Incorporated		
		00000					Surgery Center of Wilmington, LLC	NC	NIA	SCA-Wilmington, LLC	Ownership		UnitedHealth Group Incorporated		
		00000	26-1767806	1	1		Surgery Center of Wilson, LLC	NC	NIA	SCA-Wilson, LLC	Ownership	76.450	UnitedHealth Group Incorporated	1	1 o

1	2	3	4	5	6	7	8	9	10	11	12	13	14	15	16
											Туре	lf			
											of Control	Control			
														1	
											(Ownership,	is		ls an	
						Name of Securities			Relation-		Board,	Owner-		SCA	
						Exchange		Domi-	ship		Management,	ship		Filing	
		NAIC				if Publicly Traded	Names of	ciliary	to		Attorney-in-Fact,	Provide		Re-	
Crown			ID	Federal						Directly Controlled by		Percen-	Liltimate Controlling		,
Group		Company	ID	Federal		(U.S. or	Parent, Subsidiaries	Loca-	Reporting	Directly Controlled by	Influence,		Ultimate Controlling	quired?	
Code	Group Name	Code	Number	RSSD	CIK	International)	Or Affiliates	tion	Entity	(Name of Entity/Person)	Other)	tage	Entity(ies)/Person(s)	(Y/N)	*
							Surgery Centers of Des Moines, Ltd., an Iowa								
			36-3562598				Limited Partnership	I A	NI A	Surgery Center Holding, LLC	Ownership		UnitedHealth Group Incorporated		
		00000	68-0282268				Surgery Centers-West Holdings, LLC	DE	NIA	Surgical Care Affiliates, LLC	Ownership		UnitedHealth Group Incorporated		
			-				Surgical Care Affiliates Political Action								
		00000	33-1187498				Committee	AL	NIA	Surgical Care Affiliates, LLC	Ownership	100,000	UnitedHealth Group Incorporated		
			20-8922307				Surgical Care Affiliates, LLC	DE	NIA	SCAL Holdings, LLC	Ownership	100.000	UnitedHealth Group Incorporated		
		00000	46-2971080				Surgical Care Partners of Melbourne, LLC	DE	NIA	SHC Melbourne. Inc.	Ownership	74.740	UnitedHealth Group Incorporated		2
														·	
			75-1925497				Surgical Caregivers of Fort Worth, LLC	TX	NI A	THR-SCA Holdings, LLC	Influence		UnitedHealth Group Incorporated		
			63-1242229				Surgical Center at Premier, LLC	TN	NIA	Audubon Ambulatory Surgery Center, LLC	Influence		UnitedHealth Group Incorporated		
			63-1251243				Surgical Center of Greensboro, LLC	NC	NI A	NSC Greensboro, LLC	Influence		UnitedHealth Group Incorporated		
							Surgical Center of South Jersey, Limited							1	1
			22-2709324				Partnership	NJ	NI A	SCA-South Jersey, LLC	Ownership		UnitedHealth Group Incorporated		
			63-1138507				Surgical Center of Tuscaloosa Holdings, LLC	AL	NIA	Surgical Care Affiliates, LLC	Ownership	100.000	UnitedHealth Group Incorporated		
		00000					Surgical Eye Experts, LLC	MA	NIA	Physician(s) owned	Influence	0.000	UnitedHealth Group Incorporated		4
			58-1997354				Surgical Health of Orlando, LLC		NIA	Surgical Health. LLC	Ownership	100.000	UnitedHealth Group Incorporated		
			58-1941168				Surgical Health, LLC	DE	NIA	Surgical Care Affiliates, LLC	Ownership		UnitedHealth Group Incorporated		
			27-0168681				Surgical Hospital Holdings of Oklahoma, LLC -	DE	NIA	SCA Surgery Holdings, LLC	Ownership		UnitedHealth Group Incorporated		
														·	
			75-2157730				Surgicare of Belleville, LLC	DE	NI A	Surgery Center Holding, LLC	Ownership		UnitedHealth Group Incorporated		
		00000	. 64-0629000				Surgicare of Jackson, LLC	DE	NI A	Surgery Center Holding, LLC	Ownership		UnitedHealth Group Incorporated		
							Surgicare of Jackson, Ltd., a Mississippi								
			75-2162993				Limited Partnership	MS	NI A	Surgicare of Jackson, LLC	Influence		UnitedHealth Group Incorporated		
			75-2287141				Surgicare of Joliet, Inc.	IL	NI A	Surgery Center Holding, LLC	Ownership		UnitedHealth Group Incorporated		
		00000	75-2501191				Surgicare of La Veta, Inc.	CA	NIA	Surgery Centers-West Holdings, LLC	Ownership		UnitedHealth Group Incorporated		
		00000	75-2507129				Surgicare of La Veta, Ltd.	CA	NIA	Monarch HealthCare, A Medical Group, Inc.	Influence	0.000	UnitedHealth Group Incorporated		4
			41-1437636				Surgicare of Minneapolis, LLC	DE	NIA	Surgery Center Holding, LLC	Ownership	100.000	UnitedHealth Group Incorporated		
							Surgicare of Minneapolis, Ltd., a Minnesota			dargery center norunig, EEC	owner amp				
			41-1624905				Limited Partnership	MN	NIA	Surgicare of Minneapolis, LLC	Influence	20.000	UnitedHealth Group Incorporated		
									NIA NIA						
			75-2459713				Surgicare of Mobile, LLC	DE		Surgery Center Holding, LLC	Ownership		UnitedHealth Group Incorporated		
			75-2459715				Surgicare of Mobile, Ltd	AL	NI A	Surgicare of Mobile, LLC	Influence		UnitedHealth Group Incorporated		
			75-2448926				Surgicare of Oceanside, Inc	CA	NIA	Surgery Center Holding, LLC	Ownership		UnitedHealth Group Incorporated		
			75-2184730				Surgicare of Owensboro, LLC	DE	NI A	Surgery Center Holding, LLC	Ownership		UnitedHealth Group Incorporated		
			75-2200171				Surgicare of Salem, LLC	DE	NI A	Surgery Center Holding, LLC	Ownership	100.000	UnitedHealth Group Incorporated		
			35-1975122				Surgicare, LLC	IN	NI A	SCA-SurgiCare, LLC	Ownership		UnitedHealth Group Incorporated		
							SurgiCenter of San Antonio at Westover Hills.			•					
		00000	82-3717201	1		1	LLC	TX	NIA	SCA-Westover Hills, LLC	Influence	45.360	UnitedHealth Group Incorporated	1	5
		00000	95-3329855				Surgicenters of Southern California, Inc	CA	NIA	Surgery Center Holding, LLC	Ownership	100.000	UnitedHealth Group Incorporated		
			46-1536748				Symphonix Health Holdings, LLC	DE	NIA	United HealthCare Services, Inc.	Ownership	100.000	UnitedHealth Group Incorporated		
0707	UnitedHealth Group Incorporated		38-2044243				Symphonix Health Insurance. Inc.		NIA	Symphonix Health Holdings, LLC	Ownership		UnitedHealth Group Incorporated		
וטוע	uniteuneatth group incorporated			-				IL DE							
			47-4751035				TeamMD Holdings, Inc.			AmeriChoice Corporation	Ownership		UnitedHealth Group Incorporated		
		00000	47-4850893				TeamMD Iowa, Inc.	DE	NI A	TeamMD Holdings, Inc	Ownership		UnitedHealth Group Incorporated	.	
			35-2584893				TeamMD Physicians of Texas, Inc	TX	NI A	TeamMD Holdings, Inc	Ownership		UnitedHealth Group Incorporated		
		00000	30-0445773				TeamMD Physicians, P.C	IA	NI A	Physician(s) owned	Influence	0.00	UnitedHealth Group Incorporated	.	
			82-1019055				TeamUP Insurance Services, Inc.	CA	NIA	HealthMarkets Insurance Agency, Inc	Ownership		UnitedHealth Group Incorporated		
		00000					Tecnologías de Información en Salud S.A.	CHL	NI A	Clínica Santa María S.A.	0wnership		UnitedHealth Group Incorporated		
							Tecnologías de Información en Salud S.A.	CHL	NIA.	Clínica Dávila y Servicios Médicos S.A.	Ownership	50.000	UnitedHealth Group Incorporated		
							Texas Health Craig Ranch Surgery Center, LLC			,]		
			38-3897811	1			Leona in a la charge and an an anger y bolitor, LEo	ТХ	NIA	THR-SCA Holdings, LLC	Influence		UnitedHealth Group Incorporated		
							Texas Health Flower Mound Orthopedic Surgery	י ^		nin oon noruniyo, LLo			on concern a cup moupulated		
		00000	00.0000440	1			Center. LLC	ту	NLA	THD SCA Haldings II.C	Influence	E1 000	United last the Crown Incorrected		5
		00000	80-0866449					TX	NIA	THR-SCA Holdings, LLC	IIIIIuence		UnitedHealth Group Incorporated		
				1			Texas Health Orthopedic Surgery Center								_
			81-4977249				Alliance, LLC	TX	NIA	THR-SCA Holdings, LLC	Influence		UnitedHealth Group Incorporated	.	
			82-2296081				Texas Health Surgery Center Alliance, LLC	TX	NI A	THR-SCA Holdings, LLC	Influence		UnitedHealth Group Incorporated		
		00000	82-1307876	1	1	1	Texas Health Surgery Center Bedford, LLC	TX	NIA	THR-SCA Holdings, LLC	Influence	51.010	UnitedHealth Group Incorporated	1	-

1	2	3	4	5	6	7	8	0	10	11	12	13	14	15	16
1	2	5	4	5	0	'	8	9	10		Type	lf	14	15	10
											of Control				
												Control		1.	
											(Ownership,	is		ls an	
						Name of Securities			Relation-		Board,	Owner-		SCA	
						Exchange		Domi-	ship		Management,	ship		Filing	
		NAIC				if Publicly Traded	Names of	ciliary	to		Attorney-in-Fact,	Provide		Re-	
Group		Company	ID	Federal		(U.S. or	Parent, Subsidiaries	Loca-	Reporting	Directly Controlled by	Influence,	Percen-	Ultimate Controlling	quired?	2
Code	Group Name	Code	Number	RSSD	CIK	International)	Or Affiliates	tion	Entity	(Name of Entity/Person)	Other)	tage	Entity(ies)/Person(s)	(Y/N)	
Coue	Group Marine	Code	Number	ROOD	OIX	international)	Texas Health Surgery Center Preston Plaza,	uon	Linuty	(Name of Entity/Ferson)	Otilei)	lage			
			20-3991622				LLC	TX	NIA	THR-SCA Holdings, LLC	Influence	53.048	UnitedHealth Group Incorporated		
											Influence				
			47-4425996				Texas Health Surgery Center Rockwall, LLC	TX	NIA	THR-SCA Holdings, LLC			UnitedHealth Group Incorporated		5
			50 4400000				The Advisory Board (Chile) SpA	CHL	NI A	The Advisory Board Company	Ownership		UnitedHealth Group Incorporated		
			52-1468699				The Advisory Board Company	DE	NIA	OptumInsight, Inc.	Ownership		UnitedHealth Group Incorporated		
0707 Un it	tedHealth Group Incorporated	61832	52-0676509				The Chesapeake Life Insurance Company	OK	IA	HealthMarkets Group, Inc	Ownership		UnitedHealth Group Incorporated		
							The Eye Surgery Center of the Carolinas, L.P.								_
			20-5562797					NC	NI A	Surgery Center of Southern Pines, LLC	Influence		UnitedHealth Group Incorporated		
			56-1970224				The Lewin Group, Inc.	NC	NIA	Optum Public Sector Solutions, Inc	Ownership	100.000	UnitedHealth Group Incorporated		
							The Outpatient Surgery Center of Hilton Head,								
			61-1409045				LLC	SC	NI A	SCA-Hilton Head, LLC	Ownership	50.000	UnitedHealth Group Incorporated	.	
							The Polyclinic MSO, LLC	DE	NI A	Collaborative Care Holdings, LLC	Ownership		UnitedHealth Group Incorporated		
			72-1349755				The Surgery Center of Easton, L.P.	TN	NI A	Surgery Center of Easton, LLC	Ownership	57.000	UnitedHealth Group Incorporated		
			63-1184215				The Surgical Center at Tenaya, L.P	TN	NI A	Surgery Center of Summerlin, LLC	Influence		UnitedHealth Group Incorporated		
			06-1552689				The Surgical Center of Connecticut, LLC	CT	NI A	SCA-Main Street, LLC	Ownership		UnitedHealth Group Incorporated		
							THE SURGICAL CENTER OF THE TREASURE COAST,								
			37-1446353				L.L.C.	FL	NIA	SCA-St. Lucie, LLC	Ownership	51.000	UnitedHealth Group Incorporated		
			26-1479919				Thomas Johnson Surgery Center, LLC	MD	NIA	SCA-Frederick, LLC	Ownership		UnitedHealth Group Incorporated		
			77-0367271				Thousand Oaks Endoscopy Center, LLC	CA	NI A	Endoscopy Center Affiliates, Inc.	Ownership		UnitedHealth Group Incorporated		2
			25-1825549				Three Rivers Holdings, Inc.	DE	NI A	AmeriChoice Corporation	Ownership		UnitedHealth Group Incorporated		
			63-1194203				Three Rivers Surgical Care, L.P.	TN	NIA.	Muskogee Surgical Investors, LLC	Ownership		UnitedHealth Group Incorporated		
			59-3143128				Tmesvs. LLC	FL	NIA.	PMSI Holdings, LLC	Ownership	100.000	UnitedHealth Group Incorporated		
			00 0140120				11103y3, EE0	! =		Esho — Empresa de Serviços Hospitalares	owner arrp.				
		00000	98-1287904				Topimagem Diagnóstico por Imagem Ltda	BRA	NIA	S.A.	Ownership	89.000	UnitedHealth Group Incorporated		
			90-120/904				Trails Edge Surgery Center, LLC		NIA	SCA-Bonita Springs, LLC	Ownership		UnitedHealth Group Incorporated		
			46-5482620				Trauma Surgery Affiliates, LLC	FL	NIA	National Surgery Centers, LLC	Influence		UnitedHealth Group Incorporated		
								ND		FrontierMEDEX. Inc.	Ownership				G
			52-1431155				Travel Express Incorporated	ND	NI A		Uwnership		UnitedHealth Group Incorporated		
										Treasure Valley Hospital Limited					-
		0000Q	46-2613170				Treasure Valley Emerald Properties, LLC	I D	NI A	Partnership	Influence		UnitedHealth Group Incorporated		
							Treasure Valley Hospital Limited Partnership								_
			33-0592165					ID	NI A	Surgical Health, LLC	Influence		UnitedHealth Group Incorporated		
			27-2241757				Tri-City Medical Center ASC Operators, LLC	CA	NIA	Surgicare of Oceanside, Inc	Influence		UnitedHealth Group Incorporated		
			47-5088596				TriMed, LLC	UT	NI A	National MedTrans, LLC	Ownership		UnitedHealth Group Incorporated		
		00000	46-5530255				Trio Motion, LLC	DE	NIA	Savvysherpa, LLC	Ownership	100.000	UnitedHealth Group Incorporated		
										Surgical Center of Tuscaloosa Holdings, LLC					
			63-0974161				Tuscaloosa Surgical Center, L.P.	AL	NI A		Influence		UnitedHealth Group Incorporated	.	
			94-3077084				U.S. Behavioral Health Plan, California	CA	IA	United Behavioral Health	Ownership		UnitedHealth Group Incorporated		
			81-3287291				UCSD-SCA Holdings I, LLC	DE	NI A	SCA-Encinitas, Inc	Influence		UnitedHealth Group Incorporated		
			81-3144140				UCSD-SCA Holdings II, LLC	DE	NI A	SCA-San Diego, Inc.	Influence		UnitedHealth Group Incorporated		
										UnitedHealth Group International Finance					
			98-1388279				UHC Finance (Ireland) Unlimited Company	IRL	NIA	(Ireland) Unlimited Company	Ownership	100.000	UnitedHealth Group Incorporated		
			98-1113428				UHC Global Health Services BC Ltd.	CAN	NI A	UnitedHealthcare Global Canada Limited	Ownership		UnitedHealth Group Incorporated		
			41-1913059				UHC International Services, Inc.		NIA	UnitedHealth Group Incorporated	Ownership		UnitedHealth Group Incorporated		
			95-2931460				UHC of California	CA	IA	United HealthCare Services. Inc.	Ownership		UnitedHealth Group Incorporated		
			82-3143073				UHCFI LLC	0A	NIA	OptumRx. Inc.	Ownership		UnitedHealth Group Incorporated		
			01-0010							UnitedHealthcare Global Medical (UK)	owner on p		on tourourth droup moorporated		
			98-1103713			1	UHCG - FZE	ARE	NIA	Limited	Ownership	100.000	UnitedHealth Group Incorporated		
			98-1103713				UHCG Holdings (Ireland) Limited		NIA	United HealthCare Services, Inc.	Ownership		UnitedHealth Group Incorporated		
			98-1372063 98-1372064				UHCG Holdings (Ireland) Limited	IRL	NIA	UHCG Holdings (Ireland) Limited	Ownership		UnitedHealth Group Incorporated		
			30-13/2004				unua services (irerand) Limitea	InL	INTA		ownersnip		unitedmearth group incorporated		
		00000	00 1100100			1		DD 4	ALL A	Polar II Fundo de Investimento em	0	100,000			
			98-1122490				UHG Brasil Participações S.A.	BRA	NIA	Participações Multiestrategia	Ownership		UnitedHealth Group Incorporated		
			41-1921008				UHIC Holdings, Inc.	DE	NI A	United HealthCare Services, Inc	Ownership		UnitedHealth Group Incorporated		
			75-2922396				UICI Funding Corp. 2	DE	NIA	HealthMarkets, LLC	Ownership		UnitedHealth Group Incorporated		
		00000	39-1995276				UMR. Inc.	DE	NIA	United HealthCare Services, Inc.	Ownership	100.000	UnitedHealth Group Incorporated		1

			1	1				r	1						
1	2	3	4	5	6	7	8	9	10	11	12	13	14	15	16
											Туре	lf			
											of Control	Control			
											(Ownership,	is		ls an	
						Name of Securities			Relation-		Board,	Owner-		SCA	
								Dami							
						Exchange		Domi-	ship		Management,	ship		Filing	
		NAIC				if Publicly Traded	Names of	ciliary	to		Attorney-in-Fact,	Provide		Re-	
Group		Company	ID	Federal		(U.S. or	Parent, Subsidiaries	Loca-	Reporting	Directly Controlled by	Influence,	Percen-	Ultimate Controlling	quired?	?
Code	Group Name	Code	Number	RSSD	CIK	International)	Or Affiliates	tion	Entity	(Name of Entity/Person)	Other)	tage	Entity(ies)/Person(s)	(Y/N)	*
			98-1444648				Unidad Médica Diagnóstico S.A.	COL	NIA	Colmedica Medicina Prepagada	Ownership		UnitedHealth Group Incorporated		
			98-1444648				Unidad Médica Diagnóstico S.A.	COL	NI A	Banmédica Colombia SpA	Ownership		UnitedHealth Group Incorporated		
0707	UnitedHealth Group Incorporated	91529	52-1996029				Unimerica Insurance Company	WI	IA	OptumHealth Holdings, LLC	Ownership	100.000	UnitedHealth Group Incorporated		
	en conserve a cap moorperatea						Unimerica Life Insurance Company of New York								
0707	UnitedHealth Group Incorporated		01-0637149				on more that Error mouranee company of now fork	NY	IA	UnitedHealthcare Insurance Company	Ownership	100.000	UnitedHealth Group Incorporated		
			25-1877716				Unison Administrative Services. LLC	PA	NIA	Three Rivers Holdings, Inc.	Ownership	100.000	UnitedHealth Group Incorporated		
		00000	20-5917714				Unison Health Plan of Delaware, Inc.	DE	IA	Three Rivers Holdings, Inc.	Ownership	100.000	UnitedHealth Group Incorporated		
			. 94-2649097				United Behavioral Health	CA		OptumHealth Holdings, LLC	Ownership	100.000	UnitedHealth Group Incorporated		
							United Behavioral Health of New York, I.P.A.,	UA	NIA	optummeatth nordings, LLC	Owner Strip		Unitedmeanth Group Incorporated		
		00000	44 4000044					10/			a	100.000			
		00000					Inc.	NY	NIA	United Behavioral Health	Ownership		UnitedHealth Group Incorporated		
		00000	. 75-2583080				United Group Reinsurance, Inc.	TCA	NIA	HealthMarkets, LLC	Ownership	100.000	UnitedHealth Group Incorporated		
		00000	41-1941615				United Health Foundation	MN	NIA	UnitedHealth Group Incorporated	Ownership		UnitedHealth Group Incorporated		
		00000	. 41-1289245	. 3410132			United HealthCare Services, Inc	MN	UDP	UnitedHealth Group Incorporated	Ownership		UnitedHealth Group Incorporated		
		00000	75-2601147				United Management Services, Inc	NY	NI A	HealthMarkets, LLC	Ownership		UnitedHealth Group Incorporated		
					1		United Resource Networks IPA of New York,								
			. 30-0318238				Inc	NY	NI A	OptumHealth Care Solutions, LLC	Ownership		UnitedHealth Group Incorporated		
		00000	. 01-0538317				UnitedHealth Advisors, LLC	ME	NI A	United HealthCare Services, Inc.	Ownership		UnitedHealth Group Incorporated		
			41-1321939	4665014	0000731766		UnitedHealth Group Incorporated	DE	UIP	Self	Ownership		UnitedHealth Group Incorporated		
							UnitedHealth Group International Finance								
		00000	98-1422474				(Ireland) Unlimited Company	IRL	NIA	UnitedHealthcare Europe S.á r.I.	Ownership	100.000	UnitedHealth Group Incorporated		
			98-1079826				UnitedHealth Group International GP	CYM	NIA	UnitedHealth Group Incorporated	Ownership	100.000	UnitedHealth Group Incorporated		
		00000					UnitedHealth Group International L.P.	CYM	NIA	UnitedHealth Group Incorporated	Ownership	70.604	UnitedHealth Group Incorporated		
			. 98-1080118				UnitedHealth Group International L.P.	CYM.	NIA	FMG Holdings, LLC	Ownership	29.396	UnitedHealth Group Incorporated		
		00000	46-3311984				UnitedHealth Group Ventures, LLC	DE	NIA	UnitedHealth Group Incorporated	Ownership	100.000	UnitedHealth Group Incorporated		
			. 41-1917398				UnitedHealth International, Inc.	DE	NIA	UnitedHealth Group Incorporated	Ownership		UnitedHealth Group Incorporated		
							UnitedHealth Military & Veterans Services,	UE	NIA	Unitednearth Group Incorporated	ownership		on teunearth droup moorporated		
		00000	00 0574077					DE	NIL A		0	100,000	In the discussion of the second second		
		00000	. 26-2574977				LLC		NI A	United HealthCare Services, Inc.	Ownership		UnitedHealth Group Incorporated		
		00000					UnitedHealth UK Limited	GBR	NIA	Optum Solutions UK Holdings Limited	Ownership	100.000	UnitedHealth Group Incorporated		
	UnitedHealth Group Incorporated	95174	33-0115163				UnitedHealthcare Benefits of Texas, Inc	TX	IA	United HealthCare Services, Inc	Ownership	100.000	UnitedHealth Group Incorporated		
							UnitedHealthcare Benefits Plan of California								
		00000	47-3221444					CA	IA	United HealthCare Services, Inc	Ownership		UnitedHealth Group Incorporated		
							UnitedHealthcare Community Plan of								
		00000	. 46-4348775				California, Inc	CA	IA	United HealthCare Services, Inc	Ownership		UnitedHealth Group Incorporated		
							UnitedHealthcare Community Plan of Georgia,								
	UnitedHealth Group Incorporated		. 26-2688274				Inc.	GA	IIA	AmeriChoice Corporation	Ownership		UnitedHealth Group Incorporated		
							UnitedHealthcare Community Plan of Ohio, Inc.								
	UnitedHealth Group Incorporated		. 56-2451429					0H	IA	Three Rivers Holdings, Inc.	Ownership		UnitedHealth Group Incorporated		
							UnitedHealthcare Community Plan of Texas,								
	UnitedHealth Group Incorporated		91-2008361				L.L.C.	ТХ	IA	Ovations. Inc.	Ownership	100.000	UnitedHealth Group Incorporated		
	UnitedHealth Group Incorporated	95467	38-3204052				UnitedHealthcare Community Plan, Inc.	MI	IA	AmeriChoice Corporation	Ownership	100.000	UnitedHealth Group Incorporated		
	on teulearth droup meorporated						UnitedHealthcare Consulting & Assistance	00 1			ownersinp		on teulearth droup meorporated		
			98-1200034				Service (Beijing) Co., Ltd.	CHN	NIA	UnitedHealthcare International B.V	Ownership	100.000	UnitedHealth Group Incorporated		
							Service (Berjing) Co., Ltd.		NIA	UnitedHealthcare International VI S.à r.I.	Owner Strip		Unitedmeanth Group Incorporated		
		00000	00 4400070					1.1.11/		UnitedHealthcare International VI S.a r.I.	a	100.000			
		00000	. 98–1199879				UnitedHealthcare Europe S.á r.l.	LUX	NI A		Ownership	100.000	UnitedHealth Group Incorporated		
					1		UnitedHealthcare Global Medical (UK) Limited							1	
		00000						GBR	NI A	UnitedHealthcare International B.V.	Ownership		UnitedHealth Group Incorporated		
		00000	. 98-1099116				UnitedHealthcare India Private Limited	IND	NI A	OptumHealth International B.V.	Ownership		UnitedHealth Group Incorporated		
		00000	98-1099116				UnitedHealthcare India Private Limited	IND	NI A	UnitedHealth International, Inc	Ownership	<u>.</u>	UnitedHealth Group Incorporated		
0707	UnitedHealth Group Incorporated	79413	. 36-2739571				UnitedHealthcare Insurance Company	CT	IA	UHIC Holdings, Inc	Ownership		UnitedHealth Group Incorporated		
				1	1		UnitedHealthcare Insurance Company of	1							
0707	UnitedHealth Group Incorporated	60318	. 36-3800349				Illinois	IL	IIA	UnitedHealthcare Insurance Company	Ownership		UnitedHealth Group Incorporated		
				1	1			1	1			1			
							UnitedHealthcare Insurance Company of New								

1	2	2	4	E	e	7	0	0	10	11	12	13	14	15	16
1	2	3	4	Э	0	1	0	9	10	11		-	14	15	10
											Туре	lf			
											of Control	Control			
											(Ownership,	is		ls an	
						Name of Securities			Relation-		Board,	Owner-		SCA	
								Dami							
						Exchange		Domi-	ship		Management,	ship		Filing	
		NAIC				if Publicly Traded	Names of	ciliary	to		Attorney-in-Fact,	Provide		Re-	
Group		Company	ID	Federal		(U.S. or	Parent, Subsidiaries	Loca-	Reporting	Directly Controlled by	Influence,	Percen-	Ultimate Controlling	quired?	1
Code	Group Name	Code	Number	RSSD	CIK	International)	Or Affiliates	tion	Entity	(Name of Entity/Person)	Other)	tage	Entity(ies)/Person(s)	(Y/N)	*
					÷		UnitedHealthcare Insurance Company of the			UnitedHealthcare Services Company of the		te.ge		(+
0707	UnitedHealth Group Incorporated		20-1902768				River Valley		IA	River Valley, Inc.	Ownership	100.000	UnitedHealth Group Incorporated		
	on teunearth droup meorporateu		20-1902700				UnitedHealthcare Insurance Designated		IA	nivel valley, Inc.	ownership		on teanearth droup moorporated		
			98-1372065				Activity Company	IRL	IA	UHCG Holdings (Ireland) Limited	Ownership		UnitedHealth Group Incorporated		
0707	UnitedHealth Group Incorporated		86-0618309				UnitedHealthcare Integrated Services, Inc	AZ	IA	Ovations, Inc	Ownership	100.000	UnitedHealth Group Incorporated		
			41-1988797				UnitedHealthcare International Asia, LLC	DE	NI A	UnitedHealth Group Incorporated	Ownership		UnitedHealth Group Incorporated		
		00000	98-1100512				UnitedHealthcare International B.V.	NLD	NI A	UnitedHealth Group International L.P.	Ownership	100.000	UnitedHealth Group Incorporated		
										UnitedHealthcare International VI S.à r.I.					
			98-1079459				UnitedHealthcare International II S.á r.l.	LUX	NIA		Ownership	100.000	UnitedHealth Group Incorporated		
1			98-1340853				UnitedHealthcare International III B.V.	NLD	NIA	UnitedHealthcare Europe S.á r.l.	Ownership	100.000	UnitedHealth Group Incorporated		1
			98-1077436				UnitedHealthcare International III S.á r.I.	LUX	NIA	Optum Services (Ireland) Limited	Ownership		UnitedHealth Group Incorporated		
			98-1372054				UnitedHealthcare International IV B.V.		NIA	OptumHealth International B.V.	Ownership		UnitedHealth Group Incorporated		
			30-13/2034				Uniteunearthcare international IV B.V.	NLU	NIA		ownersnip		uniteunearth group incorporated		
1		00000	00 4000000					1.1.74		UnitedHealthcare International VIII S.à		400.000			1
			98-1080926				UnitedHealthcare International IV S.á r.l	LUX	NI A	r.l.	Ownership	100.000	UnitedHealth Group Incorporated		
			98-1372058				UnitedHealthcare International VI S.à r.l	LUX	NI A	UnitedHealth Group International L.P	Ownership	100.000	UnitedHealth Group Incorporated	.	
		00000	98-1372060				UnitedHealthcare International VII S.à r.I.	LUX	NI A	UHC Finance (Ireland) Unlimited Company	Ownership	100.000	UnitedHealth Group Incorporated		
							UnitedHealthcare International VIII S.à r.I.								
		00000	98-1372062					LUX	NIA	UnitedHealthcare International X S.à r.l.	Ownership.	100.000	UnitedHealth Group Incorporated		
										UnitedHealthcare International III S.á r.l.					
		00000					UnitedHealthcare International X S.à r.l.	LUX	NIA	on toulour nour of international first of a first	Ownership	100.000	UnitedHealth Group Incorporated		
0707	UnitedHealth Group Incorporated		86-0207231				UnitedHealthcare Life Insurance Company		14	Golden Rule Financial Corporation	Ownership		UnitedHealth Group Incorporated		
			63-0899562												
	UnitedHealth Group Incorporated						UnitedHealthcare of Alabama, Inc.	AL	IA	UnitedHealthcare, Inc.	Ownership		UnitedHealth Group Incorporated		
	UnitedHealth Group Incorporated		86-0507074				UnitedHealthcare of Arizona, Inc		IA	UnitedHealthcare, Inc	Ownership		UnitedHealth Group Incorporated		
	UnitedHealth Group Incorporated		63-1036819				UnitedHealthcare of Arkansas, Inc	AR	IA	UnitedHealthcare, Inc	Ownership	100.000	UnitedHealth Group Incorporated		
0707	UnitedHealth Group Incorporated		84-1004639				UnitedHealthcare of Colorado, Inc	CO	IA	UnitedHealthcare, Inc	Ownership		UnitedHealth Group Incorporated		
0707	UnitedHealth Group Incorporated	95264	59-1293865				UnitedHealthcare of Florida, Inc.		IA	UnitedHealthcare, Inc.	Ownership	100.000	UnitedHealth Group Incorporated		
0707	UnitedHealth Group Incorporated		58-1653544				UnitedHealthcare of Georgia, Inc	GA	IA	UnitedHealthcare. Inc.	Ownership	_100.000	UnitedHealth Group Incorporated		
	UnitedHealth Group Incorporated		36-3280214				UnitedHealthcare of Illinois, Inc.		IA	UnitedHealthcare, Inc.	Ownership		UnitedHealth Group Incorporated		
	UnitedHealth Group Incorporated		62-1240316				UnitedHealthcare of Kentucky, Ltd.	KY.	RE	United HealthCare Services. Inc.	Ownership		UnitedHealth Group Incorporated		
	UnitedHealth Group Incorporated		62-1240316				UnitedHealthcare of Kentucky, Ltd.	KY.	RE	UnitedHealthcare, Inc.	Ownership	5.830	UnitedHealth Group Incorporated		
0707	UnitedHealth Group Incorporated		72-1074008				UnitedHealthcare of Louisiana, Inc.	LA	IA	UnitedHealthcare, Inc.	Ownership	100.000	UnitedHealth Group Incorporated		
	UnitedHealth Group Incorporated		63-1036817				UnitedHealthcare of Mississippi, Inc.	MS	IA	UnitedHealthcare, Inc.	Ownership		UnitedHealth Group Incorporated		
0707	UnitedHealth Group Incorporated		05-0413469				UnitedHealthcare of New England, Inc	RI	IA	United HealthCare Services, Inc	Ownership		UnitedHealth Group Incorporated		
	UnitedHealth Group Incorporated		26-2697886				UnitedHealthcare of New Mexico, Inc	NM	IA	UnitedHealthcare Insurance Company	Ownership	100.000	UnitedHealth Group Incorporated	.	
	UnitedHealth Group Incorporated		06-1172891				UnitedHealthcare of New York, Inc	NY	IA	AmeriChoice Corporation	Ownership		UnitedHealth Group Incorporated		
	UnitedHealth Group Incorporated		56-1461010				UnitedHealthcare of North Carolina, Inc	NC	IA	UnitedHealthcare, Inc.	Ownership	100.000	UnitedHealth Group Incorporated	. [
0707	UnitedHealth Group Incorporated	95186	31-1142815				UnitedHealthcare of Ohio, Inc	OH	IA	United HealthCare Services, Inc	Ownership	100.000	UnitedHealth Group Incorporated		
	UnitedHealth Group Incorporated		33-0115166				UnitedHealthcare of Oklahoma, Inc	OK	IA	United HealthCare Services, Inc.	Ownership	100.000	UnitedHealth Group Incorporated		
	UnitedHealth Group Incorporated		93-0938819				UnitedHealthcare of Oregon, Inc.	OR	IA.	United HealthCare Services, Inc.	Ownership		UnitedHealth Group Incorporated	1	1
	UnitedHealth Group Incorporated		25-1756858				UnitedHealthcare of Pennsylvania, Inc.	PA	IA	Three Rivers Holdings, Inc.	Ownership		UnitedHealth Group Incorporated		
0707			95-3939697						IA	UnitedHealthcare. Inc.	Ownership	100.000	UnitedHealth Group Incorporated		
	UnitedHealth Group Incorporated						UnitedHealthcare of Texas, Inc.								
	UnitedHealth Group Incorporated		52-1130183				UnitedHealthcare of the Mid-Atlantic, Inc	MD	IA	UnitedHealthcare, Inc	Ownership		UnitedHealth Group Incorporated		
	UnitedHealth Group Incorporated		47-0676824				UnitedHealthcare of the Midlands, Inc	NE	IA	UnitedHealthcare, Inc	Ownership		UnitedHealth Group Incorporated		
0707	UnitedHealth Group Incorporated		43-1361841				UnitedHealthcare of the Midwest, Inc	MO	IA	UnitedHealthcare, Inc	Ownership	100.000	UnitedHealth Group Incorporated		
0707	UnitedHealth Group Incorporated	95501	41-1488563				UnitedHealthcare of Utah, Inc	UT	IA	UnitedHealthcare, Inc	Ownership	100.000	UnitedHealth Group Incorporated		
	UnitedHealth Group Incorporated		91-1312551				UnitedHealthcare of Washington, Inc.	WA	IA	United HealthCare Services, Inc.	Ownership	100.000	UnitedHealth Group Incorporated		
	UnitedHealth Group Incorporated		39-1555888				UnitedHealthcare of Wisconsin, Inc.	WI	IA	UnitedHealthcare, Inc.	Ownership.		UnitedHealth Group Incorporated		
	the second						UnitedHealthcare Plan of the River Valley.			UnitedHealthcare Services Company of the					1
0707	UnitedHealth Group Incorporated	95378	36-3379945				Inc.	П	IA	River Valley. Inc.	Ownership	100.000	UnitedHealth Group Incorporated	1	
וסוע	on tearearth aroup mearphrated		47-0854646					1 L							
		00000	4/-0804040				UnitedHealthcare Service LLC	DE	NI A	UnitedHealthcare Insurance Company	Ownership		UnitedHealth Group Incorporated		
1							UnitedHealthcare Services Company of the								
			36-3355110				River Valley, Inc.	DE	NI A	UnitedHealthcare, Inc	Ownership	100.000	UnitedHealth Group Incorporated		
1		00000	01-0518346				UnitedHealthcare Specialty Benefits, LLC	ME	NI A	Specialty Benefits, LLC United HealthCare Services. Inc	Ownership		UnitedHealth Group Incorporated		
		00000	41-1922511				UnitedHealthcare. Inc.	DE	UDP				UnitedHealth Group Incorporated		

1	2	3	4	5	6	7	8	9	10	11	12	13		14	15	16
											Туре	lf				
											of Control	Control				
											(Ownership,	is			ls an	
						Name of Securities			Relation-		Board,	Owner-			SCA	
						Exchange		Domi-	ship		Management,	ship			Filing	
		NAIC				if Publicly Traded	Names of	ciliary	to		Attorney-in-Fact,	Provide			Re-	
Group		Company	ID	Federal		(U.S. or	Parent, Subsidiaries	Loca-	Reporting	Directly Controlled by	Influence,	Percen-	Ultimate	e Controlling	quired?	2
Code	Group Name		Number	RSSD	CIK	(0.3. 0) International)	Or Affiliates	tion	Entity	(Name of Entity/Person)	Other)			s)/Person(s)	(Y/N)	
Code	Group Name	Code		R99D	CIK	international)					,	tage			(T/N)	_
			26-4219191 47-3564984				UpFront Insurance Agency, LLC	MN	NIA	Savvysherpa, LLC	Ownership		UnitedHealth Grou			
		00000 	47-3564984 33-0812827				UPHT-SCA Holdings, LLC Upland Outpatient Surgical Center, L.P	DE CA	NIA NIA	SCA-Davenport, LLC NSC Upland, LLC	Influence Ownership		UnitedHealth Grou UnitedHealth Grou			5 2
			33-0012021				Upland Specialty Medical Center, a California		NIA	NOC UPTANU, LLC	ownersnip		unitedmeatth Grou	p incorporated		
		00000	95-3222717				General Partnership	CA	NIA	Upland Outpatient Surgical Center, L.P.	Influence	29.060	UnitedHealth Grou	n Incorporated		5
			26-0382877				Urgent Care Holdings, Inc.	DE	NIA	Optum Clinics Intermediate Holdings, Inc.	Ownership		UnitedHealth Grou			
			26-3667220				Urgent Care MSO, LLC	DE	NIA	Urgent Care Holdings, Inc.	Ownership		UnitedHealth Grou			
			82-2400620				Urgent Care New York, P.C.	NY	NIA	Physician(s) owned	Influence		UnitedHealth Grou			4
			75-2613230				Urology Associates of North Texas, P.L.L.C.	TX	NIA	USND Affiliated Services	Ownership		UnitedHealth Grou			
			20-8048861				USMD Administrative Services. L.L.C.	TX	NIA	USMD Inc.	Ownership		UnitedHealth Grou			
			27-2956222				USMD Affiliated Services	TX	NIA	USMD Inc.	Ownership		UnitedHealth Grou			
			27-2866866				USMD Holdings, Inc.	DE	NIA	WellMed Medical Management, Inc.	Ownership		UnitedHealth Grou			
			20-8050318				USMD Inc	TX	NIA	USMD Holdings, Inc.	Ownership		UnitedHealth Grou			
····			73-1662757				USMD of Arlington GP. L.L.C.	TX	NIA	Mat-Rx Development, L.L.C.			UnitedHealth Grou			4
			35-2446102				USMD PPM, LLC	TX	NIA	USMD Inc.	Ownership		UnitedHealth Grou			
			63-1182191				Valley Hospital, L.L.C.	WA	NIA	Surgery Center of Spokane, LLC	Ownership		UnitedHealth Grou			
			87-0757396				Valley Physicians Network, Inc.	CA	NIA.	PrimeCare Medical Network, Inc.	Ownership		UnitedHealth Grou			
			81-4629242				VERTA MANAGEMENT SERVICES. LLC	DE	NIA	SCA-VERTA. LLC	Ownership		UnitedHealth Grou			
			98-1444067				Vida Tres Internacional S.A.	CHL	NIA	Banmédica S.A.	Ownership		UnitedHealth Grou			
			98-1443076				Vidaintegra S.A.	CHL	NIA	Banmédica S.A.	Ownership	100.000	UnitedHealth Grou	p Incorporated		
							Virtual Therapeutics Corporation	DE	NI A	United HealthCare Services, Inc.	Influence		UnitedHealth Grou	p Incorporated		
			47-3247166				Virtua-SCA Holdings, LLC	NJ	NIA	SCA-New Jersey, LLC	Influence		UnitedHealth Grou	p Incorporated		
			36-3469841				Wauwatosa Outpatient Surgery Center, LLC	DE	NI A	Surgery Centers-West Holdings, LLC	Ownership		UnitedHealth Grou	p Incorporated		
							Wauwatosa Surgery Center, Limited Partnership									
			36-3469839					WI	NI A	Wauwatosa Outpatient Surgery Center, LLC	Ownership		UnitedHealth Grou			
			20-5429310				Wayland Square Surgicare Acquisition, L.P	RI	NIA	Wayland Square Surgicare GP, Inc	Ownership		UnitedHealth Grou			
			75-2500274				Wayland Square Surgicare GP, Inc	RI	NI A	Surgery Center Holding, LLC	Ownership		UnitedHealth Grou			
			46-2854394				Waypoint Minnesota PC	MN	NIA	Physician(s) owned	Influence		UnitedHealth Grou			
							WebInsure Benefits, LLC	DE	NI A	hCentive, Inc	Ownership		UnitedHealth Grou			
			74-2574229				WellMed Medical Group, P.A.	TX	NIA	Physician(s) owned	Influence		UnitedHealth Grou			
			74-2797745				WellMed Medical Management of Florida, Inc	FL	NI A	WellMed Medical Management, Inc.	Ownership		UnitedHealth Grou			
			74-2786364				WellMed Medical Management, Inc.	TX	NIA	Collaborative Care Holdings, LLC	Ownership		UnitedHealth Grou			
			35-2314192				WellMed Network of Florida, Inc	TX	NI A	WellMed Networks, Inc.	Influence		UnitedHealth Grou			
			74-2889447				WellMed Networks, Inc.	TX	NIA	Physician(s) owned	Influence Influence		UnitedHealth Grou			
			92-0183013				WellMed of Las Cruces, Inc.	TX	NIA	WellMed Networks, Inc.			UnitedHealth Grou			
		00000	27-2809113				West Coast Endoscopy Holdings, LLC Western Connecticut Orthopedic Surgical	DE	NIA	SCA Surgery Holdings, LLC	Ownership	100.000	UnitedHealth Grou	p incorporated		
			06-1521999				Center, LLC	CT	NIA	SCA-Western Connecticut, LLC	Ownership		UnitedHealth Grou	- Incorrected		
			45-0636596				WESTMED Practice Partners LLC		NIA	Collaborative Care Holdings, LLC	Ownership		UnitedHealth Grou UnitedHealth Grou			
			83-3608739				WESTMED Practice Partners LLC		NIA NIA	OptumRx. Inc.	Ownership		UnitedHealth Grou UnitedHealth Grou			
			00-000/09				Wilmington ASC, LLC	DE	NIA	SCA-Wilmington, LLC	Ownership		UnitedHealth Grou			
			27-4816583				Wilson Creek Surgical Center, LLC	TX	NIA	THR-SCA Holdings, LLC	Influence		UnitedHealth Grou			
			46-5548304				Winchester Endoscopy, LLC	IL	NIA	SCA-Winchester. LLC	Ownership		UnitedHealth Grou			2
			62-1525776				Winter Park Surgery Center, L.P.	TN	NIA	Winter Park, LLC	Influence		UnitedHealth Grou			5
			62-1525776				Winter Park Surgery Center, L.P.	TN	NIA	SCA-Winter Park, Inc.	Influence		UnitedHealth Grou			
			62-1587564				Winter Park, LLC	TN	NIA	SCA-Winter Park, Inc.	Ownership		UnitedHealth Grou			
			45-2158334				WND Medical. PLLC	TX	NIA	WellMed Networks. Inc.	Influence		UnitedHealth Grou			4
			52-2102846				XLHealth Corporation	IX	NIA.	United HealthCare Services, Inc.	Ownership		UnitedHealth Grou			
			98-1107695				XLHealth Corporation India Private Limited	IND	NIA	XLHealth Corporation	Ownership		UnitedHealth Grou			
			98-1107695				XLHealth Corporation India Private Limited	IND	NIA	UnitedHealth International, Inc.	Ownership		UnitedHealth Grou			
			46-3537245				XLHome Michigan, P.C.	MI	NIA	Physician(s) owned	Influence		UnitedHealth Grou			4
			45-5530241				XLHome Northeast. P.C.	NJ	NIA	Physician(s) owned			UnitedHealth Grou			4
		00000	46-2931689				XLHome Oklahoma, Inc.	OK	NIA	Physician(s) owned	Influence		UnitedHealth Grou			4
			27-3543997				XLHome, P.C.	MD	NIA	Physician(s) owned			UnitedHealth Grou			4

1	2	3	4	5	6	7	8	9	10	11	12	13	14	15	16
											Туре	lf			
											of Control	Control			
											(Ownership,	is		ls an	
						Name of Securities			Relation-		Board,	Owner-		SCA	
						Exchange		Domi-	ship		Management,	ship		Filing	
		NAIC				if Publicly Traded	Names of	ciliary	to		Attorney-in-Fact,	Provide		Re-	
Group		Company	ID	Federal		(U.S. or	Parent, Subsidiaries		Reporting	Directly Controlled by	Influence,	Percen-	Ultimate Controlling	quired?	
Code	Group Name	Code	Number	RSSD	CIK	International)	Or Affiliates	tion	Entity	(Name of Entity/Person)	Other)	tage	Entity(ies)/Person(s)	(Y/N)	*
							Your Health Options Insurance Services, Inc								
		00000	11-3764012					CA	NI A	PrimeCare Medical Network, Inc	Ownership		UnitedHealth Group Incorporated	-	

Asterisk	Explanation
1 TBD	TBD - Majority and/or Minority or additional shareholder information will be disclosed in a future reporting period.
2 The	The remaining percentage is owned by either: 1) non-affiliated entity(ies), 2) external shareholders, 3) outside investors or 4) multiple sources.
3 Cur	Currently undergoing a liquidation procedure
4 Rep	Represents a physician or physicians' owned entity, where the entity is deemed to be influenced by the ultimate owner.
5 Rep	Represents a minority-owned entity (with respect to the ultimate owner), where the ultimate owner is deemed to have influence over the entity.

SUPPLEMENTAL EXHIBITS AND SCHEDULES INTERROGATORIES

The following supplemental reports are required to be filed as part of your statement filing. However, in the event that your company does not transact the type of business for which the special report must be filed, your response of NO to the specific interrogatory will be accepted in lieu of filing a "NONE" report and a bar code will be printed below. If the supplement is required of your company but is not being filed for whatever reason enter SEE EXPLANATION and provide an explanation following the interrogatory questions.

Response

1. Will the Medicare Part D Coverage Supplement be filed with the state of domicile and the NAIC with this statement?...

NO

Explanation:

- 1.
- Bar Code:
- 1. Medicare Part D Coverage Supplement [Document Identifier 365]



SCHEDULE A - VERIFICATION Real Estate

Year to Date De 1. Book/adjusted carrying value, December 31 of prior year	2
1. Book/adjusted carrying value, December 31 of prior year 2. Cost of acquired: 2.1 Actual cost at time of acquisition 2.2 Additional investment made after acquisition 3. Current year change in encumbrances 4. Total gain (loss) on disposals 5. Deduct amounts received on disposals	Year Ended
Cost of acquired: 2.1 Actual cost at time of acquisition 2.2 Additional investment made after acquisition Current year change in encumbrances Total gain (loss) on disposals Deduct amounts received on disposals	cember 31
2.1 Actual cost at time of acquisition 2.2 Additional investment made after acquisition Current year change in encumbrances Total gain (loss) on disposals Deduct amounts received on disposals	
 2.2 Additional investment made after acquisition 3. Current year change in encumbrances 4. Total gain (loss) on disposals 5. Deduct amounts received on disposals 	
 Current year change in encumbrances Total gain (loss) on disposals Deduct amounts received on disposals 	
 4. Total gain (loss) on disposals	
5. Deduct amounts received on disposals	
6. Total foreign exchange change in book/adjusted grying are	
7. Deduct current year's other than temporary impairment recognized	
8. Deduct current year's depreciation	
9. Book/adjusted carrying value at the end of current period (Lines 1+2+3+4-5+6-7-8)	
10. Deduct total nonadmitted amounts	
11. Statement value at end of current period (Line 9 minus Line 10)	

SCHEDULE B - VERIFICATION

	Mongage Loans	1	2
			Prior Year Ended
		Year to Date	December 31
1.	Book value/recorded investment excluding accrued interest, December 31 of prior year		
2.	Cost of acquired:		
	2.1 Actual cost at time of acquisition		
	2.2 Additional investment made after acquisition		
3.	Capitalized deferred interest and other		
4.	Accrual of discount		
5.	Unrealized valuation increase (decrease)		
6.	Total gain (loss) on disposals		
7.	Deduct amounts received on disposals		
8.	Deduct amortization of premium and mortgage in est plan and mainteen est and a ma		
9.	Total foreign exchange change in book value/recorded investment exchange accrued interest		
10.	Deduct current year's other than temporary impairment recognized		
11.	Book value/recorded investment excluding accrued interest at end of current period (Lines 1+2+3+4+5+6-7-8+9-10)		
12.	Total valuation allowance		
13.	Subtotal (Line 11 plus Line 12)		
14.	Deduct total nonadmitted amounts		
15.	Statement value at end of current period (Line 13 minus Line 14)		

SCHEDULE BA - VERIFICATION Other Long-Term Invested Assets

	Other Long-Term Invested Assets	1	2
			Prior Year Ended
		Year to Date	December 31
1.	Book/adjusted carrying value, December 31 of prior year		
2.	Cost of acquired:		
	2.1 Actual cost at time of acquisition		
	2.2 Additional investment made after acquisition		
3.	Capitalized deferred interest and other		
4.	Accrual of discount		
5.	Unrealized valuation increase (decrease)		
6.	Total gain (loss) on disposals		
7.	Deduct amounts received on disposals		
8.	Deduct amortization of premium and depreciation		
9.	Total foreign exchange change in book/adjusted carrying value		
10.	Deduct current year's other than temporary impairment recognized		
11.	Book/adjusted carrying value at end of current period (Lines 1+2+3+4+5+6-7-8+9-10)		
12.	Deduct total nonadmitted amounts		
13.	Statement value at end of current period (Line 11 minus Line 12)		

SCHEDULE D - VERIFICATION

Bonds and Stocks

		1	2
			Prior Year Ended
		Year to Date	December 31
1.	Book/adjusted carrying value of bonds and stocks, December 31 of prior year		
2.	Cost of bonds and stocks acquired	1,552,892	
3.	Accrual of discount		
4.	Unrealized valuation increase (decrease)	0	0
5.	Total gain (loss) on disposals	(9, 152)	(7,336)
6.	Deduct consideration for bonds and stocks disposed of	1,392,858	3,042,453
7.	Deduct amortization of premium		
8.	Total foreign exchange change in book/adjusted carrying value	0	0
9.	Deduct current year's other than temporary impairment recognized	0	0
10.	Total investment income recognized as a result of prepayment penalties and/or acceleration fees	0	0
11.	Book/adjusted carrying value at end of current period (Lines 1+2+3+4+5-6-7+8-9+10)		
12.	Deduct total nonadmitted amounts	0	0
13.	Statement value at end of current period (Line 11 minus Line 12)	15,910,735	15,802,507

SCHEDULE D - PART 1B

Showing the Acquisitions, Dispositions and Non-Trading Activity During the Current Quarter for all Bonds and Preferred Stock by NAIC Designation

		2	3	4	5	6	7	8
NAIC Designation	Book/Adjusted Carrying Value Beginning of Current Quarter	Acquisitions During Current Quarter	Dispositions During Current Quarter	Non-Trading Activity During Current Quarter	Book/Adjusted Carrying Value End of First Quarter	Book/Adjusted Carrying Value End of Second Quarter	Book/Adjusted Carrying Value End of Third Quarter	Book/Adjusted Carrying Value December 31 Prior Year
BONDS								
1. NAIC 1 (a)		1,476,481	1,463,785		14,760,701	0	0	14,651,524
2. NAIC 2 (a)				(138,929)	1, 150,033	0	0	1,350,776
3. NAIC 3 (a)	0	0	0	0	0	0	0	0
4. NAIC 4 (a)	0	0	0	0	0	0	0	0
5. NAIC 5 (a)	0	0	0	0	0	0	0	0
6. NAIC 6 (a)	0	0	0	0	0	0	0	0
7. Total Bonds	16,002,300	1,552,892	1,602,010	(42,448)	15,910,734	0	0	16,002,300
PREFERRED STOCK								
8. NAIC 1	0	0	0	0	0	0	0	0
9. NAIC 2	0	0	0	0	0	0	0	0
10. NAIC 3	0	0	0	0	0	0	0	0
11. NAIC 4		0	0	0	0	0	0	0
12. NAIC 5	0	0	0	0	0	0	0	0
13. NAIC 6	0	0	0	0	0	0	0	0
14. Total Preferred Stock	0	0	0	0	0	0	0	0
15. Total Bonds and Preferred Stock	16,002,300	1,552,892	1,602,010	(42,448)	15,910,734	0	0	16,002,300

(a) Book/Adjusted Carrying Value column for the end of the current reporting period includes the following amount of short-term and cash equivalent bonds by NAIC designation:

Schedule DA - Part 1 - Short-Term Investments

ΝΟΝΕ

Schedule DA - Verification - Short-Term Investments **NONE**

Schedule DB - Part A - Verification - Options, Caps, Floors, Collars, Swaps and Forwards **NONE**

Schedule DB - Part B - Verification - Futures Contracts

ΝΟΝΕ

Schedule DB - Part C - Section 1 - Replication (Synthetic Asset) Transactions (RSATs) Open **NONE**

Schedule DB-Part C-Section 2-Reconciliation of Replication (Synthetic Asset) Transactions Open **NONE**

Schedule DB - Verification - Book/Adjusted Carrying Value, Fair Value and Potential Exposure of Derivatives

NONE

SCHEDULE E - PART 2 - VERIFICATION (Cash Equivalents)

		1	2
		Year To Date	Prior Year Ended December 31
1.	Book/adjusted carrying value, December 31 of prior year	21,956,154	12, 128,093
2.	Cost of cash equivalents acquired		
3.	Accrual of discount		77
4.	Unrealized valuation increase (decrease)	0	0
5.	Total gain (loss) on disposals	0	0
6.	Deduct consideration received on disposals		45,057,218
7.	Deduct amortization of premium	0	0
8.	Total foreign exchange change in book/adjusted carrying value	0	0
9.	Deduct current year's other than temporary impairment recognized	0	0
10.	Book/adjusted carrying value at end of current period (Lines 1+2+3+4+5-6-7+8-9)	24,588,220	21,956,154
11.	Deduct total nonadmitted amounts	0	0
12.	Statement value at end of current period (Line 10 minus Line 11)	24,588,220	21,956,154

Schedule A - Part 2 - Real Estate Acquired and Additions Made

ΝΟΝΕ

Schedule A - Part 3 - Real Estate Disposed **NONE**

Schedule B - Part 2 - Mortgage Loans Acquired and Additions Made **NONE**

Schedule B - Part 3 - Mortgage Loans Disposed, Transferred or Repaid **NONE**

Schedule BA - Part 2 - Other Long-Term Invested Assets Acquired and Additions Made $N\ O\ N\ E$

Schedule BA - Part 3 - Other Long-Term Invested Assets Disposed, Transferred or Repaid

NONE

SCHEDULE D - PART 3

Show All Long-Term Bonds and Stock Acquired During the Current Quarter

				Long-Term Bonds and Stock Acquired During the Current Quarter					
1	2	3	4	5	6	7	8	9	10
									NAIC
									Designation
									and
									Admini-
									-
									strative
									Symbol/
					Number of			Paid for Accrued	Market
CUSIP			Date		Shares of			Interest and	Indicator
Identification	Description	Foreign	Acquired	Name of Vendor	Stock	Actual Cost	Par Value	Dividends	(a)
912828-5M-8 US	S Treasury Notes 3.125% 11/15/28		01/24/2019	Barclavs Group Inc.			.120,000		1
	S Treasury Note 2.625% 02/15/29			Various					
	al - Bonds - U.S. Governments					671,311	670,000	1,191	XXX
	NMA Pool MA3522 NBS 4.500% 11/01/48			Merrill Lynch		.40,319	.38,823		
	NMA Pool MA3444 MBS 4.500% 08/01/48			Morgan Stanley					
	al - Bonds - U.S. Special Revenues					78.720	75.805	175	
	NH Equipment Tr CNH 2019-A A2 ABS 2.960% 05/16/22	1	01/30/2019	Merrill Lynch		39,997	40.000		1FE
	arMax Auto Owne CARMX 2018-4 A2B ABS 2.684% 02/15/22			CitiGroup			.40,000		1FE
	OHN DEERE CAP Corp Note Non Call 3.200% 01/10/22			Norgan Stanley					1FE
	ALT DISNEY CO Corp Note NW Prv Pic 3.000% 09/15/22		03/20/2019	Tax Free Exchange		.51,317	50,000		1FE
	HLMC SCRT SCRT 2019-1 M55D RMBS 4.000% 07/25/58		03/07/2019	Nerrill Lynch			50,000		1FE
	M Financial Aut GMALT 2019-1 A2B ABS 2.728% 04/20/21			Wachovia Bank				0	1FE
	onda Auto Recei HAROT 2019-1 A2 ABS 2.750% 09/20/21			Nerrill Lynch				0	1FE
	PMORGAN CHASE Corp Note Call MW 3.960% 01/29/27			JP Morgan Chase		.40,000	.40,000	.0	1FE
58013M-FF-6 MC	CDONALD'S CORP Corp Note Call NW 3.800% 04/01/28		03/26/2019	Goldman Sachs					2FE
	EDTRONIC INC Corp Note MW 3.500% 03/15/25		03/26/2019	Merrill Lynch					1FE
	ercedes-Benz Au MBALT 2019-A A3 ABS 3.100% 11/15/21		01/23/2019	Bank of New York				0	1FE
	NC FINANCIAL Corp Note Call 3.500% 01/23/24		01/17/2019	Morgan Stanley				0	1FE
	NION PAC CORP Corp Note Call MW 3.150% 03/01/24		02/11/2019	Barclays Group Inc				0	2FE
	ERIZON COMM INC Corp Note Call MW 3.875% 02/08/29		03/26/2019	Barclays Group Inc					2FE
	ORLD OMNI AUTO REC WOART 2019-A A2 ABS 3.020% 04/15/22		01/23/2019	Merrill Lynch					1FE
	ANK NOVA SCOTIA Corp Note Non Call 3.400% 02/11/24	. A	03/26/2019	BMO HARRIŚ BANK N.A					1FE
	ORONTO DOM BANK Corp Note Non Call 3.500% 07/19/23	A	03/27/2019	Goldman Sachs					1FE
	al - Bonds - Industrial and Miscellaneous (Unaffiliated)					802,861	795,000	1,689	
8399997. Total -	Bonds - Part 3					1,552,892	1,540,805	3,055	XXX
8399998. Total -	Bonds - Part 5					XXX	XXX	XXX	XXX
8399999. Total -	Bonds					1,552,892	1,540,805	3,055	
8999997. Total -	Preferred Stocks - Part 3					0	XXX	0	XXX
	Preferred Stocks - Part 5					XXX	XXX	XXX	XXX
8999999. Total -	Preferred Stocks					0	XXX	0	XXX
	Common Stocks - Part 3					0	XXX	0	XXX
	Common Stocks - Part 5					XXX	XXX	XXX	XXX
9799999. Total -						0	XXX	0	XXX
	Preferred and Common Stocks					0	XXX	0	XXX
9999999 - Totals						1,552,892	XXX	3,055	XXX
	and the later of the NIAIO and a Carl Product with the state of the st								

(a) For all common stock bearing the NAIC market indicator "U" provide: the number of such issues

SCHEDULE D - PART 4

Show All Long-Term Bonds and Stock Sold, Redeemed or Otherwise Disposed of During the Current Quarter

						пд-тепп во	nds and Stoc	k Solu, Rec													
1	2	3	4	5	6	7	8	9	10	Ch	ange In Bo	ok/Adjusted	Carrving Va	lue	16	17	18	19	20	21	22
	_	-	-	-	-	-	-	-		11	12	13	14	15							NAIC
											12	15	14	15							
																					Desig-
													Total	Total							nation
												• •									
												Current	Change in	Foreign							and
												Year's	Book/	Exchange	Book/				Bond		Admini-
									Prior Year		0					Foreign			Interest/	Stated	strative
											Current	Other Than	Adjusted	Change in	Adjusted	Foreign					
									Book/	Unrealized	Year's	Temporary	Carrying	Book	Carrying	Exchange	Realized		Stock	Con-	Symbol
CUSIP					Number of				Adjusted	Valuation	(Amor-	Impairment	t Value	/Adjusted	Value at	Gain	Gain	Total Gain	Dividends	tractual	/Market
		-	D ¹			A					``										
Ident-		For-	Disposal	Name	Shares of	Consid-		Actual	Carrying	Increase/	tization)/	Recog-	(11 + 12 -	Carrying	Disposal	(Loss) on	(Loss) on	(Loss) on	Received	Maturity	Indicator
ification	Description	eign	Date	of Purchaser	Stock	eration	Par Value	Cost	Value	(Decrease)	Accretion	nized	13)	Value	Date	Disposal	Disposal	Disposal	DuringYear	Date	(a)
		0.g.i			010011		150.000			(Beereade)		111200	/	Value		Diopoodi			678		(~)
	US Treasury Note 2.000% 12/31/21		03/25/2019	Various							(60)	U	(60)	U		0	(1,762)	(1,762)	0/0	12/31/2021	I
0599999. S	Subtotal - Bonds - U.S. Governments					148,998	150,000	151,330	150,820	0	(60)	0	(60)	0	150,760	0	(1,762)	(1,762)	678	XXX	XXX
13063B-E5-6	CALIFORNIA ST GO Non Call 5.000% 09/01/22 _		02/20/2019	Goldman Sachs		323,449	290,000		329,595	0	(1,518)	0	(1,518)	0		0	(4,629)	(4,629)	6,888	.09/01/2022	1FE
		• • • • •														•					
1799999. 5	Subtotal - Bonds - U.S. States, Territor	ies ar	nd Possessi	ions		323,449	290,000	353, 182	329,595	0	(1,518)	0	(1,518)	0	328,077	0	(4,629)	(4,629)	6,888	XXX	XXX
31326L-G7-4	FHLMC Pool 2B5622 MBS 2.599% 09/01/46		03/01/2019	Pavdown		1,700		1,756	1,754	0	(54)	0	(54)	0	1,700	0	0	0			1
	FHLMC Pool 2B5623 MBS 2.544% 09/01/46		03/01/2019	Paydown		4,274	4,274	4,411		0	(133)	0	(133)	0		0	0	0	.25	.09/01/2046	1
	FHLMC Pool Q42594 MBS 3.000% 08/01/46		03/01/2019	- 1 ·		2,898	.2,898			0		0	(131)						13	.08/01/2046	1
				Paydown						0		0				0	0				·
31335A-YC-6	FHLMC Pool G60707 MBS 3.000% 09/01/46		03/01/2019	Paydown		2,978	2,978	3, 119	3, 114	L0	(136)	0	(136)	0	2,978	0	0	0	17	_09/01/2046	I
3138ER-AU-4	FNMA Pool AL9018 MBS 2.575% 09/01/46		03/01/2019	Paydown		2,994		3,092		0	(96)	0	(96)	0	2,994	0	0	0	15	09/01/2046	1
3138ER-FX-3	FNMA Pool AL9181 MBS 3.000% 10/01/46		03/01/2019	Paydown						0	(113)	0	(113)	0		0	0	0		. 10/01/2046	1
3138WF-TH-9	FNMA Pool AS5951 MBS 4.000% 10/01/45		03/01/2019	Paydown		2,357	2,357			0	(203)	0	(203)	0	2,357	0	0	0	16		1
	FNMA Pool BA3982 MBS 3.000% 02/01/46		03/01/2019							0		0	(38)						iU 4		1
				Paydown						0		0				0	0				·
3140F4-WG-7	FNMA Pool BC8746 MBS 4.000% 06/01/46		03/01/2019	Paydown		4,591	4,591	5,017	5,002	·0	(411)	·····0	(411)	0	4,591	0	0	0		.06/01/2046	1
3140F9-SP-1	FNMA Pool BD2325 MBS 3.500% 06/01/46		03/01/2019	Paydown		6,039		6,476	6,462	0	(423)	0	(423)	0		0	0	0	35	06/01/2046	1
	FNMA Pool BD7518 MBS 3.500% 09/01/46		03/01/2019	Pavdown		7,862				0	(542)	0	(542)	0		0		0	.67	_09/01/2046	1
	FNMA Pool BD7761 MBS 3.500% 09/01/46			Paydown			659			0	(46)	0	(46)	0		0	0	٥	4	.09/01/2046	1
				· ·						0		0		0			0		45		4
3140FF-TX-9	FNMA Pool BD7765 MBS 4.000% 08/01/46		03/01/2019	Paydown				4,279	4,267		(352)	0	(352)	0	3,915	0	0	0		08/01/2046	l
3140FG-E3-9	FNMA Pool BD8253 MBS 3.500% 09/01/46		03/01/2019	Paydown						0	(650)	0	(650)	0		0	0	0	/8		1
3140FG-EW-5	FNMA Pool BD8248 MBS 3.000% 09/01/46		03/01/2019	Paydown		710				0	(28)	0	(28)	0		0	0	0	4	.09/01/2046	1
	FNMA Pool CA0487 MBS 3.500% 10/01/47		03/01/2019	Paydown		1,646	1,646	1,647	1,647	0	(1)	0	(1)	0	1,646	0	0	0	9	. 10/01/2047	1
	VIRGINIA ST PUBL Rev Bond Non Call 5.000%																				
928172-02-4	08/01/21			Developer Conversion			.320.000			0	(1.322)	0	(1.322)	0		0	(3,814)	(3,814)	8.444	.08/01/2021	1FE
				Barclays Group Inc					, ,				, , ,			0	, , , ,		,		
3199999. 5	Subtotal - Bonds - U.S. Special Reven	ues				401,943	376,065	436,672	410,438	0	(4,679)	0	(4,679)	0	405,757	0	(3,814)	(3,814)	8,806	XXX	XXX
	ALLY MASTER OWNE AMOT 2017-1 A ABS 2.884%																				
02005A-FR-4	02/15/21		02/15/2019	Paydown						0	0	0	0	٥		٥	0	0		.02/15/2021	1FE
0200JA-I N-4				rayuowii						0	0	0	0	0		0	0	0			II L
	AmeriCredit Auto AMCAR 2016-1 B ABS 2.300%																				
03065V-AE-7	03/08/21		03/08/2019	Paydown						0	(33)	0	(33)	0		0	0	0		03/08/2021	1FE
	AmeriCredit Auto AMCAR 2018-2 A2A ABS																				
03066L-AB-4	2.860% 11/18/21		03/18/2019	Paydown			16,712			0	1	0	1	0		0	0	0	.104	.11/18/2021	1FF
	COMM MORTGAGE TR COMM 2016-COR1 A1 CMBS															••••••		••••••			
1050 01 11/ 1			00/01/00/0			10.010	10.010	10.015	10.010						10.010				10		151
12594M-AY-4	1.516% 04/10/21		03/01/2019	Paydown		10,316			10,313	0		0		0	10 , 316	0	0	0	19	04/10/2021	1FM
	CITIGROUP COMMER CGCMT 2017-C4 A1 CMBS																				
17326F-AA-5	2.121% 10/12/50		03/01/2019	Paydown		1,788		1,788	1,788	0	0	0	0	0	1,788	0	0	0		10/12/2050	1FM
	Drive Auto Recei DRIVE 2018-4 A2A ABS					,									,						
26209B-AB-5	2.780% 10/15/20		03/15/2019	Paudown						0		0		n		0	0	0	252	10/15/2020	1FF
ZUZU3D-MD-0				Paydown							·I		·			0	0				II G
	Ford Credit Auto FORDO 2017-A A3 ABS 1.670%			I																	
34531E-AD-8	06/15/21		03/15/2019	Paydown		8,466			8,466	0	0	0	0	0		0	0	0	23	06/15/2021	1FE
	FHLMC SCRT SCRT 2019-1 M55D RMBS 4.000%			1								1									
35563P-JK-6	07/25/58		03/25/2019	Paydown					0	0	(17)	0	(17)	n		0	n	n	2	.07/25/2058	1FE
											(17)		(17)			0			£		II 6
000541 45 0	GM Financial Aut GMALT 2016-2 A4 ABS 1.760%		00/00/0040	D 4		05,000	05,000	05 007	05 000		_	_		_	05 000	_		~		00 (00 (0000	455
36251L-AE-3	03/20/20		02/20/2019	Paydown						0		0	2	0		0	0	0	42	_03/20/2020	1FE
	GS MORTGAGE SECU GSMS 2016-GS3 A1 CMBS																				
36251P-AA-2	1.429% 10/10/49		03/01/2019	Paydown			3,950			0	1	0	1	0		0	0	0		10/10/2049	1FM
	Honda Auto Recei HAROT 2016-4 A3 ABS 1.210%																				
43814R-AC-0	12/18/20		03/18/2019	Paudown						0	0	0	0	n		0	0	0	.36		1FE
400 14h-AU-U				Fayuowii						0	0	0	0	0		0	0	0		12/ 10/ 2020	IFE
	KRAFT HEINZ FOOD Corp Note Call MW 4.000%											1									I
50077L-AS-5	06/15/23		03/25/2019	JP Morgan Chase						0		0		0		0	1,052	1,052		06/15/2023	2FE
	Mercedes-Benz Au MBALT 2016-B A4 ABS 1.520%			1																	
58768M-AD-3	06/15/22		02/15/2019	Paydown						0	n	٥	0	n		n	n	n	.188		1FE
	Mercedes-Benz Au MBALT 2017-A A2B ABS										0								100		
E07000 40 4			01/15/0010	Deudaura		0.050	0.050	0.050	0.050	-	_	· -			0.050	_	~	~	_	00/15/0010	100
58769D-AC-4	2.684% 08/15/19		01/15/2019	Paydown				3,252		0	0	0	·····0	0	3, 252	0	0	0		08/15/2019	IFE
	Mercedes-Benz Au MBALT 2017-A A3 ABS 1.790%		1	1								1									
58769D-AD-2	04/15/20		03/15/2019	Paydown						0	(4)	0	(4)	0			0	0		.04/15/2020	1FE
	Santander Drive SDART 2016-3 B ABS 1.890%			,																	
80284R-AE-9	06/15/21		03/15/2019	Paudown		.20,009	20,009	20,005		0	0	0	•	•		0	0	0	.63		1FE
00204N-AE-9	00/10/21		10/2018	1 ayuuwii		20,009		£0,000	£0,009	0		U	U	U		0	U	U		וטע	n L

SCHEDULE D - PART 4

Show All Long-Term Bonds and Stock Sold, Redeemed or Otherwise Disposed of During the Current Quarter

1	2	3	4	5	6	7	8	9	10			ok/Adjusted			16	17	18	19	20	21	22
										11	12	13	14	15							NAIC
																					Desig-
													Total	Total							nation
												Current	Change in	Foreign							and
												Year's	Book/	Exchange	Book/				Bond		Admini-
									Prior Year		Current	Other Than	Adjusted	Change in	Adjusted	Foreign			Interest/	Stated	strative
									Book/	Unrealized	Year's	Temporary	Carrying	Book	Carrying	Exchange			Stock	Con-	Symbol
CUSIP					Number of				Adjusted	Valuation	(Amor-	Impairment		/Adjusted	Value at	Gain		Total Gain	Dividends	tractual	/Market
Ident-		For-	Disposal	Name	Shares of	Consid-		Actual	Carrying	Increase/	tization)/	Recog-	(11 + 12 -	Carrying	Disposal	(Loss) on		(Loss) on	Received		Indicator
ification	Description	eign	Date	of Purchaser	Stock	eration	Par Value	Cost	Value	(Decrease)	Accretion	nized	13)	Value	Date	Disposal	Disposal	Disposal	DuringYear	Date	(a)
	TIME WARNER INC Corp Note MW 25BP 4.750%		03/27/2019	Call 103.9762		51.988	50,000	56,123	53,097	0	(1,109)	0	(1,109)	0	51,988	0		0	1 174	_03/29/2021	055
00/31/-AN-1	21ST CENTURY FOX Corp Note MW 3.000%			Call 103.9762							(1,109)	0	(1,109)	0		0		0	1,1/4		2FE
90131H-AR-6			.03/20/2019	Tax Free Exchange		.51,296				0	(77)	0		0		0	0	0		.09/15/2022	2FE
	World Omni Auto WOART 2017-B A2B ABS 2.584%	5					,				,										
98161T-AC-9			03/15/2019	Paydown		9,285	9,285			0	0	0	0	0		0	0	0		_02/16/2021	1FE
98163E-AB-2	World Omni Auto WOART 2018-C A2 ABS 2.800%		03/15/2019	Development						0	0	0	0	0		0		0	00	.01/18/2022	HEE
	Subtotal - Bonds - Industrial and Misce						5, 155 514, 188				(1,229)	0	(1,229)	0	517,413	0	1.052	1.052	3,705	XXX	XXX
	Fotal - Bonds - Part 4	ellalle	ous (onanni	aleu)			1	522,645	1,408,775	U	(1,229)	0	(7,486)	0	1,402,007	0		(9,153)	3,705	XXX	XXX
	Total - Bonds - Part 4					1,392,855 XXX	1,330,253 XXX	1,463,829 XXX	1,408,775 XXX	XXX	(7,486) XXX	XXX	(7,486) XXX	XXX	1,402,007 XXX	XXX	(9, 153) XXX	(9, 153) XXX	20,077 XXX	 XXX	XXX
	Total - Bonds - Part 5													~~~						 XXX	XXX
	Total - Borlds					1,392,855	1,330,253 XXX	1,463,829	1,408,775	0	(7,486)	0	(7,486)	0	1,402,007	0	(9,153)	(9,153)	20,077	 XXX	XXX
						XXX	XXX	U	0	U	0	0	0	U	0	U	U	U	U		
	Total - Preferred Stocks - Part 5					<u> </u>		XXX	XXX	XXX	XXX	XXX	XXX	XXX	XXX	XXX	XXX	XXX	XXX	XXX	XXX
	Total - Preferred Stocks					0	XXX	0	0	0	0	0	0	0	0	0	0	0	0	XXX	XXX
	Total - Common Stocks - Part 4					0	XXX	0	0	0	0	0	0	0	0	0	0	0	0	XXX	XXX
	Total - Common Stocks - Part 5					XXX	XXX	XXX	XXX	XXX	XXX	XXX	XXX	XXX	XXX	XXX	XXX	XXX	XXX	XXX	XXX
	Total - Common Stocks					0	XXX	0	0	0	0	0	0	0	0	0	0	0	0	XXX	XXX
	Total - Preferred and Common Stocks	6				0	XXX	0	0	0	0	0	0	0	0	0	0	0	0	XXX	XXX
9999999 -						1,392,855	XXX	1,463,829	1,408,775	0	(7,486)	0	(7,486)	0	1,402,007	0	(9, 153)	(9,153)	20,077	XXX	XXX
(a) For all (common stock bearing the NAIC mark	ket ind	dicator "U" p	rovide: the number o	f such issues		0														

Schedule DB - Part A - Section 1 - Options, Caps, Floors, Collars, Swaps and Forwards Open **NONE**

> Schedule DB - Part B - Section 1 - Futures Contracts Open **NONE**

Schedule DB - Part B - Section 1B - Brokers with whom cash deposits have been made **NONE**

Schedule DB - Part D - Section 1 - Counterparty Exposure for Derivative Instruments Open **NONE**

Schedule DB - Part D-Section 2 - Collateral for Derivative Instruments Open - Pledged By **NONE**

Schedule DB - Part D-Section 2 - Collateral for Derivative Instruments Open - Pledged To **NONE**

> Schedule DL - Part 1 - Reinvested Collateral Assets Owned **NONE**

> Schedule DL - Part 2 - Reinvested Collateral Assets Owned

NONE

SCHEDULE E - PART 1 - CASH

		Month	End Depository	Balances				
1	2	3	4	5		ance at End of Eac uring Current Quarte		9
			Amount of	Amount of	6	7	8	
		Data of	Interest Received	Interest Accrued at Current				
Depository	Code	Rate of Interest		Statement Date	First Month	Second Month	Third Month	*
JPMorgan Chase Bank New York, New York	0000	0.000	0	0				XXX
0199998. Deposits in 0 depositories that do not							,,	
exceed the allowable limit in any one depository (See			_	_	_		_	
instructions) - Open Depositories	XXX	XXX	0	0	0	0	0	XXX
0199999. Totals - Open Depositories	XXX	XXX	0	0	50,388	49,338	46,773	XXX
0299998. Deposits in 0 depositories that do not								
exceed the allowable limit in any one depository (See instructions) - Suspended Depositories	XXX	XXX	0	0	0	0	0	xxx
0299999. Totals - Suspended Depositories	XXX	XXX	0	0	0	0	0	XXX
0399999. Total Cash on Deposit	XXX	XXX	0	0	50.388	49,338	46,773	XXX
0499999. Cash in Company's Office	XXX	XXX	XXX	XXX	00,000	0		XXX
	7000	7001	7000	,,,,,	•			7000
0599999. Total - Cash	XXX	XXX	0	0	50,388	49,338	46,773	XXX

SCHEDULE E - PART 2 - CASH EQUIVALENTS

Show Investments Owned End of Current Quarter

4	2			5	6	7	0	0
1	2	3	4	5	0		8	3
						Book/Adjusted	Amount of Interest	Amount Received
CUSIP	Description	Code	Date Acquired	Rate of Interest	Maturity Date	Carrying Value	Due and Accrued	During Year
	- U.S. Government Bonds					0	0	0
	- All Other Government Bonds					0	0	0
	- U.S. States, Territories and Possessions Bonds					0	0	a
	- U.S. Political Subdivisions Bonds					0	0	0
3199999. Total	- U.S. Special Revenues Bonds					0	0	0
3899999. Total	- Industrial and Miscellaneous (Unaffiliated) Bonds					0	0	0
4899999. Total	- Hybrid Securities					0	0	0
5599999. Total	- Parent, Subsidiaries and Affiliates Bonds					0	0	C
6099999. Subto	otal - SVO Identified Funds					0	0	a
6599999. Subto	otal - Bank Loans					0	0	0
	- Issuer Obligations					0	0	0
	- Residential Mortgage-Backed Securities					0	0	1
	- Commercial Mortgage-Backed Securities					0	0	
	- Other Loan-Backed and Structured Securities					0	0	0
	- SVO Identified Funds					0	0	0
8299999. Total						0	0	
8399999. Total						0	0	0
	First American Treasury Obligations Fund Z						0	
	FITST Aller Laar Treasury Ourga Tolls Fund 2 Goldman Sachs Financial Square Federal Fund			0.000				2,039
	Gordinar dati reasury bilig Minkt		03/01/2019	0.000		2,047,463	0	
	Norgan Stanley Institutional Liquidity Fund Treasury Port						0	3,969
	Invesce AIN STIT TREASURY MIF						0	4,788
94975H-29-6	Wells Fargo Treasury Plus MMKT Fund - Inst		03/15/2019	0.000		1.327.805	0	2.002
	otal - Exempt Money Market Mutual Funds - as Identified by the SVO					6.835.541	0	27,116
147539-67-0	DEUTSCHE INV MGT CASH ACCT GOV/AGENCY DWS-IST		03/01/2019	0.000		2,835,862	Ö	
25160K-20-7	DEUTSCHE GOV MMKT Gov Series Ins Shares			0.000			0	
26200X-20-9	Dreyfus Inst Pred Govt MMF-Hamilton						0	
31846V-56-7	First American Government Obligations Fund Z			0.000		2,079,478	0	3,683
38141W-27-3	Goldman Sachs Government Fund		03/01/2019	0.000		2,533,842	0	
40428X-10-7	HSBC HSBC US GOVT MIKT-1			0.000		2,692,438	0	
665278-70-1	Northern Inst Govt Select Port			0.000			0	
94975P-40-5	Wells Fargo Government MMKT Fund-Inst Cls			0.000			0	
8699999. Subto	otal - All Other Money Market Mutual Funds					17,752,679	0	83,415
								1
8899999 - Tota	I Cash Equivalents					24.588.220	0	110,531
						2.,000,220	•	110,00