Sarix Enhanced 4 and 4P Series Dome Camera

2 MP 4 MP 6 MP 8 MP

The Sarix Enhanced 4 Series camera line, consisting of the 4 and 4P Series dome cameras, introduces new analytic capabilities and sets an even higher standard for security by simultaneously running multiple analytics. Extract more information and in greater detail to optimize threat detection and response efficiency.



Features



Protect More Things at Once

Leverage Pelco Smart Analytics, powered by Motorola Solutions, to detect human and vehicle events. Enhance capabilities further with advanced features such as crowd thresholds, basic feature identification, vehicle type differentiation, privacy masking¹, person crawling and audio analytics.²

Secured From the Inside Out



The Sarix Enhanced 4 Series camera ensures high data-security with onboarded TPM, Secure Boot, and FIPs-140-2 level 3 compliance. Manufactured in North America, NDAA and TAA-compliant, it's an ideal choice for security-focused businesses and organizations.

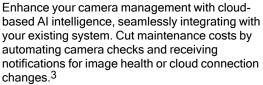
Enhanced Clarity and Coverage



Capture crucial details and provide valuable evidence with clearer, sharper footage. Record up to 60 frames per second for fast-moving objects. Ensure optimal security day and night with wider dynamic range, split IR dome and IR Illumination options.

- ¹ Privacy masking to be available post-launch via a firmware upgrade.
- ² Crowd Threshold, Vehicle Subclasses and Facet Metadata capabilities will be dependent on VMS and configuration availability. Audio Analytics is not available on the 4P Series camera.





Resilient in Every Condition



Save on maintenance and operational costs with the camera's durability. Handle even more extreme weather conditions with wider operating temperature ranges and IP66, 67, 68 and IK10/11 ratings.⁴

Increased Compatibility with Pelco Connect



Easily integrate Sarix Enhanced 4 with any thirdparty VMS using ONVIF S, G, T, and M conformance. Genetec and Milestone users have the ability to unlock analytics to their full potential with the introduction of Pelco Connect. This powerful addon provides access to a range of advanced functionalities.

- ³ Elevate connectivity to be available post-launch via a firmware upgrade.
- ⁴ Environmental ratings may vary.





Specifications

Image Performance		2.0 MP	4.0 MP	6.0 MP	8.0 MP (4K Ultra HD)	
Image Sensor		1/2.8" progressive scan CMOS	1/1.8" progressive scan CMOS			
	Primary	(16:9) 1920 x 1080	(16:9) 2688 x 1520, 2560 x 1440, 1920 x 1080 (4:3) 1984 x 1488	(16:9) 3328 x 1872, 3200 x 1800, 2688 x 1520, 2560 x 1440, 1920 x 1080 (4:3) 2880 x 2160, 2304 x 1728, 2048 x 1536	(16:9) 3840 x 2160, 3328 x 1872, 3200 x 1800, 3072 x 1728 (4:3) 2880 x 2160, 2560 x 1920	
Max Resolution (H x V) and Aspect Ratio	Secondary	(16:9) 1920 x 1080*, 1280 x 720, 768 x 432, 640 x 360, 512 x 288	(16:9) 2688 x 1520*, 1920 x 1080, 1280 x 720, 768 x 432, 640 x 360, 512 x 288 (4:3) 1984 x 1488*, 1920 x 1440, 1600 x 1200, 1280 x 960, 768 x 576, 640 x 480, 512 x 384, 384 x 288;	(16:9) 3328 x 1872*, 1920 x 1080, 1280 x 720, 768 x 432, 640 x 360, 512 x 288 (4:3) 2880 x 2160*, 1920 x 1440, 1600 x 1200, 1280 x 960, 768 x 576, 640 x 480, 512 x 384, 384 x 288	(16:9) 3840 x 2160*, 2560 x 1440, 1920 x 1080, 1280 x 720, 768 x 432, 640 x 360, 512 x 288 (4:3) 2880 x 2160*, 2560 x 1920, 2304 x 1728, 1920 x 1440, 1600 x 1200, 1280 x 960, 768 x 576, 640 x 480, 512 x 384	
	Tertiary	(16:9) 1280 x 720, 768 x 432, 640 x 360, 512 x 288, 384 x 216	(16:9) 1280 x 720, 768 x 432, 640 x 360, 512 x 288, 384 x 216 (4:3) 1280 x 960, 800 x 600, 640 x 480, 512 x 384, 368 x 264	(16:9) 1280 x 720, 768 x 432, 640 x 360, 512 x 288, 384 x 216 (4:3) 1280 x 960, 768 x 576, 640 x 480, 512 x 384, 384 x 288, 368 x 264	(16:9) 1920 x 1080 1280 x 720, 768 x 432, 640 x 360, 512 x 288, 384 x 216 (4:3) 1920 x 1440, 1600 x 1200, 1280 x 960, 800 x 600, 640 x 480, 512 x 384, 384 x 288, 368 x 264	
	WDR Off	Up to 83 dB				
Dynamic Range	WDR On (IEC 62676)	Up to 126 dB (dual exposure, 30 fps) Up to 144 dB (triple exposure, 20 fps or less)	Up to 106dB (dual exposure, 30 fps) Up to 136dB (triple exposure, 20 fps or less)	Up to 130dB (dual exposur	e, 30 fps)	
	WDR On	Up to 130 dB (dual exposure, 30 fps) Up to 150 dB (triple exposure, 20 fps or less)	Up to 120dB (dual exposure, 30 fps) Up to 144dB (triple exposure, 20 fps or less)	Up to 144 dB (dual exposu	re, 20 fps or less)	
Max Image Rate		(50 Hz/60 Hz): 50 fps/6 Mode ¹ , otherwise 25 f	60 fps in High Frame Rate ps/30 fps	(50 Hz/60 Hz): 25 fps/30 fp	S	
Bandwidth Management		Pelco Smart Compres	ession technology; Idle scene mode			

 Bandwidth Management
 Pelco Smart Compression technology; Idle scene mode

 *Only available at half frame rate of the primary stream.
 1

 1 Max Frame Rate of 60 fps is only achievable with High Frame Rate mode enabled. High Frame Rate mode will disable analytics.

Lens and IR Illumination		2.8 - 12 mm	4.4 - 9.3 mm	10.9 - 29 mm
IR Illumination Max Distance ² (high power 850 nm LEDs)		50 m (164 ft) full tele 25 m (82 ft) full wide	50 m (164 ft) full tele 25 m (82 ft) full wide	70 m (230 ft) full tele 40 m (131 ft) full wide
	2 MP	With IR: 0 lux in monochrome mode Without IR: 0.003 lux in monochrome mode; 0.01 lux in color mode	N/A	With IR: 0 lux in monochrome mode Without IR: 0.004 lux in monochrome mode; 0.01 lux in color mode
Minimum Illumination	4 MP	N/A	With IR: 0 lux in monochrome mode Without IR: 0.003 lux in monochrome mode; 0.008 lux in color mode	With IR: 0 lux in monochrome mode Without IR: 0.004 lux in monochrome mode; 0.01 lux in color mode
	6 MP & 8 MP	N/A	With IR: 0 lux in monochrome mode Without IR: 0.006 lux in monochrome mode; 0.02 lux in color mode	With IR: 0 lux in monochrome mode Without IR: 0.008 lux in monochrome mode; 0.03 lux in color mode

Lens and IR Illumination		2.8 - 12 mm	4.4 - 9.3 mm	10.9 - 29 mm
Horizontal Angle of View Based on Aspect Ratio	2 MP	(16:9) 27° - 119°	N/A	(16:9) 11° - 30°
	4 MP	N/A	(16:9) 47° - 111° (4:3) 35° - 78°	(16:9) 15° - 42° (4:3) 11° - 31°
	6 MP & 8MP	N/A	(16:9) 47° - 109° (4:3) 35° - 78°	(16:9) 15° - 42° (4:3) 11° - 31°
Vertical Angle of	2 MP	(16:9) 15° - 64°	N/A	(16:9) 6° - 16.5°
View Based on Aspect Ratio	4 MP & 6 MP & 8 MP	N/A	(16:9) 26° - 57° (4:3) 26° - 57°	(16:9) 9° - 23° (4:3) 9° - 23°
Max Aperture		F1.4	F1.3	F1.7
Control		Remote Zoom and Focus, Autofocus, IR Cut Filter		

² IR illumination power may be reduced at higher operating temperatures.

Image Control		
Image Compression Method	H.264, H.265, Motion JPEG, Pelco Smart Compression	
Streaming	Multi-stream H.264, Multi-stream H.265, Motion JPEG	
Motion Detection	Pixel motion: Selectable sensitivity and threshold. Classified object detection	
Camera Tamper Detection	Yes	
Electronic Shutter Control	Automatic, Manual (1/7.5 to 1/15000 sec)	
Iris Control	Automatic, Open, Closed	
Day/Night Control	Automatic, Manual, External	
Flicker Control	60 Hz, 50 Hz	
White Balance	Automatic, Manual	
Backlight Compensation	Adjustable	
Image Rotation	0°, 90°, 180°, 270° including Corridor Mode	
Privacy Zones	Up to 64 zones	

Network	
Network	100BASE-TX for SRXE4, 1000BASE-T for SRXE4P
Cabling	CAT5e
Connector	RJ-45
ONVIF	ONVIF® compliance Profile S, Profile T, Profile M and Profile G (www.onvif.org)
Security	Password protection, HTTPS encryption, digest authentication, WS authentication, user access log, 802.1x port based authentication, FIPS 140-2 L1 (with optional camera license), onboard FIPS 140-2 L3 certified TPM, Secure Boot
Protocols	IPv6, IPv4, HTTP, HTTPS, SOAP, DNS, NTP, RTSP, RTCP, RTP, TCP, UDP, IGMP, ICMP, DHCP, Zeroconf, ARP, HSTS
Streaming Protocols	RTP/UDP, RTP/UDP multicast, RTP/RTSP/TCP, RTP/RTSP/HTTP/TCP, RTP/RTSP/HTTPS/TCP, HTTP
Device Management Protocols	SNMP v2c, SNMP v3

Peripherals	
USB Port	USB 2.0
Onboard Storage ³	Two microSD/microSDHC/microSDXC slots - video speed class card required. Class V10 or better recommended.
3 Tested maximum capacity is 1TB	•

³ Tested maximum capacity is 1TB.

Auxiliary I/O	
Audio Compression Method	G.711 PCM 8 kHz, Opus
Audio Input/Output	Line level input and output
External I/O Terminals	1 x Relay In, 1 x Relay Out, 1 x 12 VDC out at 50 mA
Microphone	Built-in microphone for audio analytics, for certain variants, with physical disable switch

Mechanical		Surface Mount	In-Ceiling mount	Pendant Mount
Dimensions (Dx	H)	182 mm x 132 mm; 7.16" x 5.19"	219 mm x 198 mm; 8.62" x 7.79"	182 mm x 203 mm; 7.16" x 7.99"
Accessory Only	Dimensions (DxH)	N/A	219 mm x 115 mm; 8.62" x 4.52"	155 mm x 78 mm; 6.10" x 3.07"
W/aight	Indoor Dome	1.28 kg; 2.82 lbs	1.83 kg; 4.03 lbs	1.61 kg; 3.55 lbs
Weight	Outdoor Dome	1.62 kg; 3.57 lbs	1.99 kg; 4.38 lbs	1.95 kg; 4.30 lbs
Dome Bubble		Polycarbonate	Polycarbonate	Polycarbonate
Body		Polycarbonate and aluminum	Polycarbonate and aluminum	Polycarbonate and aluminum
Housing		Surface mount	Recessed mount	Pendant mount
Finish	Indoor Dome	Plastic injection mold grey (Pantone 427C)	Plastic injection mold grey (Pantone 427C) & Powdercoat black	Powdercoat grey & plastic injection mold grey (Pantone 427C)
FILISI	Outdoor Dome	Powdercoat grey (Pantone 427C)	Plastic injection mold grey (Pantone 427C) & Powdercoat black	Powdercoat grey (Pantone 427C)
Adjustment Range		Pan 360°, Azimuth 349°, Tilt 92°	•	•

Electrical			
Power Consumpti	on	25W (18W with no IR or IR disabled)	
Power Source	PoE	IEEE 802.3af Class 3	
Fower Source	PoE+	IEEE 802.3at Class 4	
IR Illumination	PoE	IR illuminator will turn off if the temperature is $65^{\circ}C$ (149°F) or higher. The illuminator will operate at 50% power and 25% power if below -25°C (-13°F)	
Behavior	PoE+	IR illuminator will turn off if the temperature is $65^{\circ}C$ (149°F) or higher. The illuminator will operate at 50% power if the temperature is between $55^{\circ}C$ (131°F) and $65^{\circ}C$ (149°F) and 50% power if below -25°C (-13°F)	
External Power		12-24 VDC +/-10%	
RTC Backup Battery		3V manganese lithium	
Memory		4GB RAM, 4GB Flash	
Redundant Power		Seamless failover between PoE and Aux and back without interrupt in camera operation (for SRXE4P only)	

Environmental		Indoor Dome	Outdoor Dome	
Operating Temperature	PoE	-10°C to +55°C (-14°F to 131°F)	-30°C to +65°C (-22°F to 149°F) with IEEE 802.3af Class 3 (13W PoE)	
	With External Power or PoE+	-10°C to +55°C (-14°F to 131°F)	-50°C to +65°C (-58°F to 149°F) with external power or IEEE 802.3at Class 4 (25.5W PoE+)	
Startup Temperature	PoE	-10°C to +55°C (-14°F to 131°F)	-30°C to +65°C (-22°F to 149°F) with IEEE 802.3af Class 3 (13W PoE)	
	With External Power or PoE+	-10°C to +55°C (-14°F to 131°F)	-40°C to +65°C (-40°F to 149°F) with external power or IEEE 802.3at Class 4 (25.5W PoE+)	
Absolute Maximum	Temperature	74 °C (165 °F) per NEMA TS2 (Temp.) para 2.2.7.2 - 2.2.7.7		
Storage Temperature		-10°C to +70°C (14°F to 158°F)		
Humidity		0 - 95% non-condensing		
Certifications				

Certifications/Approvals	UL, cUL, CE, ROHS, RCM, UKCA, NOM, KC, BIS

Certifications			
Safety Standards		UL 62368-1, CSA 62368-1, IEC/EN 62368-1, IEC 62471, UL 2043 Plenum (in-ceiling only)	
Environmental	Indoor Dome	IEC 60529 IP54, IEC/EN 62262 IK11 (IK10 Surface Mount w/IR)	
Standards/Ratings Outdoor Dome		IEC 60529 IP66, IP67, IP68 (2m depth for 2 hours), IPX9K, NEMA 4X, IEC 60068-2 Shock & Vibration, NEMA TS2 Sec 2.2.7-2.2.9, IK11	
Electromagnetic Emissions Standards		FCC Part 15 Subpart B Class B, ICES-003 Class B, EN 55032 Class B, EN 61000-6-3, EN 61000-3-2, EN 61000-3-3, EN 50121-4, EN 50130-4	
Electromagnetic Immunity Standards		EN 55035, EN 61000-6-1, EN 50121-4, EN 50130-4	
Warranty		Limited 5 Year Warranty ¹	

¹ For more information on the warranty, see <u>Product Warranty Terms</u>.

Analytics Specifications

Supported Analytics Events							
Objects in Area	The event is triggered when the selected object type moves into the region of interest.						
Object Loitering	ering The event is triggered when the selected object type moves into the region of interest and then stays for an extender amount of time.						
Objects Crossing Beam The event is triggered when the specified number of objects have crossed the directional beam that is configure camera's field of view. The beam can be unidirectional or bidirectional.							
Object Appears or Enters Area	or Enters The event is triggered by each object that enters the region of interest. This event can be used to count objects.						
Object Not Present in Area	The event is triggered when no objects are present in the region of interest.						
Objects Enter Area	The event is triggered when the specified number of objects have entered the region of interest.						
Objects Leave Area	The event is triggered when the specified number of objects have left the region of interest.						
Object Stops in Area The event is triggered when an object moves into a region of interest and then stops moving for the specified th time.							
Direction Violated	The event is triggered when an object moves in the prohibited direction of travel.						
Smart Motion Rule	Events are sent for person (including crawling) and vehicle present, against default unchangeable parameters						
Tamper Detection	The event is triggered when the scene unexpectedly changes.						
Crowd Size	This event is triggered when the number of people is exceeded over a configurable duration.						
Unusual Crowd Growth	This event is triggered when a crowd size grows unexpectedly.						
Unusual Crowd Size	This event is triggered when an unusual crowd size is detected.						

Analytics capabilities, including detection range, may vary by camera line. Please consult the Pelco Smart Analytics Design Guide for details specific to the Sarix Enhanced 4 Series.

	Supported Classified Object Types						
Object Types in Outdoor Vehicle, sub-types: Car, Truck, Bicycle, Motorcycle, Bus Mode Person							
	Object Types in Indoor Mode	Person					

Supported Audio Analyt	Supported Audio Analytics Events					
Gunshot ¹	Up to 100 meters					
Scream	Up to 15 meters					
Glass Break	Up to 15 meters					
Car Alarm	Up to 30 meters					
Smoke Alarm	Up to 15 meters					
Dog Bark	Up to 15 meters					
Loud Noise	Up to 40 meters					
Ultrasonic Panic Alarm ²	Up to 40 meters					

¹ Optional add-on license required.

² The detection range is influenced by the quality and power of the device used to create the panic alarm.

Pelco Elevate Supported Features					
Image Health	Detects incremental changes in the cameras view, such as position shifts or obstructions. Notifies users through ONVIF conformant events and summarized email reports.				

VideoXpert Supported Features					
3.22 Support for video analytic events without vehicle sub-classes.					
3.23 or higher Support for crowd detection, audio analytics and video analytic events with vehicle sub-classes.					

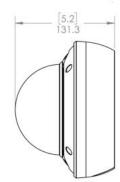
Pelco Connect Supported Features					
Genetec	Support for Pelco Forensic Search and Analytics Configuration with the Genetec plugin.				
Milestone Support for Pelco Forensic Search and Analytics Configuration with the Milestone plugin.					

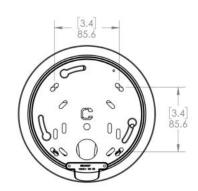
Outline Dimensions

Dome Camera with Surface Mount

(SRXE4 Dome camera + provided surface mount)

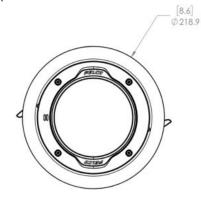


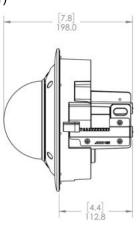


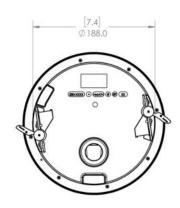


[X.X]	INCHES
Х	MM

Dome Camera with In-Ceilining Mount (SRXE4 Dome camera + CLADP-1001)

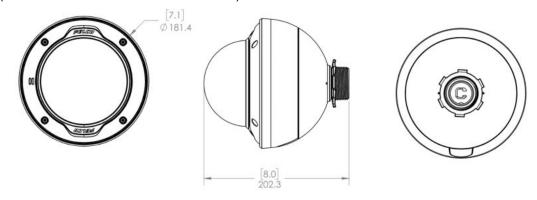




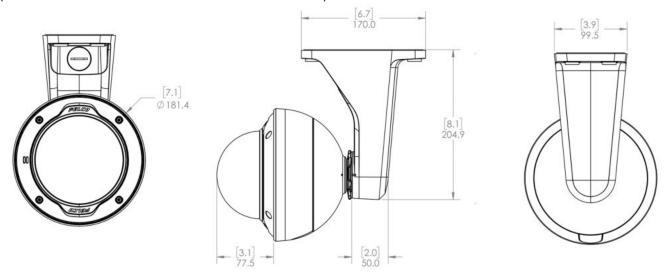


Dome Camera WITH NPT Adapter

(SRXE4 Dome camera + SRXE4-PM-1E)



Dome Camera WITH NPT Adapter and Pendant wall mount (SRXE4 Dome camera + SRXE4-PM-1E + WLMT-1021)



Ordering Information

Mounting Scenario	Ordering information
PENDANT WALL MOUNT	Order one of: Indoor or outdoor surface mount camera SRXE4-PM-1E WLMT-1021 Optional: PLMT-1001 (Pole mount adapter) CRNMT-1001 (Corner mount adapter)
PENDANT NPT MOUNT	Order one of: Indoor or outdoor surface mount camera SRXE4-PM-1E
SURFACE MOUNT	Order one of: Indoor or outdoor surface mount camera Optional: DMSLD-1001 (weathershield)
IN-CEILING MOUNT	Order one of: Indoor or outdoor in-ceiling mount camera CLADP-1001 Optional: CLPNL-1011 (metal ceiling panel)

Outdoor Dome Camera

(SRXE4)

	MP	WDR	SureVision Technology	Lens	IR	Analytics	Smart Compression	Microphone	Seamless Failover
SRXE4-2V12- EMD-1	2.0	√	~	2.8 - 12 mm		\checkmark	\checkmark	\checkmark	
SRXE4-2V29- EMD-1	2.0	~	~	10.9 - 29 mm		\checkmark	\checkmark	\checkmark	
SRXE4-2V12- EMD-IR1	2.0	~	~	2.8 - 12 mm	\checkmark	\checkmark	\checkmark	\checkmark	
SRXE4-2V29- EMD-IR1	2.0	~	\checkmark	10.9 - 29 mm	\checkmark	\checkmark	\checkmark	\checkmark	
SRXE4-4V9-EMD- 1	4.0	~	√	4.4 - 9.3 mm		\checkmark	\checkmark	\checkmark	
SRXE4-4V29- EMD-1	4.0	~	√	10.9 - 29 mm		\checkmark	\checkmark	\checkmark	
SRXE4-4V9-EMD- IR1	4.0	~	√	4.4 - 9.3 mm	\checkmark	\checkmark	\checkmark	\checkmark	
SRXE4-4V29- EMD-IR1	4.0	\checkmark	√	10.9 - 29 mm	\checkmark	\checkmark	\checkmark	\checkmark	
SRXE4-6V9-EMD- 1	6.0	~	√	4.4 - 9.3 mm		\checkmark	\checkmark	\checkmark	
SRXE4-6V29- EMD-1	6.0	~	√	10.9 - 29 mm		\checkmark	\checkmark	\checkmark	
SRXE4-6V9-EMD- IR1	6.0	~	~	4.4 - 9.3 mm	\checkmark	\checkmark	\checkmark	\checkmark	
SRXE4-6V29- EMD-IR1	6.0	~	√	10.9 - 29 mm	\checkmark	\checkmark	\checkmark	\checkmark	
SRXE4-8V9-EMD- 1	8.0	~	√	4.4 - 9.3 mm		\checkmark	\checkmark	\checkmark	
SRXE4-8V29- EMD-1	8.0	~	√	10.9 - 29 mm		\checkmark	\checkmark	\checkmark	
SRXE4-8V9-EMD- IR1	8.0	\checkmark	√	4.4 - 9.3 mm	\checkmark	\checkmark	\checkmark	\checkmark	
SRXE4-8V29- EMD-IR1	8.0	\checkmark	\checkmark	10.9 - 29 mm	\checkmark	\checkmark	\checkmark	\checkmark	

(SRXE4P)

	MP	WDR	SureVision Technology	Lens	IR	Analytics	Smart Compression	Microphone	Seamless Failover
SRXE4P-4V9- EMD-IR1	4.0	\checkmark	\checkmark	4.4 - 9.3 mm	\checkmark	\checkmark	\checkmark		\checkmark
SRXE4P-4V29- EMD-IR1	4.0	~	\checkmark	10.9 - 29 mm	\checkmark	\checkmark	\checkmark		\checkmark
SRXE4P-8V9- EMD-IR1	8.0	~	\checkmark	4.4 - 9.3 mm	\checkmark	\checkmark	\checkmark		~
SRXE4P-8V29- EMD-IR1	8.0	~	\checkmark	10.9 - 29 mm	\checkmark	~	\checkmark		\checkmark

Indoor Dome Camera

(SRXE4)

	MP	WDR	SureVision Technology	Lens	IR	Analytics	Smart Compression	Microphone	Seamless Failover
SRXE4-2V12- IMD-1	2.0	\checkmark	~	2.8 - 12 mm		\checkmark	\checkmark	\checkmark	
SRXE4-2V29- IMD-1	2.0	\checkmark	~	10.9 - 29 mm		\checkmark	\checkmark	\checkmark	
SRXE4-2V12- IMD-IR1	2.0	\checkmark	~	2.8 - 12 mm	\checkmark	\checkmark	\checkmark	\checkmark	
SRXE4-2V29- IMD-IR1	2.0	~	√	10.9 - 29 mm	\checkmark	\checkmark	\checkmark	\checkmark	
SRXE4-4V9-IMD- 1	4.0	\checkmark	~	4.4 - 9.3 mm		\checkmark	\checkmark	\checkmark	
SRXE4-4V29- IMD-1	4.0	\checkmark	~	10.9 - 29 mm		\checkmark	\checkmark	\checkmark	
SRXE4-4V9-IMD- IR1	4.0	\checkmark	~	4.4 - 9.3 mm	\checkmark	\checkmark	\checkmark	\checkmark	
SRXE4-4V29- IMD-IR1	4.0	~	\checkmark	10.9 - 29 mm	\checkmark	\checkmark	\checkmark	\checkmark	
SRXE4-6V9-IMD- 1	6.0	\checkmark	~	4.4 - 9.3 mm		\checkmark	\checkmark	\checkmark	
SRXE4-6V29- IMD-1	6.0	\checkmark	\checkmark	10.9 - 29 mm		\checkmark	\checkmark	\checkmark	
SRXE4-6V9-IMD- IR1	6.0	~	√	4.4 - 9.3 mm	\checkmark	\checkmark	\checkmark	\checkmark	
SRXE4-6V29- IMD-IR1	6.0	\checkmark	√	10.9 - 29 mm	\checkmark	\checkmark	\checkmark	\checkmark	
SRXE4-8V9-IMD- 1	8.0	\checkmark	~	4.4 - 9.3 mm		\checkmark	\checkmark	\checkmark	
SRXE4-8V29- IMD-1	8.0	\checkmark	~	10.9 - 29 mm		\checkmark	\checkmark	\checkmark	
SRXE4-8V9-IMD- IR1	8.0	~	√	4.4 - 9.3 mm	\checkmark	\checkmark	√	\checkmark	
SRXE4-8V29- IMD-IR1	8.0	\checkmark	\checkmark	10.9 - 29 mm	\checkmark	\checkmark	\checkmark	\checkmark	

Dome Camera Accessories

SRXE4-PM-1E	Pendant NPT adapter					
WLMT-1021	Pendant wall arm, 1.5" NPT female, 20 cm (7.8") long					
CLADP-1001	In-Ceiling adapter					
CLPNL-1011	Metal ceiling panel for suspended ceiling installations					
DMSLD-1001	Weathershield for dome cameras					
DMBBL-1001	Replacement clear dome bubble					
DMBBL-1011	Replacement IR dome bubble					
DMSBL-1001	Optional smoked dome bubble, not compatible with the IR cameras					
CBLKIT-1011	USB adapter cable, for use with USB-AC56 Wifi install kit					
USB-AC56-NA-MSI	USB Wifi adapter install kit (North America)					
USB-AC56-EU-MSI	USB Wifi adapter install kit (Europe)					
GROM-1001	Camera sealing grommet, pack of 10					
GROM-1011	Pipe sealing grommet, pack of 10					
PLMT-1001	Pole mount adapter					
CRNMT-1001	Corner mount adapter					
CAM-FIPS	Camera license to enable FIPS cryptographic module.					

Support

Learn more and find additional documentation at <u>pelco.com</u> or email <u>support@pelco.com</u> for specific product support.





Jan 2024 | | Rev 2

© 2024, Motorola Solutions, Inc. All rights reserved. MOTOROLA, MOTO, MOTOROLA SOLUTIONS, and the Stylized M Logo are trademarks or registered trademarks of Motorola Trademark Holdings, LLC and are used under license. Pelco, the Pelco logo, and other trademarks associated with Pelco products referred to in this publication are trademarks of Pelco, Inc. or its affiliates. All other product names and services are the property of their respective companies. Product specifications and availability are subject to change without notice.