

Finding Your SaaS Service Usage

F57210-02 May, 2023 Copyright © 2023, Oracle and/or its affiliates

Table of Contents

How to find your SaaS service usage	3
How to get help with the SaaS Service Usage Metrics Report	3
How to read the SaaS Service Usage Metrics Report	3
Hosted Named User – Usage	4
Hosted Named User – Unexpected Usage	5
Detailed Usage	6
Records – Usage	7
Records – Unexpected Usage	8
Hosted Environment - Usage	9



How to find your SaaS service usage

Your usage data is included in the SaaS Service Usage Metrics Report, which shows you what you bought, how much you've used in the last three months.

You can download the report from the Oracle Cloud Applications Console Documents page.

- 1. Sign in to the **My Services** portal.
- 2. Click a service tile.
- 3. Click the **Documents** tab.
- 4. For usage PDFs related to Fusion Applications click the **For Service Instances** tab. For any other usage type see step 5.
- 5. From the **Document Type** menu, select **USAGE_METRICS**.
- 6. The most recent usage report displays at the top of the list.



7. Scroll to the right and click **Download** to get the PDF.

How to get help with the SaaS Service Usage Metrics Report

Please contact <u>SaaS-Subscription-Support_ww@oracle.com</u> if you have any questions about the data shown in the report.

How to read the SaaS Service Usage Metrics Report

The report provides a snapshot of your current usage compared to your contractual entitlement. It also describes some best practices when managing your subscriptions.

Usage metrics are organized into tables for four licensing metrics:

- Hosted Named User
- Hosted Employee
- Records
- Hosted Environment

For each licensing metric, the tables show how you're using:

- What you've purchased
- What you haven't purchased your unexpected usage

Here's what's included in each table.

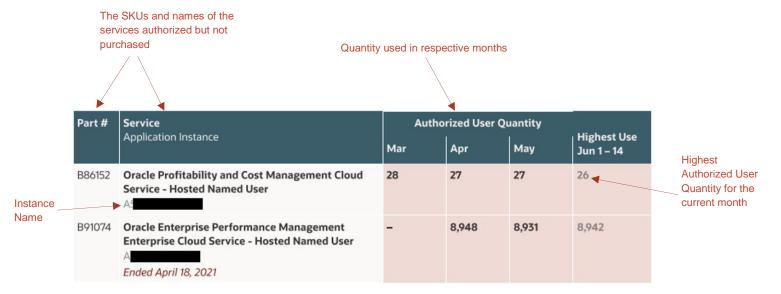
Hosted Named User - Usage

The Hosted Named Users – Usage table shows the number of users who can access each subscribed service compared to the quantity purchased.



Hosted Named User - Unexpected Usage

The Hosted Named User – Unexpected Usage table shows the number of Hosted Named Users authorized to access each of the listed services, even though there are no associated active subscriptions.

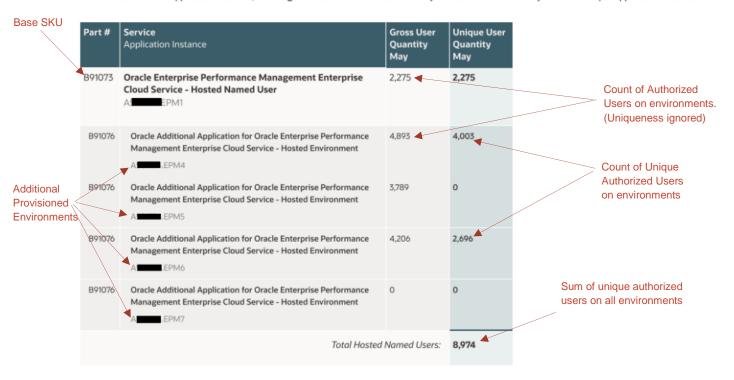


Detailed Usage

The Detailed Usage table shows detailed explanation for the usage against Hosted Named Users, which may exist in multiple environments but are only counted once. (Base SKU)

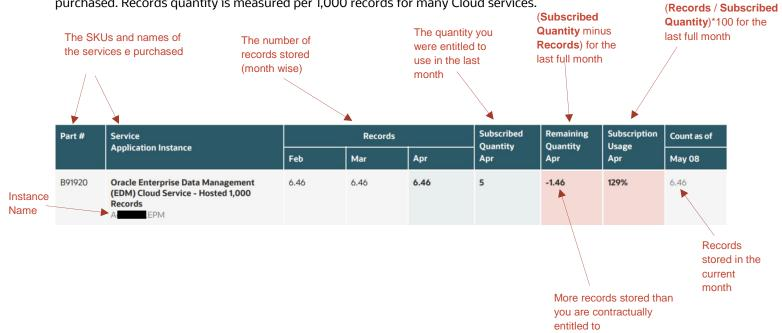
Detailed Usage

This service (B91073 Oracle Enterprise Performance Management Enterprise Cloud Service - Hosted Named User) is measured by the quantity of Hosted Named Users. Hosted Named Users may exist on multiple environments but are only counted once. These additional Hosted Environments are created by Part Number B91076. The count of unique Hosted Named Users among the environments is totaled together as the measurement for the main, parent Part Number B91073. Gross User Quantity is the count of Hosted Named Users on that Application Instance, ignoring uniqueness. Unique User Quantity is the count of unique Hosted Named Users on that Application Instance, ensuring that Hosted Named Users are only counted once even if they exist on multiple Application Instances.



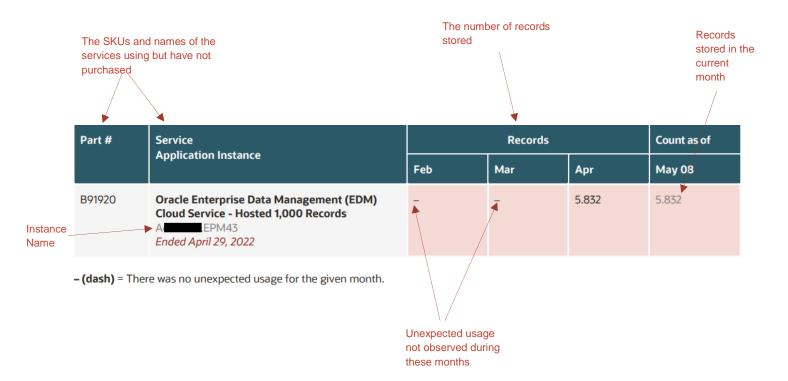
Records - Usage

The Records Usage table shows the monthly quantity of records stored for services compared to the quantity purchased. Records quantity is measured per 1,000 records for many Cloud services.



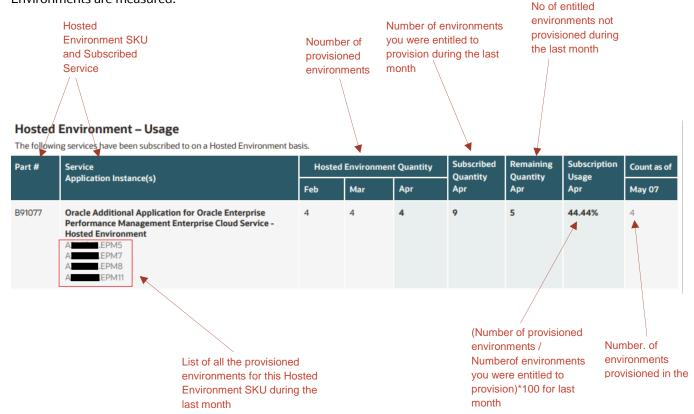
Records - Unexpected Usage

The Records Unexpected Usage table shows the monthly aggregate quantity of the relevant record type for each Cloud Service, even though there are no associated active subscriptions. Records quantity is measured per 1,000 records for many Cloud services.



Hosted Environment - Usage

This table shows the count of Hosted Environments. See the Fusion Service Descriptions for details about how Hosted Environments are measured.



References

Metric Descriptions for Oracle Fusion Offerings:

https://docs.oracle.com/en/cloud/saas/j4s/famet/metric-descriptions-fusion-offerings.pdf

