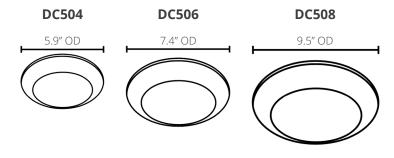
LED Disk Lights

4", 6", and 8" LED Disk Lights





Easy & cost effective solutions to replacing recessed can lights!

the box.

DC888 - Retrofit Kit

Retrofit Kit includes:

- LED Disk Light (1)Mounting Bracket (1)Springs Mounting Clip (2)
- Quick Connector (1)Mounting Screws (2)
- E26 Lamp Holder Adapter (1)
- · Wire Nuts (3)
- Power Connector (1)
- Gasket (1)
- · Instructions Sheet (1)

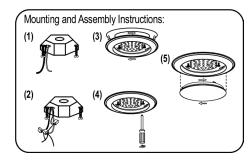




pplications

LED flush mounts add class to any decor. Low profile design ideally suited for showers, lobbies, corridors, conference rooms, common spaces, kitchenettes, and interiors in commercial, hospitality, retail, and residential environments.

Specific	ation Features
UL or ETL Listing	Wet Locations
Certifications	ETL
Housing	Stamped Steel
Lens/Diffuser	Opal Acrylic - Twist On/Off
Voltage	AC 110-120v / Driverless Model
Wattage	8w, 10w, 15w, 16w, 30w, 32w
Lumens	570, 800, 1050, 2200
CRI	90
Kelvin	30K, 40K
Operating Temp.	(-20° to -40°C) (25°C Nominal)
Surge Protection	1 kv
Warranty	5 year normal operation
Mounting	Ceiling, includes all necessary hardware. Mounts to most 4" x 4" J boxes. Suitable for installation within the closest storage space (NEC code 410.16)
Dimmer	



Part	Available Finishes	Kelvin/CCT	Voltage	Dimensions	Lumens	CRI	Dimmable	Special Functions
DC504-8W	BN • ORB • WH	CCT Selectable (30K/40K)	AC 120V	5.9" OD x 1.2" H	570	90	Yes (0-10V)	Surface, Wet, Retrofit
DC506-10W	BN • ORB • WH	CCT Selectable (30K/40K)	AC 120V	7.4" OD x 1.2" H	800	90	Yes (0-10V)	Surface, Wet, Retrofit
DC506-15W	BN • ORB • WH	CCT Selectable (30K/40K)	AC 120V	7.4" OD x 1.2" H	1,050	90	Yes (0-10V)	Surface, Wet, Retrofit
DC508-30W	BN • ORB • WH	CCT Selectable (30K/40K)	AC 120V	9.5" OD x 1.2" H	2,200	90	Yes (0-10V)	Surface, Wet, Retrofit
DC506-16W	BN • ORB • WH	30K • 40K	DC 277V	7.4" OD x 1.2" H	1,000	90	No	Surface, 277V ONLY
DC508-32W	BN • ORB • WH	30K • 40K	DC 277V	9.5" OD x 1.2" H	1,900	90	No	Surface, 277V ONLY
DC506-15W-MS	BN • ORB • WH	CCT Selectable (30K/40K)	AC 120V	7.4" OD x 1.2" H	1,050	90	No	Motion Sensor
DC508-30W-MS	BN • ORB • WH	CCT Selectable (30K/40K)	AC 120V	9.5" OD x 1.2" H	2,200	90	No	Motion Sensor
DCEM506	BN • ORB • WH	30K • 40K	AC 120V	7.4" OD x 1.2" H	1,095	81	No	Motion Sensor
DCEM508	BN • ORB • WH	30K • 40K	AC 120V	9.5" OD x 1.2" H	2,200	81	No	Motion Sensor

Surface Mount Disk

Replaces 4" Recessed Can Light - Retrofit Kit Available



Applications

LED flush mounts add class to any decor. Low profile design ideally suited for showers, lobbies, corridors, conference rooms, common spaces, kitchenettes, and interiors in commercial, hospitality, retail, and residential environments.

Specific	ation Features
UL or ETL Listing	Wet Locations
Certifications	Title 24, JA8 Certified DLC - Certified Energy Star - Qualified
Dimensions	1.2" Height x 5.9" Outside Diameter
Housing	Stamped Steel
Lens/Diffuser	Opal Acrylic - Twist On/Off
Voltage	AC 110-120v - Driverless
Wattage	8w
Lumens	570
CRI	90
Kelvin	CCT Selectable (30K, 40K)
Flicker	T24, JA8 - Flicker Free
Dimmable	T24, JA8 - 0-10v
Operating Temp.	(-20° to -40°C) (25°C Nominal)
Surge Protection	1 kv
Warranty	5 year normal operation
Mounting	Ceiling, includes all necessary hardware. Mounts to most 4" x 4" J boxes. Suitable for installation within the closest storage space (NEC code 410.16)

DC888 - Retrofit Kit

Retrofit Kit includes:

- LED Disk Light (1)
- Mounting Bracket (1)
 Springs Mounting Clip (2)
 Quick Connector (1)
- Mounting Screws (2)
 E26 Lamp Holder Adapter (1)
 Wire Nuts (3)
- · Power Connector (1)
- Gasket (1)

DC504

· Instructions Sheet (1)



Whether you're installing as a retrofit or a surface mount luminaire, everything you need is included in the box.

Ordering Example:





Mounting and As	sembly Instructions:	
(1)	(3)	
	(5	(12) 1 (2)
)		
(2)	(4)	
		⇔
	<u> </u>	
	<u> </u>	





Options



Prefix	Wattage	Kelvin/CCT
4	8W = 8 Watts	CCT Selectable (30K, 40K)

BN = Brushed Nickel ORB = Oil Rubbed Bronze WH = White

Finish

DC888 = Recessed Can Retrofit Kit



Surface Mount Disk

Replaces 6" Recessed Can Light - Retrofit Kit Available



Applications

LED flush mounts add class to any decor. Low profile design ideally suited for showers, lobbies, corridors, conference rooms, common spaces, kitchenettes, and interiors in commercial, hospitality, retail, and residential environments.

Specific	ation Features	
UL or ETL Listing	Wet Locations	
Certifications	Title 24, JA8 Certified DLC - Certified Energy Star - Qualified	
Dimensions	1.2" Height x 7.4" Outside Diameter	
Housing	Stamped Steel	
Lens/Diffuser	Opal Acrylic - Twist On/Off	
Voltage	AC 110-120v - Driverless	
Wattage	10w, 15w, 16W	
Lumens	800, 1050	
CRI	90	
Kelvin	CCT Selectable (30K, 40K)	
Flicker	(T24, JA8) Flicker Free	
Dimmable	(T24, JA8) 0-10v	
Operating Temp.	(-20° to -40°C) (25°C Nominal)	
Surge Protection	1 kv	
Warranty	5 year normal operation	
Mounting	Ceiling, includes all necessary hardware. Mounts to most 4" x 4" J boxes. Suitable for installation within the closest storage space (NEC code 410.16)	
EM Back-up	See DCEM Disk Series (pg. 58)	

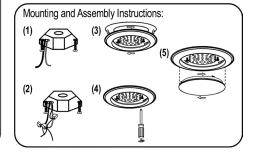
DC888 - Retrofit Kit

Retrofit Kit includes:

- LED Disk Light (1)
- Mounting Bracket (1)
 Springs Mounting Clip (2)
 Quick Connector (1)

Mounting Screws (2)
E26 Lamp Holder Adapter (1)
Wire Nuts (3) · Power Connector (1) • Gasket (1) · Instructions Sheet (1) Whether you're installing as a retrofit or a surface mount luminaire, everything you need is included in the box.











Ordering Example:

DC506-10W-CCT-BN-DC888

Desor low eer bit be	.000			
Prefix	Wattage	Kelvin/CCT	Finish	Options
DC506 DC506-277V	10W = 10 Watts 15W = 15 Watts	CCT = Selectable	BN = Brushed Nickel ORB = Oil Rubbed Bronze	DC888 = Recessed Can Retrofit Kit
	16W = 16 Watts	(30K, 40K)	WH = White	

DCEM506

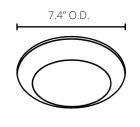
6" Disk w/ Emergency Back-Up





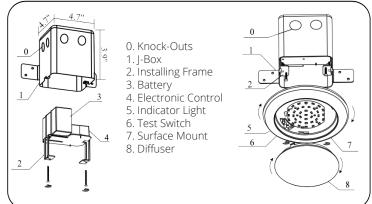
LED flush mounts add class to any decor. Low profile design ideally suited for showers, lobbies, corridors, conference rooms, common spaces, kitchenettes, and interiors in commercial, hospitality, retail, and residential environments.









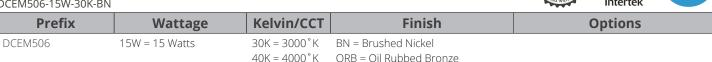


DCEM506-BATT	Shipped at Rough-In
DCEM506-TRIM	Shipped at Trim Out

Trim does not fit in all J-Boxes Will not fit in pancake J-Boxes.

Ordering Example:

DCEM506-15W-30K-BN



Surface Mount Disk

Replaces 8" Recessed Can Light - Retrofit Kit Available



ipplications

LED flush mounts add class to any decor. Low profile design ideally suited for showers, lobbies, corridors, conference rooms, common spaces, kitchenettes, and interiors in commercial, hospitality, retail, and residential environments.

Specific	ation Features	
UL or ETL Listing	Wet Locations	
Certifications	Title 24, JA8 Certified DLC - Certified Energy Star - Qualified	
Dimensions	1.2" Height x 9.5" Outside Diameter	
Housing	Stamped Steel	
Lens/Diffuser	Opal Acrylic - Twist On/Off	
Voltage	AC 110-120v - Driverless	
Wattage	30w	
Lumens	2200	
CRI	90	
Kelvin	CCT Selectable (30K, 40K)	
Flicker	(T24, JA8) Flicker Free	
Dimmable	(T24, JA8) 0-10v	
Operating Temp.	(-20° to -40°C) (25°C Nominal)	
Surge Protection	1 kv	
Warranty	5 year normal operation	
Mounting	Ceiling, includes all necessary hardware. Mounts to most 4" x 4" J boxes. Suitable for installation within the closest storage space (NEC code 410.16)	
EM Back-up	See DCEM Disk Series (pg. 59)	

DC888 - Retrofit Kit

Retrofit Kit includes:

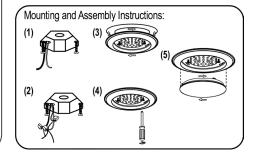
- · LED Disk Light (1)
- Mounting Bracket (1)
 Springs Mounting Clip (2)
 Quick Connector (1)
- Mounting Screws (2)
 E26 Lamp Holder Adapter (1)
 Wire Nuts (3)
- · Power Connector (1)
- Gasket (1) · Instructions Sheet (1)



Whether you're installing as a retrofit or a surface mount luminaire, everything you need is included in the box.

Ordering Example:











Prefix	Wattage	Kelvin/CCT	Finish	Options
DC508	30W = 30 Watts	CCT = Selectable	BN = Brushed Nickel ORB = Oil Rubbed Bronze	DC888 = Recessed Can Retrofit Kit

(30K, 40K)

DCEM508

8" Disk w/ Emergency Back-Up





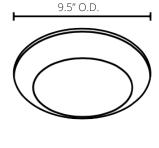
LED flush mounts add class to any decor. Low profile design ideally suited for showers, lobbies, corridors, conference rooms, common spaces, kitchenettes, and interiors in commercial, hospitality, retail, and residential environments.



4.7"	0. Knock-Outs 1. J-Box 2. Installing Frame 3. Battery 4. Electronic Control 5. Indicator Light 6. Test Switch 7. Surface Mount 8. Diffuser	

DCEM508-BATT	Shipped at Rough-In
DCEM508-TRIM	Shipped at Trim Out

Specific	ation Features
UL or ETL Listing	Wet Locations
Certifications	Title 24, JA8 Certified DLC - Certified
Dimensions	1.2" Height x 9.5" Outside Diameter
Housing	Stamped Steel
Lens/Diffuser	UV Rated Polycarbonate
Voltage	AC 110-120v - Driverless
Wattage	30w (EM: 12w)
Lumens	2,200lm (EM: 880lm)
CRI	81
Kelvin	30K, 40K
Emergency Mode	Up to 90 Minutes
Flicker	(T24, JA8) Flicker Free
Dimmable	(T24, JA8) 0-10v
Operating Temp.	(-20° to -40°C) (25°C Nominal)
Surge Protection	1 kv
Warranty	5 year normal operation
Mounting	Requires included battery rough-in housing (DCEM508-BATT).





Trim does not fit in all J-Boxes Will not fit in pancake J-Boxes.

Ordering Example:

DCEM508-30W-30K-B	N			led warra	Intertek	
Prefix	Wattage	Kelvin/CCT	Finish		Options	
DCEM508	30W = 30 Watts	30K = 3000°K	BN = Brushed Nickel			
		40K = 4000°K	ORB = Oil Rubbed Bronze			

DC506-277V/DC508-277V



277V Only Surface Mount Disk

Replaces 6" & 8" Recessed Can Lights - 277v ONLY - Retrofit Kit Available



pplications

LED flush mounts add class to any decor. Low profile design ideally suited for showers, lobbies, corridors, conference rooms, common spaces, kitchenettes, and interiors in commercial, hospitality, retail, and residential environments.

Specific	ation Features
UL or ETL Listing	Wet Locations
Certifications	ETL
Dimensions	DC506-277V = 1.2" Height x 7.4" O.D. DC508-277V = 1.2" Height x 9.5" O.D.
Housing	Stamped Steel
Lens/Diffuser	Opal Acrylic - Twist On/Off
Voltage	AC 277v - Driverless
Wattage	DC506-277V = 16W DC508-277V = 32W
Lumens	DC506-277V = 1,000 DC508-277V = 1,900
CRI	90
Kelvin	30K
Dimmable	Non-Dimmable
Operating Temp.	(-20° to -40°C) (25°C Nominal)
Surge Protection	1 kv
Warranty	5 year normal operation
Mounting	Ceiling, includes all necessary hardware. Mounts to most 4" x 4" J boxes. Suitable for installation within the closest storage space (NEC code 410.16)

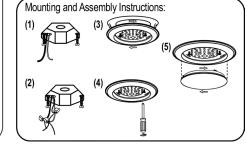
DC888 - Retrofit Kit

Retrofit Kit includes:

- LED Disk Light (1)
- Mounting Bracket (1)
 Springs Mounting Clip (2)
 Quick Connector (1)
- Mounting Screws (2)
 E26 Lamp Holder Adapter (1)
 Wire Nuts (3)
- · Power Connector (1)
- Gasket (1)
- · Instructions Sheet (1)

Whether you're installing as a retrofit or a surface mount luminaire, everything you need is included in the box.











Ordering Example: DC508-277V-32W-30K-BN-DC888

DC306-277V-32VV-30	JK-DIN-DC000			interter
Prefix	Wattage	Kelvin/CCT	Finish	Options
DC506-277V	16W = 16 Watts	30K = 3000°K	BN = Brushed Nickel	DC888 = Recessed Can Retrofit Kit
DC508-277V	32W = 32 Watts	40K = 4000 ° K	ORB = Oil Rubbed Bronze	
			WH = White	



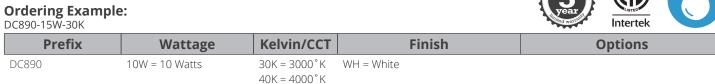


Applications

LED flush mounts add class to any decor. Low profile design ideally suited for showers, lobbies, corridors, conference rooms, common spaces, kitchenettes, and interiors in commercial, hospitality, retail, and residential environments.



Specific	ation Features
UL or ETL Listing	Wet Locations
Dimensions	1" Height x 7.5" Outside Diameter
Housing	Stamped Steel
Lens/Diffuser	Opal Acrylic - Snap in
Voltage	120V
Wattage	15W
Lumens	800lm
CRI	90
Kelvin	30K, 40K
Dimmable	0-10v
Warranty	5 year normal operation
Mounting	Ceiling, includes all necessary hardware. Mounts to most 4" x 4" J boxes.



Ultra-Thin Round

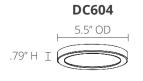
LED Disk Lights

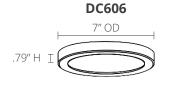


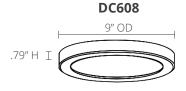










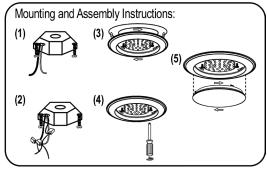




Applications

LED flush mounts add class to any decor. Low profile design ideally suited for showers, lobbies, corridors, conference rooms, common spaces, kitchenettes, and interiors in commercial, hospitality, retail, and residential environments.

Specific	ation Features
UL or ETL Listing	Wet Locations
Certifications	ETL
Housing	Stamped Steel
Lens/Diffuser	Flat Glass Lens
Voltage	AC 110-120v / Driverless Model
Wattage	10w, 15w, 18w, 25w
Lumens	570, 800, 1050, 2200
CRI	90
Kelvin	30K, 40K
Operating Temp.	(-20° to -40°C) (25°C Nominal)
Surge Protection	1 kv
Warranty	5 year normal operation
Mounting	Ceiling, includes all necessary hardware. Mounts to most 4" x 4" J boxes. Suitable for installation within the closest storage space (NEC code 410.16)
Dimmer	







Part	Available Finishes	Kelvin/ CCT	Voltage	Dimensions	Lumens	CRI	Dimmable	Special Functions
DC604	BN • ORB • WH	30K • 40K	AC 120V	5.5" OD x .79" H	600	90	Yes (0-10V)	Surface, Wet
DC606	BN • ORB • WH	30K • 40K	AC 120V	7" OD x .79" H	1,050	90	Yes (0-10V)	Surface, Wet
DC608-15W	BN • ORB • WH	30K • 40K	AC 120V	9" OD x .79" H	1,050	90	Yes (0-10V)	Surface, Wet
DC608-18W	BN • ORB • WH	30K • 40K	AC 120V	9" OD x .79" H	1,600	90	Yes (0-10V)	Surface, Wet
DC610	BN • ORB • WH	30K • 40K	AC 120V	12" OD x .79" H	2,200	90	Yes (0-10V)	Surface, Wet



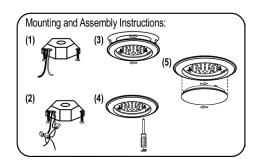


ipplications

LED flush mounts add class to any decor. Low profile design ideally suited for showers, lobbies, corridors, conference rooms, common spaces, kitchenettes, and interiors in commercial, hospitality, retail, and residential environments.

Specific	ation Features
UL or ETL Listing	Wet Locations
Certifications	Title 24, JA8 Certified DLC - Certified Energy Star - Qualified
Dimensions	.79" Height x 5.5" Outside Diameter
Housing	Stamped Steel
Lens/Diffuser	Flat Glass Lens
Voltage	AC 110-120v - Driverless
Wattage	10w
Lumens	600
CRI	90
Kelvin	30K, 40K
Flicker	(T24, JA8) Flicker Free
Dimmable	(T24, JA8) 0-10v - Tri-arc
Operating Temp.	(-20° to -40°C) (25°C Nominal)
Surge Protection	1 kv
Warranty	5 year normal operation
Mounting	Ceiling, includes all necessary hardware. Mounts to most 4" x 4" J boxes. Suitable for installation within the closest storage space (NEC code 410.16)











Ordering Example: DC604-10W-30K-BN

Prefix	Wattage	Kelvin/CCT	Finish	Options
DC604	10W = 10 Watts	30K = 3000°K	BN = Brushed Nickel	
		40K = 4000 ° K	ORB = Oil Rubbed Bronze	







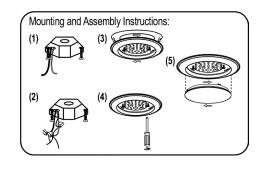


pplications

LED flush mounts add class to any decor. Low profile design ideally suited for showers, lobbies, corridors, conference rooms, common spaces, kitchenettes, and interiors in commercial, hospitality, retail, and residential environments.

Specific	ation Features
UL or ETL Listing	Wet Locations
Certifications	Title 24, JA8 Certified DLC - Certified Energy Star - Qualified
Dimensions	.79" Height x 7" Outside Diameter
Housing	Stamped Steel
Lens/Diffuser	Flat Glass Lens
Voltage	AC 110-120v - Driverless
Wattage	15w
Lumens	1,050
CRI	90
Kelvin	30K, 40K
Flicker	(T24, JA8) Flicker Free
Dimmable	(T24, JA8) 0-10v
Operating Temp.	(-20° to -40°C) (25°C Nominal)
Surge Protection	1 kv
Warranty	5 year normal operation
Mounting	Ceiling, includes all necessary hardware. Mounts to most 4" x 4" J boxes. Suitable for installation within the closest storage space (NEC code 410.16)





Ordering Example: DC606-15W-30K-BN



40K = 4000°K ORB = Oil Rubbed Bronze WH = White







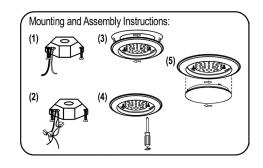


pplications

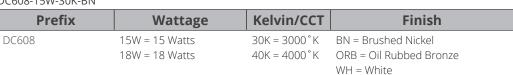
LED flush mounts add class to any decor. Low profile design ideally suited for showers, lobbies, corridors, conference rooms, common spaces, kitchenettes, and interiors in commercial, hospitality, retail, and residential environments.

Specification Features				
UL or ETL Listing	Wet Locations			
Certifications	Title 24, JA8 Certified DLC - Certified Energy Star - Qualified			
Dimensions	.79" Height x 9" Outside Diameter			
Housing	Stamped Steel			
Lens/Diffuser	Flat Glass Lens			
Voltage	AC 110-120v - Driverless			
Wattage	15w, 18w			
Lumens	1,050, 1,600			
CRI	90			
Kelvin	30K, 40K			
Flicker	(T24, JA8) Flicker Free			
Dimmable	(T24, JA8) 0-10v			
Operating Temp.	(-20° to -40°C) (25°C Nominal)			
Surge Protection	1 kv			
Warranty	5 year normal operation			
Mounting	Ceiling, includes all necessary hardware. Mounts to most 4" x 4" J boxes. Suitable for installation within the closest storage space (NEC code 410.16)			





Ordering Example: DC608-15W-30K-BN







Options





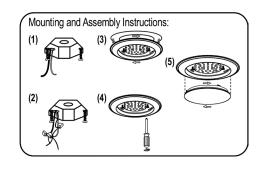


pplications

LED flush mounts add class to any decor. Low profile design ideally suited for showers, lobbies, corridors, conference rooms, common spaces, kitchenettes, and interiors in commercial, hospitality, retail, and residential environments.

	Specific	ation Features
,	UL or ETL Listing	Wet Locations
	Certifications	Title 24, JA8 Certified DLC - Certified Energy Star - Qualified
	Dimensions	.79" Height x 12" Outside Diameter
	Housing	Stamped Steel
	Lens/Diffuser	Flat Glass Lens
	Voltage	AC 110-120v - Driverless
	Wattage	25w
	Lumens	2,200
	CRI	90
	Kelvin	30K, 40K
	Flicker	(T24, JA8) Flicker Free
	Dimmable	(T24, JA8) 0-10v
	Operating Temp.	(-20° to -40°C) (25°C Nominal)
	Surge Protection	1 kv
	Warranty	5 year normal operation
•	Mounting	Ceiling, includes all necessary hardware. Mounts to most 4" x 4" J boxes. Suitable for installation within the closest storage space (NEC code 410.16)





Ordering Example: DC610-25W-30K-BN

DC010-25VV-30K-BIN				intertek	
Prefix	Wattage	Kelvin/CCT	Finish	Options	
DC610	25W = 25 Watts	30K = 3000°K	BN = Brushed Nickel		

ORB = Oil Rubbed Bronze 40K = 4000°K WH = White

Low Profile Round

LED Disk Lights



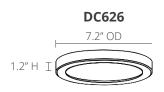
Applications

LED flush mounts add class to any decor. Low profile design ideally suited for showers, lobbies, corridors, conference rooms, common spaces, kitchenettes, and interiors in commercial, hospitality, retail, and residential environments.



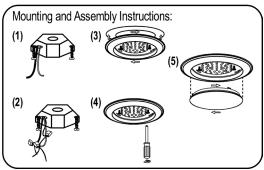


Specification Features UL or ETL Listing Wet Locations Certifications ETL Housing Stamped Steel Lens/Diffuser Flat Glass Lens **Voltage** AC 110-120v / Driverless Model Wattage 15w, 20w, 25w Lumens 1,050, 1,400, 1,750 CRI 80 Kelvin 30K, 40K **Operating Temp.** (-20° to -40°C) (25°C Nominal) **Surge Protection** Warranty 5 year normal operation Ceiling, includes all necessary hardware. Mounts to most 4" x 4" J boxes. Suitable Mounting for installation within the closest storage space (NEC code 410.16) **Dimmer**













Part	Available Finishes	Kelvin/ CCT	Voltage	Dimensions	Lumens	CRI	Dimmable	Special Functions
DC626	BN • ORB • WH	30K • 40K	AC 120V	7.2" OD x 1.2" H	1,050	90	Yes (0-10V)	Surface, Wet
DC628	BN • ORB • WH	30K • 40K	AC 120V	8.5" OD x 1.2" H	1,400	90	Yes (0-10V)	Surface, Wet
DC630	BN • ORB • WH	30K • 40K	AC 120V	11.5" OD x 1.2" H	1,750	90	Yes (0-10V)	Surface, Wet



6" Low Profile Round Surface Mount Disk





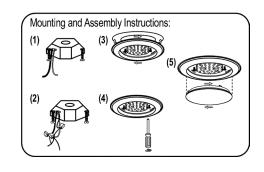


pplications

LED flush mounts add class to any decor. Low profile design ideally suited for showers, lobbies, corridors, conference rooms, common spaces, kitchenettes, and interiors in commercial, hospitality, retail, and residential environments.

Specific	ation Features
UL or ETL Listing	Wet Locations
Certifications	Title 24, JA8 Certified DLC - Certified Energy Star - Qualified
Dimensions	1.2" Height x 7.2" Outside Diameter
Housing	Stamped Steel
Lens/Diffuser	Flat Glass Lens
Voltage	AC 110-120v - Driverless
Wattage	15w
Lumens	1,050
CRI	80
Kelvin	30K, 40K
Flicker	(T24, JA8) Flicker Free
Dimmable	(T24, JA8) 0-10v
Operating Temp.	(-20° to -40°C) (25°C Nominal)
Surge Protection	1 kv
Warranty	5 year normal operation
Mounting	Ceiling, includes all necessary hardware. Mounts to most 4" x 4" J boxes. Suitable for installation within the closest storage space (NEC code 410.16)
EM Back-Up	See DCEM Disk Series (pg. 61)





Ordering Example: DC626-15W-30K-BN



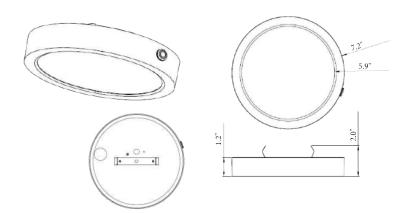
40K = 4000°K ORB = Oil Rubbed Bronze WH = White

DCEM626

6" Disk w/ Emergency Back-Up









pplications

LED flush mounts add class to any decor. Low profile design ideally suited for showers, lobbies, corridors, conference rooms, common spaces, kitchenettes, and interiors in commercial, hospitality, retail, and residential environments.

Specific	ation Features
UL or ETL Listing	Wet Locations
Certifications	Title 24, JA8 Certified DLC - Certified
Dimensions	1.2" Height x 7.2" Outside Diameter
Housing	Stamped Steel
Lens/Diffuser	UV Rated Polycarbonate
Voltage	AC 110-120v - Driverless
Wattage	15w (EM: 6w)
Lumens	1,050lm (EM: 400lm)
CRI	80
Kelvin	30K, 40K
Emergency Mode	Up to 90 Minutes
Flicker	(T24, JA8) Flicker Free
Dimmable	(T24, JA8) 0-10v
Operating Temp.	(-20° to -40°C) (25°C Nominal)
Surge Protection	1 kv
Warranty	5 year normal operation
Mounting	Ceiling, includes all necessary hardware. Mounts to most 4" x 4" J boxes. Suitable for installation within the closest storage space (NEC code 410.16)



WH = White

ORB = Oil Rubbed Bronze

40K = 4000°K

8" Low Profile Round Surface Mount Disk





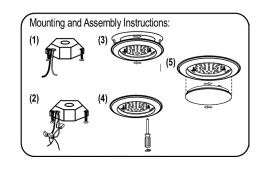


pplications

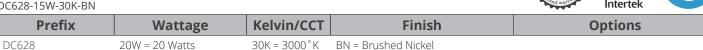
LED flush mounts add class to any decor. Low profile design ideally suited for showers, lobbies, corridors, conference rooms, common spaces, kitchenettes, and interiors in commercial, hospitality, retail, and residential environments.

Specific	ation Features
UL or ETL Listing	Wet Locations
Certifications	Title 24, JA8 Certified DLC - Certified Energy Star - Qualified
Dimensions	1.2" Height x 8.5" Outside Diameter
Housing	Stamped Steel
Lens/Diffuser	Flat Glass Lens
Voltage	AC 110-120v - Driverless
Wattage	20w
Lumens	1,400
CRI	80
Kelvin	30K, 40K
Flicker	(T24, JA8) Flicker Free
Dimmable	(T24, JA8) 0-10v
Operating Temp.	(-20° to -40°C) (25°C Nominal)
Surge Protection	1 kv
Warranty	5 year normal operation
Mounting	Ceiling, includes all necessary hardware. Mounts to most 4" x 4" J boxes. Suitable for installation within the closest storage space (NEC code 410.16)
EM Back-Up	See DCEM Disk Series (pg. 62)





Ordering Example: DC628-15W-30K-BN



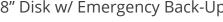
40K = 4000°K

WH = White

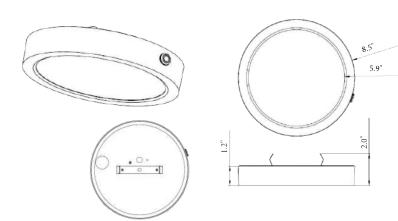
ORB = Oil Rubbed Bronze

DCEM628

8" Disk w/ Emergency Back-Up







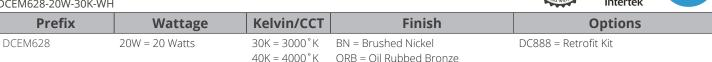


LED flush mounts add class to any decor. Low profile design ideally suited for showers, lobbies, corridors, conference rooms, common spaces, kitchenettes, and interiors in commercial, hospitality, retail, and residential environments.

Specific	ation Features
UL or ETL Listing	Wet Locations
Certifications	Title 24, JA8 Certified DLC - Certified
Dimensions	1.2" Height x 8.5" Outside Diameter
Housing	Stamped Steel
Lens/Diffuser	UV Rated Polycarbonate
Voltage	AC 110-120v - Driverless
Wattage	20w (EM: 8w)
Lumens	1,400lm (EM: 560lm)
CRI	80
Kelvin	30K, 40K
Emergency Mode	Up to 90 Minutes
Flicker	(T24, JA8) Flicker Free
Dimmable	(T24, JA8) 0-10v
Operating Temp.	(-20° to -40°C) (25°C Nominal)
Surge Protection	1 kv
Warranty	5 year normal operation
Mounting	Ceiling, includes all necessary hardware. Mounts to most 4" x 4" J boxes. Suitable for installation within the closest storage space (NEC code 410.16)

Ordering Example: DCEM628-20W-30K-WH















10" Low Profile Round Surface Mount Disk

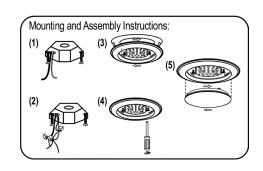


pplications

LED flush mounts add class to any decor. Low profile design ideally suited for showers, lobbies, corridors, conference rooms, common spaces, kitchenettes, and interiors in commercial, hospitality, retail, and residential environments.

	Specific	ation Features
'	UL or ETL Listing	Wet Locations
	Certifications	Title 24, JA8 Certified DLC - Certified Energy Star - Qualified
	Dimensions	1.2" Height x 11.5" Outside Diameter
	Housing	Stamped Steel
	Lens/Diffuser	Flat Glass Lens
	Voltage	AC 110-120v - Driverless
	Wattage	25w
	Lumens	1,750
	CRI	80
	Kelvin	30K, 40K
	Flicker	(T24, JA8) Flicker Free
	Dimmable	(T24, JA8) 0-10v
	Operating Temp.	(-20° to -40°C) (25°C Nominal)
ı	Surge Protection	1 kv
	Warranty	5 year normal operation
•	Mounting	Ceiling, includes all necessary hardware. Mounts to most 4" x 4" J boxes. Suitable for installation within the closest storage space (NEC code 410.16)





Ordering Example: DC630-25W-30K-BN



40K = 4000°K ORB = Oil Rubbed Bronze WH = White

<u>Ultra-Thin Square</u>

LED Disk Lights

DC704

0.625"**T**

DC706

DC708

0.625" **T**

DC710

0.625" **T**

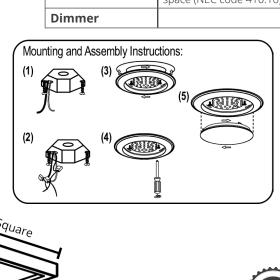
0.625"





LED flush mounts add class to any decor. Low profile design ideally suited for showers, lobbies, corridors, conference rooms, common spaces, kitchenettes, and interiors in commercial, hospitality, retail, and residential environments.

Specification Features UL or ETL Listing Wet Locations **Certifications** ETL Housing Stamped Steel Lens/Diffuser Flat Glass Lens **Voltage** AC 110-120v / Driverless Model Wattage 8w, 15w, 23w Lumens 660, 1,000, 1,850 **CRI** 90 Kelvin 30K, 40K **Operating Temp.** (-20° to -40°C) (25°C Nominal) **Surge Protection** Warranty 5 year normal operation Ceiling, includes all necessary hardware. Mounts to most 4" x 4" J boxes. Suitable Mounting for installation within the closest storage space (NEC code 410.16) **Dimmer**







Part	Available Finishes	Kelvin/ CCT	Voltage	Dimensions	Lumens	CRI	Dimmable	Special Functions
DC704	BN • ORB • WH	30K • 40K	AC 120V	5.5" OD x .625" H	660	90	Yes (0-10V)	Surface, Wet
DC706	BN • ORB • WH	30K • 40K	AC 120V	6.28" OD x .625" H	1,000	90	Yes (0-10V)	Surface, Wet
DC708	BN • ORB • WH	30K • 40K	AC 120V	8" OD x .625" H	1,200	90	Yes (0-10V)	Surface, Wet
DC710	BN • ORB • WH	30K • 40K	AC 120V	12" OD x .625" H	1,850	90	Yes (0-10V)	Surface, Wet

8"Sq_{uare}





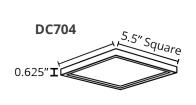


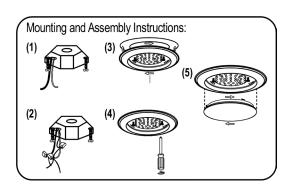


pplications

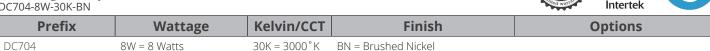
LED flush mounts add class to any decor. Low profile design ideally suited for showers, lobbies, corridors, conference rooms, common spaces, kitchenettes, and interiors in commercial, hospitality, retail, and residential environments.

Specific	ation Features
UL or ETL Listing	Wet Locations
Certifications	Title 24, JA8 Certified DLC - Certified Energy Star - Qualified
Dimensions	.625" Height x 5.5" Outside Diameter
Housing	Stamped Steel
Lens/Diffuser	Flat Glass Lens
Voltage	AC 110-120v - Driverless
Wattage	8w
Lumens	660
CRI	90
Kelvin	30K, 40K
Flicker	(T24, JA8) Flicker Free
Dimmable	(T24, JA8) 0-10v
Operating Temp.	(-20° to -40°C) (25°C Nominal)
Surge Protection	1 kv
Warranty	5 year normal operation
Mounting	Ceiling, includes all necessary hardware. Mounts to most 4" x 4" J boxes. Suitable for installation within the closest storage space (NEC code 410.16)






Ordering Example: DC704-8W-30K-BN







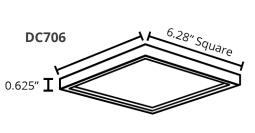


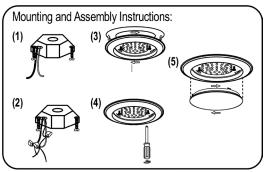


pplications

LED flush mounts add class to any decor. Low profile design ideally suited for showers, lobbies, corridors, conference rooms, common spaces, kitchenettes, and interiors in commercial, hospitality, retail, and residential environments.

Specific	ation Features
UL or ETL Listing	Wet Locations
Certifications	Title 24, JA8 Certified DLC - Certified Energy Star - Qualified
Dimensions	.625" Height x 6.28" Outside Diameter
Housing	Stamped Steel
Lens/Diffuser	Flat Glass Lens
Voltage	AC 110-120v - Driverless
Wattage	15w
Lumens	1,000
CRI	90
Kelvin	30K, 40K
Flicker	(T24, JA8) Flicker Free
Dimmable	(T24, JA8) 0-10v
Operating Temp.	(-20° to -40°C) (25°C Nominal)
Surge Protection	1 kv
Warranty	5 year normal operation
Mounting	Ceiling, includes all necessary hardware. Mounts to most 4" x 4" J boxes. Suitable for installation within the closest storage space (NEC code 410.16)






Ordering Example: DC706-15W-30K-BN







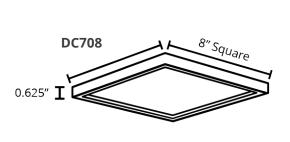


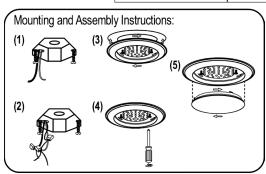


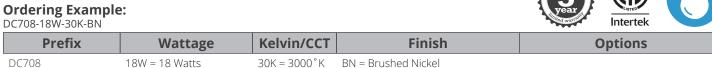
pplications

LED flush mounts add class to any decor. Low profile design ideally suited for showers, lobbies, corridors, conference rooms, common spaces, kitchenettes, and interiors in commercial, hospitality, retail, and residential environments.

Specific	ation Features
UL or ETL Listing	Wet Locations
Certifications	Title 24, JA8 Certified DLC - Certified Energy Star - Qualified
Dimensions	.625" Height x 8" Outside Diameter
Housing	Stamped Steel
Lens/Diffuser	Flat Glass Lens
Voltage	AC 110-120v - Driverless
Wattage	18w
Lumens	1,200
CRI	90
Kelvin	30K, 40K
Flicker	(T24, JA8) Flicker Free
Dimmable	(T24, JA8) 0-10v
Operating Temp.	(-20° to -40°C) (25°C Nominal)
Surge Protection	1 kv
Warranty	5 year normal operation
Mounting	Ceiling, includes all necessary hardware. Mounts to most 4" x 4" J boxes. Suitable for installation within the closest storage space (NEC code 410.16)





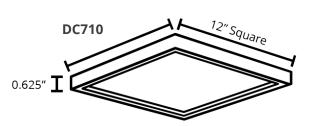








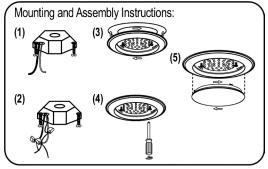


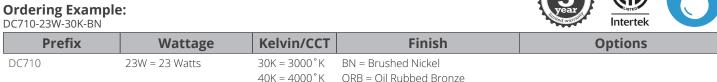


pplications

LED flush mounts add class to any decor. Low profile design ideally suited for showers, lobbies, corridors, conference rooms, common spaces, kitchenettes, and interiors in commercial, hospitality, retail, and residential environments.

Specific	ation Features
UL or ETL Listing	Wet Locations
Certifications	Title 24, JA8 Certified DLC - Certified Energy Star - Qualified
Dimensions	.625" Height x 12" Outside Diameter
Housing	Stamped Steel
Lens/Diffuser	Flat Glass Lens
Voltage	AC 110-120v - Driverless
Wattage	23w
Lumens	1,850
CRI	90
Kelvin	30K, 40K
Flicker	(T24, JA8) Flicker Free
Dimmable	(T24, JA8) 0-10v
Operating Temp.	(-20° to -40°C) (25°C Nominal)
Surge Protection	1 kv
Warranty	5 year normal operation
Mounting	Ceiling, includes all necessary hardware. Mounts to most 4" x 4" J boxes. Suitable for installation within the closest storage space (NEC code 410.16)





X

Temporary Round Disk Jobsite Lighting

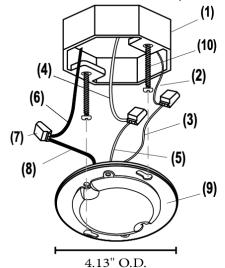






Unlike permanent lighting, temporary lighting is installed on a job-site while working to ensure maximum illumination while working. The ability to keep the temporary fixture installed until after sheet rock is installed ensures maximum utility.

Temp Disk Assembly Instructions:



- 1. Junction Box
- 2. House Ground Wire
- 3. Fixture Ground Wire
- 4. White Supply Wire 5. White Fixture Wire
- 6. Black Supply Wire
- 7. Wire Connector
- 8. Black Fixture Wire
- 9. Fixture Body 10. Mounting Screw

40K = 4000 ° K (30K by special order only)

Applications

Our solution to an ongoing hassle. Install over the J-Box and it doesn't have to be removed until you are ready to install a permanent light fixture. The *Patent Pending* design does not impede sheet rock and has no dangling wire or low hanging fixtures to get in the way of other trades. 2 screws and quick connects make installation a breeze!

Specification Features	
UL or ETL Listing	Damp Locations
Certifications	ETL
Dimensions	.59" Height x 4.13" Outside Diameter
Housing	Stamped Steel
Lens/Diffuser	UV Rated Polycarbonate
Voltage	AC 120v
Wattage	10.5w
Lumens	950lm
CRI	90
Kelvin	40K (30K available by special order)
Dimmable	10% on most dimmers
Operating Temp.	(-20° to -40°C) (25°C Nominal)
Warranty	5 year normal operation
Mounting	Mounts to most 4" junction boxes

Features:

- Quick & Easy Mounting
- Temporary Light Source
- 10.5 watts & 950 Lumens
- ETL Damp Location
- 25,000 Hr. Rated
- Doesn't impede sheet rock installation



CONFORMS to STD. 1598
CERTIFIED to CSA STD C22.2 No. 250.0
Model No: DCTD404-10.5W-40K-WH
Rating: 120VAC 60Hz 10.5W
Made in China "ABI" LED2113
Customer Services 469-640-2688

Ordering Example:

DCTD404-10.5W-120V-30K-WH



X

Temporary Vertical Disk Jobsite Lighting



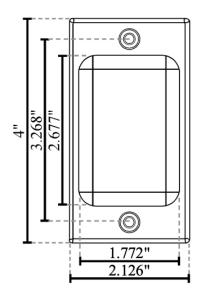


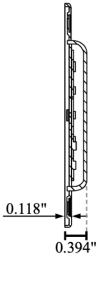


Standard Single-Gauge J-Box



Unlike permanent lighting, temporary lighting is installed on a job-site while working to ensure maximum illumination while working. The ability to keep the temporary fixture installed until after sheet rock is installed ensures maximum utility.





Applications

Our solution to an ongoing hassle. Install over the J-Box and it doesn't have to be removed until you are ready to install a permanent light fixture. The *Patent Pending* design does not impede sheet rock and has no dangling wire or low hanging fixtures to get in the way of other trades. 2 screws and quick connects make installation a breeze!

Specification Features	
UL or ETL Listing	Damp Locations
Certifications	ETL
Dimensions	.59" Height x 4.13" Outside Diameter
Housing	Stamped Steel
Lens/Diffuser	UV Rated Polycarbonate
Voltage	AC 120v
Wattage	10.5w
Lumens	1,050lm
CRI	90
Kelvin	40K (30K available by special order)
Dimmable	10% on most dimmers
Operating Temp.	(-20° to -40°C) (25°C Nominal)
Warranty	5 year normal operation
Mounting	Mounts to most 4" junction boxes

Features:

- Quick & Easy Mounting
- Temporary Light Source
- 11 watts & 750 Lumens
- ETL Damp Location
- 25,000 Hr. Rated

Finish

• Doesn't impede sheet rock installation



CONFORMS to STD. 1598
CERTIFIED to CSA STD C22.2 No. 250.0
Model No: DCTD404-10.5W-40K-WH
Rating: 120VAC 60Hz 10.5W
Made in China "ABI" LED2113
Customer Services 469-640-2688

Ordering Example: DCTD101-11W-30K-WH





 Prefix
 Wattage
 Kelvin/CCT

 DCTD101
 11W = 11 Watts
 30K = 3000 ° K* WH = White 40K = 4000 ° K (30K by special order only)