

HEALTH QUARTERLY STATEMENT

AS OF JUNE 30, 2021 OF THE CONDITION AND AFFAIRS OF THE

UnitedHealthcare of New England, Inc.

1		D707 NAIC Company Co Prior)	ode 95149 Employer's	ID Number05-04134	169
Organized under the Laws			, State of Domicile or Port of E	Entry	RI
Country of Domicile		United States	of America		
icensed as business type:		Health Maintenand	ce Organization		
s HMO Federally Qualified	? Yes [] No [X]				
ncorporated/Organized	11/14/1984		Commenced Business	12/2	7/1984
tatutory Home Office	475 Kilvert Street,	Suite 310		Warwick, RI, US 02886-13	92
Section to the state of the section	(Street and Nu			Town, State, Country and	
ain Administrative Office			ve, 5th Floor		
	Shelton, CT, US 06484	(Street and	Number)	203-447-4444	
(City	or Town, State, Country and Zip C	Code)	(Ar	rea Code) (Telephone Num	nber)
ail Address	4 Research Drive, 5th			Shelton, CT, US 06484	
	(Street and Number or P.	O. Box)	(City or	Town, State, Country and	Zip Code)
imary Location of Books	and Records	4 Research Dr (Street and	ive, 5th Floor		
	Shelton, CT, US 06484		Number)	203-447-4444	
(City	or Town, State, Country and Zip C	Code)	(Ar	rea Code) (Telephone Num	iber)
emet Website Address		www.unitedhea	althcare.com		
atutory Statement Contac	tJoseph	n J. Dewey	,	203-447-4444	
	joseph_j_dewey@uhc.com	(Name)		(Area Code) (Telephone 203-447-4451	Number)
	(E-mail Address)			(FAX Number)	
		OFFICE	ERS		
	Mary Rachel				n Murdock
President	Elizabeth Corku	m Winsor#	Treasurer	Peter Ma	arshall Gill
Patrice Evelyn Coope	r, Vice President, Medicaid	ОТНЕ	R		
Op	erations ner #, Chief Financial Officer	Nyle Brent Cottingto	n, Vice President	Heather Anastasia L	ang, Assistant Secretary
r eter Alexander Senin	iei #, Chiei Financiai Onicer		Assistant Secretary	- Like State	
Patrice E	Evelyn Cooper	DIRECTORS OF Mary Rache		Elizabeth Co	orkum Winsor#
111.		A			
unty of Hennes	a	State of County of Handley	ut	State of	
uny or Henry		County of		County of	
statement, together with the condition and affairs of mpleted in accordance with t state rules or regulation spectively. Furthermore.		roperty of the said reporting explanations therein contained he reporting period stated about ructions and Accounting Praint related to accounting practice described officers also include the process of the said state of the said state of the said said said said said said said said	ntity, free and clear from any it, annexed or referred to, is a cove, and of its income and decitices and Procedures manuatices and procedures, according to the related corresponding to the	liens or claims thereon, ex- full and true statement of a ductions therefrom for the il except to the extent that: ing to the best of their infor	cept as herein stated, and that ill the assets and liabilities and period ended, and have been (1) state law may differ; or, (2) mation, knowledge and belief,
Sarah Ann M Secreta		Elizabeth Corku			exander Semmer Financial Officer
Subscribed and su 10 Alay of	vom to before me this	day o	om to before me this	Subscribe	d and swom to before me this day of
	Gregor M Link NOTARY PUBLIC MINNESOTA My Commission Expires Jan. 31 2025	COMMENTAL TO STATE OF THE PARTY	b. no,	I filing?amendment number	

ASSETS

			Current Statement Date		4
		1 Assets	2 Nonadmitted Assets	3 Net Admitted Assets (Cols. 1 - 2)	December 31 Prior Year Net Admitted Assets
1.	Bonds	276,639,556	Troniaaniikoa 7 koosko	` '	264,362,292
		270,003,000		270,009,000	204,002,292
2.	Stocks:			0	0
	2.1 Preferred stocks				
	2.2 Common stocks			0	0
3.	Mortgage loans on real estate:				
	3.1 First liens				0
	3.2 Other than first liens			0	0
4.	Real estate:				
	4.1 Properties occupied by the company (less \$				
	encumbrances)			0	0
	4.2 Properties held for the production of income (less				
	\$ encumbrances)			0	0
	4.3 Properties held for sale (less \$				
	encumbrances)			0	0
				0	0
5.	Cash (\$(296, 171)), cash equivalents				
	(\$91,259,162) and short-term				
	investments (\$550,590)	91,513,581		91,513,581	88,551,939
6.	Contract loans (including \$ premium notes)			0	0
7.	Derivatives			0	0
8.	Other invested assets				0
9.	Receivables for securities				0
	Securities lending reinvested collateral assets				
10.					
11.	Aggregate write-ins for invested assets				
12.	Subtotals, cash and invested assets (Lines 1 to 11)	368, 153, 13/	0	368, 153, 137	352,914,231
13.	Title plants less \$ charged off (for Title insurers				
	only)				
14.	Investment income due and accrued	1,649,274		1,649,274	1,596,674
15.	Premiums and considerations:				
	15.1 Uncollected premiums and agents' balances in the course of collection	8,381,894	311,027	8,070,867	27,086,436
	15.2 Deferred premiums, agents' balances and installments booked but				
	deferred and not yet due (including \$				
				0	0
	, ,			0	
	15.3 Accrued retrospective premiums (\$			40.545.004	.= ===
	contracts subject to redetermination (\$44,261,785)	48,517,984		48,517,984	47,795,043
16.	Reinsurance:				
	16.1 Amounts recoverable from reinsurers	247,571		247,571	286,777
	16.2 Funds held by or deposited with reinsured companies			0	0
	16.3 Other amounts receivable under reinsurance contracts	46,429		46,429	82,556
17.	Amounts receivable relating to uninsured plans	5, 160, 122	167,944	4,992,178	12,913,219
18.1	Current federal and foreign income tax recoverable and interest thereon		0	4,710,754	2,614,091
18 2	Net deferred tax asset			986.343	2,805,020
19.	Guaranty funds receivable or on deposit			0	0
	Electronic data processing equipment and software			0	0
20.				0	0
21.	Furniture and equipment, including health care delivery assets				•
	(\$				0
22.	Net adjustment in assets and liabilities due to foreign exchange rates			0	0
23.	Receivables from parent, subsidiaries and affiliates			0	0
24.	Health care (\$32, 180, 192) and other amounts receivable	34,302,036	2, 121,844	32,180,192	25,491,997
25.	Aggregate write-ins for other than invested assets	447	447	0	0
26.	Total assets excluding Separate Accounts, Segregated Accounts and				
	Protected Cell Accounts (Lines 12 to 25)	472, 155, 991	2,601,262	469,554,729	473,586,044
27.	From Separate Accounts, Segregated Accounts and Protected Cell			0	0
	Accounts			0	0
28.	Total (Lines 26 and 27)	472,155,991	2,601,262	469,554,729	473,586,044
	DETAILS OF WRITE-INS				
1101.					
1102.					
1103.					
1198.	Summary of remaining write-ins for Line 11 from overflow page		0	0	0
1199.	Totals (Lines 1101 through 1103 plus 1198)(Line 11 above)	0	0	0	0
			447	0	0
2501.	Prepaid Expenses				0
2502.					
2503.					
2598.	Summary of remaining write-ins for Line 25 from overflow page	0	0	0	0
2599.	Totals (Lines 2501 through 2503 plus 2598)(Line 25 above)	447	447	0	0

LIABILITIES, CAPITAL AND SURPLUS

			Current Period		Prior Year
		1 Covered	2 Uncovered	3 Total	4 Total
1.	Claims unpaid (less \$666,640 reinsurance ceded)				158,366,925
2.	Accrued medical incentive pool and bonus amounts	1 1			
3.	Unpaid claims adjustment expenses			1,246,733	
4.	Aggregate health policy reserves, including the liability of	1,210,700		1,210,700	1, 100,211
	\$28,208,490 for medical loss ratio rebate per the Public				
	Health Service Act	38 514 670		38,514,670	29 454 271
5.	Aggregate life policy reserves			0	0
6.	Property/casualty unearned premium reserve			0	0
7.	Aggregate health claim reserves			799 , 170	871,746
8.	Premiums received in advance			673,942	45,568,775
9.	General expenses due or accrued			,	8,792,666
10.1					······································
	(including \$ on realized gains (losses))	0		0	0
10.2	Net deferred tax liability			0	0
11.	Ceded reinsurance premiums payable				396,111
12.	Amounts withheld or retained for the account of others				153,350
13.	Remittances and items not allocated				55,278
14.	Borrowed money (including \$ current) and	10,000			
14.	interest thereon \$(including				
	\$ (morading			0	0
15.	Amounts due to parent, subsidiaries and affiliates			2,493,740	1,570,638
16.	Derivatives				0
17.	Payable for securities				710,000
18.	Payable for securities lending			0	0
19.	Funds held under reinsurance treaties (with \$			0	
19.	authorized reinsurers, \$ unauthorized				
	reinsurers and \$ certified reinsurers)			0	0
20	Reinsurance in unauthorized and certified (\$			0	0
20.	· ·			0	0
04	companies				
21.					4,890,749
22.	Liability for amounts held under uninsured plans			9,900,000	4,090,749
23.	Aggregate write-ins for other liabilities (including \$		0	04 004	10, 440
0.4	current)	· ·	0		12,442
	Total liabilities (Lines 1 to 23)				_
25.	Aggregate write-ins for special surplus funds			0	0
26.	Common capital stock				5,862,833
27.	Preferred capital stock				40.000.000
28.	Gross paid in and contributed surplus				
29.	Surplus notes				_
30.	Aggregate write-ins for other than special surplus funds				0
31.	Unassigned funds (surplus)	XXX	XXX	223,823,264	186,548,803
32.	Less treasury stock, at cost:				
	32.1shares common (value included in Line 26				
	\$)	XXX	XXX		
	32.2 shares preferred (value included in Line 27				
	\$)				
33.	Total capital and surplus (Lines 25 to 31 minus Line 32)				204,411,638
34.	Total liabilities, capital and surplus (Lines 24 and 33)	XXX	XXX	469,554,729	473,586,044
	DETAILS OF WRITE-INS				
2301.	Unclaimed Property	61,291		61,291	12,442
2302.					
2303.					
2398.	Summary of remaining write-ins for Line 23 from overflow page		0	0	0
2399.	Totals (Lines 2301 through 2303 plus 2398)(Line 23 above)	61,291	0	61,291	12,442
2501.			XXX		
2502.					
2503.					
2598.	Summary of remaining write-ins for Line 25 from overflow page	xxx	XXX	0	0
2599.	Totals (Lines 2501 through 2503 plus 2598)(Line 25 above)	XXX	XXX	0	0
3001.					
3002.					
3003.					
3098.	Summary of remaining write-ins for Line 30 from overflow page	xxx	xxx	0	0
3099.	Totals (Lines 3001 through 3003 plus 3098)(Line 30 above)	XXX	XXX	0	0

STATEMENT OF REVENUE AND EXPENSES

		Curren To D	ate	Prior Year To Date	Prior Year Ended December 31
		1 Uncovered	2 Total	3 Total	4 Total
1.	Member Months				1,984,860
2.	Net premium income (including \$ non-health				
	premium income)	XXX	800,634,310	714,446,935	1,460,338,132
3.	Change in unearned premium reserves and reserve for rate credits	XXX	(12,220,730)	(18,763,216)	(26,687,037)
4.	Fee-for-service (net of \$ medical expenses)	XXX			
5.	Risk revenue	xxx			
6.	Aggregate write-ins for other health care related revenues	XXX	0	0	0
7.	Aggregate write-ins for other non-health revenues			0	0
8.	Total revenues (Lines 2 to 7)	XXX	788,413,580	695,683,719	1,433,651,095
	Hospital and Medical:				
9.	Hospital/medical benefits				
10.	Other professional services		6,298,758	3,276,344	8,513,840
11.	Outside referrals				
12.	Emergency room and out-of-area				
13.	Prescription drugs			83,353,890	
14.	Aggregate write-ins for other hospital and medical				0
15.	Incentive pool, withhold adjustments and bonus amounts			12,459,422	
16.	Subtotal (Lines 9 to 15)	0	664,748,503	558,408,214	1, 191, 136, 381
	Less:		4 000 000		0.007.0:=
17.	Net reinsurance recoveries			1,265,992	
18.	Total hospital and medical (Lines 16 minus 17)			557, 142,222	1, 187, 529, 163
19.	Non-health claims (net)				
20.	Claims adjustment expenses, including \$19,817,657 cost		00 100 001	07 004 044	F4 044 407
0.4	containment expenses				
21.	General administrative expenses		54,228,511	/2, 157,691	130,070,055
22.	Increase in reserves for life and accident and health contracts				0
22	(including \$ increase in reserves for life only) Total underwriting deductions (Lines 18 through 22)				1,369,510,705
23. 24.	Net underwriting gain or (loss) (Lines 8 minus 23)		, ,	39,049,592	
2 4 . 25.	Net underwriting gain or (loss) (Lines o minus 23)				5,573,125
26.	Net realized capital gains (losses) less capital gains tax of		2,017,300		
20.	\$27,449		103 259	(5,352)	458
27	Net investment gains (losses) (Lines 25 plus 26)				5.573.583
28.	Net gain or (loss) from agents' or premium balances charged off [(amount		2,720,000		
20.	recovered \$113.227)				
	(amount charged off \$(253,794))]		(140.567)	(223.747)	(347.345)
29.	Aggregate write-ins for other income or expenses			(32)	
30.	Net income or (loss) after capital gains tax and before all other federal			`	
	income taxes (Lines 24 plus 27 plus 28 plus 29)				69,366,597
31.	Federal and foreign income taxes incurred	XXX			19,876,787
32.	Net income (loss) (Lines 30 minus 31)	XXX	39,734,789	29,707,814	49,489,810
	DETAILS OF WRITE-INS				
0601.		XXX			
0602.		XXX			
0603.					
0698.	Summary of remaining write-ins for Line 6 from overflow page	XXX	0	0	0
0699.	Totals (Lines 0601 through 0603 plus 0698)(Line 6 above)	XXX	0	0	0
0701.		XXX			
0702.		XXX			
0703.		XXX			
0798.	Summary of remaining write-ins for Line 7 from overflow page	XXX	0	0	0
0799.	Totals (Lines 0701 through 0703 plus 0798)(Line 7 above)	XXX	0	0	0
1401.					
1402.					
1403					
1498.	Summary of remaining write-ins for Line 14 from overflow page			0	0
1499.	Totals (Lines 1401 through 1403 plus 1498)(Line 14 above)	0	0	0	0
2901.	F: 1.D 11:			(32)	(31)
2902.				(02)	(01)
2903					
1					0
2998.	Summary of remaining write-ins for Line 29 from overflow page	(1 1			

STATEMENT OF REVENUE AND EXPENSES (Continued)

1	STATEMENT OF REVENUE AND EX	PENSES (C	ontinuec	,
		Current Year to Date	2 Prior Year to Date	3 Prior Year Ended December 31
	CAPITAL AND SURPLUS ACCOUNT			
33.	Capital and surplus prior reporting year	204,411,638	163 , 161 , 782	163, 161,782
34.	Net income or (loss) from Line 32	39,734,789	29,707,814	49,489,810
35.	Change in valuation basis of aggregate policy and claim reserves			
36.	Change in net unrealized capital gains (losses) less capital gains tax of \$11,830	(44,504)	(12,892)	52,840
37.	Change in net unrealized foreign exchange capital gain or (loss)			
38.	Change in net deferred income tax	(1,830,507)	(2,883,579)	(1,639,940)
39.	Change in nonadmitted assets	(585,317)	5,389,864	9,347,146
40	Change in unauthorized and certified reinsurance	0	0	0
41.	Change in treasury stock	0	0	0
42.	Change in surplus notes	0	0	0
43.	Cumulative effect of changes in accounting principles.			
44.	Capital Changes:			
	44.1 Paid in			0
	44.2 Transferred from surplus (Stock Dividend)	0	0	0
	44.3 Transferred to surplus.			
45.	Surplus adjustments:			
	45.1 Paid in	0	0	0
	45.2 Transferred to capital (Stock Dividend)			
	45.3 Transferred from capital			
46.	Dividends to stockholders		(5,000,000)	(16,000,000)
47.	Aggregate write-ins for gains or (losses) in surplus	0	0	0
48.	Net change in capital & surplus (Lines 34 to 47)	37,274,461	27,201,207	41,249,856
49.	Capital and surplus end of reporting period (Line 33 plus 48)	241,686,099	190,362,989	204,411,638
	DETAILS OF WRITE-INS			
4701.				
4702.				
4703.				
4798.	Summary of remaining write-ins for Line 47 from overflow page	0	0	0
4799.	Totals (Lines 4701 through 4703 plus 4798)(Line 47 above)	0	0	0

CASH FLOW

			_	
		1 Current Year	2 Prior Year	3 Prior Year Ended
	Cash from Operations	To Date	To Date	December 31
1.	Premiums collected net of reinsurance	770.824.469	681.424.897	1.464.662.897
2.		3,626,034		
3.	Miscellaneous income	0	0	0
4.	Total (Lines 1 to 3)	774,450,503	685,111,517	1,471,565,033
5.	Benefit and loss related payments			1,150,211,072
6.	Net transfers to Separate Accounts, Segregated Accounts and Protected Cell Accounts			
7.	Commissions, expenses paid and aggregate write-ins for deductions			
8.	Dividends paid to policyholders			
9.	Federal and foreign income taxes paid (recovered) net of \$0 tax on capital			
	gains (losses)	10,139,000	1,846,000	24,336,983
10.	Total (Lines 5 through 9)	761,460,458	640,653,407	1,359,494,662
11.	Net cash from operations (Line 4 minus Line 10)	12,990,045	44,458,110	112,070,371
	That cash north operations (Ellio 1 million 2 line 10)	12,000,010	11, 100, 110	112,010,011
	Cash from Investments			
12.	Proceeds from investments sold, matured or repaid:			
12.	12.1 Bonds	10 807 000	15 830 785	37 /132 5/13
		0		
	12.3 Mortgage loans			
	12.4 Real estate			
		0		0
	12.6 Net gains or (losses) on cash, cash equivalents and short-term investments			
	12.7 Miscellaneous proceeds	2,295,902	3,348,428	710,000
	12.8 Total investment proceeds (Lines 12.1 to 12.7)			785,607,585
13.	Cost of investments acquired (long-term only):	22, 100,001	,,,,,,,,,,,,,,,,,,,,,,,,,,,,,,,,,,,,,,,	700,007,000
13.	13.1 Bonds	33 060 304	16 041 064	97 006 704
	13.2 Stocks			
		0		
	13.4 Real estate	_	0	0
			0	0
		0	0	0
	13.6 Miscellaneous applications 13.7 Total investments acquired (Lines 13.1 to 13.6)	33,068,384	729,719,555	800,685,285
14.	Net increase (or decrease) in contract loans and premium notes	0	0	0
15.	Net cash from investments (Line 12.8 minus Line 13.7 and Line 14)	(10,964,483)	36,933,700	(15,077,700)
13.	Net cash from investments (Line 12.0 minus Line 13.7 and Line 14)	(10,904,403)	30,933,700	(13,077,700)
	Cook from Financian and Miscollandon Common			
16	Cash provided (applied)			
16.	Cash provided (applied):	0	0	0
	16.1 Surplus notes, capital notes			0
			0	0
	16.3 Borrowed funds			0
	16.4 Net deposits on deposit-type contracts and other insurance liabilities		0 <u>.</u> 0	0
	16.5 Dividends to stockholders		5,000,000	, ,
47	16.6 Other cash provided (applied)	936,079	4,234,102	261,535
17.	Net cash from financing and miscellaneous sources (Line 16.1 through Line 16.4 minus Line 16.5 plus Line 16.6)	936,079	(765,898)	(15,738,465)
	RECONCILIATION OF CASH, CASH EQUIVALENTS AND SHORT-TERM INVESTMENTS			
18.	Net change in cash, cash equivalents and short-term investments (Line 11, plus Lines 15 and 17)	2,961,641	80,625,912	81,254,206
19.	Cash, cash equivalents and short-term investments:			
	19.1 Beginning of year	88,551,939	7,297,733	7,297,733
	19.2 End of period (Line 18 plus Line 19.1)	91,513,581	87,923,645	88,551,939

Note: Supplemental disclosures of cash flow information for non-cash transactions:		

EXHIBIT OF PREMIUMS, ENROLLMENT AND UTILIZATION

	1	Comprehe (Hospital &	ensive	4	5	6	7	8	9	10
	Total	2 Individual	3 Group	Medicare Supplement	Vision Only	Dental Only	Federal Employees Health Benefit Plan	Title XVIII Medicare	Title XIX Medicaid	Other
Total Members at end of:										
1. Prior Year	172,670	23	1,008	0	0	0	0	78,903	92,736	
2. First Quarter	176,799	23	900	0	0	0	0	80,809	95,067	
3. Second Quarter	178,379	23	794	0	0	0	0	80,944	96,618	
4. Third Quarter	0	0	0	0	0	0	0	0	0	
5. Current Year	0	0	0	0	0	0	0	0	0	
6. Current Year Member Months	1,062,462	140	5,283	0	0	0	0	485,317	571,722	
Total Member Ambulatory Encounters for Period:										
7 Physician	1,248,594	124	4,550	0	0	0	0	786,121	457,799	
8. Non-Physician	649,203	8	111	0	0	0	0	408,173	240,911	
9. Total	1,897,797	132	4,661	0	0	0	0	1,194,294	698,710	
10. Hospital Patient Days Incurred	45,681	3	77	0	0	0	0	34,771	10,830	
11. Number of Inpatient Admissions	9,343	1	22	0	0	0	0	6,134	3,186	
12. Health Premiums Written (a)	803,629,952	59,476	2,651,353	0	0	0	0	479,307,164	321,611,959	
13. Life Premiums Direct	0	0	0	0	0	0	0	0	0	
14. Property/Casualty Premiums Written	0	0	0	0	0	0	0	0	0	
15. Health Premiums Earned	791,387,285	59,476	2,614,455	0	0	0	0	480,287,914	308,425,440	
16. Property/Casualty Premiums Earned	0	0	0	0	0	0	0	0	0	
17. Amount Paid for Provision of Health Care Services.	680,886,744	31,586	2,092,083	0	0	0	0	398,727,021	280,036,054	
18. Amount Incurred for Provision of Health Care Services	664,748,503	25,717	2,133,532	0	0	0	0	394,306,754	268,282,500	

CLAIMS UNPAID AND INCENTIVE POOL, WITHHOLD AND BONUS (Reported and Unreported)

	Aging Analysis of Unpaid Claims					
1	2	3	4	5	6	7
Account	1 - 30 Days	31 - 60 Days	61 - 90 Days	91 - 120 Days	Over 120 Days	Total
Claims Unpaid (Reported)	•	-	•			
0299999 Aggregate accounts not individually listed-uncovered	0	0	0	0	0	0
0399999 Aggregate accounts not individually listed-covered	61,541,495		1,672,380	450,988	2,094,492	70,055,313
0499999 Subtotals	61,541,495	4,295,958	1,672,380	450,988	2,094,492	70,055,313
0599999 Unreported claims and other claim reserves						84,330,826
0699999 Total amounts withheld						1,291,092
0799999 Total claims unpaid						155,677,231
0899999 Accrued medical incentive pool and bonus amounts						11,064,732

UNDERWRITING AND INVESTMENT EXHIBIT

ANALYSIS OF CLAIMS UNPAID - PRIOR YEAR - NET OF REINSURANCE

ANALYSIS OF CLAIMS UNPAID - PRIOR Y						
	Claims		Liab	oility	5	6
	Year to		End of Curr	ent Quarter		
	1	2	3	4		
	_		_			Estimated Claim
	On	_	On			Reserve and
	Claims Incurred Prior	On	Claims Unpaid	On	Claims Incurred in	Claim Liability
	to January 1 of	Claims Incurred	Dec. 31	Claims Incurred	Prior Years	December 31 of
Line of Business	Current Year	During the Year	of Prior Year	During the Year	(Columns 1 + 3)	Prior Year
Comprehensive (hospital and medical)	93,141	756,296	20 , 156	255,430	113,297	261,742
1. Compensive (nospital and medical)	90, 141	730,290	20, 130	233,400	113,297	201,742
2. Medicare Supplement	0	0	0	0	0	0
	0	^	0	0	0	^
3. Dental Only	0	0	0	0	U	0
4. Vision Only	0	0	0	0	0	0
. vision only						
5. Federal Employees Health Benefits Plan	0	0	0	0	0	0
6. Title XVIII - Medicare	66,302,336	323,718,769	1,951,168	101, 166, 945	68,253,504	98,636,924
6. Title XVIII - Medicare	00,302,330		1,331,100	101, 100, 343	00,233,304	90,030,324
7 Title XIX - Medicaid	44,516,091	230,267,565	5,782,949	46,633,113	50,299,040	60,340,006
	, ,	, ,	, ,		, ,	
	0	0	0	0	•	•
8. Other health	0	0	0	0	0	0
9. Health subtotal (Lines 1 to 8)	110,911,568	554.742.630	7,754,273	148,055,488	118,665,841	159,238,672
0						
10. Healthcare receivables (a)	3,349,137	26,048,379		4,904,520	3,349,137	27, 155,046
11. Other non-health	0	n	n	0	n	٨
11. Outer non-neadur	0	0	0	0		
12. Medical incentive pools and bonus amounts	13,678,574	262,249	5,431,933	5,632,799	19,110,507	17, 175, 208
·	, , ,	, -	, ,	, ,		, ,
	404 044 005	F00 0F0 F00	40 400 000	440 700 707	404 407 044	440.050.004
13. Totals (Lines 9-10+11+12)	121,241,005	528,956,500	13, 186, 206	148,783,767	134,427,211	149,258,834

⁽a) Excludes \$ loans or advances to providers not yet expensed.

NOTES TO FINANCIAL STATEMENTS

1. SUMMARY OF SIGNIFICANT ACCOUNTING POLICIES AND GOING CONCERN

A. Accounting Practices

The statutory basis financial statements of UnitedHealthcare of New England, Inc. (the "Company") are presented on the basis of accounting practices prescribed or permitted by the Rhode Island Department of Business Regulation (the "Department").

The Department recognizes only statutory accounting practices prescribed or permitted by the State of Rhode Island (the "State") for determining and reporting the financial condition and results of operations of a health maintenance organization ("HMO"), for determining its solvency under Rhode Island Insurance Law. The State prescribes the use of the National Association of Insurance Commissioners' ("NAIC") Accounting Practices and Procedures manual ("NAIC SAP") in effect for the accounting periods covered in the statutory basis financial statements.

No significant differences exist between the practices prescribed or permitted by the State and the NAIC SAP which materially affect the statutory basis net income and capital and surplus, as illustrated in the table below:

					June 30,	ecember 31,
		SSAP#	F/S Page #	F/S Line #	2021	2020
Net	Income					
(1)	Company state basis (Page 4, Line 32, Columns 2 & 4)	XXX	XXX	XXX	\$ 39,734,789	\$ 49,489,810
(2)	State prescribed practices that are an increase/(decrease) from NAIC SAP:					
	Not Applicable				-	-
(3)	State permitted practices that are an increase/(decrease) from NAIC SAP: Not Applicable				-	-
(4)	NAIC SAP (1 - 2 - 3 = 4)	XXX	XXX	XXX	\$ 39,734,789	\$ 49,489,810
Сар	ital and Surplus					
(5)	Company state basis (Page 3, Line 33, Columns 3 & 4)	XXX	XXX	XXX	\$ 241,686,099	\$ 204,411,638
(6)	State prescribed practices that are an increase/(decrease) from NAIC SAP:					
(7)	Not Applicable State permitted practices that are an increase/(decrease) from NAIC SAP: Not Applicable				 - 	 -
(8)	NAIC SAP (5 - 6 - 7 = 8)	XXX	XXX	XXX	\$ 241,686,099	\$ 204,411,638

B. Use of Estimates in the Preparation of the Statutory Basis Financial Statements

No significant change.

C. Accounting Policy

- (1) No significant change.
- (2) The Company does not have any mandatory convertible securities or Securities Valuation Office of the NAIC ("SVO") identified funds (i.e.: exchange traded funds or bond mutual funds) in its bond portfolio.
- (3-5) No significant change.
- (6) U.S. government and agency securities and corporate debt securities include loan-backed securities (mortgage-backed securities and asset-backed securities), which are valued using the retrospective adjustment methodology. Prepayment assumptions for the determination of the book/adjusted carrying value, commonly referred to as amortized cost, of loan-backed securities are based on a three-month constant prepayment rate history obtained from external data source vendors. The Company's investment policy limits investments in nonagency residential mortgage-backed securities, including home equity and sub-prime mortgages, to 10% of total cash and invested assets. Total combined investments in mortgage-backed securities and asset-backed securities cannot exceed more than 30% of total cash and invested assets.

(7–13) No significant change.

D. Going Concern

The Company has the ability and will continue to operate for a period of time sufficient to carry out its commitments, obligations and business objectives.

2. ACCOUNTING CHANGES AND CORRECTIONS OF ERRORS

No significant change.

3. BUSINESS COMBINATIONS AND GOODWILL

A-D. No significant change.

4. DISCONTINUED OPERATIONS

A. Discontinued Operation Disposed of or Classified as Held for Sale

(1-4) No significant change.

- B. Change in Plan of Sale of Discontinued Operations Not applicable.
- C. Nature of any Significant Continuing Involvement with Discontinued Operations after Disposal Not applicable.
- D. Equity Interest Retained in the Discontinued Operation after Disposal Not applicable.

5. INVESTMENTS

A. Mortgage Loans, including Mezzanine Real Estate Loans

Not applicable.

B. Debt Restructuring

Not applicable.

C. Reverse Mortgages

Not applicable.

D. Loan-Backed Securities

- (1) U.S. government and agency securities and corporate debt securities include loan-backed securities (mortgage-backed securities and asset-backed securities), which are valued using the retrospective adjustment methodology. Prepayment assumptions for the determination of the book/adjusted carrying value, commonly referred to as amortized cost, of loan-backed securities are based on a three-month constant prepayment rate history obtained from external data source vendors.
- (2) The Company did not recognize any other-than-temporary impairments ("OTTIs") on loan-backed securities as of June 30, 2021.
- (3) The Company did not have any loan-backed securities with OTTIs to report by CUSIP as of June 30, 2021.

(4) The following table illustrates the fair value, gross unrecognized unrealized losses, and length of time that the loan-backed securities have been in a continuous unrecognized unrealized loss position as of June 30, 2021 and December 31, 2020:

	Jur	ne 30, 2021
The aggregate amount of unrealized losses:		
1. Less than 12 months	\$	401,203
2. 12 months or longer		5,332
The aggregate related fair value of securities with unrealized losses:		
1. Less than 12 months		28,915,135
2. 12 months or longer		1,419,467
	Decer	mber 31, 2020
The aggregate amount of unrealized losses:	Decer	mber 31, 2020
The aggregate amount of unrealized losses: 1. Less than 12 months	Decer \$	20,824
		•
1. Less than 12 months		20,824
Less than 12 months The state of th		20,824

- (5) The Company believes that it will continue to collect timely the principal and interest due on its loan-backed securities that have an amortized cost in excess of fair value. The unrealized losses were primarily caused by interest rate changes and not by unfavorable changes in the credit quality associated with these securities that impacted the assessment on collectability of principle and interest. At each reporting period, the Company evaluates available-for-sale debt securities for any credit-related impairment when the fair value of the investment is less than its amortized cost. The Company evaluated the expected cash flows, the underlying credit quality and credit ratings of the issuers, and the potential economic impacts of COVID-19 on the issuers, noting no significant credit deterioration since purchase. As of June 30, 2021, the unrealized loss on any security that the Company classified as intent to sell was not material to the Company's investment portfolio. Any other securities in an unrealized loss position as of June 30, 2021, the Company considers to be temporary.
- E. Dollar Repurchase Agreements and/or Securities Lending Transactions Not applicable.
- F. Repurchase Agreements Transactions Accounted for as Secured Borrowing Not applicable.
- **G.** Reverse Repurchase Agreements Transactions Accounted for as Secured Borrowing Not applicable.
- H. Repurchase Agreements Transactions Accounted for as a Sale Not applicable.
- I. Reverse Repurchase Agreements Transactions Accounted for as a Sale Not applicable.
- J. Real Estate Not applicable.
- K. Low-Income Housing Tax Credits Not applicable.
- L. Restricted Assets No significant change.
- M. Working Capital Finance Investments Not applicable.
- N. Offsetting and Netting of Assets and Liabilities

The Company does not have any offsetting or netting of assets and liabilities as it relates to derivatives, repurchase and reverse repurchase agreements, and securities borrowing and securities lending activities.

O. 5GI Securities

The Company does not have any investments with an NAIC designation of 5GI as of June 30, 2021 and December 31, 2020.

- **P.** Short Sales Not applicable.
- Q. Prepayment Penalty and Acceleration Fees No significant change.

R. Reporting Entity's Share of Cash Pool by Asset Type

The Company's investment in the qualified cash pool balance is \$81,294,916 and \$72,069,395 as of June 30, 2021 and December 31, 2020, respectively. The following table presents the percent share distribution by asset type of the total qualified cash pool balance as of June 30, 2021:

Asset Type	Percent Share
(1) Cash	0%
(2) Cash Equivalents	63%
(3) Short-Term Investments	37%
(4) Total	100%

6. JOINT VENTURES, PARTNERSHIPS, AND LIMITED LIABILITY COMPANIES

A-B. No significant change.

7. INVESTMENT INCOME

A-B. No significant change.

8. DERIVATIVE INSTRUMENTS

A-B. Not applicable.

9. INCOME TAXES

- **A–C.** No significant change.
- D. The ratio between the provision for federal income taxes incurred and net income before federal income taxes and net realized capital gains has changed from the prior year primarily due to the annual health insurer fee ("HIF") under Section 9010 of the Patient Protection and Affordable Care Act ("ACA"). In 2020, the HIF expense of \$24,707,253 was included in the statutory basis statements of operations but was non-deductible for income tax purposes. In accordance with the HIF repeal in January 2021, no HIF will be included in the statutory basis statements of operations in 2021 or thereafter.
- **E–I.** No significant change.

10. INFORMATION CONCERNING PARENT, SUBSIDIARIES, AND AFFILIATES

A-O. Material Related Party Transactions

No significant change.

11. **DEBT**

A–B. The Company had no outstanding debt with third-parties or outstanding Federal Home Loan Bank agreements during 2021 and 2020.

12. RETIREMENT PLANS, DEFERRED COMPENSATION, POSTEMPLOYMENT BENEFITS AND COMPENSATED ABSENCES, AND OTHER POSTRETIREMENT BENEFIT PLANS

A–I. The Company has no defined benefit plans, defined contribution plans, multiemployer plans, consolidated/holding company plans, postemployment benefits, and compensated absences plans and is not impacted by the Medicare Modernization Act on postretirement benefits, since all personnel are employees of United HealthCare Services, Inc. ("UHS"), which provides services to the Company under the terms of a management agreement (the "Agreement").

13. CAPITAL AND SURPLUS, DIVIDEND RESTRICTIONS, AND QUASI-REORGANIZATIONS

A–M. No significant change.

14. LIABILITIES, CONTINGENCIES AND ASSESSMENTS

A-F. No significant change.

15. LEASES

A-B. No significant change.

16. INFORMATION ABOUT FINANCIAL INSTRUMENTS WITH OFF-BALANCE-SHEET RISK AND FINANCIAL INSTRUMENTS WITH CONCENTRATIONS OF CREDIT RISK

(1-4) No significant change.

17. SALE, TRANSFER, AND SERVICING OF FINANCIAL ASSETS AND EXTINGUISHMENTS OF LIABILITIES

A–C. The Company did not participate in any transfers of receivables, financial assets, or wash sales as of June 30, 2021 or December 31, 2020.

18. GAIN OR LOSS TO THE REPORTING ENTITY FROM UNINSURED PLANS AND THE UNINSURED PORTION OF PARTIALLY INSURED PLANS

A-B. No significant change.

C. Medicare or Other Similarly Structured Cost Based Reimbursement Contract

The Medicare Part D program is a partially insured plan. The Company recorded a payable of \$137,890 as of June 30, 2021 and a receivable of \$7,316,254 as of December 31, 2020, for cost reimbursement under the Medicare Part D program for the catastrophic reinsurance and low-income member cost-sharing subsidies. The Company also recorded a receivable of \$4,703,603 and \$5,596,965 and also a payable of \$7,060,926 and \$2,377,532 at June 30, 2021 and December 31, 2020, respectively, for the Medicare Part D Coverage Gap Discount Program. The receivables and payables are recorded in amounts receivable relating to uninsured plans and liability for amounts held under uninsured plans, respectively, in the statutory basis statements of admitted assets, liabilities and capital and surplus.

The Company's Medicaid contract with the State includes provisions for various types of enhanced payments to participating providers. Funds are received from the State and the Company subsequently disburses these funds to providers as directed by the State. There is no risk to the Company as a result of these pass-through payments. The Company recorded a receivable of \$288,575 and \$0 as of June 30, 2021 and December 31, 2020, respectively and also a payable of \$2,702,033 and \$2,513,217 as of June 30, 2021 and December 31, 2020, respectively, in liability for amounts held under uninsured plans in the statutory basis statements of admitted assets, liabilities, and capital and surplus for the additional pass-through payments to providers.

19. DIRECT PREMIUM WRITTEN/PRODUCED BY MANAGING GENERAL AGENTS/THIRD-PARTY ADMINISTRATORS

No significant change.

20. FAIR VALUE MEASUREMENTS

The NAIC SAP defines fair value, establishes a framework for measuring fair value, and outlines the disclosure requirements related to fair value measurements. The fair value hierarchy is as follows:

Level 1 — Quoted (unadjusted) prices for identical assets in active markets.

Level 2 — Other observable inputs, either directly or indirectly, including:

- Quoted prices for similar assets in active markets;
- Quoted prices for identical or similar assets in nonactive markets (few transactions, limited information, noncurrent prices, high variability over time, etc.);
- Inputs other than quoted prices that are observable for the asset (interest rates, yield curves, volatilities, default rates, etc.);
- Inputs that are derived principally from or corroborated by other observable market data.

Level 3 — Unobservable inputs that cannot be corroborated by observable market data.

The estimated fair values of bonds, cash equivalents, and short-term investments (collectively "investment holdings") are based on quoted market prices, where available. The Company obtains one price for each security primarily from a third-party pricing service ("pricing service"), which generally uses quoted prices or other observable inputs for the determination of fair value. The pricing service normally derives the security prices through recently reported trades for identical or similar securities, making adjustments through the reporting date based upon available observable market information. For securities not actively traded, the pricing service may use quoted market prices of comparable instruments or discounted cash flow analyses, incorporating inputs that are currently observable in the markets for similar securities. Inputs that are often used in the valuation methodologies include, but are not limited to, non-binding broker quotes, benchmark yields, credit spreads, default rates and prepayment speeds. As the Company is responsible for the determination of fair value, it performs quarterly analyses on the prices received from the pricing service to determine whether the prices are reasonable estimates of fair value. Specifically, the Company compares the prices received from the pricing service to a secondary pricing source; prices reported by its custodian, its investment consultant and third-party investment advisors. Additionally, the Company compares changes in the reported market values and returns to relevant market indices to test the reasonableness of the reported prices. The Company's internal price verification procedures and review of fair value methodology documentation provided by independent pricing services have not historically resulted in an adjustment in the prices obtained from the pricing service.

In instances in which the inputs used to measure fair value fall into different levels of the fair value hierarchy, the fair value measurement has been determined based on the lowest-level input that is significant to the fair value measurement in its entirety. The Company's assessment of the significance of a particular item to the fair value measurement in its entirety requires judgment, including the consideration of inputs specific to the asset or liability.

A. Fair Value

(1) Fair Value Measurements at Reporting Date

The following tables present information about the Company's financial assets that are measured and reported at fair value at June 30, 2021 and December 31, 2020, in the statutory basis statements of admitted assets, liabilities, and capital and surplus according to the valuation techniques the Company used to determine their fair values:

				June 30, 202	1	
Description for Each Class of Asset or Liability		(Level 1)	(Level 2)	(Level 3)	Net Asset Value (NAV)	Total
a. Assets at fair value:						
Perpetual preferred stock:						
Industrial and misc	\$	-	\$ -	\$ -	\$ -	\$ -
Parent, subsidiaries, and affiliates				<u>-</u>	<u> </u>	<u>-</u>
Total perpetual preferred stocks	_	-				
Bonds:						
U.S. governments		2,357,506	-	-	-	2,357,506
Industrial and misc		-	-	-	-	-
Hybrid securities		-	-	-	-	-
Parent, subsidiaries, and affiliates		-				
Total bonds	_	2,357,506				2,357,506
Common stock:						
Industrial and misc		-	-	-	-	-
Parent, subsidiaries, and affiliates		-				
Total common stock		<u> </u>				
Derivative assets:						
Interest rate contracts		-	-	-	-	-
Foreign exchange contracts		-	-	-	-	-
Credit contracts		-	-	-	-	-
Commodity futures contracts		-	-	-	-	-
Commodity forward contracts						
Total derivatives		-	-	-	-	-
Money-market funds		9,964,246	-	-	-	9,964,246
Qualified cash pool		81,294,916	-	-	-	81,294,916
Separate account assets	_	-				
Total assets at fair value/NAV	\$	93,616,668	<u>\$ - </u>	\$ -	\$ -	\$ 93,616,668
b. Liabilities at fair value:						
Derivative liabilities	\$	-	\$ -	\$ -	\$ -	\$ -
Total liabilities at fair value	\$	-	<u>\$ - </u>	\$ -	\$ -	<u> - </u>

	December 31, 2020										
Description for Each Class of Asset or Liability	(Level 1)	(Level 2)	(Level 3)	Net Asset Value (NAV)	Total						
Assets at fair value: Perpetual preferred stock: Industrial and misc Parent, subsidiaries, and affiliates	\$ - 	\$ - 	\$ - 	\$ - 	\$ - 						
Total perpetual preferred stocks	<u> </u>										
Bonds: U.S. governments Industrial and misc Hybrid securities Parent, subsidiaries, and affiliates	4,492,494 - - - -	- - - -	- - - -	- - - -	4,492,494 - - - -						
Total bonds	4,492,494				4,492,494						
Common stock: Industrial and misc Parent, subsidiaries, and affiliates	<u>-</u>	<u>-</u>	<u>-</u>	<u>-</u>	<u> </u>						
Total common stock					<u> </u>						
Derivative assets: Interest rate contracts Foreign exchange contracts Credit contracts Commodity futures contracts Commodity forward contracts	- - - - -	- - - - -	- - - - -	- - - - -	- - - - -						
Total derivatives	-	-	-	-	-						
Money-market funds Qualified cash pool Separate account assets	17,208,562 72,069,395 	- - -	- - -	- - -	17,208,562 72,069,395 						
Total assets at fair value/NAV	\$ 93,770,451	\$ -	\$ -	\$ -	\$ 93,770,451						
b. Liabilities at fair value:											
Derivative liabilities	\$ -	<u>\$ - </u>	<u>\$ - </u>	<u>\$ - </u>	\$						
Total liabilities at fair value	\$ -	\$ -	\$ -	\$ -	\$ -						

- (2) The Company does not have any financial assets with a fair value hierarchy of Level 3 that were measured and reported at fair value for the six months ended June 30, 2021 and the year ended December 31, 2020.
- (3) Transfers between fair value hierarchy levels, if any, are recorded as of the beginning of the reporting period in which the transfer occurs. There were no transfers between Levels 1, 2, or 3 of any financial assets or liabilities during the six months ended June 30, 2021 and the year ended December 31, 2020.
- (4) The Company has no investments reported with a fair value hierarchy of Level 2 or Level 3 as of June 30, 2021 and December 31, 2020 and therefore has no valuation technique to disclose.
- (5) The Company has no derivative assets and liabilities to disclose.
- **B.** Fair Value Combination Not applicable.

C. Aggregate Fair Value Hierarchy

The aggregate fair value by hierarchy of all financial instruments as of June 30, 2021 and December 31, 2020, is presented in the table below:

				Ju ne, 30 2021			
Type of Financial Instrument	Aggregate Fair Value	Admitted Assets	(Level 1)	(Level 2)	(Level 3)	Net Asset Value (NAV)	Not Practicable (Carrying Value)
U.S. government and agency securities	\$ 81,507,604	\$ 78,308,895	\$ 35,852,430	\$ 45,655,174	\$ -	\$ -	\$ -
State and agency municipal securities	29,394,908	27,624,823	-	29,394,908	-	-	-
City and county municipal securities	22,299,029	21,061,369	-	22,299,029	-	-	-
Corporate debt securities	151,979,336	150,195,059	-	151,979,336	-	-	-
Cash equivalents	91,259,162	91,259,162	91,259,162				
Total bonds and cash equivalents	\$ 376,440,039	\$ 368,449,308	\$ 127,111,592	\$ 249,328,447	<u>\$ -</u>	<u> - </u>	<u> - </u>

	December 31, 2020											
Type of	Aggregate	Adm itte d				Net Asset Value	Not Practicable					
Financial Instrument	Fair Value	Assets	(Level 1)	(Level 2)	(Level 3)	(NAV)	(Carrying Value)					
U.S. government and agency securities	\$ 84,641,635	\$ 79,845,942	\$ 38,274,497	\$ 46,367,138	\$ -	\$ -	\$ -					
State and agency municipal securities	29,959,570	27,898,482	-	29,959,570	-	-	-					
City and county municipal securities	21,776,444	20,277,713	-	21,776,444	-	-	-					
Corporate debt securities	140,970,401	136,340,155	-	140,970,401	-	-	-					
Cash equivalents	89,277,957	89,277,957	89,277,957									
Total bonds and cash equivalents	\$ 366,626,007	\$ 353,640,249	\$ 127,552,454	\$ 239,073,553	\$ -	\$ -	\$ -					

- D. Not Practicable to Estimate Fair Value Not applicable.
- E. Investments Measured Using the NAV Practical Expedient Not applicable.

21. OTHER ITEMS

COVID-19 Trends and Uncertainties

The COVID-19 pandemic continues to evolve and the ultimate impact on the Company and its statutory basis results of operations, financial condition and cash flows remains unknown and is dependent on the future pacing of the pandemic and general economic uncertainty.

A–I. No significant change.

22. EVENTS SUBSEQUENT

Subsequent events have been evaluated through August 12, 2021, which is the date these statutory basis financial statements were available for issuance.

TYPE I — Recognized Subsequent Events

Any material Type I events subsequent to June 30, 2021, have been recognized in the statutory basis financial statements and corresponding disclosures.

TYPE II — Non-Recognized Subsequent Events

There are no material non-recognized Type II events that require disclosure.

23. REINSURANCE

A-E. No significant change.

24. RETROSPECTIVELY RATED CONTRACTS AND CONTRACTS SUBJECT TO REDETERMINATION

- A-B. No significant change.
- **C.** Pursuant to the ACA, the Company's commercial business is subject to retrospectively rated features based on the actual medical loss ratios experienced on the commercial lines of business and redetermination features for premium adjustments for changes to each member's health scores based on guidelines determined by the ACA. The total amount of direct premiums written for the commercial lines of business for which a portion is subject to the retrospectively rated and redetermination features was \$2,710,829 and \$6,336,048, representing 0% of total direct premiums written as of June 30, 2021 and December 31, 2020, respectively.

Pursuant to the ACA, the Company's Medicare business is subject to retrospectively rated features based on the actual medical loss ratios experienced on the Medicare line of business and redetermination features for premium adjustments for changes to each member's health scores based on guidelines determined by CMS. The formula is calculated pursuant to the ACA guidance. The total

amount of direct premiums written for the Medicare line of business for which a portion is subject to the retrospectively rated and redetermination features was \$479,307,164 and \$905,136,716, representing 60% and 62% of total direct premiums written as of June 30, 2021 and December 31, 2020, respectively.

The Company has Medicare Part D risk-corridor amounts from CMS which are subject to a retrospectively rated feature related to Part D premiums. The Company has estimated accrued retrospective premiums related to certain Part D premiums based on guidelines determined by CMS. The formula is tiered and based on the bid medical loss ratio. The amount of Medicare Part D direct premiums written subject to the retrospectively rated feature was \$15,391,828 and \$29,625,019, representing 2% of total direct premiums written as of June 30, 2021 and December 31, 2020, respectively.

CMS has released the final Medicaid Managed Care Rule which is subject to each State's administration elections. This rule is the first major update to the Medicaid Managed Care regulations in more than a decade. Many items including a minimum loss ratio requirement were implemented for contracts with an effective date starting on or after July 1, 2017 while other elements of the regulation will be implemented over the following decade. Pursuant to the regulations, for contracts effective on or after July 1, 2017 premiums associated with the Company's Medicaid line of business is subject to retrospectively rated features based on the actual medical loss ratios experienced on this product. The calculation is pursuant to the Medicaid Managed Care guidance. The total amount of direct premiums written for the Medicaid line of business for which a portion is subject to the retrospectively rated and redetermination features was \$321,611,959 and \$555,196,168, representing 40% and 38% of total direct premiums written as of June 30, 2021 and December 31, 2020, respectively.

D. The Company is required to maintain specific minimum loss ratios on the comprehensive commercial and Medicare lines of business. The Company's actual loss ratios on the comprehensive commercial was in excess of the minimum requirements and as a result, no minimum medical loss ratio rebate liability was required to be established at June 30, 2021 and December 31, 2020. The following table discloses the minimum medical loss ratio rebate liability for the Medicare line of business which is included in aggregate health policy reserves in the statutory basis statements of admitted assets, liabilities, and capital and surplus for the six months ended June 30, 2021 and the year ended December 31, 2020:

	1	2 Small Group	3 Large Group	4 Other Categories	5
	Individual	Employer	Employer	with Rebates	Total
Prior reporting year					
(1) Medical loss ratio rebates incurred	\$ -	\$ -	\$ -	\$ 27,406,965	\$ 27,406,965
(2) Medical loss ratio rebates paid	-	-	-	-	-
(3) Medical loss rebates unpaid	-	-	-	27,472,424	27,472,424
(4) Plus reinsurance assumed amounts	XXX	XXX	XXX	XXX	-
(5) Less reinsurance ceded amounts	XXX	XXX	XXX	XXX	-
(6) Rebates unpaid net of reinsurance	XXX	XXX	XXX	XXX	27,472,424
Current reporting year-to-date					
(7) Medical loss ratio rebates incurred	-	36,561	-	721,442	758,003
(8) Medical loss ratio rebates paid	-	-	-	-	-
(9) Medical loss rebates unpaid	-	36,561	-	28,193,866	28,230,427
(10) Plus reinsurance assumed amounts	XXX	XXX	XXX	XXX	
(11) Less reinsurance ceded amounts	XXX	XXX	XXX	XXX	
(12) Rebates unpaid net of reinsurance	XXX	XXX	XXX	XXX	28,230,427

E. Risk-Sharing Provisions of the Affordable Care Act

(1) The Company has accident and health insurance premiums in 2021 and 2020 subject to the risk-sharing provisions of the ACA.

The ACA imposed fees and premium stabilization provisions on health insurance issuers offering comprehensive commercial health insurance. The three premium stabilization programs are commonly referred to as the 3Rs – risk adjustment, reinsurance, and risk corridors.

Risk Adjustment – The permanent risk adjustment program, designed to mitigate the potential impact of adverse selection and provide stability for health insurance issuers, applies to all non-grandfathered plans not subject to transitional relief in the individual and small group markets both inside and outside of the insurance exchanges. The risk adjustments and distributions are calculated using a high-cost risk pool which adds a reinsurance-like element to this program. The operation of the high-cost risk pools excludes a percentage of costs above a threshold level determined by federal regulations. The program operates two national high-cost risk pools, one for individuals and one for small groups. The data used by CMS to determine the risk adjustment amount is subject to risk adjustment data validation audits along with the true-up to the final CMS report, which may result in a material change to arrive at the final risk adjustment amount from the initial risk adjustment estimate recorded. The risk adjustment data validation audit for 2017 and 2018 have been finalized and any adjustments included in net premium income in the statutory basis financial statements in the period in which the amount became known. The remaining audits for the open years have not been completed. Estimates related to the open years have incorporated CMS Final Rule on Amendments to the U.S. Department of Health &

Human Services ("HHS") operated Risk Adjustment Data Validation under the ACA's HHS-operated Risk Adjustment Program published December 1, 2020 and any estimated amounts receivable from or due to CMS are included in accrued retrospective premiums, and aggregate health policy reserves, respectively, in the statutory basis statements of assets, liabilities, and capital and surplus. Premium adjustments pursuant to the risk adjustment program are accounted for as premium subject to redetermination and user fees are accounted for as assessments.

Reinsurance – The transitional reinsurance program was designed to protect issuers in the individual market from an expected increase in large claims due to the elimination of preexisting condition limitations. The transitional reinsurance program was effective from 2014 through 2016 and applied to all issuers of major medical commercial products and third-party administrators. Contributions attributable to enrollees in ACA compliant individual plans, including program administrative costs, were accounted for as ceded premium and payments received were accounted for as ceded benefit recoveries. The portion of the individual contributions earmarked for the U.S. Treasury was accounted for as an assessment. Contributions made for enrollees in fully insured plans other than ACA compliant individual plans, including program administrative costs and payments to the U.S. Treasury, were treated as assessments.

Risk Corridors – The temporary risk corridors program, designed to provide some aggregate protection against variability for issuers in the individual and small group markets during the period 2014 through 2016, applied to Qualified Health Plans in the individual and small group markets both inside and outside of the insurance exchanges.

June 30, 2021

(2) The following table presents the current year impact of risk-sharing provisions of the ACA on assets, liabilities and operations.

a. Permanent ACA Risk Adjustment Program

i. Ferniahent ACA Risk Aujustinent Frogram	Jui	16 30, 202 1
<u>Assets</u>		
 Premium adjustments receivable due to ACA Risk Adjustment (including high risk pool payments) 	\$	123,431
<u>Liabilities</u>		
2. Risk adjustment user fees payable for ACA Risk Adjustment		3,801
Premium adjustments payable due to ACA Risk Adjustment (including high risk pool premium)		454,598
Operations (Revenue & Expense)		
4. Reported as revenue in premium for accident and health		
contracts (written/collected) due to ACA Risk Adjustment		(87,866)
Reported in expenses as ACA risk adjustment user fees (incurred/paid)		1,495
Transitional ACA Reinsurance Program		
<u>Assets</u>		
Amounts recoverable for claims paid due to ACA Reinsurance Amounts recoverable for claims unpoid due to ACA Reinsurance (Control liability)	\$	-
 Amounts recoverable for claims unpaid due to ACA Reinsurance (Contra Liability) Amounts receivable relating to uninsured plans for 		-
contributions for ACA Reinsurance		_
<u>Liabilities</u>		
Liabilities for contributions payable due to ACA Reinsurance		
- not reported as ceded premium		-
5. Ceded reinsurance premiums payable due to ACA Reinsurance		-
6. Liability for amounts held under uninsured plans contributions		
for ACA Reinsurance		-
Operations (Revenue & Expense)		
7. Ceded reinsurance premiums due to ACA Reinsurance		-
8. Reinsurance recoveries (income statement) due to ACA		
reinsurance payments or expected payments 9. ACA Reinsurance contributions - not reported as ceded premium		-
Temporary ACA Risk Corridors Program		_
Assets		
Accrued retrospective premium due to ACA Risk Corridors	\$	
Liabilities	Ψ	-
Reserve for rate credits or policy experience rating refunds		
due to ACA Risk Corridors		_
Operations (Revenue & Expense)		
Effect of ACA Risk Corridors on net premium income (paid/received)		-
4. Effect of ACA Risk Corridors on change in reserves for rate credits		-
-		

(3) The following table is a rollforward of the prior year ACA risk-sharing provisions for asset and liability balances, along with reasons for adjustments to prior year balances:

						rences	Adjus	stments		the Repo	Salances as of orting Date
	the Pri on Busine before De of the P	d During ior Year ess Written ecember 31 rior Year	the Curr on Busine before De of the P	or Paid as of rent Year ess Written cember 31 rior Year	Prior Year Accrued Less Payments (Col 1 - 3)	Prior Year Accrued Less Payments (Col 2 - 4)	To Prior Year Balances	To Prior Year Balances	•	Cumulative Balance from Prior Years (Col 1 - 3 + 7)	Cumulative Balance from Prior Years (Col 2 - 4 + 8)
	1 Receivable	2 (Payable)	3 Receivable	4 (Payable)	5 Receivable	6 (Payable)	7 Receivable	8 (Payable)	Ref	9 Receivable	10 (Payable)
Permanent ACA Risk Adjustment Program 1. Premium adjustment receivable (including high risk pool payments) 2. Premium adjustment (payable)	\$ 7,922	\$ -	\$ -	\$ -	\$ 7,922	\$ -	\$ (7,922)	\$ -	Α	\$ -	\$ -
(including high risk pool premium)		(251,223)				(251,223)		(192,039)	В		(443,262)
Subtotal ACA Permanent Risk Adjustment Program	7,922	(251,223)			7,922	_(251,223)	(7,922)	(192,039)			(443,262)
b. Transitional ACA Reinsurance Program 1. Amounts recoverable for claims paid 2. Amounts recoverable for claims	-	-	-	-	-	-	-	-	С	-	-
unpaid (contra liability) 3. Amounts receivable relating to uninsured plans	-	-	-	-	-	-	-	-	D E	-	-
 Liabilities for contributions payable due to ACA Reinsurance—not 	-	_	_	-	_	_	_	-	_	-	-
reported as ceded premium 5. Ceded reinsurance premiums payable 6. Liability for amounts held under	-	-	-	-	-	-	-	-	F G	-	-
uninsured plans									Н		
 Subtotal ACA Transitional Reinsurance Program 											
Temporary ACA Risk Corridors Program Accrued retrospective premium Reserve for rate credits or policy	-	-	-	-	-	-	-	-	ı	-	-
experience rating refunds									J		
Subtotal ACA Risk Corridors Program											
d. Total for ACA Risk-Sharing Provisions	\$ 7,922	\$ (251,223)	\$ -	\$ -	\$ 7,922	\$(251,223)	\$ (7,922)	\$ (192,039)		\$ -	\$ (443,262)
Explanation of Adjustments											

A. The risk adjustment receivable as of December 31, 2020 utilized paid claims through October 31, 2020. As of the Reporting Date, the risk adjustment receivable related to prior periods was adjusted based on the CMS' Summary Report on Permanent Risk Adjustment Transfers for the 2020 Benefit Year. The risk adjustment receivable was further adjusted based on CMS' Updated Summary Report of 2017 Benefit Year Risk Adjustment Data Validation Adjustments to Risk Adjustment Transfers published January 15, 2021 and CMS' Final Rule amending Risk Adjustment Data Validation beginning with the 2019 Benefit Year.

(4) The Company does not have any risk corridor receivables or payables to present in the table below.

	Accrue	ed Dur	ina the	Prior		Received or Paid as of				Differences			Adjustments					Unsettled Balances as of the Reporting Date				
	Year o Befor	n Busi e Dece		/ritten 31 of	the (Busine	the Current Year on Business Written Before December 31 of the Prior Year		Before Accrued Accrued		To Prior To Prior Year Year Balances Balances		r	Cumulative Balance from Prior Years (Col 1–3+7)		n E	Cumulative Balance from Prior Years (Col 2–4+8)						
	1		2	2	3		4	4		5		6		7	8			9		10		
Risk Corridors Program Year:	Recei	vable	(Paya	able)	Receiv	able	(Pay	able)	Recei	vable	(Pay	/able)	Rece	ivable	(Payal	ole)	Ref	Receivable		(Payable)		
a. 2014																						
Accrued retrospective premium Reserve for rate credits or policy experience rating refunds	\$	-	\$	-	\$		\$	-	\$	-	\$	-	\$	-	\$	-	A B	\$ -	\$	-		
b. 2015																						
1. Accrued retrospective premium		-		-		-		-		-		-		-		-	С	-		-		
Reserve for rate credits or policy experience rating refunds		-		-		-		-		-		-		-		-	D	-		-		
c. 2016																						
Accrued retrospective premium Reserve for rate credits or policy experience rating refunds		-		-		-		-		-		-		-		-	E F	-		-		
d. Total for Risk Corridors	\$	-	\$		\$	-	\$	-	\$	-	\$	-	\$	-	\$	-		\$ -	\$	-		

Explanation of Adjustments

А. В.

D.

E. F.

Adjustment Data Validation Adjustments to Risk Adjustment Transfers published January 15, 2021 and CMS' Final Rule amending Risk Adjustment Data Validation beginning with the 2019 Benefit Year.

B. The risk adjustment payable as of December 31, 2020 utilized paid claims through October 31, 2020. As of the Reporting Date, the risk adjustment receivable related to prior periods was adjusted based on the CMS' Summary Report on Permanent Risk Adjustment Transfers for the 2020 Benefit Year. The risk adjustment payable was further adjusted based on CMS' Updated Summary Report of 2017 Benefit Year Risk Adjustment Data Validation Adjustments to Risk Adjustment Transfers published January 15, 2021 and CMS' Final Rule amending Risk Adjustment Data Validation beginning with the 2019 Benefit Year.

C. NIA

D. NIA

F. NIA

G. NIA

H. NIA

J. NIA

J. NIA

(5) The following table discloses ACA risk corridor receivable balances by risk corridor program year.

	1			2	3		4	5		6
Risk Corridors Program Year:	Estimated A to be Filed of Amount File CMS	r Final	Amou Impair	Accrued ints for ment or Reasons	ts received n CMS	(G	sset Balance Gross of Non- admissions) (1-2-3)	admitted nount	Net Ad	mitted Asset (4-5)
a. 2014	\$	763	\$	-	\$ 763	\$	-	\$ -	\$	-
b. 2015		-		-	-		-	-		-
c. 2016		-		-	-		-	-		
d. Total (a+b+c)	\$	763	\$	-	\$ 763	\$	-	\$ -	\$	-

25. CHANGE IN INCURRED CLAIMS AND CLAIMS ADJUSTMENT EXPENSES

A. Changes in estimates related to the prior year incurred claims are included in total hospital and medical expenses in the current year in the statutpory basis statements of operations. The following tables disclose paid claims, incurred claims, and the balance in claims unpaid, accrued medical incentive pool and bonus amounts, aggregate health claim reserves, health care and other amounts receivable and reinsurance recoverables at June 30, 2021 and December 31, 2020:

			June 30, 2021	
	Current Year Incurred Claims		Prior Years Incurred Claims	Total
Beginning of year claim reserve Paid claims—net of health care receivables	\$ -	\$	(176,413,879)	\$ (176,413,879)
and reinsurance recoveries collected	555,250,754		124,305,060	679,555,814
End of year claim reserve	 153,688,288		13,186,205	 166,874,493
Incurred claims excluding the change in health care receivables and reinsurance recoverables as presented below	708,939,042		(38,922,614)	670,016,428
Beginning of year health care receivables and reinsurance recoverables End of year health care receivables	-		27,441,823	27,441,823
and reinsurance recoverables	 (31,198,775)	_	(3,350,833)	 (34,549,608)
Total incurred claims	\$ 677,740,267	\$	(14,831,624)	\$ 662,908,643

^{*}Health care receivables excludes provider loans and advances not yet expensed of \$0 and \$0 for 2021 and 2020, respectively.

		December 31, 2020	
	Current Year Incurred Claims	Prior Years Incurred Claims	Total
Beginning of year claim reserve Paid claims—net of health care receivables*	\$ -	\$ (151,373,360)	\$ (151,373,360)
and reinsurance recoveries collected	1,044,046,238	106,165,372	1,150,211,610
End of year claim reserve	167,761,422	8,652,457	176,413,879
Incurred claims excluding the change in health care receivables and reinsurance recoverables as presented below	1,211,807,660	(36,555,531)	1,175,252,129
Beginning of year health care receivables* and reinsurance recoverables End of year health care receivables*	-	39,718,857	39,718,857
and reinsurance recoverables	(25,952,298)	(1,489,525)	(27,441,823)
Total incurred claims	\$ 1,185,855,362	\$ 1,673,801	\$ 1,187,529,163

^{*}Health care receivables excludes provider loans and advances not yet expensed of \$0 and \$538 for 2020 and 2019, respectively.

The liabilities for claims unpaid, accrued medical incentive pool and bonus amounts, aggregate health claim reserves, net of health care receivable and reinsurance recoverables as of December 31, 2020 was \$148,972,056. As of June 30, 2021, \$124,305,060 has been paid for incurred claims attributable to insured events of prior years. Reserves remaining for prior years, net of healthcare receivable and reinsurance recoverables are now \$9,835,372 as a result of re-estimation of unpaid claims. Therefore, there has been

\$14,831,624 favorable prior year development since December 31, 2020 to June 30, 2021. The primary drivers consist of the favorable change of \$10,201,278 in retroactivity for inpatient, outpatient and physician, and \$7,186,510 as a result of a favorable change in the provision for adverse deviations in experience, partially offset by an unfavorable change of \$1,860,462 in risk share activity. At December 31, 2020, the Company recorded \$1,673,801 unfavorable prior year development related to a change of \$4,211,757 in risk share, \$1,517,501 in stop loss, \$1,094,628 in provider settlement; \$956,444 in capitation, \$352,418 in reinsurance, and \$313,668 in retroactivity for inpatient, outpatient and physician; partially offset by favorable development of \$6,716,777 as a result of a favorable change in the provision for adverse deviations in experience. Original estimates are increased or decreased, as additional information becomes known regarding individual claims, which could have an impact to the accruals for medical loss ratio rebates and retrospectively rated contracts. As a result of the prior year effects, on a regular basis, the Company adjusts revenue and the corresponding liability and/or receivable related to retrospectively rated policies and the impact of the change is included as a component of change in unearned premium reserves and reserve for rate credits in the statutory basis statements of operations.

The Company incurred claims adjustment expenses ("CAE") of \$26,106,991 and \$51,311,487 for the six months ended June 30, 2021 and the year ended December 31, 2020, respectively. These costs are included in the management service fees paid by the Company to UHS as a part of the Agreement. The following table discloses paid CAE, incurred CAE, and the balance in unpaid CAE reserve for the six months ended June 30, 2021 and the year ended December 31, 2020:

	J	une 30, 2021	Dec	ember 31, 2020
Total claims adjustment expenses Less: current year unpaid claims adjustment expenses Add: prior year unpaid claims adjustment expenses	\$	26,106,991 (1,246,733) 1,156,247	\$	51,311,487 (1,156,247) 1,153,055
Total claims adjustment expenses paid	\$	26,016,505	\$	51,308,295

B. The Company did not make any significant changes in methodologies and assumptions used in the calculation of the liability for claims unpaid and unpaid CAE in 2021.

26. INTERCOMPANY POOLING ARRANGEMENTS

A-G. No significant change.

27. STRUCTURED SETTLEMENTS

A-B. No significant change.

28. HEALTH CARE RECEIVABLES

A. Pharmacy rebates receivable are recorded when reasonably estimated or billed by the affiliated pharmaceutical benefit manager in accordance with pharmaceutical rebate contract provisions. Information used to support rebates billed to the manufacturer is based on utilization information gathered by the pharmaceutical benefit manager and adjusted for significant changes in pharmaceutical contract provisions.

The Company evaluates admissibility of all pharmacy rebates receivable based on the administration of each underlying pharmaceutical benefit management agreement. The Company has non-admitted and excluded all pharmacy rebates receivable that do not meet the admissibility criteria of SSAP No. 84, Health Care and Government Insured Plan Receivables ("SSAP No. 84") from the statutory basis statements of admitted assets, liabilities, and capital and surplus.

For each pharmaceutical management agreement for which a portion of the total pharmacy rebates receivable can be admitted based on the admissibility criteria of SSAP No. 84, the pharmacy rebate transaction history is summarized as follows:

Quarter	Estimated Pharmacy Rebates as Reported on Financial Statements	Pharmacy Rebates as Billed or Otherwise Confirmed	Actual Rebates Received within 90 Days of Billing	Actual Rebates Received within 91 to 180 Days of Billing	Actual Rebates Received More than 180 Days After Billing
6/30/2021	\$ 20,430,061	\$ 6,780,389	\$ -	\$ -	\$ -
3/31/2021	20,367,318	19,916,759	11,173,065	-	-
12/31/2020	17,188,497	16,964,198	13,469,974	2,890,964	-
9/30/2020	16,857,695	16,821,678	13,841,799	2,368,500	116,813
6/30/2020	16,884,654	16,760,247	13,566,548	2,525,664	127,341
3/31/2020	17,052,463	16,926,346	6,371,604	10,225,103	146,298
12/31/2019	15,187,697	15,467,640	11,383,470	2,790,752	970,601
9/30/2019	14,964,097	15,113,632	11,002,671	2,720,992	1,185,623
6/30/2019	15,219,293	15,203,189	10,377,693	4,284,234	381,289
3/31/2019	15,373,602	15,079,376	11,918,966	1,747,268	1,290,277
12/31/2018	12,522,148	12,843,533	10,450,747	2,323,116	544,559
9/30/2018	12,395,796	12,875,873	9,647,796	1,994,735	980,936

Of the amount reported as health care and other amounts receivable, \$28,809,765 and \$23,350,606 relates to pharmacy rebates receivable as of June 30, 2021 and December 31, 2020, respectively.

In addition, the Company also admitted \$3,370,427 and \$2,141,391 for receivables from the State of Rhode Island for the stop loss program as of June 30, 2021 and December 31, 2020, respectively, which are included in health care and other amounts receivable in the statutory basis statements of admitted assets, liabilities, and capital and surplus.

B. The Company does not have any risk-sharing receivables.

29. PARTICIPATING POLICIES

No significant change.

30. PREMIUM DEFICIENCY RESERVES

The Company has not recorded any PDR as of June 30, 2021 and December 31, 2020. The analysis of PDR was completed as of June 30, 2021 and December 31, 2020. The Company did consider anticipated investment income when calculating the PDR.

The following table summarizes the Company's PDR as of June 30, 2021 and December 31, 2020:

	June 3	0, 2021	
1. Liability carried for premium deficiency reserves	\$	-	
2. Date of the most recent evaluation of this liability	06/30/2021		
3. Was anticipated investment income utilized in this calculation?	Yes X	No	
	Decembe	r 31, 2020	
Liability carried for premium deficiency reserves	Decembe \$	r 31, 2020 -	
Liability carried for premium deficiency reserves Date of the most recent evaluation of this liability	\$	- 1/2020	

31. ANTICIPATED SALVAGE AND SUBROGATION

No significant change.

GENERAL INTERROGATORIES

PART 1 - COMMON INTERROGATORIES

GENERAL

1.1	1.1 Did the reporting entity experience any material transactions requiring the filing of Disclosure of Material Transactions with the State of Domicile, as required by the Model Act?						
1.2	If yes, has the report been filed with the domiciliary state?			Yes [] No []			
2.1	Has any change been made during the year of this statement in the char reporting entity?			Yes [] No [X]			
2.2	If yes, date of change:		<u>-</u>				
3.1	Is the reporting entity a member of an Insurance Holding Company Syste is an insurer? If yes, complete Schedule Y, Parts 1 and 1A.			Yes [X] No []			
3.2	Have there been any substantial changes in the organizational chart sind	ce the prior quarter end?		Yes [] No [X]			
3.3	If the response to 3.2 is yes, provide a brief description of those changes	S .					
3.4	Is the reporting entity publicly traded or a member of a publicly traded gro	oup?		Yes [X] No []			
3.5	If the response to 3.4 is yes, provide the CIK (Central Index Key) code is	sued by the SEC for the entity/group	o	0000731766			
4.1	Has the reporting entity been a party to a merger or consolidation during If yes, complete and file the merger history data file with the NAIC.	the period covered by this statemen	nt?	Yes [] No [X]			
4.2	If yes, provide the name of the entity, NAIC Company Code, and state of ceased to exist as a result of the merger or consolidation.	f domicile (use two letter state abbre	viation) for any entity that has				
	1 Name of Entity	2 NAIC Company Code	3 State of Domicile				
		The Company Cours	State of Borniero				
5.	If the reporting entity is subject to a management agreement, including the in-fact, or similar agreement, have there been any significant changes really yes, attach an explanation.	hird-party administrator(s), managin egarding the terms of the agreement	g general agent(s), attorney- or principals involved? Yes [] No [X] N/A [
6.1	State as of what date the latest financial examination of the reporting en	tity was made or is being made	<u>-</u>	12/31/2018			
6.2	6.2 State the as of date that the latest financial examination report became available from either the state of domicile or the reporting entity. This date should be the date of the examined balance sheet and not the date the report was completed or released.						
6.3	State as of what date the latest financial examination report became avaithe reporting entity. This is the release date or completion date of the exidate).	amination report and not the date of	the examination (balance sheet	06/11/2020			
6.4 6.5	By what department or departments? Rhode Island Department of Business Regulation Have all financial statement adjustments within the latest financial examistatement filed with Departments?	ination report been accounted for in	a subsequent financial] No [] N/A [X			
6.6	Have all of the recommendations within the latest financial examination is	report been complied with?	Yes [] No [] N/A [X			
 7.1 Has this reporting entity had any Certificates of Authority, licenses or registrations (including corporate registration, if applicable) suspended or revoked by any governmental entity during the reporting period? 							
7.2	If yes, give full information:						
8.1	8.1 Is the company a subsidiary of a bank holding company regulated by the Federal Reserve Board?						
8.2	If response to 8.1 is yes, please identify the name of the bank holding co	ompany.					
8.3	Is the company affiliated with one or more banks, thrifts or securities firm	ns?		Yes [X] No []			
8.4	If response to 8.3 is yes, please provide below the names and location (cregulatory services agency [i.e. the Federal Reserve Board (FRB), the O Insurance Corporation (FDIC) and the Securities Exchange Commission	office of the Comptroller of the Curre	ncy (OCC), the Federal Deposit				
	11	2	3 4 5	6			
	Affiliate Name Optum Bank, Inc. Sa	Location (City, State) It Lake City, UT		SECN0			

1	2	3	4	5	6
Affiliate Name	Location (City, State)	FRB	OCC	FDIC	SEC
Optum Bank. Inc.	Salt Lake City. UT	NO	NO	YES	NO
	,,				

GENERAL INTERROGATORIES

9.1	Are the senior officers (principal executive officer, principal financial officer, principal accounting officer or controller, or persons performing similar functions) of the reporting entity subject to a code of ethics, which includes the following standards? (a) Honest and ethical conduct, including the ethical handling of actual or apparent conflicts of interest between personal and professional relationships; (b) Full, fair, accurate, timely and understandable disclosure in the periodic reports required to be filed by the reporting entity; (c) Compliance with applicable governmental laws, rules and regulations; (d) The prompt internal reporting of violations to an appropriate person or persons identified in the code; and (e) Accountability for adherence to the code.	Yes [X] No []
9.11	If the response to 9.1 is No, please explain:	
9.2 9.21 9.3 9.31	Has the code of ethics for senior managers been amended? If the response to 9.2 is Yes, provide information related to amendment(s). Non-material updates to existing code Have any provisions of the code of ethics been waived for any of the specified officers? If the response to 9.3 is Yes, provide the nature of any waiver(s).	Yes [X] No [] Yes [] No [X]
10.1	FINANCIAL Does the reporting entity report any amounts due from parent, subsidiaries or affiliates on Page 2 of this statement? If yes, indicate any amounts receivable from parent included in the Page 2 amount:	
	INVESTMENT	
11.1 11.2	Were any of the stocks, bonds, or other assets of the reporting entity loaned, placed under option agreement, or otherwise made available for use by another person? (Exclude securities under securities lending agreements.)	Yes [] No [X]
12. 13. 14.1 14.2	If yes, please complete the following:	0
	1 Prior Year-End Book/Adjusted Carrying Value	2 Current Quarter Book/Adjusted Carrying Value
	Bonds	\$0
	Preferred Stock \$ 0	\$0
	Common Stock	\$0
	Short-Term Investments \$ 0	\$0
	Mortgage Loans on Real Estate	\$0
4.26	All Other\$0	\$0
4.27	Total Investment in Parent, Subsidiaries and Affiliates (Subtotal Lines 14.21 to 14.26)	\$0
4.28	Total Investment in Parent included in Lines 14.21 to 14.26 above\$	\$
15.1	Has the reporting entity entered into any hedging transactions reported on Schedule DB?	Vac [] aaV
	If yes, has a comprehensive description of the hedging program been made available to the domiciliary state?	
16.	For the reporting entity's security lending program, state the amount of the following as of the current statement date:	
	16.1 Total fair value of reinvested collateral assets reported on Schedule DL, Parts 1 and 2.	\$0
	16.2 Total book adjusted/carrying value of reinvested collateral assets reported on Schedule DL, Parts 1 and 2	\$0
		¢

GENERAL INTERROGATORIES

For all agreements th		al or Safekeeping Agreements of equirements of the NAIC Financia	of the NAIC Finar		Handbook?	Yes	[X]	No [
			Custodian Address Global Liquidity Services, 1 Wall St, 14th Floor, New York NY 1 50 S. LaSalle, Chicago, IL 60675					
For all agreements the location and a complete		n the requirements of the NAIC F	Financial Condition	on Examiners Handbook, μ	provide the name,			
1 Name	(s)	2 Location(s)		3 Complete Expla	anation(s)			
Have there been any If yes, give full information	• •	name changes, in the custodian(s	s) identified in 17	.1 during the current quart	er?	Yes] No	х] с
1 Old Cust	odian	2 New Custodian		S Change	4 Reason			
make investment dec	isions on behalf of th	estment advisors, investment ma he reporting entity. For assets the hent accounts"; "handle securit	at are managed i ties"]					
	1 Name of Firm o	r Individual	2 Affiliatio	1				
BlackRock Financial	Management, Inc		U					
DWS Investment Mana	gement Americas Inc		U					
17.5097 For those firm	ns/individuals listed i	in the table for Question 17.5, do nore than 10% of the reporting er	o any firms/indivi ntity's invested a	duals unaffiliated with the resets?	eporting entity (i.e.	Yes	[X]	No [
17.5098 For firms/ind	ividuals unaffiliated v under management a	with the reporting entity (i.e. design aggregate to more than 50% of the	gnated with a "U he reporting enti) listed in the table for Quoy's invested assets?	estion 17.5, does the	Yes	[X]	No [
For those firms or ind table below.	ividuals listed in the	table for 17.5 with an affiliation o	code of "A" (affilia	ted) or "U" (unaffiliated), p	rovide the information for t	the		
1		2		3	4		5 Investm	nent
Central Registration Depository Number		Name of Firm or Individual		egal Entity Identifier (LEI)	Registered With		Managei Agreem (IMA) F	ment nent
107105	BlackRock Financia	Name of Firm of Individual	54	egar Entity Identifier (LET) 9300LVXYTVJKE13M84	SEC Registered With		(IIVIA) F 10	
104518	DWS Investment Man	nagement Americas Inc.	CZ	B3K4EEEX8QVCT3B128	SEC		VO	
		poses and Procedures Manual o					[X]	No [
a. Documentation security is not	n necessary to permi	orting entity is certifying the follow t a full credit analysis of the secu	•	•	•			
c. The insurer ha	s an actual expectati	ntracted interest and principal pa on of ultimate payment of all cor GI securities?	ntracted interest			Yes	[] 1	No [
c. The insurer ha Has the reporting enti By self-designating P a. The security wa b. The reporting e c. The NAIC Desi on a current pri d. The reporting e	s an actual expectati ity self-designated 50 LGI securities, the re as purchased prior to rentity is holding capita gnation was derived a vate letter rating helo entity is not permitted	on of ultimate payment of all cor GI securities?	ntracted interest	of each self-designated Pl rted for the security. in its legal capacity as a N state insurance regulators. the SVO.	.GI security: RSRO which is shown			
c. The insurer ha Has the reporting enti By self-designating P a. The security wa b. The reporting e c. The NAIC Desi on a current pri d. The reporting e Has the reporting enti	s an actual expectati ity self-designated 50 LGI securities, the re as purchased prior to intity is holding capita gnation was derived vate letter rating helo entity is not permitted ity self-designated PL	on of ultimate payment of all cor GI securities?	lowing elements Designation repo y an NAIC CRP examination by PL security with	of each self-designated Pl rted for the security. in its legal capacity as a N state insurance regulators. the SVO.	.GI security:		, [] ,	
c. The insurer ha Has the reporting enti By self-designating P a. The security wa b. The reporting e c. The NAIC Desi on a current pri d. The reporting e Has the reporting enti By assigning FE to a FE fund: a. The shares we b. The reporting ha January 1, 201 d. The fund only o e. The current rep	s an actual expectation ity self-designated 50 LGI securities, the reas purchased prior to apply the security is holding capital and the security is holding capital and the security is not permitted ity self-designated PL Schedule BA non-rease purchased prior to sentity is holding capital displayed a public credit rating.	on of ultimate payment of all cor GI securities? porting entity is certifying the foll January 1, 2018. al commensurate with the NAIC I from the credit rating assigned b by the insurer and available for to share this credit rating of the LGI securities? gistered private fund, the reportir	lowing elements Designation reports of an NAIC CRP examination by PL security with mig entity is certification. Designation reports Designation reports	of each self-designated Pl rted for the security. in its legal capacity as a N state insurance regulators. the SVO.	.GI security: RSRO which is shown of each self-designated y as an NRSRO prior to			

GENERAL INTERROGATORIES

PART 2 - HEALTH

1. Operating Percentages:

	1.1 A&H loss percent		86.6 %
	1.2 A&H cost containment percent		2.5 %
	1.3 A&H expense percent excluding cost containment expenses		7.7 %
2.1	Do you act as a custodian for health savings accounts?		Yes [] No [X]
2.2	If yes, please provide the amount of custodial funds held as of the reporting date	\$	
2.3	Do you act as an administrator for health savings accounts?		Yes [] No [X]
2.4	If yes, please provide the balance of the funds administered as of the reporting date	.\$	
3.	Is the reporting entity licensed or chartered, registered, qualified, eligible or writing business in at least two states?		Yes [X] No []
3.1	If no, does the reporting entity assume reinsurance business that covers risks residing in at least one state other than the state of domicile of the reporting entity?		Yes [] No []

Showing	All New Reinsurance	Trootice Current	Voor to Dato

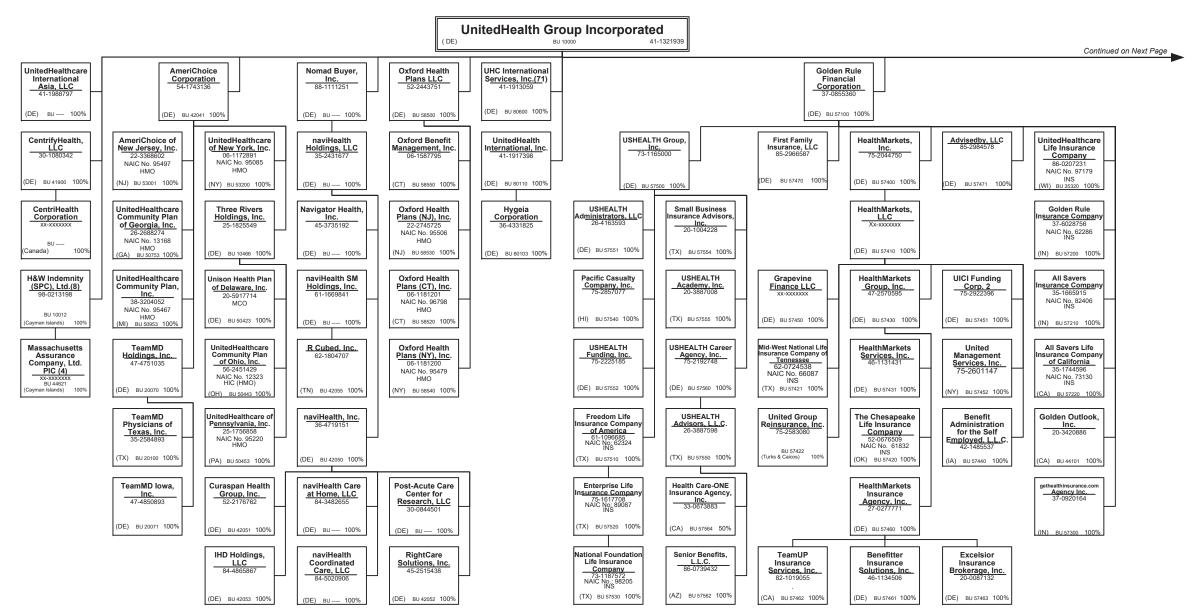
Showing All New Reinsurance Treaties - Current Year to Date 1 2 3 4 5 6 7 8 9 10										
1 NAIC	2	3 4	5	6 Type of		8	9 Certified Reinsurer	10 Effective Date of Certified		
Company Code	ID Number	Effective Date Name of Reinsurer	Domiciliary Jurisdiction	Reinsurance Ceded	Type of Business Ceded	Type of Reinsurer	Rating (1 through 6)	Reinsurer		
								ſ		
·								 		
										
	ļ							 		
								<u> </u>		
								L		
·								 		
								<u> </u>		
	1							<u></u>		
				-			ļ	<u> </u>		
<u> </u>	 			-			 	<u> </u>		
	†			-						
								L		
								}		
·	-							ſ		
	 							 		
								L		
										
								ſ		
· · · · · · · · · · · · · · · · · · ·								 		
· · · · · · · · · · · · · · · · · · ·										
										
								ſ		
	t									
· · · · · · · · · · · · · · · · · · ·								L		
								h		
	-							ſ		
·	†									
	1							ļ		
				-			ļ	<u> </u>		
ļ	 			-				[
	†			-						
	I									
	ļ									
	İ			-						
	ļ									
				-				t		
	 			-						
·										
	l		1	1		L	1			

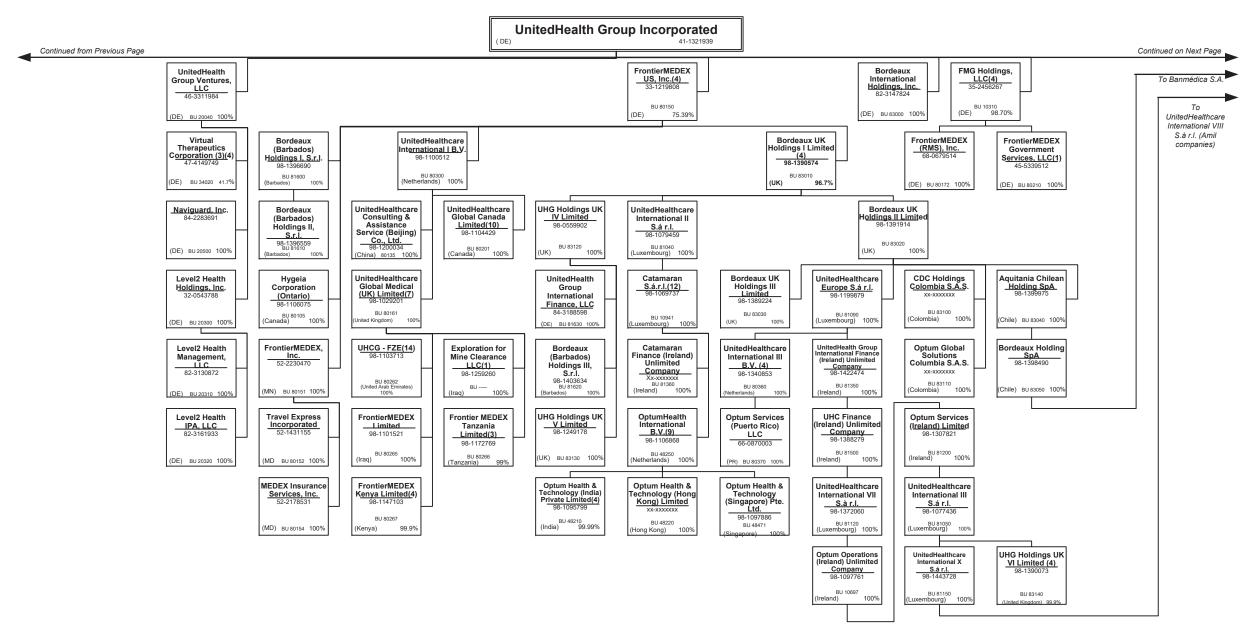
SCHEDULE T - PREMIUMS AND OTHER CONSIDERATIONS

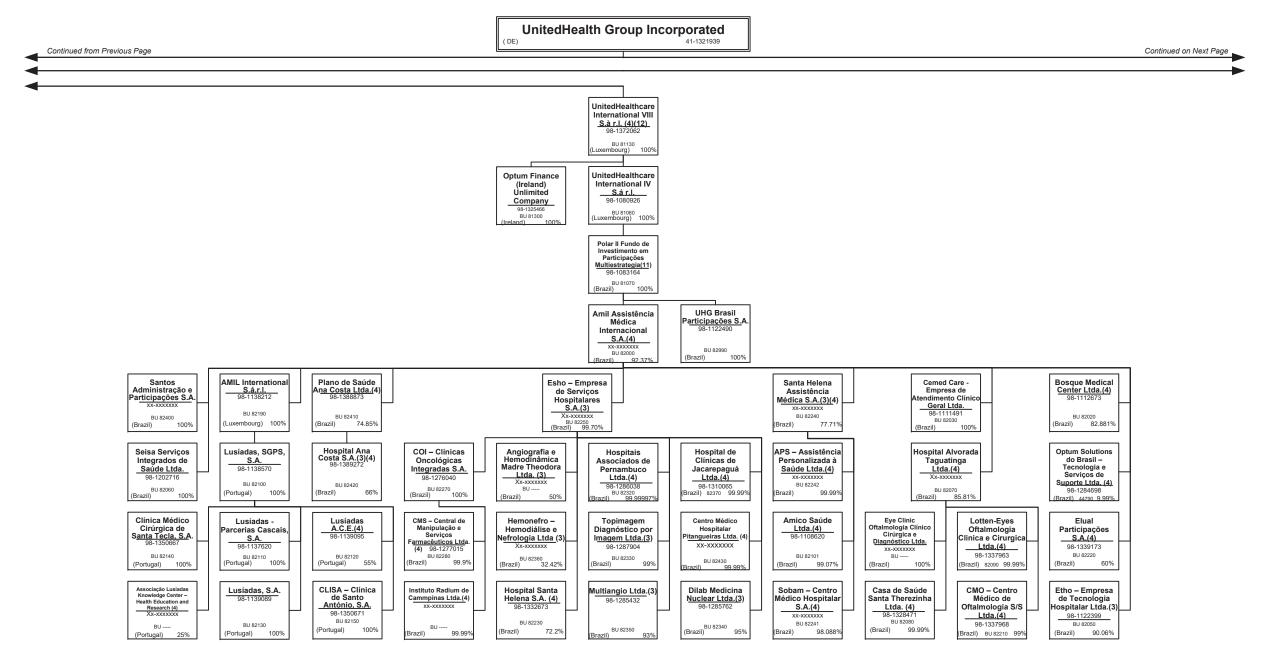
Current Year to Date - Allocated by States and Territories

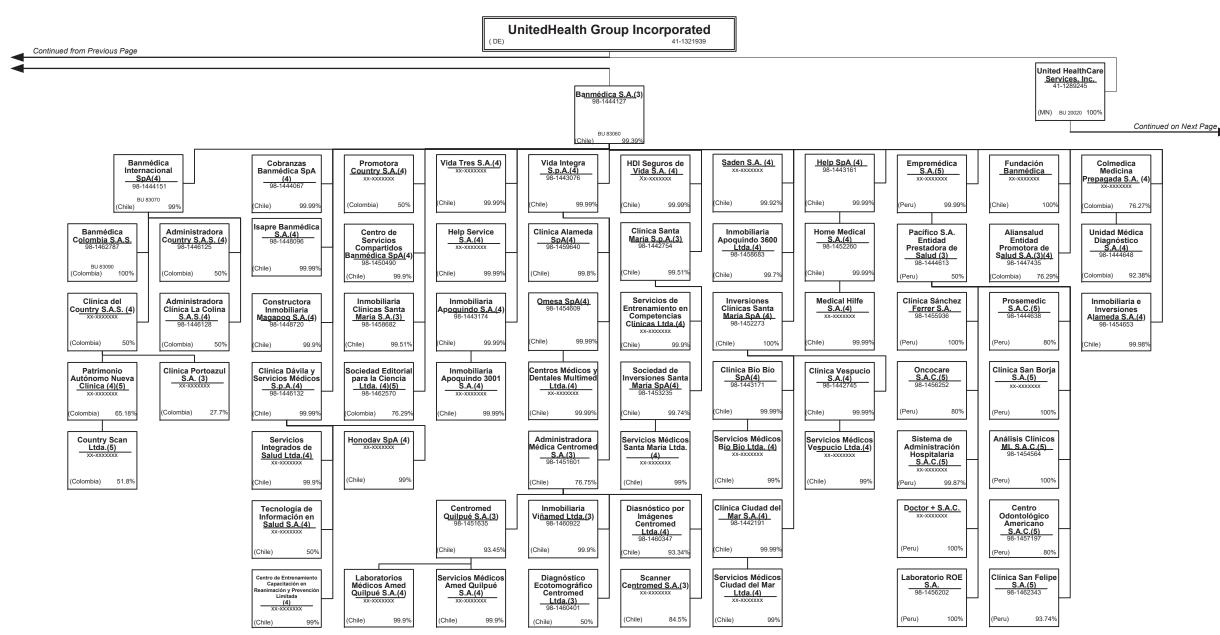
			1					rect Business O				
				2	3	4	5	6 Federal Employees Health	7 Life and Annuity	8	9	10
	States, etc.		Active Status (a)	Accident and Health Premiums	Medicare Title XVIII	Medicaid Title XIX	CHIP Title XXI	Benefits Program Premiums	Premiums & Other Considerations	Property/ Casualty Premiums	Total Columns 2 Through 8	Deposit-Type Contracts
1.	Alabama		N	0	0	0	0	0	0	0	0	
2.	Alaska		N	0	0	0	0	0	0	0	0	
3.	Arizona	ΑZ	N	0	0	0	0	0	0	0	0	
4.	Arkansas	AR	N	0	0	0	0	0	0	0	0	
5.	California	CA	N	0	0	0	0	0	0	0	0	
6.	Colorado	CO	N	0	0	0	0	0	0	0	0	
7.	Connecticut	CT	N	0	0	0	0	0	0	0	0	
8.	Delaware	DE	N	0	0	0	0	0	0	0	0	
9.	District of Columbia .	DC	N	0	0	0	0	0	0	0	0	
10.	Florida	FL	N	0	0	0	0	0	0	0	0	
11.	Georgia	GA	N	0	0	0	0	0	0	0	0	
12.	Hawaii	HI	N	0	0	0	0	0	0	0	0	
13.	Idaho	ID	N	0	0	0	0	0	0	0	0	
14.	Illinois	IL	N	0	0	0	0	0	0	0	0	
15.	Indiana	IN	N	0	0	0	0	0	0	0	0	
16.	lowa	IA	N	0	0	0	0	0	0	0	0	
17.	Kansas		N	0	0	0	0	0	0	0	0	
18.	Kentucky	KY	NN	0	0	0	0	0	0	0	n	
	Louisiana	LA	N	0	0	0	0	0	0	0	0	
	Maine	ME	N	0	0	0	0	0	0	0	0	
21.	Maryland		N	0	0	0	0	0	0	0	0	
	•		l	0	84 . 528 . 138	0	0	0	0		84,528,138	
	Massachusetts		L N	0	84,528,138	0	0		0	0	04,020,138	<u> </u>
	Michigan Minnesota		N N	0	0	0	0	0	0	0	0	
			N N									
	Mississippi			0	0	0	0	0	0	0	0	
26.	Missouri		N	0	0	0	0	0	0	0	0	
	Montana		N	0	0	0	0	0	0	0	0	
	Nebraska		N	0	0	0	0	0	0	0	0	
	Nevada	li li	N	0	0	0	0	0	0	0	0	
30.	New Hampshire	NH	L	0	<i>7</i> 6,511,796	0	0	0	0	0	76,511,796	
31.	New Jersey	NJ	N	0	0	0	0	0	0	0	0	
32.	New Mexico	NM	N	0	0	0	0	0	0	0	0	
33.	New York	NY	N	0	0	0	0	0	0	0	0	
34.	North Carolina	NC	N	0	0	0	0	0	0	0	0	
35.	North Dakota	ND	N	0	0	0	0	0	0	0	0	
36.	Ohio	ОН	N	0	0	0	0	0	0	0	0	
37.	Oklahoma	ок	N	0	0	0	0	0	0	0	0	
38.	Oregon	OR	N	0	0	0	0	0	0	0	0	
	Pennsylvania		I	0	132, 145, 945	0	0	0	0	0	132, 145, 945	
40.	Rhode Island		<u>-</u>	2,710,829	142,001,617	321,611,959	0	0	0	0	466,324,405	
41.	South Carolina		N	0	0	021,011,000	0	0	0	0	0	
42.	South Dakota		N	0	0	0	0	0	0	0	0	
	Tennessee		N	0	0	0	0	0	0	0	0	
44.	Texas	TX	NN	0	0	0	0	0	0	0	٥	
											0	
			N	0	0	0	0	0	0	0	0	·
46.	Vermont		L	0	44, 119, 668	0	0	0	0	0	44, 119, 668	
	Virginia		N	0	0	0	0	0	0	0	0	
	Washington		N	0	0	0	0	0	0	0	0	
	West Virginia		N	0	0	0	0	0	0	0	0	
	Wisconsin		N	0	0	0	0	0	0	0	0	ļ
51.			N	0	0	0	0	0	0	0	0	
52.	American Samoa		N	0	0	0	0	0	0	0	0	ļ
53.	Guam		N	0	0	0	0	0	0	0	0	
54.	Puerto Rico		N	0	0	0	0	0	0	0	0	
55.	U.S. Virgin Islands	VI	N	0	0	0	0	0	0	0	0	ļ
56.	Northern Mariana											
	Islands		N	0	0	0	0	0	0	0	0	
57.	Canada	CAN	N	0	0	0	0	0	0	0	0	
58.	Aggregate Other											
	Aliens		XXX	0	0	0	0	0	0	0	0	ļ0
59.	Subtotal		XXX	2,710,829	479,307,164	321,611,959	0	0	0	0	803,629,952	0
60.	Reporting Entity Contributions for En	nplovee										
	Benefit Plans	,	XXX	0	0	0	0	0	0	0	0	
61.	Totals (Direct Busine	ess)	XXX	2,710,829	479,307,164	321,611,959	0	0	0	0	803,629,952	0
	DETAILS OF WRITE			,,020	.,,	, , , , , , , , , , , , , , , , , , , ,		,		İ	,, 0,002	Ī
58001.			XXX									
58002.			XXX							l	I	
58003.			XXX								I	
	Summary of remainir	ng									T	
	write-ins for Line 58 f											
	overflow page		XXX	0	0	0	0	0	0	0	0	0
58999.	Totals (Lines 58001 t											
	58003 plus 58998)(L	ine 58									_	
	above)		XXX	0	0	0	0	0	0	0	0	(

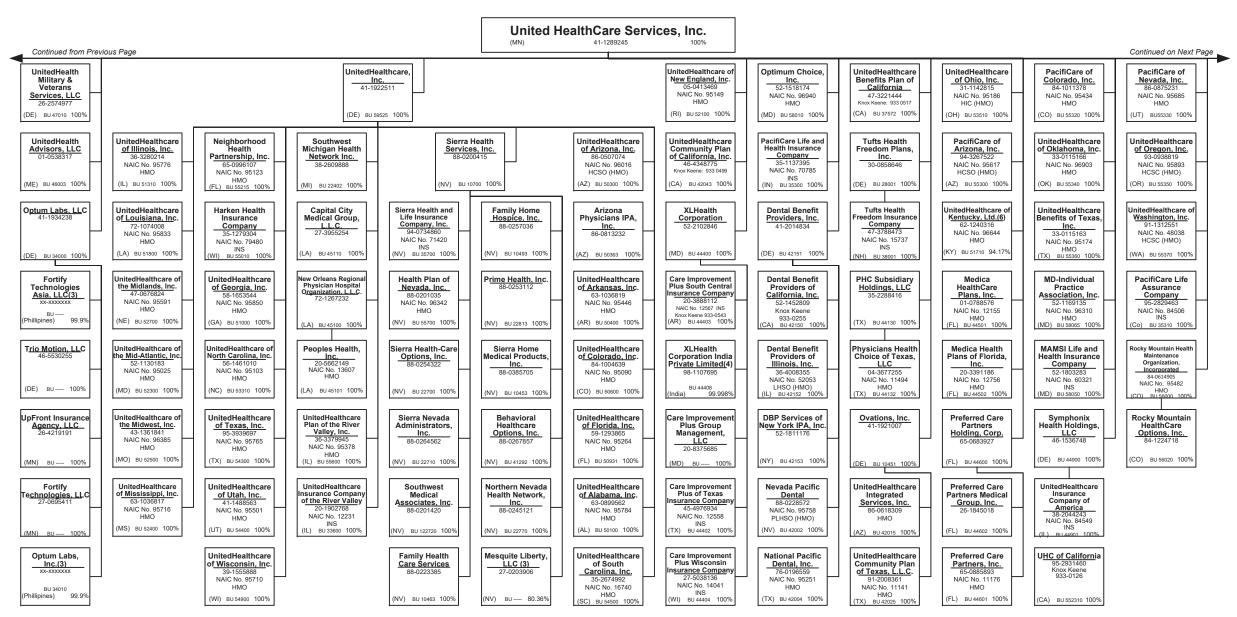
(a) Active Status Counts:		
L - Licensed or Chartered - Licensed Insurance carrier or domiciled RRG	<u>5</u> F	R - Registered - Non-domiciled RRGs
E - Eligible - Reporting entities eligible or approved to write surplus lines in the state	0 0	Q - Qualified - Qualified or accredited reinsurer.
N - None of the above - Not allowed to write business in the state5	2	
Premiums are allocated by state based on geographic market.		

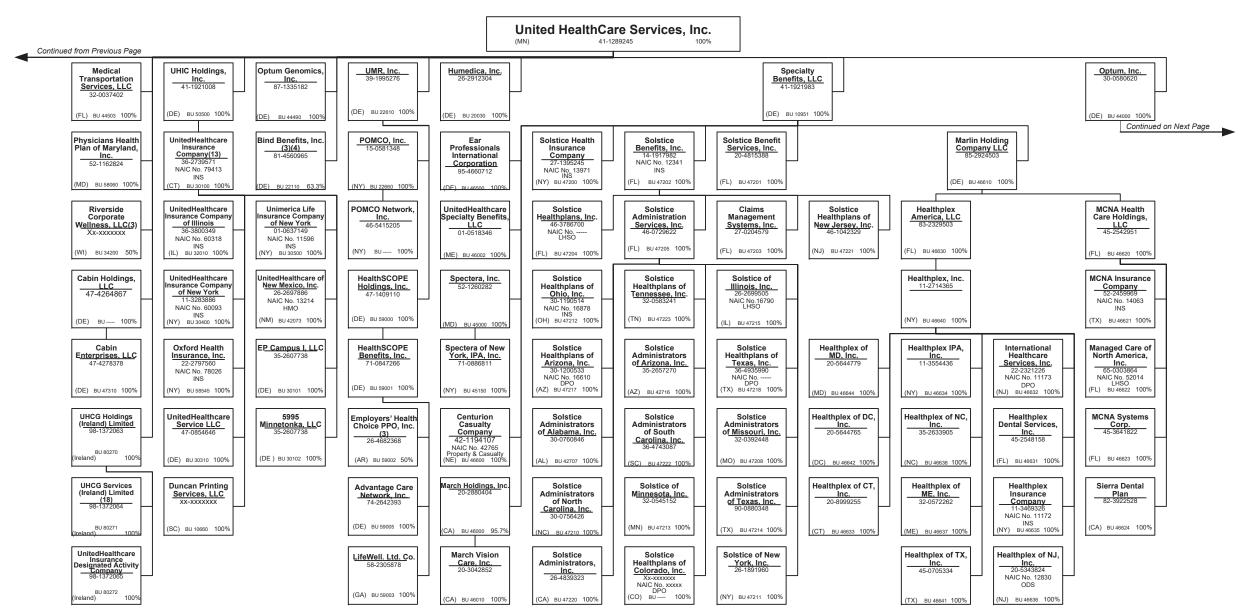


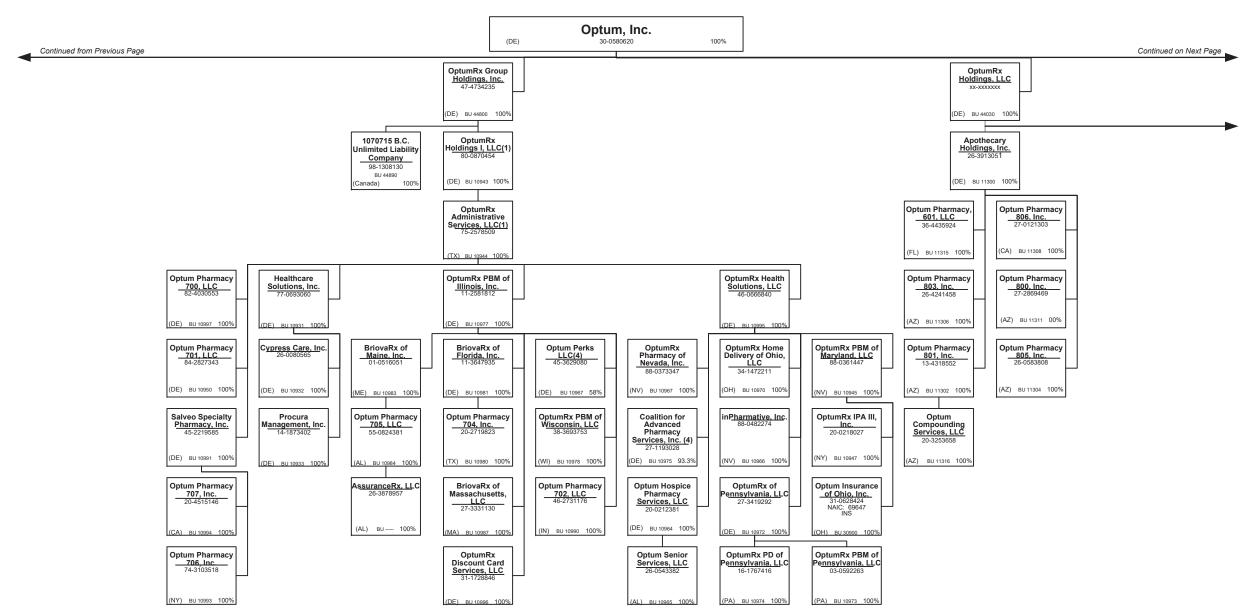


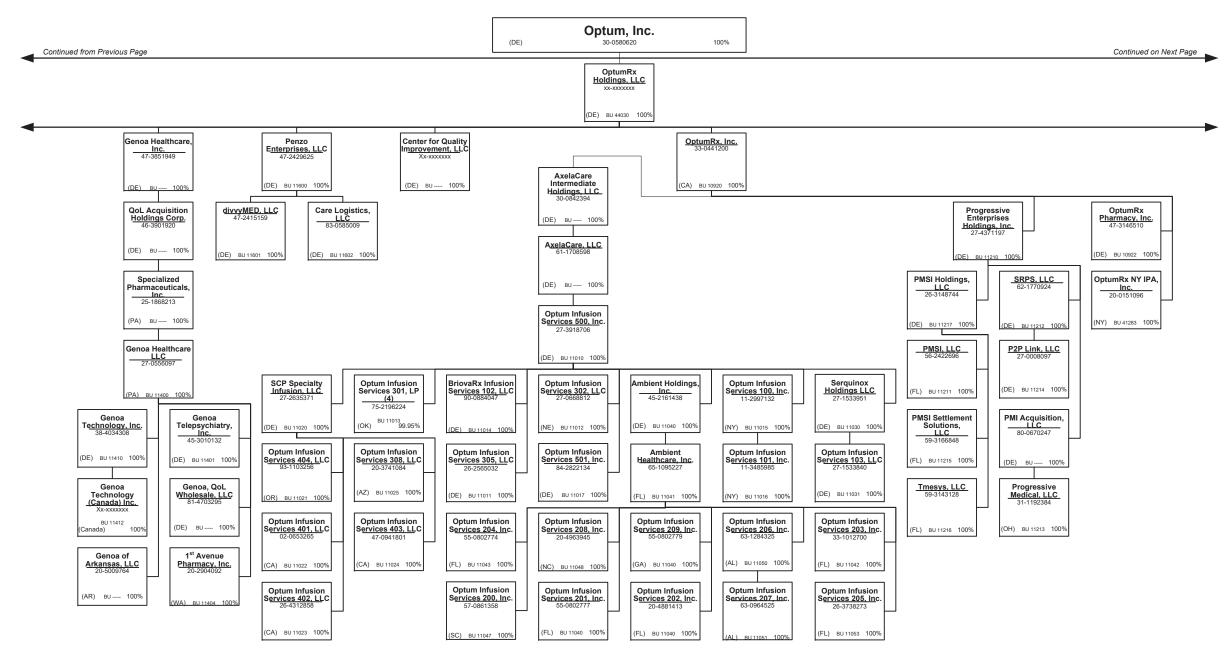


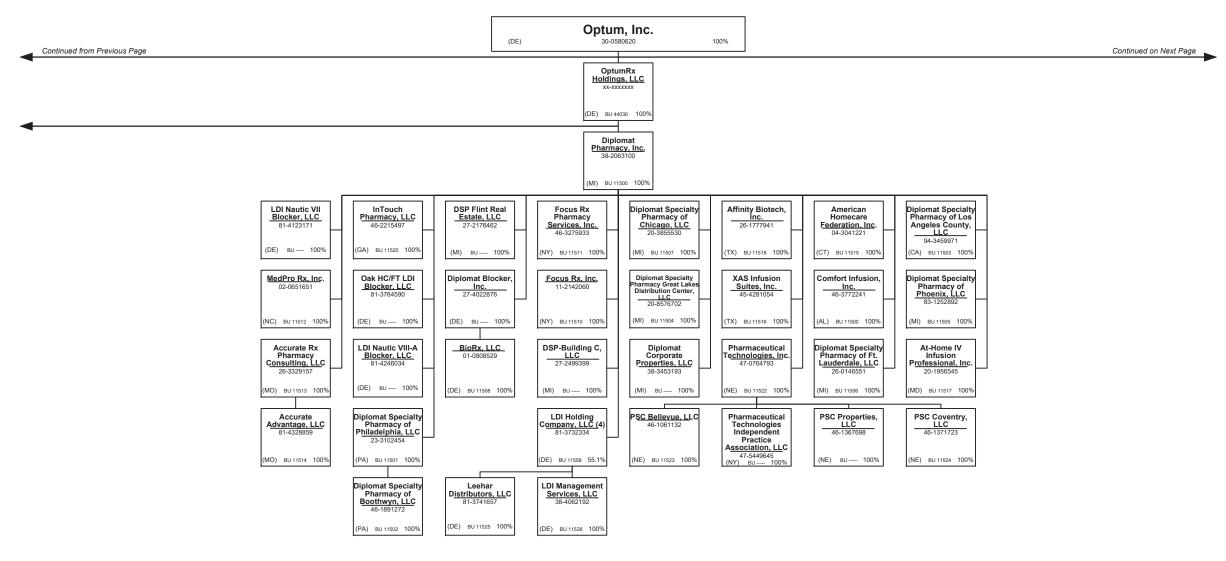


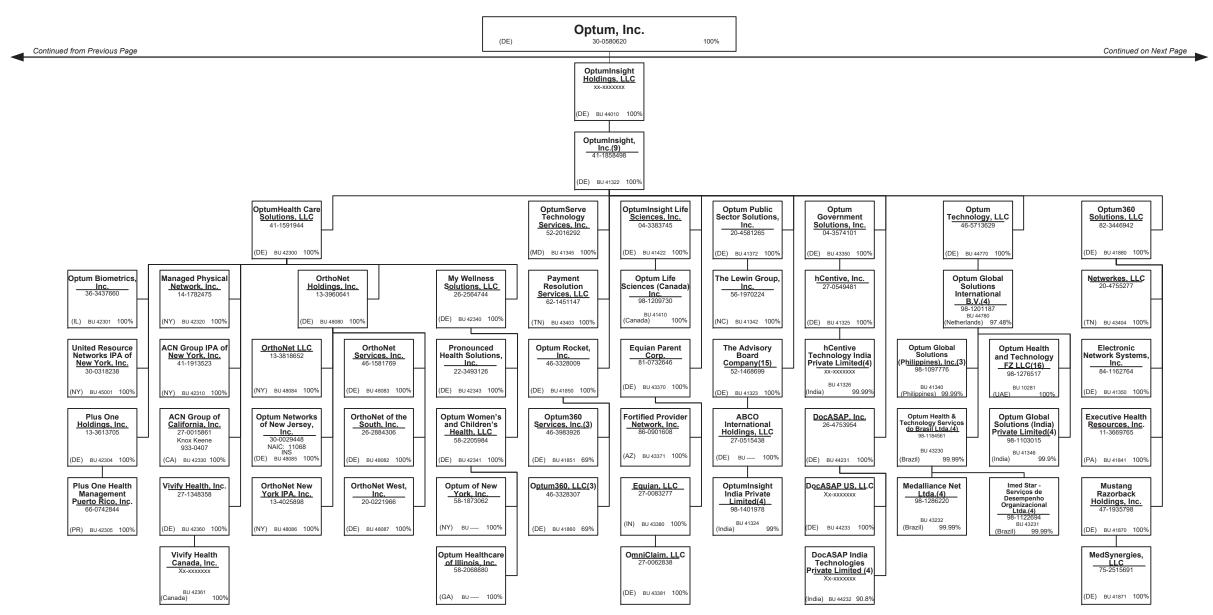


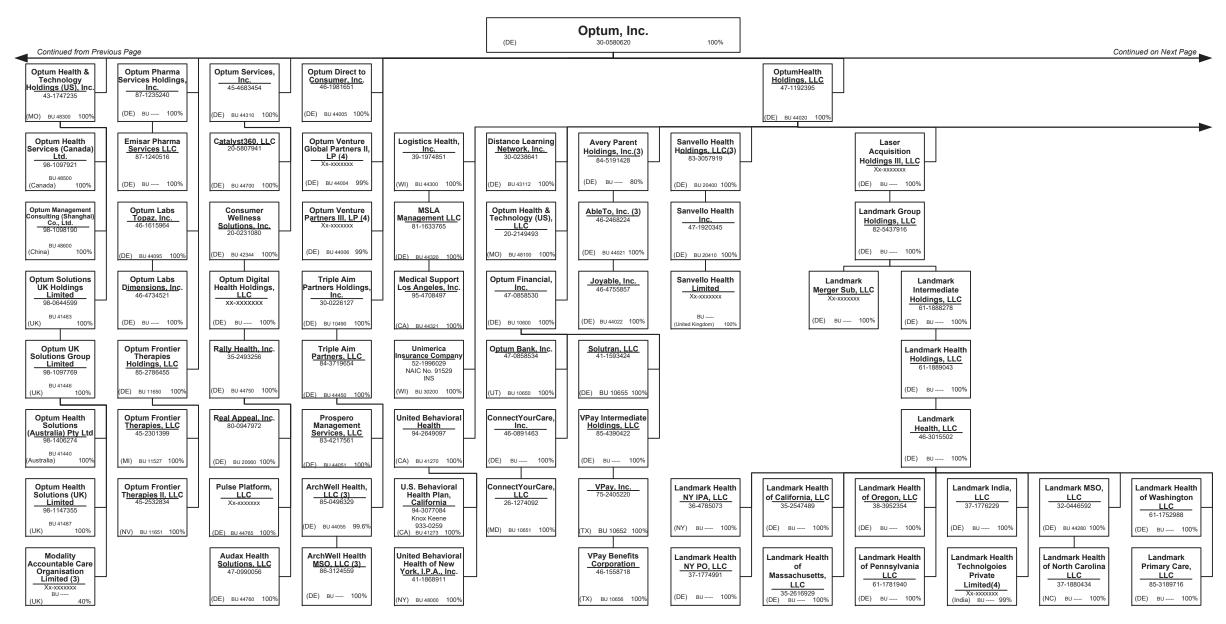


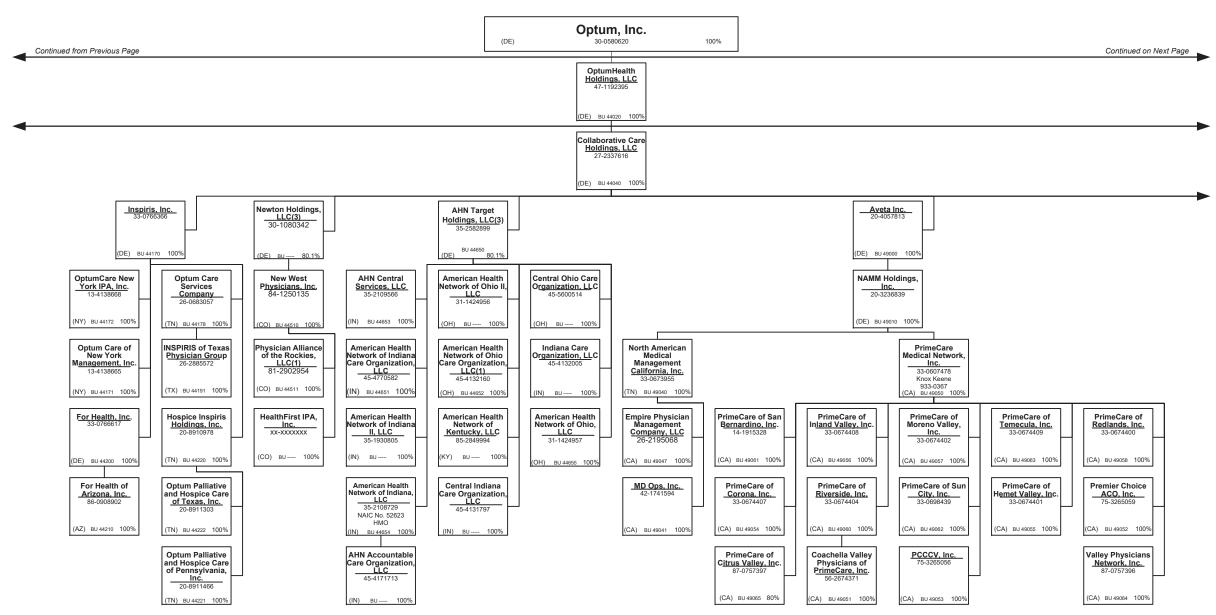


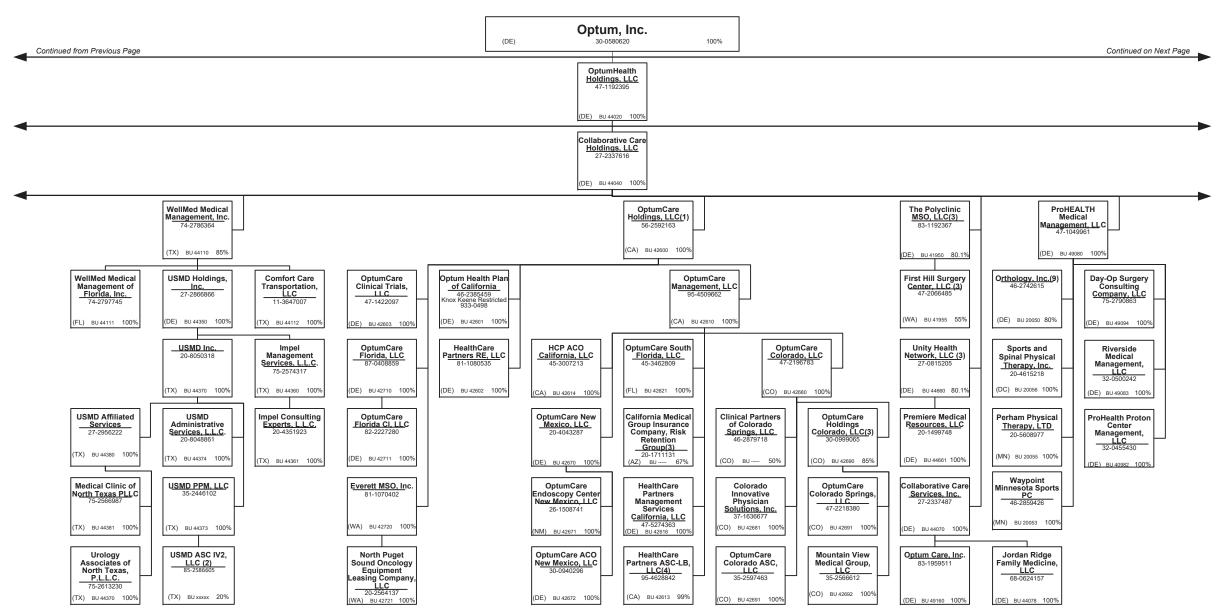


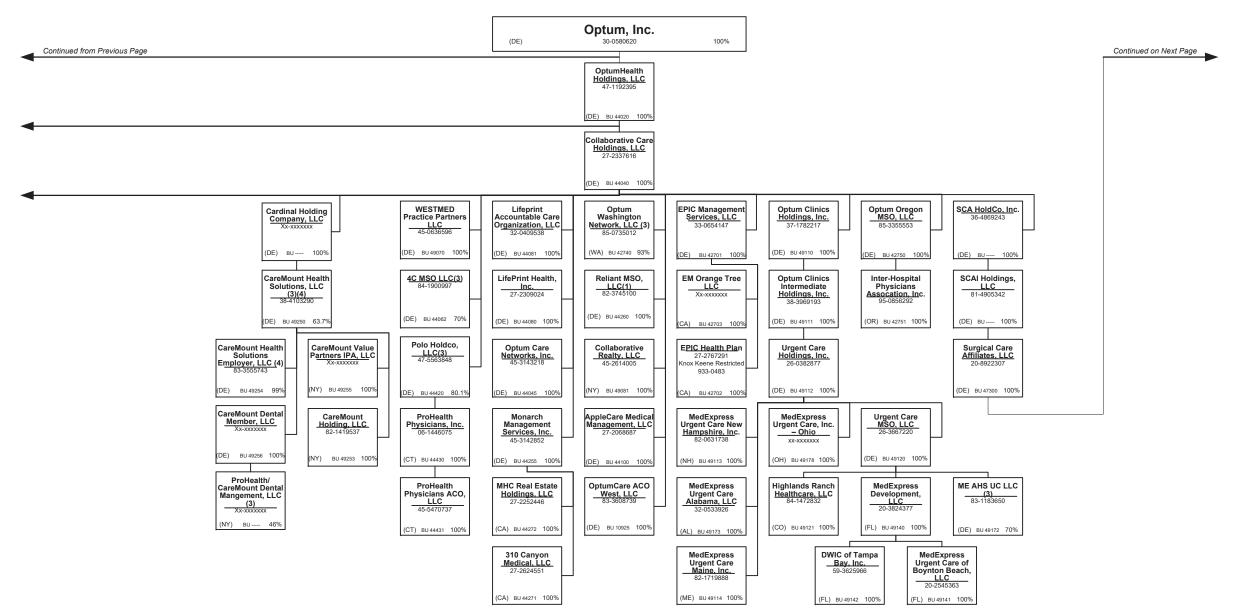


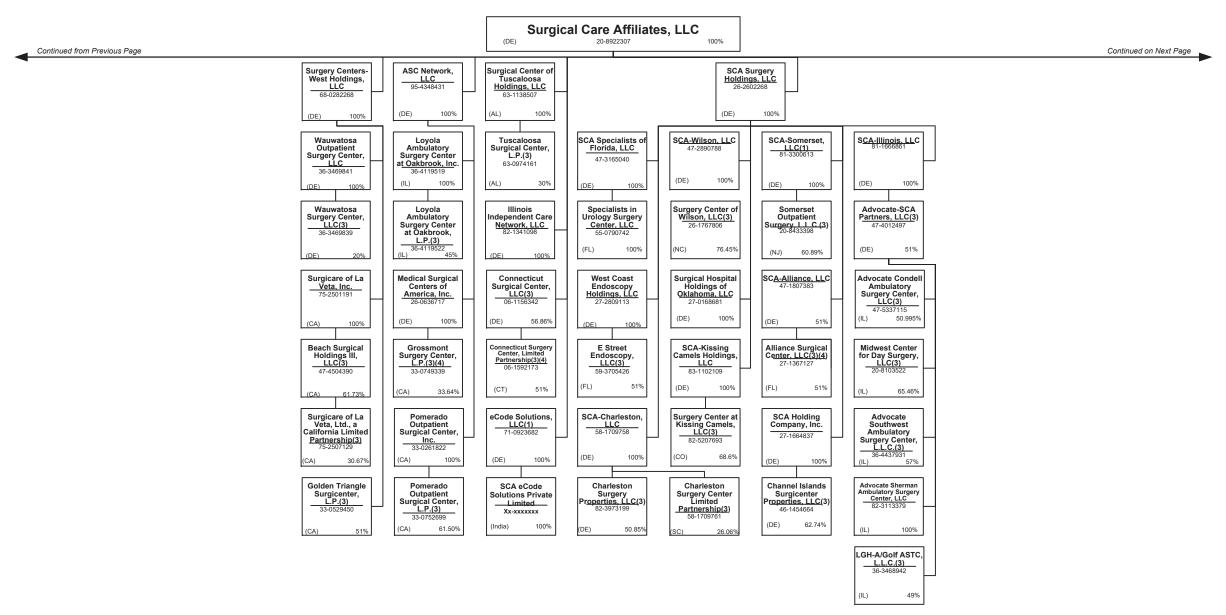


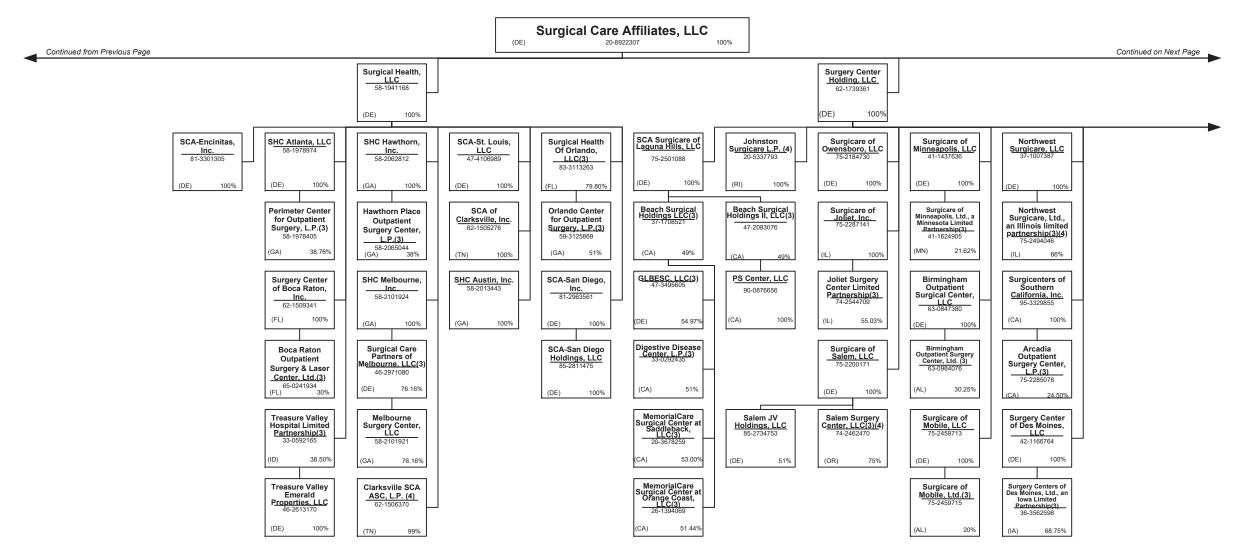


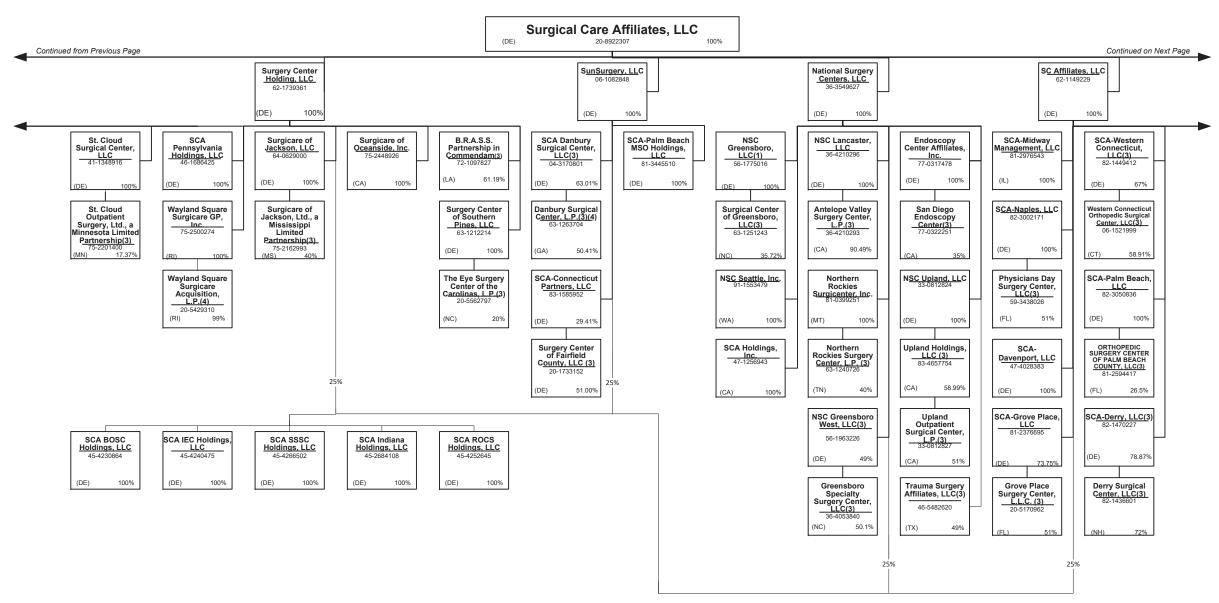








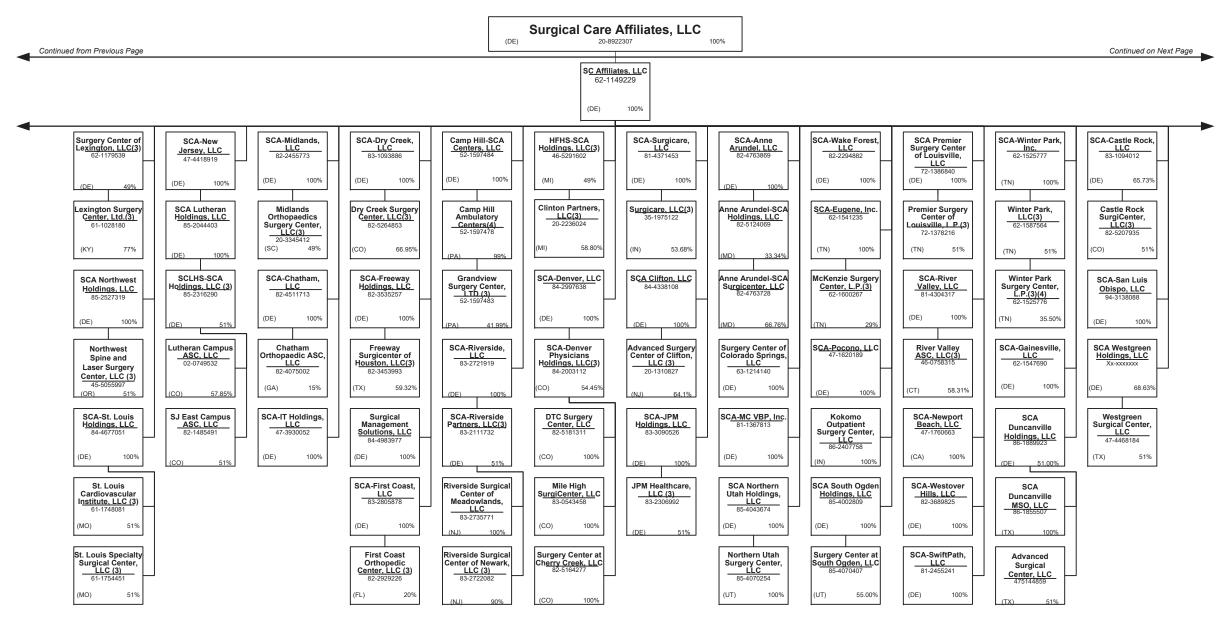


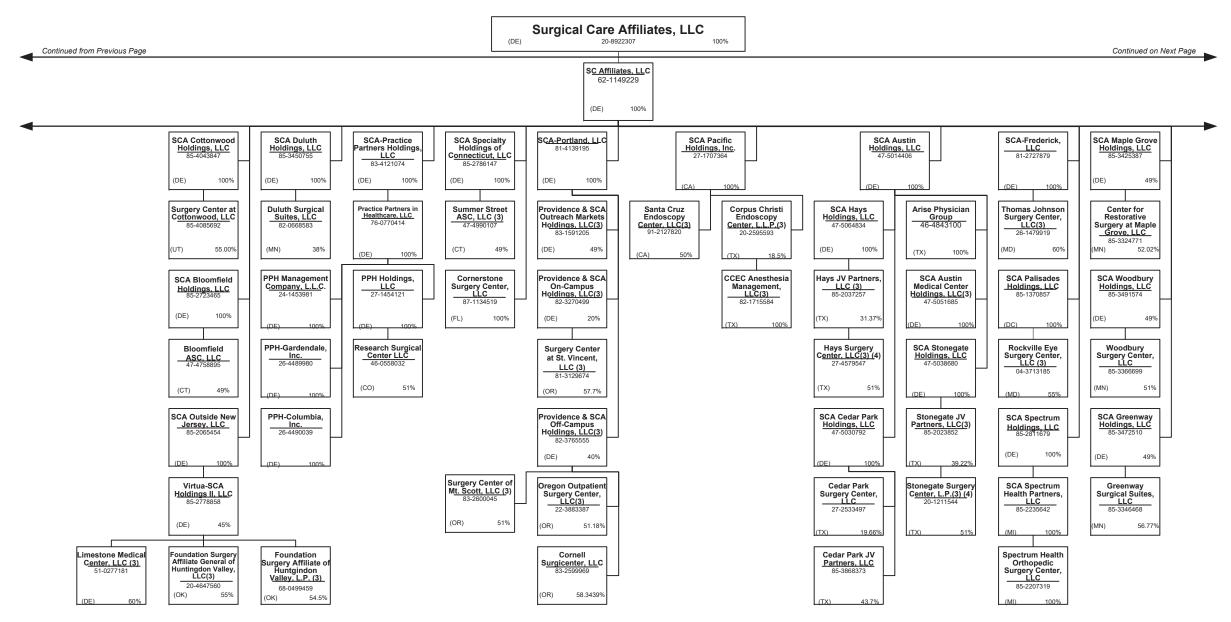


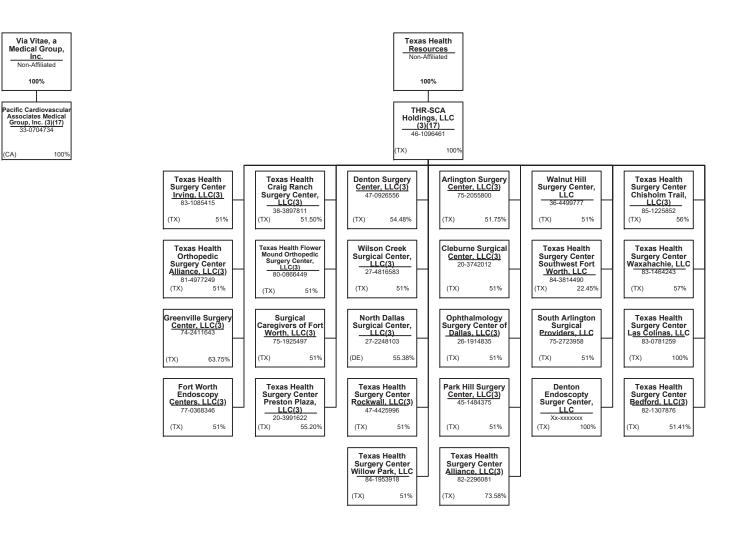












PART 1 – ORGANIZATIONAL CHART

Entity Name	Juris.	Federal Tax ID	Entity Name	Juris.	Federal Tax ID
4C Medical Group, PLC	AZ	45-2402948	HealthCare Partners Affiliates Medical Group	CA	95-4526112
A.G. Dikengil, Inc.	NJ	22-3149900	HealthCare Partners ASC-HB, LLC	CA	26-4247365
AbleTo Behavioral Health Services of Michigan, P.C.	MI	-	HealthCare Partners Associates Medical Group, P.C.	CA	45-5273760
AbleTo Behavioral Health Services of New Jersey, P.C.	NJ	-	HealthCare Partners Medical Group, P.C.	CA	95-4340584
AbleTo Behavioral Health Services, P.C.	СТ	47-5519672	Homecare Dimensions of Florida, Inc.	TX	81-0884465
AbleTo Licensed Clinical Social Worker Services, P.C.	CA	-	Homecare Dimensions, Inc.	TX	74-2758644
AppleCare Hospitalists Medical Group, Inc.	CA	14-1890491	IN Style OPTICAL, LLC	MA	27-3296953
AppleCare Medical ACO, LLC	CA	45-2852872	Inland Faculty Medical Group, Inc.	CA	33-0618077
AppleCare Medical Group St. Francis, Inc.	CA	33-0845269	Inspiris Medical Services of New Jersey, P.C.	NJ	45-2563134
AppleCare Medical Group, Inc.	CA	33-0898174	INSPIRIS of Michigan Medical Services, P.C.	MI	27-1561674
ArchWell Health Professional Services Holding Co.	DE	86-3278602	INSPIRIS of New York Medical Services, P.C.	NY	13-4168739
ArchWell Health Professional Services of Alabama, LLC	AL	86-3152173	INSPIRIS of Pennsylvania Medical Services, P.C.	PA	26-2895670
ArchWell Health Professional Services of Kansas, P.A.	KS	86-3241870	Landmark Connect of California, PC	CA	36-4886532
ArchWell Health Professional Services of North Carolina, P.C.	NC	86-3222071	Landmark Connect of Oregon, P.C.	OR	82-4121823
ArchWell Health Professional Services of Oklahoma, LLC	OK	86-3190019	Landmark Connect of Pennsylvania, PC	PA	82-4513634
ARTA Western California, Inc.	CA	33-0658815	Landmark Connect of Washington, P.C.	WA	82-4273042
Aspectus, Inc.	MA	04-3403101	Landmark Medical of Arkansas, P.A.	AR	85-0997438
Beaver Medical Group, P.C.	CA	33-0645967	Landmark Medical of California, PC	CA	47-4553619
Better Health Value Network, LLC	WA	47-4349079	Landmark Medical of Connecticut, PC	СТ	83-2295301
Bexar Imaging Center, LLC	TX	22-3858211	Landmark Medical of Florida, P.A.	FL	85-0838149
California Spring Holdings, PC	CA	81-0881243	Landmark Medical of Kansas, P.A.	KS	82-4633545
CareMount Health Solutions ACO, LLC	NY	-	Landmark Medical of Kentucky, PSC	KY	82-4881602
CareMount Medical, P.C.	NY	13-3544120	Landmark Medical of Louisiana, a Professional Corporation	LA	92-4881732
Centers for Family Medicine, GP	CA	33-0483510	Landmark Medical of Massachusetts, PLLC	MA	81-5364097
Connect Medical, P.C.	NY	32-0551188	Landmark Medical of Michigan, P.C.	MI	86-3599871
David Moen, M.D. P.C.	NY	81-5101448	Landmark Medical of Mississippi, P.C.	MS	82-5084178
David R. Ferrell, M.D., P.C.	NV	45-2380022	Landmark Medical of Missouri, P.C.	MO	82-4857713
Day-OP Center Of Long Island Inc.	NY	11-2811353	Landmark Medical of New Hampshire, P.C.	NH	85-1174070
Durable Medical Equipment, Inc.	MA	04-3106404	Landmark Medical of North Carolina, P.C.	NC	82-4256752
Empire Physicians' Medical Group, Inc.	CA	33-0181426	Landmark Medical of Ohio, Professional Corporation	ОН	82-4864947
Everett Physicians, Inc. P.S.	WA	81-1625636	Landmark Medical of Oregon, PC	OR	47-2926188
First Hill Surgery Center, LLC	WA	47-2066485	Landmark Medical of Pennsylvania, PC	PA	81-1605378
Greater Phoenix Collaborative Care, P.C.	AZ	27-2337725	Landmark Medical of Rhode Island, PC	RI	84-2830065

PART 1 – ORGANIZATIONAL CHART

Entity Name	Juris.	Federal Tax ID	Entity Name	Juris.	Federal Tax ID
Landmark Medical of Texas, PA	TX	83-2296389	MedExpress Urgent Care California, P.C.	CA	82-0930142
Landmark Medical of Utah, PC	UT	84-2660339	MedExpress Urgent Care Connecticut, P.C.	CT	81-1956812
Landmark Medical of Virginia, P.C.	VA	85-0839774	MedExpress Urgent Care Idaho, P.C.	ID	82-1135336
Landmark Medical of Washington, PC	WA	47-3028655	MedExpress Urgent Care Illinois, P.C.	L	47-4308614
Landmark Medical, P.C.	NY	47-1588943	MedExpress Urgent Care Iowa, P.C.	IA	81-5353472
Level2 Medical Services, P.A.	DE	84-5003916	MedExpress Urgent Care Kansas, P.A.	KS	47-1919283
Level2 Medical Services, P.A. New Jersey	NJ	-	MedExpress Urgent Care Minnesota P.C.	MN	81-1125396
Level2 Medical Services, P.C. Alaska	AK	86-3756888	MedExpress Urgent Care Missouri P.C.	MO	47-3132625
Level2 Medical Services, P.C. California	CA	84-5003916	MedExpress Urgent Care North Carolina, P.C.	NC	81-5138747
Level2 Medical Services, P.C. Utah	UT	87-0989804	MedExpress Urgent Care Oregon, P.C.	OR	82-1919436
March Vision Care Group, Incorporated	CA	95-4874334	MedExpress Urgent Care Rhode Island, P.C.	RI	81-5362765
March Vision Care IPA, Inc.	NY	27-3115058	MedExpress Urgent Care South Carolina, P.C.	SC	81-5380706
March Vision Care of Texas, Inc.	TX	45-4227915	MedExpress Urgent Care Texas, P.A.	TX	47-5147441
MAT-RX DEVELOPMENT, L.L.C.	TX	43-1967820	MedExpress Urgent Care Washington, P.C.	WA	82-2443118
Mat-Rx Fort Worth GP, L.L.C.	TX	35-2262695	MedExpress Urgent Care Wisconsin, S.C.	W	81-4281678
ME Urgent Care Nebraska, Inc.	NB *	81-0936574	MedExpress Urgent Care, Inc West Virginia	wv	26-4546400
MedExpress Employed Services, Inc.	DE	81-1265129	MedExpress Urgent Care, P.C Georgia	GA	47-1804667
MedExpress Primary Care Arizona, P.C.	AZ	81-4550969	MedExpress Urgent Care, P.C Indiana	IN	90-0929572
MedExpress Primary Care Arkansas, P.A.	AR	84 4234388	MedExpress Urgent Care, P.C Maryland	MD	45-3461101
MedExpress Primary Care Kansas, P.A.	KS	81-4605885	MedExpress Urgent Care, P.C Massachusetts	MA	47-1857908
MedExpress Primary Care Maryland, P.C.	MD	82-3384324	MedExpress Urgent Care, P.C Michigan	MI	46-4793937
MedExpress Primary Care Massachusetts, P.C.	MA	82-1096099	MedExpress Urgent Care, P.C Oklahoma	OK	47-1824365
MedExpress Primary Care Minnesota P.C.	MN	81-4396738	MedExpress Urgent Care, P.C Pennsylvania	PA	26-3750502
MedExpress Primary Care Oklahoma, P.C.	OK	83-1077265	MedExpress Urgent Care, P.C Tennessee	TN	45-4973138
MedExpress Primary Care South Carolina, P.C.	sc	83-0764858	MedExpress Urgent Care, P.C Virginia	VA	45-3123110
MedExpress Primary Care Texas, P.A.	TX	84-2500750	MedExpress Urgent Care, P.S.C Kentucky	KY	83-1565124
MedExpress Primary Care Virginia, P.C.	VA	82-3395792	MedExpress, Inc Delaware	DE	45-5436856
MedExpress Primary Care West Virginia, Inc.	wv	82-4401181	Memorial Healthcare IPA, GP	CA	95 4688463
MedExpress Primary Care Wisconsin, S.C.	WI	81-4563448	MH Physician Three Holdco, a Medical Corporation	CA	27-4691544
MedExpress Urgent Care - New Jersey, P.C.	NJ	45-5388778	MHCH, Inc.	CA	80-0507474
MedExpress Urgent Care - Northern New Jersey PC	NJ	83-2089623	MHIPA Physician Two Holdco, a Medical Corporation	CA	27-4691508
MedExpress Urgent Care Arizona, P.C.	AZ	81-4030280	Mobile Medical Services of New Jersey, PC	NJ	81-2977678
MedExpress Urgent Care Arkansas, P.A.	AR	46-4348120	Mobile Medical Services, P.C.	NY	30-0445773

PART 1 – ORGANIZATIONAL CHART

Entity Name	Juris.	Federal Tax ID	Entity Name	Juris.	Federal Tax ID
Moen, M.D., P.C.	CA	85-3287029	ProHEALTH Urgent Care Medicine of New Jersey LLP	NJ	47-5661535
Monarch Health Plan, Inc.	CA	22-3935634	ProHEALTH Urgent Care Medicine, PLLC	NY	46-1883579
Monarch HealthCare, A Medical Group, Inc.	CA	33-0587660	Prospero Health Partners Florida, Inc.	FL	85-0775386
Monika Roots, M.D., P.C.	CA	84-4887072	Prospero Health Partners New York, P.C.	NY	82-2400620
Mosaic Management Services, Inc.	CA	20-5892451	Prospero Health Partners North Carolina, P.C.	NC	84-4569314
NAMM Medical Group Holdings, Inc.	CA	56-2627070	Prospero Health Partners, P.C.	MN	84-3234753
NAMM MGH, Inc.	CA	61-1627269	Prospero Medical Services New Jersey, P.C.	NJ	84-3844362
naviHealth Coordinated Care SC, P.C.	MI	85-0975337	Psychiatry Services of New York, P.C.	NY	85-0921665
naviHealth Michigan HBPC, P.C.	MI	84-3469040	Redlands Family Practice Medical Group, Inc.	CA	56-2627067
New York Licensed Clinical Social Work, P.C.	NY	86-3891057	Reliant Medical Group The Endoscopy Center, LLC	MA	20-5251393
Nifty After Fifty/Monarch, LLC	CA	26-2995765	Reliant Medical Group, Inc.	MA	04-2472266
Northwest Medical Group Alliance, LLC	WA	91-1699944	Riverside Community Healthplan Medical Group, Inc.	CA	33-0055097
NPN IPA Washington, PLLC	WA	61-1855159	Riverside Electronic Healthcare Resources, Inc.	CA	20-3420379
OHR Physician Group, P.C.	OR	93-0979031	Riverside Pediatric Group, P.C.	NJ	22-3624559
Optum Clinic, P.A.	TX	75-2778455	Robert B. McBeath, M.D. II, P.C.	NV	86-0857176
Optum Medical Services of California, P.C.	CA	30-0826311	Robert B. McBeath, M.D. III, P.C.	NV	46-2662506
Optum Medical Services of Colorado, P.C.	co	45-5424191	Robert B. McBeath, M.D., Professional Corporation	NV	88-0310956
Optum Medical Services, P.C.	NC	45-3866363	San Bernardino Medical Group, Inc.	CA	-
OptumCare Portland, LLC	OR	93-1306308	Sanvello Behavioral Health Services of Michigan, P.C.	DE	85-1941832
Oregon Healthcare Resources, LLC.	OR	27-3674492	Sanvello Behavioral Health Services of New Jersey, P.C.	NJ	85-0666386
Physician Partners Medical Group, Inc.	CA	30-0516435	Sanvello Behavioral Health Services of North Carolina, P.C.	NC	85-1959641
Physicians Care Network, L.L.C.	WA	91-1822767	Sanvello Behavioral Health Services of Texas, P.A.	TX	84-3152209
Polyclinic Holdings, P.C.	WA	83-3042027	Sanvello Behavioral Health Services, P.A.	DE	84-1754732
Polyclinic Management Services Company, LLC	WA	46-0508606	Southern California Medical Practice Concepts, LLC	CA	30-0743767
Primary Care Associated Medical Group, Inc.	CA	33-0527335	Surgical Eye Experts, LLC	MA	65-1321064
Prime Community Care, Inc.	CA	30-0516440	Talbert Medical Group, P.C.	CA	93-1172065
PrimeCare Medical Group of Chino Valley, Inc.	CA	33-0645768	TeamMD Physicians, P.C.	IA	42-1446216
ProHEALTH Accountable Care Medical Group, PLLC	NY	45-4469117	The Everett Clinic, PLLC	WA	91-0214500
ProHEALTH Ambulatory Surgery Center, Inc.	NY	11-3447394	The Polyclinic, PLLC	WA	91-0369070
ProHEALTH Care Associates of New Jersey LLP	NJ	47-5656253	USMD Diagnostic Services, LLC	TX	27-2803133
ProHEALTH Care Associates, L.L.P.	NY.	11-3355604	USMD Hospital at Arlington, L.P.	TX	73-1662763
ProHEALTH Medical NY, P.C.	NY	47-1388406	USMD Hospital at Fort Worth, L.P.	TX	20-3571243
ProHealth Physicians, P.C.	CT	06-1469068	USMD of Arlington GP, L.L.C.	TX	73-1662757

PART 1 – ORGANIZATIONAL CHART

Entity Name	Juris.	Federal Tax ID
Vitucci, LCSW, P.C.	L	85-1453387
Waypoint Minnesota PC	MN	46-2854394
WellMed Florida Medicare ACO, LLC	TX	84-2233329
WellMed Greater Texas Medicare ACO, LLC	TX	84-2178104
WellMed Medical Group, P.A.	TX	74-2574229
WellMed Network of Florida, Inc.	TX	35-2314192
WellMed Networks - DFW, Inc.	TX	41-2250215
WellMed Networks, Inc.	TX	74-2889447
WellMed of Las Cruces, Inc.	TX	92-0183013
WellMed Tampa/Orlando Medicare ACO, LLC	TX	84-2193803
WellMed Texas Medicare ACO, LLC	TX	84-2219968
WND Medical, PLLC	TX	45-2158334
XLHome Michigan, P.C.	MI	46-3537245
XLHome Northeast, P.C.	NJ	45-5530241
XLHome Oklahoma, Inc.	OK	46-2931689
XLHome, P.C.	MD	27-3543997

PART 1 – ORGANIZATIONAL CHART

Organizational Chart Footnotes

- (1) Entity is owned in full or in part by a UnitedHealth Group Incorporated friendly physician.
- (2) Control of the Foundation is based on sole membership, not the ownership of voting securities.
- (3) The remaining percentage is owned either by a non-affiliated entity, outside investor(s), former company officer(s), or third party shareholder(s).
- (4) The minority percentage is owned by one or more affiliated UnitedHealth Group Incorporated subsidiaries. Voting rights do vary.
- (5) No information of the other shareholder(s) has been provided
- (6) General partnership interests are held by United HealthCare Services, Inc. (89.77%) and by UnitedHealthCare, Inc. (10.23%). United HealthCare Services, Inc. also holds 100% of the limited partnership interests. When combining general and limited partner interests, United HealthCare Services, Inc. owns 94.18% and UnitedHealthcare, Inc. owns 5.83%.
- (7) Branch offices in Iraq and Uganda.
- (8) H&W Indemnity (SPC), Ltd. is an exempted segregated portfolio company organized under the laws of the Cayman Islands and holds a Cayman insurance license.
- (9) Registered as a foreign shareholder in Brazil.
- (10) Registered in Nova Scotia and Newfoundland& Labrador.
- (11) Polar II Fundo de Investimento em Participações is a Brazilian private equity investment fund incorporated in the form of a closed-end condominium.
- (12) Branch office located in the United States.
- (13) Entity has a representative office in Beijing, China.
- (14) Registered in the Dubai Silicon Oasis free zone.
- (15) Registered branches in Australia and the UK.
- (16) Registered in the Dubai Healthcare City free zone.
- (17) Entity is not directly owned by the parent. However, the parent does have a viable economic interest as well as control over the entity through contractual agreements.
- (18) Entity has a branch office in the United Kingdom.

4	2	^	A	_		7	L OF INSURANC	^				40	I	1.1	4.5	40
1	2	3	4	5	6	/	8	9	10	11	_12	13		14	15	16
											Туре	lf				
											of Control	Control				
											(Ownership,	is			ls an	
						Name of Securities			Relation-		Board,	Owner-			SCA	
						Exchange		Domi-	ship		Management,	ship			Filina	
		NAIC				if Publicly Traded	Names of	ciliary	to		Attorney-in-Fact,	Provide			Re-	
Group			ID	Federal		(U.S. or	Parent. Subsidiaries	,	Reporting	Directly Controlled by	Influence,	Percen-	1 114	imate Controlling	quired?	
Code	O No	Company Code		RSSD	CIK	International)	Or Affiliates	Loca- tion	Entity	Directly Controlled by	Other)				(Y/N)	*
Code	Group Name		Number	KSSD	CIK	international)				(Name of Entity/Person)	- /	tage		tity(ies)/Person(s)	(Y/N)	
		00000	98–1308130				1070715 B.C. Unlimited Liability Company	CAN	NI A	OptumRx Group Holdings, Inc.	Ownership	100.000		h Group Incorporated		
		00000	20-2904092				1st Avenue Pharmacy, Inc.	WA	NI A	Genoa Healthcare LLC	Ownership	100.000		h Group Incorporated		
		00000	27-2624551				310 Canyon Medical, LLC	CA	NI A	Monarch Management Services, Inc.	Ownership	100.000		h Group Incorporated		
		00000	45-2402948				4C Medical Group, PLC	AZ	NI A	Greater Phoenix Collaborative Care, P.C	Ownership	100.000		h Group Incorporated		1
		00000	84-1900997				4C MSO LLC	DE	NI A	Collaborative Care Holdings, LLC	Ownership	70.000		h Group Incorporated		
		00000	35–2607738				5995 Minnetonka, LLC	DE	NI A	UnitedHealthcare Insurance Company	Ownership	100.000		h Group Incorporated		
		00000	22-3149900				A.G. Dikengil, Inc.	NJ	NI A	Riverside Pediatric Group, P.C.	Ownership	100.000		h Group Incorporated		1
		00000	27-0515438				ABCO International Holdings, LLC	DE	NI A	The Advisory Board Company	Ownership	100.000	. UnitedHealt	h Group Incorporated		
							AbleTo Behavioral Health Services of									
		00000					Michigan, P.C.	MI	NI A	Physician(s) Owned	Influence		UnitedHealt	h Group Incorporated		1
				1			AbleTo Behavioral Health Services of New		1							
		00000					Jersey, P.C.	NJ	NI A	Physician(s) Owned	Influence	- 		h Group Incorporated		1
		00000	47-5519672				AbleTo Behavioral Health Services, P.C	CT	NI A	Physician(s) Owned	Influence		UnitedHealt	h Group Incorporated		1
				1			AbleTo Licensed Clinical Social Worker		1							
		00000					Services, P.C.	CA	NI A	Physician(s) Owned	Influence			h Group Incorporated		1
		00000	46-2468224				AbleTo, Inc.	DE	NI A	Avery Parent Holdings, Inc.	Ownership	100.000	UnitedHealt	h Group Incorporated		
		00000	81-4328859				Accurate Advantage, LLC	MO	NI A	Accurate Rx Pharmacy Consulting, LLC	Ownership	100.000	UnitedHealt	h Group Incorporated		
		00000	26-3329157				Accurate Rx Pharmacy Consulting, LLC	MO	NI A	Diplomat Pharmacy, Inc.	Ownership	100.000	UnitedHealt	h Group Incorporated		
		00000	41-1913523				ACN Group IPA of New York, Inc.	NY	NI A	OptumHealth Care Solutions, LLC	Ownership	100.000		h Group Incorporated		
		00000	27-0015861				ACN Group of California, Inc.	CA	IA	OptumHealth Care Solutions, LLC	Ownership.	100.000		h Group Incorporated		
		00000	98-1446128				Administradora Clínica La Colina S.A.S.	COL	NIA	CDC Holdings Colombia S.A.S.	Ownership	50.000		h Group Incorporated		
		00000	98-1446128				Administradora Clínica La Colina S.A.S.	COL	NI A	Banmédica Internacional SpA	Ownership	50.000		h Group Incorporated		
		00000	98-1446125				Administradora Country S.A.S.	COL	NIA	Banmédica Internacional SpA	Ownership	50.000		h Group Incorporated		
		00000	98-1446125				Administradora Country S.A.S.	COL	NI A	CDC Holdings Colombia S.A.S.	Ownership	50.000		h Group Incorporated		
		00000	98-1451601				Administradora Médica Centromed S.A.	CHL	NI A	Vida Integra S.p.A.	Ownership	76.750		h Group Incorporated		
		00000	20-1310827				Advanced Surgery Center of Clifton, LLC	NJ	NIA	SCA Clifton, LLC	Ownership	64.100		h Group Incorporated		
		00000	47-5144859				Advanced Surgical Center, LLC	TX	NIA	SCA Duncanville Holdings, LLC	Ownership	51.000		h Group Incorporated		
		00000	26-4093335				Advanced Surgical Hospital, LLC	PA	NI A	SCA Southwestern PA, LLC	Ownership	50.452		h Group Incorporated		
		00000	74-2642393				Advantage Care Network, Inc.	DE	NIA	HealthScope Benefits, Inc.	Ownership.	100.000		h Group Incorporated		
		00000	85-2984578				Advisedby, LLC	DE	NIA	Golden Rule Financial Corporation	Ownership	100.000		h Group Incorporated h Group Incorporated		
		00000	03-2304370				Advocate Condell Ambulatory Surgery Center,	UE	NI A	dorden nute Financial Corporation	Owner Sirrp	100.000	Uniteunearti	ii dioup incorporateu		
		00000	47-5337115				LLC	IL	NIA	Advocate-SCA Partners, LLC	Ownership	51.000	l la i tadlia a l ti	h Group Incorporated		
		90000	47-000/110					L	NI A	Advocate-Sca Partners, LLC	Owner Strip	31.000	Unitednearti	n droup incorporated		
		00000	00 4407004				Advocate Southwest Ambulatory Surgery Center,		NII A	Ad	0	FO FOO	11-14-41-14	h 0 l		
		00000	36-4437931				L.L.C	IL	NI A	Advocate-SCA Partners, LLC	Ownership	58.500		h Group Incorporated		
		00000	47-4012497 26-1777941				Advocate-SCA Partners, LLC	DE	NIA	SCA-III inois, LLC	Ownership	51.000		h Group Incorporated		
		00000					Affinity Biotech, Inc.	TX	NIA	Diplomat Pharmacy, Inc.	Ownership	100.000		h Group Incorporated		
		00000	45-4171713				AHN Accountable Care Organization, LLC	IN	NIA	American Health Network of Indiana, LLC	Ownership	100.000		h Group Incorporated		
		00000	35-2109566				AHN Central Services, LLC	IN	NI A	AHN Target Holdings, LLC	Ownership	100.000		h Group Incorporated		
		00000	35-2582899				AHN Target Holdings, LLC	DE	NI A	Collaborative Care Holdings, LLC	Ownership	80 . 100		h Group Incorporated		
		00000	98–1447435				Aliansalud Entidad Promotora de Salud S.A	COL	NI A	Banmédica S.A.	Ownership	76.290		h Group Incorporated		
		00000	98–1447435				Aliansalud Entidad Promotora de Salud S.A	COL	NI A	Constructora Inmobiliaria Magapoq S.A	Ownership	1.000		h Group Incorporated		
Unite	edHealth Group Incorporated	82406	35–1665915				All Savers Insurance Company	IN	IA	Golden Rule Financial Corporation	Ownership	100.000	UnitedHealt	h Group Incorporated		
							All Savers Life Insurance Company of									
Unite	edHealth Group Incorporated	73130	35-1744596				California	CA	IA	Golden Rule Financial Corporation	Ownership	100.000		h Group Incorporated		
		00000	27–1367127				Alliance Surgical Center, LLC	FL	NI A	Endoscopy Center Affiliates, Inc.	Ownership	3.500		h Group Incorporated		
		00000	27–1367127				Alliance Surgical Center, LLC	FL	NI A	SCA-Alliance, LLC	Ownership	51.000		h Group Incorporated		
		00000	63-1231942				Aloha Surgical Center, LLC	TN	NI A	Surgery Center of Maui, LLC	Ownership	66.000		h Group Incorporated		
		00000	65-1095227				Ambient Healthcare, Inc.	FL	NI A	Ambient Holdings, Inc.	Ownership	100.000		h Group Incorporated		
		00000	45-2161438				Ambient Holdings, Inc.	DE	NI A	Optum Infusion Services 500, Inc.	Ownership	100.000	UnitedHealt	h Group Incorporated		
				1			American Health Network of Indiana Care								1	
		00000	45-4770582				Organization, LLC	IN	NI A	AHN Target Holdings, LLC	Ownership	100.000	UnitedHealt	h Group Incorporated		
		00000	35-1930805				American Health Network of Indiana II, LLC	IN	NI A	AHN Target Holdings, LLC	Ownership	100.000		h Group Incorporated		
.0707 Unite	edHealth Group Incorporated	52623	35-2108729				American Health Network of Indiana, LLC	IN	IA	AHN Target Holdings, LLC	Ownership	100.000		h Group Incorporated		
		00000	85-2849994		1		American Health Network of Kentucky, LLC	KY	NI A	AHN Target Holdings, LLC	Ownership	100.000		h Group Incorporated	1	

	•	•	4	-		-	L OF INSURANC	_		1 44	10	40	1.4	45	10
1	2	3	4	5	6	/	8	9	10	11	_12	13	14	15	16
											Туре	If			
											of Control	Control			
											(Ownership,	is		ls an	
						Name of Securities			Relation-		Board,	Owner-		SCA	
								Dami							
						Exchange		Domi-	ship		Management,	ship		Filing	
		NAIC				if Publicly Traded	Names of	ciliary	to		Attorney-in-Fact,	Provide		Re-	
Group		Company	ID	Federal		(U.S. or	Parent, Subsidiaries	Loca-	Reporting	Directly Controlled by	Influence,	Percen-	Ultimate Controlling	quired?	
Code	Group Name	Code	Number	RSSD	CIK	International)	Or Affiliates	tion	Entity	(Name of Entity/Person)	Other)	tage	Entity(ies)/Person(s)	(Y/N)	*
	'					,	American Health Network of Ohio Care		,	, , , , , , , , , , , , , , , , , , , ,	,		, , , , , , , , , , , , , , , , , , ,		+
		0000Q	45-4132160				Organization, LLC	0H	NI A	AHN Target Holdings, LLC	Ownership	100.000	UnitedHealth Group Incorporated		
		00000	31-1424956				American Health Network of Ohio II, LLC	OH	NIA	AHN Target Holdings, LLC	Ownership	100.000	UnitedHealth Group Incorporated		
		0000Q	31-1424957				American Health Network of Ohio, LLC	0H	NI A	AHN Target Holdings, LLC	Ownership.	100.000	UnitedHealth Group Incorporated		1
		00000	04-3041221				American Homecare Federation, Inc.	CT	NIA	Diplomat Pharmacy, Inc.	Ownership	100.000	UnitedHealth Group Incorporated		
		00000	54-1743136					DE	NIA	UnitedHealth Group Incorporated	Ownership	100.000			
_0707Unit	tedHealth Group Incorporated	95497	22-3368602				AmeriChoice Corporation	NJ	IA	AmeriChoice Corporation	Ownership	100.000	UnitedHealth Group Incorporated UnitedHealth Group Incorporated		
.UIII UIII L	teumearth Group Incorporateu	90497	22-3300002				AmeriChoice of New Jersey, Inc.		IIA		Owner Strip	100.000	Onitednearth Group Incorporated		
		00000	00 4400000					DD4		Cemed Care — Empresa de Atendimento Clínico		0.004			
		00000	98-1108620				Amico Saúde Ltda.	BRA	NIA	Geral Ltda.	Ownership	0.931	UnitedHealth Group Incorporated		
		0000Q	98-1108620				Amico Saúde Ltda.	BRA	NI A	Santa Helena Assistência Médica S.A.	Ownership	99.069	UnitedHealth Group Incorporated		
					İ					Polar II Fundo de Investimento em			1	1	
		00000					Amil Assistência Médica Internacional S.A	BRA	NI A	Participações Multiestrategia	Ownership	92.401	UnitedHealth Group Incorporated		
		00000					Amil Assistência Médica Internacional S.A	BRA	NI A	UHG Brasil Participações S.A	Ownership	7.599	UnitedHealth Group Incorporated		
										Amil Assistência Médica Internacional S.A.					
		00000	98-1138212				AMIL International S.á.r.I.	LUX	NI A		Ownership	100.000	UnitedHealth Group Incorporated		
		00000	98-1454564				Análisis Clínicos ML S.A.C.	PER	NI A	Pacífico S.A. Entidad Prestadora de Salud .	Ownership	100.000	UnitedHealth Group Incorporated		
							Angiografia e Hemodinâmica Madre Theodora			Esho — Empresa de Servicos Hospitalares					
		00000					Ltda.	BRA	NI A	S.A.	Ownership	50.000	UnitedHealth Group Incorporated		
		00000	82-5124069				Anne Arundel-SCA Holdings, LLC	MD	NI A	SCA-Anne Arundel. LLC	Ownership	33.340	UnitedHealth Group Incorporated		22
		00000	82-4763728				Anne Arundel-SCA Surgicenter, LLC	MD	NIA	Anne Arundel-SCA Holdings, LLC	Ownership.	66.760	UnitedHealth Group Incorporated		2
		00000	36-4210293				Antelope Valley Surgery Center, L.P.	CA	NIA	NSC Lancaster . LLC	Ownership	90.494	UnitedHealth Group Incorporated		
		00000	26-3913051					DE	NIA	OptumRx Holdings, LLC	Ownership.	100.000			
							Apothecary Holdings, Inc.					100.000	UnitedHealth Group Incorporated		
		00000	14-1890491				AppleCare Hospitalists Medical Group, Inc	CA	NI A	Physician(s) Owned	Influence		UnitedHealth Group Incorporated		
		00000	45-2852872				AppleCare Medical ACO, LLC	CA	NI A	AppleCare Medical Group, Inc.	Ownership	100.000	UnitedHealth Group Incorporated		1
		00000	33-0845269				AppleCare Medical Group St. Francis, Inc	CA	NI A	Physician(s) Owned	Influence	·	UnitedHealth Group Incorporated		1
		00000	33-0898174				AppleCare Medical Group, Inc.	CA	NI A	Physician(s) Owned	Influence		UnitedHealth Group Incorporated		1
		00000	27-2068687				AppleCare Medical Management, LLC	DE	NI A	Collaborative Care Holdings, LLC	Ownership	100.000	UnitedHealth Group Incorporated		
							APS — Assistência Personalizada à Saúde Ltda.								
		00000						BRA	NI A	Santa Helena Assistência Médica S.A	Ownership	100.000	UnitedHealth Group Incorporated		
							APS — Assistência Personalizada à Saúde Ltda.			Amil Assistência Médica Internacional S.A.					
		00000						BRA	NI A		Ownership	0.000	UnitedHealth Group Incorporated		
		00000	98-1399975				Aquitania Chilean Holding SpA	CHL	NI A	Bordeaux UK Holdings II Limited	Ownership	100.000	UnitedHealth Group Incorporated		
		00000	75-2285078				Arcadia Outpatient Surgery Center, L.P.	CA	NI A	Surgicenters of Southern California, Inc	Ownership.	24.500	UnitedHealth Group Incorporated		2
		00000	86-3124559				ArchWell Health MSO, LLC	DE	NIA	ArchWell Health. LLC	Ownership	100.000	UnitedHealth Group Incorporated		1
							ArchWell Health Professional Services Holding				о о гр.		S toa.our til di oup mooi porutou		1
		00000	86-3278602				Co	DE	NIA	Physician(s) Owned	Influence		UnitedHealth Group Incorporated		1
							ArchWell Health Professional Services of			ArchWell Health Professional Services	ini radiod		John touriout in out mouthoused		1
		00000	06 0450470		l			AL	MI A		O-manahi -	100 000	United Health Course Janes	1	
		00000	86-3152173				Alabama, LLC	AL	NI A	Holding Co	Ownership	100.000	UnitedHealth Group Incorporated		1
		00000	00 004:070				ArchWell Health Professional Services of	1/0		B () 0					
		00000	86-3241870				Kansas, P.A.	KS	NI A	Physician(s) Owned	Influence		UnitedHealth Group Incorporated		1
					l		ArchWell Health Professional Services of						1	1	
		00000	86-3222071				North Carolina, P.C.	NC	NI A	Physician(s) Owned	Influence		UnitedHealth Group Incorporated		1
		1			l		ArchWell Health Professional Services of			ArchWell Health Professional Services			1	1	
		00000	86-3190019				Oklahoma, LLC	OK	NI A	Holding Co	Ownership	100.000	UnitedHealth Group Incorporated		1
		00000	85-0496329				ArchWell Health, LLC	DE	NI A	Triple Aim Partners, LLC	Ownership	99.600	UnitedHealth Group Incorporated		
		00000	46-4843100				Arise Physician Group	TX	NI A	SCA Austin Holdings, LLC	Ownership	100.000	UnitedHealth Group Incorporated		
		00000	86-0813232				Arizona Physicians IPA, Inc.	AZ	IA	UnitedHealthcare, Inc.	Ownership	100.000	UnitedHealth Group Incorporated		1
		00000	75-2055800				Arlington Surgery Center, LLC	TX	NI A	Surgical Care Affiliates, LLC	Influence	51.754	UnitedHealth Group Incorporated		1
		00000	33-0658815				ARTA Western California, Inc.	CA	NI A	Physician(s) Owned	Influence		UnitedHealth Group Incorporated		1
		00000	46-3907136				ASC Holdings of New Jersey, LLC	NJ	NIA	SC Affiliates, LLC	Ownership	100.000	UnitedHealth Group Incorporated		
		00000	95-4348431				ASC Network, LLC	DE	NIA	Surgical Care Affiliates, LLC	Ownership	100.000	UnitedHealth Group Incorporated		1
		00000	04-3403101				Aspectus, Inc.	MA	NI A	Reliant Medical Group, Inc	Ownership	100.000	UnitedHealth Group Incorporated		1
							Associação Lusíadas Knowledge Center — Health	- nn-			l	05	l		
		00000	1	1	I		Education and Research	PRT	NI A	CLISA — Clínica de Santo António, S.A	Ownership	25.000	UnitedHealth Group Incorporated	i	1

	2		4	-		7	0	_	40	14	10	40		4.4	45	40
1	2	3	4	5	б	/	8	9	10	11	_12	13		14	15	16
											Type	lf				
											of Control	Control				
											(Ownership,	is			ls an	
						Name of Securities			Relation-		Board,	Owner-			SCA	
						Exchange		Domi				-			Filing	
								Domi-	ship		Management,	ship				
		NAIC				if Publicly Traded	Names of	ciliary	to		Attorney-in-Fact,	Provide			Re-	
Group		Company	ID	Federal		(U.S. or	Parent, Subsidiaries	Loca-	Reporting	Directly Controlled by	Influence,	Percen-	Ultima	ate Controlling	quired?	?
Code	Group Name	Code	Number	RSSD	CIK	International)	Or Affiliates	tion	Entity	(Name of Entity/Person)	Other)	tage	Entity	(ies)/Person(s)	(Y/N)	*
	•						Associação Lusíadas Knowledge Center — Health		Ī	, , ,	,	Ĭ		` ' '	1	
		00000					Education and Research	PRT	NIA	Lusíadas, S.A.	Ownership	25.000	UnitedHealth G	roup Incorporated		
							Associação Lusíadas Knowledge Center — Health			Luoradas, o.m.	omior on p		on tourountin or	roup moorporated	-	
		00000					Education and Research	PRT	NIA	Lusíadas, SGPS, S.A.	Ownership	25.000	UnitedHealth G	roup Incorporated		
							Associação Lusíadas Knowledge Center — Health			Clínica Médico Cirúrgica de Santa Tecla,	owner strip.	20.000	on tourountil or	roup moorporated	-	
		00000					Education and Research	PRT	NI A	S.A.	Ownership	25.000	llaitadlaalth C	roup Incorporated		
		00000	26-3878957				AssuranceRx, LLC	AL	NIA	Optum Pharmacy 705, LLC	Ownership					
														roup Incorporated		
		00000	20–1956545				At-Home IV Infusion Professional, Inc.	MD	NI A	Diplomat Pharmacy, Inc.	Ownership	100.000		roup Incorporated		
		00000	47-0990056				Audax Health Solutions, LLC	DE	NI A	Rally Health, Inc.	Ownership	100.000		roup Incorporated		
		00000	84–5191428				Avery Parent Holdings, Inc.	DE	NI A	OptumHealth Holdings, LLC	Ownership	91.265		roup Incorporated	-	
		00000	20-4057813				Aveta Inc.	DE	NI A	Collaborative Care Holdings, LLC	Ownership	100.000		roup Incorporated	.	
		00000	30-0842394				AxelaCare Intermediate Holdings, LLC	DE	NI A	OptumRx, Inc.	Ownership	100.000		roup Incorporated		
		00000	61-1708598				AxelaCare, LLC	DE	NI A	AxelaCare Intermediate Holdings, LLC	Ownership	100.000	UnitedHealth G	roup Incorporated	.	
		00000	72-1097827				B.R.A.S.S. Partnership in Commendam	LA	NI A	Surgery Center Holding, LLC	Ownership.	61.190	UnitedHealth G	roup Incorporated		
		00000	98-1462787				Banmédica Colombia S.A.S.	COL	NI A	Banmédica Internacional SpA	Ownership	100.000		roup Incorporated		
		00000	98-1444151				Banmédica Internacional SpA	CHL	NIA	Saden S.A.	Ownership	1.000		roup Incorporated		- T
		00000	98-1444151				Banmédica Internacional SpA	CHL	NI A.	Banmédica S.A.	Ownership	99.000		roup Incorporated	-	
		00000	98-1444127				Banmédica S.A.	CHL	NIA	Bordeaux Holding SpA	Ownership	99.390		roup Incorporated	-	
		00000	47-2083076				Beach Surgical Holdings II, LLC	CA	NIA	SCA Surgicare of Laguna Hills, LLC	Ownership	49.000		roup Incorporated		2
		00000	47-4504390													
							Beach Surgical Holdings III, LLC	CA	NI A	Surgicare of La Veta, Inc.	Ownership	61.730		roup Incorporated		
		00000	37–1708521				Beach Surgical Holdings LLC	CA	NI A	SCA Surgicare of Laguna Hills, LLC	Ownership	49.000	UnitedHealth G	roup Incorporated		2
										MH Physician Three Holdco, a Medical						
		00000	33-0645967				Beaver Medical Group, P.C.	CA	NI A	Corporation	Ownership	100.000		roup Incorporated		1
		00000	88-0267857				Behavioral Healthcare Options, Inc.	NV	NI A	Sierra Health Services, Inc.	Ownership	100.000	UnitedHealth G	roup Incorporated		
							Benefit Administration for the Self Employed,									
		00000	42-1485537				L.L.C.	IA	NI A	HealthMarkets, LLC	Ownership	100.000	UnitedHealth G	roup Incorporated		
		00000	46-1134506				Benefitter Insurance Solutions, Inc.	DE	NI A	HealthMarkets Insurance Agency, Inc.	Ownership	100.000	UnitedHealth G	roup Incorporated		
		00000	47-4349079				Better Health Value Network, LLC	WA	NI A	Physician(s) Owned	Influence			roup Incorporated		1
		00000	22-3858211				Bexar Imaging Center, LLC	TX	NI A	WellMed Networks, Inc.	Ownership	100.000		roup Incorporated		1
		00000	01-0808529				BioRx, LLC	DE	NIA	Diplomat Blocker, Inc.	Ownership	100.000		roup Incorporated	-	
			00000020				DIGIK, LEO			Birmingham Outpatient Surgical Center, LLC	omior on p		on tourountil or	roup moorporated		
		00000	63-0984076				Birmingham Outpatient Surgery Center, Ltd	AL	NIA	brimingham outpatrent ourgreat center, LLC	Ownership	30.250	UnitedHealth G	roup Incorporated		2
		00000	63-0847380				Birmingham Outpatient Surgery Center, Ltd	DE	NIA	Surgery Center Holding, LLC	Ownership	100.000		roup Incorporatedr		
			47-4758895													
		00000					Bloomfield ASC, LLC	CT	NI A	SCA Bloomfield Holdings, LLC	Ownership	49.000		roup Incorporated		2
		00000	62-1530122				Blue Ridge Day Surgery Center, L.P.	TN	NI A	Blue Ridge GP, LLC	Ownership	38.174		roup Incorporated	-	2
		00000	27-2241593				Blue Ridge GP, LLC	NC	NI A	SCA-Blue Ridge, LLC	Ownership	100.000		roup Incorporated	-	
		00000	37–1945431				Blue Ridge Properties, LLC	DE	NI A	Blue Ridge GP, LLC	Ownership	38.208	UnitedHealth G	roup Incorporated		2
			1				Boca Raton Outpatient Surgery & Laser Center,									
		00000	65-0241934				LTD.	FL	NI A	Surgery Center of Boca Raton, Inc	Ownership	30.000		roup Incorporated		2
		00000	98-1396690				Bordeaux (Barbados) Holdings I, SRL	BRB	NI A	FrontierMEDEX US, Inc.	Ownership	100.000	UnitedHealth G	roup Incorporated	.	
		00000	98-1396559				Bordeaux (Barbados) Holdings II, SRL	BRB	NI A	Bordeaux (Barbados) Holdings I, SRL	Ownership	100.000	UnitedHealth G	roup Incorporated		
		00000	98-1403634				Bordeaux (Barbados) Holdings III, S.r.I.	BRB	NI A	UHG Holdings UK IV Limited	Ownership	100.000		roup Incorporated	.	
		00000	98-1398490				Bordeaux Holding SpA	CHL	NI A	Aquitania Chilean Holding SpA	Ownership	100.000		roup Incorporated	1	
		00000	82-3147824				Bordeaux International Holdings, Inc.	DE	NI A	UnitedHealth Group Incorporated	Ownership	100.000		roup Incorporated		
		00000	98-1390574				Bordeaux UK Holdings I Limited	GBR	NIA	Bordeaux International Holdings, Inc.	Ownership.	3.295		roup Incorporated		
		00000	98-1390574				Bordeaux UK Holdings Limited	GBR	NIA	FrontierMEDEX US, Inc.	Ownership	96.705		roup Incorporatedroup	-	
		00000	98-1391914				Bordeaux UK Holdings I Limited	GBR	NI A	Bordeaux UK Holdings I Limited	Ownership	100.000		roup Incorporatedroup Incorporated	-	
															-	
1		00000	98–1389224				Bordeaux UK Holdings III Limited	GBR	NI A	Bordeaux UK Holdings II Limited	Ownership	100.000	uniteaHealth G	roup Incorporated	-	
										Amil Assistência Médica Internacional S.A.	I		l			
				1	1	1	Bosque Medical Center Ltda.	BRA	NIA		Ownership	83.045	IUnitedHealth G	roup Incorporated	.	
		00000	98–1112673				booque moureur conter Etau.				•		0	roup moorporatou		
							·			Esho — Empresa de Serviços Hospitalares	·					
			98-1112673				Bosque Medical Center Ltda.	BRA	NI A	Esho — Empresa de Serviços Hospitalares S.A.	Ownership	16.955				
							·		NIA NIA		·	16.955	UnitedHealth G	roup Incorporatedroup Incorporated		

				FA		A - DE I AI	L OF INSURANC	,	JOLL	ING COMPANT	SISIEIN				
1	2	3	4	5	6	7	8	9	10	11	12	13	14	15	16
											Type	If			
											of Control	Control			
											(Ownership,	is		ls an	
						Name of Securities			Relation-		Board,	Owner-		SCA	
						Exchange		Domi-	ship		Management,	ship		Filing	
		NAIC				if Publicly Traded	Names of	ciliary	to		Attorney-in-Fact,	Provide		Re-	
Group		Company	ID	Federal		(U.Ś. or	Parent, Subsidiaries	Loca-	Reporting	Directly Controlled by	Influence,	Percen-	Ultimate Controlling	quired?	
Code	Group Name	Code	Number	RSSD	CIK	International)	Or Affiliates	tion	Entity	(Name of Entity/Person)	Other)	tage	Entity(ies)/Person(s)	(Y/N)	*
		00000	90-0884047				BriovaRx Infusion Services 102, LLC	DE	NIA	Optum Infusion Services 500, Inc.	Ownership	100.000	UnitedHealth Group Incorporated		
		00000	11-3647935				BriovaRx of Florida, Inc.	DE	NI A	OptumRx PBM of Illinois, Inc	Ownership	100.000	UnitedHealth Group Incorporated		
		00000	01-0516051				BriovaRx of Maine, Inc.	ME	NIA	OptumRx PBM of Illinois, Inc.	Ownership	100.000	UnitedHealth Group Incorporated		
		00000	27-3331130 47-4278378				BriovaRx of Massachusetts, LLC	MA DE	NIA NIA	OptumRx PBM of Illinois, Inc	Ownership	100.000	UnitedHealth Group Incorporated		
		00000	47-4264867				Cabin Enterprises, LLC	DE	NIA	United HealthCare Services, Inc.	Ownership	100.000	UnitedHealth Group Incorporated UnitedHealth Group Incorporated		
		00000	47-4204007				California Medical Group Insurance Company,	UE	NI A	Officed hearthcare services, inc.	owner strip		Officeunearth Group Theorporated		
		00000	20-1711131				Risk Retention Group	AZ	NIA	OptumCare Management, LLC	Ownership	67.010	UnitedHealth Group Incorporated		
		00000	81-0881243				California Spring Holdings, PC	CA	NI A	Physician(s) Owned	Influence		UnitedHealth Group Incorporated		1
		00000	52-1597478				Camp Hill Ambulatory Centers	CA PA	NIA	Endoscopy Center Affiliates, Inc.	Ownership	1.000	UnitedHealth Group Incorporated		2
		00000	52-1597478				Camp Hill Ambulatory Centers	PA	NI A	Camp Hill-SCA Centers, LLC	Ownership	99.000	UnitedHealth Group Incorporated		2
		00000	52-1597484				Camp Hill-SCA Centers, LLC	DE	NIA	SC Affiliates, LLC	Ownership	100.000	UnitedHealth Group Incorporated		
		00000	27-3955254				Capital City Medical Group, L.L.C.	LA	NI A	UnitedHealthcare, Inc.	Ownership	100.000	UnitedHealth Group Incorporated		
		00000					Cardinal Holding Company, LLC	DE	NI A	Collaborative Care Holdings, LLC	Ownership	100.000	UnitedHealth Group Incorporated		
		00000	20-8375685				Care Improvement Plus Group Management, LLC - Care Improvement Plus of Texas Insurance	MD	NI A	XLHealth Corporation	Ownership	100.000	UnitedHealth Group Incorporated		
0707	UnitedHealth Group Incorporated	12558	45-4976934				Company	TX	1.4	XLHealth Corporation	Ownership	100.000	UnitedHealth Group Incorporated		
101	on teunearth droup incorporated	12006	45-49/0954				Care Improvement Plus South Central Insurance	IA	I <i>T</i>	ALneartii Corporation	. Owner strip		oniteurearth droup incorporated		
0707	UnitedHealth Group Incorporated	12567	20-3888112				Company	AR	I A	XLHealth Corporation	Ownership	100.000	UnitedHealth Group Incorporated		
	on tourist of our montreactor						Care Improvement Plus Wisconsin Insurance			The second second second second second second second second second second second second second second second second second second second second second second second second second second second second second second second second second second second second second second second second second second second second second second second second second second second second second second second second second second second second second second second second second second second second second second second second second second second second second second second second second second second second second second second second second second second second second second second second second second second second second second second second second second second second second second second second second second second second second second second second second second second second second second second second second second second second second second second second second second second second second second second second second second second second second second second second second second second second second second second second second second second second second second second second second second second second second second second second second second second second second second second second second second second second second second second second second second second second second second second second second second second second second second second second second second second second second second second second second second second second second second second second second second second second second second second second second second second second second second second second second second second second second second second second second second second second second second second second second second second second second second second second second second second second second second second second second second second second second second second second second second second second second second second second second second second secon			on toursal aroup most por atou		
0707	UnitedHealth Group Incorporated	14041	27-5038136				Company	WI	IA	XLHealth Corporation	Ownership	100.000	UnitedHealth Group Incorporated		
		00000	83-0585009				Care Logistics, LLC	DE	NI A	Penzo Enterprises, LLC	Ownership	100.000	UnitedHealth Group Incorporated		
		00000					CareMount Dental Member, LLC	DE	NI A	CareMount Health Solutions, LLC	Ownership	100.000	UnitedHealth Group Incorporated		
		00000					CareMount Health Solutions ACO, LLC	NY	NIA	CareMount Medical, P.C.	Ownership	100.000	UnitedHealth Group Incorporated		1
		00000	83-3555743				CareMount Health Solutions Employer, LLC	DE	NI A	CareMount Holding, LLC	Ownership	1.000	.UnitedHealth Group Incorporated		
		00000	83-3555743				CareMount Health Solutions Employer, LLC	DE	NIA	CareMount Health Solutions, LLC	Ownership	99.000	UnitedHealth Group Incorporated		
		00000	38-4103290 38-4103290				CareMount Health Solutions, LLC	DE	NIA NIA	Collaborative Care Holdings, LLC Cardinal Holding Company, LLC	Ownership	63.680	UnitedHealth Group Incorporated UnitedHealth Group Incorporated		
		00000	82-1419537				CareMount Hearth Solutions, LLC	NY	NIA	CareMount Health Solutions, LLC	Ownership	100.000	UnitedHealth Group Incorporated		
		00000	13-3544120				CareMount Medical, P.C.	NY	NIA	Physician(s) Owned	Influence		UnitedHealth Group Incorporated		1
		00000					CareMount Value Partners IPA. LLC	NY	NI A	CareMount Health Solutions, LLC	Ownership.	100.000	UnitedHealth Group Incorporated		
							,			Esho — Empresa de Serviços Hospitalares					
		00000	98-1328471				Casa de Saúde Santa Therezinha Ltda	BRA	NI A	S.A	Ownership	0.000	UnitedHealth Group Incorporated		
		00000	98-1328471				Casa de Saúde Santa Therezinha Ltda	BRA	NI A	Hospital Alvorada de Taguatinga Ltda	Ownership	100.000	UnitedHealth Group Incorporated		
		00000	82-5207935				Castle Rock SurgiCenter, LLC	CO	NI A	SCA-Castle Rock, LLC	Ownership	51.000	UnitedHealth Group Incorporated		
		00000	20-5807941				Catalyst360, LLC	DE	NIA	Optum Services, Inc.	Ownership	100.000	UnitedHealth Group Incorporated		
		00000					Catamaran Finance (Ireland) Unlimited Company	IRL	NIA	Catamaran S.á.r.I.	Ownership	100.000	UnitedHealth Group Incorporated	1	
		טטטטע	1							UnitedHealthcare International II S.á r.l.	omici sitip		John tourieartii Group Illourporateu		
L		00000	98-1069737				Catamaran S.á.r.I.	LUX	NI A		Ownership	100.000	UnitedHealth Group Incorporated	l	l
		00000	82-1715584				CCEC Anesthesia Management, LLC	TX	NIA	Corpus Christi Endoscopy Center, L.L.P	Ownership.	100.000	UnitedHealth Group Incorporated		2
		00000	ļ				CDC Holdings Colombia S.A.S.	COL	NI A	Bordeaux UK Holdings II Limited	Ownership	100.000	UnitedHealth Group Incorporated		
		00000	85-3868373				Cedar Park JV Partners, LLC	TX	NIA	SCA Cedar Park Holdings, LLC	Ownership	43.700	UnitedHealth Group Incorporated		2
		00000	27-2533497				Cedar Park Surgery Center, LLC	TX	NI A	SCA Cedar Park Holdings, LLC	Ownership	19.660	UnitedHealth Group Incorporated		2
		00000	00 4440.				Cemed Care — Empresa de Atendimento Clínico	DD.:		Amil Assistência Médica Internacional S.A.		400 000	L		
		00000	98-1111491				Geral Ltda.	BRA	NI A		Ownership	100.000	UnitedHealth Group Incorporated		ļ
		00000	85-3324771				Center for Restorative Surgery at Maple Grove. LLC	MN	NIA	SCA Maple Grove Holdings, LLC	Ownership	52.023	UnitedHealth Group Incorporated		2
		00000	00-0024111				UI UVE, LLU	WIV	NI A	MH Physician Three Holdco, a Medical	owner strip		Jointeurearth Group Hicorporated		4
		00000	33-0483510				Centers for Family Medicine, GP	CA	NIA	Corporation	Ownership	99.000	UnitedHealth Group Incorporated	1	1
		00000	45-4131797				Central Indiana Care Organization, LLC	IN	NIA	AHN Target Holdings, LLC	Ownership	100.000	UnitedHealth Group Incorporated		
		00000	45-5600514				Central Ohio Care Organization, LLC	OH	NI A	AHN Target Holdings, LLC	Ownership	100.000	UnitedHealth Group Incorporated		
		00000					CentrifyHealth, LLC	DE	NIA	UnitedHealth Group Incorporated	Ownership	100.000	UnitedHealth Group Incorporated		
		00000	l				CentriHealth Corporation	CAN	NI A	CentrifyHealth, LLC	Ownership	100.000	UnitedHealth Group Incorporated	l	.

	0	2		5	_	7	0	^	40	44	40	40	4.4	1 45	10
	2	3	4	5	б	/	8	9	10	11	_12	13	14	15	16
											Type	lf			
											of Control	Control			
											(Ownership,	is		ls an	.
						Name of Constition			Deletion					SCA	
						Name of Securities			Relation-		Board,	Owner-			
						Exchange		Domi-	ship		Management,	ship		Filing	j
		NAIC				if Publicly Traded	Names of	ciliary	to		Attorney-in-Fact,	Provide		Re-	
Group		Company	ID	Federal		(U.Ś. or	Parent, Subsidiaries	Loca-	Reporting	Directly Controlled by	Influence,	Percen-	Ultimate Controlling	quired	12
Code	Group Name	Code	Number	RSSD	CIK	International)	Or Affiliates	tion	Entity	(Name of Entity/Person)	Other)	tage	Entity(ies)/Person(s)	(Y/N)	
Code	Gloup Name	Code	Number	KSSD	CIN	international)		lion	⊏Huty	(Name of Entity/Person)	Other)	lage	Entity(les)/Person(s)	(1/N)	
							Centro de Entrenamiento Capacitación en								
		00000					Reanimación y Prevención Limitada	CHL	NI A	Servicios Integrados de Salud Ltda	Ownership	1.000	.UnitedHealth Group Incorporated		
							Centro de Entrenamiento Capacitación en								
		00000					Reanimación y Prevención Limitada	CHL	NI A	Clínica Dávila y Servicios Médicos S.p.A	Ownership		.UnitedHealth Group Incorporated		
							Centro de Servicios Compartidos Banmédica SpA								
		00000	98-1450490					CHL	NIA	Constructora Inmobiliaria Magapog S.A	Ownership	0.100	UnitedHealth Group Incorporated		
							Centro de Servicios Compartidos Banmédica SpA			ochotractora minostriaria magapoq com			. om tourent aroup morporatou		
		00000	98-1450490				ocitio de ocivieros compartidos baninearea opa	CHL	NI A	Banmédica S.A.	Ownership	99.900	.UnitedHealth Group Incorporated		
			90-1430490				O4 M/d: II :4-I D:4 IA-								
		00000					Centro Médico Hospitalar Pitangueiras Ltda	BRA	NIA	Hospital Alvorada de Taguatinga Ltda.	Ownership	0.000	UnitedHealth Group Incorporated		
										Esho — Empresa de Serviços Hospitalares	1		I		
		00000					Centro Médico Hospitalar Pitangueiras Ltda	BRA	NIA	S.A	Ownership	100.000	UnitedHealth Group Incorporated		
		00000	98-1457197				Centro Odontológico Americano S.A.C.	PER	NI A	Pacífico S.A. Entidad Prestadora de Salud .	Ownership	80.000	UnitedHealth Group Incorporated		
		00000	98-1451635				Centromed Quilpué S.A.	CHL	NI A	Administradora Médica Centromed S.A.	Ownership	93.450	UnitedHealth Group Incorporated		
		00000					Centros Médicos y Dentales Multimed Ltda	CHL	NIA	Clínica Dávila v Servicios Médicos S.p.A.	Ownership	0.010	UnitedHealth Group Incorporated	1	
		00000					Centros Médicos y Dentales Multimed Ltda	CHL	NI A	Omesa SpA	Ownership		UnitedHealth Group Incorporated		
.0707 Uni	itedHealth Group Incorporated	42765	42-1194107				Centurion Casualty Company	NE	IA	Specialty Benefits, LLC	Ownership.	100.000	UnitedHealth Group Incorporated		
1010	iteuneartii droup incorporateu		46-1454664					DE	NIA						
		00000	40-1404004				Channel Islands Surgicenter Properties, LLC		NI A	SCA Holding Company, Inc	Ownership	62.743	UnitedHealth Group Incorporated		
							Charleston Surgery Center Limited Partnership								
		00000	58-1709761					SC	NI A	SCA-Charleston, LLC	Ownership	26.056	.UnitedHealth Group Incorporated		2
		00000	82-3973199				Charleston Surgery Properties, LLC	DE	NI A	SCA-Charleston, LLC	Ownership	50.852	UnitedHealth Group Incorporated		
		00000	56-1449531				Charlotte Surgery Center, LLC	NC	NI A	Charlotte-SC, LLC	Ownership	16.609	UnitedHealth Group Incorporated		2
		00000	56-1449532				Charlotte Surgery Properties, LTD.	NC	NI A	SC Affiliates, LLC	Ownership.	4.000	UnitedHealth Group Incorporated		2
		00000	56-1449532				Charlotte Surgery Properties, LTD.	NC	NI A	SCA-Mecklenburg Development Corp.	Ownership	14.000	UnitedHealth Group Incorporated		2
		00000	62-1262567				Charlotte-SC, LLC	DE	NIA	SC Affiliates, LLC	Ownership	100.000	UnitedHealth Group Incorporated		
		00000	82-4075002				Chatham Orthopaedic ASC, LLC	GA	NIA	SCA-Chatham. LLC	Ownership	15.000	UnitedHealth Group Incorporated		2
		00000	26-2389638				Childrens Surgery Center LLC	FL	NI A	SC Affiliates, LLC	Ownership	1.057	.UnitedHealth Group Incorporated		
		00000	26-2389638				Childrens Surgery Center LLC	FL	NI A	SCA-Central Florida, LLC	Ownership		.UnitedHealth Group Incorporated		
		00000	62-1510209				Citrus Regional Surgery Center, L.P	TN	NI A	SCA-Citrus, Inc.	Ownership	57.000	UnitedHealth Group Incorporated _		
		00000	27-0204579				Claims Management Systems, Inc.	FL	NI A	Solstice Benefits, Inc.	Ownership	100.000	.UnitedHealth Group Incorporated		
		00000	20-3742012				Cleburne Surgical Center, LLC	TX	NI A	Surgical Care Affiliates, LLC	Influence	51.000	UnitedHealth Group Incorporated		
		00000	98-1459640				Clínica Alameda SpA	CHL	NI A	Saden S.A.	Ownership	0.200	UnitedHealth Group Incorporated		
		00000	98-1459640				Clínica Alameda SpA	CHL	NIA	Vida Integra S.p.A.	Ownership	99.800	UnitedHealth Group Incorporated		
		00000	98-1443171				Clínica Bío Bío SpA	CHL	NIA	Inversiones Clínicas Santa María SpA	Ownership.	100.000	UnitedHealth Group Incorporated		
			98-1443171				Clínica Bío Bío SpA	CHL		Banmédica S.A.			. Unitedness the Cross Incorporated		
		00000							NIA		Ownership		UnitedHealth Group Incorporated		
		00000	98-1442191				Clínica Ciudad del Mar S.A	CHL	NI A	Banmédica S.A.	Ownership	0.000	.UnitedHealth Group Incorporated		
		00000	98-1442191				Clínica Ciudad del Mar S.A.	CHL	NI A	Inversiones Clínicas Santa María SpA	Ownership	100.000	UnitedHealth Group Incorporated		
		00000	98-1446132				Clínica Dávila y Servicios Médicos S.p.A	CHL	NI A	Banmédica S.A.	Ownership	99.998	.UnitedHealth Group Incorporated		
		00000	98-1446132				Clínica Dávila y Servicios Médicos S.p.A	CHL	NI A	Clínica Santa María S.p.A.	Ownership	0.002	UnitedHealth Group Incorporated		
		00000					Clínica del Country S.A.S.	COL	NI A	Banmédica Internacional SpA	Ownership		UnitedHealth Group Incorporated	1	
		00000					Clínica del Country S.A.S.	COL	NIA	CDC Holdings Colombia S.A.S.	Ownership	50.000	UnitedHealth Group Incorporated		
		00000	1				Clínica Médico Cirúrgica de Santa Tecla, S.A.	JVL		obo noturingo outumbra o.n.o.	omior simp		John tourourth droup incorporated		
		00000	00 4050007				offinica medico offutgica de Santa Tecta, S.A.	PRT	NII A	L(-d 0000 0 A	0	100 000	I laite all last the Constructions of the		
		00000	98-1350667				01/ : D + 1.0.4		NI A	Lusíadas, SGPS, S.A.	Ownership	100.000	UnitedHealth Group Incorporated		
		00000					Clínica Portoazul S.A	COL	NI A	Clínica del Country S.A.S.	Ownership	27.700	.UnitedHealth Group Incorporated		2
		00000	98-1462343				Clínica San Felipe S.A	PER	NI A	Pacífico S.A. Entidad Prestadora de Salud	Ownership	93.740	.UnitedHealth Group Incorporated		
		00000	98-1455936				Clínica Sánchez Ferrer S.A	PER	NI A	Pacífico S.A. Entidad Prestadora de Salud .	Ownership	100.000	UnitedHealth Group Incorporated		
		00000	98-1442754				Clínica Santa María S.p.A.	CHL	NI A	Banmédica S.A.	Ownership		UnitedHealth Group Incorporated		
		00000	98-1442745				Clínica Vespucio S.A.	CHL	NI A	Inversiones Clínicas Santa María SpA	Ownership		UnitedHealth Group Incorporated		
		00000	98-1442745				Clínica Vespucio S.A.	CHL	NIA	Banmédica S.A.	Ownership	0.000	UnitedHealth Group Incorporated		
		00000	46-2879718				Clinical Partners of Colorado Springs, LLC	CO	NIA	OptumCare Colorado, LLC	Ownership.		UnitedHealth Group Incorporated		
		00000	20-2236024				Clinton Partners, LLC	MI	NI A	HFHS-SCA Holdings, LLC	Ownership	58.800	UnitedHealth Group Incorporated		2
		00000	98-1350671				CLISA — Clínica de Santo António, S.A	PRT	NI A	Lusíadas, SGPS, S.A.	Ownership	100.000	. UnitedHealth Group Incorporated		
							CMO — Centro Médico de Oftalmologia S/S Ltda.		NIA	Lotten-Eyes Oftalmologia Clinica e			UnitedHealth Group Incorporated		
		00000	98-1337968					BRA		Cirurgica Ltda.	Ownership	1.000			

1	2	3	4	5	6	7	8	9	10	11	12	13	14	15	16
											Type	If			
											of Control	Control			
											(Ownership,	is		Is an	
									5						
						Name of Securities			Relation-		Board,	Owner-		SCA	
						Exchange		Domi-	ship		Management,	ship		Filing	
		NAIC				if Publicly Traded	Names of	ciliary	to		Attorney-in-Fact,	Provide		Re-	
Group		Company	ID	Federal		(U.S. or	Parent, Subsidiaries	Loca-	Reporting	Directly Controlled by	Influence.	Percen-	Ultimate Controlling	auired?	
Code	Group Name	Code	Number	RSSD	CIK	International)	Or Affiliates	tion	Entity	(Name of Entity/Person)	Other)	tage	Entity(ies)/Person(s)	(Y/N)	*
Code	Group Marrie	Code	Nullibel	KSSD	CIK	international)		lion	Enuty	(Name of Entity/Person)	Other)	lage	Entity(les)/Ferson(s)	(T/IN)	
							CMO — Centro Médico de Oftalmologia S/S Ltda.								
		00000	98-1337968					BRA	NI A	Hospital Alvorada de Taguatinga Ltda	Ownership	99.000	UnitedHealth Group Incorporated		
							CMS — Central de Manipulação e Serviços			COI — Clínicas Oncológicas Integradas S.A.					
		00000	98-1277015				Farmacêuticos S.A.	BRA	NI A		Ownership	99.990	UnitedHealth Group Incorporated		
							CMS — Central de Manipulação e Serviços			Esho — Empresa de Serviços Hospitalares					
		00000	98-1277015				Farmacêuticos S.A.	BRA	NI A	S.A	Ownership	0.010	UnitedHealth Group Incorporated		
							Coachella Valley Physicians of PrimeCare,								
		00000	56-2674371				Inc.	CA	NI A	PrimeCare of Riverside, Inc.	Ownership	100.000	UnitedHealth Group Incorporated		
			00 20: 10: 1 :::				Coalition for Advanced Pharmacy Services,			This care of mire or any mer			om touriour till di dap moor por a tou		
		00000	27-1193028				Inc.	DE	NIA	OptumRx Health Solutions, LLC	Ownership	93.266	UnitedHealth Group Incorporated		1
		00000	£1 1100020				Coalition for Advanced Pharmacy Services,	UL	NI //	optumin noarth oututions, LLO	omici silip	30.200	on toursaith dioup incorporated		1
		00000	07 1100000					DE	AU A	Onton Hamilea Pharmaco Commission 110	O-manahi-	4 077	United the Cross Land		1
		00000	27-1193028				Inc.	UE	NI A	Optum Hospice Pharmacy Services, LLC	Ownership	1.277	UnitedHealth Group Incorporated		· · · · · · · · · · · · · · · · · · ·
							Coalition for Advanced Pharmacy Services,			L	L		L		1
		00000	27-1193028				Inc	DE	NI A	OptumRx Home Delivery of Ohio, LLC	Ownership	0.116	UnitedHealth Group Incorporated		
							Coalition for Advanced Pharmacy Services,								
		00000	27-1193028				Inc	DE	NI A	OptumRx PBM of Maryland, LLC	Ownership	5.341	UnitedHealth Group Incorporated		
		00000	98-1444067				Cobranzas Banmédica SpA	CHL	NI A	Saden S.A.	Ownership	0.000	UnitedHealth Group Incorporated		l
			98-1444067				Cobranzas Banmédica SpA	CHL	NI A	Banmédica S.A.	Ownership.	100.000	UnitedHealth Group Incorporated		ļ
							obstanzao Bannoarea opri			Esho — Empresa de Servicos Hospitalares			on tourious the droup moor por a tou		
		00000	98-1276040				COI — Clínicas Oncológicas Integradas S.A	BRA	NIA	S.A.	Ownership	100.000	UnitedHealth Group Incorporated		
									NIA	OptumHealth Holdings, LLC	Ownership	100.000			
			27-2337616				Collaborative Care Holdings, LLC	DE					UnitedHealth Group Incorporated		
			27-2337487				Collaborative Care Services, Inc.	DE	NIA	Collaborative Care Holdings, LLC	Ownership	100.000	UnitedHealth Group Incorporated		
			45-2614005				Collaborative Realty, LLC	NY	NI A	Collaborative Care Holdings, LLC	Ownership	100.000	UnitedHealth Group Incorporated		
		00000					Colmedica Medicina Prepagada S.A	<u>C</u> OL	NI A	Banmédica S.A.	Ownership	76.270	UnitedHealth Group Incorporated		
		0000Ω					Colmedica Medicina Prepagada S.A	LOQL	NI A	Constructora Inmobiliaria Magapoq S.A	Ownership	0.000	UnitedHealth Group Incorporated		
		00000	83-1529015				Colonial Outpatient Surgery Center, LLC	FL	NI A	SCA-Colonial Partners, LLC	Ownership	51.000	UnitedHealth Group Incorporated		
							Colorado Innovative Physician Solutions, Inc.								
		00000	37-1636677				,, ,, ,,	CO	NIA	OptumCare Colorado, LLC	Ownership	100.000	UnitedHealth Group Incorporated		
		00000	84-1160450				Colorado Springs Surgery Center, Ltd		NIA	SCA-Colorado Springs, LLC	Ownership	95.000	UnitedHealth Group Incorporated		ļ
		00000	11-3647007				Comfort Care Transportation, LLC	CO	NIA	WellMed Medical Management, Inc.	Ownership	100.000	UnitedHealth Group Incorporated		
			46-3772241				Comfort Infusion. Inc.	AL	NIA	Diplomat Pharmacy. Inc.	Ownership	100.000	UnitedHealth Group Incorporated		
			32-0551188				Connect Medical, P.C.	NY.	NIA	Physician(s) Owned	Influence		UnitedHealth Group Incorporated		11
		90000	32-0331100				Connecticut Surgery Center, Limited	IN1	NIA	rilysiciali(s) Owled	IIII Tuerice		officeunearth Group Theorporated		· · · · · · · · · · · · · · · · · · ·
		00000	00 4500470					ο τ				54 000			
		00000	06-1592173				Partnership	CT	NI A	Connecticut Surgical Center, LLC	Ownership	51.000	UnitedHealth Group Incorporated		
							Connecticut Surgery Center, Limited				l	,	l		1
			06-1592173				Partnership	CT	NIA	Surgical Care Affiliates, LLC	Ownership	1.500	UnitedHealth Group Incorporated		·
			26-1313646				Connecticut Surgery Properties, LLC	DE	NI A	SC Affiliates, LLC	Ownership	100.000	UnitedHealth Group Incorporated		
			06-1156342				Connecticut Surgical Center, LLC	DE	NI A	Surgical Care Affiliates, LLC	Ownership	57.843	UnitedHealth Group Incorporated		
		00000	46-0891463				ConnectYourCare, Inc.	DE	NI A	Optum Financial, Inc.	Ownership	100.000	UnitedHealth Group Incorporated		
			26-1274092				ConnectYourCare, LLC	MD	NI A	ConnectYourCare, Inc.	Ownership	100.000	UnitedHealth Group Incorporated		<u> </u>
			98-1448720				Constructora Inmobiliaria Magapog S.A.	CHL	NI A	Banmédica S.A.	Ownership.	99.900	UnitedHealth Group Incorporated		l
			98-1448720				Constructora Inmobiliaria Magapoq S.A.	CHL	NIA	Inmobiliaria Apoquindo 3600 Ltda.	Ownership	0.100	UnitedHealth Group Incorporated		1
			20-0231080				Consumer Wellness Solutions, Inc.	DE	NIA	Optum Services, Inc.	Ownership.	100.000	UnitedHealth Group Incorporated		1
			83-2599969				Cornell Surgicenter, LLC	OR	NIA	Providence & SCA Off-Campus Holdings, LLC .	Ownership	58.344	UnitedHealth Group Incorporated		2
			87-1134519				Cornerstone Surgery Center, LLC	FL	NIA	SC Affiliates. LLC	Ownership	100.000	UnitedHealth Group Incorporated		·····
															·····
			20-2595593				Corpus Christi Endoscopy Center, L.L.P.	TX	NI A	SCA Pacific Holdings, Inc.	Ownership	18.500	UnitedHealth Group Incorporated		2
		00000					Country Scan Ltda.	COL	NI A	Patrimonio Autónomo Nueva Clínica	Ownership	51.800	UnitedHealth Group Incorporated		·
			52-2176762				Curaspan Health Group, Inc.	DE	NI A	naviHealth, Inc.	Ownership	100.000	UnitedHealth Group Incorporated		·}
			26-0080565				Cypress Care, Inc.	DE	NI A	Healthcare Solutions, Inc.	Ownership	100.000	UnitedHealth Group Incorporated		ļ
			63-1263704				Danbury Surgical Center, L.P	GA	NI A	SCA Danbury Surgical Center, LLC	Ownership	50.419	UnitedHealth Group Incorporated		
		00000	63-1263704				Danbury Surgical Center, L.P.	GA	NI A	SunSurgery, LLC	Ownership	2.828	UnitedHealth Group Incorporated		
			81-5101448				David Moen. M.D. P.C.	NY	NI A	Physician(s) Owned	Influence		UnitedHealth Group Incorporated		1
			45-2380022				David R. Ferrell, M.D., P.C.	NV	NIA	Physician(s) Owned	Influence		UnitedHealth Group Incorporated		1
			11-2811353				Day-OP Center Of Long Island Inc.	NY	NIA	Physician(s) Owned	Influence		UnitedHealth Group Incorporated		1
		DOOOU	11-2011000				Day-or benter or Long Island Inc.	IN1	N1 A	i iiyə i c i dii(ə) Owileu	mm ruence		Join teameartii aroup Theorporatea		<u> , </u>

					171 17	7 - DE I AI	L OF INSURANC	, L I	IOLD	ING COMPAINT	SISILIVI				
1	2	3	4	5	6	7	8	9	10	11	12	13	14	15	16
-	-	-		_		•					Type	If			
											of Control	Control			
												_		la an	
									5		(Ownership,	is		ls an	
						Name of Securities			Relation-		Board,	Owner-		SCA	
						Exchange		Domi-	ship		Management,	ship		Filing	
		NAIC				if Publicly Traded	Names of	ciliary	to		Attorney-in-Fact,	Provide		Re-	
Group		Company	ID	Federal		(U.Ś. or	Parent, Subsidiaries	Loca-	Reporting	Directly Controlled by	Influence,	Percen-	Ultimate Controlling	quired?	
Code	Group Name	Code	Number	RSSD	CIK	International)	Or Affiliates	tion	Entity	(Name of Entity/Person)	Other)	tage	Entity(ies)/Person(s)	(Y/N)	*
		00000	75-2790863		•		Day-Op Surgery Consulting Company, LLC	DE	NIA	ProHEALTH Medical Management, LLC	Ownership	100.000	UnitedHealth Group Incorporated	(1,11)	+
			52-1811176				DBP Services of New York IPA. Inc.	NY	NIA	Dental Benefit Providers, Inc.	Ownership	100.000	UnitedHealth Group Incorporated		1
			02 1011110				Dental Benefit Providers of California, Inc.			bontar bonorre rrovidoro, mo.	omior on p.		on tourearth droup moorporated		1
		00000	52-1452809				bontar bonorre rrovidoro er ourrienna, me.	CA	IA	Dental Benefit Providers, Inc	Ownership	100.000	UnitedHealth Group Incorporated		
0707	UnitedHealth Group Incorporated	52053	36-4008355				Dental Benefit Providers of Illinois, Inc	IL	IA	Dental Benefit Providers, Inc.	Ownership	100.000	UnitedHealth Group Incorporated		1
	om tourcartin aroup moorporated		41-2014834				Dental Benefit Providers, Inc.	DE	NIA	United HealthCare Services, Inc.	Ownership	100.000	UnitedHealth Group Incorporated		1
		00000	+1 2014004				Denton Endoscopy Surgery Center, LLC	TX	NIA	Surgical Care Affiliates, LLC	Influence	100.000	UnitedHealth Group Incorporated		
		00000	47-0926556				Denton Surgery Center, LLC	TX	NIA	Surgical Care Affiliates, LLC	Influence	54.483	UnitedHealth Group Incorporated		1
		00000	82-1436601				Derry Surgical Center, LLC	NH	NIA	SCA-Derry, LLC	Ownership	72.000	UnitedHealth Group Incorporated		1
		00000	98-1460401				Diagnóstico Ecotomográfico Centromed Ltda	CHL	NIA	Administradora Médica Centromed S.A.	Ownership	50.000	UnitedHealth Group Incorporated		1
		00000	98-1460347				Diasnóstico por Imágenes Centromed Ltda	CHL	NIA	Centromed Quilpué S.A.	Ownership	6.660	UnitedHealth Group Incorporated		1
		00000	98-1460347				Diasnostico por Imagenes Centromed Ltda	CHL	NIA	Administradora Médica Centromed S.A.	Ownership.	93.340	UnitedHealth Group Incorporated		1
			33-0292435				Digestive Disease Center, L.P.	CA	NI A	Beach Surgical Holdings LLC	Ownership	51.000	UnitedHealth Group Incorporated		22
		00000	00-0282400				Digestive Disease Celler, L.F	UM		Esho — Empresa de Serviços Hospitalares	Owner of I P	31.000	Jointeurearth Group Hicorporated		· · · · · · · · · · · · · · · · · · ·
		00000	98-1285762				Dilab Medicina Nuclear Ltda	BRA	NIA	ESTO — ETIPLESA DE SELVIÇOS HOSPITATALES	Ownership	95.000	United to the Cross-Incom-anated		
			27-4022876				Diplomat Blocker. Inc.	DRA	NI A	Diplomat Pharmacy, Inc.	Ownership	100.000	UnitedHealth Group Incorporated UnitedHealth Group Incorporated		
		00000	38-3453193				Diplomat Corporate Properties, LLC	MI	NIA	Diplomat Pharmacy, Inc.	Ownership	100.000	UnitedHealth Group Incorporated		
			38-2063100				Diplomat Pharmacy, Inc.	MI	NIA	OptumRx Holdings, LLC	Ownership	100.000	UnitedHealth Group Incorporated		
		90000	30-2003100					MI	NIA	Optumex notatings, LLC	Owner Ship	100.000	Onitednearth Group incorporated		
		00000	20-8576702				Diplomat Specialty Pharmacy Great Lakes	МІ	NIA	Di I Di I	Ownership.	100,000	Hadden Hadde Const. Income and ad		
		00000	20-85/6/02				Distribution Center, LLC	MI	NI A	Diplomat Pharmacy, Inc.	Uwnersnip	100.000	UnitedHealth Group Incorporated		
		00000	40 4004070				Diplomat Specialty Pharmacy of Boothwyn, LLC	PA	ALL A	Diplomat Specialty Pharmacy of	0hi	100,000	Hadden Hadde Const. Income and ad		
		00000	46-1891272				D: 1 10 : 11 D		NI A	Philadelphia, LLC	Ownership	100.000	UnitedHealth Group Incorporated		
		00000	20-3855530				Diplomat Specialty Pharmacy of Chicago, LLC	MI	NI A	Diplomat Pharmacy, Inc.	Ownership	100.000	UnitedHealth Group Incorporated		
		00000	00 0440554				Diplomat Specialty Pharmacy of Ft.	MI	ALL A	0: 1 + 0: 1	0 1:	400.000			
		00000	26-0146551				Lauderdale, LLC	MI	NI A	Diplomat Pharmacy, Inc.	Ownership	100.000	UnitedHealth Group Incorporated		
		00000	04 0450074				Diplomat Specialty Pharmacy of Los Angeles	0.4	NII A	0: 1 + 0: 1	0 1:	400.000			
		00000	94-3459971				County, LLC	CA	NI A	Diplomat Pharmacy, Inc.	Ownership	100.000	UnitedHealth Group Incorporated		
		00000	00 0400454				Diplomat Specialty Pharmacy of Philadelphia,	D4	ALL A	0: 1 + 0: 1	Ownership	400.000			
		00000	23-3102454				LLC	PA	NI A	Diplomat Pharmacy, Inc.		100.000	UnitedHealth Group Incorporated		
		00000	83-1252892				Diplomat Specialty Pharmacy of Phoenix, LLC	MI	NI A	Diplomat Pharmacy, Inc.	Ownership	100.000	UnitedHealth Group Incorporated		
		00000	30-0238641				Distance Learning Network, Inc.	DE	NI A	OptumHealth Holdings, LLC	Ownership	100.000	UnitedHealth Group Incorporated		
		00000	47-2415159				divvyMED, LLC	DE	NI A	Penzo Enterprises, LLC	Ownership	100.000	UnitedHealth Group Incorporated		
		00000					DocASAP India Technologies Private Limited	IND	NI A	DocASAP US, LLC	Ownership	9.174	UnitedHealth Group Incorporated		
		00000					DocASAP India Technologies Private Limited	IND	NI A	DocASAP, Inc.	Ownership	90.826	UnitedHealth Group Incorporated		·
		00000	26-4753954				DocASAP US, LLC	DE	NI A	DocASAP, Inc.	Ownership	100.000	UnitedHealth Group Incorporated		
		00000	20-4/53954						NI A	OptumInsight, Inc.	Ownership	100.000	UnitedHealth Group Incorporated		·
		00000	00 500 1050				Doctor + S.A.C.	PER	NI A	Pacífico S.A. Entidad Prestadora de Salud	Ownership	100.000	UnitedHealth Group Incorporated		
		00000	82-5264853				Dry Creek Surgery Center, LLC	CO	NI A	SCA-Dry Creek, LLC	Ownership	66.950	UnitedHealth Group Incorporated		·
			27-2176462				DSP Flint Real Estate, LLC	MI	NI A	Diplomat Pharmacy, Inc.	Ownership	100.000	UnitedHealth Group Incorporated		
			27-2499399				DSP-Building C, LLC	MI	NI A	Diplomat Pharmacy, Inc.	Ownership	100.000	UnitedHealth Group Incorporated		
		00000	82-5181311				DTC Surgery Center, LLC	CO	NI A	SCA-Denver Physicians Holdings, LLC	Ownership	100.000	UnitedHealth Group Incorporated		
			27-2103713				Dublin Surgery Center, LLC	0H	NI A	SCA-Dublin, LLC	Ownership	56.096	UnitedHealth Group Incorporated		
		00000	82-0668583				Duluth Surgical Suites, LLC	MN	NI A	SCA Duluth Holdings, LLC	Ownership	38.000	UnitedHealth Group Incorporated		2
		00000	04.0400404				Duncan Printing Services LLC	SC	NI A	UnitedHealthcare Insurance Company	Ownership	100.000	UnitedHealth Group Incorporated		·
		00000	04-3106404				Durable Medical Equipment, Inc.	MA	NI A	Reliant Medical Group, Inc.	Ownership	100.000	UnitedHealth Group Incorporated		1
		00000	59-3625966				DWIC of Tampa Bay, Inc.	FL	NI A	MedExpress Development, LLC	Ownership	100.000	UnitedHealth Group Incorporated		
		00000	59-3705426				E Street Endoscopy, LLC	FL	NI A	West Coast Endoscopy Holdings, LLC	Ownership	51.000	UnitedHealth Group Incorporated		
		00000	95-4660712				Ear Professionals International Corporation .	DE	NI A	Specialty Benefits, LLC	Ownership	100.000	UnitedHealth Group Incorporated		
		00000	02-0593133				East Brunswick Surgery Center, LLC	NJ	NI A	ASC Holdings of New Jersey, LLC	Ownership	99.510	UnitedHealth Group Incorporated		
		00000	71-0923682				eCode Solutions, LLC	DE	NI A	Surgical Care Affiliates, LLC	Ownership	100.000	UnitedHealth Group Incorporated		
		00000	84-1162764				Electronic Network Systems, Inc.	DE	NI A	Optum360 Solutions, LLC	Ownership	100.000	UnitedHealth Group Incorporated		
				1	Ì					Amil Assistência Médica Internacional S.A.					
		00000	98-1339173				Elual Participações S.A	BRA	NIA		Ownership	60.004	UnitedHealth Group Incorporated		.1

1	2	1 2	4	E	6	7	0	0	10	14	10	12	14	15	16
1	2	3	4	5	ь	/	8	9	10	11	12	13 If	14	15	16
											Туре				
											of Control	Control			
											(Ownership,	is		ls an	
						Name of Securities			Relation-		Board,	Owner-		SCA	
						Exchange		Domi-	ship		Management,	ship		Filing	
		NAIC				if Publicly Traded	Names of	ciliary	to		Attorney-in-Fact,	Provide		Re-	
Craun			ID	Federal		/II.C or				Directly Controlled by		Percen-	Liltimate Controlling		
Group	6 N	Company			0114	(U.Ś. or	Parent, Subsidiaries	Loca-	Reporting	Directly Controlled by	Influence,		Ultimate Controlling	quired?	
Code	Group Name	Code	Number	RSSD	CIK	International)	Or Affiliates	tion	Entity	(Name of Entity/Person)	Other)	tage	Entity(ies)/Person(s)	(Y/N)	^
										Esho — Empresa de Serviços Hospitalares					
		00000	98-1339173				Elual Participações S.A.	BRA	NI A	S.A	Ownership	39.996	UnitedHealth Group Incorporated		
		00000					EM Orange Tree LLC	CA	NI A	EPIC Management Services, LLC	Ownership	100.000	UnitedHealth Group Incorporated		
		00000	87-1240516				Emisar Pharma Services LLC	DE	NI A	Optum Pharma Services Holdings, Inc	Ownership	100.000	UnitedHealth Group Incorporated		
										North American Medical Management					
		00000	26-2195068				Empire Physician Management Company, LLC	CA	NI A	California, Inc.	Ownership	100.000	UnitedHealth Group Incorporated		
		00000	33-0181426				Empire Physicians' Medical Group, Inc	CA	NI A	NAMM Medical Group Holdings, Inc	Ownership	100.000	UnitedHealth Group Incorporated		1
		00000	26-4682368				Employers' Health Choice PPO, Inc.	AR	NI A	HealthScope Benefits, Inc.	Ownership	50.000	UnitedHealth Group Incorporated		
		00000					Empremédica S. A.	PER	NI A	Banmédica S.A.	Ownership	100.000	UnitedHealth Group Incorporated		
		00000	77-0317478				Endoscopy Center Affiliates, Inc.	DE	NI A	National Surgery Centers, LLC	Ownership	100.000	UnitedHealth Group Incorporated		
0707 UnitedHea	alth Group Incorporated	89087	75-1617708				Enterprise Life Insurance Company	TX	IA	Freedom Life Insurance Company of America	Ownership	100.000	UnitedHealth Group Incorporated		
		00000	l				EP Campus I, LLC	DE	NI A	UnitedHealthcare Insurance Company	Ownership	100.000	UnitedHealth Group Incorporated	l	1
		00000	27-2767291				EPIC Health Plan	CA	NIA	EPIC Management Services, LLC	Ownership	100.000	UnitedHealth Group Incorporated		
		00000	33-0654147				EPIC Management Services, LLC	DE	NIA	Collaborative Care Holdings, LLC	Ownership	100.000	UnitedHealth Group Incorporated		
		00000	81-0732646				Equian Parent Corp.	DE	NIA	OptumInsight, Inc.	Ownership	100.000	UnitedHealth Group Incorporated		
		00000	27-0083277				Equian, LLC	IN	NI A	Equian Parent Corp.	Ownership.	100.000	UnitedHealth Group Incorporated		
		90000	21 0000211				Esho — Empresa de Serviços Hospitalares S.A.	110		Amil Assistência Médica Internacional S.A.	Owner Strip.		on teancartin aroup meorporatea		
		00000					Land - Empresa de derviços nospitarares o.A.	BRA	NIA	Amili Assistencia medica internacional S.A.	Ownership	99.701	UnitedHealth Group Incorporated		
		00000					Etho — Empresa de Tecnologia Hospitalar Ltda.	DNA	NI A	Amil Assistência Médica Internacional S.A.	Owner Sirrp		. On teunearth Group incorporated		
		00000	98-1122399				Etho — Empresa de Techorogra Hospitarar Lida.	BRA	NI A	Amili Assistencia Medica Internacional S.A.	Ownership.	00.060	United to the Crays Incompared		
		00000					F44 1000 I			0.40		90.062	UnitedHealth Group Incorporated		
		00000	81-1070402				Everett MSO, Inc.	WA	NIA	OptumCare Holdings, LLC	Ownership	100.000	UnitedHealth Group Incorporated		
		00000	81-1625636				Everett Physicians, Inc. P.S.	WA	NI A	Physician(s) Owned	Influence		UnitedHealth Group Incorporated		1
		00000	20-0087132				Excelsior Insurance Brokerage, Inc.	DE	NI A	HealthMarkets Insurance Agency, Inc	Ownership	100.000	UnitedHealth Group Incorporated		
		00000	11-3669765				Executive Health Resources, Inc.	PA	NI A	Optum360 Solutions, LLC	Ownership	100.000	UnitedHealth Group Incorporated		
		00000	30-0701899				Executive Surgery Center, L.L.C.	TX	NI A	SCA-Houston Executive, LLC	Ownership	54.466	UnitedHealth Group Incorporated		
										UnitedHealthcare Global Medical (UK)					
		00000	98-1259260				Exploration for Mine Clearance LLC	IRQ	NI A	Limited	Ownership	100.000	UnitedHealth Group Incorporated		
							Eye Clinic Oftalmologia Clínico Cirúrgica e								
		00000					Diagnóstico Ltda.	BRA	NI A	Hospital Alvorada de Taguatinga Ltda	Ownership	100.000	UnitedHealth Group Incorporated		
		00000	27-0927202				Eye Specialists Surgery Centers LLC	IN	NI A	SCA AHN JV Holdings, LLC	Ownership	51.000	UnitedHealth Group Incorporated		
		00000	88-0223385				Family Health Care Services	NV	NI A	Sierra Health Services, Inc	Ownership	100.000	UnitedHealth Group Incorporated		
		00000	88-0257036				Family Home Hospice, Inc.	NV	NI A	Sierra Health Services, Inc.	Ownership	100.000	UnitedHealth Group Incorporated		
		00000	82-2929226				First Coast Orthopedic Center, LLC	FL	NI A	SCA-First Coast, LLC	Ownership	20.000	UnitedHealth Group Incorporated		2
		00000	85-2966587				First Family Insurance, LLC	DE	NI A	Golden Rule Financial Corporation	Ownership	100.000	UnitedHealth Group Incorporated		
		00000	47-2066485				First Hill Surgery Center, LLC	WA	NI A	Physician(s) Owned	Influence		UnitedHealth Group Incorporated		1
		00000	62-1551098				Florence Surgery Center, L.P.	TN	NIA	SCA-Florence, LLC	Ownership	20.000	UnitedHealth Group Incorporated		2
		00000	35-2456267				FMG Holdings, LLC	DE	NI A.	UnitedHealth Group Incorporated	Ownership	98.704	UnitedHealth Group Incorporated	l	1
		00000	35-2456267				FMG Holdings, LLC	DE	NI A	Hygeia Corporation	Ownership	1.296	UnitedHealth Group Incorporated		
		00000	11-2142060				Focus Rx Inc.	NY	NI A	Diplomat Pharmacy, Inc.	Ownership.	100.000	UnitedHealth Group Incorporated		1
		00000	46-3275933				Focus Rx Pharmacy Services Inc.	NY	NIA	Diplomat Pharmacy, Inc.	Owner ship	100.000	UnitedHealth Group Incorporated		
		00000	86-0908902				For Health of Arizona. Inc.	AZ	NIA	For Health, Inc.	Ownership	100.000	UnitedHealth Group Incorporated		1
		00000	33-0766617				For Health, Inc.		NIA	Inspiris. Inc.	Ownership	100.000			
		00000	77-0368346					DE	NIA NIA	Surgical Care Affiliates, LLC	Uwnersnip Influence	51.000	UnitedHealth Group Incorporated	l	·
		00000	86-0901608				Fort Worth Endoscopy Centers, LLC Fortified Provider Network, Inc.	AZ	NIA	Equian Parent Corp.	Ownership		UnitedHealth Group Incorporated		
			8001 060-09					AZ PHL			Ownership	100.000	UnitedHealth Group Incorporated		
		00000	07.0005444				Fortify Technologies Asia, LLC		NIA	Optum Labs, LLC		99.990	UnitedHealth Group Incorporated		
		00000	27-0695411				Fortify Technologies, LLC	MN	NI A	Optum Labs, LLC	Ownership	100.000	UnitedHealth Group Incorporated		
							Foundation Surgery Affiliate General of	01.5			l		l		1 .
		00000	20-4647560				Huntingdon Valley, LLC	0K	NI A	Virtua-SCA Holdings II, LLC	Ownership	55.000	UnitedHealth Group Incorporated		2
		1					Foundation Surgery Affiliate of Huntingdon				1				
		00000	68-0499459				Valley, L.P.	0K	NI A	Virtua-SCA Holdings II, LLC	Ownership	54.450	UnitedHealth Group Incorporated		2
		00000	20-3412606				Franklin Surgical Center LLC	NJ	NI A	SCA-Franklin, LLC	Ownership	50.626	UnitedHealth Group Incorporated		
	- 14b - A 1	62324	61-1096685		l	1	Freedom Life Insurance Company of America	TX	IA	USHEALTH Group, Inc.	Ownership	100.000	UnitedHealth Group Incorporated	l	1
۱ UnitedHea بـــ 0707	alth Group Incorporated	00000	82-3453993				Freeway Surgicenter of Houston, LLC	TX	NIA	SCA-Freeway Holdings, LLC	OWIGI SITTP	59.322	UnitedHealth Group Incorporated		

				PA		A - DE I AI	L OF INSURANCE	J⊑ I	JOLL	ING COMPANT	SISIEIVI				
1	2	3	4	5	6	7	8	9	10	11	12	13	14	15	16
		-	-			•	_				Type	lf		'	'-
											of Control	Control] ,	,
											(Ownership,	is		ls an	,
						Name of Securities			Relation-		Board,	Owner-		SCA	
						Exchange		Domi-	ship		Management,	ship		Filina	
		NAIG					Name of							5	,
		NAIC	ID.			if Publicly Traded	Names of	ciliary	to	D: " O . " !!	Attorney-in-Fact,	Provide	1.110	Re-	,
Group		Company	, ID	Federal	0114	(U.S. or	Parent, Subsidiaries	Loca-	Reporting	Directly Controlled by	Influence,	Percen-	Ultimate Controlling	quired?	_ '
Code	Group Name	Code	Number	RSSD	CIK	International)	Or Affiliates	tion	Entity	(Name of Entity/Person)	Other)	tage	Entity(ies)/Person(s)	(Y/N)	
										UnitedHealthcare Global Medical (UK)] ,	
		00000	98-1172769				Frontier Medex Tanzania Limited	TZA	NI A	Limited	Ownership	99.000	UnitedHealth Group Incorporated		
		00000	68-0679514				FrontierMEDEX (RMS), Inc.	DE	NIA	FMG Holdings, LLC	Ownership	100.000	UnitedHealth Group Incorporated		
		00000	45-5339512				FrontierMEDEX Government Services, LLC	DE	NI A	FMG Holdings, LLC	Ownership	100.000	UnitedHealth Group Incorporated		ļ
		00000	00 1117100				FAiNEDEV K LiiAI	KEN	NIA	UnitedHearthcare Global Medical (UK)	0	99.900	Heiden III Committee Committee] ,	,
		00000	. 98-1147103 . 98-1147103				FrontierMEDEX Kenya LimitedFrontierMEDEX Kenya Limited	. KEN	NIA	UnitedHealthcare International I B.V.	Ownership	99.900	UnitedHealth Group Incorporated UnitedHealth Group Incorporated		
		90000	. 30-114/103				FIGHTIEFMEDEX Renya Emilited		NI A	UnitedHealthcare Global Medical (UK)	Owner Simp		Jointeunearth Group Incorporated		}
		00000	98-1101521	1			FrontierMEDEX Limited	IRQ	NIA	Limited	Ownership	100.000	UnitedHealth Group Incorporated		
		00000	33-1219808	1			FrontierMEDEX US, Inc.	DE	NIA	UnitedHealth Group Incorporated	Ownership	75.387			
		00000	33-1219808				FrontierMEDEX US, Inc.	DE	NIA	FMG Holdings, LLC	Owner ship	24.613	UnitedHealth Group Incorporated		
		00000	52-2230470	1			FrontierMEDEX, Inc.		NIA	FrontierMEDEX US, Inc.	Ownership	100.000	UnitedHealth Group Incorporated		
		00000					Fundación Banmédica		NIA	Banmédica S.A.	Ownership	100.000	UnitedHealth Group Incorporated		
		00000	63-0833765				Gadsden Surgery Center, LLC	DE	NIA	SC Affiliates. LLC	Ownership.	100.000	UnitedHealth Group Incorporated		
		00000	27-0556097				Genoa Healthcare LLC	PA	NIA	Specialized Pharmaceuticals, Inc.	Ownership	100.000	UnitedHealth Group Incorporated		
		00000	47-3851949				Genoa Healthcare, Inc.	DE	NI A	OptumRx Holdings, LLC	Ownership.	100.000	UnitedHealth Group Incorporated		
		00000	20-5009764				Genoa of Arkansas, LLC	AR	NIA	Genoa Healthcare LLC	Ownership	100.000	UnitedHealth Group Incorporated		
		00000	20 0000707 ::				Genoa Technology (Canada) Inc.	CAN	NI A.	Genoa Technology, Inc.	Ownership	100.000	UnitedHealth Group Incorporated		
		00000	38-4034308				Genoa Technology, Inc.	DE	NI A	Genoa Healthcare LLC	Ownership	100.000	UnitedHealth Group Incorporated		
		00000	45-3010132				Genoa Telepsychiatry, Inc.	DE	NI A	Genoa Healthcare LLC	Ownership	100.000	UnitedHealth Group Incorporated		
		00000	81-4703295				Genoa, QoL Wholesale, LLC	DE	NI A	Genoa Healthcare LLC	Ownership	100.000	UnitedHealth Group Incorporated		. !
		00000	37-0920164				gethealthinsurance.com Agency Inc.	IN	NI A	Golden Rule Financial Corporation	Ownership	100.000	_ UnitedHealth Group Incorporated		!
		00000	65-1025514				Gladiolus Surgery Center, L.L.C.	FL	NI A	SCA-Gladiolus, LLC	Ownership	50.789	UnitedHealth Group Incorporated		!
		00000	47-3495605				GLBESC, LLC	DE	NI A	Beach Surgical Holdings LLC	Ownership	54.969	UnitedHealth Group Incorporated		2
		00000	33-0595220				Glenwood Surgical Center, L.P.	CA	NI A	SCA-Glenwood Holdings, LLC	Ownership	56.730	UnitedHealth Group Incorporated		. '
		00000	62-1601450				Glenwood-SC, Inc.	TN	NI A	SC Affiliates, LLC	Ownership	100.000	_ UnitedHealth Group Incorporated		. '
		00000	84-2121021				Global One Administrators Southeast, LLC	FL	NI A	Global One Ventures, LLC	Ownership	100.000	. UnitedHealth Group Incorporated		!
		00000	27-3337336				Global One Ventures, LLC	CA	NIA	SCA Global One Holdings, LLC	Ownership	100.000	_UnitedHealth Group Incorporated		!
		00000	20-3420886				Golden Outlook, Inc.	CA	NI A	Golden Rule Financial Corporation	Ownership	100.000	. UnitedHealth Group Incorporated		!
		00000	37-0855360				Golden Rule Financial Corporation	DE	NI A	UnitedHealth Group Incorporated	Ownership	100.000	UnitedHealth Group Incorporated		. !
9707	UnitedHealth Group Incorporated	62286	37-6028756	. 3057283			Golden Rule Insurance Company	IN	IA	Golden Rule Financial Corporation	Ownership	100.000	UnitedHealth Group Incorporated		.
		00000	33-0529450				Golden Triangle Surgicenter, L.P.	CA	NI A	Surgery Centers-West Holdings, LLC	Ownership	51.000	UnitedHealth Group Incorporated		
		00000	52-1597483				Grandview Surgery Center, LTD.	PA	NI A	Camp Hill Ambulatory Centers	Ownership	41.993	UnitedHealth Group Incorporated		2
		00000	93-1237063	-			Grants Pass Surgery Center, LLC	OR	NIA	SCA-Grants Pass, LLC	Ownership	51.000			·
		00000	07 0007705				Grapevine Finance LLC	DE	NIA	HealthMarkets, LLC	Ownership	100.000	UnitedHealth Group Incorporated		ļ
		00000	27-2337725	-			Greater Phoenix Collaborative Care, P.C.	AZ	NIA	Physician(s) Owned	Influence	FO 100	UnitedHealth Group Incorporated		1
		00000	36-4053840				Greensboro Specialty Surgery Center, LLC	NC	NIA	NSC Greensboro West, LLC	Ownership	50.100	UnitedHealth Group Incorporated		2
		00000	. 74-2411643 . 85-3346468				Greenville Surgery Center, LLC		NIA NIA	Surgical Care Affiliates, LLCSCA Greenway Holdings, LLC	Ownership.	63.750	UnitedHealth Group Incorporated		2
		00000	33-0749339				Greenway Surgical Suites, LLC	MN	NIA	SunSurgery, LLC	Ownership		UnitedHealth Group Incorporated		2
		00000	33-0749339	1			Grossmont Surgery Center, L.P	CA	NIA	Medical Surgical Centers of America, Inc.	Ownership	33.645	UnitedHealth Group Incorporated UnitedHealth Group Incorporated		22
		00000	01-0619096				Grove Place Surgery Center, L.P.	FL	NIA	SCA-Grove Place, LLC	Ownership	51.000	UnitedHealth Group Incorporated		£
		00000	26-1227494	1			H.I. Investments Holding Company, LLC	PL	NIA	Health Inventures, LLC	Ownership	100.000	UnitedHealth Group Incorporated		
		00000	98-0213198				H&W Indemnity (SPC), Ltd.		NIA	UnitedHealth Group Incorporated	Ownership	100.000	UnitedHealth Group Incorporated		
0707	UnitedHealth Group Incorporated	79480	35-1279304				Harken Health Insurance Company	WI	IA	UnitedHealthcare, Inc.	Ownership	100.000	UnitedHealth Group Incorporated		
1010	on toursaith aroup moorporated	0700	12/3004				Hawthorn Place Outpatient Surgery Center,	- "'	·	om tourour thours, mo.	omio: 6/11 p		on toursaith droup moorporated		
		00000	58-2065044				L.P.	GA	NI A	SHC Hawthorn, Inc.	Ownership	38.000	UnitedHealth Group Incorporated		2
		00000	85-2037257				Hays JV Partners, LLC	TX	NIA	SCA Hays Holdings, LLC	Ownership	31.373	UnitedHealth Group Incorporated		2
		00000	27-4579547	1			Hays Surgery Center, LLC	TX	NIA	SCA Hays Holdings, LLC	Ownership	9.000	UnitedHealth Group Incorporated		
		00000	27-4579547]			Hays Surgery Center, LLC	TX	NI A	Hays JV Partners, LLC	Ownership	51.000	UnitedHealth Group Incorporated		[
		00000]				HCentive Technology India Private Limited	IND	NI A	UnitedHealth International, Inc.	Ownership	0.010	UnitedHealth Group Incorporated		
		00000	l				HCentive Technology India Private Limited	IND	NI A	hCentive, Inc.	Ownership		UnitedHealth Group Incorporated		
		00000	27-0549481				hCentive, Inc.	DE	NIA	Optum Government Solutions, Inc.	Ownership	100.000	UnitedHealth Group Incorporated		
		00000	45-3007213				HCP ACO California, LLC	CA	NI A	OptumCare Management, LLC	Ownership	100.000	UnitedHealth Group Incorporated		

						,	L OF INSURANCE		. •		• · • · — · · ·				
1	2	3	4	5	6	7	8	9	10	11	12	13	14	15	16
											Type	If			
											of Control	Control			
											(Ownership,	is		ls an	
						Name of Securities			Relation-		Board,	Owner-		SCA	
						Exchange		Domi-	ship		Management,	ship		Filing	
		NAIC				if Publicly Traded	Names of	ciliary	to		Attorney-in-Fact,	Provide		Re-	
Group		Company	ID	Federal		(U.Ś. or	Parent, Subsidiaries	Loca-	Reporting	Directly Controlled by	Influence,	Percen-	Ultimate Controlling	quired?	
Code	Group Name	Code	Number	RSSD	CIK	International)	Or Affiliates	tion	Entity	(Name of Entity/Person)	Other)	tage	Entity(ies)/Person(s)	(Y/N)	*
		00000					HDI Seguros de Vida S.A.	CHL	NIA	Banmédica S.A.	Ownership	100.000	UnitedHealth Group Incorporated		
		00000					HDI Seguros de Vida S.A	CHL	NI A	Banmédica Internacional SpA	Ownership		UnitedHealth Group Incorporated		
		00000	33-0673883				Health Care-ONE Insurance Agency, Inc	CA	NIA	USHEALTH Advisors, LLC	Ownership	50.000	UnitedHealth Group Incorporated		
		00000	20-5944768				Health Inventures Employment Solutions, LLC	DE	NI A	Health Inventures, LLC	. Ownership	100.000	UnitedHealth Group Incorporated		
0707		00000	04-3723090				Health Inventures, LLC	DE	NIA	SC Affiliates, LLC	Ownership	100.000	UnitedHealth Group Incorporated		
0707	UnitedHealth Group Incorporated	96342	88-0201035				Health Plan of Nevada, Inc HealthCare Partners Affiliates Medical Group	NV	IA	Sierra Health Services, Inc HealthCare Partners Associates Medical	Ownership	100.000	UnitedHealth Group Incorporated		
		00000	95-4526112				nearthcare raithers will rates medical droup	CA	NIA	Group, P.C.	Ownership	95.000	UnitedHealth Group Incorporated		1
		00000	26-4247365				HealthCare Partners ASC-HB, LLC	CA	NIA	Talbert Medical Group, P.C.	Ownership	100.000	UnitedHealth Group Incorporated		11
		00000	95-4628842				HealthCare Partners ASC-LB, LLC	CA	NIA	OptumCare Management, LLC	Ownership.	99.000	UnitedHealth Group Incorporated		
										HealthCare Partners Associates Medical			The state of the state of the state of the state of the state of the state of the state of the state of the state of the state of the state of the state of the state of the state of the state of the state of the state of the state of the state of the state of the state of the state of the state of the state of the state of the state of the state of the state of the state of the state of the state of the state of the state of the state of the state of the state of the state of the state of the state of the state of the state of the state of the state of the state of the state of the state of the state of the state of the state of the state of the state of the state of the state of the state of the state of the state of the state of the state of the state of the state of the state of the state of the state of the state of the state of the state of the state of the state of the state of the state of the state of the state of the state of the state of the state of the state of the state of the state of the state of the state of the state of the state of the state of the state of the state of the state of the state of the state of the state of the state of the state of the state of the state of the state of the state of the state of the state of the state of the state of the state of the state of the state of the state of the state of the state of the state of the state of the state of the state of the state of the state of the state of the state of the state of the state of the state of the state of the state of the state of the state of the state of the state of the state of the state of the state of the state of the state of the state of the state of the state of the state of the state of the state of the state of the state of the state of the state of the state of the state of the state of the state of the state of the state of the state of the state of the state of the state of the state of the state of the state of the state of the state of the state of the state of the state of the state of the state of the s		1
		00000	95-4628842				HealthCare Partners ASC-LB, LLC	CA	NI A	Group, P.C.	Ownership	1.000	UnitedHealth Group Incorporated		
							HealthCare Partners Associates Medical Group,								1
		00000	45-5273760				P.C	CA	NI A	Physician(s) Owned	Influence	-	UnitedHealth Group Incorporated		1
							HealthCare Partners Management Services								
		00000	47-5274363				California, LLC	DE	NIA	OptumCare Management, LLC	Ownership	100.000	UnitedHealth Group Incorporated		
		00000	95-4340584 81-1080535				HealthCare Partners Medical Group, P.C HealthCare Partners RE, LLC	CA DE	NIA NIA	Physician(s) Owned OptumCare Holdings, LLC	Ownership	100.000	UnitedHealth Group Incorporated UnitedHealth Group Incorporated		1
		00000	77-0693060				Healthcare Solutions, Inc.	DE	NI A	OptumRx Administrative Services, LLC	Ownership	100.000	UnitedHealth Group Incorporated		
		00000	20-3349887				HealthEast Surgery Center-Maplewood, LLC	MN	NIA	H.I. Investments Holding Company, LLC	Ownership	25.139	UnitedHealth Group Incorporated		2
		00000					HealthFirst IPA, Inc.	CO	NIA	New West Physicians, Inc.	Ownership	100.000	UnitedHealth Group Incorporated		
		00000	47-2570595				HealthMarkets Group, Inc.	DE	NI A	HealthMarkets, LLC	Ownership	100.000	UnitedHealth Group Incorporated		
		00000	27-0277771				HealthMarkets Insurance Agency, Inc	DE	NI A	HealthMarkets Group, Inc	Ownership	100.000	UnitedHealth Group Incorporated		
		00000	46-1131431				HealthMarkets Services, Inc.	DE	NI A	HealthMarkets Group, Inc.	Ownership	100.000	UnitedHealth Group Incorporated		
		00000	75-2044750	4346649			HealthMarkets, Inc.	DE	NI A	Golden Rule Financial Corporation	Ownership	100.000	UnitedHealth Group Incorporated		
		00000					HealthMarkets, LLC	DE	NI A	HealthMarkets, Inc.	Ownership	100.000	UnitedHealth Group Incorporated		
		00000	83-2329503				Healthplex America, LLC	FL	NIA IA	Marlin Holding Company LLC Healthplex. Inc.	Ownership	100.000	UnitedHealth Group Incorporated		
		00000	45-2548158 11-3554436				Healthplex Dental Services, Inc Healthplex I.P.A., Inc.	FL	NIA	Healthplex, Inc.	Ownership	100.000	UnitedHealth Group Incorporated		
0707	UnitedHealth Group Incorporated	11172	11-3354436				Healthplex Insurance Company	NY	IA	Healtholex, Inc.	Ownership	100.000	UnitedHealth Group Incorporated UnitedHealth Group Incorporated		
	on tealearth aroup moorporated	00000	20-8999255				Healthplex of CT, Inc.	CT	NIA	Healthplex, Inc.	Ownership	100.000	UnitedHealth Group Incorporated		
		00000	20-5644765				Healthplex of DC, Inc.	DC	NIA	Healthplex, Inc.	Ownership	100.000	UnitedHealth Group Incorporated		
		00000	20-5644779				Healthplex of MD, Inc.	MD	NI A	Healthplex, Inc.	Ownership.	100.000	UnitedHealth Group Incorporated		
		00000	32-0572262				Healthplex of ME, Inc.	ME	NI A	Healthplex, Inc.	Ownership	100.000	UnitedHealth Group Incorporated		
		00000	35-2633905				Healthplex of NC, Inc.	NC	NI A	Healthplex, Inc.	Ownership	100.000	UnitedHealth Group Incorporated		
0707 ا	UnitedHealth Group Incorporated	12830	20-5343824				Healthplex of NJ, Inc.	NJ	IA	Healthplex, Inc.	Ownership	100.000	UnitedHealth Group Incorporated		
I		00000	45-0705334				Healthplex of TX, Inc.	TX	NI A	Healthplex, Inc.	Ownership	100.000	UnitedHealth Group Incorporated		
		00000	11-2714365				Healthplex, Inc.	NY	NIA	Healthplex America, LLC	Ownership	100.000	UnitedHealth Group Incorporated	l	·
		00000	71-0847266 47-1409110				HealthScope Benefits, Inc	DE	NIA NIA	HealthSCOPE Holdings, Inc.	Ownership	100.000	UnitedHealth Group Incorporated UnitedHealth Group Incorporated		
		00000	83-2722254				Heartland Heart and Vascular, LLC	DE	NIA	SCA Heartland Holdings, LLC	Ownership	80.000	UnitedHealth Group Incorporated		
		00000	2122204				Help Service S.A.	CHL	NIA	Saden S.A.	Ownership	0.000	UnitedHealth Group Incorporated		
		00000					Help Service S.A.	CHL	NIA	Banmédica S.A.	Ownership.	100.000	UnitedHealth Group Incorporated		
		00000	98-1443161				Help SpA	CHL	NI A	Saden S.A.	Ownership	0.000	UnitedHealth Group Incorporated		l
		00000	98-1443161				Help SpA	CHL	NIA	Banmédica S.A.	Ownership	100.000	UnitedHealth Group Incorporated		
										Esho — Empresa de Serviços Hospitalares	I				1
		00000	40 5004000				Hemonefro — Hemodiálise e Nefrologia Ltda	BRA	NIA	S.A	Ownership	32.420	UnitedHealth Group Incorporated		2
		00000	46-5291602 84-1472832				HFHS-SCA Holdings, LLC Highlands Ranch Healthcare, LLC	MI CO	NI A NI A	SC Affiliates, LLC	Ownership	49.000	UnitedHealth Group Incorporated		2
		00000	98-1452260				Home Medical S.A.	CHL	NIA	Saden S.A.	Ownership	0.002	UnitedHealth Group Incorporated UnitedHealth Group Incorporated		
		0000	98-1452260				Home Medical S.A.	CHL	NIA	Help SpA	Ownership	99.998	UnitedHealth Group Incorporated		
		00000	81-0884465				Homecare Dimensions of Florida, Inc.	TX	NIA	WellMed Networks. Inc.	Ownership	100.000	UnitedHealth Group Incorporated		1
		00000	74-2758644				Homecare Dimensions. Inc.	TX	NIA	WellMed Networks, Inc.	Ownership	100.000	UnitedHealth Group Incorporated		11
		00000	1				Honoday SpA	CHL	NI A	Servicios Integrados de Salud Ltda.	Ownership	1.000	UnitedHealth Group Incorporated		(

				PA		4 - DE I AI	L OF INSURANCE		TOLL	HING COMPAINT	SISIEIVI				
1	2	3	4	5	6	7	8	9	10	11	12	13	14	15	16
											Type	If		-	
											of Control	Control] ,
											(Ownership,	is		ls an] ,
						Name of Securities			Relation-		Board,	Owner-		SCA] ,
						Exchange		Domi-	ship		Management,	ship		Filina] ,
		NAIG					Name of] ,
		NAIC	ID.			if Publicly Traded	Names of	ciliary	to	D: # 0 + # 11	Attorney-in-Fact,	Provide	1 111111 1 1 1 1 1 1 1 1 1 1 1 1 1 1 1 1	Re-] ,
Group		Company	ID.	Federal	0114	(U.S. or	Parent, Subsidiaries	Loca-	Reporting	Directly Controlled by	Influence,	Percen-	Ultimate Controlling	quired?	_
Code	Group Name	Code	Number	RSSD	CIK	International)	Or Affiliates	tion	Entity	(Name of Entity/Person)	Other)	tage	Entity(ies)/Person(s)	(Y/N)	
		00000					Honodav SpA	CHL	NI A	Clínica Dávila y Servicios Médicos S.p.A.	Ownership	99.000	UnitedHealth Group Incorporated		
		00000	20-8910978				Hospice Inspiris Holdings, Inc.	TN	NI A	Inspiris, Inc.	Ownership	100.000	UnitedHealth Group Incorporated		·
		00000	98-1286038				Hospitais Associados de Pernambuco Ltda	BRA	NI A	Hospital Alvorada de Taguatinga Ltda.	Ownership	0.000	UnitedHealth Group Incorporated		
		00000	98-1286038				Hospitais Associados de Pernambuco Ltda.	BRA	NIA	Esho — Empresa de Serviços Hospitalares	Ownership	100,000	UnitedHealth Group Incorporated] ,
		00000	30-1200030				nospitais Associatios de Fernambuco Etda	pnx	NIA	Esho — Empresa de Serviços Hospitalares	ownersinp	100.000	On teunearth Group Incorporated		
		00000					Hospital Alvorada de Taguatinga Ltda	BRA	NIA	e v	Ownership	7.841	UnitedHealth Group Incorporated] ,
		00000					Hospital Alvorada de Taguatinga Etda.		NIA	Bosque Medical Center Ltda.	Ownership	7.205	UnitedHealth Group Incorporated		
							noopital Alvoidud do laguatinga Etua.	חווע		Amil Assistência Médica Internacional S.A.	отпот отгр		John tourbuiltii droup moorporated		
		00000					Hospital Alvorada de Taguatinga Ltda	BRA	NI A		Ownership	84.954	UnitedHealth Group Incorporated		
		00000	98-1389272				Hospital Ana Costa S.A.	BRA	NI A	Hospital Alvorada de Taguatinga Ltda.	Ownership	51.786	UnitedHealth Group Incorporated		
		00000	98-1389272				Hospital Ana Costa S.A.	BRA	NI A.	Plano de Saúde Ana Costa Ltda.	Ownership.	48.168	UnitedHealth Group Incorporated		
							,			Esho — Empresa de Serviços Hospitalares	,				
		00000	98-1310065				Hospital de Clínicas de Jacarepaguá Ltda	BRA	NI A	S.A	Ownership.	100.000	UnitedHealth Group Incorporated		
										Cemed Care — Empresa de Atendimento Clínico] ,
		00000	98-1310065				Hospital de Clínicas de Jacarepaguá Ltda	BRA	NI A	Geral Ltda.	Ownership	0.000	UnitedHealth Group Incorporated		
										Esho — Empresa de Serviços Hospitalares] ,
		00000	98-1332673				Hospital Santa Helena S.A.	BRA	NI A	S.A	Ownership	50.563	UnitedHealth Group Incorporated		
		00000	98-1332673				Hospital Santa Helena S.A.	BRA	NI A	Elual Participações S.A	Ownership	49.437	UnitedHealth Group Incorporated		
		00000	26-2912304				Humedica, Inc.	DE	NI A	United HealthCare Services, Inc.	Ownership	100.000	UnitedHealth Group Incorporated		
		00000	36-4331825				Hygeia Corporation	DE	NI A	UnitedHealth International, Inc.	Ownership	100.000	UnitedHealth Group Incorporated		
		00000	98-1106075				Hygeia Corporation (Ontario)	CAN	NI A	FrontierMEDEX US, Inc.	Ownership	100.000	UnitedHealth Group Incorporated		
		00000	84-4865867				IHD Holdings, LLC	DE	NI A	naviHealth, Inc.	Ownership	100.000	UnitedHealth Group Incorporated		·
		00000	82-1341098				Illinois Independent Care Network, LLC	UE	NI A	Surgical Care Affiliates, LLC	Ownership	100.000	UnitedHealth Group Incorporated		
		00000	98-1122694				Imed Star — Serviços de Desempenho Organizacional Ltda.	BRA	NIA	UHG Brasil Participações S.A	Ownership	0.000	UnitedHealth Group Incorporated] ,
		00000	30-1122034				Imed Star — Serviços de Desempenho	pn#	NIA	Optum Health & Technology Servicos do	owner strip		Jointeunearth Group Incorporated		
		00000	98-1122694				Organizacional Ltda.	BRA	NIA	Brasil Ltda.	Ownership	100.000	UnitedHealth Group Incorporated] ,
		00000	20-4351923				Impel Consulting Experts, L.L.C.	TX	NI A	Impel Management Services, L.L.C.	Ownership.	100.000	UnitedHealth Group Incorporated		
		00000	75-2574317				Impel Management Services, L.L.C.	TX	NIA	USMD Holdings. Inc.	Ownership	100.000	UnitedHealth Group Incorporated		
		00000	27-3296953				IN Style OPTICAL, LLC	MA	NI A	Reliant Medical Group, Inc.	Ownership	100.000	UnitedHealth Group Incorporated		11
		00000	45-4132005				Indiana Care Organization, LLC	IN	NI A	AHN Target Holdings, LLC	Ownership	_100.000	UnitedHealth Group Incorporated		J
		00000	33-0618077				Inland Faculty Medical Group, Inc.	CA	NI A	NAMM Medical Group Holdings, Inc	Ownership	100.000	UnitedHealth Group Incorporated		
		00000	33-0018673				Inland Surgery Center, L.P.	CA	NI A	SC Affiliates, LLC	Ownership	5.275	UnitedHealth Group Incorporated		.
		00000	33-0018673				Inland Surgery Center, L.P.	CA	NI A	Redlands Ambulatory Surgery Center	Ownership	51.000	UnitedHealth Group Incorporated		
		00000					Inmobiliaria Apoquindo 3001 S.A.	CHL	NI A	Cobranzas Banmédica SpA	Ownership	0.001	UnitedHealth Group Incorporated		l
		00000					Inmobiliaria Apoquindo 3001 S.A.	CHL	NI A	Inmobiliaria Apoquindo S.A.	Ownership	99.999	UnitedHealth Group Incorporated		ļ
		00000	98-1458683				Inmobiliaria Apoquindo 3600 Ltda.	CHL	NI A	Inmobiliaria Apoquindo 3001 S.A.	Ownership	0.300	UnitedHealth Group Incorporated		l
		00000	98-1458683				Inmobiliaria Apoquindo 3600 Ltda.	CHL	NI A	Banmédica S.A.	Ownership	99.700	UnitedHealth Group Incorporated		
		00000	98-1443174				Inmobiliaria Apoquindo S.A.	CHL	NI A	Banmédica S.A.	Ownership	100.000	UnitedHealth Group Incorporated		
		00000	98-1443174 98-1458682				Inmobiliaria Apoquindo S.A.		NIA	Saden S.A. Banmédica S.A.	Ownership		UnitedHealth Group Incorporated		·
		00000	98-1458682				Inmobiliaria Clínica Santa María S.A Inmobiliaria e Inversiones Alameda S.A	CHL	NI A NI A	Banmédica S.A.	Ownership	99.510	UnitedHealth Group Incorporated UnitedHealth Group Incorporated		t
		00000	98-1454653				Inmobiliaria e Inversiones Alameda S.A		NIA	Saden S.A.	Ownership	99.980	UnitedHealth Group Incorporated		
		00000	98-1460922				Inmobiliaria Viñamed Ltda.		NIA	Administradora Médica Centromed S.A.	Ownership	99.900	UnitedHealth Group Incorporated		
		00000	47-5640889				INOV8 Surgical at Memorial City, LLC	TX	NIA	Memorial City Partners, LLC	Ownership	100.000	UnitedHealth Group Incorporated		
		00000	88-0482274				inPharmative, Inc.	NV	NIA	OptumRx Health Solutions, LLC	Ownership.	100.000	UnitedHealth Group Incorporated		
							Inspiris Medical Services of New Jersey, P.C.			op commit nout the controller, and	5		S		
		00000	45-2563134				.,	NJ	NI A	Physician(s) Owned	Influence		UnitedHealth Group Incorporated		J1!
		00000	27-1561674				INSPIRIS of Michigan Medical Services, P.C.	MI	NI A	Physician(s) Owned	Influence		UnitedHealth Group Incorporated		11
		00000	13-4168739				INSPIRIS of New York Medical Services, P.C.	NY	NI A	Physician(s) Owned	Influence		UnitedHealth Group Incorporated		1
							INSPIRIS of Pennsylvania Medical Services,								
		00000	26-2895670				P.C	PA	NIA	Physician(s) Owned	Influence		UnitedHealth Group Incorporated		1
		00000	26-2885572				INSPIRIS of Texas Physician Group	TX	NI A	Optum Care Services Company	Ownership	100.000	UnitedHealth Group Incorporated		1

1	2	3	4	5	6	7	ρ	۵	10	11	12	13	14	15	16
'	2	3	4	3	U	·	0	9	10	''		If	14	13	10
											Type	••			
											of Control	Control			
											(Ownership,	is		ls an	
						Name of Securities			Relation-		Board,	Owner-		SCA	
						Exchange		Domi-	ship		Management,	ship		Filing	
		NAIC				if Publicly Traded	Names of	ciliary	to		Attorney-in-Fact,	Provide		Re-	
Group		Company	ID	Federal		(U.S. or	Parent, Subsidiaries	Loca-	Reporting	Directly Controlled by	Influence,	Percen-	Ultimate Controlling	quired?	
	One we Name				Oll										
Code	Group Name	Code	Number	RSSD	CIK	International)	Or Affiliates	tion	Entity	(Name of Entity/Person)	Other)	tage	Entity(ies)/Person(s)	(Y/N)	
		00000	33-0766366				Inspiris, Inc.	DE	NI A	Collaborative Care Holdings, LLC	Ownership	100.000	UnitedHealth Group Incorporated		
										COI — Clínicas Oncológicas Integradas S.A.				1	
		00000					Instituto do Radium de Cammpinas Ltda	BRA	NIA		Ownership	100.000	UnitedHealth Group Incorporated	1	
							The create do riddram de camprido Etad			Esho — Empresa de Servicos Hospitalares			on toursaltin droup moorporated	.	
		00000					Institute de Dedison de Ossos inser 14de	DDA	NIA	Libresa de del viços hospitarares	0	0.000	Haidadha Idh Anno Inconsadad	1	
		00000					Instituto do Radium de Cammpinas Ltda	BRA		S.A	Ownership	0.000	UnitedHealth Group Incorporated		
		00000	95-0856292				Inter-Hospital Physicians Association, Inc	OR	NI A	Optum Oregon MSO, LLC	Ownership	100.000	UnitedHealth Group Incorporated		
0707 Uni	itedHealth Group Incorporated	11173	22-2321226				International Healthcare Services, Inc	NJ	IA	Healthplex, Inc.	Ownership	100.000	UnitedHealth Group Incorporated		
		00000	46-2215497				InTouch Pharmacy LLC	GA	NI A	Diplomat Pharmacy, Inc.	Ownership	100.000	UnitedHealth Group Incorporated	1	
		00000	98-1452273				Inversiones Clínicas Santa María SpA	CHL	NIA	Banmédica S.A.	Ownership	100.000	UnitedHealth Group Incorporated		
		00000	98-1448096				Isapre Banmédica S.A.	CHL	NIA	Clínica Dávila v Servicios Médicos S.p.A.	Ownership.	0.000			
													UnitedHealth Group Incorporated	-	
		00000	98-1448096				Isapre Banmédica S.A	CHL	NI A	Banmédica S.A.	Ownership	100.000	UnitedHealth Group Incorporated	- [-
		00000	20-5337793				Johnston Surgicare, L.P.	RI	NI A	Surgery Center Holding, LLC	Ownership	1.000	UnitedHealth Group Incorporated		
		00000	74-2544709				Joliet Surgery Center Limited Partnership	IL	NI A	Surgicare of Joliet, Inc.	Ownership	55.031	UnitedHealth Group Incorporated		.
		00000	68-0624157				Jordan Ridge Family Medicine, LLC	DE	NI A	Collaborative Care Services, Inc.	Ownership	100.000	UnitedHealth Group Incorporated		
		00000	46-4755857				Joyable, Inc.	DE	NIA	AbleTo, Inc.	Ownership	100.000	UnitedHealth Group Incorporated		
			83-2306992				JPM Healthcare LLC								
		00000						DE	NI A	SCA-JPM Holdings, LLC	Ownership	51.000	UnitedHealth Group Incorporated		
		00000	86-2407758				Kokomo Outpatient Surgery Center, LLC	IN	NI A	SC Affiliates, LLC	Ownership	100.000	UnitedHealth Group Incorporated		
		00000	98-1456202				Laboratorio ROE S.A.	PER	NI A	Pacífico S.A. Entidad Prestadora de Salud .	Ownership	100.000	UnitedHealth Group Incorporated		
		00000					Laboratorios Médicos Amed Quilpué S.A.	CHL	NI A	Servicios Médicos Amed Quilpué S.A.	Ownership	0.100	UnitedHealth Group Incorporated	1	
		00000					Laboratorios Médicos Amed Quilpué S.A.	CHL	NI A	Centromed Quilpué S.A.	Ownership	99.900	UnitedHealth Group Incorporated		1
			36-4886532						NIA		Influence				
		00000					Landmark Connect of California, PC	CA		Physician(s) Owned			UnitedHealth Group Incorporated	-	1
		00000	82-4121823				Landmark Connect of Oregon, P.C.	OR	NI A	Physician(s) Owned	Influence	-	UnitedHealth Group Incorporated		1
		00000	82-4513634				Landmark Connect of Pennsylvania, PC	PA	NI A	Physician(s) Owned	Influence	-	UnitedHealth Group Incorporated		1
		00000	82-4273042				Landmark Connect of Washington, P.C.	WA	NI A	Physician(s) Owned	Influence		UnitedHealth Group Incorporated		1
		00000	82-5437916				Landmark Group Holdings, LLC	DE	NI A	Laser Acquisition Holdings III, LLC	Ownership	100.000	UnitedHealth Group Incorporated		T
		00000	61-1889043				Landmark Health Holdings, LLC	DE	NIA	Landmark Intermediate Holdings, LLC	Ownership	100.000	UnitedHealth Group Incorporated		
		00000	36-4785073				Landmark Health NY IPA, LLC	NY	NI A	Landmark Health, LLC	Ownership	100.000	UnitedHealth Group Incorporated		
		00000	37-1774991				Landmark Health NY PO, LLC	DE	NI A	Landmark Health, LLC	Ownership	100.000	UnitedHealth Group Incorporated		
		00000	35-2547489				Landmark Health of California, LLC	DE	NI A	Landmark Health, LLC	Ownership.	100.000	UnitedHealth Group Incorporated		
		00000	35-2616929				Landmark Health of Massachusetts, LLC	DE	NI A	Landmark Health, LLC	Ownership	100.000	UnitedHealth Group Incorporated	1	
		00000	37-1880434				Landmark Health of North Carolina, LLC	NC	NI A	Landmark MSO, LLC	Ownership.	100.000	UnitedHealth Group Incorporated		
		00000	38-3952354				Landmark Health of Oregon, LLC	DE	NIA	Landmark Health, LLC	Ownership	100.000	UnitedHealth Group Incorporated	-	4
														-	+
		00000	61-1781940				Landmark Health of Pennsylvania, LLC	DE	NI A	Landmark Health, LLC	Ownership	100.000	UnitedHealth Group Incorporated		
		00000	61-1752988				Landmark Health of Washington, LLC	DE	NI A	Landmark Health, LLC	Ownership	100.000	UnitedHealth Group Incorporated		
					1		Landmark Health Technologies Private Limited				1			1	1
		00000	1		l	l	<u> </u>	IND	NI A	Landmark India, LLC	Ownership	0.010	UnitedHealth Group Incorporated		.l
							Landmark Health Technologies Private Limited			,		1			
		00000	1		1	1	I I I I I I I I I I I I I I I I I	IND	NIA	Landmark Health, LLC	Ownership	99.990	UnitedHealth Group Incorporated	1	1
			40 0045500				London de Houlde III O							-	1
		00000	46-3015502				Landmark Health, LLC	DE	NI A	Landmark Health Holdings, LLC	Ownership	100.000	UnitedHealth Group Incorporated	-	
		00000	37-1776229				Landmark India, LLC	DE	NI A	Landmark Health, LLC	Ownership	100.000	UnitedHealth Group Incorporated	-	-
		00000	61-1888278				Landmark Intermediate Holdings, LLC	DE	NI A	Landmark Group Holdings, LLC	Ownership	100.000	UnitedHealth Group Incorporated		
		00000	85-0997438				Landmark Medical of Arkansas, P.A.	AR	NIA	Physician(s) Owned	Influence		UnitedHealth Group Incorporated	1	1
		00000	47-4553619				Landmark Medical of California, PC	CA	NIA	Physician(s) Owned	Influence		UnitedHealth Group Incorporated		1
								CA			Influence			-	
		00000	.83-2295301				Landmark Medical of Connecticut, PC		NI A	Physician(s) Owned		 	UnitedHealth Group Incorporated	-	1
		00000	85-0838149				Landmark Medical of Florida, P.A.	FL	NI A	Physician(s) Owned	Influence	 	UnitedHealth Group Incorporated	-	1
		00000	82-4633545				Landmark Medical of Kansas, P.A	KS	NI A	Physician(s) Owned	Influence	- 	UnitedHealth Group Incorporated		1
		00000	82-4881602				Landmark Medical of Kentucky, PSC	KY	NI A	Physician(s) Owned	Influence		UnitedHealth Group Incorporated		1
			1				Landmark Medical of Louisiana, a Professional			,					I
		00000	92-4881732		1	1		1.4	NI A	Physician(s) Owned	Influence		United Health Group Incorporated	1	1
		00000					Corporation	LA		Physician(s) Owned		 -	UnitedHealth Group Incorporated	-	
		00000	81-5364097				Landmark Medical of Massachusetts, PLLC	MA	NI A	Physician(s) Owned	Influence	 	UnitedHealth Group Incorporated	-	1
		00000	86-3599871				Landmark Medical of Michigan, P.C.	MI	NI A	Physician(s) Owned	Influence	- -	UnitedHealth Group Incorporated		1
		00000	82-5084178		l	l	Landmark Medical of Mississippi, P.C.	MS	NI A	Physician(s) Owned	Influence		UnitedHealth Group Incorporated		1
		00000	82-4857713				Landmark Medical of Missouri, P.C.	MO	NIA	Physician(s) Owned	Influence		UnitedHealth Group Incorporated		11
		00000	85-1174070				Landmark Medical of New Hampshire, P.C.	NH	NIA	Physician(s) Owned	Influence		UnitedHealth Group Incorporated	.	1
		טטטטען	01/04/11-00				Lanumark Medical of New Mampshire, P.C	INFL	N1 A	rnystetan(s) owned	mmuence		on teamearth aroup incorporated	-	<u></u>

4	2	3	4	5	6	7	0	_	10	11	12	13		14	15	16
1	2	3	4	5	O	/	0	9	10	11		lf		14	15	10
											Туре					
											of Control	Control				
											(Ownership,	is			ls an	
						Name of Securities			Relation-		Board,	Owner-			SCA	
						Exchange		Domi-	ship		Management,	ship			Filing	
		NAIC				if Publicly Traded	Names of	ciliary	to		Attorney-in-Fact,	Provide			Re-	
Group		Company	ID	Federal		(U.S. or	Parent, Subsidiaries	Loca-	Reporting	Directly Controlled by	Influence,	Percen-	Ult	timate Controlling	quired?	?
Code	Group Name	Code	Number	RSSD	CIK	International)	Or Affiliates	tion	Entity	(Name of Entity/Person)	Other)	tage	En ⁻	tity(ies)/Person(s)	(Y/N)	*
	•	00000	82-4256752			,	Landmark Medical of North Carolina, P.C.	NC	NIA	Physician(s) Owned	Influence			h Group Incorporated		1 1
							Landmark Medical of Ohio, Professional									
		00000	82-4864947				Corporation	OH	NIA	Physician(s) Owned	Influence		UnitedHealt	h Group Incorporated		11
		00000	47-2926188				Landmark Medical of Oregon, PC	0R	NIA	Physician(s) Owned	Influence			h Group Incorporated		
		00000	81-1605378				Landmark Medical of Pennsylvania, PC	PA	NIA	Physician(s) Owned	Influence					1
														h Group Incorporated		
		00000	84-2830065				Landmark Medical of Rhode Island, PC	RI	NI A	Physician(s) Owned	Influence	-		h Group Incorporated		
		00000	83-2296389				Landmark Medical of Texas, PA	TX	NI A	Physician(s) Owned	Influence			h Group Incorporated		
		00000	84-2660339				Landmark Medical of Utah, PC	UT	NI A	Physician(s) Owned	Influence	-		h Group Incorporated		11
		00000	85-0839774				Landmark Medical of Virginia, P.C.	VA	NI A	Physician(s) Owned	Influence			h Group Incorporated		11
		00000	47-3028655				Landmark Medical of Washington, PC	WA	NI A	Physician(s) Owned	Influence	 -		h Group Incorporated		11
		00000	47-1588943				Landmark Medical, P.C.	NY	NI A	Physician(s) Owned	Influence		UnitedHealt	h Group Incorporated		11
		00000	I		l		Landmark Merger Sub, LLC	DE	NI A	Landmark Health Holdings, LLC	Ownership	100.000		h Group Incorporated		
		00000	32-0446592				Landmark MSO, LLC	DE	NI A.	Landmark Health, LLC	Ownership.			h Group Incorporated		
		00000	85-3189716				Landmark Primary Care, LLC	DE	NIA	Landmark Health, LLC	Ownership			h Group Incorporated		
		00000	01 -01 007 10				Laser Acquisition Holdings III, LLC	DE	NIA	OptumHealth Holdings, LLC	Ownership			h Group Incorporated		
		00000	81-3732334						NIA	LDI Nautic VIII-A Blocker. LLC	Ownership					
							LDI Holding Company, LLC	DE				9.400		h Group Incorporated		
		00000	81-3732334				LDI Holding Company, LLC	DE	NI A	LDI Nautic VII Blocker, LLC	Ownership			h Group Incorporated		
		00000	81-3732334				LDI Holding Company, LLC	DE	NI A	Oak HC/FT LDI Blocker, LLC	Ownership	17.900	.UnitedHealt	h Group Incorporated		
		00000	81-3732334				LDI Holding Company, LLC	DE	NI A	Diplomat Pharmacy, Inc	Ownership	55.100	UnitedHealt	h Group Incorporated		
		00000	38-4062192				LDI Management Services, LLC	DE	NIA	LDI Holding Company, LLC	Ownership	100.000	UnitedHealt	h Group Incorporated		
		00000	81-4123171				LDI Nautic VII Blocker, LLC	DE	NI A	Diplomat Pharmacy, Inc.	Ownership	100.000	UnitedHealt	h Group Incorporated		
		00000	81-4246034				LDI Nautic VIII-A Blocker, LLC	DE	NI A	Diplomat Pharmacy, Inc.	Ownership	100,000		h Group Incorporated		
		00000	81-3741657				Leehar Distributors, LLC	DE	NIA	LDI Holding Company, LLC	Ownership			h Group Incorporated		
		00000	32-0543788				Level2 Health Holdings, Inc.	DE	NI A	UnitedHealth Group Ventures, LLC	Ownership			h Group Incorporated		
		00000	82-3161933				Level2 Health IPA, LLC	DE	NIA	Level 2 Health Holdings, Inc.	Ownership			h Group Incorporated		
		00000	82-3130872				Level2 Health Management, LLC	DE	NIA	Level2 Health Holdings, Inc.	Ownership	100.000		th Group Incorporated		
												100.000				
		00000	84-5003916				Level2 Medical Services, P.A.	DE	NI A	Physician(s) Owned	Influence			h Group Incorporated		
		00000	86-3756888				Level2 Medical Services, P.C. Alaska	AK	NI A	Physician(s) Owned	Influence			h Group Incorporated		1
		00000					Level2 Medical Services, P.C. California	CA	NI A	Physician(s) Owned	Influence	-		h Group Incorporated		1
		00000	61-1028180				Lexington Surgery Center, Ltd	KY	NI A	Surgery Center of Lexington, LLC	Ownership			h Group Incorporated		2
		00000	36-3468942				LGH-A/Golf ASTC, L.L.C.	IL	NI A	Advocate-SCA Partners, LLC	Ownership	49.000	UnitedHealt	h Group Incorporated		2
		00000	81-4465348				Liberty Anesthesia Services, LLC	IL	NI A	SCA-Winchester, LLC	Ownership			h Group Incorporated		2
							Lifeprint Accountable Care Organization, LLC			, , , , , , , , , , , , , , , , , , , ,						
		00000	32-0409538				ziropi int noodaitabio dalo digamzation, zzo	DE	NIA	Collaborative Care Holdings, LLC	Ownership	100.000	UnitedHealt	h Group Incorporated		
		00000	27-2309024				LifePrint Health, Inc.	DE	NI A	Collaborative Care Holdings, LLC	Ownership	100.000		h Group Incorporated		
		00000	58-2305878				LifeWell. Ltd. Co.	GA	NI A	HealthScope Benefits, Inc.	Ownership			th Group Incorporated		
							Limestone Medical Center, LLC	DE								
		00000	51-0277181						NI A	Virtua-SCA Holdings II, LLC	Ownership			h Group Incorporated		2
		00000	39-1974851				Logistics Health, Inc.	WI	NI A	OptumHealth Holdings, LLC	Ownership	100.000	∪nitedHealt	h Group Incorporated		
			1		l		Lotten-Eyes Oftalmologia Clinica e Cirurgica				1		l		1	Ī
		00000	98-1337963				Ltda.	BRA	NI A	Hospital Alvorada de Taguatinga Ltda	. Ownership	100.000	UnitedHealt	h Group Incorporated		
		1	1				Lotten-Eyes Oftalmologia Clinica e Cirurgica			Esho — Empresa de Serviços Hospitalares						1
		00000	98-1337963				Ltda.	BRA	NI A	S.A	Ownership	0.000	UnitedHealt	h Group Incorporated		
		00000	62-1179566				Louisville S.C., Ltd.	KY	NI A	Surgery Center of Louisville, LLC	Ownership.	59.400		h Group Incorporated		
		00000	62-1179538				Louisville-SC Properties, Inc.	KY	NI A.	SC Affiliates. LLC	Ownership			h Group Incorporated		1
							Loyola Ambulatory Surgery Center at Oakbrook,						om tourout	o. oup moorporatou		
		00000	36-4119519		l		Inc.	IL	NI A	ASC Network, LLC	Ownership	100.000	UnitedHeal+	h Group Incorporated	1	
			30-4119319					L	NI A		. Towner 2111b	100.000	uniteunealt	or out incorporated		
		00000	00 4440500		l		Loyola Ambulatory Surgery Center at Oakbrook,	1		Loyola Ambulatory Surgery Center at	l	45 000			1	_
		00000	. 36-4119522				L.P	IL	NI A	Oakbrook, Inc.	Ownership	45.000		h Group Incorporated		2
		00000	98-1137620				Lusíadas - Parcerias Cascais, S.A.	PRT	NI A	Lusíadas, SGPS, S.A.	Ownership	100.000	UnitedHealt	h Group Incorporated		
		1	1							Clínica Médico Cirúrgica de Santa Tecla,						1
		00000	98-1139095				Lusíadas A.C.E.	PRT	NI A	S.A	Ownership	5.000	UnitedHealt	h Group Incorporated		
		00000	98-1139095				Lusíadas A.C.E.	PRT	NI A	Lusíadas - Parcerias Cascais, S.A.	Ownership	10.000		h Group Incorporated		
		00000	98-1139095				Lusíadas A.C.E.	PRT	NIA	Lusíadas, SGPS, S.A.	Ownership			h Group Incorporated		1
		00000	98-1139095				Lusíadas A.C.E.	PRT	NIA	Lusíadas, S.A.	Ownership			h Group Incorporated		1
		0000 د	0505011 00				Luoraudo n.v.L.	1	,	_uoruuu0, U.A	- I omiol dili p		on i courreal t	Group moorporateu		

				PA		A - DE I AI	L OF INSURANC		JOLL	ING COMPANT	O I O I E IVI				
1	2	3	4	5	6	7	8	9	10	11	12	13	14	15	16
											Type	lf			
											of Control	Control			
											(Ownership,	is		ls an	1
						Name of Securities			Relation-		Board,	Owner-		SCA	
						Exchange		Domi-	ship		Management,	ship		Filing	
		NAIC				if Publicly Traded	Names of	ciliary	to		Attorney-in-Fact,	Provide		Re-	1
Group		Company	ID	Federal		(U.Ś. or	Parent, Subsidiaries	Loca-	Reporting	Directly Controlled by	Influence.	Percen-	Ultimate Controlling	auired?	1
Code	Group Name	Code	Number	RSSD	CIK	International)	Or Affiliates	tion	Entity	(Name of Entity/Person)	Other)	tage	Entity(ies)/Person(s)	(Y/N)	*
		00000	98-1139095				Lusíadas A.C.E.	PRT	NIA	CLISA — Clínica de Santo António, S.A	Ownership	10.000	UnitedHealth Group Incorporated		
		00000	98-1139089				Lusíadas, S.A.	PRT	NI A	Lusíadas, SGPS, S.A.	Ownership	100.000	UnitedHealth Group Incorporated		
		00000	98-1138570				Lusíadas, SGPS, S.A	PRT	NIA	AMIL International S.á.r.I.	Ownership	100.000	UnitedHealth Group Incorporated		
		00000	02-0749532				Lutheran Campus ASC, LLC	CO	NI A	SCLHS-SCA Holdings, LLC	Ownership	57.850	UnitedHealth Group Incorporated		
	UnitedHealth Group Incorporated	60321	52-1803283				MAMSI Life and Health Insurance Company	MD	IA	United HealthCare Services, Inc	Ownership	100.000	UnitedHealth Group Incorporated		
0707	UnitedHealth Group Incorporated	52014	65-0303864				Managed Care of North America, Inc.	FL	IA	MCNA Health Care Holdings, LLC	Ownership	100.000	UnitedHealth Group Incorporated		
		00000	14-1782475				Managed Physical Network, Inc.	NY	NIA	OptumHealth Care Solutions, LLC	Ownership	100.000	UnitedHealth Group Incorporated		
		00000	20-2880404 95-4874334				March Holdings, Inc	CA	NI A NI A	Specialty Benefits, LLC California Spring Holdings, PC	Ownership	100.000	UnitedHealth Group Incorporated UnitedHealth Group Incorporated		4
		00000	27-3115058				March Vision Care Group, Incorporated	NY	NIA	March Vision Care Group, Incorporated	Ownership	100.000	UnitedHealth Group Incorporated		1 1
		00000	45-4227915				March Vision Care of Texas. Inc.	TX	NIA	March Vision Care Group, Incorporated	Ownership	100.000	UnitedHealth Group Incorporated		1
		00000	20-3042852				March Vision Care, Inc.		NIA	March Holdings, Inc.	Ownership.	100.000	UnitedHealth Group Incorporated		[
		00000	94-3377073				Marin Health Ventures, LLC	CA	NIA	Marin Specialty Surgery Center, LLC	Ownership	100.000	UnitedHealth Group Incorporated		
		00000	26-2637247				Marin Specialty Surgery Center, LLC	CA	NIA	MGH/SCA, LLC	Ownership.	51.000	UnitedHealth Group Incorporated		
		00000	26-2601943				Marin Surgery Holdings, Inc.	DE	NI A	SC Affiliates, LLC	Ownership	100.000	UnitedHealth Group Incorporated		ļ'
		00000	85-2924503				Marlin Holding Company LLC	DE	NI A	Specialty Benefits, LLC	Ownership	100.000	UnitedHealth Group Incorporated		
		00000	52-1456812				Maryland Ambulatory Centers, LLC	MD	NI A	Surgery Center of Ellicott City, Inc	Ownership	50.000	UnitedHealth Group Incorporated		
		00000	52-1456812				Maryland Ambulatory Centers, LLC	MD	NI A	Maryland-SCA Centers, LLC	Ownership	44 . 118	UnitedHealth Group Incorporated		
		00000	52-1401791				Maryland-SCA Centers, LLC	DE	NI A	SC Affiliates, LLC	Ownership	100.000	UnitedHealth Group Incorporated		
		00000					Massachusetts Assurance Company, Ltd. PIC	<u>CYM</u>	NI A	H&W Indemnity (SPC), Ltd.	Ownership	99.992	UnitedHealth Group Incorporated		
		00000	20-0815305				Massachusetts Assurance Company, Ltd. PIC Massachusetts Avenue Surgery Center, LLC	CYM	NI A NI A	Collaborative Care Holdings, LLCSCA-Bethesda. LLC	Ownership	0.008 53.867	UnitedHealth Group Incorporated UnitedHealth Group Incorporated		
		00000	43-1967820				MAT-RX DEVELOPMENT, L.L.C.	TX	NIA	WellMed Networks, Inc.	Owner Ship	100.000	UnitedHealth Group Incorporated		1
		00000	35-2262695				Mat-Rx Fort Worth GP, L.L.C.	TX	NIA	MAT-RX DEVELOPMENT, L.L.C.	Ownership	100.000	UnitedHealth Group Incorporated		1
		00000	62-1600267				McKenzie Surgery Center, L.P.	TN	NIA	SCA-Eugene, Inc.	Ownership	29.000	UnitedHealth Group Incorporated		2
		00000	45-2542951				MCNA Health Care Holdings, LLC	FL	NI A	Marlin Holding Company LLC	Ownership	100.000	UnitedHealth Group Incorporated		
0707	UnitedHealth Group Incorporated	14063	52-2459969				MCNA Insurance Company	TX	IA	MCNA Health Care Holdings, LLC	Ownership	100.000	UnitedHealth Group Incorporated		
		00000	45-3641822				MCNA Systems Corp.	FL	NIA	MCNA Health Care Holdings, LLC	Ownership	100.000	UnitedHealth Group Incorporated		
										North American Medical Management					1
		00000	42-1741594				MD Ops, Inc.	CA	NIA	California, Inc.	Ownership	100.000	UnitedHealth Group Incorporated		
0707	UnitedHealth Group Incorporated	96310	52-1169135				MD-Individual Practice Association, Inc	MD	IA	United HealthCare Services, Inc.	Ownership	100.000	UnitedHealth Group Incorporated		
		00000	83-1183650 81-0936574				ME AHS UC LLC	DE	NIA NIA	Urgent Care MSO, LLC Physician(s) Owned	Ownership Influence	70.000	UnitedHealth Group Incorporated UnitedHealth Group Incorporated		1
		00000	01-0930374				ME Orgent Care Nebraska, Inc.	INE	NI A	Optum Health & Technology Serviços do	Tri Tuerice	-	onitedhearth Group Incorporated		
		00000	98-1286220				Medalliance Net Ltda.	BRA	NIA	Brasil Ltda.	Ownership	100.000	UnitedHealth Group Incorporated		1
		00000	98-1286220				Medalliance Net Ltda.	BRA	NIA	UHG Brasil Participações S.A.	Ownership	0.000	UnitedHealth Group Incorporated		[
		00000	52-2178531				MEDEX Insurance Services, Inc.	MD	NIA	FrontierMEDEX, Inc.	Ownership	100.000	UnitedHealth Group Incorporated		
		00000	20-3824377				MedExpress Development, LLC	FL	NI A	Urgent Care MSO, LLC	Ownership	100.000	UnitedHealth Group Incorporated		
		00000	81-1265129				MedExpress Employed Services, Inc.	. DE	NI A	Physician(s) Owned	Influence	-	UnitedHealth Group Incorporated		1
		00000	81-4550969				MedExpress Primary Care Arizona, P.C	AZ	NI A	Physician(s) Owned	Influence		UnitedHealth Group Incorporated		1
		00000	84-4234388				MedExpress Primary Care Arkansas, P.A.	AR	NI A	Physician(s) Owned	Influence	-	UnitedHealth Group Incorporated		1
		00000	81-4605885				MedExpress Primary Care Kansas, P.A.	KS	NI A	Physician(s) Owned	InfluenceInfluence		UnitedHealth Group Incorporated		1
		00000	82-3384324 82-1096099				MedExpress Primary Care Maryland, P.C.	MD	NIA NIA	Physician(s) Owned	Influence	-	UnitedHealth Group Incorporated		l
		00000 00000	81-4396738				MedExpress Primary Care Massachusetts, P.C. MedExpress Primary Care Minnesota P.C.	MA	NIA	Physician(s) OwnedPhysician(s) Owned	Influence		UnitedHealth Group Incorporated UnitedHealth Group Incorporated		1
		00000	83-1077265				MedExpress Primary Care Willinesota F.C	OK	NIA	Physician(s) Owned	Influence		UnitedHealth Group Incorporated		11
			1077200				MedExpress Primary Care South Carolina, P.C.			injoioian(3) omiou	11111401100		om tourout in droup moorporated		
		00000	83-0764858	l	l			SC	NIA	Physician(s) Owned	Influence		UnitedHealth Group Incorporated		l1
		00000	84-2500750				MedExpress Primary Care Texas, P.A.	TX	NIA	Physician(s) Owned	Influence		UnitedHealth Group Incorporated		1
		00000	82-3395792				MedExpress Primary Care Virginia, P.C	VA	NI A	Physician(s) Owned	Influence		UnitedHealth Group Incorporated		1
		00000	82-4401181				MedExpress Primary Care West Virginia, Inc.	WV	NIA	Physician(s) Owned	Influence		UnitedHealth Group Incorporated		1
		00000	81-4563448				MedExpress Primary Care Wisconsin, S.C	WI	NI A	Physician(s) Owned	Influence		UnitedHealth Group Incorporated		1
					1		MedExpress Urgent Care - Northern New Jersey				I		<u> </u>		l . '
		00000	83-2089623				PC	NJ	NI A	Physician(s) Owned	Influence		UnitedHealth Group Incorporated		ı1

				PA		A - DE I AI	L OF INSURANC	/C	JOLL	ING COMPANT	SISIEIVI				
1	2	3	4	5	6	7	8	9	10	11	12	13	14	15	16
					-		_				Type	If		' '	
											of Control	Control		,	
											(Ownership,	is		Is an	
						Name of Constition			Deletion						
						Name of Securities		D:	Relation-		Board,	Owner-		SCA	
						Exchange		Domi-	ship		Management,	ship		Filing	
_		NAIC				if Publicly Traded	Names of	ciliary	to		Attorney-in-Fact,	Provide		Re-	
Group		Company	ID	Federal		(U.S. or	Parent, Subsidiaries	Loca-	Reporting	Directly Controlled by	Influence,	Percen-	Ultimate Controlling	quired?	
Code	Group Name	Code	Number	RSSD	CIK	International)	Or Affiliates	tion	Entity	(Name of Entity/Person)	Other)	tage	Entity(ies)/Person(s)	(Y/N)	*
		00000	45-5388778				MedExpress Urgent Care — New Jersey, P.C	NJ	NI A	Physician(s) Owned	Influence	-	UnitedHealth Group Incorporated		1
		00000	32-0533926				MedExpress Urgent Care Alabama, LLC	AL	NI A	Urgent Care Holdings, Inc.	Ownership	100.000	UnitedHealth Group Incorporated		
		00000	81-4030280				MedExpress Urgent Care Arizona, P.C.	AZ	NI A	Physician(s) Owned	Influence	·	UnitedHealth Group Incorporated		1
		00000	46-4348120				MedExpress Urgent Care Arkansas, P.A	AR	NI A	Physician(s) Owned	Influence	·	UnitedHealth Group Incorporated		
		00000	82-0930142				MedExpress Urgent Care California, P.C.	CA	NIA	Physician(s) Owned	Influence	·	UnitedHealth Group Incorporated		1
		00000	81-1956812				MedExpress Urgent Care Connecticut, P.C.	CT	NIA	Physician(s) Owned	Influence	·····	UnitedHealth Group Incorporated		1
		00000	82-1135336 47-4308614				MedExpress Urgent Care Idaho, P.C.	ID	NIA NIA	Physician(s) Owned	Influence		UnitedHealth Group Incorporated		
		00000	81-5353472				MedExpress Urgent Care Illinois, P.C	IL	NIA	Physician(s) Owned Physician(s) Owned	Influence	·····	UnitedHealth Group Incorporated UnitedHealth Group Incorporated		4
		00000	47-1919283				MedExpress Urgent Care Towa, P.C	KS	NIA	Physician(s) Owned	Influence		UnitedHealth Group Incorporated		11
		00000	82-1719888				MedExpress Orgent Care Maine, Inc.	NE	NIA	Urgent Care Holdings, Inc.	Ownership	100.000	UnitedHealth Group Incorporated		
		00000	81-1125396				MedExpress Urgent Care Minnesota P.C.	MN	NIA	Physician(s) Owned	Influence	100.000	UnitedHealth Group Incorporated		11
		00000	47-3132625				MedExpress Orgent Care Minnesota P.C.	MO	NIA	Physician(s) Owned	Influence	 	UnitedHealth Group Incorporated		1
		00000	82-0631738				MedExpress Urgent Care New Hampshire, Inc.	NH	NIA	Urgent Care Holdings, Inc.	Ownership.	100.000	UnitedHealth Group Incorporated		
		00000	81-5138747				MedExpress Urgent Care North Carolina, P.C.	NC	NIA	Physician(s) Owned	Influence		UnitedHealth Group Incorporated		11
			01 0100141				MedExpress Urgent Care of Boynton Beach, LLC	110		I mysteran(s) owned	TITT TUCHOC.		on teareatti areap meorporatea		1
		00000	20-2545363				modexprood organic out of boynton boudin, elec	FL	NIA	MedExpress Development, LLC	Ownership	100.000	UnitedHealth Group Incorporated	,	
		00000	82-1919436				MedExpress Urgent Care Oregon, P.C.	0R	NI A	Physician(s) Owned	Influence	100.000	UnitedHealth Group Incorporated		1
		00000	81-5362765				MedExpress Urgent Care Rhode Island, P.C	RI	NIA	Physician(s) Owned	Influence		UnitedHealth Group Incorporated		11
		00000	81-5380706				MedExpress Urgent Care South Carolina, P.C.	SC	NI A	Physician(s) Owned	Influence		UnitedHealth Group Incorporated		1
		00000	47-5147441				MedExpress Urgent Care Texas, P.A.	TX	NI A	Physician(s) Owned	Influence		UnitedHealth Group Incorporated		11
		00000	82-2443118				MedExpress Urgent Care Washington, P.C.	WA	NI A	Physician(s) Owned	Influence		UnitedHealth Group Incorporated		1
		00000	81-4281678				MedExpress Urgent Care Wisconsin, S.C.	WI	NI A	Physician(s) Owned	Influence		UnitedHealth Group Incorporated		1
		00000	85-1474287				MedExpress Urgent Care, Inc Ohio	0H	NI A	Urgent Care Holdings, Inc.	Ownership	100.000	UnitedHealth Group Incorporated		
							MedExpress Urgent Care, Inc West Virginia				·			,	
		00000	26-4546400					WV	NI A	Physician(s) Owned	Influence		UnitedHealth Group Incorporated		1
		00000	47-1804667				MedExpress Urgent Care, P.C Georgia	GA	NI A	Physician(s) Owned	Influence		UnitedHealth Group Incorporated	ļ	1
		00000	90-0929572				MedExpress Urgent Care, P.C. — Indiana	IN	NI A	Physician(s) Owned	Influence		UnitedHealth Group Incorporated		1
		00000	45-3461101				MedExpress Urgent Care, P.C. — Maryland	MD	NI A	Physician(s) Owned	Influence		UnitedHealth Group Incorporated		1
							MedExpress Urgent Care, P.C. — Massachusetts							,	
		00000	47-1857908					MA	NI A	Physician(s) Owned	Influence	·····	UnitedHealth Group Incorporated		1
		00000	46-4793937				MedExpress Urgent Care, P.C. — Michigan	MI	NI A	Physician(s) Owned	Influence		UnitedHealth Group Incorporated		1
		00000	47-1824365				MedExpress Urgent Care, P.C. — Oklahoma	0K	NI A	Physician(s) Owned	Influence	·····	UnitedHealth Group Incorporated		1
		00000	26-3750502				MedExpress Urgent Care, P.C Pennsylvania	PA	NIA	Physician(s) Owned	Influence		UnitedHealth Group Incorporated		1
		00000	45-4973138				MedExpress Urgent Care, P.C Tennessee	TN	NIA	Physician(s) Owned	Influence	 -	UnitedHealth Group Incorporated		1
		00000	45-3123110				MedExpress Urgent Care, P.C Virginia	VA	NIA	Physician(s) Owned	Influence	 	UnitedHealth Group Incorporated		1
		00000	83-1565124				MedExpress Urgent Care, P.S.C Kentucky	KY	NIA	Physician(s) Owned	Influence	 	UnitedHealth Group Incorporated		1
0707	UnitedHealth Group Incorporated	00000 12756	45-5436856 20-3391186				MedExpress, Inc. — Delaware Medica Health Plans of Florida, Inc.	DE	NIA	Physician(s) Owned	Ownership	100.000	UnitedHealth Group Incorporated		1
	UnitedHealth Group Incorporated UnitedHealth Group Incorporated	12756	01-0788576				Medica HealthCare Plans, Inc.	FL	IA	United HealthCare Services, Inc.	Ownership	100.000	UnitedHealth Group Incorporated UnitedHealth Group Incorporated		
וטוע	om teumearth droup incorporated	00000	75-2566987				Medical Clinic of North Texas PLLC	TX	NIA	USMD Affiliated Services	Ownership	100.000	UnitedHealth Group Incorporated		1
		00000	113-2300301				Medical Hilfe S.A.	IX	NIA	Saden S.A.	Ownership	0.000	UnitedHealth Group Incorporated		
		00000	1				Medical Hilfe S.A.	CHL	NIA	Home Medical S.A.	Ownership	100.000	UnitedHealth Group Incorporated		1
		00000	95-4708497				Medical Support Los Angeles, Inc.	CA	NIA	MSLA Management LLC	Ownership	100.000	UnitedHealth Group Incorporated		
		00000	26-0636717				Medical Surgical Centers of America, Inc	DE	NIA	ASC Network, LLC	Ownership	100.000	UnitedHealth Group Incorporated		
		00000	32-0037402				Medical Transportation Services, LLC	FL	NIA	United HealthCare Services, Inc.	Ownership	100.000	UnitedHealth Group Incorporated		
		00000	02-0651651				MedPro Rx, Inc.	NC	NIA	Diplomat Pharmacy, Inc.	Ownership.	100.000	UnitedHealth Group Incorporated		1
		00000	75-2515691				MedSynergies, LLC	DE	NIA	Mustang Razorback Holdings, Inc.	Ownership	100.000	UnitedHealth Group Incorporated		
		00000	58-2101921				Melbourne Surgery Center, LLC	GA	NI A	Surgical Care Partners of Melbourne, LLC	Ownership	76.164	UnitedHealth Group Incorporated		
		00000	82-4964787				Memorial City Holdings, LLC	DE	NI A	SCA-Memorial City, LLC	Ownership.	51.000	UnitedHealth Group Incorporated		
		00000	82-3689933				Memorial City Partners, LLC	DE	NI A	SCA-Memorial City, LLC	Ownership	11.000	UnitedHealth Group Incorporated		
		00000	82-3689933				Memorial City Partners, LLC	DE	NI A	Memorial City Holdings, LLC	Ownership	51.000	UnitedHealth Group Incorporated		
			1				, , , , , , , , , , , , , , , , , , , ,			MH Physician Three Holdco, a Medical		,,,,,	, , , , , , , , , , , , , , , , , , , ,		
		00000	95-4688463				Memorial Healthcare IPA, GP	CA	NI A	Corporation	Ownership	99.000	UnitedHealth Group Incorporated		1

				ГА		A - DL I AI	L OF INSURANC	<i>,</i> L I	IOLD	ING COMPANT	SISILIVI				
1	2	3	4	5	6	7	8	9	10	11	12	13	14	15	16
											Type	lf			Ì
											of Control	Control			Ì
											(Ownership,	is		ls an	Ì
						Name of Securities			Relation-		Board,	Owner-		SCA	Ì
						Exchange		Domi-	ship		Management,	ship		Filina	Ì
		NAIC				if Publicly Traded	Names of	ciliary	to		Attorney-in-Fact,	Provide		Re-	Ì
Group		Company	ID	Federal		(U.S. or	Parent, Subsidiaries	Loca-	Reporting	Directly Controlled by	Influence.	Percen-	Ultimate Controlling	auired?	Ì
Code	Group Name	Code	Number	RSSD	CIK	International)	Or Affiliates	tion	Entity	(Name of Entity/Person)	Other)	tage	Entity(ies)/Person(s)	(Y/N)	*
Oodc	Group Hame	00000	37-1782795	TOOD	Oiix	international	Memorial Houston Surgery Center, LLC	TX	NIA	SCA-Memorial. LLC	Ownership	51.209	UnitedHealth Group Incorporated	(1/14)	
		90000	101 1102133				MemorialCare Surgical Center at Orange Coast,	1/		OON WEIIOITAT, LEO	owner strip		on tealearth aroup meorporated		
		00000	26-1394069				LLC	CA	NIA	Beach Surgical Holdings LLC	Ownership.	51.441	UnitedHealth Group Incorporated		2
			1				MemorialCare Surgical Center at Saddleback,								
		00000	20-3678259				LLC	CA	NI A	Beach Surgical Holdings LLC	Ownership	52.999	UnitedHealth Group Incorporated		2
		00000	27-0203906				Mesquite Liberty, LLC	NV	NI A	Sierra Health Services, Inc.	Ownership	80.357	UnitedHealth Group Incorporated		
		00000	38-3861395				MGH/SCA, LLC	CA	NI A	SC Affiliates, LLC	Ownership	1.000	UnitedHealth Group Incorporated		
		00000	38-3861395				MGH/SCA, LLC	CA	NI A	Marin Surgery Holdings, Inc	Ownership	99.000	UnitedHealth Group Incorporated		
							MH Physician Three Holdco, a Medical		l		I				1 .
		00000	27-4691544				Corporation	CA	NI A	Physician(s) Owned	Influence	400 000	UnitedHealth Group Incorporated		1
		00000	27-2252446				MHC Real Estate Holdings, LLC	CA	NIA	Monarch Management Services, Inc.	Ownership	100.000	UnitedHealth Group Incorporated		
		00000	80-0507474				MHCH, Inc.	CA	NIA	Monarch HealthCare, A Medical Group, Inc.	Ownership	100.000	UnitedHealth Group Incorporated		1
		00000	27-4691508				MHIPA Physician Two Holdco, a Medical Corporation	CA	NIA	Physician(s) Owned	Influence.		UnitedHealth Group Incorporated		1
		00000	36-4600281				Miami Surgery Center, LLC	DE	NIA	SCA-Doral LLC	Ownership	50.185	UnitedHealth Group Incorporated		
		00000	. 30-4000261				Mid-West National Life Insurance Company of		NI A	JOA-DUTAT, LLC	Owner Strip		Jointeunearth Group Incorporated		
0707	UnitedHealth Group Incorporated	66087	62-0724538				Tennessee	TX	I A	HealthMarkets, LLC	Ownership	100.000	UnitedHealth Group Incorporated		
	officorioa til aroup moorporatoa	00000	20-3345412				Midlands Orthopaedics Surgery Center, LLC	SC	NI A	SCA-Midlands, LLC	Ownership.	49.000	UnitedHealth Group Incorporated		2
		00000	20-8103522				Midwest Center for Day Surgery, LLC	IL	NI A	Advocate-SCA Partners, LLC	Ownership	65.457	UnitedHealth Group Incorporated		
		00000	83-0543458				Mile High SurgiCenter, LLC	CO	NI A	SCA-Denver Physicians Holdings, LLC	Ownership	100.000	UnitedHealth Group Incorporated		
		00000	81-2977678				Mobile Medical Services of New Jersey, PC	NJ	NI A	Physician(s) Owned	Influence		UnitedHealth Group Incorporated		1
		00000	30-0445773				Mobile Medical Services, P.C.	NY	NI A	Physician(s) Owned	Influence		UnitedHealth Group Incorporated		1
		00000	63-0883553				Mobile-SC, LTD.	AL	NI A	SCA-Mobile, LLC	Ownership	20.000	UnitedHealth Group Incorporated		2
							Modality Accountable Care Organisation								Ì
		00000					Limited	GBR	NI A	Optum UK Solutions Group Limited	Ownership	50.000	UnitedHealth Group Incorporated		2
		00000	85-3287029				Moen, M.D., P.C.	CA	NI A	Physician(s) Owned	Influence		UnitedHealth Group Incorporated		1
		00000	22-3935634				Monarch Health Plan, Inc.	CA	NI A	Monarch HealthCare, A Medical Group, Inc. MH Physician Three Holdco. a Medical	Ownership	100.000	UnitedHealth Group Incorporated		1
		00000	33-0587660				Managah HaalthCaga A Madiaal Crays Inc	CA	NIA	Corporation	Ownership	100.000	United to the Crayer Incorporated		1 .
		00000	45-3142852				Monarch HealthCare, A Medical Group, Inc Monarch Management Services, Inc.	DE	NI A	Collaborative Care Holdings, LLC	Ownership	100.000	UnitedHealth Group Incorporated UnitedHealth Group Incorporated		
		00000	84-4887072				Monika Roots, M.D., P.C.	CA	NIA	Physician(s) Owned	Influence	100.000	UnitedHealth Group Incorporated		1
							Montgomery Surgery Center Limited Partnership			Thyorotan(o) omiou	1111100100		on tourcartif droup moorporated		
		00000	52-1401868					MD	NI A	Maryland Ambulatory Centers, LLC	Ownership	51.000	UnitedHealth Group Incorporated		l
		00000	26-3513595				Morris County Surgical Center, LLC	NJ	NI A	SCA-Morris County, LLC	Ownership	60.599	UnitedHealth Group Incorporated		
		00000	20-5892451				Mosaic Management Services, Inc.	CA	NI A	Talbert Medical Group, P.C.	Ownership	100.000	_ UnitedHealth Group Incorporated		1
		00000	35-2566612				Mountain View Medical Group, LLC	CO	NI A	OptumCare Holdings Colorado, LLC	Ownership	100.000	UnitedHealth Group Incorporated		ļ
		00000	81-1633765				MSLA Management LLC	DE	NI A	Logistics Health, Inc.	Ownership	100.000	_ UnitedHealth Group Incorporated		
		00000	62-1506649				Mt. Pleasant Surgery Center, L.P	TN	NI A	SCA-Mt. Pleasant, LLC	Ownership	99.000	UnitedHealth Group Incorporated		
			00 400					DE:		Esho — Empresa de Serviços Hospitalares	l				
		00000	98-1285432				Multiangio Ltda.	BRA	NIA	S.A	Ownership	93.000	UnitedHealth Group Incorporated		
		00000	20-4209261				Muskogee Surgical Investors, LLC	0K	NIA	Surgery Center of Muskogee, LLC	Ownership	100.000	UnitedHealth Group Incorporated		
		00000 00000	47-1935798 26-2564744				Mustang Razorback Holdings, Inc	DE	NIA NIA	Optum360 Solutions, LLC OptumHealth Care Solutions, LLC	Ownership	100.000	UnitedHealth Group Incorporated UnitedHealth Group Incorporated		
		00000	20-3236839				NAMM Holdings, Inc.	DE	NIA	Aveta Inc.	Ownership	100.000	UnitedHealth Group Incorporated		
		00000	56-2627070				NAMM Medical Group Holdings, Inc.	CA	NIA	Physician(s) Owned	Influence		UnitedHealth Group Incorporated		1
		00000	61-1627269				NAMM MGH. Inc.	CA	NIA	Physician(s) Owned	Influence		UnitedHealth Group Incorporated		1
0707	UnitedHealth Group Incorporated	98205	73-1187572				National Foundation Life Insurance Company	TX	IA	Enterprise Life Insurance Company	Ownership	100.000	UnitedHealth Group Incorporated		[
	UnitedHealth Group Incorporated	95251	76-0196559				National Pacific Dental, Inc.	TX	IA	Dental Benefit Providers, Inc.	Ownership	100.000	UnitedHealth Group Incorporated		
		00000	36-3549627				National Surgery Centers, LLC	DE	NIA	Surgical Care Affiliates, LLC	Ownership	100.000	UnitedHealth Group Incorporated		
		00000	45-3735192				Navigator Health, Inc.	DE	NI A	naviHealth Holdings, LLC	Ownership	100.000	UnitedHealth Group Incorporated		
		00000	84-2283691				Naviguard, Inc.	DE	NIA	UnitedHealth Group Ventures, LLC	Ownership	100.000	UnitedHealth Group Incorporated		
		00000	84-3482655				naviHealth Care at Home, LLC	DE	NI A	naviHealth, Inc.	Ownership	100.000	UnitedHealth Group Incorporated		
		00000	85-0975337				naviHealth Coordinated Care SC, P.C.	MI	NI A	Physician(s) Owned	Influence		UnitedHealth Group Incorporated		1
1		00000	84-5020906	l	l	l	naviHealth Coordinated Care, LLC	DE	NI A	naviHealth, Inc.	Ownership	100.000	_ UnitedHealth Group Incorporated	I	1

				ГА		A - DE I AI	L OF INSURANCE		JOLL		SISIEW				
1	2	3	4	5	6	7	8	9	10	11	12	13	14	15	16
											Type	If		-	1
											of Control	Control			1
											(Ownership,	is		ls an	1 1
						Name of Securities			Relation-		Board,	Owner-		SCA	1 1
						Exchange		Domi-	ship		Management,	ship		Filing	1
		NAIC				if Publicly Traded	Names of	ciliary	to		Attorney-in-Fact,	Provide		Re-	1 1
Croup			ID	Federal		(U.S. or	Parent, Subsidiaries		Reporting	Directly Controlled by	Influence,	Percen-	Ultimate Controlling	quired?	1
Group Code	Craum Name	Company		RSSD	CIIZ	International)	Or Affiliates	Loca- tion		(Name of Entity/Person)	Other)		Entity(ies)/Person(s)	(Y/N)	
Code	Group Name	Code 00000	Number 35-2431677	KSSD	CIK	international)	naviHealth Holdings, LLC	DE	Entity NIA	Nomad Buver. Inc.	Ownership.	tage 100,000		(Y/N)	
		00000	84-3469040				naviHealth Michigan HBPC, P.C.	. VE	NIA	Physician(s) Owned	Influence	100.000	UnitedHealth Group Incorporated UnitedHealth Group Incorporated		1
		00000	61-1669841				naviHealth SM Holdings, Inc.	NI DE	NIA	naviHealth Holdings, LLC	Ownership	100.000	UnitedHealth Group Incorporated		
		00000	36-4719151				naviHealth, Inc.	DE	NI A	naviHealth Holdings, LLC	Ownership.	100.000	UnitedHealth Group Incorporated		
0707	UnitedHealth Group Incorporated	95123	65-0996107				Neighborhood Health Partnership, Inc.	FL	IA	UnitedHealthcare, Inc.	Ownership	100.000	UnitedHealth Group Incorporated		
	offication of our moorporator	00000	20-4755277				Netwerkes, LLC	TN	NI A	Optum360 Solutions, LLC	Ownership.	100.000	UnitedHealth Group Incorporated		
0707	UnitedHealth Group Incorporated	95758	88-0228572				Nevada Pacific Dental	NV	IA	Dental Benefit Providers, Inc.	Ownership	100.000	UnitedHealth Group Incorporated		[
							New Orleans Regional Physician Hospital								
		00000	72-1267232				Organization, L.L.C.	LA	NI A	UnitedHealthcare, Inc.	Ownership	100.000	UnitedHealth Group Incorporated	 	<u> </u>
		00000	84-1250135				New West Physicians, Inc.	CO	NI A	Newton Holdings, LLC	Ownership	100.000	UnitedHealth Group Incorporated		
		00000	30-1080342				Newton Holdings, LLC	DE	NI A	Collaborative Care Holdings, LLC	Ownership	80.100	UnitedHealth Group Incorporated		ļl
		00000	26-2995765				Nifty After Fifty/Monarch, LLC	CA	NI A	Physician(s) Owned	Influence		UnitedHealth Group Incorporated		1
		00000	83-1111251				Nomad Buyer, Inc.	DE	NI A	UnitedHealth Group Incorporated	Ownership	100.000	UnitedHealth Group Incorporated		ļl
1		İ					North American Medical Management California		1						1
		00000	33-0673955				Inc	TN	NI A	NAMM Holdings, Inc.	Ownership	100.000	UnitedHealth Group Incorporated		
		00000	27-2248103				North Dallas Surgical Center, LLC	DE	NI A	Surgical Care Affiliates, LLC	Influence	55.377	UnitedHealth Group Incorporated		
			00 0504407				North Puget Sound Oncology Equipment Leasing					74.050			1
		00000	20-2564137				Company, LLC	WA	NIA	Everett MSO, Inc.	Ownership	71.250	UnitedHealth Group Incorporated		
		00000	88-0245121 63-1240726				Northern Nevada Health Network, Inc Northern Rockies Surgery Center, L.P	NV	NI A NI A	Sierra Health Services, Inc Northern Rockies Surgicenter, Inc.	Ownership	100.000 40.000	UnitedHealth Group Incorporated UnitedHealth Group Incorporated		2
		00000	81-0399251			***************************************			NIA	National Surgery Centers, LLC	Ownership	100.000	UnitedHealth Group Incorporated		2
		00000	85-4070254				Northern Rockies Surgicenter, Inc Northern Utah Surgery Center, LLC		NIA	SCA Northern Utah Holdings, LLC	Ownership.	100.000	UnitedHealth Group Incorporated		
		00000	91-1699944				Northwest Medical Group Alliance, LLC	WA	NIA	The Polyclinic, PLLC	Ownership	21.480	UnitedHealth Group Incorporated		1
							Northwest Spine and Laser Surgery Center LLC	"/\		lile rorycrinic, rele	Owner Sirrp		Jointed learth droup montporated		
		00000	45-5055997				Hor throat opino and Easter sargery contor EES	OR	NI A	SCA Northwest Holdings, LLC	Ownership	51.000	UnitedHealth Group Incorporated		1 1
		00000	37-1007387				Northwest Surgicare, LLC	DE	NI A	Surgery Center Holding, LLC	Ownership	100.000	UnitedHealth Group Incorporated		
							Northwest Surgicare, Ltd., an Illinois			g,g, <u></u>					
		00000	75-2494046				Limited Partnership	IL	NI A	Northwest Surgicare, LLC	Ownership	66.000	UnitedHealth Group Incorporated		
							Northwest Surgicare, Ltd., an Illinois								1 1
		00000	75-2494046				Limited Partnership	IL	NI A	Endoscopy Center Affiliates, Inc.	Ownership	1.000	UnitedHealth Group Incorporated		
		00000	61-1855159				NPN IPA Washington, PLLC	WA	NI A	Everett Physicians, Inc. P.S	Ownership	100.000	UnitedHealth Group Incorporated		1
		00000	56-1963226				NSC Greensboro West, LLC	DE	NI A	National Surgery Centers, LLC	Ownership	49.000	UnitedHealth Group Incorporated		2
		00000	56-1775016				NSC Greensboro, LLC	DE	NI A	National Surgery Centers, LLC	Ownership	100.000	UnitedHealth Group Incorporated		
		00000	36-4210296				NSC Lancaster, LLC	DE	NI A	National Surgery Centers, LLC	Ownership	100.000	UnitedHealth Group Incorporated		
		00000	91-1553479				NSC Seattle, Inc.	WA	NI A	National Surgery Centers, LLC	Ownership	100.000	UnitedHealth Group Incorporated		
		00000	33-0812824				NSC Upland, LLC	DE	NIA	National Surgery Centers, LLC	Ownership	100.000	UnitedHealth Group Incorporated		
		00000	81-3764590 83-4364718				Oak HC/FT LDI Blocker, LLC	DE	NI A NI A	Diplomat Pharmacy, IncSC Affiliates, LLC	Ownership	100.000	UnitedHealth Group Incorporated		
		00000	83-4364718				OCC MSO, LLC	DE	NIA	OptumCare Specialty Practices, LLC	Ownership	50.000	UnitedHealth Group Incorporated UnitedHealth Group Incorporated	l	
		00000	93-0979031				OHR Physician Group, P.C.	OR	NIA	Physician(s) Owned	Influence		UnitedHealth Group Incorporated		1
		00000	98-1454609				Omesa SpA	CHL	NIA	Vida Integra S.p.A.	Ownership.	99.996	UnitedHealth Group Incorporated		
		00000	98-1454609				Omesa SpA		NIA	Saden S.A.	Ownership.	0.004	UnitedHealth Group Incorporated		
		00000	27-0062838				OmniClaim. LLC	DE	NI A	Equian. LLC	Ownership	100.000	UnitedHealth Group Incorporated		
		00000	98-1456252				Oncocare S.A.C.	PER	NI A	Pacífico S.A. Entidad Prestadora de Salud	Ownership	80.000	UnitedHealth Group Incorporated		
		00000	26-1914835				Ophthalmology Surgery Center of Dallas, LLC	TX	NI A	Surgical Care Affiliates, LLC	Influence.	51.000	UnitedHealth Group Incorporated		
0707	UnitedHealth Group Incorporated	96940	52-1518174				Optimum Choice, Inc.	MD	IA	United HealthCare Services, Inc.	Ownership	100.000	UnitedHealth Group Incorporated		
		00000	47-0858534	3202702			Optum Bank, Inc.	UT	NI A	Optum Financial, Inc.	Ownership	100.000	UnitedHealth Group Incorporated		
		00000	36-3437660				Optum Biometrics, Inc.	IL	NI A	OptumHealth Care Solutions, LLC	Ownership	100.000	UnitedHealth Group Incorporated		
		00000	45-3143218				Optum Care Networks, Inc.	DE	NI A	Collaborative Care Holdings, LLC	Ownership	100.000	UnitedHealth Group Incorporated		
		00000	. 13-4138665				Optum Care of New York Management, Inc	NY	NI A	Inspiris, Inc.	Ownership	100.000	UnitedHealth Group Incorporated		
		00000	26-0683057				Optum Care Services Company	TN	NI A	Inspiris, Inc.	Ownership	100.000	UnitedHealth Group Incorporated		
		00000	83-1959511				Optum Care, Inc.	DE	NI A	Collaborative Care Services, Inc.	Ownership	100.000	UnitedHealth Group Incorporated		·····
		00000	75-2778455				Optum Clinic, P.A.	TX	NI A	Physician(s) Owned	Influence	400 000	UnitedHealth Group Incorporated		l
		00000	37-1782217		1	l	Optum Clinics Holdings, Inc.	DE	NI A	Collaborative Care Holdings, LLC	Ownership	100.000	UnitedHealth Group Incorporated	1	

				PA	KI 1	A - DE I AI	L OF INSURANC	, C [JULL	ING COMPANT	SISIEINI				
1	2	3	4	5	6	7	8	9	10	11	12	13	14	15	16
1 1								_			Type	lf		' '	
											of Control	Control		1 '	
											(Ownership,	is		ls an	
						Name of Securities			Relation-		Board,	Owner-		SCA	
						Exchange		Domi-	ship		Management,	ship		Filing	
		NAIC				if Publicly Traded	Names of	ciliary	to		Attorney-in-Fact,	Provide		Re-	
Croup			ID	Federal		(U.S. or	Parent, Subsidiaries		Reporting	Directly Controlled by	Influence,	Percen-	Ultimate Controlling	quired?	
Group Code	Craun Name	Company		RSSD	CIIZ	International)	Or Affiliates	Loca-		(Name of Entity/Person)	Other)			(Y/N)	*
Code	Group Name	Code	Number 38-3969193	KSSD	CIK	international)	Optum Clinics Intermediate Holdings, Inc	tion	Entity NIA	Optum Clinics Holdings, Inc.	Ownership	tage 100,000	Entity(ies)/Person(s)	(Y/IN)	+
		00000	20-3253658				Optum Compounding Services, LLC	DE	NIA NIA	Optum Pharmacy 801, Inc.	Ownership	100.000	UnitedHealth Group Incorporated UnitedHealth Group Incorporated		
		00000	20-3233030				Optum Digital Health Holdings, LLC	AZ DE	NIA	Consumer Wellness Solutions, Inc.	Ownership	100.000	UnitedHealth Group Incorporated		
		00000	46-1981651				Optum Direct To Consumer, Inc.	DE	NIA	Optum. Inc.	Ownership.	100.000	UnitedHealth Group Incorporated		
		00000	. 40-1301031				optum birect to consumer, the.	UL		UnitedHealthcare International VIII S.à	owner strip		differential til droup incorporated		
		00000	98-1325466				Optum Finance (Ireland) Unlimited Company	IRL	NIA	r l	Ownership	100.000	UnitedHealth Group Incorporated		
		00000	47-0858530				Optum Financial, Inc.	DE	NIA	OptumHealth Holdings, LLC	Ownership	100.000	UnitedHealth Group Incorporated		
		00000	85-2786455				Optum Frontier Therapies Holdings, LLC	DE	NI A	Optum, Inc.	Ownership.	100.000	UnitedHealth Group Incorporated		
		00000	45-2532834				Optum Frontier Therapies II, LLC	NV	NIA	Optum Frontier Therapies Holdings, LLC	Ownership	100.000	UnitedHealth Group Incorporated	[
		00000	45-2301399	.			Optum Frontier Therapies, LLC	MI	NI A	Optum Frontier Therapies Holdings, LLC	Ownership	100.000	UnitedHealth Group Incorporated		
				1			Optum Global Solutions (India) Private						1	1	
		00000	98-1103015				Limited	IND	NI A	UnitedHealth International, Inc.	Ownership	0.001	UnitedHealth Group Incorporated		
		l	L	1			Optum Global Solutions (India) Private							1	
		00000	98-1103015				Limited	IND	NI A	Optum Global Solutions International B.V.	Ownership	99.999	UnitedHealth Group Incorporated		
		00000	98–1097776				Optum Global Solutions (Philippines), Inc	PHL	NI A	Optum Global Solutions International B.V.	Ownership	99.991	UnitedHealth Group Incorporated	[-
		00000					Optum Global Solutions Colombia S.A.S.	COL	NI A	Bordeaux UK Holdings II Limited	Ownership	100.000	UnitedHealth Group Incorporated		
		00000	98-1201187 98-1201187				Optum Global Solutions International B.V	NLD	NI A	OptumHealth International B.V.	Ownership	2.520 97.480	UnitedHealth Group Incorporated		
							Optum Global Solutions International B.V	NLU	NI A	Optum Technology, LLC	Ownership		UnitedHealth Group Incorporated		
		00000	. 04–3574101				Optum Government Solutions, Inc Optum Health & Technology (Hong Kong) Limited	UE	NI A	OptumInsight, Inc.	Ownership	100.000	UnitedHealth Group Incorporated		
		00000					optum hearth & recimology (hong kong) Emilited	HKG	NIA	OptumHealth International B.V.	Ownership	100.000	UnitedHealth Group Incorporated	1 '	
		00000					Optum Health & Technology (India) Private	nva	NI A	optumearth international b.v.	owner strip	100.000	on teunearth droup incorporated		
		00000	98-1095799				Limited	IND	NIA	United Behavioral Health	Ownership	0.001	UnitedHealth Group Incorporated		
			100 1000100				Optum Health & Technology (India) Private			on to a bond for all hourth	omor on p		Som tourour in Group moorporated		
		00000	98-1095799				Limited	IND	NIA	OptumHealth International B.V.	Ownership	99.999	UnitedHealth Group Incorporated		
							Optum Health & Technology (Singapore) Pte.								
		00000	98-1097886				Ltd	SGP	NI A	OptumHealth International B.V.	Ownership	100.000	UnitedHealth Group Incorporated		
		00000	20-2149493				Optum Health & Technology (US), LLC	MO	NI A	OptumHealth Holdings, LLC	Ownership	100.000	UnitedHealth Group Incorporated		
							Optum Health & Technology Holdings (US), Inc.								
		00000	43-1747235					MO	NIA	Optum, Inc.	Ownership	100.000	UnitedHealth Group Incorporated		
							Optum Health & Technology Serviços do Brasil						l		
		00000	98-1184561				Ltda.	BRA	NI A	OptumInsight, Inc.	Ownership	0.002	UnitedHealth Group Incorporated		-
		00000	00 4404504				Optum Health & Technology Serviços do Brasil	DD 4	NIA		0 1:	99.998		1 '	
		00000	98-1184561 98-1276517				Ltda Optum Health and Technology FZ-LLC	BRA	NIA	Optum Global Solutions International B.V. Optum Global Solutions International B.V.	Ownership	99.998	UnitedHealth Group Incorporated		
		00000	46-2385459				Optum Health Plan of California	AHE	NIA	OptumCare Holdings, LLC	Ownership	100.000	UnitedHealth Group Incorporated UnitedHealth Group Incorporated		1
			50-2000409				optum mearth rian or carriornia		NI /	Optum Health & Technology Holdings (US),	omici sittp	100.000	on tourcartif droup moorporated		1
		00000	98-1097921				Optum Health Services (Canada) Ltd	CAN	NI A	Inc.	Ownership	100.000	UnitedHealth Group Incorporated	1	
		00000	98-1406274				Optum Health Solutions (Australia) Pty Ltd	AUS	NIA	Optum UK Solutions Group Limited	Ownership.	100.000	UnitedHealth Group Incorporated		1
		00000	98-1147355				Optum Health Solutions (UK) Limited	GBR	NIA	Optum UK Solutions Group Limited	Ownership	100.000	UnitedHealth Group Incorporated		
		00000	58-2068880				Optum Healthcare of Illinois, Inc.	GA	NI A	Optum Women's and Children's Health, LLC	Ownership	100.000	UnitedHealth Group Incorporated		
		00000	20-0212381	.			Optum Hospice Pharmacy Services, LLC	DE	NI A	OptumRx Health Solutions, LLC	Ownership	100.000	UnitedHealth Group Incorporated		<u> </u>
		00000	11-2997132				Optum Infusion Services 100, Inc.	NY	NIA	Optum Infusion Services 500, Inc.	Ownership	100.000	UnitedHealth Group Incorporated		
		00000	11-3485985	.			Optum Infusion Services 101, Inc.	NY	NI A	Optum Infusion Services 100, Inc	Ownership	100.000	UnitedHealth Group Incorporated		l
		00000	27-1533840				Optum Infusion Services 103, LLC	DE	NIA	Serquinox Holdings LLC	Ownership	100.000	UnitedHealth Group Incorporated		
		00000	57-0861358	-			Optum Infusion Services 200, Inc.	SC	NI A	Ambient Healthcare, Inc.	Ownership	100.000	UnitedHealth Group Incorporated	[
		00000	. 55-0802777				Optum Infusion Services 201, Inc.	FL	NI A	Ambient Healthcare, Inc.	Ownership	100.000	UnitedHealth Group Incorporated		
		00000	20-4881413	-			Optum Infusion Services 202, Inc.	FL	NI A	Ambient Healthcare, Inc.	Ownership	100.000	UnitedHealth Group Incorporated		
		00000	33-1012700				Optum Infusion Services 203, Inc.	FL	NI A	Ambient Healthcare, Inc.	Ownership	100.000	UnitedHealth Group Incorporated	[·
		00000	55-0802774 26-3738273	-			Optum Infusion Services 204, Inc	FL	NI A NI A	Ambient Healthcare, Inc.	Ownership	100.000	UnitedHealth Group Incorporated UnitedHealth Group Incorporated	[1
		00000	63-1284325				Optum Infusion Services 205, Inc.	FL	NIA	Ambient Healthcare, Inc.	Ownership	100.000	UnitedHealth Group Incorporated		
		00000	63-0964525	-			Optum Infusion Services 206, Inc.	AL	NIA	Optum Infusion Services 206, Inc.	Ownership	100.000	UnitedHealth Group Incorporated		
			20-4963945				Optum Infusion Services 207, Inc.	NC	NIA	Ambient Healthcare, Inc.	Ownership	100.000	UnitedHealth Group Incorporated		
			+ = 0 TOUDTU	-			Topicam minusion outvious 200, mic.	INV		remotion titoarthoard, file.	. viiiivi 3111 p		John tourbartin droup incorporated	1	

				PA		A - DE I AI	L OF INSURANCE	, ⊏ [JOLL	ING COMPANT	9191EIM				
1	2	3	4	5	6	7	8	9	10	11	12	13	14	15	16
											Type	lf			
											of Control	Control			
											(Ownership,	is		ls an	
						Name of Securities			Relation-		Board,	Owner-		SCA	
						Exchange		Domi-	ship		Management,	ship		Filing	
		NAIC				if Publicly Traded	Names of	ciliary	to		Attorney-in-Fact,	Provide		Re-	
Group		Company	ID	Federal		(U.S. or	Parent, Subsidiaries	Loca-	Reporting	Directly Controlled by	Influence,	Percen-	Ultimate Controlling	quired?	
Code	Group Name	Code	Number	RSSD	CIK	International)	Or Affiliates	tion	Entity	(Name of Entity/Person)	Other)	tage	Entity(ies)/Person(s)	(Y/N)	*
		00000	55-0802779				Optum Infusion Services 209, Inc.	GA	NIA	Ambient Healthcare, Inc.	Ownership	100.000	UnitedHealth Group Incorporated		
		00000	75-2196224				Optum Infusion Services 301, LP	0K	NI A	Optum Infusion Services 500, Inc.	Ownership	99.950	UnitedHealth Group Incorporated		
		00000	75-2196224 27-0668812				Optum Infusion Services 301, LP	0K	NIA NIA	Optum Infusion Services 305, LLC	Ownership	0.050	UnitedHealth Group Incorporated		
		00000	26-2565032				Optum Infusion Services 302, LLC	DE	NIA	Optum Infusion Services 500, Inc.	Owner ship	100.000	UnitedHealth Group Incorporated UnitedHealth Group Incorporated		
		00000	20-2303032				Optum Infusion Services 308, LLC	AZ	NIA	SCP Specialty Infusion, LLC	Ownership	100.000	UnitedHealth Group Incorporated		
		00000	02-0653265				Optum Infusion Services 401, LLC	CA	NIA	SCP Specialty Infusion, LLC	Ownership	100.000	UnitedHealth Group Incorporated		
		00000	26-4312858				Optum Infusion Services 402, LLC	CA	NIA	SCP Specialty Infusion, LLC	Ownership.	100.000	UnitedHealth Group Incorporated		
		00000	47-0941801				Optum Infusion Services 403, LLC	CA	NIA	SCP Specialty Infusion, LLC	Ownership	100.000	UnitedHealth Group Incorporated		
		00000	93-1103256				Optum Infusion Services 404, LLC	OR	NI A	SCP Specialty Infusion, LLC	Ownership	100.000	UnitedHealth Group Incorporated		
		00000	27-3918706				Optum Infusion Services 500, Inc.	DE	NIA	AxelaCare, LLC	Ownership	100.000	UnitedHealth Group Incorporated		·
0707	United the Constitution of the Constitution of the Constitution of the Constitution of the Constitution of the Constitution of the Constitution of the Constitution of the Constitution of the Constitution of the Constitution of the Constitution of the Constitution of the Constitution of the Constitution of the Constitution of the Constitution of the Constitution of the Constitution of the Constitution of the Constitution of the Constitution of the Constitution of the Constitution of the Constitution of the Constitution of the Constitution of the Constitution of the Constitution of the Constitution of the Constitution of the Constitution of the Constitution of the Constitution of the Constitution of the Constitution of the Constitution of the Constitution of the Constitution of the Constitution of the Constitution of the Constitution of the Constitution of the Constitution of the Constitution of the Constitution of the Constitution of the Constitution of the Constitution of the Constitution of the Constitution of the Constitution of the Constitution of the Constitution of the Constitution of the Constitution of the Constitution of the Constitution of the Constitution of the Constitution of the Constitution of the Constitution of the Constitution of the Constitution of the Constitution of the Constitution of the Constitution of the Constitution of the Constitution of the Constitution of the Constitution of the Constitution of the Constitution of the Constitution of the Constitution of the Constitution of the Constitution of the Constitution of the Constitution of the Constitution of the Constitution of the Constitution of the Constitution of the Constitution of the Constitution of the Constitution of the Constitution of the Constitution of the Constitution of the Constitution of the Constitution of the Constitution of the Constitution of the Constitution of the Constitution of the Constitution of the Constitution of the Constitution of the Constitution of the Constitution of the Constitution of the Constitution of	00000	84-2822134				Optum Infusion Services 501, Inc.	DE	NIA	Optum Infusion Services 500, Inc.	Ownership	100.000	UnitedHealth Group Incorporated		·
0707	UnitedHealth Group Incorporated	69647	31-0628424 46-4734521				Optum Insurance of Ohio, Inc.	OH DE	NIA	OptumRx PBM of Maryland, LLC Optum Labs Topaz, Inc.	Ownership	100.000	UnitedHealth Group Incorporated UnitedHealth Group Incorporated		·
		00000	46-4734321				Optum Labs Topaz. Inc.	DE	NIA	Optum Labs Topaz, Tric.	Ownership	100.000	UnitedHealth Group Incorporated		
		00000	40-1013304				Optum Labs Topaz, The	PHL	NIA	Optum Labs. LLC	Ownership.	99.990	UnitedHealth Group Incorporated		
		00000	41-1934238				Optum Labs, LLC	DE	NI A	United HealthCare Services, Inc.	Ownership	100.000	UnitedHealth Group Incorporated		
		00000	98-1209730				Optum Life Sciences (Canada) Inc.	CAN	NIA	OptumInsight Life Sciences, Inc.	Ownership	100.000	UnitedHealth Group Incorporated		
							Optum Management Consulting (Shanghai) Co.,			Optum Health & Technology Holdings (US),					
		00000	98-1098190				Ltd	CHN	NI A	Inc	Ownership	100.000	UnitedHealth Group Incorporated		
		00000	30-0826311				Optum Medical Services of California, P.C	CA	NI A	Physician(s) Owned	Influence	-	UnitedHealth Group Incorporated		1
		00000	45-5424191				Optum Medical Services of Colorado, P.C.	CO	NIA	Physician(s) Owned	Influence	-	UnitedHealth Group Incorporated		1
0707	UnitedHealth Group Incorporated	00000 11068	45-3866363 30-0029448				Optum Medical Services, P.C	NC DE	NI A	Physician(s) Owned OrthoNet Holdings, Inc.	Ownership	100.000	UnitedHealth Group Incorporated UnitedHealth Group Incorporated		1
1010	oniteunearth droup incorporated	00000	58-1873062				Optum of New York, Inc.	NY	NIA	Optum Women's and Children's Health, LLC	Ownership	100.000	UnitedHealth Group Incorporated		
			30 1070002				Optum Operations (Ireland) Unlimited Company			UnitedHealthcare International VII S.à r.I	omici sirip	100.000	om tearen aroup moorporated		
		00000	98-1097761				7,	IRL	NI A		Ownership	100.000	UnitedHealth Group Incorporated		
		00000	85-3355553				Optum Oregon MSO, LLC	DE	NIA	Collaborative Care Holdings, LLC	Ownership	100.000	UnitedHealth Group Incorporated		
							Optum Palliative and Hospice Care of								
		00000	20-8911466				Pennsylvania, Inc.	TN	NI A	Hospice Inspiris Holdings, Inc.	Ownership	100.000	UnitedHealth Group Incorporated		
							Optum Palliative and Hospice Care of Texas,					400.000			
		00000	20-8911303 45-3629080				Inc Optum Perks LLC	TN DE	NIA	Hospice Inspiris Holdings, Inc OptumRx Health Solutions, LLC	Ownership	100.000	UnitedHealth Group Incorporated		
		00000	45-3629080				Optum Perks LLC	DE	NIA	OptumRx PBM of Illinois, Inc.	Ownership	58.000	UnitedHealth Group Incorporated UnitedHealth Group Incorporated		
		00000	87-1235240				Optum Pharma Services Holdings, Inc.	DE	NIA	Optum. Inc.	Ownership.	100.000	UnitedHealth Group Incorporated		1
		00000	36-4435924				Optum Pharmacy 601, LLC	FL	NI A	Apothecary Holdings, Inc.	Ownership.	100.000	UnitedHealth Group Incorporated		
		00000	82-4030553				Optum Pharmacy 700, LLC	DE	NIA	OptumRx Administrative Services, LLC	Ownership	100.000	UnitedHealth Group Incorporated		
		00000	84-2827343				Optum Pharmacy 701, LLC	DE	NI A	OptumRx Administrative Services, LLC	Ownership	100.000	UnitedHealth Group Incorporated		ļ
		00000	46-2731176				Optum Pharmacy 702, LLC	IN	NI A	OptumRx PBM of Illinois, Inc.	Ownership	100.000	UnitedHealth Group Incorporated		
		00000	20-2719823				Optum Pharmacy 704, Inc.	TX	NI A	BriovaRx of Florida, Inc.	Ownership	100.000	UnitedHealth Group Incorporated		·
		00000	55-0824381				Optum Pharmacy 705, LLC	AL	NIA	BriovaRx of Maine, Inc.	Ownership	100.000	UnitedHealth Group Incorporated		·
		00000	74-3103518 20-4515146				Optum Pharmacy 706, Inc.	NY CA	NIA NIA	Salveo Specialty Pharmacy, Inc	Ownership	100.000	UnitedHealth Group Incorporated UnitedHealth Group Incorporated		·
		00000	27-2869469				Optum Pharmacy 800, Inc.	AZ	NIA	Apothecary Holdings, Inc.	Ownership	100.000	UnitedHealth Group Incorporated		
		00000	13-4318552				Optum Pharmacy 801, Inc.	AZ	NIA	Apothecary Holdings, Inc.	Ownership.	100.000	UnitedHealth Group Incorporated		
		00000	26-4241458				Optum Pharmacy 803, Inc.	AZ	NI A	Apothecary Holdings, Inc.	Ownership	100.000	UnitedHealth Group Incorporated		
		00000	26-0583808				Optum Pharmacy 805, Inc.	AZ	NI A	Apothecary Holdings, Inc.	Ownership	100.000	UnitedHealth Group Incorporated		
		00000	27-0121303				Optum Pharmacy 806, Inc.	CA	NI A	Apothecary Holdings, Inc.	Ownership	100.000	UnitedHealth Group Incorporated		
		00000	20-4581265				Optum Public Sector Solutions, Inc.	DE	NI A	OptumInsight, Inc.	Ownership	100.000	UnitedHealth Group Incorporated		
		00000	46-3328009				Optum Rocket, Inc.	DE	NI A	OptumInsight, Inc.	Ownership	100.000	UnitedHealth Group Incorporated		·
		00000	26-0543382				Optum Senior Services, LLC	AL	NIA	Optum Hospice Pharmacy Services, LLC	Ownership	100.000	UnitedHealth Group Incorporated		·
		00000	98-1307821				Optum Services (Ireland) Limited	IRL	NIA	Optum Operations (Ireland) Unlimited Company	Ownership	100.000	UnitedHealth Group Incorporated		
		00000	66-0870003				Optum Services (Trefand) Limited	IKL PRI	NIA	UnitedHealthcare International III B.V	Ownership	100.000	UnitedHealth Group Incorporated		
		VUUUU	(//////////////////////////////////				Topium dervices (Fuerto nico) LLC	rni	NIA	om teuneartheare miternational III D.V	υπιισι σιτιρ		Join teu leattii di dup Tiicdi poi ated		

				PA	KI 17	4 - DE I AI	L OF INSURANCE	J⊏ I	JOLL	ING COMPANT	O I O I E IVI				
1	2	3	4	5	6	7	8	9	10	11	12	13	14	15	16
-	-	_	-		-		_	_			Type	If			1
											of Control	Control			1 1
											(Ownership,	is		ls an	1
						Name of Securities			Relation-		Board,	Owner-		SCA	1
						Exchange		Domi-	ship		Management,	ship		Filina	1
		NAIC				if Publicly Traded	Names of		to		Attorney-in-Fact,	Provide		Re-	1
Craum			ID	Federal				ciliary		Directly Controlled by		Percen-	I Iltimata Controllina		1
Group	O N	Company		RSSD	Olle	(U.S. or International)	Parent, Subsidiaries Or Affiliates	Loca-	Reporting	Directly Controlled by	Influence, Other)		Ultimate Controlling	quired?	1
Code	Group Name	Code	Number	KSSD	CIK	international)		tion	Entity	(Name of Entity/Person)	- ,	tage	Entity(ies)/Person(s)	(Y/N)	-
		00000	45-4683454				Optum Services, Inc	DE	NIA	Optum, Inc.	Ownership	100.000	UnitedHealth Group Incorporated		
		00000	98-1284698					BRA	NIA	Cemed Care — Empresa de Atendimento Clínico Geral Ltda.	0	0.000	United the Craye Incorporated		1
		00000	90-1204090				Serviços de Suporte Ltda	DNA	NIA	Amil Assistência Médica Internacional S.A.	Ownership	0.000	UnitedHealth Group Incorporated		
		00000	98-1284698				Serviços de Suporte Ltda.	BRA	NIA	Amili Assistencia Medica Internacional S.A.	Ownership	100.000	UnitedHealth Group Incorporated		1
		00000	30-1204030				Serviços de Suporte Etda.	III		Optum Health & Technology Holdings (US),	Owner Sirrp		oniteurearth droup incorporated		
		00000	98-0644599				Optum Solutions UK Holdings Limited	GBR	NIA	Inc.	Ownership	100.000	UnitedHealth Group Incorporated		1
		00000	46-5713629				Optum Technology, LLC	DE	NIA	OptumInsight, Inc.	Ownership	100.000	UnitedHealth Group Incorporated		
		00000	98-1097769				Optum UK Solutions Group Limited	GBR	NIA	Optum Solutions UK Holdings Limited	Ownership	100.000	UnitedHealth Group Incorporated		
		00000					Optum Venture Global Partners II, LP	DE	NI A	Optum, Inc.	Ownership	99.000	UnitedHealth Group Incorporated		1
		00000					Optum Venture Partners III, LP	DE	NI A	Optum, Inc.	Ownership	99.000	UnitedHealth Group Incorporated		
		00000	85-0735012				Optum Washington Network, LLC	WA	NI A	Collaborative Care Holdings, LLC	Ownership	93.000	UnitedHealth Group Incorporated		
		00000	58-2205984				Optum Women's and Children's Health, LLC	DE	NI A	My Wellness Solutions, LLC	Ownership	100.000	UnitedHealth Group Incorporated		ļl
		00000	30-0580620	3119994			Optum, Inc.	DE	NI A	United HealthCare Services, Inc.	Ownership	100.000	UnitedHealth Group Incorporated		
		00000	46-3983926				Optum360 Services, Inc.	DE	NI A	Optum Rocket, Inc	Ownership	69.000	UnitedHealth Group Incorporated		
		00000	82-3446942				Optum360 Solutions, LLC	DE	NI A	OptumInsight, Inc.	Ownership	100.000	. UnitedHealth Group Incorporated		
		00000	46-3328307				Optum360, LLC	DE	NI A	Optum Rocket, Inc.	Ownership	69.000	UnitedHealth Group Incorporated		
		00000	30-0940296				OptumCare ACO New Mexico, LLC	DE	NI A	OptumCare New Mexico, LLC	Ownership	100.000	UnitedHealth Group Incorporated		
		00000	83-3608739				OptumCare ACO West, LLC	DE	NI A	Collaborative Care Holdings, LLC	Ownership	100.000	UnitedHealth Group Incorporated		
		00000	47-1422097				OptumCare Clinical Trials, LLC	DE	NI A	OptumCare Holdings, LLC	Ownership	100.000	UnitedHealth Group Incorporated		
		00000	35-2597463				OptumCare Colorado ASC, LLC	CO	NI A	OptumCare Colorado, LLC	Ownership	100.000	UnitedHealth Group Incorporated		
		00000	47-2218380				OptumCare Colorado Springs, LLC	CO	NIA NIA	OptumCare Holdings Colorado, LLC	Ownership	100.000	UnitedHealth Group Incorporated		
		00000	47-2196783 26-1508741				OptumCare Colorado, LLC	CO NM	NIA	OptumCare Management, LLC	Ownership	100.000	UnitedHealth Group Incorporated UnitedHealth Group Incorporated		
		00000	82-2227280				OptumCare Endoscopy Center New Mexico, LLC	DE	NIA	OptumCare Florida, LLC	Ownership	100.000	UnitedHealth Group Incorporated		
		00000	87-0408859				OptumCare Florida, LLC	DE	NI A	OptumCare Holdings, LLC	Ownership	100.000	UnitedHealth Group Incorporated		
		00000	30-0999065				OptumCare Holdings Colorado, LLC	CO	NIA	OptumCare Colorado, LLC	Ownership	85.000	UnitedHealth Group Incorporated		
		00000	56-2592163				OptumCare Holdings, LLC	CA	NI A	Collaborative Care Holdings, LLC	Ownership	100.000	UnitedHealth Group Incorporated		[
		00000	95-4509662				OptumCare Management, LLC	CA	NI A	OptumCare Holdings, LLC	Ownership	100.000	UnitedHealth Group Incorporated		
		00000	20-4043287				OptumCare New Mexico, LLC	DE	NI A.	OptumCare Management, LLC	Ownership	100.000	UnitedHealth Group Incorporated		
		00000	13-4138668				OptumCare New York IPA, Inc.	NY	NI A	Inspiris, Inc.	Ownership	100.000	UnitedHealth Group Incorporated		
		00000	93-1306308				OptumCare Portland, LLC	OR	NI A	Physician(s) Owned	Influence		UnitedHealth Group Incorporated		1
		00000	45-3462809				OptumCare South Florida, LLC	FL	NI A	OptumCare Management, LLC	Ownership	100.000	UnitedHealth Group Incorporated		
		00000	84-3504842				OptumCare Specialty Practices, LLC	. DE	NI A	SC Affiliates, LLC	Ownership	100.000	UnitedHealth Group Incorporated		
		00000	41-1591944				OptumHealth Care Solutions, LLC	DE	NI A	OptumInsight, Inc.	Ownership	100.000	UnitedHealth Group Incorporated		
		00000	47-1192395	-			OptumHealth Holdings, LLC	DE	NI A	Optum, Inc.	Ownership	100.000	UnitedHealth Group Incorporated		
		00000	98-1106868				OptumHealth International B.V.	NLD	NI A	Catamaran S.á.r.I.	Ownership	100.000	UnitedHealth Group Incorporated		
		00000	00 4404070				OptumInsight Holdings, LLC	DE	NIA	Optum, Inc.	Ownership	100.000	UnitedHealth Group Incorporated	[
		00000	98-1401978				OptumInsight India Private Limited	IND	NIA	The Advisory Board Company	Ownership	0.935	UnitedHealth Group Incorporated		
		00000	98-1401978 04-3383745				OptumInsight India Private Limited	IND DE	NI A NI A	ABCO International Holdings, LLC	Ownership	99.065	UnitedHealth Group Incorporated		
		00000	41-1858498				OptumInsight Life Sciences, Inc.	. UE DE	NIA	OptumInsight, Inc	Ownership	100.000	UnitedHealth Group Incorporated UnitedHealth Group Incorporated		
		00000	75-2578509				OptumRx Administrative Services, LLC		NIA	OptumRx Holdings I, LLC	Ownership	100.000	UnitedHealth Group Incorporated		
		00000	31-1728846				OptumRx Discount Card Services, LLC	DE	NIA	OptumRx PBM of Illinois. Inc.	Ownership	100.000	UnitedHealth Group Incorporated		
		00000	47-4734235				OptumRx Group Holdings, Inc.	DE	NIA	Optum. Inc.	Owner ship	100.000	UnitedHealth Group Incorporated		
		00000	46-0666840				OptumRx Health Solutions, LLC	DE	NIA	OptumRx Administrative Services, LLC	Ownership	100.000	UnitedHealth Group Incorporated		
		00000	80-0870454				OptumRx Holdings I, LLC	DE	NI A	OptumRx Group Holdings, Inc.	Ownership.	100.000	UnitedHealth Group Incorporated		
		00000					OptumRx Holdings, LLC	DE	NI A	Optum, Inc.	Ownership	100.000	UnitedHealth Group Incorporated		
		00000	34-1472211				OptumRx Home Delivery of Ohio, LLC	OH	NI A	OptumRx Health Solutions, LLC	Ownership	100.000	UnitedHealth Group Incorporated		
		00000	20-0218027				OptumRx IPA III, Inc.	NY	NI A	OptumRx PBM of Maryland, LLC	Ownership	100.000	UnitedHealth Group Incorporated		
		00000	20-0151096				OptumRx NY IPA, Inc.	NY	NI A	OptumRx, Inc.	Ownership	100.000	UnitedHealth Group Incorporated		ļ
		00000	27-3419292				OptumRx of Pennsylvania, LLC	DE	NI A	OptumRx Health Solutions, LLC	Ownership	100.000	UnitedHealth Group Incorporated		
		00000	11-2581812				OptumRx PBM of Illinois, Inc.	DE	NI A	OptumRx Administrative Services, LLC	Ownership	100.000	UnitedHealth Group Incorporated		
		00000	88-0361447				OptumRx PBM of Maryland, LLC	NV	NI A	OptumRx Health Solutions, LLC	Ownership	100.000	UnitedHealth Group Incorporated		1

				PA	KI I	A - DE I AI	L OF INSURANCE		JOLL	HING COMPAINT	SISIEW				
1	2	3	4	5	6	7	8	9	10	11	12	13	14	15	16
											Type	lf			
											of Control	Control			
											(Ownership,	is		ls an	
						Name of Constition			Deletion					SCA	
						Name of Securities		.	Relation-		Board,	Owner-			
						Exchange		Domi-	ship		Management,	ship		Filing	
		NAIC				if Publicly Traded	Names of	ciliary	to		Attorney-in-Fact,	Provide		Re-	
Group		Company	ID	Federal		(U.S. or	Parent, Subsidiaries	Loca-	Reporting	Directly Controlled by	Influence,	Percen-	Ultimate Controlling	quired?)
Code	Group Name	Code	Number	RSSD	CIK	International)	Or Affiliates	tion	Entity	(Name of Entity/Person)	Other)	tage	Entity(ies)/Person(s)	(Y/N)	*
	'	00000	03-0592263				OptumRx PBM of Pennsylvania, LLC	PA	NIA	OptumRx of Pennsylvania, LLC	Ownership	100.000	UnitedHealth Group Incorporated		
		00000	38-3693753				OptumRx PBM of Wisconsin, LLC	WI	NIA	OptumRx PBM of Illinois, Inc.	Ownership	_100.000	UnitedHealth Group Incorporated		
		00000	16-1767416				OptumRx PD of Pennsylvania, LLC	PA	NI A	OptumRx of Pennsylvania, LLC	Ownership	100.000	UnitedHealth Group Incorporated		
		00000	88-0373347				OptumRx Pharmacy of Nevada, Inc.	NV	NI A	OptumRx Health Solutions, LLC	Ownership	_100.000	UnitedHealth Group Incorporated		
		00000	47-3146510				OptumRx Pharmacy, Inc.	DE	NIA	OptumRx, Inc.	Ownership	_100.000	UnitedHealth Group Incorporated		
		00000	33-0441200				OptumRx, Inc.	CA	NI A	OptumRx Holdings, LLC	Ownership	100.000	UnitedHealth Group Incorporated		
		00000	52-2016292				OptumServe Technology Services, Inc.	MD	NIA	OptumInsight, Inc.	Ownership	_100.000	UnitedHealth Group Incorporated		
		00000	27-3674492				Oregon Healthcare Resources, LLC	OR	NIA	OHR Physician Group, P.C.	Ownership	_100.000	UnitedHealth Group Incorporated	-	1
		00000	22-3883387				Oregon Outpatient Surgery Center, LLC	OR	NIA	Providence & SCA Off-Campus Holdings, LLC	Ownership	51.180	UnitedHealth Group Incorporated	-	2
		00000	59-3125869				Orlando Center for Outpatient Surgery, L.P.	GA	NI A.	Surgical Health Of Orlando, LLC	Ownership.	51.000			1
		00000	59-3125869				Orlando Center for Outpatient Surgery, L.P.	GA	NIA	Surgical Health, LLC	Ownership	10.864	UnitedHealth Group Incorporated		
		00000	46-2742615				Orthology Inc.	DE	NI A	ProHEALTH Medical Management, LLC	Ownership	100.000	UnitedHealth Group Incorporated		1
		00000	13-3960641				OrthoNet Holdings, Inc.	DE	NIA	OptumHealth Care Solutions, LLC	Ownership	100.000	UnitedHealth Group Incorporated	-	
		00000	13-3818652				OrthoNet LLC	NY	NIA	OrthoNet Holdings, Inc.	Ownership.	100.000	UnitedHealth Group Incorporated		
		00000	13-4025898				OrthoNet New York IPA, Inc.	NY	NIA	OrthoNet Holdings, Inc.	Ownership	100.000	UnitedHealth Group Incorporated		
		00000	26-2884306				OrthoNet of the South, Inc.	DE	NIA	OrthoNet Holdings, Inc.	Owner ship.	100.000	UnitedHealth Group Incorporated		
		00000	46-1581769				OrthoNet Services, Inc.	DE	NIA	OrthoNet Holdings, Inc.	Ownership	100.000	UnitedHealth Group Incorporated		
			20-0221966				OrthoNet West, Inc.	. DE	NIA	OrthoNet Holdings, Inc.	Ownership.	100.000	UnitedHealth Group Incorporated		
			20-022 1900				Orthopedic Surgery Center of Palm Beach	UL	NI /	of thoret horalings, the.	Owner Sirrp	100.000			
		00000	81-2594417				County, LLC	FL	NI A	SCA-Palm Beach, LLC	Ownership.	26.500	UnitedHealth Group Incorporated		2
		00000	85-2357227				OrthoWest MSO. LLC	DE	NIA	OptumCare Specialty Practices, LLC	Ownership	50.000	UnitedHealth Group Incorporated		
		00000	41-1921007				Ovations, Inc.	DE	NIA	United HealthCare Services, Inc.	Ownership.	100.000	UnitedHealth Group Incorporated		
		00000	06-1587795				Oxford Benefit Management, Inc.	CT	NIA	Oxford Health Plans LLC	Ownership	100.000			
0707	UnitedHealth Group Incorporated	78026	22-2797560				Oxford Health Insurance. Inc.	NY	IA		Ownership.	100.000	UnitedHealth Group Incorporated		
0707									IA	UnitedHealthcare Insurance Company	Ownership				
0707	UnitedHealth Group Incorporated UnitedHealth Group Incorporated	95506	. 06-1181201 22-2745725				Oxford Health Plans (CT), Inc.	CT NJ	IA	Oxford Health Plans LLC Oxford Health Plans LLC	Ownership.	100.000	UnitedHealth Group Incorporated UnitedHealth Group Incorporated		
		95479	06-1181200				Oxford Health Plans (NV), Inc.	NY	IA	Oxford Health Plans LLC	Ownership	100.000	UnitedHealth Group Incorporated		
101ע	UnitedHealth Group Incorporated		52-2443751				Oxford Health Plans LLC	NY DE	NIA						
		00000						DE	NIA	UnitedHealth Group IncorporatedSRPS. LLC	Ownership	100.000	UnitedHealth Group Incorporated		
			27-0008097				P2P Link, LLC		NIA	USHEALTH Group. Inc.	Ownership		UnitedHealth Group Incorporated UnitedHealth Group Incorporated		
		00000	75-2857077				Pacific Casualty Company, Inc.	HI	NIA	USHEALTH Group, Inc.	Ownersnip	100.000	UnitedHealth Group Incorporated		
0707		70705	05 4407005				PacifiCare Life and Health Insurance Company	'			0 1:	400 000			
	UnitedHealth Group Incorporated	70785	35-1137395				D '''	IN	IA	United HealthCare Services, Inc.	Ownership	100.000	UnitedHealth Group Incorporated		
0707	UnitedHealth Group Incorporated	84506	95-2829463				PacifiCare Life Assurance Company		IA	United HealthCare Services, Inc.	Ownership	100.000	UnitedHealth Group Incorporated		
0707	UnitedHealth Group Incorporated	95617	94-3267522				PacifiCare of Arizona, Inc.	AZ	IA	United HealthCare Services, Inc.	Ownership	100.000	UnitedHealth Group Incorporated	-	
0707	UnitedHealth Group Incorporated	95434	84-1011378				PacifiCare of Colorado, Inc.		IA	United HealthCare Services, Inc.	Ownership	100.000	UnitedHealth Group Incorporated		
0707	UnitedHealth Group Incorporated	95685	86-0875231				PacifiCare of Nevada, Inc.	UT	IA	United HealthCare Services, Inc.	Ownership	100.000	UnitedHealth Group Incorporated	-	
		00000	98-1444613				Pacífico S.A. Entidad Prestadora de Salud	PER	NI A	Empremédica S. A.	Ownership	50.000	UnitedHealth Group Incorporated		
		00000	48-1255983				Panama City Surgery Center, LLC	FL	NI A	SCA-Panama City Holdings, LLC	Ownership	53.558	UnitedHealth Group Incorporated	-	
		00000	45-1484375				Park Hill Surgery Center, LLC	TX	NI A	Surgical Care Affiliates, LLC	Influence	51.000	UnitedHealth Group Incorporated	-	
		00000	20-4127100			-	Parkway Surgery Center, LLC	DE	NI A	SCA-Hagerstown, LLC	Ownership	78.400	UnitedHealth Group Incorporated	-	
		00000					Patrimonio Autónomo Nueva Clínica	COL	NI A	Clínica del Country S.A.S.	Ownership	65 . 180	UnitedHealth Group Incorporated	-	
		00000	ļ				Patrimonio Autónomo Nueva Clínica		NI A	Promotora Country S.A.	Ownership	0.230	UnitedHealth Group Incorporated	-	
		00000					Patrimonio Autónomo Nueva Clínica		NI A	Banmédica Internacional SpA	Ownership	9.670	UnitedHealth Group Incorporated		
		00000	62-1451147				Payment Resolution Services, LLC	TN	NI A	OptumInsight, Inc.	Ownership	100.000	UnitedHealth Group Incorporated	.	
		00000	75-3265056				PCCCV, Inc.	CA	NI A	PrimeCare Medical Network, Inc.	Ownership	100.000	UnitedHealth Group Incorporated		
 		00000	47-2429625				Penzo Enterprises, LLC	DE	NI A	OptumRx Holdings, LLC	Ownership	100.000	UnitedHealth Group Incorporated	.	
l										New Orleans Regional Physician Hospital					1
0707	. UnitedHealth Group Incorporated	13607	20-5662149				Peoples Health, Inc.	LA	IA	Organization, L.L.C.	Ownership	100.000	UnitedHealth Group Incorporated	.	
		00000	20-5608977				Perham Physical Therapy, LTD	MN	NI A	ProHEALTH Medical Management, LLC	Ownership	100.000	UnitedHealth Group Incorporated		
							Perimeter Center for Outpatient Surgery, L.F								1
		00000	58-1978405					GA	NI A	SHC Atlanta, LLC	Ownership	38.757	UnitedHealth Group Incorporated		2
1							Pharmaceutical Technologies Independent								
			47-5449645				Practice Association, LLC	NY	NI A	Pharmaceutical Technologies, Inc.	Ownership	100.000	UnitedHealth Group Incorporated		
		00000	47-0764793				Pharmaceutical Technologies, Inc.	NE	NI A	Diplomat Pharmacy, Inc.	Ownership	100.000	UnitedHealth Group Incorporated		

				ΓA		A - DE I AI	L OF INSURANCE		TOLL	ING COMPANT	SISIEIVI				
1	2	3	4	5	6	7	8	9	10	11	12	13	14	15	16
											Type	lf			
											of Control	Control			
											(Ownership,	is		ls an	
						Name of Securities			Relation-		Board,	Owner-		SCA	
						Exchange		Domi-	ship		Management,	ship		Filing	
		NAIC				if Publicly Traded	Names of	ciliary	to		Attorney-in-Fact,	Provide		Re-	
Group		Company	ID	Federal		(U.S. or	Parent, Subsidiaries	Loca-	Reporting	Directly Controlled by	Influence.	Percen-	Ultimate Controlling	auired?	
Code	Group Name	Code	Number	RSSD	CIK	International)	Or Affiliates	tion	Entity	(Name of Entity/Person)	Other)	tage	Entity(ies)/Person(s)	(Y/N)	*
		00000	35-2288416				PHC Subsidiary Holdings, LLC	TX	NIA	United HealthCare Services, Inc.	Ownership	100.000	UnitedHealth Group Incorporated		
		00000	81-2902954				Physician Alliance of the Rockies, LLC	CO	NI A	New West Physicians, Inc.	Ownership	100.000	UnitedHealth Group Incorporated		
		00000	30-0516435				Physician Partners Medical Group, Inc	CA	NI A	Physician(s) Owned	Influence		UnitedHealth Group Incorporated		1
		00000	91-1822767				Physicians Care Network, L.L.C.	WA	NI A	Physician(s) Owned	Influence		UnitedHealth Group Incorporated		1
		00000	59-3438026				Physicians Day Surgery Center, LLC	FL	NI A	SCA-Naples, LLC	Ownership	51.000	UnitedHealth Group Incorporated		
0707	UnitedHealth Group Incorporated	11494	04-3677255				Physicians Health Choice of Texas, LLC	TX	IA	PHC Subsidiary Holdings, LLC	Ownership	100.000	UnitedHealth Group Incorporated		
		00000	52-1162824				Physicians Health Plan of Maryland, Inc.	MD	NI A	United HealthCare Services, Inc.	Ownership	100.000	UnitedHealth Group Incorporated		
		00000	20-5170962 84-1498816				Physicians' Surgery Center of Downey, LLC Pinnacle III. LLC	CA	NI A NI A	SCA-AppleCare Partners, LLCSCA Pinnacle Holdings, LLC	Ownership	59.998	UnitedHealth Group Incorporated		
		00000	98-1388873				Plano de Saúde Ana Costa Ltda.	BRA	NIA	Santos Administração e Participações S.A	Ownership.	25.140	UnitedHealth Group Incorporated UnitedHealth Group Incorporated		
		00000	50-1000013				i rano de Gaude Ana Gosta Etda.	וארוע	NI A	Amil Assistência Médica Internacional S.A.	omici sitip		om touricartif droup incorporated		
		00000	98-1388873				Plano de Saúde Ana Costa Ltda.	BRA	NIA	7. ASSISTANCE MOUNTER INTERNACIONAL S.A.	Ownership.	74.860	UnitedHealth Group Incorporated		
		50000					Plus One Health Management Puerto Rico, Inc.	١٨					otoanourtii oroup illoorporatou		
		00000	66-0742844					PRI	NI A	Plus One Holdings, Inc.	Ownership	100.000	UnitedHealth Group Incorporated		
		00000	13-3613705				Plus One Holdings, Inc.	DE	NI A	OptumHealth Care Solutions, LLC	Ownership	100.000	UnitedHealth Group Incorporated]
		00000	80-0670247				PMI Acquisition, LLC	DE	NIA	Progressive Enterprises Holdings, Inc	Ownership	100.000	UnitedHealth Group Incorporated		
		00000	26-3148744				PMSI Holdings, LLC	DE	NI A	Progressive Enterprises Holdings, Inc	Ownership	100.000	UnitedHealth Group Incorporated		
		00000	59-3166848				PMSI Settlement Solutions, LLC	FL	NI A	PMSI Holdings, LLC	Ownership	100.000	UnitedHealth Group Incorporated		
		00000	56-2422696				PMSI, LLC	FL	NI A	PMSI Holdings, LLC	Ownership	100.000	UnitedHealth Group Incorporated		
							Polar II Fundo de Investimento em			UnitedHealthcare International IV S.á r.l.					
		00000	98-1083164				Participações Multiestrategia	BRA	NI A		Ownership	100.000	UnitedHealth Group Incorporated		-
		00000	47-5563848 83-3042027				Polo Holdco, LLC	DE	NI A NI A	Collaborative Care Holdings, LLC	Ownership	80 . 100	UnitedHealth Group Incorporated		
		00000 00000	46-0508606				Polyclinic Holdings, P.C Polyclinic Management Services Company, LLC	WA	NIA	Physician(s) Owned	Ownership	100.000	UnitedHealth Group Incorporated UnitedHealth Group Incorporated		1
		00000	46-5415205				POMCO Network, Inc.	NY	NIA	POMCO, Inc.	Ownership	100.000	UnitedHealth Group Incorporated		
		00000	15-0581348				POMCO. Inc.	NY	NIA	UMR. Inc.	Ownership	100.000	UnitedHealth Group Incorporated		
		00000	33-0261822				Pomerado Outpatient Surgical Center, Inc	CA	NI A	ASC Network, LLC	Ownership	100.000	UnitedHealth Group Incorporated		
		00000	33-0752699				Pomerado Outpatient Surgical Center, L.P	CA	NI A	Pomerado Outpatient Surgical Center, Inc.	Ownership	61.500	UnitedHealth Group Incorporated		
		00000	30-0844501				Post-Acute Care Center for Research, LLC	DE	NI A	naviHealth, Inc.	Ownership	100.000	UnitedHealth Group Incorporated		
		00000	27-1454121				PPH Holdings, LLC	DE	NI A	Practice Partners in Healthcare, LLC	Ownership	100.000	UnitedHealth Group Incorporated		
		00000	24-1453981				PPH Management Company, L.L.C.	DE	NI A	Practice Partners in Healthcare, LLC	Ownership	100.000	UnitedHealth Group Incorporated		
		00000	26-4490039				PPH-Columbia, Inc.	DE	NI A	Practice Partners in Healthcare, LLC	Ownership	100.000	UnitedHealth Group Incorporated		
		00000	26-4489980				PPH-Gardendale, Inc.	DE	NI A	Practice Partners in Healthcare, LLC	Ownership	100.000	UnitedHealth Group Incorporated		
		00000	76-0770414			-	Practice Partners in Healthcare, LLC	DE	NIA	SCA-Practice Partners Holdings, LLC	Ownership		UnitedHealth Group Incorporated		
		00000	65-0683927 26-1845018				Preferred Care Partners Holding, Corp Preferred Care Partners Medical Group, Inc.	FL	NI A NI A	United HealthCare Services, Inc Preferred Care Partners Holding, Corp	Ownership	100.000	UnitedHealth Group Incorporated UnitedHealth Group Incorporated		
0707	UnitedHealth Group Incorporated	11176	65-0885893				Preferred Care Partners Medical Group, Inc.	FL	IA	Preferred Care Partners Holding, Corp	Ownership.	100.000	UnitedHealth Group Incorporated		
וטוע	om tourearth droup montporated	00000	75-3265059				Premier Choice ACO, Inc.	CA	NIA	PrimeCare Medical Network, Inc.	Ownership	100.000	UnitedHealth Group Incorporated		
		0000	0200000				Trainer onered Ado, IIId.	vn		SCA Premier Surgery Center of Louisville,	omiol silip		om touriour in oroup incorporated		1
L		00000	72-1378216	l	l		Premier Surgery Center of Louisville, L.P	TN	NI A	LLC	Ownership	51.000	UnitedHealth Group Incorporated		[,]
		00000	20-1499748				Premiere Medical Resources, LLC	DE	NI A	Unity Health Network, LLC	Ownership	100.000	UnitedHealth Group Incorporated		
		00000	33-0527335				Primary Care Associated Medical Group, Inc.	CA	NI A	NAMM Medical Group Holdings, Inc	Ownership	100.000	UnitedHealth Group Incorporated		1
		00000	30-0516440				Prime Community Care, Inc.	CA	NIA	Physician(s) Owned	Influence		UnitedHealth Group Incorporated		1
		00000	88-0253112				Prime Health, Inc.	NV	NI A	Sierra Health Services, Inc.	Ownership	100.000	UnitedHealth Group Incorporated		
							PrimeCare Medical Group of Chino Valley, Inc				l				1 . '
		00000	33-0645768			-	Deinger Medical Net	CA	NI A	Physician(s) Owned	Influence	400 000	UnitedHealth Group Incorporated		1
		00000	33-0607478				PrimeCare Medical Network, Inc.	CA	NI A	NAMM Holdings, Inc.	Ownership	100.000	UnitedHealth Group Incorporated		
		00000 00000	87-0757397 33-0674407				PrimeCare of Citrus Valley, Inc.	CA	NI A NI A	PrimeCare Medical Network, Inc.	Ownership	80.000	UnitedHealth Group Incorporated UnitedHealth Group Incorporated		
		00000	33-0674407				PrimeCare of Hemet Valley, Inc.	CA	NIA	PrimeCare Medical Network, Inc.	Ownership	100.000	UnitedHealth Group Incorporated		
		00000	33-0674408				PrimeCare of Inland Valley, Inc.	CA	NIA	PrimeCare Medical Network, Inc.	Ownership	100.000	UnitedHealth Group Incorporated		
		00000	33-0674402				PrimeCare of Moreno Valley, Inc.	CA	NIA	PrimeCare Medical Network, Inc.	Ownership	100.000	UnitedHealth Group Incorporated		
		00000	33-0674400				PrimeCare of Redlands, Inc.	CA	NIA.	PrimeCare Medical Network, Inc.	Ownership	100.000	UnitedHealth Group Incorporated		1
		00000	33-0674404				PrimeCare of Riverside, Inc.	CA	NI A	PrimeCare Medical Network, Inc.	Ownership.	100.000	UnitedHealth Group Incorporated		
											- 1 · · · · · · · · · · · · · · · · · ·				

				PA		A - DE I AI	L OF INSURANC	, – [JOLL	ING COMPANT	3131EW				
1	2	3	4	5	6	7	8	9	10	11	12	13	14	15	16
		_	-		-		_	-			Type	If		1	
											of Control	Control		1	
											(Ownership,	is		ls an	
						Name of Securities			Relation-		Board,	Owner-		SCA	
						Exchange		Domi-	ship		Management,	ship		Filina	
		NAIG					Name of								
		NAIC				if Publicly Traded	Names of	ciliary	to	5 6	Attorney-in-Fact,	Provide		Re-	
Group		Company	ID	Federal		(U.S. or	Parent, Subsidiaries	Loca-	Reporting	Directly Controlled by	Influence,	Percen-	Ultimate Controlling	quired?	
Code	Group Name	Code	Number	RSSD	CIK	International)	Or Affiliates	tion	Entity	(Name of Entity/Person)	Other)	tage	Entity(ies)/Person(s)	(Y/N)	*
		00000	14-1915328				PrimeCare of San Bernardino, Inc.	CA	NI A	PrimeCare Medical Network, Inc.	Ownership	100.000	UnitedHealth Group Incorporated		
		00000	33-0698439				PrimeCare of Sun City, Inc.	CA	NI A	PrimeCare Medical Network, Inc.	Ownership	100.000	UnitedHealth Group Incorporated	l	
		00000	33-0674409				PrimeCare of Temecula, Inc.	CA	NI A	PrimeCare Medical Network, Inc.	Ownership	100.000	UnitedHealth Group Incorporated		
		00000	14-1873402				Procura Management, Inc.	DE	NI A	Healthcare Solutions, Inc.	Ownership	100.000	UnitedHealth Group Incorporated		
		00000	27-4371197				Progressive Enterprises Holdings, Inc.	DE	NI A	OptumRx, Inc.	Ownership	100.000	UnitedHealth Group Incorporated	[l	
		00000	31-1192384				Progressive Medical, LLC	OH	NI A	PMI Acquisition, LLC	Ownership	100.000	UnitedHealth Group Incorporated		
			45 4400447				ProHEALTH Accountable Care Medical Group,					400.000		1	
		00000	45-4469117				PLLC	NY	NIA	ProHEALTH Care Associates, L.L.P.	Ownership	100.000	UnitedHealth Group Incorporated		<u> </u>
		00000	11-3447394				ProHEALTH Ambulatory Surgery Center, Inc	NY	NIA	Physician(s) Owned	Influence		UnitedHealth Group Incorporated		1
		00000	47-5656253 11-3355604				ProHEALTH Care Associates of New Jersey LLP . ProHEALTH Care Associates, L.L.P.	NJ NY	NIA NIA	Physician(s) Owned	Ownership	51.000	UnitedHealth Group Incorporated UnitedHealth Group Incorporated		1
		00000	47-1049961					DE	NIA	Collaborative Care Holdings, LLC	Ownership	100.000			1
		00000	47-1049961				ProHEALTH Medical Management, LLC ProHEALTH Medical NY, P.C.	NY	NIA	Physician(s) Owned	Uwnersnip	100.000	UnitedHealth Group Incorporated UnitedHealth Group Incorporated		·····
		00000	47-1388406				ProHealth Medical NY, P.C.	NY CT	NIA	ProHealth Physicians, Inc.	Ownership	100.000	UnitedHealth Group Incorporated	·	1
		00000	06-1446075				ProHealth Physicians, Inc.	CT	NIA	Polo Holdco, LLC	Owner Ship	100.000	UnitedHealth Group Incorporated		
		00000	06-1446075				ProHealth Physicians, P.C.	CT	NIA	Physician(s) Owned	Influence		UnitedHealth Group Incorporated	1	1
		00000	32-0455430				ProHealth Proton Center Management, LLC	DE	NIA	ProHEALTH Medical Management, LLC	Ownership.	100.000	UnitedHealth Group Incorporated		
		00000	32-0433430				ProHEALTH Urgent Care Medicine of New Jersey	UE	NI A	FIONEALIN Medical Management, LLC	Owner Sirrp		offiteunearth Group incorporated		
		00000	47-5661535				LLP	NJ	NIA	Physician(s) Owned	Influence		UnitedHealth Group Incorporated	1	1
		00000	46-1883579				ProHEALTH Urgent Care Medicine, PLLC	NY	NIA	ProHEALTH Care Associates, L.L.P.	Ownership	100.000	UnitedHealth Group Incorporated		1
		00000	40-1000073				ProHealth/CareMount Dental Management. LLC	NY	NIA	CareMount Dental Member, LLC	Ownership	46.000	UnitedHealth Group Incorporated		2
		00000					Promotora Country S.A.	COL	NIA	Banmédica S.A.	Ownership	50.000	UnitedHealth Group Incorporated		-
		00000	22-3493126				Pronounced Health Solutions, Inc.	DE	NIA	My Wellness Solutions, LLC	Ownership	100.000	UnitedHealth Group Incorporated		
		00000	98-1444638				Prosemedic S.A.C.	PER	NIA	Pacífico S.A. Entidad Prestadora de Salud	Ownership	80.000	UnitedHealth Group Incorporated		
		00000	85-0775386				Prospero Health Partners Florida, Inc.	FL	NIA	Physician(s) Owned	Influence		UnitedHealth Group Incorporated		1
		00000	82-2400620				Prospero Health Partners New York, P.C.	NY	NIA	Physician(s) Owned	Influence		UnitedHealth Group Incorporated	,	1
			02 2 100020				Prospero Health Partners North Carolina, P.C.			,		-	om tourour or out more portatou	,	
		00000	84-4569314				Troopers near the arthere not the care may 1 re-	NC	NIA	Physician(s) Owned	Influence		UnitedHealth Group Incorporated	1	1
		00000	84-3234753				Prospero Health Partners, P.C.	MN	NI A	Physician(s) Owned	Influence		UnitedHealth Group Incorporated	,	1
		00000	83-4217561				Prospero Management Services, LLC	DE	NIA	Triple Aim Partners, LLC	Ownership	100,000	UnitedHealth Group Incorporated	1	
		00000	84-3844362				Prospero Medical Services New Jersey, P.C	NJ	NI A	Physician(s) Owned	Influence		UnitedHealth Group Incorporated	1	1
		00000	82-3765555				Providence & SCA Off-Campus Holdings, LLC	DE	NI A	SCA-Portland, LLC	Ownership	40.000	UnitedHealth Group Incorporated	1	2
		00000	82-3270499				Providence & SCA On-Campus Holdings, LLC	DE	NI A	SCA-Portland, LLC	Ownership	20.000	UnitedHealth Group Incorporated	1	2
		1					Providence & SCA Outreach Markets Holdings,		1		1			1	
		00000	83-1591205				LLC	DE	NI A	SCA-Portland, LLC	Ownership	49.000	UnitedHealth Group Incorporated	l	2
		00000	90-0876656				PS Center, LLC	CA	NI A	Beach Surgical Holdings II, LLC	Ownership	100.000	UnitedHealth Group Incorporated	l	2
		0000Q	46-1061132				PSC Bellevue, LLC	NE	NI A	Pharmaceutical Technologies, Inc.	Ownership	100.000	UnitedHealth Group Incorporated	l	
		00000	46-1371723				PSC Coventry, LLC	NE	NI A	Pharmaceutical Technologies, Inc.	Ownership	100.000	UnitedHealth Group Incorporated	ıl	
		00000	46-1367698				PSC Properties, LLC	NE	NI A	Pharmaceutical Technologies, Inc.	Ownership	100.000	UnitedHealth Group Incorporated		
		00000	85-0921665				Psychiatry Services of New York, P.C.	NY	NI A	Physician(s) Owned	Influence		UnitedHealth Group Incorporated	ıl	1
		00000					Pulse Platform, LLC	DE	NI A	Rally Health, Inc.	Ownership	100.000	UnitedHealth Group Incorporated	l	
		00000	46-3901920				QoL Acquisition Holdings Corp.	DE	NI A	Genoa Healthcare, Inc.	Ownership	100.000	UnitedHealth Group Incorporated	ıl	
		00000	62-1804707				R Cubed, Inc.	TN	NI A	naviHealth SM Holdings, Inc	Ownership	100.000	UnitedHealth Group Incorporated		ļ
		00000	35-2493256				Rally Health, Inc.	DE	NI A	Optum Digital Health Holdings, LLC	Ownership	100.000	UnitedHealth Group Incorporated	1	ļ
		00000	80-0947972				Real Appeal, Inc.	DE	NI A	Rally Health, Inc.	Ownership	100.000	UnitedHealth Group Incorporated		
		00000	94-3115625				Redlands Ambulatory Surgery Center	CA	NI A	Redlands-SCA Surgery Centers, Inc	Ownership	54.000	UnitedHealth Group Incorporated	1	ļ
			50 000700-				Redlands Family Practice Medical Group, Inc.			L	l		l	1	١.
		00000	56-2627067					CA	NI A	Physician(s) Owned	Influence	400 000	UnitedHealth Group Incorporated		1
		00000	94-3115627				Redlands-SCA Surgery Centers, Inc.	CA	NIA	SC Affiliates, LLC	Ownership	100.000	UnitedHealth Group Incorporated		
		00000	00 5054000				Reliant Medical Group The Endoscopy Center,	144	NI A	Delient Medical Consult	0	100 000	Ibila alle Iab Occur	1	
		00000	20-5251393				LLC	MA	NIA	Reliant Medical Group, Inc.	Ownership	100.000	UnitedHealth Group Incorporated		1
		00000	04-2472266 82-3745100				Reliant Medical Group, Inc.	MA DE	NIA	Physician(s) Owned	Influence	100.000	UnitedHealth Group Incorporated		1
		00000	46-0558032				Reliant MSO, LLC	CO	NIA	Collaborative Care Holdings, LLC			UnitedHealth Group Incorporated		
		00000	40-0008032				Research Surgical Center LLC	UU	NI A	PPH Holdings, LLC	Ownership	١٠٥٥ هـــــــــــــــــــــــــــــــــــ	UnitedHealth Group Incorporated	ıl	l

				PA		A - DE I AI	L OF INSURANCE	, C I	JULL	HING COMPANT	3131EW				
1	2	3	4	5	6	7	8	9	10	11	12	13	14	15	16
	_			ŭ		· ·		•			Type	If			
											of Control	Control		1	
														1 1	
						l					(Ownership,	is		ls an	
						Name of Securities			Relation-		Board,	Owner-		SCA	
						Exchange		Domi-	ship		Management,	ship		Filing	
		NAIC				if Publicly Traded	Names of	ciliary	to		Attorney-in-Fact,	Provide		Re-	
Group		Company	ID	Federal		(U.Ś. or	Parent, Subsidiaries	Loca-	Reporting	Directly Controlled by	Influence,	Percen-	Ultimate Controlling	quired?	
Code	Group Name	Code	Number	RSSD	CIK	International)	Or Affiliates	tion	Entity	(Name of Entity/Person)	Other)	tage	Entity(ies)/Person(s)	(Y/N)	*
Oodo	Croup Hame	00000	45-2515438	ROOD	Ont	international)	RightCare Solutions, Inc.	DE	NIA	naviHealth, Inc.	Ownership	100.000	UnitedHealth Group Incorporated	(1,11)	
		00000	46-0758315				River Valley ASC, LLC	CT	NIA	SCA-River Valley, LLC	Ownership.	58.312	UnitedHealth Group Incorporated	1	
		00000	40-0736313				Riverside Community Healthplan Medical Group,		NI A	SOA-niver variey, LLC	Owner Sirrp		Officeurearth Group incorporated	1	
		00000	33-0055097				Inc.	CA	NI A	NAMM Medical Group Holdings, Inc	Ownership	100.000	UnitedHealth Group Incorporated	1 1	4
		00000	33-0033097				Riverside Corporate Wellness, LLC	VI	NIA	United HealthCare Services, Inc.	Ownership	50.000	UnitedHealth Group Incorporated	1	
		00000							NI A		Owner Strip	30.000	Unitednearth Group Incorporated	1	
		00000	00 0400070				Riverside Electronic Healthcare Resources,	0.4	ALLA	Riverside Community Healthplan Medical	0	100,000	Illa i Andilan I Ala Canana I anno anno And	1 1	
		00000	20-3420379				Inc.	CA	NI A	Group, Inc.	Ownership	100.000	UnitedHealth Group Incorporated	1	1
		00000	32-0500242				Riverside Medical Management, LLC	DE	NI A	ProHEALTH Medical Management, LLC	Ownership	100.000	UnitedHealth Group Incorporated	1	
		00000	22-3624559	-			Riverside Pediatric Group, P.C.	NJ	NI A	Physician(s) Owned	Influence		UnitedHealth Group Incorporated		1
							Riverside Surgical Center of Meadowlands, LLC			lan at 11 a 1	l	100.005	l	1 1	
		00000	83-2735771	.				NJ	NIA	SCA-Riverside Partners, LLC	Ownership	100.000	UnitedHealth Group Incorporated	······	
		00000	83-2722082				Riverside Surgical Center of Newark, LLC	NJ	NI A	SCA-Riverside Partners, LLC	Ownership	90.000	UnitedHealth Group Incorporated		
		00000	86-0857176	-			Robert B. McBeath, M.D. II, P.C.	NV	NI A	Physician(s) Owned	Influence		UnitedHealth Group Incorporated	·	1
		00000	46-2662506				Robert B. McBeath, M.D. III, P.C.	NV	NI A	Robert B. McBeath, M.D. II, P.C.	Ownership	100.000	UnitedHealth Group Incorporated	I	1
							Robert B. McBeath, M.D., Professional							1 1	
		00000	88-0310956				Corporation	NV	NI A	Physician(s) Owned	Influence		UnitedHealth Group Incorporated	1	1
		00000	04-3713185				Rockville Eye Surgery Center, LLC	MD	NI A	SCA Palisades Holdings, LLC	Ownership	55.000	UnitedHealth Group Incorporated	1	
							Rocky Mountain Health Maintenance							1 1	
0707	UnitedHealth Group Incorporated	95482	84-0614905				Organization, Incorporated	CO	IA	United HealthCare Services, Inc	Ownership	100.000	UnitedHealth Group Incorporated	1	
	·									Rocky Mountain Health Maintenance				1 1	
		00000	84-1224718				Rocky Mountain HealthCare Options, Inc	CO	NI A	Organization, Incorporated	Ownership	100.000	UnitedHealth Group Incorporated	1	
		00000	83-0521940				Sacred Heart ASC, LLC	FL	NIA	SVHS-SCA Florida JV, LLC	Ownership.	55.000	UnitedHealth Group Incorporated	1	
		00000					Saden S.A.	CHL	NIA	Clínica Dávila y Servicios Médicos S.p.A.	Ownership	0.077	UnitedHealth Group Incorporated		
		00000					Saden S.A.	CHL	NIA	Banmédica S.A.	Ownership	99.923	UnitedHealth Group Incorporated	1	
		00000	85-2734753				Salem JV Holdings, LLC	DE	NI A	Surgicare of Salem, LLC	Ownership	51.000	UnitedHealth Group Incorporated		
		00000	74-2462470				Salem Surgery Center, LLC	OR	NIA	Surgicare of Salem, LLC	Ownership	75.000	UnitedHealth Group Incorporated		
		00000	74-2462470				Salem Surgery Center, LLC	OR	NIA	SC Affiliates. LLC	Ownership	1.000	UnitedHealth Group Incorporated	1	
		00000	45-2219585				Salveo Specialty Pharmacy, Inc.	DE	NIA	OptumRx Administrative Services, LLC	Ownership	100.000	UnitedHealth Group Incorporated		
		00000	10 22 10000				San Bernardino Medical Group, Inc.	CA	NIA	NAMM Medical Group Holdings, Inc.	Ownership	100.000	UnitedHealth Group Incorporated	1	1
		00000	77-0322251				San Diego Endoscopy Center	CA	NIA	Endoscopy Center Affiliates, Inc.	Ownership	35.000	UnitedHealth Group Incorporated		2
		00000	27-3787593				Sand Lake SurgiCenter, LLC	FL	NIA	SCA-Sand Lake, LLC	Ownership.	51.455	UnitedHealth Group Incorporated	1	·
		00000	91-2127820				Santa Cruz Endoscopy Center, LLC	CA	NIA	SCA Pacific Holdings, Inc.	Ownership	50.000	UnitedHealth Group Incorporated	1	
		00000	. 31-2127020				Santa Helena Assistência Médica S.A.	BRA	NIA	Elual Participações S.A.	Ownership.	22.292	UnitedHealth Group Incorporated	1	
		00000					Danta netena Assistencia Medica S.A.	And	INI A	Amil Assistência Médica Internacional S.A.	owner strip		on teunearth Group Incorporated		
1		00000					Santa Helena Assistência Médica S.A.	BRA	NIA	milit assistencia medica internacional S.A.	Ownership	77.708	UnitedHealth Group Incorporated	1	
		00000					Danta merena ASSISTENCIA Medica S.A.	pn/4	NI A	Amil Assistência Médica Internacional S.A.	Ownership		on teunearth droup incorporated		
		00000					Contan Administração a Doublision 200 d	DD A	NIA	Amili Assistencia medica internacional S.A.	Ownership	100 000	United Health Cooks Income	1 1	
		00000					Santos Administração e Participações S.A	BRA	NI A		Ownership	100.000	UnitedHealth Group Incorporated		
		00000	05 4044000				Sanvello Behavioral Health Services of	DE	ALLA	Dharinian (a) Oand	Influence		Heider Heider Connections and the	1 1	
		00000	85-1941832				Michigan, P.C.	UE	NI A	Physician(s) Owned	Intiuence	-	UnitedHealth Group Incorporated		1
							Sanvello Behavioral Health Services of New			a	l		l		
		00000	85-0666386				Jersey, P.C.	NJ	NI A	Physician(s) Owned	Influence		UnitedHealth Group Incorporated		1
							Sanvello Behavioral Health Services of North				l			1 1	
		00000	85-1959641				Carolina, P.C.	NC	NI A	Physician(s) Owned	Influence		UnitedHealth Group Incorporated		1
							Sanvello Behavioral Health Services of Texas,							1	
		00000	84-3152209				P.A	TX	NI A	Physician(s) Owned	Influence		UnitedHealth Group Incorporated		1
		00000	84-1754732	.			Sanvello Behavioral Health Services, P.A	DE	NI A	Physician(s) Owned	Influence		UnitedHealth Group Incorporated	[1
		00000	83-3057919				Sanvello Health Holdings, LLC	DE	NIA	OptumHealth Holdings, LLC	Ownership	100.000	UnitedHealth Group Incorporated		
		00000	47-1920345				Sanvello Health Inc.	DE	NI A	Sanvello Health Holdings, LLC	Ownership	14.750	UnitedHealth Group Incorporated	l	
		00000	47-1920345				Sanvello Health Inc.	DE	NIA	OptumHealth Holdings, LLC	Ownership	14.210	UnitedHealth Group Incorporated		
		00000	l				Sanvello Health Limited	GBR	NI A	Sanvello Health Inc.	Ownership	100.000	UnitedHealth Group Incorporated	[
		00000	62-1149229				SC Affiliates, LLC	DE	NI A	Surgical Care Affiliates, LLC	Ownership	100.000	UnitedHealth Group Incorporated	1	
		00000	86-1452226				SCA AHN JV Holdings, LLC	DE	NI A	SCA ESSC Holdings, LLC	Ownership	51.000	UnitedHealth Group Incorporated	1	
		00000	92-0080881				SCA Alaska Surgery Center, Inc.	AK	NI A	SC Affiliates, LLC	Ownership	100.000	UnitedHealth Group Incorporated	1	
1			47-5537316				SCA Athens, LLC	DE	NIA	SC Affiliates, LLC	Ownership	100.000	UnitedHealth Group Incorporated		

							L OF INSURANC	/L I	IOLL	IIIO COMI ANI	SISILIVI				
1	2	3	4	5	6	7	8	9	10	11	12	13	14	15	16
					-			_			Type	If			
											of Control	Control			
											(Ownership,	is		ls an	
						Name of Constitution			Dalation						
						Name of Securities			Relation-		Board,	Owner-		SCA	
						Exchange		Domi-	ship		Management,	ship		Filing	
		NAIC				if Publicly Traded	Names of	ciliary	to		Attorney-in-Fact,	Provide		Re-	
Group		Company	ID	Federal		(U.S. or	Parent, Subsidiaries	Loca-	Reporting	Directly Controlled by	Influence,	Percen-	Ultimate Controlling	quired?	
Code	Group Name	Code	Number	RSSD	CIK	International)	Or Affiliates	tion	Entity	(Name of Entity/Person)	Other)	tage	Entity(ies)/Person(s)	(Y/N)	*
		00000	47-5014406				SCA Austin Holdings, LLC	DE	NI A	SC Affiliates, LLC	Ownership	100.000	UnitedHealth Group Incorporated		
		00000	47-5051685				SCA Austin Medical Center Holdings, LLC	DE	NI A	SCA Austin Holdings, LLC	Ownership	100.000	UnitedHealth Group Incorporated		1
		00000	85-2723465				SCA Bloomfield Holdings, LLC	DE	NI A	SC Affiliates, LLC	Ownership	100.000	UnitedHealth Group Incorporated		
		00000	45-4230864				SCA BOSC Holdings, LLC	DE	NI A	SunSurgery, LLC	Ownership	25.000	UnitedHealth Group Incorporated		
		00000	45-4230864				SCA BOSC Holdings, LLC	DE	NI A	Surgery Center Holding, LLC	Ownership	25.000	UnitedHealth Group Incorporated		
		00000	45-4230864				SCA BOSC Holdings, LLC	DE	NI A	SC Affiliates, LLC	Ownership	25.000	UnitedHealth Group Incorporated		
		00000	45-4230864				SCA BOSC Holdings, LLC	DE	NI A	National Surgery Centers, LLC	Ownership	25.000	UnitedHealth Group Incorporated		
		00000	47-5030792				SCA Cedar Park Holdings, LLC	DE	NI A	SCA Austin Holdings, LLC	Ownership	100.000	UnitedHealth Group Incorporated		
		00000	84-4338108				SCA Clifton, LLC	DE	NI A	SC Affiliates, LLC	Ownership	100.000	UnitedHealth Group Incorporated		
		00000	85-4043847				SCA Cottonwood Holdings, LLC	DE	NI A	SC Affiliates, LLC	Ownership	100.000	UnitedHealth Group Incorporated		
		00000	04-3170801				SCA Danbury Surgical Center, LLC	DE	NI A	SunSurgery, LLC	Ownership	63.013	UnitedHealth Group Incorporated		ļ
		00000	85-2019401				SCA Denver Holdings, LLC	DE	NI A	SC Affiliates, LLC	Ownership	100.000	UnitedHealth Group Incorporated		
		00000	62-1535981				SCA Development, LLC	DE	NI A	SC Affiliates, LLC	Ownership	100.000	UnitedHealth Group Incorporated		ļ
		00000	85-3450755				SCA Duluth Holdings, LLC	DE	NI A	SC Affiliates, LLC	Ownership	100.000	UnitedHealth Group Incorporated		
		00000	86-1889923				SCA Duncanville Holdings, LLC	DE	NI A	SC Affiliates, LLC	Ownership	100.000	UnitedHealth Group Incorporated		
		00000	86-1855507				SCA Duncanville MSO, LLC	TX	NI A	SCA Duncanville Holdings, LLC	Ownership	51.000	UnitedHealth Group Incorporated		
		00000					SCA eCode Solutions Private Limited	IND	NI A	eCode Solutions, LLC	Ownership	100.000	UnitedHealth Group Incorporated		
		00000	86-3781364				SCA Englewood Holdings, LLC	DE	NI A	SC Affiliates, LLC	Ownership	100.000	UnitedHealth Group Incorporated		
		00000	86-1452517				SCA ESSC Holdings, LLC	DE	NI A	SC Affiliates, LLC	Ownership	100.000	UnitedHealth Group Incorporated		
		00000	85-2064446				SCA Global One Holdings, LLC	DE	NI A	SC Affiliates, LLC	Ownership	100.000	UnitedHealth Group Incorporated		
		0000Ω	85-3472510				SCA Greenway Holdings, LLC	DE	NI A	SC Affiliates, LLC	Ownership	49.000	UnitedHealth Group Incorporated		2
		00000	85-4003008				SCA Grove Creek Holdings, LLC	DE	NI A	SC Affiliates, LLC	Ownership	100.000	UnitedHealth Group Incorporated		
		0000Ω	85-2734387				SCA Guilford Holdings, LLC	DE	NI A	SC Affiliates, LLC	Ownership	100.000	UnitedHealth Group Incorporated		
		00000	47-5064834				SCA Hays Holdings, LLC	DE	NI A	SCA Austin Holdings, LLC	Ownership	100.000	UnitedHealth Group Incorporated		
		0000Ω	83-2735871				SCA Heartland Holdings, LLC	DE	NI A	SC Affiliates, LLC	Ownership	100.000	UnitedHealth Group Incorporated		
		00000	86-1735298				SCA High Point Holdings, LLC	DE	NI A	SC Affiliates, LLC	Ownership	100.000	UnitedHealth Group Incorporated		
		0000Ω	36-4869243				SCA HoldCo, Inc.	DE	NI A	Collaborative Care Holdings, LLC	Ownership	100.000	UnitedHealth Group Incorporated		
		00000	27-1664837				SCA Holding Company, Inc.	DE	NIA	SCA Surgery Holdings, LLC	Ownership	100.000	UnitedHealth Group Incorporated		
		00000	47-1256943				SCA Holdings, Inc.	CA	NI A	National Surgery Centers, LLC	Ownership	100.000	UnitedHealth Group Incorporated		
		00000	45-4240475				SCA IEC Holdings, LLC	DE	NI A	SunSurgery, LLC	Ownership	25.000	UnitedHealth Group Incorporated		
		00000	45-4240475				SCA IEC Holdings, LLC	DE	NI A	Surgery Center Holding, LLC	Ownership	25.000	UnitedHealth Group Incorporated		
		00000	45-4240475				SCA IEC Holdings, LLC	DE	NI A	SC Affiliates, LLC	Ownership	25.000	UnitedHealth Group Incorporated		
		00000	45-4240475				SCA IEC Holdings, LLC	DE	NI A	National Surgery Centers, LLC	Ownership	25.000	UnitedHealth Group Incorporated		
		00000	45-2684108				SCA Indiana Holdings, LLC	DE	NI A	SunSurgery, LLC	Ownership	25.000	UnitedHealth Group Incorporated		
		00000	45-2684108				SCA Indiana Holdings, LLC	DE	NI A	Surgery Center Holding, LLC	. Ownership	25.000	UnitedHealth Group Incorporated		
		00000	45-2684108				SCA Indiana Holdings, LLC	DE	NI A	SC Affiliates, LLC	Ownership	25.000	UnitedHealth Group Incorporated		·
		00000	45-2684108				SCA Indiana Holdings, LLC	DE	NI A	National Surgery Centers, LLC	Ownership	25.000	UnitedHealth Group Incorporated		·
		00000	85-2044403				SCA Lutheran Holdings, LLC	DE	NI A	SC Affiliates, LLC	Ownership	100.000	UnitedHealth Group Incorporated		·
		00000	85-3425387				SCA Maple Grove Holdings, LLC	DE	NI A	SC Affiliates, LLC	Ownership	49.000	UnitedHealth Group Incorporated		2
		00000	85-2302375				SCA Mohawk Holdings, LLC	DE	NI A	SC Affiliates, LLC	Ownership	100.000	UnitedHealth Group Incorporated	ļ	·
		00000	85-4043674				SCA Northern Utah Holdings, LLC	DE	NI A	SC Affiliates, LLC	Ownership	100.000	UnitedHealth Group Incorporated		
		00000	85-2527319				SCA Northwest Holdings, LLC	DE	NIA	SC Affiliates, LLC	Ownership	100.000	UnitedHealth Group Incorporated		ł
		00000	62-1505276				SCA of Clarksville, Inc.	TN	NIA	Surgical Health, LLC	Ownership	100.000	UnitedHealth Group Incorporated		
		00000	85-2065454				SCA Outside New Jersey, LLC	DE	NIA	SC Affiliates, LLC	Ownership	100.000	UnitedHealth Group Incorporated		ł
			27-1707364				SCA Pacific Holdings, Inc.	CA	NIA	SC Affiliates, LLC	Ownership	100.000	UnitedHealth Group Incorporated		
		00000	85-1370857				SCA Palisades Holdings, LLC	DE	NIA	SC Affiliates, LLC	Ownership	100.000	UnitedHealth Group Incorporated	ļ	ł
		00000	46-1686425				SCA Pennsylvania Holdings, LLC	DE	NIA	Surgery Center Holding, LLC	Ownership	100.000	UnitedHealth Group Incorporated		·
		00000	85-0817999				SCA Pinnacle Holdings, LLC	DE	NI A	SC Affiliates, LLC	Ownership	100.000	UnitedHealth Group Incorporated		·
		00000	70 4000010		1		SCA Premier Surgery Center of Louisville, LLC	DE		00.44411.4		400 000			
		00000	72-1386840					DE	NIA	SC Affiliates, LLC	Ownership	100.000	UnitedHealth Group Incorporated		·
		00000	04 5044005				SCA Providence Holdings, LLC	DE	NIA	SC Affiliates, LLC	Ownership	100.000	UnitedHealth Group Incorporated		
		00000	81-5211225				SCA Rockledge JV, LLC	DE	NIA	SCA-Merritt, LLC	Ownership	94.874	UnitedHealth Group Incorporated		ł
		00000	81-5211225				SCA Rockledge JV, LLC	DE	NIA	Endoscopy Center Affiliates, Inc.	Ownership	1.000	UnitedHealth Group Incorporated		·
		00000	45-4252645				SCA ROCS Holdings, LLC	UE	NI A	National Surgery Centers, LLC	Ownership	25.000	UnitedHealth Group Incorporated		<u>.J</u>

Group Code	2	3	4	5	6	7	8	9	10	11	12	13	14	15	16
							-	-							
											Type	lf .			1
											of Control	Control			1
											(Ownership,	is		ls an	1
						Name of Securities			Relation-		Board,	Owner-		SCA	1
						Exchange		Domi-	ship		Management,	ship		Filina	1
		NAIC				if Publicly Traded	Names of	ciliary	to		Attorney-in-Fact,	Provide		Re-	1
		Company	ID	Federal		(U.S. or	Parent, Subsidiaries	Loca-	Reporting	Directly Controlled by	Influence,	Percen-	Ultimate Controlling	quired?	1
Oodc	Group Name	Code	Number	RSSD	CIK	International)	Or Affiliates	tion	Entity	(Name of Entity/Person)	Other)	tage	Entity(ies)/Person(s)	(Y/N)	*
	Group Marrie	00000	45-4252645	ROOD	Olix	internationar	SCA ROCS Holdings, LLC	DE	NIA	Surgery Center Holding, LLC	Ownership	25.000	UnitedHealth Group Incorporated	(1/14)	\vdash
		00000	45-4252645				SCA ROCS Holdings, LLC	DE	NIA	SunSurgery, LLC	Ownership	25.000	UnitedHealth Group Incorporated		
		00000	45-4252645				SCA ROCS Holdings, LLC	DE	NIA	SC Affiliates. LLC	Ownership	25.000	UnitedHealth Group Incorporated		
		00000	84-3689385				SCA Sage Medical MSO, LLC	DE	NI A	SCA Sage Medical, LLC	Ownership	26.000	UnitedHealth Group Incorporated		2
		00000	84-3673924				SCA Sage Medical, LLC	DE	NI A	SC Affiliates, LLC	Ownership	100.000	UnitedHealth Group Incorporated		l
		00000	85-2811475				SCA San Diego Holdings, LLC	DE	NI A	SCA-San Diego, Inc.	Ownership	100.000	UnitedHealth Group Incorporated		
		00000	85-2235871				SCA Skyway Holdings, LLC	DE	NI A	SC Affiliates, LLC	Ownership	100.000	UnitedHealth Group Incorporated		
		00000	85-4002809				SCA South Ogden Holdings, LLC	DE	NI A	SC Affiliates, LLC	Ownership	100.000	UnitedHealth Group Incorporated		
		00000	47-4928368				SCA Southwestern PA, LLC	DE	NI A	SC Affiliates, LLC	Ownership	100.000	UnitedHealth Group Incorporated		
		00000	47-3165040 85-2786147				SCA Specialists of Florida, LLCSCA Specialty Holdings of Connecticut, LLC	DE	NIA NIA	SCA Surgery Holdings, LLCSC Affiliates, LLC	Ownership	100.000	UnitedHealth Group Incorporated UnitedHealth Group Incorporated		
		00000	85-2235642				SCA Spectrum Health Partners, LLC	MI	NIA	SCA Spectrum Holdings, LLC	Owner Strip	100.000	UnitedHealth Group Incorporated		
		00000	85-2811679				SCA Spectrum Holdings, LLC	DE	NI A	SC Affiliates, LLC	Ownership	100.000	UnitedHealth Group Incorporated		
		00000	45-4266502				SCA SSSC Holdings, LLC	DE	NIA	Surgery Center Holding, LLC	Ownership	25.000	UnitedHealth Group Incorporated		[
		00000	45-4266502				SCA SSSC Holdings, LLC	DE	NI A	SunSurgery, LLC	Ownership	25.000	UnitedHealth Group Incorporated		
		00000	45-4266502				SCA SSSC Holdings, LLC	DE	NI A	SC Affiliates, LLC	Ownership	25.000	UnitedHealth Group Incorporated		
		00000	45-4266502				SCA SSSC Holdings, LLC	DE	NI A	National Surgery Centers, LLC	Ownership	25.000	UnitedHealth Group Incorporated		
		00000	47-5038680				SCA Stonegate Holdings, LLC	DE	NI A	SCA Austin Holdings, LLC	Ownership	100.000	UnitedHealth Group Incorporated		
			26-2602268				SCA Surgery Holdings, LLC	DE	NI A	Surgical Care Affiliates, LLC	Ownership	100.000	UnitedHealth Group Incorporated		
		00000	75-2501088 85-3263993				SCA Surgicare of Laguna Hills, LLC SCA West Health Holdings, LLC	DE	NIA NIA	Surgery Center Holding, LLCSC Affiliates. LLC	Ownership	100.000	UnitedHealth Group Incorporated		
		00000	85-4150186				SCA Westgreen Holdings, LLC	DE	NIA	SC Affiliates, LLC	Ownership	68.628	UnitedHealth Group Incorporated UnitedHealth Group Incorporated		·
		00000	85-3491574				SCA Woodbury Holdings, LLC	DE	NIA	SC Affiliates, LLC	Ownership	49.000	UnitedHealth Group Incorporated		2
		00000	74-2555097				SCA-Albuquerque Surgery Properties, Inc.	NM	NIA	SC Affiliates, LLC	Ownership	100.000	UnitedHealth Group Incorporated		
		00000	47-1807383				SCA-Alliance, LLC	DE	NI A	SCA Surgery Holdings, LLC	Ownership	51.000	UnitedHealth Group Incorporated		
		00000	82-4763869				SCA-Anne Arundel, LLC	DE	NI A	SC Affiliates, LLC	Ownership	100.000	UnitedHealth Group Incorporated		
			83-2703057				SCA-AppleCare Partners, LLC	DE	NI A	SCA-Downey, LLC	Ownership	69.999	UnitedHealth Group Incorporated		
			82-3857984				SCA-Bethesda, LLC	DE	NI A	SC Affiliates, LLC	Ownership	90.161	UnitedHealth Group Incorporated		
			62-1530120				SCA-Blue Ridge, LLC	DE	NI A NI A	SC Affiliates, LLC	Ownership	100.000	UnitedHealth Group Incorporated		
			83-1529292 82-1980137				SCA-Bonita Springs, LLC	DE	NIA NIA	SC Affiliates, LLCSC Affiliates, LLC	Ownership	80.392	UnitedHealth Group Incorporated UnitedHealth Group Incorporated		
			83-1094012				SCA-Castle Rock, LLC	DE	NIA	SC Affiliates, LLC	Owner Ship	68.736	UnitedHealth Group Incorporated		
			47-1535510				SCA-Central Florida, LLC	DE	NIA	SC Affiliates, LLC	Ownership	53.364	UnitedHealth Group Incorporated		
			58-1709758				SCA-Charleston, LLC	DE	NI A	SCA Surgery Holdings, LLC	Ownership	100.000	UnitedHealth Group Incorporated		
			82-4511713				SCA-Chatham, LLC	DE	NI A	SC Affiliates, LLC	Ownership	100.000	UnitedHealth Group Incorporated		
			81-3301058				SCA-Chevy Chase, LLC	DE	NI A	SC Affiliates, LLC	Ownership	100.000	UnitedHealth Group Incorporated		
			62-1516306				SCA-Citrus, Inc.	TN	NI A	SC Affiliates, LLC	Ownership	100.000	UnitedHealth Group Incorporated		
			83-1541326 93-1047471				SCA-Colonial Partners, LLC	DE	NI A NI A	SCA-Ft. Myers, LLC	Ownership	69.698	UnitedHealth Group Incorporated		
			83-1585952				SCA-Colorado Springs, LLC	DE	NIA	SC Affiliates, LLC	Ownership	100.000 29.410	UnitedHealth Group Incorporated UnitedHealth Group Incorporated		2
		00000	47-4028383				SCA-Davenport, LLC	DE	NI A	SC Affiliates. LLC	Ownership		UnitedHealth Group Incorporated		4
		00000	84-2003112				SCA-Denver Physicians Holdings, LLC	CO	NIA	SCA-Denver LLC	Ownership	54.425	UnitedHealth Group Incorporated		
		00000	84-2997638				SCA-Denver, LLC	DE	NI A	SC Affiliates, LLC	Ownership.	100.000	UnitedHealth Group Incorporated		
			82-1470227				SCA-Derry, LLC	DE	NI A	SC Affiliates, LLC	Ownership	78.873	UnitedHealth Group Incorporated		
			81-3734814				SCA-Doral, LLC	DE	NI A	SC Affiliates, LLC	Ownership	100.000	UnitedHealth Group Incorporated		
			83-3055579				SCA-Downey, LLC	DE	NI A	SC Affiliates, LLC	Ownership	100.000	UnitedHealth Group Incorporated		
			83-1093886				SCA-Dry Creek, LLC	DE	NI A	SC Affiliates, LLC	Ownership	100.000	UnitedHealth Group Incorporated		
			81-1594261 81-3301305				SCA-Dublin, LLC	DE	NI A NI A	SC Affiliates, LLC	Ownership	100.000	UnitedHealth Group Incorporated UnitedHealth Group Incorporated		·
			62-1541235				SCA-Enginitas, Inc.	TN	NIA	SC Affiliates, LLC	Ownership	100.000	UnitedHealth Group Incorporated		·
			83-2805878				SCA-First Coast. LLC	DE DE	NIA	SC Affiliates, LLC	Ownership	100.000	UnitedHealth Group Incorporated		
			62-1551099				SCA-Florence, LLC	DE	NI A	SC Affiliates, LLC	Owner ship.	100.000	UnitedHealth Group Incorporated		
		00000	93-1067967				SCA-Fort Collins, Inc.	CO	NI A	SC Affiliates, LLC	Ownership	100.000	UnitedHealth Group Incorporated		
			62-1502719				SCA-Fort Walton, Inc.	TN	NI A	SC Affiliates, LLC	Ownership	100.000	UnitedHealth Group Incorporated		<u> </u>

				PA		A - DE I AI	L OF INSURAI		JOLD	ING COMPANY	O I O I E IVI				
1	2	3	4	5	6	7	8	9	10	11	12	13	14	15	16
											Туре	If			
											of Control	Control			
											(Ownership,	is		ls an	
						Name of Securities			Relation-		Board,	Owner-		SCA	
						Exchange		Domi-	ship		Management,	ship		Filing	
		NAIC				if Publicly Traded	Names of	ciliary	to		Attorney-in-Fact,	Provide		Re-	
Group		Company	ID	Federal		(U.S. or	Parent, Subsidiaries	Loca-	Reporting	Directly Controlled by	Influence,	Percen-	Ultimate Controlling	quired?	
Code	Group Name	Code	Number	RSSD	CIK	International)	Or Affiliates	tion	Entity	(Name of Entity/Person)	Other)	tage	Entity(ies)/Person(s)	(Y/N)	*
		00000	47-3641516				SCA-Franklin, LLC	DE	NI A	SC Affiliates, LLC	Ownership	100.000	UnitedHealth Group Incorporated		
		00000	81-2727879				SCA-Frederick, LLC	DE	NI A	SC Affiliates, LLC	Ownership	100.000	UnitedHealth Group Incorporated		
		00000	82-3535257 36-4907566				SCA-Freeway Holdings, LLCSCA-Ft. Myers, LLC	DE	NI A NI A	SC Affiliates, LLCSC Affiliates, LLC	Ownership	100.000	UnitedHealth Group Incorporated UnitedHealth Group Incorporated		
		00000	62-1547690				SCA-Gainesville, LLC	DE	NIA	SC Affiliates, LLC	Ownership	100.000	UnitedHealth Group Incorporated		
		00000	81-1956407				SCA-Gladiolus, LLC	DE	NIA	SC Affiliates, LLC	Ownership	100.000	UnitedHealth Group Incorporated		
		00000	83-4156034				SCA-Glenwood Holdings, LLC	DE	NI A	Glenwood-SC, Inc.	Ownership.	79.447	UnitedHealth Group Incorporated		
		00000	82-1438326				SCA-Grants Pass, LLC	DE	NI A	SC Affiliates, LLC	Ownership	100.000	UnitedHealth Group Incorporated		
		00000	81-2376695				SCA-Grove Place, LLC	DE	NI A	SC Affiliates, LLC	Ownership	73.754	UnitedHealth Group Incorporated		
		00000	47-3466283				SCA-Hagerstown, LLC	DE	NI A	SC Affiliates, LLC	Ownership	100.000	UnitedHealth Group Incorporated		
		00000	81-4605501				SCA-Hamden, LLC	DE	NI A	SC Affiliates, LLC	Ownership	100.000	UnitedHealth Group Incorporated		
		00000	47-5229514 62-1506650				SCA-Hilton Head, LLCSCA-Honolulu, LLC	DE	NIA NIA	SC Affiliates, LLCSC Affiliates, LLC	Ownership	100.000	UnitedHealth Group Incorporated UnitedHealth Group Incorporated		
		00000	81-3445356				SCA-Houston Executive, LLC	DE	NIA	SC Affiliates, LLC	Ownership	100.000	UnitedHealth Group Incorporated UnitedHealth Group Incorporated		
		00000	81-1666861				SCA-IIIinois, LLC	DE	NIA	SCA Surgery Holdings, LLC	Ownership	100.000	UnitedHealth Group Incorporated		
		00000	47-3930052				SCA-IT Holdings, LLC	DE	NI A	SC Affiliates, LLC	Ownership.	100.000	UnitedHealth Group Incorporated		
		00000	83-3090526				SCA-JPM Holdings, LLC	DE	NI A	SC Affiliates, LLC	Ownership	100.000	UnitedHealth Group Incorporated		ļ
		00000	83-1102109				SCA-Kissing Camels Holdings, LLC	DE	NI A	SCA Surgery Holdings, LLC	Ownership	100.000	UnitedHealth Group Incorporated		
		00000	81-4292506				SCA-Main Street, LLC	DE	NI A	SC Affiliates, LLC	Ownership	100.000	UnitedHealth Group Incorporated		
		00000	47-1751165				SCA-Marina del Rey, LLC	CA	NI A	SC Affiliates, LLC	Ownership	100.000	UnitedHealth Group Incorporated		
		00000	81-1367813 62-1184188				SCA-MC VBP, IncSCA-Mecklenburg Development Corp.	DE NC	NI A NI A	SC Affiliates, LLCSC Affiliates, LLC	Ownership	100.000	UnitedHealth Group Incorporated		
		00000	81-4616104				SCA-Memorial City, LLC	DE	NIA	SC Affiliates, LLC	Ownership	100.000	UnitedHealth Group Incorporated UnitedHealth Group Incorporated		
		00000	83-3709010				SCA-Memorial, LLC	DE	NIA	SC Affiliates, LLC	Ownership	100.000	UnitedHealth Group Incorporated		
		00000	81-1771410				SCA-Merritt, LLC	DE	NI A	SC Affiliates, LLC	Ownership	100.000	UnitedHealth Group Incorporated		
		00000	82-2455773				SCA-Midlands, LLC	DE	NI A	SC Affiliates, LLC	Ownership	100.000	UnitedHealth Group Incorporated		
		00000	81-2976543				SCA-Midway Management, LLC	lL	NI A	SC Affiliates, LLC	Ownership	100.000	UnitedHealth Group Incorporated		
		00000	80-0070617				SCA-Mobile, LLC	DE	NI A	SC Affiliates, LLC	Ownership	100.000	UnitedHealth Group Incorporated		
		00000	81-1065674				SCA-Mokena, LLCSCA-Morris Avenue, LLC	DE DE	NI A	SC Affiliates, LLCSC Affiliates, LLC	Ownership	100.000	UnitedHealth Group Incorporated		
		00000	84-4936803				SCA-Morris County, LLC	DE	NIA NIA	SC Affiliates, LLC	Ownership	100.000	UnitedHealth Group Incorporated UnitedHealth Group Incorporated		
		00000	62-1506655				SCA-Mt. Pleasant, LLC	DE	NIA	SC Affiliates, LLC	Ownership	100.000	UnitedHealth Group Incorporated		
		00000	81-2850365				SCA-Naperville, LLC	DE	NIA	SC Affiliates, LLC	Ownership.	100.000	UnitedHealth Group Incorporated		
		00000	82-3002171				SCA-Naples, LLC	DE	NI A	SC Affiliates, LLC	Ownership.	100.000	UnitedHealth Group Incorporated		
		00000	47-4418919				SCA-New Jersey, LLC	DE	NI A	SC Affiliates, LLC	Ownership	100.000	UnitedHealth Group Incorporated		
		00000	47-1760663				SCA-Newport Beach, LLC	CA	NI A	SC Affiliates, LLC	Ownership	100.000	UnitedHealth Group Incorporated		
		00000	81-3445510				SCA-Palm Beach MSO Holdings, LLC	DE	NI A	SunSurgery, LLC	Ownership	100.000	UnitedHealth Group Incorporated		
		00000	82-3050836 84-3367495				SCA-Palm Beach, LLCSCA-Panama City Holdings, LLC	DE	NI A NI A	SC Affiliates, LLCSC Affiliates, LLC	Ownership	100.000	UnitedHealth Group Incorporated UnitedHealth Group Incorporated		
		00000	62-1538850				SCA-Paoli, LLC	DE	NIA	SC Affiliates, LLC	Ownership	100.000	UnitedHealth Group Incorporated UnitedHealth Group Incorporated		
		00000	47-2785908				SCA-Phoenix. LLC	DE	NIA	SC Affiliates, LLC	Ownership	100.000	UnitedHealth Group Incorporated		1
		00000	47-1620189				SCA-Pocono, LLC	DE	NI A	SC Affiliates, LLC	Ownership	100.000	UnitedHealth Group Incorporated		
		00000	81-4139195				SCA-Portland, LLC	DE	NI A	SC Affiliates, LLC	Ownership	100.000	UnitedHealth Group Incorporated		
		00000	83-4121074				SCA-Practice Partners Holdings, LLC	DE	NI A	SC Affiliates, LLC	Ownership	100.000	UnitedHealth Group Incorporated		¹
		00000	81-4304317				SCA-River Valley, LLC	DE	NI A	SC Affiliates, LLC	Ownership	100.000	UnitedHealth Group Incorporated		
		00000	83-2111732				SCA-Riverside Partners, LLC	DE	NI A	SCA-Riverside, LLC	Ownership	51.000	UnitedHealth Group Incorporated		
		00000	83-2721919 47-1647512				SCA-Riverside, LLCSCA-Rockville, LLC	DE	NIA NIA	SC Affiliates, LLCSC Affiliates, LLC	Ownership	100.000	UnitedHealth Group Incorporated UnitedHealth Group Incorporated		
		00000	85-0563422				SCA-Sacred Heart Holdings, LLC	DE	NIA	SC Affiliates, LLC	Ownership	100.000	UnitedHealth Group Incorporated		
		00000	81-2963561				SCA-San Diego, Inc.	DE	NIA	Surgical Health IIC	Ownership	100.000	UnitedHealth Group Incorporated		
		00000	94-3138088				SCA-San Luis Obispo, LLC	DE	NIA	SC Affiliates, LLC	Ownership	100.000	UnitedHealth Group Incorporated		
		00000	47-1685878				SCA-Sand Lake, LLC	DE	NI A	SC Affiliates, LLC	Ownership	79.594	UnitedHealth Group Incorporated		
		00000	88-0185362				SCA-Santa Rosa, Inc.	NV	NI A	SC Affiliates, LLC	Ownership	100.000	UnitedHealth Group Incorporated		ļ ¹
		00000	81-3300613				SCA-Somerset, LLC	DE	NI A	SCA Surgery Holdings, LLC	Ownership	100.000	UnitedHealth Group Incorporated		. '

					1 1 1 1 1 1 1 1 1 1 1 1 1 1 1 1 1 1 1 1		L OF INSURANC		IOLL	IIIO OOMI AIII	OTOTEM				
1	2	3	4	5	6	7	8	9	10	11	12	13	14	15	16
											Type	If			
											of Control	Control			
											(Ownership,	is		ls an	
						N 60 '''			D 1 11						
						Name of Securities			Relation-		Board,	Owner-		SCA	
						Exchange		Domi-	ship		Management,	ship		Filing	
		NAIC				if Publicly Traded	Names of	ciliary	to		Attorney-in-Fact,	Provide		Re-	
Group		Company	ID	Federal		(U.Ś. or	Parent, Subsidiaries	Loca-	Reporting	Directly Controlled by	Influence,	Percen-	Ultimate Controlling	auired?	
Code	Group Name	Code	Number	RSSD	CIK	International)	Or Affiliates	tion	Entity	(Name of Entity/Person)	Other)	tage	Entity(ies)/Person(s)	(Y/N)	*
	Oroup Humo	00000	22-3117714		0		SCA-South Jersey, LLC	DE	NIA	Virtua-SCA Holdings. LLC	Ownership	100.000	UnitedHealth Group Incorporated	(1,111)	2
		00000	47-2676325				SCA-Sparta, LLC	DE	NIA	SC Affiliates. LLC	Ownership	100.000	UnitedHealth Group Incorporated		£
		00000	82-4499088				SCA-Spartanburg Holdings, LLC	DE	NIA	SC Affiliates, LLC	Ownership	100.000	UnitedHealth Group Incorporated		
		00000	84-4677051				SCA-St. Louis Holdings, LLC	DE	NI A	SC Affiliates, LLC	Ownership.	100.000	UnitedHealth Group Incorporated		
		00000	47-4106989				SCA-St. Louis, LLC	DE	NIA	Surgical Health, LLC	Ownership	100.000	UnitedHealth Group Incorporated		
		00000	82-3270591				SCA-St. Lucie, LLC	DE	NIA	SC Affiliates, LLC	Ownership	100.000	UnitedHealth Group Incorporated		
		00000	81-4371453				SCA-Surgicare, LLC	DE	NIA	SC Affiliates, LLC	Ownership	100.000	UnitedHealth Group Incorporated		
		00000	81-2455241				SCA-SwiftPath, LLC	DE	NIA	SC Affiliates, LLC	Ownership	100.000	UnitedHealth Group Incorporated		
		00000	82-1987225				SCA-Verta, LLC	DE	NIA	SC Affiliates, LLC	Ownership	100.000	UnitedHealth Group Incorporated		
		00000	85-1998338				SCA-VLR Holdings Company, LLC	DE	NIA	SCA Denver Holdings, LLC	Ownership	51.000	UnitedHealth Group Incorporated		
		00000	82-2294882				SCA-Wake Forest, LLC	DE	NI A	SC Affiliates, LLC	Ownership	100.000	UnitedHealth Group Incorporated		
		00000	82-1449412				SCA-Western Connecticut, LLC	DE	NI A	SC Affiliates, LLC	Ownership	67.000	UnitedHealth Group Incorporated		
		00000	82-3689825				SCA-Westover Hills, LLC	. DE	NI A	SC Affiliates, LLC	Ownership	100.000	UnitedHealth Group Incorporated		
		00000	83-3082789				SCA-Wilmington, LLC	DE	NI A	SC Affiliates, LLC	Ownership	100.000	UnitedHealth Group Incorporated		
		00000	47-2890788				SCA-Wilson, LLC	DE	NI A	SCA Surgery Holdings, LLC	Ownership	100.000	UnitedHealth Group Incorporated		
		00000	81-1159878				SCA-Winchester, LLC	DE	NI A	SC Affiliates, LLC	Ownership.	100.000	UnitedHealth Group Incorporated		
]	00000	62-1525777				SCA-Winter Park, Inc.	TN	NI A	SC Affiliates, LLC	Ownership	100.000	UnitedHealth Group Incorporated		l
		00000	82-3528300				SCA-Woodlands Holdings, LLC	DE	NI A	SC Affiliates, LLC	Ownership.	100.000	UnitedHealth Group Incorporated		
		00000	81-4905342				SCAI Holdings, LLC	DE	NIA	SCA HoldCo. Inc.	Ownership	100.000	UnitedHealth Group Incorporated		
		00000					Scanner Centromed S.A.	CHL	NI A	Administradora Médica Centromed S.A.	Ownership	84.500	UnitedHealth Group Incorporated		
		00000	85-2316290				SCLHS-SCA Holdings, LLC	. DE	NIA	SCA Lutheran Holdings. LLC	Ownership	51.000	UnitedHealth Group Incorporated		
			27-2635371				SCP Specialty Infusion, LLC	DE	NIA	Optum Infusion Services 500, Inc.	Ownership	100.000	UnitedHealth Group Incorporated		
		90000	27 2000071				Our opecialty initiation, EEO			Amil Assistência Médica Internacional S.A.	owner strip		on tealearth aroup meorporated		
		00000	98-1202716				Seisa Serviços Integrados de Saúde Ltda	BRA	NIA	Alli I ASSISTENCIA MEGICA IIITEINACIONAL S.A.	Ownership	100.000	UnitedHealth Group Incorporated		
			86-0739432				Senior Benefits, L.L.C.	AZ	NIA	USHEALTH Advisors, LLC	Ownership	100.000	UnitedHealth Group Incorporated		
			27-1533951				Serguinox Holdings LLC	DE	NIA	Optum Infusion Services 500, Inc.	Ownership	100.000	UnitedHealth Group Incorporated		
		00000	21-1000901						NI A	optum infusion services 500, inc.	Owner Ship	100.000	Onitednearth Group Incorporated		
		00000					Servicios de Entrenamiento en Competencias Clínicas Ltda.	0.1	NIA	Sociedad de Inversiones Santa María SpA	Ownership	0.400	Haidadha Idh Oann Iarra andad		
		00000						CHL	NI A	Sociedad de Inversiones Santa Maria SpA	Uwnership	0.100	UnitedHealth Group Incorporated		
							Servicios de Entrenamiento en Competencias						l		
		00000					Clínicas Ltda.	CHL	NI A	Clínica Santa María S.p.A.	Ownership	99.900	UnitedHealth Group Incorporated		
		00000					Servicios Integrados de Salud Ltda	CHL	NI A	Clínica Santa María S.p.A.	Ownership	0.100	.UnitedHealth Group Incorporated		
		00000					Servicios Integrados de Salud Ltda.	<u>CHL</u>	NI A	Clínica Dávila y Servicios Médicos S.p.A.	Ownership	99.900	UnitedHealth Group Incorporated		
		00000					Servicios Médicos Amed Quilpué S.A	CHL	NI A	Laboratorios Médicos Amed Quilpué S.A	Ownership	0.100	UnitedHealth Group Incorporated		
		00000					Servicios Médicos Amed Quilpué S.A.	CHL	NI A	Centromed Quilpué S.A.	Ownership	99.900	UnitedHealth Group Incorporated		
		00000					Servicios Médicos Bío Bío Ltda	CHL	NI A	Saden S.A.	Ownership	1.000	UnitedHealth Group Incorporated		
		00000					Servicios Médicos Bío Bío Ltda.	CHL	NI A	Clínica Bío Bío SpA	Ownership	99.000	UnitedHealth Group Incorporated		ļ
		00000					Servicios Médicos Ciudad del Mar Ltda	CHL	NI A	Saden S.A.	Ownership	1.000	UnitedHealth Group Incorporated		
		00000					Servicios Médicos Ciudad del Mar Ltda.	CHL	NI A	Clínica Ciudad del Mar S.A	Ownership	99.000	UnitedHealth Group Incorporated		
		00000					Servicios Médicos Santa María Ltda.	CHL	NI A	Sociedad de Inversiones Santa María SpA	Ownership.	99.000	UnitedHealth Group Incorporated		
		00000					Servicios Médicos Santa María Ltda.	CHL	NI A	Clínica Santa María S.p.A.	Ownership	1.000	UnitedHealth Group Incorporated		
		00000					Servicios Médicos Vespucio Ltda.	CHL	NI A	Saden S.A.	Ownership.	1.000	UnitedHealth Group Incorporated		l
		00000					Servicios Médicos Vespucio Ltda.	CHL	NIA	Clínica Vespucio S.A.	Ownership	99.000	UnitedHealth Group Incorporated		
]		58-1978974				SHC Atlanta, LLC	. DE	NIA	Surgical Health, LLC	Ownership	100.000	UnitedHealth Group Incorporated		T
	-	00000	58-2013443				SHC Austin. Inc.	GA GA	NIA	Surgical Health, LLC	Ownership	100.000	UnitedHealth Group Incorporated		
		00000	58-2062812				SHC Hawthorn, Inc.	GA	NIA	Surgical Health, LLC	Ownership.	100.000	UnitedHealth Group Incorporated		
		00000	58-2101924				SHC Melbourne, Inc.	GA	NIA	Surgical Health, LLC	Ownership	100.000	UnitedHealth Group Incorporated		
		00000	82-3922528				Sierra Dental Plan, Inc.		NIA	MCNA Health Care Holdings, LLC	Ownership	100.000	UnitedHealth Group Incorporated		
		00000	02-0922028					UA	NI A	WOWN HEALTH CATE HOLDINGS, LLC	owner strip	100.000	. Uniteumeatin Group Incorporated		
0707	Illa i Andilla I Ala Canana Innana and I	71400	04 0704000				Sierra Health and Life Insurance Company,	NIV.	1.4	Oires Health Ornaine Inc	0	100.000	Heider Heeldhe Connection of the Connection of the Connection of the Connection of the Connection of the Connection of the Connection of the Connection of the Connection of the Connection of the Connection of the Connection of the Connection of the Connection of the Connection of the Connection of the Connection of the Connection of the Connection of the Connection of the Connection of the Connection of the Connection of the Connection of the Connection of the Connection of the Connection of the Connection of the Connection of the Connection of the Connection of the Connection of the Connection of the Connection of the Connection of the Connection of the Connection of the Connection of the Connection of the Connection of the Connection of the Connection of the Connection of the Connection of the Connection of the Connection of the Connection of the Connection of the Connection of the Connection of the Connection of the Connection of the Connection of the Connection of the Connection of the Connection of the Connection of the Connection of the Connection of the Connection of the Connection of the Connection of the Connection of the Connection of the Connection of the Connection of the Connection of the Connection of the Connection of the Connection of the Connection of the Connection of the Connection of the Connection of the Connection of the Connection of the Connection of the Connection of the Connection of the Connection of the Connection of the Connection of the Connection of the Connection of the Connection of the Connection of the Connection of the Connection of the Connection of the Connection of the Connection of the Connection of the Connection of the Connection of the Connection of the Connection of the Connection of the Connection of the Connection of the Connection of the Connection of the Connection of the Connection of the Connection of the Connection of the Connection of the Connection of the Connection of the Connection of the Connection of the Connection of the Connection of the Connection of t		
0707	UnitedHealth Group Incorporated	71420	94-0734860				Inc.	NV	IA	Sierra Health Services, Inc.	Ownership	100.000	UnitedHealth Group Incorporated		
		00000	88-0200415				Sierra Health Services, Inc.	NV	NI A	UnitedHealthcare, Inc.	Ownership	100.000	UnitedHealth Group Incorporated		
		00000	88-0254322				Sierra Health-Care Options, Inc.	NV	NI A	Sierra Health Services, Inc.	Ownership	100.000	UnitedHealth Group Incorporated		
			88-0385705				Sierra Home Medical Products, Inc.	NV	NI A	Sierra Health Services, Inc	Ownership	100.000	UnitedHealth Group Incorporated		
		00000	88-0264562				Sierra Nevada Administrators, Inc.	NV	NI A	Sierra Health Services, Inc.	Ownership	100.000	UnitedHealth Group Incorporated		1

				PA		A - DE I AI	L OF INSURANC	, C [JOLL	ING COMPANT	9191EIVI				
1	2	3	4	5	6	7	8	9	10	11	12	13	14	15	16
											Type	lf			
											of Control	Control			
											(Ownership,	is		ls an	
						Name of Securities			Relation-		Board,	Owner-		SCA	
						Exchange		Domi-	ship		Management,	ship		Filing	
		NAIC				if Publicly Traded	Names of	ciliary	to		Attorney-in-Fact,	Provide		Re-	
Group		Company	ID	Federal		(U.S. or	Parent, Subsidiaries	Loca-	Reporting	Directly Controlled by	Influence,	Percen-	Ultimate Controlling	quired?	
Code	Group Name	Code	Number	RSSD	CIK	International)	Or Affiliates	tion	Entity	(Name of Entity/Person)	Other)	tage	Entity(ies)/Person(s)	(Y/N)	*
							Sistema de Administración Hospitalaria S.A.C.								
		00000						PER	NI A	Pacífico S.A. Entidad Prestadora de Salud	Ownership	99.870	UnitedHealth Group Incorporated		
		00000	82-1485491				SJ East Campus ASC, LLC	CO	NIA	SCLHS-SCA Holdings, LLC	Ownership	51.000	UnitedHealth Group Incorporated		
		00000	20-1004228				Small Business Insurance Advisors, Inc Sobam — Centro Médico Hospitalar S.A	I X	NIA NIA	USHEALTH Group, Inc	Ownership	98.088	UnitedHealth Group Incorporated UnitedHealth Group Incorporated		
		90000					Sobalii — Certito medico nospitarai S.A.			CMO — Centro Médico de Oftalmologia S/S	Owner strip		Jointed learth Group Incorporated		
		00000					Sobam — Centro Médico Hospitalar S.A.	BRA	NIA	Ltda.	Ownership	1.912	UnitedHealth Group Incorporated		
		00000	98-1453235				Sociedad de Inversiones Santa María SpA	CHL	NI A	Clínica Santa María S.p.A.	Ownership.	99.743	UnitedHealth Group Incorporated		
		00000	98-1453235				Sociedad de Inversiones Santa María SpA	<u>C</u> HL	NI A	Clínica Dávila y Servicios Médicos S.p.A.	Ownership	0.257	UnitedHealth Group Incorporated		
		00000	98-1462570				Sociedad Editorial para la Ciencia Ltda	COL	NI A	Constructora Inmobiliaria Magapoq S.A	Ownership	0.000	UnitedHealth Group Incorporated		
		00000	98-1462570				Sociedad Editorial para la Ciencia Ltda	COL	NI A	Banmédica S.A.	Ownership	76.290	UnitedHealth Group Incorporated		
		00000	46-0729622				Solstice Administration Services, Inc	FL	NI A	Solstice Benefits, Inc.	Ownership	100.000	UnitedHealth Group Incorporated		
		00000	30-0760846				Solstice Administrators of Alabama, Inc	AL	NI A	Solstice Administration Services, Inc	Ownership	100.000	UnitedHealth Group Incorporated		
		00000	35-2657270				Solstice Administrators of Arizona, Inc.	AZ	NIA	Solstice Administration Services, Inc	Ownership	100.000	UnitedHealth Group Incorporated		
		00000	32-0392448				Solstice Administrators of Missouri, Inc.	MO	NI A	Solstice Administration Services, Inc	Ownership	100.000	UnitedHealth Group Incorporated		
		00000	30-0756426				Solstice Administrators of North Carolina,	NC	NIA	Solstice Administration Services, Inc	Ownership	100.000	United the Crew Incompared		
		00000	30-0/30420				Solstice Administrators of South Carolina.	INU	NI A	Soistice Administration Services, Inc	Owner Ship		UnitedHealth Group Incorporated		
		00000	26-4743087				Inc.	SC	NIA	Solstice Administration Services, Inc	Ownership	100.000	UnitedHealth Group Incorporated		
		00000	90-0880348				Solstice Administrators of Texas, Inc.	TX	NIA	Solstice Administration Services, Inc	Ownership	100.000	UnitedHealth Group Incorporated		
		00000	26-4839323				Solstice Administrators. Inc.	CA	NIA	Solstice Administration Services, Inc.	Ownership	100.000	UnitedHealth Group Incorporated		
		00000	20-4815388				Solstice Benefit Services, Inc.	FL	NI A	Specialty Benefits, LLC	Ownership	100.000	UnitedHealth Group Incorporated		
0707	UnitedHealth Group Incorporated	12341	14-1917982				Solstice Benefits, Inc.	FL	IA	Specialty Benefits, LLC	Ownership	100.000	UnitedHealth Group Incorporated		
0707	UnitedHealth Group Incorporated	13971	27-1395245				Solstice Health Insurance Company	NY	IA	Specialty Benefits, LLC	Ownership	100.000	UnitedHealth Group Incorporated		
0707	UnitedHealth Group Incorporated	16610	30-1200533				Solstice Healthplans of Arizona, Inc.	AZ	IA	Solstice Administration Services, Inc	Ownership	100.000	UnitedHealth Group Incorporated		
		00000	35-2709791				Solstice Healthplans of Colorado, Inc	CO	IA	Solstice Administration Services, Inc	Ownership	100.000	UnitedHealth Group Incorporated		
		00000	46-1042329				Solstice Healthplans of New Jersey, Inc.	NJ	NI A	Solstice Benefits, Inc.	Ownership	100.000	UnitedHealth Group Incorporated		
0707	UnitedHealth Group Incorporated	16878	30-1190514				Solstice Healthplans of Ohio, Inc.	OH	IA	Solstice Administration Services, Inc.	Ownership	100.000	UnitedHealth Group Incorporated		
0707	UnitedHealth Group Incorporated	00000 16892	32-0583241 36-4935990				Solstice Healthplans of Tennessee, Inc	TN	NIA	Solstice Administration Services, Inc Solstice Administration Services, Inc.	Ownership	100.000	UnitedHealth Group Incorporated UnitedHealth Group Incorporated		
1010	. Officeunearth droup incorporated	00000	46-3786700				Solstice Healthplans, Inc.	FL	IA	Solstice Benefits, Inc.	Ownership.	100.000	UnitedHealth Group Incorporated		
0707	UnitedHealth Group Incorporated	16790	26-2699505				Solstice of Illinois, Inc.	IL	IA	Solstice Administration Services, Inc.	Ownership	100.000	UnitedHealth Group Incorporated		
	on tourent droup monporated	00000	32-0545152				Solstice of Minnesota, Inc.	MN	NIA	Solstice Administration Services, Inc.	Ownership.	100.000	UnitedHealth Group Incorporated		
		00000	26-1891960				Solstice of New York, Inc.	NY	NI A	Solstice Administration Services, Inc.	Ownership	_100.000	UnitedHealth Group Incorporated		
		00000	41-1593424				Solutran, LLC	DE	NI A	Optum Financial, Inc.	Ownership	100.000	UnitedHealth Group Incorporated		
		00000	20-8433398				Somerset Outpatient Surgery, L.L.C.	NJ	NIA	SCA-Somerset, LLC	Ownership	60.888	UnitedHealth Group Incorporated		
		00000	75-2723958				South Arlington Surgical Providers, LLC	TX	NI A	Surgical Care Affiliates, LLC	Influence	51.000	.UnitedHealth Group Incorporated		
							Southern California Medical Practice		l	Riverside Electronic Healthcare Resources,	L				
		00000	30-0743767				Concepts, LLC	CA	NIA	Inc.	Ownership	100.000	UnitedHealth Group Incorporated		1
		00000	88-0201420 38-2609888				Southwest Medical Associates, Inc.	NV	NIA	Sierra Health Services, Inc.	Ownership	100.000	UnitedHealth Group Incorporated		
		00000	38-2609888				Southwest Michigan Health Network Inc.	MI	NIA	SCA-Mokena, LLC	Ownership	54.299	UnitedHealth Group Incorporated		
		00000	75-2516426				Southwest Surgery Center, LLC	IL FL	NIA	SCA Rockledge JV, LLC	Ownership	54.299	UnitedHealth Group Incorporated UnitedHealth Group Incorporated		
		00000	75-2516426				Space Coast Surgical Center, Ltd.	FL	NIA	Endoscopy Center Affiliates, Inc.	Ownership	0.889	UnitedHealth Group Incorporated		
		00000	57-0953005				Spartanburg Surgery Center, LLC	SC	NIA	SCA-Spartanburg Holdings, LLC	Ownership.	10.700	UnitedHealth Group Incorporated		2
		00000	55-0790742				Specialists in Urology Surgery Center, LLC	FL	NIA	SCA Specialists of Florida, LLC	Ownership	100.000	UnitedHealth Group Incorporated		
		00000	25-1868213				Specialized Pharmaceuticals, Inc.	PA	NIA	QoL Acquisition Holdings Corp.	Ownership.	100.000	UnitedHealth Group Incorporated		
		00000	41-1921983				Specialty Benefits, LLC	DE	NI A	United HealthCare Services, Inc	Ownership	100.000	UnitedHealth Group Incorporated		
		00000	20-1494993				Specialty Billing Solutions, LLC	CO	NI A	Pinnacle III, LLC	Ownership	100.000	UnitedHealth Group Incorporated		
		00000	20-3412545				Specialty Surgical Center, LLC	NJ	NI A	SCA-Sparta, LLC	Ownership	51.000	UnitedHealth Group Incorporated		
		00000	71-0886811				Spectera of New York, IPA, Inc.	NY	NI A	Spectera, Inc.	Ownership	100.000	UnitedHealth Group Incorporated		
		00000	52-1260282				Spectera, Inc.	MD	NI A	Specialty Benefits, LLC	Ownership	100.000	UnitedHealth Group Incorporated		
		00000	05 0007040				Spectrum Health Orthopedic Surgery Center,	MI	NI A	004 0 Health D. 1	0	100 000	Heiden Heiden Connection		
		00000	85-2207319				LLU	MI	NI A	SCA Spectrum Health Partners, LLC	Ownership	100.000	UnitedHealth Group Incorporated		l

				PA		A - DE I AI	L OF INSURANCE	→ □ [JOLL	ING COMPANT	O I O I E IVI				
1	2	3	4	5	6	7	8	9	10	11	12	13	14	15	16
											Type	If			
											of Control	Control			
											(Ownership,	is		ls an	
						Name of Securities			Relation-		Board,	Owner-		SCA	
						Exchange		Domi-	ship		Management,	ship		Filing	
		NAIC				if Publicly Traded	Names of	ciliary	to		Attorney-in-Fact,	Provide		Re-	
Group		Company	ID	Federal		(U.S. or	Parent, Subsidiaries	Loca-	Reporting	Directly Controlled by	Influence.	Percen-	Ultimate Controlling	auired?	
Code	Group Name	Code	Number	RSSD	CIK	International)	Or Affiliates	tion	Entity	(Name of Entity/Person)	Other)	tage	Entity(ies)/Person(s)	(Y/N)	*
		00000	20-4615218				Sports and Spinal Physical Therapy, Inc	DC	NIA	ProHEALTH Medical Management, LLC	Ownership	100.000	UnitedHealth Group Incorporated		
		00000	62-1770924				SRPS, LLC	DE	NI A	Progressive Enterprises Holdings, Inc	Ownership	100.000	UnitedHealth Group Incorporated		
							St. Cloud Outpatient Surgery, Ltd., a								
		00000	75-2201400				Minnesota Limited Partnership	MN	NI A	St. Cloud Surgical Center, LLC	Ownership	17.371	.UnitedHealth Group Incorporated		2
		00000	41-1348916				St. Cloud Surgical Center, LLC	DE	NI A	Surgery Center Holding, LLC	Ownership	100.000	UnitedHealth Group Incorporated		
		00000	61-1748081				St. Louis Cardiovascular Institute, LLC	MO	NI A	SCA-St. Louis Holdings, LLC	Ownership	51.000	UnitedHealth Group Incorporated		
		00000	61-1754451				St. Louis Specialty Surgical Center, LLC	MO	NIA	SCA-St. Louis Holdings, LLC	Ownership	51.000	UnitedHealth Group Incorporated		
		00000	85-2023852				Stonegate JV Partners, LLC	TX	NIA NIA	SCA Stonegate Holdings, LLC	Ownership	39.216 51.000	UnitedHealth Group Incorporated		2
			20-1211544 20-1211544				Stonegate Surgery Center, L.P	TX	NIA	SCA Stonegate Holdings, LLC	Ownership.	12.335	UnitedHealth Group Incorporated UnitedHealth Group Incorporated		
		00000	20-1211044				Stoneyate ourgery benter, L.F.	IA	NI A	SCA Specialty Holdings of Connecticut, LLC	Owner on h	12.000	John teuriearth Group Theorporated		
		00000	47-4990107				Summer Street ASC, LLC	CT	NIA	oon oppositive normings or connecticut, LLC	Ownership.	49.000	UnitedHealth Group Incorporated		2
		00000	06-1082848				SunSurgery, LLC	DE	NIA	Surgical Care Affiliates, LLC	Ownership	100.000	UnitedHealth Group Incorporated		
		00000	82-5164277				Surgery Center at Cherry Creek, LLC	CO	NI A	SCA-Denver Physicians Holdings, LLC	Ownership.	100.000	UnitedHealth Group Incorporated		
		00000	85-4085692				Surgery Center at Cottonwood, LLC	UT	NI A	SCA Cottonwood Holdings, LLC	Ownership	_55.000	UnitedHealth Group Incorporated		
		00000	85-4085559				Surgery Center at Grove Creek, LLC	UT	NI A	SCA Grove Creek Holdings, LLC	Ownership	51.000	UnitedHealth Group Incorporated		
		00000	82-5207693				Surgery Center at Kissing Camels, LLC	CO	NI A	SCA-Kissing Camels Holdings, LLC	Ownership	68.600	UnitedHealth Group Incorporated		.
		00000	85-4070407				Surgery Center at South Ogden, LLC	UT	NI A	SCA South Ogden Holdings, LLC	Ownership	55.000	UnitedHealth Group Incorporated		
		00000	81-3129674				Surgery Center at St. Vincent, LLC	OR	NI A	Providence & SCA On-Campus Holdings, LLC	Ownership	57.700	UnitedHealth Group Incorporated		2
		00000	62-1739361				Surgery Center Holding, LLC	DE	NI A	Surgical Care Affiliates, LLC	Ownership	100.000	UnitedHealth Group Incorporated		
		00000	62-1509341				Surgery Center of Boca Raton, Inc.	FL	NI A	Surgical Health, LLC	Ownership	100.000	UnitedHealth Group Incorporated		-
		00000	63-1214140				Surgery Center of Colorado Springs, LLC	DE	NI A	SC Affiliates, LLC	Ownership	100.000	UnitedHealth Group Incorporated		
		00000 00000	42-1166764 72-1349752				Surgery Center of Des Moines, LLC	DE	NI A NI A	Surgery Center Holding, LLCSC Affiliates, LLC	Ownership	100.000	UnitedHealth Group Incorporated		
		00000	63-1212213			***************************************	Surgery Center of Easton, LLC Surgery Center of Ellicott City, Inc	DE	NIA	SC Affiliates, LLC	Ownership	100.000	UnitedHealth Group Incorporated UnitedHealth Group Incorporated		
		00000	20-1733152				Surgery Center of Enricett City, Inc.	. DE	NIA	SCA-Connecticut Partners, LLC	Owner Strip	51.000	UnitedHealth Group Incorporated		2
		00000	62-1179539				Surgery Center of Lexington, LLC	DE	NIA	SC Affiliates, LLC	Ownership	49.000	UnitedHealth Group Incorporated		2
		00000	62-1179537				Surgery Center of Louisville, LLC	DE	NIA	SC Affiliates, LLC	Ownership	100.000	UnitedHealth Group Incorporated		
		00000	63-1231944				Surgery Center of Maui, LLC	DE	NI A	SC Affiliates, LLC	Ownership	100.000	UnitedHealth Group Incorporated		
		00000	83-2600045				Surgery Center of Mt. Scott, LLC	OR	NI A	Providence & SCA Off-Campus Holdings, LLC	Ownership	51.000	UnitedHealth Group Incorporated		2
		00000	63-1194204				Surgery Center of Muskogee, LLC	DE	NI A	SC Affiliates, LLC	Ownership	100.000	UnitedHealth Group Incorporated		
		00000	11-3701564				Surgery Center of Rockville, L.L.C.	MD	NI A	SCA-Rockville, LLC	Ownership	59.000	UnitedHealth Group Incorporated		.
		00000	63-1212214				Surgery Center of Southern Pines, LLC	DE	NI A	Surgery Center Holding, LLC	Ownership	100.000	. UnitedHealth Group Incorporated		
		00000	82-3448050				Surgery Center of The Woodlands, LLC	TX	NI A	SCA-Woodlands Holdings, LLC	Ownership	54.790	UnitedHealth Group Incorporated		4
		00000					Surgery Center of Wilmington Properties, LLC	NO			l	400.000			
		00000	t				Company Contan of Wilminster 110	NC	NIA	Surgery Center of Wilmington, LLC	Ownership	100.000	UnitedHealth Group Incorporated	l	
		00000	26-1767806				Surgery Center of Wilmington, LLC	NC	NIA NIA	SCA-Wilmington, LLCSCA-Wilson, LLC	Ownership		UnitedHealth Group Incorporated		
		טטטטע	20-1/0/800				Surgery Center of Wilson, LLC Surgery Centers of Des Moines, Ltd., an Iowa	NC	NI A	JOH-III I SOII, LLU	Owner Strip	76.450	UnitedHealth Group Incorporated		
		00000	36-3562598				Limited Partnership	IA	NIA	Surgery Center of Des Moines, LLC	Ownership	68.750	UnitedHealth Group Incorporated		
		00000	68-0282268				Surgery Centers-West Holdings, LLC	DE	NIA	Surgical Care Affiliates, LLC	Ownership	100.000	UnitedHealth Group Incorporated		1
		00000	20-8922307				Surgical Care Affiliates, LLC	DE	NIA	SCAI Holdings, LLC	Ownership	100.000	UnitedHealth Group Incorporated		
		00000	46-2971080				Surgical Care Partners of Melbourne, LLC	DE	NIA	SHC Melbourne, Inc.	Ownership	76.164	UnitedHealth Group Incorporated		
		00000	75-1925497				Surgical Caregivers of Fort Worth, LLC	TX	NI A	Surgical Care Affiliates, LLC	Influence	51.000	UnitedHealth Group Incorporated		
		00000	63-1251243				Surgical Center of Greensboro, LLC	NC	NI A	NSC Greensboro, LLC	Ownership	35.716	UnitedHealth Group Incorporated		2
							Surgical Center of South Jersey, Limited		1		1				
		00000	22-2709324				Partnership	NJ	NIA	SCA-South Jersey, LLC	Ownership	64.598	UnitedHealth Group Incorporated		2
		l					Surgical Center of South Jersey, Limited	1	l		1.				
		00000	22-2709324				Partnership	NJ	NI A	SC Affiliates, LLC	Ownership	5.886	UnitedHealth Group Incorporated		2
		00000	63-1138507				Surgical Center of Tuscaloosa Holdings, LLC	AL	NIA	Surgical Care Affiliates, LLC	Ownership	100.000	UnitedHealth Group Incorporated		·
		00000	65-1321064				Surgical Eye Experts, LLC	MA	NIA	Reliant Medical Group, Inc.	Ownership	100.000	UnitedHealth Group Incorporated		1
		00000	83-3113263 58-1941168				Surgical Health Of Orlando, LLC Surgical Health, LLC	FL DE	NIA NIA	Surgical Health, LLC Surgical Care Affiliates, LLC	Ownership	79.802	UnitedHealth Group Incorporated UnitedHealth Group Incorporated		
			27-0168681				Surgical Hospital Holdings of Oklahoma, LLC .	DE	NIA	SCA Surgery Holdings, LLC	Ownership	100.000	UnitedHealth Group Incorporated		
		טטטעע	1 TU 10000 I				jourgioai nospitai noidings oi ukianoma, LLC .	υE		JOUR OUTGETY HUTUINGS, LLC	Towner 2111h		John teumearth Group Incorporated		

4	2	3	4	5	6	7	0	0	10	11	12	12	14	15	16
'	2	3	4	5	О	/	0	9	10	''		13	14	15	10
											Туре	lf .			
											of Control	Control			
											(Ownership,	is		ls an	
						Name of Securities			Relation-		Board,	Owner-		SCA	
						Exchange		Domi-	ship		Management,	ship		Filing	1
		NAIC				if Publicly Traded	Names of	ciliary	to		Attorney-in-Fact,	Provide		Re-	1
Group		Company	ID	Federal		(U.S. or	Parent, Subsidiaries	Loca-	Reporting	Directly Controlled by	Influence,	Percen-	Ultimate Controlling	quired?	1
Code	Group Name	Code	Number	RSSD	CIK	International)	Or Affiliates	tion	Entity	(Name of Entity/Person)	Other)	tage	Entity(ies)/Person(s)	(Y/N)	*
		00000	84-4983977				Surgical Management Solutions, LLC	DE	NI A	SC Affiliates, LLC	Ownership	100.000	UnitedHealth Group Incorporated		
		00000	64-0629000				Surgicare of Jackson, LLC	DE	NI A	Surgery Center Holding, LLC	Ownership	100.000	UnitedHealth Group Incorporated		
							Surgicare of Jackson, Ltd., a Mississippi								1
		00000	75-2162993				Limited Partnership	MS	NI A	Surgicare of Jackson, LLC	Ownership	40.000	UnitedHealth Group Incorporated		2
		00000	75-2287141				Surgicare of Joliet, Inc.	IL	NI A	Surgery Center Holding, LLC	Ownership	100.000	UnitedHealth Group Incorporated		'
		00000	75-2501191				Surgicare of La Veta, Inc.	CA	NI A	Surgery Centers-West Holdings, LLC	Ownership	100.000	UnitedHealth Group Incorporated		
			75 0507400				Surgicare of La Veta, Ltd., a California								
		00000	75-2507129				Limited Partnership	CA DE	NI A NI A	Beach Surgical Holdings III, LLC	Ownership	30.666	UnitedHealth Group Incorporated		2
			41-1437636				Surgicare of Minneapolis, LLC	UE	NI A	Surgery Center Holding, LLC	Ownership	100.000	UnitedHealth Group Incorporated	-	
		00000	41-1624905				Limited Partnership	MN	NIA	Surgicare of Minneapolis, LLC	Ownership	21.622	UnitedHealth Group Incorporated	1	2
		00000	75-2459713				Surgicare of Mobile, LLC	DE	NIA	Surgery Center Holding, LLC	Ownership	100.000	UnitedHealth Group Incorporated	-	
		00000	75-2459715				Surgicare of Mobile, Ltd.	AL	NIA	Surgicare of Mobile, LLC	Ownership	20.000	UnitedHealth Group Incorporated		2
		00000	75-2448926				Surgicare of Oceanside, Inc.	CA	NIA	Surgery Center Holding, LLC	Ownership	100.000			
		00000	75-2184730				Surgicare of Owensboro, LLC	DE	NIA	Surgery Center Holding, LLC	Ownership.	100.000	UnitedHealth Group Incorporated		
		00000	75-2200171				Surgicare of Salem, LLC	DE	NIA	Surgery Center Holding, LLC	Ownership	100.000	UnitedHealth Group Incorporated	-	
		00000	35-1975122				Surgicare, LLC	IN	NIA	SCA-Surgicare, LLC	Ownership	53.684	UnitedHealth Group Incorporated		1
		00000	95-3329855				Surgicenters of Southern California, Inc.	CA	NI A	Surgery Center Holding, LLC	Ownership	100.000	UnitedHealth Group Incorporated		
		00000	85-0571986				SVHS-SCA Florida JV, LLC	DE	NI A	SCA-Sacred Heart Holdings, LLC	Ownership	51.000	UnitedHealth Group Incorporated		
		00000	46-1536748				Symphonix Health Holdings LLC	DE	NI A	United HealthCare Services, Inc.	Ownership	100.000	UnitedHealth Group Incorporated		
										HealthCare Partners Affiliates Medical	·				1
		00000	93-1172065				Talbert Medical Group, P.C.	CA	NI A	Group	Ownership	100.000	UnitedHealth Group Incorporated		1
		00000	47-4751035				TeamMD Holdings, Inc.	DE	NI A	AmeriChoice Corporation	Ownership	100.000	UnitedHealth Group Incorporated		
		00000	47-4850893				TeamMD lowa, Inc.	DE	NI A	TeamMD Holdings, Inc.	Ownership	100.000	UnitedHealth Group Incorporated		
		00000	35-2584893				TeamMD Physicians of Texas, Inc	TX	NI A	TeamMD Holdings, Inc.	Ownership	100.000	UnitedHealth Group Incorporated		
		00000	42-1446216				TeamMD Physicians, P.C.	IA	NI A	Physician(s) Owned	Influence		UnitedHealth Group Incorporated		1
		00000	82-1019055				TeamUP Insurance Services, Inc.	CA	NI A	HealthMarkets Insurance Agency, Inc	Ownership	100.000	UnitedHealth Group Incorporated		
		00000					Tecnología de Información en Salud S.A.	CHL	NI A	Clínica Santa María S.p.A.	Ownership	50.000	UnitedHealth Group Incorporated		
		00000					Tecnología de Información en Salud S.A Texas Health Craig Ranch Surgery Center, LLC	CHL	NI A	Clínica Dávila y Servicios Médicos S.p.A.	Ownership	50.000	UnitedHealth Group Incorporated		
		00000	38-3897811				lexas Health Graig Hanch Surgery Center, LLC	TX	NI A	Surgical Care Affiliates, LLC	Influence	51.500	UnitedHealth Group Incorporated		1
		00000	30-309/011				Texas Health Flower Mound Orthopedic Surgery	I A	NI A	Surgical care Allitates, LLC	Titi Tuerice		unitednearth Group Incorporated		
		00000	80-0866449				Center. LLC	TX	NIA	Surgical Care Affiliates, LLC	Influence	51.000	UnitedHealth Group Incorporated		1
		00000	00-0000443				Texas Health Orthopedic Surgery Center	۱۸	NI /	Surgical vale Allitiates, LLO	IIII I delice		on tealearth aroup moorporated		
		00000	81-4977249				Alliance, LLC	TX	NI A	Surgical Care Affiliates, LLC	Influence	51.000	UnitedHealth Group Incorporated		1
		00000	82-2296081				Texas Health Surgery Center Alliance, LLC	TX	NIA	Surgical Care Affiliates, LLC	Influence	73.583	UnitedHealth Group Incorporated		
		00000	82-1307876				Texas Health Surgery Center Bedford, LLC	TX	NIA	Surgical Care Affiliates, LLC	Influence	51.406	UnitedHealth Group Incorporated		
							Texas Health Surgery Center Chisholm Trail,			<u> </u>					
		00000	85-1225852				LLC	TX	NI A	Surgical Care Affiliates, LLC	Influence	56.000	UnitedHealth Group Incorporated		
		00000	83-1085415				Texas Health Surgery Center Irving, LLC	TX	NI A	Surgical Care Affiliates, LLC	Influence	51.000	UnitedHealth Group Incorporated	.	'
							Texas Health Surgery Center Las Colinas, LLC								1
		00000	83-0781259					TX		Surgical Care Affiliates, LLC	Influence	100.000	UnitedHealth Group Incorporated	.	
							Texas Health Surgery Center Preston Plaza,							1	1
		00000	20-3991622				LLC	TX	NI A	Surgical Care Affiliates, LLC	Influence	55 . 199	UnitedHealth Group Incorporated	-	'
		00000	47-4425996				Texas Health Surgery Center Rockwall, LLC	TX	NI A	Surgical Care Affiliates, LLC	Influence	51.000	UnitedHealth Group Incorporated		
		00000	04 0044400				Texas Health Surgery Center Southwest Fort	TV	ALL A	Owner of Own Attilist	l-tl	00 110	Heidard Include Const.	1	1
		00000	84-3814490				Worth, LLC	TX	NI A	Surgical Care Affiliates, LLC	Influence	22.449	UnitedHealth Group Incorporated	-	
		00000	83-1464243				Texas Health Surgery Center Waxahachie, LLC . Texas Health Surgery Center Willow Park, LLC	TX	NI A	Surgical Care Affiliates, LLC	Influence	57.000	UnitedHealth Group Incorporated	-	
		00000	84-1953918				rexas nearth surgery center willow mark, LLC	TX	NIA	Surgical Care Affiliates, LLC	Influence	51.000	UnitedHealth Group Incorporated	1	1
		00000	52-1468699				The Advisory Board Company	DE	NIA	OptumInsight, Inc.	Ownership	100.000	UnitedHealth Group Incorporated	-	1
.0707	UnitedHealth Group Incorporated	61832	52-0676509				The Chesapeake Life Insurance Company	OK	IA	HealthMarkets Group, Inc.	Ownership	100.000			
ان انو	on tourcartiful out out into i por a teu		91-0214500				The Everett Clinic, PLLC	WA	NIA	Everett Physicians, Inc. P.S.	Ownership		UnitedHealth Group Incorporated	-	1

				PA	KI 1	A - DE I AI	L OF INSURANCE	, C [JOLL	ING COMPANT	3131EW				
1	2	3	4	5	6	7	8	9	10	11	12	13	14	15	16
											Type	If			
											of Control	Control			
											(Ownership,	is		ls an	
						Name of Securities			Relation-		Board,	Owner-		SCA	
						Exchange		Domi-	ship		Management,	ship		Filing	
		NAIC					Names of								
0		NAIC	ID	F-d		if Publicly Traded	Names of	ciliary	to	Discorder Construit of the	Attorney-in-Fact,	Provide	1 IIIi 1 - 0 1	Re-	
Group	O N	Company		Federal RSSD	Oll	(U.S. or	Parent, Subsidiaries Or Affiliates	Loca-	Reporting	Directly Controlled by	Influence,	Percen-	Ultimate Controlling	quired?	*
Code	Group Name	Code	Number	RSSD	CIK	International)		tion	Entity	(Name of Entity/Person)	Other)	tage	Entity(ies)/Person(s)	(Y/N)	
		00000	20-5562797				The Eye Surgery Center of the Carolinas, L.P.	NC	ALLA	O	0	00 000	Haidadha lab Oann Iarra an dad		
		00000					The Lewis Crew Line		NI A NI A	Surgery Center of Southern Pines, LLC Optum Public Sector Solutions, Inc.	Ownership	20.000	UnitedHealth Group Incorporated		2
		00000	56-1970224				The Lewin Group, Inc The Outpatient Surgery Center of Hilton Head,	NC	NI A	optum rubiic sector solutions, inc	Ownership	100.000	UnitedHealth Group Incorporated		
		00000	61-1409045				LLC	SC	NIA	SCA-Hilton Head, LLC	Ownership	20.000	UnitedHealth Group Incorporated		2
		00000	83-1192367				The Polyclinic MSO, LLC	DE	NIA	Collaborative Care Holdings, LLC	Ownership	80.100	UnitedHealth Group Incorporated		
		00000	91-0369070				The Polyclinic, PLLC	WA	NIA	Polyclinic Holdings, P.C.	Ownership	100.000	UnitedHealth Group Incorporated		1
		00000	72-1349755				The Surgery Center of Easton, L.P.	TN	NIA	Surgery Center of Easton, LLC	Ownership	42.000	UnitedHealth Group Incorporated		2
		00000	06-1552689				The Surgical Center of Connecticut, LLC	CT	NIA	SCA-Main Street, LLC	Ownership	20.936	UnitedHealth Group Incorporated		2
							The Surgical Center of the Treasure Coast,			,					
 		00000	37-1446353				L.L.C	FL	NIA	SCA-St. Lucie, LLC	Ownership	51.000	UnitedHealth Group Incorporated		<u> </u>
		00000	26-1579919				Thomas Johnson Surgery Center, LLC	MD	NIA	SCA-Frederick, LLC	Ownership	60.000	UnitedHealth Group Incorporated		
		00000	25-1825549				Three Rivers Holdings, Inc.	DE	NI A	AmeriChoice Corporation	Ownership	100.000	UnitedHealth Group Incorporated		ļ
		00000	63-1194203				Three Rivers Surgical Care, L.P.	TN	NI A	Surgery Center of Muskogee, LLC	Ownership	14.904	UnitedHealth Group Incorporated		
		00000	63-1194203				Three Rivers Surgical Care, L.P.	TN	NI A	Muskogee Surgical Investors, LLC	Ownership		UnitedHealth Group Incorporated		
		00000	59-3143128				Tmesys, LLC	FL	NI A	PMSI Holdings, LLC	Ownership	100.000	UnitedHealth Group Incorporated		
										Esho — Empresa de Serviços Hospitalares					
		00000	98-1287904				Topimagem Diagnóstico por Imagem Ltda	BRA	NI A	S.A	Ownership	99.000	UnitedHealth Group Incorporated		
		00000	83-1528858				Trails Edge Surgery Center, LLC	FL	NI A	SCA-Bonita Springs, LLC	Ownership	51.000	.UnitedHealth Group Incorporated		
		00000	46-5482620				Trauma Surgery Affiliates, LLC	TX	NI A	National Surgery Centers, LLC	Ownership	49.000	_UnitedHealth Group Incorporated		2
		00000	52-1431155				Travel Express Incorporated	MD	NI A	FrontierMEDEX, Inc.	Ownership	100.000	UnitedHealth Group Incorporated		
			40.0040470					D=		Treasure Valley Hospital Limited		400 000	l		
		00000	46-2613170				Treasure Valley Emerald Properties, LLC	DE	NI A	Partnership	Ownership	100.000	UnitedHealth Group Incorporated		2
		00000	00 0000100				Treasure Valley Hospital Limited Partnership	10	ALLA	0	0	00 405	Haidadha lab Oanna Iarra an dad		
		00000					Trio Motion, LLC	I D	NI A NI A	Surgical Health, LLC	Ownership	38.495	UnitedHealth Group Incorporated UnitedHealth Group Incorporated		2
		00000	30-0226127				Triple Aim Partners Holdings, Inc.	DE	NIA	Optum Inc.	Ownership	100.000	UnitedHealth Group Incorporated		
		00000	84-3719654				Triple Aim Partners, LLC	DE	NIA	Triple Aim Partners Holdings, Inc.	Ownership	100.000	UnitedHealth Group Incorporated		
0707	UnitedHealth Group Incorporated	15737	47-3788473				Tufts Health Freedom Insurance Company	NH	IA	Tufts Health Freedom Plans, Inc.	Ownership	100.000	UnitedHealth Group Incorporated		
10102	on tealearth aroup meorporated	00000	30-0858646				Tufts Health Freedom Plans, Inc.	DE	NIA	United HealthCare Services, Inc.	Ownership	100.000	UnitedHealth Group Incorporated		
							Tarto roa (iii ri o caciii ri ano, iii c			Surgical Center of Tuscaloosa Holdings, LLC)		on toursal aloup moorpolatou		
		00000	63-0974161				Tuscaloosa Surgical Center, L.P.	AL	NIA	ourgroun content or recountscan go, 220	Ownership	30.000	UnitedHealth Group Incorporated		2
		00000	94-3077084				U.S. Behavioral Health Plan, California	CA	IA	United Behavioral Health	Ownership	100.000	UnitedHealth Group Incorporated		
										UnitedHealth Group International Finance					
		00000	98-1388279				UHC Finance (Ireland) Unlimited Company	IRL	NI A	(Ireland) Unlimited Company	Ownership	100.000	UnitedHealth Group Incorporated		
		00000	41-1913059	.			UHC International Services, Inc.	DE	NI A	UnitedHealth Group Incorporated	Ownership	100.000	UnitedHealth Group Incorporated		ļ
		00000	95-2931460				UHC of California	CA	IA	United HealthCare Services, Inc	Ownership	100.000	. UnitedHealth Group Incorporated		
										UnitedHealthcare Global Medical (UK)	1.				
		00000	98-1103713				UHCG — FZE	ARE	NI A	Limited	Ownership	100.000	UnitedHealth Group Incorporated		
		00000	98-1372063				UHCG Holdings (Ireland) Limited	IRL	NI A	United HealthCare Services, Inc.	Ownership	100.000	UnitedHealth Group Incorporated		
		00000	98-1372064				UHCG Services (Ireland) Limited	IRL	NI A	UHCG Holdings (Ireland) Limited	Ownership	100.000	UnitedHealth Group Incorporated		
		00000	00 1100100				IIIO Danii I Dankini na 200 O A	DDA	AULA	Polar II Fundo de Investimento em	0	100.000	Haidadha lab Oann Iann and I		
		00000	98-1122490				UHG Brasil Participações S.A.	BRA	NI A	Participações Multiestrategia	Ownership	100.000	UnitedHealth Group Incorporated		
		00000	98-0559902 98-1249178				UHG Holdings UK IV Limited	GBR GBR	NI A NI A	Bordeaux UK Holdings I LimitedUHG Holdings UK IV Limited	Ownership	100.000	UnitedHealth Group Incorporated		
		00000	30-12491/8				UHG Holdings UK V Limited	H	IN1 A	UnitedHealthcare International III S.á r.I.	Ownership	100.000	UnitedHealth Group Incorporated		
		00000	98-1390073				UHG Holdings UK VI Limited	GBR	NI A	om teuneartheare international III 5.2 F.I.	Ownership	99.999	UnitedHealth Group Incorporated		
		00000	98-1390073				UHG Holdings UK VI Limited	GBR	NIA	CentrifyHealth, LLC	Owner Strip	99.999	UnitedHealth Group Incorporated		
		00000	41-1921008				UHIC Holdings, Inc.	DE	NIA	United HealthCare Services, Inc.	Ownership	100.000	UnitedHealth Group Incorporated		
		00000	75-2922396				UICI Funding Corp. 2	DE	NIA	HealthMarkets, LLC	Ownership	100.000	UnitedHealth Group Incorporated		
		00000	39-1995276				UMR, Inc.	DE	NIA	United HealthCare Services, Inc.	Ownership	100.000	UnitedHealth Group Incorporated		
		00000	98-1444648				Unidad Médica Diagnóstico S.A.	COL	NIA	Colmedica Medicina Prepagada S.A.	Ownership	92.380	UnitedHealth Group Incorporated		
		00000	98-1444648				Unidad Médica Diagnóstico S.A.	COL	NI A	Banmédica Internacional SpA	Ownership	7.620	UnitedHealth Group Incorporated		
0707	UnitedHealth Group Incorporated		52-1996029				Unimerica Insurance Company	WI	IA	OptumHealth Holdings, LLC	Ownership		UnitedHealth Group Incorporated		

				PA	KI 1	A - DE I AI	L OF INSURANC		JOLL	ING COMPANT	9191EIVI				
1	2	3	4	5	6	7	8	9	10	11	12	13	14	15	16
											Type	If			
											of Control	Control			
											(Ownership,	is		ls an	
						Name of Securities			Relation-		Board,	Owner-		SCA	
						Exchange		Domi-	ship		Management,	ship		Filing	
		NAIC				if Publicly Traded	Names of	ciliary	to		Attorney-in-Fact,	Provide		Re-	
Group		Company	ID	Federal		(U.Ś. or	Parent, Subsidiaries	Loca-	Reporting	Directly Controlled by	Influence,	Percen-	Ultimate Controlling	quired?	
Code	Group Name	Code	Number	RSSD	CIK	International)	Or Affiliates	tion	Entity	(Name of Entity/Person)	Other)	tage	Entity(ies)/Person(s)	(Y/N)	*
							Unimerica Life Insurance Company of New York								
0707	UnitedHealth Group Incorporated	11596	01-0637149					NY		UnitedHealthcare Insurance Company	Ownership	100.000	UnitedHealth Group Incorporated		
		00000	20-5917714				Unison Health Plan of Delaware, Inc.	DE	IA	Three Rivers Holdings, Inc.	Ownership	100.000	UnitedHealth Group Incorporated		
		00000	94-2649097				United Behavioral HealthUnited Behavioral Health of New York, I.P.A.,	CA	NI A	OptumHealth Holdings, LLC	Ownership	100.000	UnitedHealth Group Incorporated		
		00000	41-1868911				Inc.	NY	NIA	United Behavioral Health	Ownership	100.000	UnitedHealth Group Incorporated		
		00000	75-2583080				United Group Reinsurance, Inc.	TCA	NIA	HealthMarkets, LLC	Ownership	100.000	UnitedHealth Group Incorporated		
		00000	41-1289245	3410132			United HealthCare Services, Inc.	MN	UDP	UnitedHealth Group Incorporated	Ownership.	100.000	UnitedHealth Group Incorporated		
		00000	75–2601147				United Management Services, Inc.	NY	NIA	HealthMarkets. LLC	Ownership	100.000	UnitedHealth Group Incorporated		
							United Resource Networks IPA of New York,				,				
		00000	30-0318238	.			Inc.	NY	NI A	OptumHealth Care Solutions, LLC	Ownership	100.000	UnitedHealth Group Incorporated		
		00000	01-0538317				UnitedHealth Advisors, LLC	ME	NI A	United HealthCare Services, Inc.	Ownership	100.000	UnitedHealth Group Incorporated		
		00000	41-1321939	4665014	0000731766	New York Stock Exchange	UnitedHealth Group Incorporated	DE	UIP	Self	Ownership	100.000	UnitedHealth Group Incorporated	[
		l		1	1		UnitedHealth Group International Finance		l	l <u>-</u>	I				
		00000	98-1422474				(Ireland) Unlimited Company	IRL	NI A	UnitedHealthcare Europe S.á r.l.	Ownership	100.000	UnitedHealth Group Incorporated		
		00000	04 0400000				UnitedHealth Group International Finance LLC	DE	NII A	UND Unitions UK IV I inited	0	100,000	Heidelle Ide Occur Incompany		
		00000	84-3188598 46-3311984				UnitedHealth Group Ventures, LLC	DE	NIA NIA	UHG Holdings UK IV Limited UnitedHealth Group Incorporated	Ownership	100.000	UnitedHealth Group Incorporated UnitedHealth Group Incorporated		
		00000	41-1917398				UnitedHealth International, Inc.	DE	NIA	UnitedHealth Group Incorporated	Ownership	100.000	UnitedHealth Group Incorporated		
		00000	41-1317030				UnitedHealth Military & Veterans Services,	UL		on tealearth droup monporated	owner strip		on tealearth droup monporated		
		00000	26-2574977				LLC	DE	NIA	United HealthCare Services, Inc.	Ownership	100.000	UnitedHealth Group Incorporated		
0707	UnitedHealth Group Incorporated	95174	33-0115163				UnitedHealthcare Benefits of Texas, Inc.	TX	IA	United HealthCare Services, Inc.	Ownership	100.000	UnitedHealth Group Incorporated		
							UnitedHealthcare Benefits Plan of California								
		00000	47-3221444					CA	IA	United HealthCare Services, Inc	Ownership	100.000	UnitedHealth Group Incorporated		
							UnitedHealthcare Community Plan of								
		00000	46-4348775				California, Inc.	CA	IA	United HealthCare Services, Inc.	Ownership	100.000	UnitedHealth Group Incorporated		
		40.400					UnitedHealthcare Community Plan of Georgia,					400.000			
0707	UnitedHealth Group Incorporated	13168	26-2688274				Inc.	GA	IA	AmeriChoice Corporation	Ownership	100.000	UnitedHealth Group Incorporated		
0707	UnitedHealth Group Incorporated	12323	56-2451429				UnitedHealthcare Community Plan of Ohio, Inc.	OH	14	Three Rivers Holdings, Inc.	Ownership	100.000	UnitedHealth Group Incorporated		
10101	on tealearth aroup incorporated	12020	50-245 1425				UnitedHealthcare Community Plan of Texas,			Till ee mivers nordings, mc.	Owner Sirry		Jointed learth droup moorporated		
0707	UnitedHealth Group Incorporated	11141	91-2008361				L.L.C.	TX	IA	Ovations, Inc.	Ownership	100.000	UnitedHealth Group Incorporated		
	UnitedHealth Group Incorporated	95467	38-3204052				UnitedHealthcare Community Plan, Inc.	MI	IA	AmeriChoice Corporation	Ownership.	100.000	UnitedHealth Group Incorporated		
							UnitedHealthcare Consulting & Assistance			·					
		00000	98-1200034				Service (Beijing) Co., Ltd.	CHN	NI A	UnitedHealthcare International I B.V	Ownership	100.000	UnitedHealth Group Incorporated		
		00000	98-1199879	-			UnitedHealthcare Europe S.á r.I.	LUX	NI A	Bordeaux UK Holdings II Limited	Ownership	100.000	UnitedHealth Group Incorporated		
		00000	98-1104429				UnitedHealthcare Global Canada Limited	CAN	NI A	UnitedHealthcare International I B.V	Ownership	100.000	UnitedHealth Group Incorporated		
		00000	00 1000001	1	1		UnitedHealthcare Global Medical (UK) Limited	GBR	NIA	United Healtheans International J.D.V	O-manahi -	100,000	United to the Cross Incorporated		
0707	UnitedHealth Group Incorporated	90000 79413	98-1029201 36-2739571				UnitedHealtheare Incurence Company	CT	NIA	UnitedHealthcare International I B.V.	Ownership	100.000	UnitedHealth Group Incorporated UnitedHealth Group Incorporated		
וטוע	on teunearth Group incorporated	3410		1			UnitedHealthcare Insurance Company UnitedHealthcare Insurance Company of America		IA	UHIC Holdings, Inc.	owner sitty				
0707	UnitedHealth Group Incorporated	84549	38-2044243		1		on toursar moure mourance company of America	IL	IA	Symphonix Health Holdings LLC	Ownership	100.000	UnitedHealth Group Incorporated		
	The state of the state of the state of the state of the state of the state of the state of the state of the state of the state of the state of the state of the state of the state of the state of the state of the state of the state of the state of the state of the state of the state of the state of the state of the state of the state of the state of the state of the state of the state of the state of the state of the state of the state of the state of the state of the state of the state of the state of the state of the state of the state of the state of the state of the state of the state of the state of the state of the state of the state of the state of the state of the state of the state of the state of the state of the state of the state of the state of the state of the state of the state of the state of the state of the state of the state of the state of the state of the state of the state of the state of the state of the state of the state of the state of the state of the state of the state of the state of the state of the state of the state of the state of the state of the state of the state of the state of the state of the state of the state of the state of the state of the state of the state of the state of the state of the state of the state of the state of the state of the state of the state of the state of the state of the state of the state of the state of the state of the state of the state of the state of the state of the state of the state of the state of the state of the state of the state of the state of the state of the state of the state of the state of the state of the state of the state of the state of the state of the state of the state of the state of the state of the state of the state of the state of the state of the state of the state of the state of the state of the state of the state of the state of the state of the state of the state of the state of the state of the state of the state of the state of the state of the state of the state of the state of the state of the state of the s						UnitedHealthcare Insurance Company of								
0707	UnitedHealth Group Incorporated	60318	36-3800349	.			Illinois	IL	IA	UnitedHealthcare Insurance Company	Ownership	100.000	UnitedHealth Group Incorporated		
							UnitedHealthcare Insurance Company of New			. ,	· ·				
0707	UnitedHealth Group Incorporated	60093	11-3283886	-			York	NY	IA	UnitedHealthcare Insurance Company	Ownership	100.000	UnitedHealth Group Incorporated		
				1	1		UnitedHealthcare Insurance Company of the	l	1		I				
0707	UnitedHealth Group Incorporated	12231	20-1902768				River Valley	IL	I A	UnitedHealthcare, Inc.	. Ownership	100.000	UnitedHealth Group Incorporated		
		00000	00 4070005		1		UnitedHealthcare Insurance Designated	IP:	NI A	III00 IIsldians (Insland) III II	0	400.000	Heidard Include Const.		
		00000	98-1372065	-			Activity Company	IRL AZ	NIA	UHCG Holdings (Ireland) Limited Ovations. Inc.	Ownership	100.000	UnitedHealth Group Incorporated		
		00000					UnitedHealthcare Integrated Services, Inc UnitedHealthcare International Asia, LLC	AZ DE	NIA	UnitedHealth Group Incorporated	Ownership	100.000	UnitedHealth Group Incorporated _UnitedHealth Group Incorporated		
		00000	98-1100512	-			UnitedHealthcare International I B.V.	NLD	NIA	FrontierMEDEX US, Inc.	Ownership	100.000	UnitedHealth Group Incorporated		
		00000	98-1079459				UnitedHealthcare International II S.á r.l	LUX	NIA	Bordeaux UK Holdings Limited	Ownership	100.000	UnitedHealth Group Incorporated		
			100 1010700				joni comiour chours incomiacional il o.a l.l	1	4	DOLGOGGA ON HOTGINGO I EIMITOU	1 0 or or rp				

				PA	KI 1/	4 - DE I AI	L OF INSURANC	ᅡᅡᅡ	JOLD	ING COMPANT	SISIEM				
1	2	3	4	5	6	7	8	9	10	11	12	13	14	15	16
		_									Type	If			'
											of Control	Control			'
											(Ownership,	is		ls an	'
						Name of Securities			Relation-		Board,	Owner-		SCA	'
						Exchange		Domi-	ship		Management,	ship		Filing	'
		NAIC				if Publicly Traded	Names of	ciliary	to		Attorney-in-Fact,	Provide		Re-	'
Group		Company	ID	Federal		(U.S. or	Parent. Subsidiaries	Loca-	Reporting	Directly Controlled by	Influence.	Percen-	Ultimate Controlling	quired?	'
Code	Group Name	Code	Number	RSSD	CIK	International)	Or Affiliates	tion	Entity	(Name of Entity/Person)	Other)	tage	Entity(ies)/Person(s)	(Y/N)	*
0000	Croup Humo	00000	98-1340853	TROOP	Unit	intornationary	UnitedHealthcare International III B.V.	NLD	NIA	UnitedHealthcare Europe S.á r.l.	Ownership	100.000	UnitedHealth Group Incorporated	(1/11)	+
		0000Q	98-1077436				UnitedHealthcare International III S.á r.l	LUX	NIA	Optum Services (Ireland) Limited	Ownership	100.000	UnitedHealth Group Incorporated		
										UnitedHealthcare International VIII S.à					
		00000	98-1080926				UnitedHealthcare International IV S.á r.l	LUX	NI A	r.l	Ownership	100.000	UnitedHealth Group Incorporated		
		00000	98-1372060				UnitedHealthcare International VII S.à r.l	LUX	NIA	UHC Finance (Ireland) Unlimited Company	Ownership	100.000	UnitedHealth Group Incorporated		
							UnitedHealthcare International VIII S.à r.I.								'
		00000	98-1372062					LUX	NI A	UnitedHealthcare International X S.à r.l.	Ownership	100.000	UnitedHealth Group Incorporated		. '
		00000	98-1443728				Haidadha Idaana ladana dia ah VON ah	LIIV	NIA	UnitedHealthcare International III S.á r.I	0	100,000	Haidadha lab Oann Iarra an dad		'
0707	United Health Group Incorporated	97179	98-1443728 86-0207231				UnitedHealthcare International X S.à r.l UnitedHealthcare Life Insurance Company	LUX	NIA	Golden Rule Financial Corporation	Ownership	100.000	UnitedHealth Group Incorporated UnitedHealth Group Incorporated		
	UnitedHealth Group Incorporated UnitedHealth Group Incorporated	95784	63-0899562				UnitedHealthcare Life Insurance Company UnitedHealthcare of Alabama, Inc	WI	ΙΑ ΙΔ	UnitedHealthcare. Inc.	Ownership	100.000	UnitedHealth Group Incorporated UnitedHealth Group Incorporated		4
	UnitedHealth Group Incorporated	96016	86-0507074				UnitedHealthcare of Arizona, Inc.	AZ	IA	UnitedHealthcare, Inc.	Ownership.	100.000	UnitedHealth Group Incorporated		
	UnitedHealth Group Incorporated	95446	63-1036819				UnitedHealthcare of Arkansas, Inc.	AR	IA	UnitedHealthcare, Inc.	Ownership	100.000	UnitedHealth Group Incorporated		
	UnitedHealth Group Incorporated	95090	84-1004639				UnitedHealthcare of Colorado, Inc.	CO	IA	UnitedHealthcare, Inc.	Ownership	100.000	UnitedHealth Group Incorporated		
	UnitedHealth Group Incorporated	95264	59-1293865				UnitedHealthcare of Florida, Inc.	FL	IA	UnitedHealthcare, Inc.	Ownership	100.000	UnitedHealth Group Incorporated		
0707	UnitedHealth Group Incorporated	95850	58-1653544				UnitedHealthcare of Georgia, Inc.	GA	IA	UnitedHealthcare, Inc.	Ownership	100.000	UnitedHealth Group Incorporated		
	UnitedHealth Group Incorporated	95776	36-3280214				UnitedHealthcare of Illinois, Inc.	IL	IA	UnitedHealthcare, Inc.	Ownership	100.000	UnitedHealth Group Incorporated		!
	UnitedHealth Group Incorporated	96644	62-1240316				UnitedHealthcare of Kentucky, Ltd	KY	IA	UnitedHealthcare, Inc.	Ownership	5.828	UnitedHealth Group Incorporated		
	UnitedHealth Group Incorporated	96644	62-1240316				UnitedHealthcare of Kentucky, Ltd	KY	IA	United HealthCare Services, Inc	Ownership	94.172	UnitedHealth Group Incorporated		. !
	UnitedHealth Group Incorporated	95833	72-1074008				UnitedHealthcare of Louisiana, Inc.	LA	IA	UnitedHealthcare, Inc.	Ownership	100.000	UnitedHealth Group Incorporated		- [!]
	UnitedHealth Group Incorporated	95716	63-1036817				UnitedHealthcare of Mississippi, Inc.	MS	IA	UnitedHealthcare, Inc.	Ownership	100.000	UnitedHealth Group Incorporated		-
	UnitedHealth Group Incorporated	95149	05-0413469				UnitedHealthcare of New England, Inc.	RI	RE	United HealthCare Services, Inc.	Ownership	100.000	UnitedHealth Group Incorporated		
	UnitedHealth Group Incorporated UnitedHealth Group Incorporated	95085	. 26-2697886 . 06-1172891				UnitedHealthcare of New Mexico, Inc UnitedHealthcare of New York, Inc	NY	I A	UnitedHealthcare Insurance Company AmeriChoice Corporation	Ownership	100.000	UnitedHealth Group Incorporated UnitedHealth Group Incorporated		
	UnitedHealth Group Incorporated	95103	56-1461010				UnitedHealthcare of North Carolina, Inc.	NC	ΙΔ	UnitedHealthcare, Inc.	Ownership	100.000	UnitedHealth Group Incorporated		
	UnitedHealth Group Incorporated	95186	31-1142815				UnitedHealthcare of Ohio. Inc.	OH	IA	United HealthCare Services, Inc.	Ownership	100.000	UnitedHealth Group Incorporated		
	UnitedHealth Group Incorporated	96903	33-0115166				UnitedHealthcare of Oklahoma, Inc.	0K	IA	United HealthCare Services, Inc.	Ownership	100.000	UnitedHealth Group Incorporated		
	UnitedHealth Group Incorporated	95893	93-0938819				UnitedHealthcare of Oregon, Inc.	0R	IA	United HealthCare Services, Inc.	Ownership	100.000	UnitedHealth Group Incorporated		
0707	UnitedHealth Group Incorporated	95220	25-1756858				UnitedHealthcare of Pennsylvania, Inc	PA	IA	Three Rivers Holdings, Inc.	Ownership	100.000	UnitedHealth Group Incorporated		
	UnitedHealth Group Incorporated	16740	35-2674992				UnitedHealthcare of South Carolina, Inc	SC	IA	UnitedHealthcare, Inc.	Ownership	100.000	UnitedHealth Group Incorporated		
	UnitedHealth Group Incorporated	95765	95-3939697				UnitedHealthcare of Texas, Inc	TX	IA	UnitedHealthcare, Inc.	Ownership	100.000	. UnitedHealth Group Incorporated		
	UnitedHealth Group Incorporated	95025	52-1130183				UnitedHealthcare of the Mid-Atlantic, Inc.	MD	IA	UnitedHealthcare, Inc.	Ownership	100.000	UnitedHealth Group Incorporated		. '
	UnitedHealth Group Incorporated	95591	47-0676824				UnitedHealthcare of the Midlands, Inc.	NE	IA	UnitedHealthcare, Inc.	Ownership	100.000	UnitedHealth Group Incorporated		
	UnitedHealth Group Incorporated UnitedHealth Group Incorporated	96385 95501	43-1361841 41-1488563				UnitedHealthcare of the Midwest, Inc	MO	IAIA	UnitedHealthcare, Inc UnitedHealthcare, Inc.	Ownership	100.000	UnitedHealth Group Incorporated UnitedHealth Group Incorporated		·
	UnitedHealth Group Incorporated	48038	91-1312551				UnitedHealthcare of Washington, Inc.	WA	IA	United HealthCare Services, Inc.	Ownership	100.000	UnitedHealth Group Incorporated UnitedHealth Group Incorporated		
1	UnitedHealth Group Incorporated	95710	39-1555888				UnitedHealthcare of Wisconsin, Inc.	WI	IA	United Healthcare, Inc.	Ownership.	100.000	UnitedHealth Group Incorporated		
			1000000				UnitedHealthcare Plan of the River Valley.	"		otoa.oa.tiioaro, iiio.	5		S		
0707	UnitedHealth Group Incorporated	95378	36-3379945				Inc.	IL	IA	UnitedHealthcare, Inc.	Ownership	100.000	UnitedHealth Group Incorporated		
		00000	47-0854646				UnitedHealthcare Service LLC	DE	NI A	UnitedHealthcare Insurance Company	Ownership	100.000	UnitedHealth Group Incorporated		
		00000	01-0518346				UnitedHealthcare Specialty Benefits, LLC	ME	NI A	Specialty Benefits, LLC	Ownership	100.000	UnitedHealth Group Incorporated		
		00000	41-1922511				UnitedHealthcare, Inc.	DE	NI A	United HealthCare Services, Inc	Ownership	100.000	UnitedHealth Group Incorporated		!
		00000	27-0815205				Unity Health Network, LLC	DE	NIA	Collaborative Care Holdings, LLC	Ownership	80.100	UnitedHealth Group Incorporated		
		00000	26-4219191				UpFront Insurance Agency, LLC	MN	NI A	Optum Labs, LLC	Ownership	100.000	UnitedHealth Group Incorporated	ļ	- !
		00000	83-4657754				Upland Holdings, LLC	CA	NI A	NSC Upland, LLC	Ownership	58.991	UnitedHealth Group Incorporated		
		00000	33-0812827 26-0382877				Upland Outpatient Surgical Center, L.P.	CA DE	NI A NI A	Upland Holdings, LLC	Ownership	51.000	UnitedHealth Group Incorporated		
		00000	26-3667220				Urgent Care Holdings, Inc.	DE	NIA NIA	Optum Clinics Intermediate Holdings, Inc Urgent Care Holdings, Inc	Ownership	100.000	UnitedHealth Group Incorporated UnitedHealth Group Incorporated		
		00000	75-2613230				Urology Associates of North Texas, P.L.L.C.	TX	NIA	USMD Affiliated Services	Ownership	100.000	UnitedHealth Group Incorporated UnitedHealth Group Incorporated		1
		00000	20-3887008				USHEALTH Academy, Inc.	TX	NIA	USHEALTH Group, Inc.	Ownership	100.000	UnitedHealth Group Incorporated		
		00000	26-4163593				USHEALTH Administrators, LLC	DE	NIA	USHEALTH Group, Inc.	Ownership	100.000	UnitedHealth Group Incorporated		
		0000Q	26-3887598				USHEALTH Advisors, LLC	TX	NIA	USHEALTH Career Agency, Inc.	Ownership	100.000	UnitedHealth Group Incorporated		
		00000	75-2192748				USHEALTH Career Agency, Inc.	DE	NIA	USHEALTH Group, Inc.	Ownership	100.000	UnitedHealth Group Incorporated		
		00000	75-2225185				USHEALTH Funding, Inc.	DE	NI A	USHEALTH Group, Inc.	Ownership	100.000	UnitedHealth Group Incorporated	l	.1'

						A - DL I AI	L OF INSURAN		IOLL	TING COMPAINT	SISIEIVI				
1	2	3	4	5	6	7	8	9	10	11	12	13	14	15	16
											Type	If			
											of Control	Control			
											(Ownership,	is		ls an	
						Name of Securities			Relation-		Board,			SCA	
								D:				Owner-			
						Exchange		Domi-	ship		Management,	ship		Filing	
		NAIC				if Publicly Traded	Names of	ciliary	to		Attorney-in-Fact,	Provide		Re-	
Group		Company	ID	Federal		(U.S. or	Parent, Subsidiaries	Loca-	Reporting	Directly Controlled by	Influence,	Percen-	Ultimate Controlling	quired?	
Code	Group Name	Code	Number	RSSD	CIK	International)	Or Affiliates	tion	Entity	(Name of Entity/Person)	Other)	tage	Entity(ies)/Person(s)	(Y/N)	*
		00000	73-1165000				USHEALTH Group, Inc.	DE	NI A	Golden Rule Financial Corporation	Ownership	100.000	UnitedHealth Group Incorporated		
		00000	20-8048861				USMD Administrative Services, L.L.C.	TX	NI A	USMD Inc.	Ownership	100.000	UnitedHealth Group Incorporated		
		00000	27-2956222				USMD Affiliated Services	TX	NI A	USMD Inc.	Ownership	100.000	UnitedHealth Group Incorporated		
		00000	27-2803133				USMD Diagnostic Services, LLC	TX	NI A	WellMed Networks, Inc.	Ownership	100.000	UnitedHealth Group Incorporated		1
		00000	27-2866866				USMD Holdings, Inc.	DE	NI A	WellMed Medical Management, Inc.	Ownership	100.000	UnitedHealth Group Incorporated		
		00000	73-1662763				USMD Hospital at Arlington, L.P.	TX	NI A	MAT-RX DEVELOPMENT, L.L.C.	Ownership.	45.396	UnitedHealth Group Incorporated		1
		00000	20-3571243				USMD Hospital at Fort Worth, L.P.	TX	NI A	MAT-RX DEVELOPMENT, L.L.C.	Ownership	20.024	UnitedHealth Group Incorporated		1
		00000	20-8050318				USMD Inc.	TX	NI A	USMD Holdings, Inc.	Ownership.	100.000	UnitedHealth Group Incorporated		
		00000	73-1662757				USMD of Arlington GP, L.L.C.	TX	NI A	MAT-RX DEVELOPMENT, L.L.C.	Ownership	100.000	UnitedHealth Group Incorporated		1
		00000	35-2446102				USMD PPM, LLC	TX	NI A	USMD Inc.	Ownership.	100.000	UnitedHealth Group Incorporated		
		00000	87-0757396				Valley Physicians Network, Inc.	CA	NI A	PrimeCare Medical Network, Inc.	Ownership	100.000	UnitedHealth Group Incorporated	.	
		00000	85-0780051				Vascular Labs of the Rockies ASC, LLC	DE	NI A	SCA-VLR Holdings Company, LLC	Ownership	51.000	UnitedHealth Group Incorporated		
		00000	81-2820395				Via Vitae MSO, LLC	DE	NI A	OC Cardiology Practice Partners, LLC	Ownership	70.000	UnitedHealth Group Incorporated		
		00000	98-1443076				Vida Integra S.p.A.	CHL	NI A	Saden S.A.	Ownership.	0.000	UnitedHealth Group Incorporated		
		00000	98-1443076	.			Vida Integra S.p.A.	CHL	NI A	Banmédica S.A.	Ownership	100.000	UnitedHealth Group Incorporated		
		00000					Vida Tres S.A.	CHL	NIA	Clínica Dávila y Servicios Médicos S.p.A.	Ownership.	0.000	UnitedHealth Group Incorporated		
		00000					Vida Tres S.A.	CHL	NI A	Banmédica S.A.	Ownership	_100.000	UnitedHealth Group Incorporated		
		00000	85-2778858				Virtua-SCA Holdings II, LLC	DE	NI A	SCA Outside New Jersey, LLC	Ownership.	45.000	UnitedHealth Group Incorporated		2
		00000	47-4149749				Virtual Therapeutics Corporation	DE	NI A	Optum Labs, LLC	Ownership.	5.613	UnitedHealth Group Incorporated		
		00000	47-4149749				Virtual Therapeutics Corporation	DE	NI A	United HealthCare Services, Inc.	Ownership.	36.552	UnitedHealth Group Incorporated		
		00000	47-4149749				Virtual Therapeutics Corporation	DE	NIA	UnitedHealth Group Ventures, LLC	Ownership	41.670	UnitedHealth Group Incorporated		
		00000	85-1453387				Vitucci, LCSW, P.C.	IL	NI A	Physician(s) Owned	Influence		UnitedHealth Group Incorporated		1
		00000					Vivify Health Canada, Inc.	CAN	NI A	Vivify Health, Inc.	Ownership	100.000	UnitedHealth Group Incorporated		
		00000	27-1348358				Vivify Health, Inc.	DE	NIA	OptumHealth Care Solutions, LLC	Ownership	100.000	UnitedHealth Group Incorporated		
		00000	46-1558718				VPay Benefits Corporation	TX	NI A	VPay, Inc.	Ownership	100.000	UnitedHealth Group Incorporated		1
		00000	85-4390422				VPay Intermediate Holdings, LLC	DE	NI A	Optum Financial, Inc.	Ownership	100.000	UnitedHealth Group Incorporated		
		00000	75-2405220				VPay, Inc.	TX	NI A	VPay Intermediate Holdings, LLC	Ownership	_100.000	UnitedHealth Group Incorporated		1
		00000	36-4499777				Walnut Hill Surgery Center, LLC	TX	NIA	Surgical Care Affiliates, LLC	Influence	51.000	UnitedHealth Group Incorporated		
		00000	36-3469841				Wauwatosa Outpatient Surgery Center, LLC	DE	NI A	Surgery Centers-West Holdings, LLC	Ownership	_100.000	UnitedHealth Group Incorporated		1
		00000	36-3469839				Wauwatosa Surgery Center, LLC	DE	NIA	Wauwatosa Outpatient Surgery Center, LLC	Ownership	20.000	UnitedHealth Group Incorporated		2
		00000	20-5429310				Wayland Square Surgicare Acquisition, L.P.	RI	NI A	Surgery Center Holding, LLC	Ownership.	1.000	UnitedHealth Group Incorporated		
		00000	20-5429310				Wayland Square Surgicare Acquisition, L.P.	. RI	NI A	SC Affiliates, LLC	Ownership	_99.000	UnitedHealth Group Incorporated		
		00000	75-2500274				Wayland Square Surgicare GP, Inc.	RI	NI A	Surgery Center Holding, LLC	Ownership.	_100.000	UnitedHealth Group Incorporated		
		00000	46-2854394				Waypoint Minnesota PC	MN	NIA	Physician(s) Owned	Influence		UnitedHealth Group Incorporated		11
		00000	46-2859426				Waypoint Minnesota Sports PC	MN	NI A	ProHEALTH Medical Management, LLC	Ownership.	_100.000	UnitedHealth Group Incorporated		
		00000	84-2233329				WellMed Florida Medicare ACO, LLC	TX	NIA	WellMed Network of Florida, Inc.	Ownership	100.000	UnitedHealth Group Incorporated		1
		00000	84-2178104				WellMed Greater Texas Medicare ACO, LLC	TX	NI A	WellMed Networks, Inc.	Ownership.	100.000	UnitedHealth Group Incorporated		1
		00000	74-2574229				WellMed Medical Group, P.A.	TX	NI A	Physician(s) Owned	Influence		UnitedHealth Group Incorporated		1
		00000	74-2797745	1			WellMed Medical Management of Florida, Inc.		NI A	WellMed Medical Management, Inc.	Ownership	_100.000	UnitedHealth Group Incorporated		Ţ'
		00000	74-2786364				WellMed Medical Management, Inc.	TX	NIA	Collaborative Care Holdings, LLC	Ownership	85.000	UnitedHealth Group Incorporated		1
		00000	35-2314192	1			WellMed Network of Florida, Inc.	TX	NI A	WellMed Networks. Inc.	Ownership	100.000	UnitedHealth Group Incorporated		1
		00000	41-2250215				WellMed Networks - DFW. Inc.	TX	NIA	WellMed Networks, Inc.	Ownership	100.000	UnitedHealth Group Incorporated		1
		00000	74-2889447				WellMed Networks. Inc.	TX	NIA	Physician(s) Owned	Influence		UnitedHealth Group Incorporated		1
		00000	92-0183013				WellMed of Las Cruces, Inc.	TX	NI A	WellMed Networks, Inc.	Ownership	_100.000	UnitedHealth Group Incorporated		1
		00000	84-2193803				WellMed Tampa/Orlando Medicare ACO, LLC	TX	NI A	WellMed Network of Florida, Inc.	Ownership	100.000	UnitedHealth Group Incorporated		1
		00000	84-2219968				WellMed Texas Medicare ACO. LLC	TX	NIA	WellMed Networks, Inc.	Ownership	100.000	UnitedHealth Group Incorporated		1
		00000	27-2809113				West Coast Endoscopy Holdings, LLC	DE	NI A	SCA Surgery Holdings, LLC	Ownership	100.000	UnitedHealth Group Incorporated		1
							Western Connecticut Orthopedic Surgical			Son Sanger, Horanigo, ELO			on townsaith droup moorporated		1
		00000	06-1521999				Center, LLC	CT	NI A	SCA-Western Connecticut, LLC	Ownership	58.911	UnitedHealth Group Incorporated	1	
		00000	47-4468184				Westgreen Surgical Center, LLC	TX	NI A	SCA Westgreen Holdings, LLC	Ownership	51.001	UnitedHealth Group Incorporated		1
		00000	85-3312235				WestHealth JV Holdings, LLC	DE	NI A	SCA West Health Holdings, LLC	Ownership	30.000	UnitedHealth Group Incorporated		2
		00000	37-1763155				WestHealth Surgery Center, LLC	MN	NIA	WestHealth JV Holdings, LLC	Ownership	51.000	UnitedHealth Group Incorporated		2
		00000	45-0636596				WESTMED Practice Partners LLC	DE	NIA	Collaborative Care Holdings, LLC	Ownership	100.000	UnitedHealth Group Incorporated		1
			27-4816583				Wilson Creek Surgical Center, LLC	TX	NI A	Surgical Care Affiliates, LLC	Influence.	51.000	UnitedHealth Group Incorporated		1
		0000		-			" 1001 OI CON OUI GIORI OFIILEI , LLO	/	}	Louigival valo nilliatto, LLO	1111 I dollo 0	01.000			

1	2	3	4	5	6	7	8	9	10	11	12	13	14	15	16
											Type	lf] ,	1
											of Control	Control] ,	
											(Ownership,	is		ls an	1
						Name of Securities			Relation-		Board,	Owner-		SCA	1
						Exchange		Domi-	ship		Management,	ship		Filina	
		NAIC				if Publicly Traded	Names of	ciliary	to		Attorney-in-Fact,	Provide		Re-	
Group		Company	ID	Federal		(U.Ś. or	Parent, Subsidiaries		Reporting	Directly Controlled by	Influence,	Percen-	Ultimate Controlling	quired?	
Code	Group Name	Code	Number	RSSD	CIK	International)	Or Affiliates	tion	Entity	(Name of Entity/Person)	Other)	tage	Entity(ies)/Person(s)	(Y/N)	*
			46-5548304				Winchester Endoscopy, LLC	IL	NIA	SCA-Winchester, LLC	Ownership		UnitedHealth Group Incorporated		
			62-1525776				Winter Park Surgery Center, L.P.	TN		SCA-Winter Park, Inc.	Ownership		UnitedHealth Group Incorporated		2
			62-1525776				Winter Park Surgery Center, L.P.	TN		Winter Park, LLC	Ownership		UnitedHealth Group Incorporated		2
			62-1587564				Winter Park, LLC	TN		SCA-Winter Park, Inc.	Ownership		UnitedHealth Group Incorporated		
			45-2158334				WND Medical, PLLC	TX		WellMed Networks, Inc.	Ownership		UnitedHealth Group Incorporated		1
			85-3366699				Woodbury Surgery Center, LLC	MN		SCA Woodbury Holdings, LLC	Ownership		UnitedHealth Group Incorporated		2
			45-4281054				XAS Infusion Suites, Inc.	TX		Diplomat Pharmacy, Inc.	Ownership		UnitedHealth Group Incorporated		
			52-2102846				XLHealth Corporation	MD		United HealthCare Services, Inc	Ownership		UnitedHealth Group Incorporated		
			98-1107695				XLHealth Corporation India Private Limited			XLHealth Corporation	Ownership		UnitedHealth Group Incorporated		
			98-1107695				XLHealth Corporation India Private Limited	IND		UnitedHealth International, Inc	Ownership	0.002	UnitedHealth Group Incorporated		
			46-3537245				XLHome Michigan, P.C.	MI		Physician(s) Owned	Influence	 	UnitedHealth Group Incorporated		1
			45-5530241				XLHome Northeast, P.C.	NJ		Physician(s) Owned	Influence		UnitedHealth Group Incorporated		1
			46-2931689				XLHome Oklahoma, Inc.	OK		Physician(s) Owned	Influence	 	UnitedHealth Group Incorporated		1
		00000	27-3543997				XLHome, P.C.	MD	NI A	Physician(s) Owned	Influence		UnitedHealth Group Incorporated		1
														1	1

Asterisk	Explanation
1	Represents a physician or physicians' owned entity (with respect to the ultimate controlling entity), where the entity is deemed to be influenced by the ultimate controlling entity.
2	Represents a minority-owned entity (with respect to the controlling entity), where the entity is deemed to be influenced by the ultimate controlling entity.

SUPPLEMENTAL EXHIBITS AND SCHEDULES INTERROGATORIES

The following supplemental reports are required to be filed as part of your statement filing. However, in the event that your company does not transact the type of business for which the special report must be filed, your response of NO to the specific interrogatory will be accepted in lieu of filing a "NONE" report and a bar code will be printed below. If the supplement is required of your company but is not being filed for whatever reason enter SEE EXPLANATION and provide an explanation following the interrogatory questions.

		Response
1.	Will the Medicare Part D Coverage Supplement be filed with the state of domicile and the NAIC with this statement?	NO
	Explanation:	
1.	No business written	
1.	Bar Code: Medicare Part D Coverage Supplement [Document Identifier 365]	

OVERFLOW PAGE FOR WRITE-INS

NONE

SCHEDULE A - VERIFICATION

Real Estate

		1	2
			Prior Year Ended
		Year to Date	December 31
1.	Book/adjusted carrying value, December 31 of prior year		
2.	Cost of acquired:		
	2.1 Actual cost at time of acquisition		
	2.2 Additional investment made after acquisition		
3.	Current year change in encumbrances		
4.	Total gain (loss) on disposals		
5.	Deduct amounts received on disposals		
6.	Total foreign exchange change in book/adjusted rying		
7.	Deduct current year's other than temporary impairment recognized		
8.	Deduct current year's depreciation		
9.	Book/adjusted carrying value at the end of current period (Lines 1+2+3+4-5+6-7-8)		
10.	Deduct total nonadmitted amounts		
11.	Statement value at end of current period (Line 9 minus Line 10)		

SCHEDULE B - VERIFICATION

Mortgage Loans

	wortgage Loans	I .	T
		1	2
			Prior Year Ended
		Year to Date	December 31
1.	Book value/recorded investment excluding accrued interest, December 31 of prior year		
2.	Cost of acquired:		
	2.1 Actual cost at time of acquisition		
	2.2 Additional investment made after acquisition		
3.	Capitalized deferred interest and other		
4.	Accrual of discount		
5.	Unrealized valuation increase (decrease)		
6.	Total gain (loss) on disposals		
7.	Deduct amounts received on disposals		
8.	Deduct amortization of premium and mortgage in lest plant and mitmon ses		
9.	Total foreign exchange change in book value/recessed invocahent exchange accrued interest		
10.	Deduct current year's other than temporary impairment recognized		
11.	Book value/recorded investment excluding accrued interest at end of current period (Lines 1+2+3+4+5+6-7-8+9-10)		
12.	Total valuation allowance		
13.	Subtotal (Line 11 plus Line 12)		
14.	Deduct total nonadmitted amounts		
15.	Statement value at end of current period (Line 13 minus Line 14)		

SCHEDULE BA - VERIFICATION

Other Long-Term Invested Assets

1 Book/adjusted carrying value, December 31 of prior year 2. Cost of acquired: 2.1 Actual cost at time of acquisition 2.2 Additional investment made after acquisition 3. Capitalized deferred interest and other 4. Accrual of discount 5. Unrealized valuation increase (decrease) 6. Total gain (loss) on disposals 7. Deduct amounts received on disposals 8. Deduct amortization of premium and depreciation 9. Total foreign exchange change in book/adjusted carrying value 10. Deduct current year's other than temporary impairment recognized 11. Book/adjusted carrying value at end of current period (Lines 1+2+3+4+5+6-7-8+9-10) 12. Deduct total nonadmitted amounts 13. Statement value at end of current period (Line 11 minus Line 12)		Other Long-Term invested Assets	•	
1. Book/adjusted carrying value, December 31 of prior year 2. Cost of acquired: 2.1 Actual cost at time of acquisition 2.2 Additional investment made after acquisition 3. Capitalized deferred interest and other 4. Accrual of discount 5. Unrealized valuation increase (decrease) 6. Total gain (loss) on disposals 7. Deduct amounts received on disposals 8. Deduct amortization of premium and depreciation 9. Total foreign exchange change in book/adjusted carrying value 10. Deduct current year's other than temporary impairment recognized 11. Book/adjusted carrying value at end of current period (Lines 1+2+3+4+5+6-7-8+9-10) 12. Deduct total nonadmitted amounts			1	2
1. Book/adjusted carrying value, December 31 of prior year 2. Cost of acquired: 2.1 Actual cost at time of acquisition 2.2 Additional investment made after acquisition 3. Capitalized deferred interest and other 4. Accrual of discount 5. Unrealized valuation increase (decrease) 6. Total gain (loss) on disposals 7. Deduct amounts received on disposals 8. Deduct amortization of premium and depreciation 9. Total foreign exchange change in book/adjusted carrying value 10. Deduct current year's other than temporary impairment recognized 11. Book/adjusted carrying value at end of current period (Lines 1+2+3+4+5+6-7-8+9-10) 12. Deduct total nonadmitted amounts				
2. Cost of acquired: 2.1 Actual cost at time of acquisition 2.2 Additional investment made after acquisition 3. Capitalized deferred interest and other 4. Accrual of discount 5. Unrealized valuation increase (decrease) 6. Total gain (loss) on disposals 7. Deduct amounts received on disposals 8. Deduct amortization of premium and depreciation 9. Total foreign exchange change in book/adjusted carrying value 10. Deduct current year's other than temporary impairment recognized 11. Book/adjusted carrying value at end of current period (Lines 1+2+3+4+5+6-7-8+9-10) 12. Deduct total nonadmitted amounts				December 31
2.1 Actual cost at time of acquisition 2.2 Additional investment made after acquisition 3. Capitalized deferred interest and other 4. Accrual of discount 5. Unrealized valuation increase (decrease) 6. Total gain (loss) on disposals 7. Deduct amounts received on disposals 8. Deduct amortization of premium and depreciation 9. Total foreign exchange change in book/adjusted carrying value 10. Deduct current year's other than temporary impairment recognized 11. Book/adjusted carrying value at end of current period (Lines 1+2+3+4+5+6-7-8+9-10) 12. Deduct total nonadmitted amounts	1.	Book/adjusted carrying value, December 31 of prior year		
2.2 Additional investment made after acquisition 3. Capitalized deferred interest and other 4. Accrual of discount 5. Unrealized valuation increase (decrease) 6. Total gain (loss) on disposals 7. Deduct amounts received on disposals 8. Deduct amortization of premium and depreciation 9. Total foreign exchange change in book/adjusted carrying value 10. Deduct current year's other than temporary impairment recognized 11. Book/adjusted carrying value at end of current period (Lines 1+2+3+4+5+6-7-8+9-10) 12. Deduct total nonadmitted amounts	2.	Cost of acquired:		
3. Capitalized deferred interest and other 4. Accrual of discount 5. Unrealized valuation increase (decrease) 6. Total gain (loss) on disposals 7. Deduct amounts received on disposals 8. Deduct amortization of premium and depreciation 9. Total foreign exchange change in book/adjusted carrying value 10. Deduct current year's other than temporary impairment recognized 11. Book/adjusted carrying value at end of current period (Lines 1+2+3+4+5+6-7-8+9-10) 12. Deduct total nonadmitted amounts		2.1 Actual cost at time of acquisition		
4. Accrual of discount 5. Unrealized valuation increase (decrease) 6. Total gain (loss) on disposals 7. Deduct amounts received on disposals 8. Deduct amortization of premium and depreciation 9. Total foreign exchange change in book/adjusted carrying value 10. Deduct current year's other than temporary impairment recognized 11. Book/adjusted carrying value at end of current period (Lines 1+2+3+4+5+6-7-8+9-10) 12. Deduct total nonadmitted amounts		2.2 Additional investment made after acquisition		
5. Unrealized valuation increase (decrease) 6. Total gain (loss) on disposals 7. Deduct amounts received on disposals 8. Deduct amortization of premium and depreciation 9. Total foreign exchange change in book/adjusted carrying value 10. Deduct current year's other than temporary impairment recognized 11. Book/adjusted carrying value at end of current period (Lines 1+2+3+4+5+6-7-8+9-10) 12. Deduct total nonadmitted amounts	3.	Capitalized deferred interest and other		
6. Total gain (loss) on disposals 7. Deduct amounts received on disposals 8. Deduct amortization of premium and depreciation 9. Total foreign exchange change in book/adjusted carrying value 10. Deduct current year's other than temporary impairment recognized 11. Book/adjusted carrying value at end of current period (Lines 1+2+3+4+5+6-7-8+9-10) 12. Deduct total nonadmitted amounts	4.	Accrual of discount		
7. Deduct amounts received on disposals	5.	Unrealized valuation increase (decrease)		
8. Deduct amortization of premium and depreciation 9. Total foreign exchange change in book/adjusted carrying value 10. Deduct current year's other than temporary impairment recognized 11. Book/adjusted carrying value at end of current period (Lines 1+2+3+4+5+6-7-8+9-10) 12. Deduct total nonadmitted amounts	6.	Total gain (loss) on disposals		
9. Total foreign exchange change in book/adjusted carrying value	7.	Deduct amounts received on disposals		
9. Total foreign exchange change in book/adjusted carrying value	8.	Deduct amortization of premium and depreciation		
11. Book/adjusted carrying value at end of current period (Lines 1+2+3+4+5+6-7-8+9-10)	9.			
12. Deduct total nonadmitted amounts	10.	Deduct current year's other than temporary impairment recognized		
	11.	Book/adjusted carrying value at end of current period (Lines 1+2+3+4+5+6-7-8+9-10)		
13. Statement value at end of current period (Line 11 minus Line 12)	12.	Deduct total nonadmitted amounts		
	13.	Statement value at end of current period (Line 11 minus Line 12)		

SCHEDULE D - VERIFICATION

Bonds and Stocks

		4	2
		'	D-1 V Fdd
			Prior Year Ended
		Year to Date	December 31
1.	Book/adjusted carrying value of bonds and stocks, December 31 of prior year	264,362,285	250,023,837
2.	Cost of bonds and stocks acquired	33,068,384	800,685,285
3.	Accrual of discount	37,946	77,842
4.	Unrealized valuation increase (decrease)	(56,335)	52,840
5.	Total gain (loss) on disposals		727
6.	Deduct consideration for bonds and stocks disposed of	19,813,204	784,919,509
7.	Deduct amortization of premium		1,580,514
8.	Total foreign exchange change in book/adjusted carrying value		
9.	Deduct current year's other than temporary impairment recognized		147
10.	Total investment income recognized as a result of prepayment penalties and/or acceleration fees		21,924
11.	Book/adjusted carrying value at end of current period (Lines 1+2+3+4+5-6-7+8-9+10)		
12.	Deduct total nonadmitted amounts		
13.	Statement value at end of current period (Line 11 minus Line 12)	276,639,556	264,362,285

SCHEDULE D - PART 1B

Showing the Acquisitions, Dispositions and Non-Trading Activity
During the Current Quarter for all Bonds and Preferred Stock by NAIC Designation

	1 Book/Adjusted	2	3	4	5 Book/Adjusted	6 Book/Adjusted	7 Book/Adjusted	8 Book/Adjusted
	Carrying Value Beginning	Acquisitions During	Dispositions During	Non-Trading Activity During	Carrying Value End of	Carrying Value End of	Carrying Value End of	Carrying Value December 31
NAIC Designation	of Current Quarter	Current Quarter	Current Quarter	Current Quarter	First Quarter	Second Quarter	Third Quarter	Prior Year
BONDS								
				(222 272)				
1. NAIC 1 (a)	267,033,879	13,757,444	12,368,899	` ' '	267,033,879	268,085,565	0	257,943,888
2. NAIC 2 (a)	9,252,216	270,000	140,440	(277, 196)	9,252,216	9, 104, 580	0	6,418,404
3. NAIC 3 (a)	0				0	0		
4. NAIC 4 (a)	0				0	0		
5. NAIC 5 (a)	0				0	0		
6. NAIC 6 (a)	. 0			(244 255)	0	0		
7. Total Bonds	276,286,095	14,027,444	12,509,339	(614,055)	276,286,095	277, 190, 145	0	264,362,292
PREFERRED STOCK								
8. NAIC 1	0				0	0		0
9. NAIC 2	0				0	0		
	0							
10. NAIC 3	0							٠
11. NAIC 4	0							٥
13. NAIC 6	0				0	۰		٥
	0	0	0	0	0	0	0	0
					•	-		064.060.000
15. Total Bonds and Preferred Stock	276,286,095	14,027,444	12,509,339	(614,055)	276,286,095	277, 190, 145	0	264,362,292

(a) Book/Adjusted Carrying Value column for the end of the current reporting period includes the following amount of short-term and cash equivalent bonds by NAIC designation:

NAIC 1 \$ ______ 0 ; NAIC 2 \$ _____ 0 ; NAIC 3 \$ _____ 0 NAIC 4 \$ _____ 0 ; NAIC 5 \$ _____ 0 ; NAIC 6 \$ _____ 0

SCHEDULE DA - PART 1

Short-Term Investments

	1 Book/Adjusted Carrying Value	2 Par Value	3 Actual Cost	4 Interest Collected Year-to-Date	5 Paid for Accrued Interest Year-to-Date
9199999 Totals	550,590	XXX	556,531	0	1,037

SCHEDULE DA - VERIFICATION

Short-Term Investments

	Short-renn investments	T .	
		1	2
			Prior Year Ended
		Year To Date	December 31
1.	Book/adjusted carrying value, December 31 of prior year	0	
2.	Cost of short-term investments acquired	556,531	
3.	Accrual of discount		
4.	Unrealized valuation increase (decrease)		
5.	Total gain (loss) on disposals		
6.	Deduct consideration received on disposals		
7.	Deduct amortization of premium	5,941	
8.	Total foreign exchange change in book/adjusted carrying value		
9.	Deduct current year's other than temporary impairment recognized		
10.	Book/adjusted carrying value at end of current period (Lines 1+2+3+4+5-6-7+8-9)	550,590	0
11.	Deduct total nonadmitted amounts		
12.	Statement value at end of current period (Line 10 minus Line 11)	550,590	0

Schedule DB - Part A - Verification - Options, Caps, Floors, Collars, Swaps and Forwards NONE

Schedule DB - Part B - Verification - Futures Contracts

NONE

Schedule DB - Part C - Section 1 - Replication (Synthetic Asset) Transactions (RSATs) Open **NONE**

Schedule DB-Part C-Section 2-Reconciliation of Replication (Synthetic Asset) Transactions Open **NONE**

Schedule DB - Verification - Book/Adjusted Carrying Value, Fair Value and Potential Exposure of Derivatives

NONE

SCHEDULE E - PART 2 - VERIFICATION

(Cash Equivalents)

	(Odoli Equivalento)	1	2
		Year To Date	Prior Year Ended December 31
1.	Book/adjusted carrying value, December 31 of prior year	89,277,958	8,888,204
2.	Cost of cash equivalents acquired	828,095,232	992,402,573
3.	Accrual of discount		
4.	Unrealized valuation increase (decrease)		
5.	Total gain (loss) on disposals		
6.	Deduct consideration received on disposals	826,114,028	912,012,819
7.	Deduct amortization of premium		
8.	Total foreign exchange change in book/adjusted carrying value		
9.	Deduct current year's other than temporary impairment recognized		
10.	Book/adjusted carrying value at end of current period (Lines 1+2+3+4+5-6-7+8-9)	91,259,162	89,277,958
11.	Deduct total nonadmitted amounts		
12.	Statement value at end of current period (Line 10 minus Line 11)	91,259,162	89,277,958

Schedule A - Part 2 - Real Estate Acquired and Additions Made **NONE**

Schedule A - Part 3 - Real Estate Disposed **NONE**

Schedule B - Part 2 - Mortgage Loans Acquired and Additions Made **NONE**

Schedule B - Part 3 - Mortgage Loans Disposed, Transferred or Repaid

NONE

Schedule BA - Part 2 - Other Long-Term Invested Assets Acquired and Additions Made NONE

Schedule BA - Part 3 - Other Long-Term Invested Assets Disposed, Transferred or Repaid NONE

SCHEDULE D - PART 3

		Show All	Long-Term Bonds and Stock Acquired During the Current Qua	arter				
1 2	3	4	5	6	7	8	9	10
	-					-	-	NAIC
								Designation,
								NAIC
								Designation
								Modifier
								and
								SVO
				Number of			Paid for Accrued	Admini-
CUSIP		Date		Shares of			Interest and	strative
Identification Description	Foreign	Acquired	Name of Vendor	Stock	Actual Cost	Par Value	Dividends	Symbol
	Foreign			Stock				
3133KL-A7-2 FHLMC Pool RA4530 MBS 2.500% 02/01/51		04/29/2021	Merrill Lynch		619,147	593 , 194		1.A
3140J9-5G-2 FNMA Pool BM5346 MBS 3.500% 12/01/46		05/25/2021	Credit Suisse		933,124	858,045	1,084	
3199999. Subtotal - Bonds - U.S. Special Revenues			T		1,552,271	1,451,239	1,578	
023135-BY-1 AMAZON.COM INC Corp Note Call MW 1.650% 05/12/28		05/10/2021	JP Morgan Chase		699,587	700,000		1.F FE
06051G-JS-9 BANK OF AMER CRP Corp Note Call MW 1.734% 07/22/27		04/16/2021	Merrill Lynch		600,000	600,000		1.F FE
08163E-BD-6 BENCHMARK Mortga BMARK 2021-B26 A5 CMBS 2.613% 06/15/54		06/30/2021	SG Cowen and Company		736 , 121	700,000		1.A FE
10921U-2A-5 BRIGHTHS FIN GLB Corp Note Non Call Prv Plc 1.000% 04/12/24		04/06/2021	JP Morgan Chase		209,654	210,000		1.G FE
10921U-2C-1 BRIGHTHS FIN GLB Corp Note Non Call Prv Plc 1.550% 05/24/26		05/17/2021	JP Morgan Chase		488,898	490,000		1.G FE
172967-MY-4 CITIGROUP INC Corp Note Call MW 2.561% 05/01/32		04/27/2021	CitiGroup		270,000	270,000		1.G FE
17328E-AA-6 Citigroup Commer CGCMT 2020-555 A CMBS Prv Plc 2.647% 12/10/41		06/30/2021	CitiGroup		731,254	700,000		1.D FM
17328R-AZ-2 Citigroup Commercial Mortgage CGCMT 2020-GC46 A5 CMBS 2.717% 02/15/53		06/30/2021	CitiGroup		740,852	700,000		1.D FM
191216-DP-2 COCA-COLA CO/THE Corp Note MW 2.250% 01/05/32		04/28/2021	CitiGroup		399,668	400,000		1.E FE
369550-BN-7 GENERAL DYNAMICS Corp Note Call MW 1.150% 06/01/26		05/03/2021	Wachovia Bank		389,388	390,000		1.G FE
38141G-YB-4 GOLDMAN SACHS GP Corp Note Call MW 2.615% 04/22/32		04/15/2021	Goldman Sachs		800,000	800,000		1.F FE
40139L-BD-4		05/10/2021 05/25/2021	Morgan Stanley		530,000	530,000		1.C FE 1.F FE
		05/25/2021	JP Morgan Chase		219,465	220,000 300,000		1.F FE
					300,000	700,000		1.A FE
		04/20/2021	CitiGroup		700,000			1.A FE
67066G-AM-6		06/14/2021	CitiGroup		996,830 700.000	1,000,000 700.000		1.G FE
79466L-AH-7 SALESFORCE.COM Corp Note Call MW 1.500% 07/15/28		06/29/2021	JP Morgan Chase			550,000		1.F FE
79466L-AJ-3		06/29/2021	Merrill Lynch		249.278	250,000		1.F FE
95002E-BB-2 Wells Fargo Comm WFCM 2020-C55 A5 CMBS 2.725% 02/15/53		04/29/2021	Barclays Group Inc.		937,652	900,000		1.D FM
31429K-AE-3 CAISS DESJARDINS Corp Note Non Call Prv Pic 0.700% 05/21/24	Λ	04/29/2021	Barclays Group Inc.		529,903	530,000		1.F FE
961214-ER-0 WESTPAC BANKING Corp Note Non Call 1.150% 06/03/26	n	05/25/2021	Morgan Stanley		699.461	700.000		1.D FE
3899999. Subtotal - Bonds - Industrial and Miscellaneous (Unaffiliated)	10	00/ 20/ 2021	morgan otamoy		12.475.173	12,340,000	1.372	
1					, ., .			
8399997. Total - Bonds - Part 3					14,027,444	13,791,239	2,950	
8399998. Total - Bonds - Part 5					XXX	XXX	XXX	XXX
8399999, Total - Bonds					14.027.444	13,791,239	2.950	XXX
8999997, Total - Preferred Stocks - Part 3						XXX	0	XXX
8999998. Total - Preferred Stocks - Part 5					XXX	XXX	XXX	XXX
8999999. Total - Preferred Stocks					7000	XXX	7000	XXX
9799997. Total - Common Stocks - Part 3					0	XXX	0	XXX
9799997. Total - Common Stocks - Part 3 9799998. Total - Common Stocks - Part 5					XXX	XXX	XXX	XXX
9799998. Total - Common Stocks - Part 5 9799999. Total - Common Stocks					^^^	XXX	^^^	XXX
9899999. Total - Common Stocks 9899999. Total - Preferred and Common Stocks					0	XXX	0	XXX
					44.007.444		0	
9999999 - Totals					14,027,444	XXX	2,950	XXX

SCHEDULE D - PART 4

					Show All Lo	ng-Term Bo	nds and Stoc	k Sold, Red	eemed or C	Otherwise	Disposed o	of During tl	he Current	Quarter							
1	2	3	4	5	6	7	8	9	10	Cl	nange In Boo	ok/Adjusted	Carrying Va	lue	16	17	18	19	20	21	22
										11	12	13	14	15							NAIC
																					Desig-
																					nation,
																					NAIC
													Total	Total							Desig-
												Current	Change in	Foreign					Bond		nation
												Year's	Book/	Exchange	Book/				Interest/		Modifier
									Prior Year		Current	Other Than		Change in	Adjusted	Foreign			Stock	Stated	and
										l lara aliza d			,				Poolized				SVO
CUSIP					Number of				Book/	Unrealized		Temporary	Carrying	Book	Carrying Value at	Exchange Gain	Realized Gain	Total Gain	Dividends Received	Con- tractual	Admini-
		Fa.	Diamagal	Nama		Canaid		Actual	Adjusted	Valuation	(Amor-	Impairment	t Value	/Adjusted		-	_	-			
Ident-	Di-ti	For-		Name	Shares of	Consid-	D \ /-l	Actual	Carrying	Increase/	tization)/	Recog-	(11 + 12 -	Carrying	Disposal	(Loss) on		(Loss) on	During	Maturity	strative
ification	Description 5000 07 00 000	eign		of Purchaser	Stock	eration	Par Value	Cost	Value	(Decrease)		nized	13)	Value	Date	Disposal	Disposal	Disposal	Year	Date	Symbol
36179Q-JS-1 3622A2-Z8-8	GNMA Pool MA2073 MBS 3.500% 07/20/44 GNMA Pool 784367 MBS 4.000% 03/15/44		06/01/2021 .	Paydown Paydown		89,014	89,014 85,574	93,034	92,981		(3,967)	0	(3,967)	0		0	0		1,271	_07/20/2044 _03/15/2044	. 1.A
302242-20-0	US Treasury Note Inflation Index 0.125%		06/01/2021 .	_ rayuowii		85,574			90,817		(5, 243)	0	(5,243)	0		0	0		1,376	_03/ 13/ 2044	- I.A
912828-Q6-0	04/15/21		04/15/2021 .	Maturity		2,213,020	2,000,000	2,066,820	2, 195, 918	(115,287)	1,309	0	(113,978)	0	2,081,940	0	131,080	131,080	1,383	_04/15/2021	1.A
	Subtotal - Bonds - U.S. Governments	,,,,,,,,,,,,,,,,,,,,,,,,,,,,,,,,,,,,,,,		-1		2.387.608	2.174.588	2,250,763	2.379.716	(115, 287)	(7.901)	0		n	2.256.528	0	131.080	131,080	4.030	XXX	XXX
	FHLMC Pool G08597 MBS 3.500% 07/01/44		06/01/2021 .	Paydown		29,279	29,279	30,002	29,979	(.10,237)	(700)	0	(700)	0	29,279	0	.01,000	.51,000	419	_07/01/2044	1.A
3128MM-K2-8	FHLMC Pool G18312 MBS 4.000% 06/01/24		06/01/2021 .	Paydown		11,705	11,705	12,502	12,081	0	(377)	0	(377)	0	11,705	0	0	0	196	_06/01/2024	1.A
31329N-GA-0	FHLMC Pool ZA4693 MBS 3.500% 07/01/46	.	06/01/2021 _	Paydown		33,031	33,031	34,771	34,730	0	(1,699)	0	(1,699)	0	33,031	0	0	0	477	_07/01/2046	1.A
313290-50-0	FHLMC Pool ZA7155 MBS 4.000% 06/01/49	.	06/01/2021 .	Paydown		138,327	138,327	144,400	144,373	0	(6,046)	0	(6,046)	0	138,327	0	0	0	2,211	_06/01/2049	1.A
31329Q-WE-7	FHLMC Pool ZA6945 MBS 4.000% 05/01/49		06/01/2021 .	Paydown		168,489	168,489	175,848	175,806	0	(7,316)	0	(7,316)	0	168,489	0	0	0	2,639	_05/01/2049	. 1.A
	FHLMC Pool ZS9382 MBS 3.000% 09/01/43 FHLMC Pool ZT0534 MBS 3.500% 12/01/47		06/01/2021 . 06/01/2021 .	Paydown		132,747 82,025	132,747 82,025	144,238 . 89,446	144, 188 89, 399		(11,441)		(11,441)	0	132,747 82,025	0	0		1,646 1,164	_09/01/2043 _12/01/2047	. 1.A
	FHLMC Pool ZT1257 MBS 3.000% 01/01/46		06/01/2021 .	Paydown Paydown Paydown		55,392	55,392	60,443			(4,972)		(4,972)		55,392	0	0			_01/01/204/	1.A
3132AD-WL-3	FHLMC Pool ZT1468 MBS 3.000% 11/01/46		06/01/2021 .	Pavdown		55,746	55,746	60.755	0	0	(5,008)	0	(5,008)	0	55.746	0	0	0	568	. 11/01/2046	1 A
3132DM-RT-4	FHLMC Pool SD0498 MBS 3.000% 06/01/44		_06/01/2021 _	Paydown		60,949	60,949		0	0	(5,347)	0	(5,347)	0	60,949	0	0	0		_06/01/2044	1.A
3132H4-CQ-2	FHLMC Pool U90979 MBS 3.500% 07/01/42		_06/01/2021 _	Paydown		93,450	93,450	96,947	96,895	0	(3,445)	0	(3,445)	0	93,450	0	0	0	1,359	_07/01/2042	1.A
3132H7-DU-5	FHLMC Pool U99114 MBS 3.500% 02/01/44		06/01/2021 .	Paydown		97,340	97,340	100,991	100,950	0	(3,610)	0	(3,610)	0	97,340	0	0	0	1,394	.02/01/2044	1.A
3132L8-SW-8	FHLMC Pool V83233 MBS 4.000% 06/01/47		06/01/2021 .	Paydown		24,045	24,045	24,830	24,800	0	(756)	0	(756)	0	24,045	0	0	0	385	.06/01/2047	1.A
3132L9-Y8-2	FHLMC Pool V84335 MBS 4.500% 06/01/48		06/01/2021 . 06/01/2021 .	Paydown		60,765	60,765	62,617 48,596	62,602 48,538	0	(1,836)	0	(1,836)	0	60,765	0	0	0	1,119 552	_06/01/2048	. 1.A
31335A-5Z-7 31335A-U5-5	FHLMC Pool G60864 MBS 3.000% 02/01/47 FHLMC Pool G60604 MBS 3.500% 10/01/45	-	06/01/2021 .	Paydown Paydown Paydown		45,318 37,223	45,318 37,223				(3,221)		(3,221)		45,318 37,223	0	0		525	_02/01/2047 _10/01/2045	1.A
31335A-WT-1	FHLMC Pool G60658 MBS 3.500% 07/01/46		06/01/2021 .	Pavdown		39.358		43.687		0	(4, 329)	0	(4,329)	0		0	0	0		.07/01/2046	1 A
31335A-WU-8	FHLMC Pool G60659 MBS 3.500% 08/01/46		06/01/2021 .	Paydown		25,631	25,631	25,795	25,788	0	(157)	0	(157)	0	25,631	0	0	0		_08/01/2046	1.A
31335B-C9-5	FHLMC Pool G60996 MBS 3.500% 05/01/47		06/01/2021 _	Paydown		103,373	103,373	107,290	107, 198	0	(3,824)	0	(3,824)	0	103,373	0	0	0	1,470	_05/01/2047	1.A
31335B-DF-0	FHLMC Pool G61002 MBS 4.000% 05/01/47	.	06/01/2021 .	Paydown		107,640	107,640	114,393	114,277	0	(6,636)	0	(6,636)	0	107,640	0	0	0	1,717	.05/01/2047	1.A
3133KL-A7-2	FHLMC Pool RA4530 MBS 2.500% 02/01/51		06/01/2021 .	Paydown		1,834	1,834	1,914	0	0	(80)	0	(80)	0	1,834	0	0	0	4	.02/01/2051	. 1.A
3136AC-RC-7 3136AD-EF-2	FNMA FNR 2013-15 QD RMBS 3.000% 12/25/38 FNMA FNR 2013-36 AG RMBS 3.000% 12/25/36		06/01/2021 .	Paydown Paydown		32,831	32,831	34,514 36,424	32,930 34,792		(99)		(99)	0	32,831	0	0		393423	_12/25/2038 _12/25/2036	. I.A
3138A5-ZL-9	FNMA Pool AH4346 MBS 3.500% 02/01/26		06/01/2021 .	Paydown		16.543	16.543	17.334	16.923	0	(230)	n	(379)	0	16.543	0		n	230	_02/01/2026	1 A
3138A6-AK-6	FNMA Pool AH4509 MBS 3.500% 01/01/26		06/01/2021 .	Paydown		20,118	20,118	20,343	20,219	0	(101)	0	(101)	0	20 , 118	0	0	0		.01/01/2026	1.A
3138AW-NM-1	FNMA Pool AJ4895 MBS 4.000% 01/01/42		06/01/2021 .	Paydown		107,878	107,878	114, 191	113,930	0	(6,052)	0	(6,052)	0	107,878	0	0	0		_01/01/2042	1.A
3138E0-RK-7	FNMA Pool AJ7689 MBS 4.000% 12/01/41		06/01/2021 .	Paydown		52,750	52,750	55,023	54,906	0	(2, 156)	0	(2, 156)	0	52,750	0	0	<u>0</u>	850	_12/01/2041	. 1.A
3138E5-G4-4	FNMA Pool AK1118 MBS 3.500% 02/01/42		06/01/2021 .	Paydown		82,080	82,080	86,326	86,216	ļ	(4, 136)	Fō	(4, 136)	}ō	82,080	ļō	0	ō	1, 191	_02/01/2042	. 1.A
3138EH-BN-1 3138EJ-XZ-6	FNMA Pool AL0944 MBS 3.000% 11/01/26 FNMA Pool AL2495 MBS 4.000% 03/01/42		06/01/2021 .	Paydown Paydown		31,634 35,427	31,63435,427	32,823	32,367	0	(732)	ļ	(732)	0	31,634	0	0		395	.11/01/2026 .03/01/2042	. I.A
3138EJ-X2-6	FNMA Pool AL3471 MBS 4.000% 03/01/42		06/01/2021 .	Paydown				44,934	44,808	n	(2, 180)	n	(2, 180)	n		n	n	n	673	_12/01/2042	1.A
3138EQ-FH-0	FNMA Pool AL7367 MBS 4.500% 01/01/42		_06/01/2021 _	Paydown		52, 190	52, 190		56,332	0	(4, 141)	0	(4, 141)	0		0	0		967	_01/01/2042	1.A
3138EQ-KY-7	FNMA Pool AL7510 MBS 3.500% 10/01/45		06/01/2021 .	Paydown		112,755	112,755	123,229	123,001	0	(10,245)	0	(10,245)	0	112,755	0	0	0	1,638	10/01/2045	1.A
3138EQ-RU-8	FNMA Pool AL7698 MBS 3.500% 11/01/45		06/01/2021 .	Paydown		98,485	98,485	107,880	107,835	0	(9,350)	0	(9,350)	0	98 , 485	0	0	0	1,440	_11/01/2045	1.A
3138ER-2F-6	FNMA Pool AL9773 MBS 3.000% 01/01/47		06/01/2021 .	Paydown		26,388	26,388	26,534	26,525	0	(138)	0	(138)	0	26,388	0	0	0		_01/01/2047	. 1.A
3138ER-NX-4 3138ER-R4-4	FNMA Pool AL9405 MBS 3.500% 06/01/44		06/01/2021 .	Paydown		48,498	48,498	50,999	50,939 23,895	<u>0</u>	(2,441)	}0	(2,441)	0	48,498	0	0	<u>0</u>	685 291	_06/01/2044	. I.A
3138ER-R4-4 3138ER-TY-6	FNMA Pool AL9506 MBS 3.000% 11/01/46 FNMA Pool AL9566 MBS 3.500% 06/01/46		06/01/2021 .	Paydown Paydown Paydown		24, 135 53, 364	24, 135	23,886 L	23,895	u	(5.286)	U	(5,286)	n	24, 135 53, 364					.11/01/2046 .06/01/2046	1.A
3138MK-4P-8	FNMA Pool AQ4429 MBS 3.500% 00/01/40		06/01/2021 .	Paydown		31,416	31,416	33,031	32,893	0	(1,477)	0	(1,477)	0	31,416	0	0	0	474	_11/01/2042	1.A
3138WA-GA-9	FNMA Pool AS1092 MBS 4.000% 11/01/43		06/01/2021 _	Paydown		99,031	99,031	105,081	104,940	0	(5,909)	0	(5,909)	0	99,031	0	0	0	1,619	_11/01/2043 _	
3138WH-KJ-0	FNMA Pool AS7496 MBS 3.000% 07/01/46		06/01/2021 .	Paydown		48,605	48,605	48,419	48,422	0	183	٥	183	0	48,605	0	0	0	600	.07/01/2046	1.A
3138WH-LN-0	FNMA Pool AS7532 MBS 3.000% 07/01/46		06/01/2021 .	Paydown		31,644	31,644	31,523	31,525	0	119	0	119	0	31,644	0	0	0		.07/01/2046	. 1.A
3138X0-MT-2	FNMA Pool AU1269 MBS 3.000% 07/01/28		06/01/2021 .	Paydown		19,000	19,000	19,521	19,387		(387)	ō	(387)	ō	19,000	<u>0</u>	0	0	236	_07/01/2028	.[1.A
3138XT-AS-4 3138Y1-7A-7	FNMA Pool AW3616 MBS		06/01/2021 . 06/01/2021 .	Paydown		57,877	57,877	61,395 61,885	61,343 61,800	0	(3,466)	}0	(3,466)	0	57,877 58,321	0	0	0	944	_06/01/2044	- 1.A
3138Y1-/A-/	FNMA Pool AX0888 MBS		06/01/2021 .	Paydown Paydown Paydown		58,321 84,304	58,321		87,160		(3,4/9)	0	(3,479)	0		0	0			.10/01/2044 .08/01/2045	1.A
	FNMA Pool BC4762 MBS 3.500% 08/01/45		06/01/2021 .	Paydown		53,643	53,643	59,451		n	(5,809)	n	(5,809)	n	53,643	n	n	n		. 10/01/2045	1.A
	FNMA Pool BD3733 MBS 3.500% 08/01/46		06/01/2021 _	Paydown		31,489	31,489	33,236	33,168	0	(1,679)	0	(1,679)	0	31,489	0	0			_08/01/2046	1.A
	ENMA Page 1 PD7160 MPS 4 000% 04/01/47	1	06/01/2021	Paydown		55 097	55 097	61 104	61 039		(5.051)		(5.051)		55 097				015	04/01/2047	4 4

SCHEDULE D - PART 4

Bends and Stock Sold. Redeemed or Otherwise Disposed of During the Current Quarter

					Show All Lo	ng-Term Bo	nds and Stoc	k Sold, Red	leemed or C	Otherwise I	Disposed o	of During t	he Current	Quarter							
1	2	3	4	5	6	7	8	9	10	Cl	nange In Boo	ok/Adjusted	Carrying Va	lue	16	17	18	19	20	21	22
										11	12	13	14	15							NAIC
																					Desig-
																					nation,
																					NAIC
													Total	Total							Desig-
												Current	Change in	Foreign					Bond		nation
												Year's	Book/	Exchange	Book/				Interest/		Modifier
									Prior Year		Current	Other Than		Change in	Adjusted	Foreign			Stock	Stated	and
									Book/	Unrealized	-	Temporary	Carrying	Book	Carrying	Exchange	Realized		Dividends	Con-	SVO
CUSIP					Number of				Adjusted	Valuation	(Amor-	Impairment	t Value	/Adjusted	Value at	Gain	Gain	Total Gain	Received	tractual	Admini-
Ident-		For- Disp	oosal	Name	Shares of	Consid-		Actual	Carrying	Increase/	tization)/	Recog-	(11 + 12 -	Carrying	Disposal	(Loss) on	(Loss) on	(Loss) on	During	Maturity	
ification	Description		ate	of Purchaser	Stock	eration	Par Value	Cost	Value	(Decrease)		nized	13)	Value	Date	Disposal	Disposal	Disposal	Year	Date	Symbol
3140FX-GJ-5	FNMA Pool BF0200 MBS 3.500% 11/01/51			Pavdown	Clock	52,058	52,058	54,496	54.444	(Decrease)	(2,386)	0	(2,386)	0	52,058	0	0	0	758	. 11/01/2051	1 A
	FNMA Pool BF0349 MBS 4.500% 11/01/41		/2021	Paydown		42, 173	42, 173	45,876	45,792	0	(3,619)	0	(3,619)	0	42,173	0	0	0		11/01/2041	1.A
	FNMA Pool BM1873 MBS 3.500% 09/01/47			Paydown		32,633	32,633	32,465	32,467	0	166	0	166	0	32,633	0	0	0	468	09/01/2047	1.A
3140J7-2D-6	FNMA Pool BM3471 MBS 3.500% 01/01/48			Paydown		35,742	35,742	38,839	0	0	(3,097)	0	(3,097)		35,742	0	0	0	416	.01/01/2048	1.A
	FNMA Pool BM3567 MBS			Paydown		35, 167	35, 167	35,994	35,964	ō	(796)	ō	(796)		35, 167	0	0		560	09/01/2047	1.A
3140J7-UN-3 3140J8-A7-8	FNMA Pool BM3288 MBS 3.500% 12/01/46 FNMA Pool BM3629 MBS 3.500% 03/01/48			Paydown		53,148 47,058	53,148 47,058	58,048 49,595	0 49,538	0 n	(4,900)	0 n	(4,900)		53,148 47,058	0	0		433 671	_12/01/2046 _ _03/01/2048 _	
3140J8-BR-3	FNMA Pool BM3647 MBS 4.500% 03/01/46			Pavdown		37,299	37,299	39, 182		n	(2,460)	n	(1,823)	0		0	0	n	693	02/01/2046	1.A
3140J9-L6-6	FNMA Pool BM4848 MBS 4.000% 12/01/43			Paydown		51,853	51,853	55,296	55,202	0	(3,350)	0	(3,350)	0	51,853	0	0		857	12/01/2043	1.A
3140J9-LN-9	FNMA Pool BM4832 MBS 3.000% 12/01/47		/2021	Paydown		59,461	59,461	64,627	0	0	(5, 166)	0	(5, 166)	0	59,461	0	0	0	575	_12/01/2047 _	1.A
	FNMA Pool BM5127 MBS 3.500% 03/01/47		/2021	Paydown	-			96,941	96,890	0	(8,336)	0	(8,336)			0	0	0	1,277	_03/01/2047 _	1.A
3140JA-PW-2 3140Q8-WW-1	FNMA Pool BM5836 MBS 3.000% 09/01/46 FNMA Pool CA1560 MBS 4.500% 04/01/48			Paydown		127, 189 117, 341	127 , 189	129,434	129,394	0	(2,206)	0	(2,206)		127 , 189	0	0		1,552 2,153	09/01/2046	1.A
3140X4-F5-0	FNMA Pool CA1560 MBS			Paydown		47,863	47,863	52,799	122,886		(4,936)		(4,936)		117,341 47,863	0	0		561	_04/01/2048 _06/01/2047	
3140X4-YS-9	FNMA Pool FM1620 MBS 4.000% 09/01/46			Paydown		52,145	52, 145	55,885	55,842	0	(3,697)	0	(3,697)	0	52,145	0	0	0	840	_09/01/2046 _	1.A
3140X6-RR-4	FNMA Pool FM3195 MBS 3.500% 11/01/45		/2021	Paydown		32,473	32,473	35,959	35,906	0	(3,433)	0	(3,433)	0	32,473	0	0		475	11/01/2045	1.A
3140X7-BJ-7	FNMA Pool FM3640 MBS 4.000% 12/01/47			Paydown		69,439	69,439	75,482		0	(5,994)	0	(5,994)	0	69,439	0	0	0	1, 122	12/01/2047	1.A
3140X7-P9-4 3140X8-P3-5	FNMA Pool FM4047 MBS 3.500% 09/01/46			Paydown		93,509		103, 153		0	(9,643)	0	(9,643)	0	93,509 47,805	0	0	0	1,043 574	09/01/2046	1.A FE
3140X8-P3-5	FNMA Pool FM4941 MBS 3.000% 02/01/47 FNMA Pool 889713 MBS 5.000% 06/01/21			Paydown		47,805	47,805 6	51,002		u	(3, 181)		(3, 181)	0	47,805	0	0			02/01/2047 06/01/2021	I.A
	FNMA Pool 890292 MBS 4.500% 01/01/41			Paydown		12,429	12,429	13,460	13,392	0	(963)	0	(963)	0	12.429	0	0	0	227	.01/01/2041	1.A
31410L-WR-9	FNMA Pool 890856 MBS 3.500% 01/01/47			Paydown		41,092	41,092	43,243	43,211	0	(2, 119)	0	(2, 119)		41,092	0	0	0	579	.01/01/2047	1.A
31416W-T3-6	FNMA Pool AB1469 MBS 4.500% 09/01/40			Paydown		15,574	15,574	17,003	16,934	0	(1,360)	0	(1,360)	0	15,574	0	0	0	299	09/01/2040	1.A
31416W-ZW-5 31417A-P6-0	FNMA Pool AB4044 MBS 4.000% 10/01/40 FNMA Pool AB4044 MBS 3.500% 12/01/41		/2021	Paydown		30,350	30,350	32,223	32, 105	0	(1,756)	0	(1,756)	0	30,350	0	0	0	514	. 10/01/2040	1.A
31417B-HL-4	FNMA Pool AB4044 MBS 3.500% 12/01/41 FNMA Pool AB4734 MBS 3.000% 03/01/27		/2021 /2021	Paydown		121,567	32,624	126,582		u	(4,878)		(4,878)		121,567	0			1,695 387	12/01/2041 03/01/2027	1.A
	FNMA Pool AD2341 MBS 4.500% 03/01/40			Paydown		15,381	15,381	16,462	16,358	0	(977)	0	(977)		15,381	0	0	0	290	_03/01/2040 _	1.A
	FNMA Pool AE0606 MBS 4.000% 11/01/40		/2021	Paydown		49,071	49,071	52,230	51,973	0	(2,902)	0	(2,902)		49,071	0	0	0	789		1.A
	FNMA Pool AE1338 MBS 3.500% 08/01/25		/2021	Paydown		5,533	5,533	5,585	5,558	0	(25)	0	(25)		5,533	0	0	0	84	.08/01/2025	
	FNMA Pool AE2759 MBS 3.500% 08/01/26		/2021	Paydown		5,740	5,740	5,891	5,820	0	(80)	0	(80)		5,740	0	0	0	73	.08/01/2026	1.A
3199999. 8	Subtotal - Bonds - U.S. Special Reven ALLYA 2019-3 A3 ABS 1.930%	ues		ı		4,299,133	4,299,133	4,558,489	3,940,437	0	(249,518)	0	(249,518)	0	4,299,133	0	0	0	61,801	XXX	XXX
02007R-AC-3	05/15/24	06/15	/2021	Paydown		132,606	132,606	132,602	132,603	0	3	0	3	0	132,606	0	0	0	1,098	_05/15/2024 _	1.A FE
	AmeriCredit Auto AMCAR 2020-2 A2A ABS			.,		,		.02,002		[[.02,000	[[[.,,,,,,,,,,,,,,,,,,,,,,,,,,,,,,,,,,,,,,		
03066E-AB-0	0.600% 12/18/23		3/2021	Paydown		17,206	17,206	17,206	17,206	0	0	0	0	0	17,206	0	0	0	43	12/18/2023	1.A FE
00000	AmeriCredit Auto AMCAR 2018-2 A3 ABS 3.150%	00.110	10004	D 4		77 000	77 000	77 040	77.004	_	_	_		_	77 000	_	_		4 000	00 (00 (0000	4 4 55
03066L-AD-0	03/20/23 AmeriCredit Auto AMCAR 2019-3 A2A ABS		3/2021	Paydown	-	77,826	77,826	77,813	77,824	} ⁰	2	l ⁰	} ²	0	77,826	ļ	0	0	1,008	_03/20/2023 _	1.A FE
03066N-AB-0	2.170% 01/18/23	05/18	3/2021	Pavdown		22,774	22,774	22,773	22,774	n	0	0	0	0	22,774	0	0	n	185	_01/18/2023 _	1.A FE
	BMW US CAP LLC Corp Note Call MW Prv Plc																				
05565E-AF-2	2.000% 04/11/21		/2021	Maturity		210,000	210,000	209,473	209,970	0	30	0	30	0	210,000	0	0	0	2,100	_04/11/2021 _	1.F FE
105047 10 0	CFCRE Commercial CFCRE 2016-C4 AHR CMBS	00/04	/0004	Davidania		0.047	0.047	0 505	0.505	_		_	52	_	2 21-	_	_		47	05/40/0050	1.0.5"
12531Y-AP-3	3.121% 05/10/58		/2021	Paydown		3,617	3,617	3,505	3,565		52	0	52	0	3,617	0	0		47	05/10/2058	I.D FM
12593A-AX-3	2.852% 05/10/48		/2021	Paydown		398	398	410	401	0	(3)	0	(3)	0	398	0	0	0	5	_05/10/2048 _	1.D FM
	CITIGROUP COMMER CGCMT 2016-GC37 AAB CMBS																				
17290X-AU-4	3.098% 04/10/49		/2021	Paydown		27,495	27,495	28,319	27,793	0	(297)	0	(297)	0	27,495	0	0	0	390	.04/10/2049	1.D FM
100700 40 7	CNH Equipment Tr CNH 2017-C A3 ABS 2.080%	00.45	/0004	Davidania		10.044	10 041	10.040	40.044	_	_	_		_	10.044	_	_		100	00/45/0000	1 4 55
18978C-AC-7	02/15/23		/2021	Paydown		19,041	19,041	19,040	19,041	0	0	l0	·	0	19,041	l0	0	0	160	_02/15/2023 _	1.A FE
23344G-AA-9	0.350% 01/15/25	06/15	5/2021	Pavdown		44,979	44,979	44,976	0	n	3	n	3	0	44,979	0	0	0	45	01/15/2025	1.A FE
	FIFTH THIRD BANK Corp Note Call MW 2.250%			.,																	
31677Q-BG-3	06/14/21		/2021	Call 100.0000		750,000	750,000	749,438	749,947	0	44	0	44	0	749,990	0	10	10	7,078	_06/14/2021 _	1.G FE

SCHEDULE D - PART 4

Show All Long-Term Bonds and Stock Sold, Redeemed or Otherwise Disposed of During the Current Quarter

					OHOW AH LO	ing-renni be	onds and Sto	ck Solu, itel	reemed or C	THE WISE L	vishosea i	oi Duillig ti	ie Current	Qualtel							
1	2	3	4	5	6	7	8	9	10	Ch	ange In Bo	ok/Adjusted	Carrying Va	ue	16	17	18	19	20	21	22
										11	12	13	14	15							NAIC
																					Desig-
																					nation,
																					NAIC
													Total	Total							Desig-
													Total	Total					D I		
												Current	Change in	Foreign	5				Bond		nation
											_	Year's	Book/	Exchange	Book/				Interest/		Modifier
									Prior Year		Current	Other Than	Adjusted	Change in	Adjusted	Foreign			Stock	Stated	and
									Book/	Unrealized	Year's	Temporary	Carrying	Book	Carrying	Exchange	Realized		Dividends	Con-	SVO
CUSIP					Number of				Adjusted	Valuation	(Amor-	Impairment	Value	/Adjusted	Value at	Gain	Gain	Total Gain	Received	tractual	Admini-
Ident-		For-	Disposal	Name	Shares of	Consid-		Actual	Carrying	Increase/	tization)/	Recog-	(11 + 12 -	Carrying	Disposal	(Loss) on	(Loss) on	(Loss) on	During	Maturity	strative
ification	Description	eign	Date	of Purchaser	Stock	eration	Par Value	Cost	Value	(Decrease)	Accretion	nized	` 13)	Value	Date	Disposal	Disposal	Disposal	Year	Date	Symbol
	GS MORTGAGE SECU GSMS 2017-GS5 A2 CMBS									` ′			, , , , , , , , , , , , , , , , , , ,				·	·			
36252H-AB-7	3.218% 03/10/50		06/01/2021	Paydown		335,862	335,862	345,926	336,718	0	(856)	0	(856)	0	335,862	0	0	0	5,373	03/10/2050 _	1.D FM
	GM Financial Sec GMCAR 2018-1 A3 ABS 2.320%	5																			
36255P-AD-2	07/18/22		06/16/2021	Paydown		41,047	41,047	<u>4</u> 1,037	41,044	0	2	0	2	0	41,047	0	0	0	386	07/18/2022 .	1.A FE
404000 40 0	HPEFS Equipment HPEFS 2020-2A A2 ABS Prv Plc		00 (00 (000)			400 007	400.007	100 074	100.070						400.007				400	07 (00 (0000	4 . 55
40438P-AB-8	0.650% 07/22/30		06/20/2021	Paydown		162,287	162,287	162,274	162,279	0	8	0	8	0	162,287	0	0	0	423	07/22/2030 _	1.A FE
44644A-AD-9	05/14/21 3.250%		04/14/2021	Call 100.0000		900,000	900,000	897,966	899,740	ا م	201		201	0	899,941	0	EO	E0.	12, 188	05/14/2021 .	1 0 55
44044A-AD-9	JPMBB COMMERCIAL JPMBB 2015-C32 A2 CMBS		14/2021	. Laii 100.0000		900,000	900,000		099,740		201		201		099,941				12, 100		I.U FE
46590J-AT-4	2.816% 11/15/48		06/01/2021	Paydown		1,227	1,227	1,263	1,226	0	1	0	1	0	1,227	0	0	0	14	11/15/2048 _	1 D FM
	JPMDB COMMERCIAL JPMDB 2017-C5 A4 CMBS							,200	,220											, .0, 20 .0 .	
46590T-AD-7	3.414% 03/15/50		06/01/2021	Pavdown		6.892	6.892	6,960	6,931	0	(40)	0	(40)	0	6.892	0	0	0	99	03/15/2050 .	1.D FM
	JP MORGAN CHASE JPMCC 2014-C20 A4A1 CMBS			.,		,	,		,				,		,						
46642C-BH-2	3.538% 07/15/47		06/01/2021	Paydown		144	144	152	147	0	(2)	0	(2)	0	144	0	0	0	3	07/15/2047 .	1.D FM
	Natl Oilwell Varco Corp Note MW 20BP Call																				
637071-AJ-0	2.600% 12/01/22		04/09/2021	. Call 103.7180		145,205	140,000	142,768	140,523	0	(83)	0	(83)	0	140,440	0	(440)	(440)	6 , 499	12/01/2022 .	2.B FE
	Nissan Auto Rece NAROT 2020-B A2A ABS									_				_		_	_	_			l
65479C-AB-4	0.470% 10/17/22		06/15/2021	Paydown		72,764	72,764	72,762	72,763	0	1	0	1	0	72,764	0	0	0	141	10/17/2022 _	1.A FE
00000 L AD 0	Transportation F TFET 2019-1 A2 ABS Prv Plc		06/23/2021	Dd		261,894	261,894	004 004	261,887	ا م				0	261,894				0.047	04 /04 /0000	1 1 55
89389J-AB-8	1.900% 01/24/22		00/23/2021	Paydown		201,894	201,894	261,881	201,887						201,894				2,047	01/24/2022 .	I.A FE
911312-BP-0	ONTIED PAROLE COTP NOTE IIII 2.000% 04/01/21		04/01/2021	Maturity		1.584.000	1,584,000	1,581,497	1.583.810	ا ۱	190	0	190	0	1.584.000	0	0	0	16,236	_04/01/2021 _	1 G FF
	WF-RBS COMMERCIA WFRBS 2013-C14 ASB CMBS			maturity		1,304,000	1,004,000		1,300,010		130		130		1,504,000						
92890P-AF-1	2.977% 06/15/46		.06/01/2021	Pavdown		103.395	103,395	107,365	104, 141	0	(746)		(746)	0	103.395	0	0	0	2,500	06/15/2046	1.D FM
	WELLS FARGO COM MORTGAGE WFCM 2021-SAVE A			.,		,,,,,,	.,		,				,		,						
95003L-AA-8	CMBS PRV PLC 1.223% 02/15/40		04/15/2021	Paydown		12,646	12,646	12,646	0	0	0	0	0	0	12,646	0	0	0	25	02/15/2040 .	
500769-HU-1	KFW Corp Note 2.625% 04/12/21	D	04/12/2021	Maturity		660,000	660,000	659, 142	659,919	0	81	0	81	0	660,000	0	0	0	8,663	04/12/2021 .	1.A FE
	LCM LTD Partnership LCM 15A AR CLO Prv Plc									_	_		_	_		_	_	_			l
50184N-AM-4	1.428% 07/20/30	D	04/06/2021	. Call 100.0000		340,000	340,000	340,000	340,000	0	0	0	0	0	340,000	0	0	0	2,318	07/20/2030 .	1.A FE
92914N-AJ-0	VOYA CLO LTD VOYA 2015-1A A1R CLO Prv Plc 1.090% 01/18/29	n	04/19/2021	Pavdown		25,206	25,201	25,201	25,201	0	0	0	0	0	25,201	0	0	٥	143	_01/18/2029 _	1.A FE
	Subtotal - Bonds - Industrial and Misce			. ,						0	(4.404)	0	(1.401)	0			(074)	(074)		XXX	
		enanec	ous (Unaiiii	aled)		5,958,511	5,953,301	5,964,395	5,897,453		(1,401)	-	. , ,	0	5,953,672	0	,	(371)	69,217		XXX
	otal - Bonds - Part 4					12,645,252	12,427,022	12,773,647	12,217,606	(115,287)	(258,820)	0	(374, 107)	0	12,509,333	0	,	130,709	135,048	XXX	XXX
	otal - Bonds - Part 5					XXX	XXX	XXX	XXX	XXX	XXX	XXX	XXX	XXX	XXX	XXX	XXX	XXX	XXX	XXX	XXX
	otal - Bonds					12,645,252	12,427,022	12,773,647	12,217,606	(115,287)	(258,820)	0	(374, 107)	0	12,509,333	0	130,709	130,709	135,048	XXX	XXX
	otal - Preferred Stocks - Part 4					0	XXX	0	0	0	0	0	0	0	0		0	0	0	XXX	XXX
8999998. T	otal - Preferred Stocks - Part 5					XXX	XXX	XXX	XXX	XXX	XXX	XXX	XXX	XXX	XXX	XXX	XXX	XXX	XXX	XXX	XXX
8999999. T	otal - Preferred Stocks					0	XXX	0	0	0	0	0	0	0	0	0	0	0	0	XXX	XXX
	otal - Common Stocks - Part 4					0	XXX	0	0	0	0	0	0	0	0	0	0	0	0	XXX	XXX
	otal - Common Stocks - Part 5					XXX	XXX	XXX	XXX	XXX	XXX	XXX	XXX	XXX	XXX	XXX	XXX	XXX	XXX	XXX	XXX
	otal - Common Stocks					0	XXX	0		0	0				7000			0		XXX	XXX
_																	0				
_	otal - Preferred and Common Stocks	<u> </u>				0	XXX	0	0	0	0	0	0	0	0		0	0	0	XXX	XXX
9999999 -	Totals					12,645,252	XXX	12,773,647	12,217,606	(115,287)	(258,820)	0	(374, 107)	0	12,509,333	0	130,709	130,709	135,048	XXX	XXX

Schedule DB - Part A - Section 1 - Options, Caps, Floors, Collars, Swaps and Forwards Open NONE

Schedule DB - Part B - Section 1 - Futures Contracts Open NONE

Schedule DB - Part B - Section 1B - Brokers with whom cash deposits have been made **NONE**

Schedule DB - Part D - Section 1 - Counterparty Exposure for Derivative Instruments Open NONE

Schedule DB - Part D-Section 2 - Collateral for Derivative Instruments Open - Pledged By **N O N E**

Schedule DB - Part D-Section 2 - Collateral for Derivative Instruments Open - Pledged To NONE

Schedule DB - Part E - Derivatives Hedging Variable Annuity Guarantees

NONE

Schedule DL - Part 1 - Reinvested Collateral Assets Owned NONE

Schedule DL - Part 2 - Reinvested Collateral Assets Owned NONE

SCHEDULE E - PART 1 - CASH

Month End Depository Balances

1	2 3 4 5 Book Balance at End of Each Mont During Current Quarter							
			Amount of	Amount of	6	7	8	
			Interest Received		· ·	,	Ü	
		Rate of	During Current	at Current				
Depository	Code	Interest	Quarter	Statement Date	First Month	Second Month	Third Month	*
Bank of America Charlotte, NC					(368,707)	(273,939)	(307,366)	XXX
0199998. Deposits in 0 depositories that do not exceed the allowable limit in any one depository (See								
instructions) - Open Depositories	XXX	XXX			10,908	2,887,473	11,195	XXX
0199999. Totals - Open Depositories	XXX	XXX	0	0	(357,799)	2,613,534	(296, 171)	XXX
0299998. Deposits in 0 depositories that do not exceed the allowable limit in any one depository (See instructions) - Suspended Depositories	XXX	XXX						xxx
0299999. Totals - Suspended Depositories	XXX	XXX	0	0	0	0	0	XXX
0399999. Total Cash on Deposit	XXX	XXX	0	0	(357,799)	2,613,534	(296, 171)	
0499999. Cash in Company's Office	XXX	XXX	XXX	XXX	(001,100)	2,010,004	(230, 171)	XXX
0499999. Casif in Company's Office	^^^	^^^	^^^	^^^				^^^
	·							·
	· · · · · · · · · · · · · · · · · · ·							
								
								ł
0599999. Total - Cash	XXX	XXX	0	0	(357,799)	2,613,534	(296, 171)	XXX

SCHEDULE E - PART 2 - CASH EQUIVALENTS

01 1	O		O
Show Investments	Owned End	d of Current	Guarter

4	2	3	A	5	6	7	0	0
'	2	3	4	Э	Ö	Book/Adjusted	o Amount of Interest	Amount Received
CUSIP	Description	Code	Date Acquired	Rate of Interest	Maturity Date	Carrying Value	Due and Accrued	During Year
0599999. Total - U.S. Government Bonds						0	0	
1099999. Total - All Other Government Bonds						0	0	
1799999. Total - U.S. States. Territories and Possessions Bo	inds					0	0	
2499999. Total - U.S. Political Subdivisions Bonds	· · · ·					0	0	
3199999. Total - U.S. Special Revenues Bonds						0	0	
3899999. Total - Industrial and Miscellaneous (Unaffiliated) Bo	onds					0	0	
4899999. Total - Hybrid Securities						0	0	
5599999. Total - Parent, Subsidiaries and Affiliates Bonds						0	0	
6099999. Subtotal - SVO Identified Funds						0	0	
6599999. Subtotal - Unaffiliated Bank Loans						0	0	
7699999. Total - Issuer Obligations						0	0	
7799999. Total - Residential Mortgage-Backed Securities						0	0	
7899999. Total - Commercial Mortgage-Backed Securities						0	0	
7999999. Total - Other Loan-Backed and Structured Securitie	es					0	0	
8099999. Total - SVO Identified Funds						0	0	
8199999. Total - Affiliated Bank Loans						0	0	
8299999. Total - Unaffiliated Bank Loans						0	0	
8399999. Total Bonds						0	0	
25160K-20-7 DEUTSCHE GOV MMKT Gov Series Ins Shares			01/25/2021	0.000		0	0	
31607A-70-3 Fidelity FIDELITY GOVT MMKT FRGXX			06/01/2021	0.000		10,536	0	
31846V-56-7 First American Government Obligations Fund Z			06/01/2021 06/30/2021	0.000		121,571 9.832,139	0	
8699999. Subtotal - All Other Money Market Mutual Funds				0.000		9,964,246		534
UHC Liquidity Pool Pro Rata Share Portion		<u> </u>	06/30/2021	0.000		81,294,246	0	
8799999. Subtotal - Qualified Cash Pools Under SSAP No. 21	R			0.000		81,294,916	0	18.447
07 000000. Subtotal - Qualified Substitutions Strate Covid 140. 21						01,234,310		10,447
					·····			
								-
					·····			
					·····			
9999999 - Total Cash Equivalents			+	<u> </u>	·····	91,259,162		18,981
5555555 - Fotal Cash Equivalents						31,239,102	U	10,30