

HEALTH QUARTERLY STATEMENT

AS OF MARCH 31, 2019 OF THE CONDITION AND AFFAIRS OF THE

UnitedHealthcare of New England, Inc.

NAI		0707 NAIC Compar	ny Code <u>9</u>	5149 Employer's	ID Number05-0413469
Organized under the Laws of	Rhode	Island	, State (of Domicile or Port of E	Entry RI
Country of Domicile		United St	ates of Amer	ica	
Licensed as business type:		Health Mainte	enance Orga	nization	
Is HMO Federally Qualified?	Yes[]No[X]				
Incorporated/Organized	11/14/1984		Com	menced Business	12/27/1984
Statutory Home Office	475 Kilvert Street,	Suite 310			Warwick, RI, US 02886-1392
	(Street and No	ımber)		(City or	Town, State, Country and Zip Code)
Main Administrative Office			Drive, 5th F		
	Shelton, CT, US 06484	(Street	and Number)	203-447-4444
(City or	Town, State, Country and Zip C	Code)		(A	rea Code) (Telephone Number)
Mail Address	4 Research Drive, 5th			(0)	Shelton, CT, US 06484
	(Street and Number or P.	O. Box)		(City or	Town, State, Country and Zip Code)
Primary Location of Books and			h Drive, 5th and Number		200 117 1111
(City or	Shelton, CT, US 06484 Town, State, Country and Zip 0	Code)		(A	203-447-4444 urea Code) (Telephone Number)
Internet Website Address		www.unite	dhealthcare.	com	
Statutory Statement Contact	Joseph	James Dewey			203-447-4444
otatatory otatement contact		(Name)		. ,	(Area Code) (Telephone Number)
	joseph_j_dewey@uhc.com (E-mail Address)				203-447-4451 (FAX Number)
	(OF	FICERS		,
President	Stephen Joh			ef Financial Officer	Craig Andrew Stillman
Secretary _	Christina Regina	Palme-Krizak	<u> </u>	Treasurer	Peter Marshall Gill
_	n, Assistant Secretary ng, Assistant Secretary	Patrice Evelyn Coop	perations		Nyle Brent Cottington, Vice President Jessica Leigh Zuba, Assistant Secretary
		DIRECTORS	S OR TRUS	STEES	
Patrice Eve	elyn Cooper	Stephe	en John Farr	ell	Mary Rachel Snyder
Ctata of	Phodo loland				
State of County of	Rhode Island Kent	SS:			
all of the herein described as statement, together with relate condition and affairs of the sai in accordance with the NAIC / rules or regulations require respectively. Furthermore, the	sets were the absolute propert d exhibits, schedules and expla d reporting entity as of the repo Annual Statement Instructions a differences in reporting not re- e scope of this attestation by the	y of the said reporting er inations therein contained riting period stated above and Accounting Practices lated to accounting prac- e described officers also	ntity, free and, annexed of, and of its ir and Proceeditices and principles the includes the	d clear from any liens r referred to, is a full a come and deductions ures manual except to rocedures, according related correspondin	orting entity, and that on the reporting period stated above, so or claims thereon, except as herein stated, and that this and true statement of all the assets and liabilities and of the therefrom for the period ended, and have been completed to the extent that: (1) state law may differ; or, (2) that state to the best of their information, knowledge and belief, ge electronic filing with the NAIC, when required, that is an a be requested by various regulators in lieu of or in addition
Stephen John I President		Christina Re S	ecretary a.	ls this an original filinણ	Craig Andrew Stillman Chief Financial Officer g?
Subscribed and sworn to before 22 day of		I 2019		If no, 1. State the amendment 2. Date filed 3. Number of pages a	

Claudette Levesque Notary Public State of Rhode Island May 14, 2019

ASSETS

			Current Statement Date		4
		1 Assets	2 Nonadmitted Assets	3 Net Admitted Assets (Cols. 1 - 2)	December 31 Prior Year Net Admitted Assets
	Donale	207.528.363		` '	
1.	Bonds	207, 328, 303		207,528,363	214,920,319
2.	Stocks:			_	_
	2.1 Preferred stocks				
	2.2 Common stocks	27,376,781		27,376,781	11,621,975
3.	Mortgage loans on real estate:				
	3.1 First liens			0	0
	3.2 Other than first liens.			0	0
4.	Real estate:				
	4.1 Properties occupied by the company (less \$				
	encumbrances)			0	0
	4.2 Properties held for the production of income (less				
	\$encumbrances)			0	0
	,				0
	4.3 Properties held for sale (less \$				
	encumbrances)			0	0
5.	Cash (\$(2,120,144)), cash equivalents				
	(\$11,953,144) and short-term				
	investments (\$0)	9,833,000		9,833,000	5,663,402
6.	Contract loans (including \$ premium notes)				
7.	Derivatives				0
8.	Other invested assets				0
9.	Receivables for securities				0
10.	Securities lending reinvested collateral assets				
11.	Aggregate write-ins for invested assets				
12.	Subtotals, cash and invested assets (Lines 1 to 11)	244,738,144	0	244,738,144	232,211,696
13.	Title plants less \$ charged off (for Title insurers				
	only)			0	0
14.	Investment income due and accrued	1.281.517		1.281.517	1.314.782
15.	Premiums and considerations:	, , ,		, ,	, ,
10.	15.1 Uncollected premiums and agents' balances in the course of collection	10 882 732	414 224	19 468 508	21 580 405
		13,002,702	114,224	19,400,500	21,300,433
	15.2 Deferred premiums, agents' balances and installments booked but				
	deferred and not yet due (including \$				
	earned but unbilled premiums)			0	0
	15.3 Accrued retrospective premiums (\$				
	contracts subject to redetermination (\$61,080,225)	61,080,225		61,080,225	43, 170, 090
16.	Reinsurance:				
	16.1 Amounts recoverable from reinsurers	215,309		215,309	749 , 162
	16.2 Funds held by or deposited with reinsured companies			0	0
	16.3 Other amounts receivable under reinsurance contracts				14,583
17	Amounts receivable relating to uninsured plans			1,235,474	2,236,239
					0
	Current federal and foreign income tax recoverable and interest thereon				
18.2	Net deferred tax asset				3,278,398
19.	Guaranty funds receivable or on deposit				0
20.	Electronic data processing equipment and software			0	0
21.	Furniture and equipment, including health care delivery assets				
	(\$			0	0
22.	Net adjustment in assets and liabilities due to foreign exchange rates			0	0
23.	Receivables from parent, subsidiaries and affiliates	0			0
24.	Health care (\$27,355,555) and other amounts receivable				
25.	Aggregate write-ins for other than invested assets		535		152,281
		000	000		102,201
26.	Total assets excluding Separate Accounts, Segregated Accounts and Protected Cell Accounts (Lines 12 to 25)	365.275.321	6.432.993	358,842,328	
27	From Separate Accounts, Segregated Accounts and Protected Cell		, , , , , , , , , , , , , , , , , , , ,		
21.	Accounts			0	0
28.	Total (Lines 26 and 27)	365,275,321	6,432,993	358,842,328	330,975,171
	DETAILS OF WRITE-INS				
1101					
1101.					
1102.					
1103.					
1198.	Summary of remaining write-ins for Line 11 from overflow page	0	0	0	0
1199.	Totals (Lines 1101 through 1103 plus 1198)(Line 11 above)	0	0	0	0
2501.	Prepaid Expenses	535	535	0	0
2502.	Premium Tax Receivable	0	0	0	152,281
2503.			•	-	>-,
2598.	Summary of remaining write-ins for Line 25 from overflow page			0	0
2596. 2599.	Totals (Lines 2501 through 2503 plus 2598)(Line 25 above)	535	535	0	152,281
∠ ∪∂∂.	rotato (Entes 2001 timough 2000 plus 2000)(Ente 20 above)	JJJ	JJJ	U	132,201

LIABILITIES, CAPITAL AND SURPLUS

<u> </u>	LIADILITIES, CAP		Current Period		Prior Year
		1	2	3	4
		Covered	Uncovered	Total	Total
1.	Claims unpaid (less \$1,749,781 reinsurance ceded)	132,322,020		132,322,020	112,847,609
2.	Accrued medical incentive pool and bonus amounts	6,612,266		6,612,266	5,225,174
3.	Unpaid claims adjustment expenses			1,062,240	916,943
4.	Aggregate health policy reserves, including the liability of				
	\$170,392 for medical loss ratio rebate per the Public				
	Health Service Act	9 577 240		9,577,240	11 267 481
5.	Aggregate life policy reserves			0	
6.	Property/casualty unearned premium reserve			0	
	Aggregate health claim reserves			665,218	
7.				, , ,	*
8.	Premiums received in advance			46,148,875	, ,
9.	General expenses due or accrued	3,722,691		3,722,691	3,801,850
10.1	Current federal and foreign income tax payable and interest thereon				
	(including \$0 on realized gains (losses))			2,980,971	1,170,238
10.2	Net deferred tax liability				0
11.	Ceded reinsurance premiums payable	565,398		565,398	553,531
12.	Amounts withheld or retained for the account of others	156,800		156,800	156,925
13.	Remittances and items not allocated			22,269	34,355
14.	Borrowed money (including \$ current) and				
	interest thereon \$(including				
	\$ current)			0	0
15	Amounts due to parent, subsidiaries and affiliates			656,428	
15.				· ·	· _
16.	Derivatives				0
17.	Payable for securities				
18.	Payable for securities lending			0	0
19.	Funds held under reinsurance treaties (with \$				
	authorized reinsurers, \$ unauthorized				
	reinsurers and \$ certified reinsurers)			0	0
20.	Reinsurance in unauthorized and certified (\$				
	companies			0	0
21.	Net adjustments in assets and liabilities due to foreign exchange rates			0	0
22.	Liability for amounts held under uninsured plans				6,932,065
23.	Aggregate write-ins for other liabilities (including \$				
	current)	9 194	0	9 194	6,253
24	Total liabilities (Lines 1 to 23)			216,448,090	· ·
25.	Aggregate write-ins for special surplus funds				0
	Common capital stock				5,862,835
26.	•				
27.	Preferred capital stock				
28.	Gross paid in and contributed surplus				
29.	Surplus notes				
30.	Aggregate write-ins for other than special surplus funds				0
31.	Unassigned funds (surplus)	XXX	XXX	117,985,740	114,741,950
32.	Less treasury stock, at cost:				
	32.1 shares common (value included in Line 26				
	\$	XXX	XXX		
	32.2 shares preferred (value included in Line 27				
	\$)	XXX	XXX		
33.	Total capital and surplus (Lines 25 to 31 minus Line 32)		XXX		132,604,785
	· · · · · · · · · · · · · · · · · · ·	XXX	XXX	358,842,328	330,975,171
34.	Total liabilities, capital and surplus (Lines 24 and 33)	^^^	^^^	330,042,320	000,970,171
	DETAILS OF WRITE-INS				
2301.	Unclaimed Property	9,194		9,194	6,253
2302.					
2303.					
2398.	Summary of remaining write-ins for Line 23 from overflow page	0	0	0	0
2399.	Totals (Lines 2301 through 2303 plus 2398)(Line 23 above)	9,194	0	9,194	6,253
2501.	Section 9010 ACA Subsequent Fee Year Assessment	XXX	XXX	6,545,663	0
2502.					
2503.					
	Summary of remaining write-ins for Line 25 from overflow page				
2598.					
2599.	Totals (Lines 2501 through 2503 plus 2598)(Line 25 above)	XXX	XXX	6,545,663	0
3001.			XXX		
		VVV	XXX		
3002.					
3002. 3003.		XXX	xxx		
		XXX	xxx		0

STATEMENT OF REVENUE AND EXPENSES

		To	rent Year o Date	Prior Year To Date	Prior Year Ended December 31
		1 Uncovered	2 Total	3 Total	4 Total
1.	Member Months	XXX			1,845,237
2.	Net premium income (including \$ non-health		,	,	
	premium income)	XXX	319,250,819	289,423,223	1,154,259,736
3.	Change in unearned premium reserves and reserve for rate credits	XXX	3,666,104	(3,790,629)	6,583,052
4.	Fee-for-service (net of \$ medical expenses)	XXX			
5.	Risk revenue				
6.	Aggregate write-ins for other health care related revenues				0
7.	Aggregate write-ins for other non-health revenues			0	0
8.	Total revenues (Lines 2 to 7)	XXX	322,916,923	285,632,594	1,160,842,788
	Hospital and Medical:				
9.	Hospital/medical benefits				
10.	Other professional services				
11. 12.	Outside referrals				
13.	Emergency room and out-of-area Prescription drugs			37,959,164	123 815 807
14.	Aggregate write-ins for other hospital and medical				0
15.	Incentive pool, withhold adjustments and bonus amounts				
16.	Subtotal (Lines 9 to 15)				982,187,604
	Less:				
17.	Net reinsurance recoveries			913,615	5,398,471
18.	Total hospital and medical (Lines 16 minus 17)			244,654,539	
19.	Non-health claims (net)				
20.	Claims adjustment expenses, including \$				
	containment expenses		13,270,000	11,738,537	49,941,411
21.	General administrative expenses		24,057,284	39,615,419	111,860,474
22.	Increase in reserves for life and accident and health contracts				
	(including \$ increase in reserves for life only)				
23.	Total underwriting deductions (Lines 18 through 22)				1,138,591,018
24.	Net underwriting gain or (loss) (Lines 8 minus 23)			(10,375,901)	
25.	Net investment income earned			1,409,043	6,220,543
26.	Net realized capital gains (losses) less capital gains tax of		(55.740)	(0.440)	(0.000)
0.7	\$				
27.	Net investment gains (losses) (Lines 25 plus 26)		0 1,000,717	1,405,897	6,211,653
28.	Net gain or (loss) from agents' or premium balances charged off [(amount recovered \$32,868)				
	(amount charged off \$123,418)]		(90, 550)	(82 872)	(361 480)
29.	Aggregate write-ins for other income or expenses				0
30.	Net income or (loss) after capital gains tax and before all other federal		·		
	income taxes (Lines 24 plus 27 plus 28 plus 29)			(9,052,876)	28, 101, 934
31.	Federal and foreign income taxes incurred	XXX	2,972,792	2,536,052	9,705,173
32.	Net income (loss) (Lines 30 minus 31)	XXX	10,542,775	(11,588,928)	18,396,761
	DETAILS OF WRITE-INS				
0601.		XXX			
0602.		XXX			
0603.		XXX			
0698.	Summary of remaining write-ins for Line 6 from overflow page	XXX	0	0	0
0699.	Totals (Lines 0601 through 0603 plus 0698)(Line 6 above)	XXX	0	0	0
0701.		XXX			
0702.		XXX			
0703.		XXX			
0798.	Summary of remaining write-ins for Line 7 from overflow page	XXX		0	0
0799.	Totals (Lines 0701 through 0703 plus 0798)(Line 7 above)	XXX	0	0	0
1401.					
1402.					
1403					
1498.	Summary of remaining write-ins for Line 14 from overflow page		0 0	0	0
1499.	Totals (Lines 1401 through 1403 plus 1498)(Line 14 above)	ı	0 0	0	0
2901.					
2902.					
2903					
2998.	Summary of remaining write-ins for Line 29 from overflow page		0 0	0	0
	Totals (Lines 2901 through 2903 plus 2998)(Line 29 above)		0	0	0

STATEMENT OF REVENUE AND EXPENSES (Continued)

	STATEMENT OF REVENUE AND EX	PENSES (C	Jonunuec	,
		Current Year to Date	2 Prior Year to Date	3 Prior Year Ended December 31
	CAPITAL AND SURPLUS ACCOUNT			
33.	Capital and surplus prior reporting year	132,604,785	113,865,940	113,865,940
34.	Net income or (loss) from Line 32	10,542,775	(11,588,928)	18,396,761
35.	Change in valuation basis of aggregate policy and claim reserves			
36.	Change in net unrealized capital gains (losses) less capital gains tax of \$(4,341)	(16,329)	99	99,234
37.	Change in net unrealized foreign exchange capital gain or (loss)			
38.	Change in net deferred income tax	158,244	104,481	(379,362)
39.	Change in nonadmitted assets	(895,237)	(355,062)	622,212
40	Change in unauthorized and certified reinsurance	0	0	0
41.	Change in treasury stock	0	0	0
42.	Change in surplus notes	0	0	0
43.	Cumulative effect of changes in accounting principles			
44.	Capital Changes:			
	44.1 Paid in		0	0
	44.2 Transferred from surplus (Stock Dividend)	0	0	0
	44.3 Transferred to surplus.			
45.	Surplus adjustments:			
	45.1 Paid in	0	0	0
	45.2 Transferred to capital (Stock Dividend)			
	45.3 Transferred from capital			
46.	Dividends to stockholders		0	
47.	Aggregate write-ins for gains or (losses) in surplus	0	0	0
48.	Net change in capital & surplus (Lines 34 to 47)	9,789,453	(11,839,410)	18,738,845
49.	Capital and surplus end of reporting period (Line 33 plus 48)	142,394,238	102,026,530	132,604,785
	DETAILS OF WRITE-INS			
4701.				
4702.				
4703.				
4798.	Summary of remaining write-ins for Line 47 from overflow page	0	0	0
4799.	Totals (Lines 4701 through 4703 plus 4798)(Line 47 above)	0	0	0

CASH FLOW

	CASH FLOW			
		1 Current Year To Date	2 Prior Year To Date	3 Prior Year Ended December 31
	Cash from Operations			
1.	Premiums collected net of reinsurance	300,112,924	323,045,542	1, 110, 604, 343
2.	Net investment income	1,883,637	1,643,782	6,943,678
3.	Miscellaneous income	0	0	0
4.	Total (Lines 1 to 3)	301,996,561	324,689,324	1,117,548,021
5.	Benefit and loss related payments	253 , 124 , 559	245 , 530 , 594	967,018,331
6.	Net transfers to Separate Accounts, Segregated Accounts and Protected Cell Accounts			
7.	Commissions, expenses paid and aggregate write-ins for deductions	31,212,397	19,992,876	175,811,351
8.	Dividends paid to policyholders			
9.	Federal and foreign income taxes paid (recovered) net of \$0 tax on capital gains (losses)	1,170,239	(4,107,207)	4,436,291
10.	Total (Lines 5 through 9)	285,507,195	261,416,263	1,147,265,973
11.	Net cash from operations (Line 4 minus Line 10)	16.489.366	63,273,061	(29,717,952)
11.	Net cash non operations (Line 4 minus Line 10)	10,469,300	03,273,001	(29,717,932)
	Cash from Investments			
12.	Proceeds from investments sold, matured or repaid:			
	12.1 Bonds	10,334,295	6,952,101	41,045,729
	12.2 Stocks	300,028,722	271,633,574	1, 188, 192,047
	12.3 Mortgage loans	0	0	0
	12.4 Real estate	0	0	0
	12.5 Other invested assets	0	0	0
	12.6 Net gains or (losses) on cash, cash equivalents and short-term investments	0	0	0
	12.7 Miscellaneous proceeds	0	2,482,021	4,001,250
	12.8 Total investment proceeds (Lines 12.1 to 12.7)	310,363,017	281,067,696	1,233,239,026
13.	Cost of investments acquired (long-term only):			
	13.1 Bonds	3,210,448	9,406,106	46,504,393
	13.2 Stocks	315,783,528	335,698,949	1, 147, 237, 303
	13.3 Mortgage loans	0	0	0
	13.4 Real estate	0	0	0
	13.5 Other invested assets	0	0	0
	13.6 Miscellaneous applications	4,001,250	0	0
	13.7 Total investments acquired (Lines 13.1 to 13.6)	322,995,226	345,105,055	1,193,741,696
14.	Net increase (or decrease) in contract loans and premium notes	0	0	0
15.	Net cash from investments (Line 12.8 minus Line 13.7 and Line 14)	(12,632,209)	(64,037,359)	39,497,330
	Cash from Financing and Miscellaneous Sources			
16.	Cash provided (applied):			
	16.1 Surplus notes, capital notes	0	0	0
	16.2 Capital and paid in surplus, less treasury stock	0	0	0
	16.3 Borrowed funds		0	0
	16.4 Net deposits on deposit-type contracts and other insurance liabilities		0	0
	16.5 Dividends to stockholders	0	0	0
	16.6 Other cash provided (applied)	312,441	2,837,118	(5,643,441)
17.	Net cash from financing and miscellaneous sources (Line 16.1 through Line 16.4 minus Line 16.5 plus Line 16.6)	312,441	2,837,118	(5,643,441)
	RECONCILIATION OF CASH, CASH EQUIVALENTS AND SHORT-TERM INVESTMENTS			
18.		4,169,598	2,072,820	4,135,937
19.	Cash, cash equivalents and short-term investments:			
	19.1 Beginning of year	5,663,402	1,527,465	1,527,465
	19.2 End of period (Line 18 plus Line 19.1)	9,833,000	3,600,285	5,663,402

Note: Supplemental disclosures of cash flow information for non-cash transactions:		

EXHIBIT OF PREMIUMS, ENROLLMENT AND UTILIZATION

	1	Comprehe (Hospital & I	ensive Medical)	4	5	6	7	8	9	10
		2	3	Medicare	Vision	Dental	Federal Employees Health Benefit	Title XVIII	Title XIX	
	Total	Individual	Group	Supplement	Only	Only	Plan	Medicare	Medicaid	Other
Total Members at end of:										
1. Prior Year	153,749	34	1,414	0	0	0	0	61,674	90,627	
2. First Quarter	158,885	31	1,246					68,536	89,072	
3. Second Quarter	0									
4. Third Quarter	0									
5. Current Year	0									
6. Current Year Member Months	477,455	97	3,796					205,248	268,314	
Total Member Ambulatory Encounters for Period:										
7 Physician	583,682	164	3,726					353,652	226,140	
8. Non-Physician	296,844	5	58					173,007	123,774	
9. Total	880,526	169	3,784	0	0	0	0	526,659	349,914	
10. Hospital Patient Days Incurred	33,336	3	45					10,648	22,640	
11. Number of Inpatient Admissions	8,865	1	9					2,165	6,690	
12. Health Premiums Written (a)	321,193,592	35,676	2,010,633					196,035,849	123,111,434	
13. Life Premiums Direct	0									
14. Property/Casualty Premiums Written	0									
15. Health Premiums Earned	324,859,696	35,676	2,010,921					197,733,622	125,079,477	
16. Property/Casualty Premiums Earned	0									
17. Amount Paid for Provision of Health Care Services	254,951,590	67,719	2,084,270					147,977,793	104,821,808	
18. Amount Incurred for Provision of Health Care Services	273,892,342	61,115	1,599,781					162,030,587	110,200,859	

⁽a) For health premiums written: amount of Medicare Title XVIII exempt from state taxes or fees \$196,035,849

CLAIMS UNPAID AND INCENTIVE POOL, WITHHOLD AND BONUS (Reported and Unreported)

Aging Analysis of Unpa	id Claims					
1	2	3	4	5	6	7
Account	1 - 30 Days	31 - 60 Days	61 - 90 Days	91 - 120 Days	Over 120 Days	Total
Claims Unpaid (Reported)	-	•	•	•		
						İ
						
						
						<u> </u>
						ſ
						[
						L
						ļ
						ļ
						ļ
						
0299999 Aggregate accounts not individually listed-uncovered						0
0399999 Aggregate accounts not individually listed-covered	44,397,364		770, 104		1,537,329	49,870,565
0499999 Subtotals	44,397,364	2,552,809	770, 104	612,959	1,537,329	49,870,565
0599999 Unreported claims and other claim reserves						82,643,020
0699999 Total amounts withheld						1,558,216
0799999 Total claims unpaid						134,071,801
0899999 Accrued medical incentive pool and bonus amounts						6,612,266

UNDERWRITING AND INVESTMENT EXHIBIT

ANALYSIS OF CLAIMS UNPAID - PRIOR YEAR - NET OF REINSURANCE

ANALYSIS OF CLAIMS UNPAID - PR						
	Claims		Liabi		5	6
	Year to		End of Curre	ent Quarter		
	On Claims Incurred Prior	2 On	3 On Claims Unpaid	4 On	Claims Incurred in	Estimated Claim Reserve and Claim Liability
	to January 1 of	Claims Incurred	Dec. 31	Claims Incurred	Prior Years	December 31 of
Line of Business	Current Year	During the Year	of Prior Year	During the Year	(Columns 1 + 3)	Prior Year
		•				
Comprehensive (hospital and medical)	594,409	255,871	58,971	432,906	653,380	662,239
Medicare Supplement					0	0
3. Dental Only					0	0
4. Vision Only					0	0
5. Federal Employees Health Benefits Plan					0	0
6. Title XVIII - Medicare	47,529,417	100, 152, 905	11,722,452	76,141,338	59,251,869	74,496,699
7 Title XIX - Medicaid	25,661,342	79, 148, 502	7,757,908	36,873,663	33,419,250	38,282,155
8. Other health					0	0
9. Health subtotal (Lines 1 to 8)	73,785,168	179,557,278	19,539,331	113,447,907	93,324,499	113,441,093
10. Healthcare receivables (a)	16,481,318	12,096,539		4,789,706	16,481,318	31,424,867
11. Other non-health					0	0
12. Medical incentive pools and bonus amounts	303,287	11,964	4,318,768	2,293,498	4,622,055	5,225,174
13. Totals (Lines 9-10+11+12)	57,607,137	167,472,703	23,858,099	110,951,699	81,465,236	87,241,400

⁽a) Excludes \$714 loans or advances to providers not yet expensed.

NOTES TO FINANCIAL STATEMENTS

1. SUMMARY OF SIGNIFICANT ACCOUNTING POLICIES AND GOING CONCERN

A. Accounting Practices

The statutory basis financial statements of the UnitedHealthcare of New England, Inc. ("the Company") are presented on the basis of accounting practices prescribed and permitted by the Rhode Island Department of Business Regulation ("the Department").

The Department recognizes only statutory accounting practices, prescribed and permitted by the state of Rhode Island ("the State"), for determining and reporting the financial condition and results of operations of an HMO, for determining its solvency under Rhode Island Insurance Law. The State prescribes the use of the National Association of Insurance Commissioners' ("NAIC") Accounting Practices and Procedures manual ("NAIC SAP") in effect for the accounting periods covered in the statutory basis financial statements.

No significant differences exist between the practices prescribed and permitted by the State of Rhode Island and those prescribed and permitted by the NAIC SAP which materially affect the statutory basis net income and capital and surplus, as illustrated in the table below:

	SSAP#	F/S Page #	F/S Line #	March 31, 2019	December 31, 2018
Net Income		_			
(1) Company state basis (Page 4, Line 32, Columns 2 & 4)(2) State prescribed practices that is an increase/(decrease) from NAIC SAP:	XXX	xxx	xxx	\$ 10,542,775	\$ 18,396,761
	N/A	N/A	N/A	-	-
(3) State permitted practices that is an increase/(decrease) from NAIC SAP:					
	N/A	N/A	N/A		
(4) NAIC SAP (1 - 2 - 3 = 4)	XXX	XXX	XXX	\$ 10,542,775	\$ 18,396,761
Capital and Surplus					
(5) Company state basis (Page 3, Line 33, Columns 3 & 4)(6) State prescribed practices that is an increase/(decrease) from NAIC SAP:	XXX	xxx	xxx	\$ 142,394,238	\$ 132,604,785
	N/A	N/A	N/A	-	-
(7) State permitted practices that is an increase/(decrease) from NAIC SAP:					
	N/A	N/A	N/A		
(8) NAIC SAP (5 - 6 - 7 = 8)	XXX	XXX	XXX	\$ 142,394,238	\$ 132,604,785

B. Use of Estimates in the Preparation of the Statutory Basis Financial Statements

No significant change.

C. Accounting Policy

(1-5) No significant change.

(6) U.S. government and agency securities and corporate debt securities include loan-backed securities (mortgage-backed securities and asset-backed securities), which are valued using the retrospective adjustment methodology. Prepayment assumptions for the determination of the book/adjusted carrying value, commonly referred to as amortized cost, of loan-backed securities are based on a three-month constant prepayment rate history obtained from external data source vendors. The Company's investment policy limits investments in nonagency residential mortgage-backed securities, including home equity and sub-prime mortgages, to 10% of total cash and invested assets. Total combined investments in mortgage-backed securities and asset-backed securities cannot exceed more than 30% of total cash and invested assets.

(7-13) No significant change.

D. Going Concern

The Company has the ability and will continue to operate for a period of time sufficient to carry out its commitments, obligations and business objectives.

2. ACCOUNTING CHANGES AND CORRECTION OF ERRORS

No significant change.

3. BUSINESS COMBINATIONS AND GOODWILL

A-D. No significant change.

4. DISCONTINUED OPERATIONS

A. Discontinued Operation Disposed of or Classified as Held for Sale

(1-4) No significant change.

- B. Change in Plan of Sale of Discontinued Operations Not applicable.
- C. Nature of any Significant Continuing Involvement with Discontinued Operations after Disposal Not applicable.
- D. Equity Interest Retained in the Discontinued Operation after Disposal Not applicable.

5. INVESTMENTS AND OTHER INVESTED ASSETS

A. Mortgage Loans, including Mezzathree Real Estate Loans

No significant change.

B. Debt Restructuring

No significant change.

C. Reverse Mortgages

No significant change.

D. Loan-Backed Securities

- (1) U.S. government and agency securities and corporate debt securities include loan-backed securities (mortgage-backed securities and asset-backed securities), which are valued using the retrospective adjustment methodology. Prepayment assumptions for the determination of the book/adjusted carrying value, commonly referred to as amortized cost, of loan-backed securities are based on a three-month constant prepayment rate history obtained from external data source vendors.
- (2) The Company did not recognize any other-than-temporary impairments ("OTTIs") on loan-backed securities as of March 31, 2019 and December 31, 2018.
- (3) The Company did not have any loan-backed securities with other-than-temporary impairments OTTIs to report by CUSIP as of March 31, 2019.

(4) The following table illustrates the fair value, gross unrealized losses, and length of time that the loan-backed securities have been in a continuous unrealized loss position as of March 31, 2019 and December 31, 2018:

	Mar	rch 31, 2019
The aggregate amount of unrealized losses: 1. Less than 12 months 2. 12 months or longer	\$	20,797 417,884
The aggregate related fair value of securities with unrealized losses: 1. Less than 12 months 2. 12 months or longer		2,969,203 31,833,819
	Decer	mber 31, 2018
The aggregate amount of unrealized losses: 1. Less than 12 months 2. 12 months or longer	\$	190,281 716,011

- (5) The Company believes that it will collect all principal and interest due on all investments that have an amortized cost in excess of fair value. The unrecognized unrealized losses as of December 31, 2018 and 2017 were primarily caused by interest rate increases and not by unfavorable changes in the credit ratings associated with these securities.
- E. Dollar Repurchase Agreements and/or Securities Lending Transactions Not applicable.
- F. Repurchase Agreements Transactions Accounted for as Secured Borrowing Not applicable.
- **G.** Reverse Repurchase Agreements Transactions Accounted for as Secured Borrowing Not applicable.
- H. Repurchase Agreements Transactions Accounted for as a Sale Not applicable.
- I. Reverse Repurchase Agreements Transactions Accounted for as a Sale Not applicable.
- **J.** Real Estate Not applicable.
- $\textbf{K. Low-Income Housing Tax Credits} \\ -- \\ \textit{Not applicable}.$
- L. Restricted Assets No significant change.
- M. Working Capital Finance Investments Not applicable.
- N. Offsetting and Netting of Assets and Liabilities

The Company does not have any offsetting or netting of assets and liabilities as it relates to derivatives, repurchase and reverse repurchase agreements, and securities borrowing and securities lending activities.

O. Structured Notes

The details of structured notes by CUSIP as of March 31, 2019 and December 31, 2018 are presented below:

	March :	31, 2019		
CUSIP Identification	Actual Cost	Fair Value	Book/ Adjusted Carrying Value	Mortgage Referenced Security (Yes/No)
912828Q60 912828SA9	\$ 2,066,820 2,163,898	\$ 2,103,143 2,202,193	\$ 2,110,539 2,208,751	No No
Total	\$ 4,230,718	\$ 4,305,337	\$ 4,319,290	
	Decembe	er 31, 2018		
			Book/	Mortgage

	2000		Book/ Adjusted	Mortgage Referenced
CUSIP Identification	Actual Cost	Fair Value	Carrying Value	Security (Yes/No)
912828Q60 912828SA9	\$ 2,066,820 2,163,898	\$ 2,071,383 2,165,235	\$ 2,119,528 2,218,352	No No
Total	\$ 4,230,718	\$ 4,236,618	\$ 4,337,880	

P. 5GI Securities

The Company does not have any investments with an NAIC designation of 5GI as of March 31, 2019 and December 31, 2018.

- Q. Short Sales Not applicable.
- R. Prepayment Penalty and Acceleration Fees Not applicable.
- 6. JOINT VENTURES, PARTNERSHIPS, AND LIMITED LIABILITY COMPANIES
 - A-B. No significant change.
- 7. INVESTMENT INCOME
 - A-B. No significant change.
- 8. DERIVATIVE INSTRUMENTS
 - A-H. No significant change.
- 9. INCOME TAXES
 - A-C. No significant change.
 - D. The ratio between the provision for federal income taxes incurred and net income before federal income taxes and net realized capital losses has changed from the prior year primarily due to the annual health insurer fee ("HIF") under Section 9010 of the Patient Protection and Affordable Care Act. The HIF was included in the statutory basis statements of operations, but was non-deductible for income tax purposes in 2018. The Company was required to expense 100% of the estimated annual fee on January 1, 2018. The Company's HIF expense was \$20,008,166 in 2018, which was paid in September 2018. Due to the moratorium in 2019, there is no HIF included in the 2019 statutory basis statements of operations.
 - **E-I.** No significant change.

10. INFORMATION CONCERNING PARENT, SUBSIDIARIES, AND AFFILIATES

A-O. Material Related Party Transactions

No significant change.

11. **DEBT**

A–B. The Company had no outstanding debt with third-parties or outstanding Federal Home Loan Bank agreements during 2019 and 2018.

12. RETIREMENT PLANS, DEFERRED COMPENSATION, POSTEMPLOYMENT BENEFITS AND COMPENSATED ABSENCES, AND OTHER POSTRETIREMENT BENEFIT PLANS

A–I. The Company has no defined benefit plans, defined contribution plans, multiemployer plans, consolidated/holding company plans, postemployment benefits, and compensated absences plans and is not impacted by the Medicare Modernization Act on postretirement benefits, since all personnel are employees of United HealthCare Services, Inc. ("UHS"), which provides services to the Company under the terms of a management agreement ("the Agreement").

13. CAPITAL AND SURPLUS, SHAREHOLDERS' DIVIDEND RESTRICTIONS, AND QUASI-REORGANIZATIONS

(1-13) No significant change.

14. LIABILITIES, CONTINGENCIES AND ASSESSMENTS

A-E. No significant change.

F. All Other Contingencies

The Company has been, or is currently involved, in various governmental investigations, audits and reviews. These include routine, regular and special investigations, audits and reviews by the Center for Medicare and Medicaid Services ("CMS"), state insurance and health and welfare departments and other governmental authorities. Certain aspects of the Company's businesses have been reviewed or are currently under review, for reasons including compliance with coding and other requirements under the Medicare risk-adjustment model.

On February 14, 2017, the Department of Justice ("DOJ") announced its decision to pursue certain claims within a lawsuit initially asserted against the Company and filed under seal by a whistleblower in 2011. The whistleblower's complaint, which was unsealed on February 15, 2017, alleges that the Company made improper risk adjustment submissions and violated the False Claims Act. On February 12, 2018, the court granted in part and denied in part the Company's motion to dismiss. In May 2018, the DOJ moved to dismiss the Company's counterclaims, which were filed in March 2018, and moved for partial summary judgment. In March 2019, the court denied the government's motion for partial summary judgment and dismissed the Company's counterclaims without prejudice. The Company cannot reasonably estimate the outcome that may result from this matter given its procedural status.

Risk Adjustment Data Validation Audit – No significant change.

There are no assets that the Company considers to be impaired at March 31, 2019.

15. LEASES

A-B. No significant change.

16. INFORMATION ABOUT FINANCIAL INSTRUMENTS WITH OFF-BALANCE-SHEET RISK AND FINANCIAL INSTRUMENTS WITH CONCENTRATIONS OF CREDIT RISK

(1-4) No significant change.

17. SALE, TRANSFER, AND SERVICING OF FINANCIAL ASSETS AND EXTINGUISHMENTS OF LIABILITIES

A–C. The Company did not participate in any transfers of receivables, financial assets, or wash sales as of March 31, 2019 or December 31, 2018.

18. GAIN OR LOSS TO THE REPORTING ENTITY FROM UNINSURED PLANS AND THE UNINSURED PORTION OF PARTIALLY INSURED PLANS

A-B. No significant change.

C. Medicare or Other Similarly Structured Cost Based Reimbursement Contract

The Medicare Part D program is a partially insured plan. The Company recorded a payable in liability for amounts held under uninsured plans in the statutory basis statements of admitted assets, liabilities, and capital and surplus of \$10,467,367 and \$6,113,833 at March 31, 2019 and December 31, 2018, respectively, for cost reimbursement under the Medicare Part D program for the catastrophic reinsurance and low-income member cost-sharing subsidies as described in Note 1,

Amounts Receivable Relating to Uninsured Plans and Liability for Amounts Held Under Uninsured Plans. The Company also recorded a receivable of \$1,235,474 and \$2,236,239 and also a payable of \$1,219,237 and \$818,232 at March 31, 2019 and December 31, 2018, respectively, for the Medicare Part D CGDP as described in Note 1, Amounts Receivable Relating to Uninsured Plans and Liability for Amounts Held Under Uninsured Plans.

19. DIRECT PREMIUM WRITTEN/PRODUCED BY MANAGING GENERAL AGENTS/THIRD-PARTY ADMINISTRATORS

No significant change.

20. FAIR VALUE MEASUREMENT

The NAIC SAP defines fair value, establishes a framework for measuring fair value, and outlines the disclosure requirements related to fair value measurements. The fair value hierarchy is as follows:

Level 1 — Quoted (unadjusted) prices for identical assets in active markets.

Level 2 — Other observable inputs, either directly or indirectly, including:

- Quoted prices for similar assets in active markets;
- Quoted prices for identical or similar assets in nonactive markets (few transactions, limited information, noncurrent prices, high variability over time, etc.);
- Inputs other than quoted prices that are observable for the asset (interest rates, yield curves, volatilities, default rates, etc.);
- Inputs that are derived principally from or corroborated by other observable market data.

Level 3 — Unobservable inputs that cannot be corroborated by observable market data.

The estimated fair values of bonds, short-term investments, common stocks, and cash equivalents are based on quoted market prices, where available. The Company obtains one price for each security primarily from a third-party pricing service ("pricing service"), which generally uses quoted prices or other observable inputs for the determination of fair value. The pricing service normally derives the security prices through recently reported trades for identical or similar securities, making adjustments through the reporting date based upon available observable market information. For securities not actively traded, the pricing service may use quoted market prices of comparable instruments or discounted cash flow analyses, incorporating inputs that are currently observable in the markets for similar securities. Inputs that are often used in the valuation methodologies include, but are not limited to, non-binding broker quotes, benchmark yields, credit spreads, default rates and prepayment speeds. As the Company is responsible for the determination of fair value, it performs quarterly analyses on the prices received from the pricing service to determine whether the prices are reasonable estimates of fair value. Specifically, the Company compares the prices received from the pricing service to a secondary pricing source; prices reported by its custodian, its investment consultant and third-party investment advisors. Additionally, the Company compares changes in the reported market values and returns to relevant market indices to test the reasonableness of the reported prices. The Company's internal price verification procedures and review of fair value methodology documentation provided by independent pricing services have not historically resulted in an adjustment in the prices obtained from the pricing service.

In instances in which the inputs used to measure fair value fall into different levels of the fair value hierarchy, the fair value measurement has been determined based on the lowest-level input that is significant to the fair value measurement in its entirety. The Company's assessment of the significance of a particular item to the fair value measurement in its entirety requires judgment, including the consideration of inputs specific to the asset or liability.

A. Fair Value

(1) Fair Value Measurements at Reporting Date

The following tables present information about the Company's financial assets that are measured and reported at fair value at March 31, 2019 and December 31, 2018, in the statutory basis statements of admitted assets, liabilities, and capital and surplus according to the valuation techniques the Company used to determine their fair values:

	March 31, 2019										
Description for Each Class of Asset or Liability	(Level 1)	(Level 2)	(Level 3)	Net Asset Value (NAV)	Total						
a. Assets at fair value: Perpetual preferred stock: Industrial and misc Parent, subsidiaries, and affiliates	\$ - -	\$ - 	\$ - 	\$ - 	\$ - 						
Total perpetual preferred stocks					<u> </u>						
Bonds: U.S. governments Industrial and misc Hybrid securities Parent, subsidiaries, and affiliates	- - -	- - - -	- - - -	- - - -	- - - -						
Total bonds											
Common stock: Industrial and misc Parent, subsidiaries, and affiliates	27,376,781	- 	<u>-</u>	<u>-</u>	27,376,781						
Total common stock	27,376,781				27,376,781						
Derivative assets: Interest rate contracts Foreign exchange contracts Credit contracts Commodity futures contracts Commodity forward contracts	- - - -	- - - -	- - - - -	- - - - -	- - - - -						
Total derivatives	-	-	-	-	-						
Money-market funds Separate account assets	6,161,652 	<u> </u>	<u>-</u>	<u>-</u>	6,161,652						
Total assets at fair value/NAV	\$ 33,538,433	<u>\$ - </u>	<u>\$ -</u>	<u>\$ - </u>	\$ 33,538,433						
b. Liabilities at fair value: Derivative liabilities	<u>\$</u> -	\$ -	\$ -	\$ -							
Total liabilities at fair value	\$ -	<u>\$ - </u>	\$ -	\$ -	\$ -						

	December 31, 2018										
Description for Each Class of Asset or Liability	(Level 1)	(Level 2)	(Level 3)	Net Asset Value (NAV)	Total						
Assets at fair value: Perpetual preferred stock: Industrial and misc Parent, subsidiaries, and affiliates	\$ - -	\$ - 	\$ - 	\$ - 	\$ - 						
Total perpetual preferred stocks											
Bonds: U.S. governments Industrial and misc Hybrid securities Parent, subsidiaries, and affiliates	- - - -	- - - -	- - - -	- - - -	- - - -						
Total bonds											
Common stock: Industrial and misc Parent, subsidiaries, and affiliates	11,621,975	- 	- -	- 	11,621,975						
Total common stock	11,621,975				11,621,975						
Derivative assets: Interest rate contracts Foreign exchange contracts Credit contracts Commodity futures contracts Commodity forward contracts	- - - - -	- - - - -	- - - - -	- - - - -	- - - - -						
Total derivatives	-	-	-	-	-						
Money-market funds Separate account assets	7,234,802	<u>-</u>	<u>-</u>	<u>-</u>	7,234,802						
Total assets at fair value/NAV	\$ 18,856,777	<u>\$ -</u>	\$ -	<u>\$ - </u>	\$ 18,856,777						
b. Liabilities at fair value:			•								
Derivative liabilities	<u>\$ -</u>	\$ -	\$ -	<u>\$ - </u>							
Total liabilities at fair value	<u>\$</u> -	\$ -	\$ -	\$ -	\$ -						

There were no transfers between Levels 1 and 2 during the three months ended March 31, 2019 and the year ended December 31, 2018.

- (2) The Company does not have any financial assets with a fair value hierarchy of Level 3 that were measured and reported at fair value for the three months ended March 31, 2019 and the year ended December 31, 2018.
- (3) Transfers between fair value hierarchy levels, if any, are recorded as of the beginning of the reporting period in which the transfer occurs. There were no transfers between Levels 1, 2 or 3 of any financial assets or liabilities during the three months ended March 31, 2019 and the year ended December 31, 2018.
- (4) The Company has no investments reported with a fair value hierarchy of Level 2 or Level 3 as of March 31, 2019 and the year ended December 31, 2018 and therefore have no valuation technique to disclose.
- (5) The Company has no derivative assets and liabilities to disclose.
- **B.** Fair Value Combination Not applicable.

C. Aggregate Fair Value Hierarchy

The aggregate fair value by hierarchy of all financial instruments as of March 31, 2019 and December 31, 2018, is presented in the table below:

				March 31, 2019)				
Types of Financial Investment	Aggregate Fair Value	Admitted Assets	(Level 1)	(Level 2)	(Level 3)	Net Asset Value (NAV)		Not Practicab (Carrying Valu	
U.S. government and agency securities	\$ 82,923,696	\$ 82,477,643	\$ 52,305,141	\$ 30,618,555	\$ -	\$	-	\$	-
State and agency municipal securities	23,451,072	22,727,361	-	23,451,072	-		-		-
City and county municipal securities	16,607,187	16,095,288	-	16,607,187	-		-		-
Corporate debt securities	86,198,919	86,228,071	-	86,198,919	-		-		-
Cash equivalents	11,953,145	11,953,145	11,953,145	-	-		-		-
Equity (including marketable common stock)	27,376,781	27,376,781	27,376,781				-		
Total bonds, cash equivalents and equity (including marketable common stocks)	\$ 248,510,800	\$ 246,858,289	\$ 91,635,067	\$ 156,875,733	\$ -	\$		\$	
				December 31, 20	18				
Types of Financial Investment	Aggregate Fair Value	Admitted Assets	(Level 1)	(Level 2)	(Level 3)	Net	Asset Value (NAV)		racticable ving Value)
U.S. government and agency securities	\$ 83,591,512	\$ 84.249.909	\$ 52.476.195	\$ 31.115.317	\$ -	\$	_	\$	_
State and agency municipal securities	22,396,056	, . , ,	,,	22,396,056	•	•	_	•	-
		22.220.313	-						
		22,228,375 16.167.397	-		-		-		-
City and county municipal securities	16,270,482	16,167,397	-	16,270,482	-		-		-
City and county municipal securities Corporate debt securities	16,270,482 91,000,305	16,167,397 92,280,638	- - - 7.234.802		-		-		-
City and county municipal securities	16,270,482	16,167,397	7,234,802 11,621,975	16,270,482	- - - -		-		- -
City and county municipal securities Corporate debt securities Cash equivalents	16,270,482 91,000,305 7,234,802	16,167,397 92,280,638 7,234,802	, - ,	16,270,482	- - -		- - -		- - -

- **D.** Not Practicable to Estimate Fair Value Not applicable.
- E. Investments Measured Using the NAV Practical Expedient Not applicable.

21. OTHER ITEMS

The Company is now including money-market funds in the 2019 Note 20A (1) Fair Value Measurements at Reporting Date table. The Company has elected to present similar activity in the 2018 Note 20A (1) Fair Value Measurements at Reporting Date table for comparability. Similarly, the Company is now including cash equivalents (which includes money-market funds) in the 2019 Note 20C Aggregate Fair Value Hierarchy table. The Company has elected to present similar activity in the 2018 Note 20C Aggregate Fair Value Hierarchy table for comparability.

A–H. No significant change.

22. EVENTS SUBSEQUENT

Subsequent events have been evaluated through May 14, 2019, which is the date these statutory basis financial statements were available for issuance.

There are no recognized or non-recognized Type I or Type II events subsequent to March 31, 2019, that require recognition or disclosure.

23. REINSURANCE

A-D. No significant change.

24. RETROSPECTIVELY RATED CONTRACTS AND CONTRACTS SUBJECT TO REDETERMINATION

A-B. No significant change.

C. Pursuant to the ACA, the Company's commercial business is subject to retrospectively rated features based on the actual medical loss ratios experienced on the commercial lines of business. The formula is calculated pursuant to the ACA guidance. The total amount of direct premiums written for the commercial lines of business subject to the retrospectively rated features was \$2,046,309 and \$9,770,334, representing 1% of total direct premiums written as of March 31, 2019 and December 31, 2018.

Pursuant to the ACA, the Company's Medicare business is subject to retrospectively rated features based on the actual medical loss ratios experienced on the Medicare line of business. The formula is calculated pursuant to the ACA guidance. The total amount of direct premiums written for the Medicare line of business subject to the retrospectively rated features was \$196,035,848 and \$625,746,989, representing 61% and 54% of total direct premiums written as of March 31, 2019 and December 31, 2018, respectively.

The Company has Medicare Part D risk-corridor amounts from CMS which are subject to a retrospectively rated feature related to Part D premiums. The Company has estimated accrued retrospective premiums related to certain Part D premiums based on guidelines determined by CMS. The formula is tiered and based on the bid medical loss ratio. The amount of Medicare Part D direct premiums written subject to the retrospectively rated feature was \$6,604,793 and \$26,800,137 representing 2% of total direct premiums written for March 31, 2019 and December 31, 2018.

CMS has released the final Medicaid Managed Care Rule which is subject to each State's administration elections. This rule is the first major update to the Medicaid Managed Care regulations in more than a decade. Many items including a minimum loss ratio requirement were implemented for contracts with an effective date starting on or after July 1, 2017 while other elements of the regulation will be implemented over the following decade. Pursuant to the regulations, for contracts effective on or after July 1, 2017 premiums associated with the Company's Medicaid line of business is subject to retrospectively rated features based on the actual medical loss ratios experienced on this product. The calculation is pursuant to the Medicaid Managed Care guidance. The total amount of direct premiums written for the Medicaid line of business for which a portion is subject to the retrospectively rated features was \$123,111,434 and \$526,685,356, representing 38% and 45% of total direct premiums written as of March 31, 2019 and December 31, 2018, respectively.

D. The Company is required to maintain a specific minimum loss ratio on the Medicare lines of business. The following table discloses the minimum medical loss ratio rebate liability which is included in aggregate health policy reserves in the statutory basis statements of admitted assets, liabilities, and capital and surplus for the three months ended March 31, 2019 and the year ended December 31, 2018:

	1	1 2 Small Group		4 Other Categories	5
	Individual	Employer	Employer	with Rebates	Total
Prior reporting year					
(1) Medical loss ratio rebates incurred	\$ -	\$ -	\$ 4,240	\$ -	\$ 4,240
(2) Medical loss ratio rebates paid	-	-	4,240	5,639,093	5,643,333
(3) Medical loss rebates unpaid	-	-	-	2,190,529	2,190,529
(4) Plus reinsurance assumed amounts	XXX	XXX	XXX	XXX	-
(5) Less reinsurance ceded amounts	XXX	XXX	XXX	XXX	-
(6) Rebates unpaid net of reinsurance	XXX	XXX	XXX	XXX	2,190,529
Current reporting year-to-date					
(7) Medical loss ratio rebates incurred	-	-	-	170,392	170,392
(8) Medical loss ratio rebates paid	-	-	-	2,190,529	2,190,529
(9) Medical loss rebates unpaid	-	-	-	170,392	170,392
(10) Plus reinsurance assumed amounts	XXX	XXX	XXX	XXX	-
(11) Less reinsurance ceded amounts	XXX	XXX	XXX	XXX	-
(12) Rebates unpaid net of reinsurance	XXX	XXX	XXX	XXX	170,392

E. Risk-Sharing Provisions of the Affordable Care Act

(1) The Company has accident and health insurance premiums in 2019 and 2018 subject to the risk-sharing provisions of the ACA.

The ACA imposed fees and premium stabilization provisions on health insurance issuers offering comprehensive commercial health insurance. The three premium stabilization programs are commonly referred to as the 3Rs – risk adjustment, reinsurance, and risk corridors.

Risk Adjustment – The permanent risk adjustment program, designed to mitigate the potential impact of adverse selection and provide stability for health insurance issuers, applies to all non-grandfathered not subject to transitional relief in the individual and small group markets both inside and outside of the insurance exchanges. Premium adjustments pursuant to the risk adjustment program are accounted for as premium subject to redetermination and user fees are accounted for as assessments.

Reinsurance – The transitional reinsurance program was designed to protect issuers in the individual market from an expected increase in large claims due to the elimination of preexisting condition limitations. The transitional reinsurance program was effective from 2014 through 2016 and applied to all issuers of major medical commercial products and third party administrators. Contributions attributable to enrollees in ACA compliant individual plans, including program administrative costs, were accounted for as ceded premium and payments received were accounted for as ceded benefit recoveries. The portion of the individual contributions earmarked for the U.S. Treasury was accounted for as an assessment. Contributions made for enrollees in fully insured plans other than ACA compliant individual plans, including program administrative costs and payments to the U.S. Treasury, were treated as assessments.

Risk Corridors – The temporary risk corridors program, designed to provide some aggregate protection against variability for issuers in the individual and small group markets during the period 2014 through 2016, applied to Qualified Health Plans in the individual and small group markets both inside and outside of the insurance exchanges. Premium adjustments pursuant to the risk corridors program were accounted for as premium adjustments for retrospectively rated contracts.

(2) The following table presents the current year impact of risk-sharing provisions of the ACA on assets, liabilities and operations.

a.	Permanent ACA Risk Adjustment Program	Mar	ch 31, 2019
	<u>Assets</u>		
	 Premium adjustments receivable due to ACA Risk Adjustment (including high-risk pool payments) 	\$	113,270
	<u>Liabilities</u>		
	2. Risk adjustment user fees payable for ACA Risk Adjustment		3,418
	Premium adjustments payable due to ACA Risk Adjustment (including high risk pool premium)		78,950
	Operations (Revenue & Expense)		
	4. Reported as revenue in premium for accident and health		474 507
	contracts (written/collected) due to ACA Risk Adjustment 5. Reported in expenses as ACA risk adjustment user fees		171,507
	(incurred/paid)		562
b.	Transitional ACA Reinsurance Program		
	Assets		
	Amounts recoverable for claims paid due to ACA Reinsurance	\$	-
	2. Amounts recoverable for claims unpaid due to ACA Reinsurance (Contra Liability)		-
	Amounts receivable relating to uninsured plans for		
	contributions for ACA Reinsurance		-
	<u>Liabilities</u>		
	Liabilities for contributions payable due to ACA Reinsurance not reported as ceded premium		
	Ceded reinsurance premiums payable due to ACA Reinsurance		-
	6. Liability for amounts held under uninsured plans contributions		
	for ACA Reinsurance		-
	Operations (Revenue & Expense)		
	7. Ceded reinsurance premiums due to ACA Reinsurance		-
	8. Reinsurance recoveries (income statement) due to ACA		975
	reinsurance payments or expected payments 9. ACA Reinsurance contributions - not reported as ceded premium		-
c.	Temporary ACA Risk Corridors Program		
	<u>Assets</u>		
	1. Accrued retrospective premium due to ACA Risk Corridors	\$	-
	<u>Liabilities</u>		
	Reserve for rate credits or policy experience rating refunds due to ACA Risk Corridors		-
	Operations (Revenue & Expense)		
	3. Effect of ACA Risk Corridors on net premium income (paid/received)		-
	4. Effect of ACA Risk Corridors on change in reserves for rate credits		-

The following table is a rollforward of prior year ACA risk-sharing provisions for asset and liability balances, along with reasons for adjustments to prior year balances.

					Diffe	rences	Adju	stments		alances as of rting Date	
	the Pr on Busin before De of the F	d During ior Year ess Written ecember 31 Prior Year	the Cur on Busing before De of the P	Received or Paid as of the Current Year on Business Written before December 31 of the Prior Year		Prior Year Prior Year Accrued Accrued Less Less Payments Payments (Col 1 - 3) (Col 2 - 4)		To Prior Year Balances		Cumulative Balance from Prior Years (Col 1 - 3 + 7)	Cumulative Balance from Prior Years (Col 2 - 4 + 8)
	1 Receivable	2 (Payable)	3 Receivable	4 (Payable)	5 Receivable	6 (Payable)	7 Receivable	8 (Payable)	Ref	9 Receivable	10 (Payable)
Permanent ACA Risk Adjustment Program											
Premium Adjustment Receivable (including high-risk pool payments) Premium Adjustment (Payable)	\$ -	\$ -	\$ -	\$ -	\$ -	\$ -	\$ 42,677	\$ -	Α	\$ 42,677	\$ -
(including high-risk pool premium)		(137,187)				(137,187)		137,187	В		
Subtotal ACA Permanent Risk Adjustment Program		_(137,187)				(137,187)	42,677	137,187		42,677	
Transitional ACA Reinsurance Program Amounts recoverable for claims paid Amounts recoverable for claims	1,235	-	2,210	-	(975)	-	975	-	С	-	-
unpaid (contra liability)	-	-	-	-	-	-	-	-	D	-	-
Amounts receivable relating to uninsured plans Liabilities for contributions payable due to ACA Reinsurance—not	-	-	-	-	-	-	-	-	E	-	-
reported as ceded premium	-	-	-	-	-	-	-	-	F G	-	-
 Ceded reinsurance premiums payable Liability for amounts held under 	-	-	-	-	-	-	-	-	_	-	-
uninsured plans									Н		
 Subtotal ACA Transitional Reinsurance Program 	1,235		2,210		(975)		975				
Temporary ACA Risk Corridors Program Accrued retrospective premium Reserve for rate credits or policy	-	-	-	-	-	-	-	-	I	-	-
experience rating refunds									J		
Subtotal ACA Risk Corridors Program											
d. Total for ACA Risk-Sharing Provisions	\$ 1,235	\$ (137,187)	\$ 2,210	\$ -	\$ (975)	\$ (137,187)	\$ 43,652	\$ 137,187		\$ 42,677	\$ -
Explanation of Adjustments											

(4) The Company does not have any risk corridor receivables or payables to present in the table below.

	Accrued	Durin	g the Prior	Received	Business Written Before December 31 of the Prior Year		ACCIUEU ACCIUEU		Adjustments			Unsettled Balances as of the Reporting Date		
	Year on B Before D	Busine	ess Written ber 31 of	Business \ December					To Prior To Prior Year Year Balances Balances			Cumulative Balance from Prior Years (Col 1–3+7)	Cumulative Balance from Prior Years (Col 2-4+8)	
	1		2	3	4	5		6	7	8		9	10	
Risk Corridors Program Year:	Receivab	ole	(Payable)	Receivable	(Payable)	Receiva	ble	(Payable)	Receivable	(Payable)	Ref	Receivable	(Payable)	
a. 2014														
1. Accrued retrospective premium	\$ -	\$	-	\$ -	\$ -	\$	-	\$ -	\$ -	\$ -	Α	\$ -	\$ -	
Reserve for rate credits or policy experience rating refunds	-		-	-	-		-	-	-	-	В	-	-	
b. 2015														
1. Accrued retrospective premium	-		-	-	-		-	-	-	-	С	-	-	
Reserve for rate credits or policy experience rating refunds	-		-	-	-		-	-	-	-	D	-	-	
c. 2016														
1. Accrued retrospective premium	-		-	-	-		-	-	-	-	Ε	-	-	
Reserve for rate credits or policy experience rating refunds	-		-	-	-		-	-	-	-	F	-	-	
d. Total for Risk Corridors	\$ -	\$	-	\$ -	\$ -	\$	-	\$ -	\$ -	\$ -		\$ -	\$ -	

Explanation of Adjustments

В.

C.

E.

B. The risk adjustment payable as of March 31, 2019 was adjusted based on estimated state risk transfer factors by risk pool utilizing paid claims through December 31, 2018. The risk adjustment payable as of December 31, 2018 utilized paid claims through October 31, 2018. The adjustment to the December payable balance reflects the impact of the additional two months of paid claim information on the expected payable at the legal entity, state and market level. C. Actual reinsurance receipts exceeded anticipated results due to a higher final coinsurance rate.

D. N/A

E. N/A

F. N/A

G. N/A

H. N/A

J. N/A

J. N/A

(5) The following table discloses ACA risk corridor receivable balances by risk corridor program year.

		1	l	2			3		4		5		6
Risk Corridors Program Year:		Estimated Amount to be Filed or Final Amount Filed with CMS		Non-Accrued Amounts for Impairment or Other Reasons		Amounts received from CMS		Asset Balance (Gross of Non- admissions) (1-2-3)		Non-admitted Amount		Net Admitted Asset (4-5)	
	a. 2014	\$	764	\$	636	\$	128	\$	-	\$	-	\$	-
	b. 2015		-		-		-		-		-		-
	c. 2016		-		-		-		-		-		
	d. Total (a+b+c)	\$	764	\$	636	\$	128	\$	-	\$	-	\$	-

25. CHANGE IN INCURRED CLAIMS AND CLAIMS ADJUSTMENT EXPENSES

Changes in estimates related to the prior year incurred claims are included in total hospital and medical expenses in the current year in the statutory basis statements of operations. The following tables disclose paid claims, incurred claims, and the balance in the claims unpaid, accrued medical incentive pool and bonus amounts, aggregate health claim reserves, health care and other amounts receivable and reinsurance recoverables at March 31, 2019 and December 31, 2018:

	March 31, 2019								
		Current Year Incurred Claims	Prior Years Incurred Claims	Total					
Beginning of year claim reserve Paid claims—net of health care receivables*	\$	-	\$(118,666,267)	\$(118,666,267)					
and reinsurance recoveries collected End of year claim reserve		179,787,360 115,741,405	73,336,484 23,858,099	253,123,844 139,599,504					
Incurred claims excluding the change in health care receivables and reinsuance recoverables as presented below		295,528,765	(21,471,684)	274,057,081					
Beginning of year health care receivables* and reinsurance recoverables End of year health care receivables* and reinsurance recoverables		- (17,104,364)	32,174,030 (16,478,508)	32,174,030 (33,582,872)					
Total incurred claims	\$	278,424,401	\$ (5,776,162)	\$ 272,648,239					

^{*}Health care receivables excludes provider loans and advances not yet expensed of \$714 and \$0 for 2019 and 2018, respectively.

	December 31, 2018									
		Current Year Incurred Claims	Prior Ye Incurro Claim	ed	Total					
Beginning of year claim reserve Paid claims—net of health care receivables*	\$	-	\$(103,441	,185)	\$(103,441,185)					
and reinsurance recoveries collected End of year claim reserve	_	885,091,656 115,869,226	81,926 2,797	,	967,018,454 118,666,267					
Incurred claims excluding the change in health care receivables and reinsuance recoverables as presented below		1,000,960,882	(18,717	,346)	982,243,536					
Beginning of year health care receivables* and reinsurance recoverables End of year health care receivables* and reinsurance recoverables		- (29,743,448)	26,719 (2,430	,	26,719,627 (32,174,030)					
Total incurred claims	\$	971,217,434	\$ 5,571		\$ 976,789,133					

^{*}Health care receivables excludes provider loans and advances not yet expensed of \$0 and \$123 for 2018 and 2017, respectively.

The liabilities for claims unpaid, accrued medical incentive pool and bonus amounts, aggregate health claim reserves, net of health care receivable and reinsurance recoverables as of December 31, 2018 was \$86,492,237. As of March 31, 2019, \$73,336,484 has been paid for incurred claims attributable to insured events of prior years. Reserves remaining for prior years, net of healthcare receivable and reinsurance recoverables are now \$7,379,591 as a result of re-estimation of unpaid claims. Therefore, there has been

\$5,776,162 favorable prior year development since December 31, 2018 to March 31, 2019. The primary drivers consist of favorable development as a result of a change in the provision for adverse deviations in experience of \$4,726,198, \$296,935 in retroactivity for inpatient, outpatient, physician, and pharmacy claims, \$1,445,229 in pharmacy rebates and \$603,119 in risk share; partially offset by unfavorable development in reinsurance of \$1,340,006. At December 31, 2018, the Company recorded \$5,571,699 unfavorable prior year development related to \$6,217,608 in retroactivity for inpatient, outpatient, physician, and pharmacy claims and \$2,817,768 in ARO recoveries; partially offset by favorable development as a result of a change in the provision for adverse deviations in experience of \$3,940,798. Original estimates are increased or decreased, as additional information becomes known regarding individual claims, which could have an impact to the accruals for medical loss ratio rebates and retrospectively rated contracts. As a result of the prior year effects, on a regular basis, the Company adjusts revenue and the corresponding liability and/or receivable related to retrospectively rated policies and the impact of the change is included as a component of change in unearned premium reserves and reserve for rate credits in the statutory basis statements of operations.

The Company incurred claims adjustment expenses of \$13,270,000 and \$49,941,411 for the three months ended March 31, 2019 and the year ended December 31, 2018, respectively. These costs are included in the management service fees paid by the Company to UHS as a part of its management agreement. The following tables disclose paid claims adjustment expense ("CAE"), incurred CAE, and the balance in the unpaid claim adjustment expenses reserve for the three months ended March 31, 2019 and the year ended December 31, 2018:

	N	larch 31, 2019	Dec	cember 31, 2018
Total claims adjustment expenses incurred Less current year unpaid claims adjustment expenses Add prior year unpaid claims adjustment expenses	\$	13,270,000 (1,062,240) 916,943	\$	49,941,411 (916,943) 965,946
Total claims adjustment expenses paid	\$	13,124,703	\$	49,990,414

26. INTERCOMPANY POOLING ARRANGEMENTS

A-G. No significant change.

27. STRUCTURED SETTLEMENTS

A-B. No significant change.

28. HEALTH CARE AND OTHER AMOUNTS RECEIVABLE

A-B. No significant change.

29. PARTICIPATING POLICIES

No significant change.

30. PREMIUM DEFICIENCY RESERVES

The following table summarizes the Company's premium deficiency reserves as of March 31, 2019 and December 31, 2018:

	Mar	ch 31, 2019
1. Liability carried for premium deficiency reserves	\$	902,000
2. Date of the most recent evaluation of this liability	(3/31/2019
3. Was anticipated investment income utilized in this calculation?	Yes	No
	Decer	nber 31, 2018
1. Liability carried for premium deficiency reserves	\$	-
2. Date of the most recent evaluation of this liability	1	2/31/2018
3. Was anticipated investment income utilized in this calculation?	Yes X	. No

Premium deficiency reserves are included in aggregate health policy reserves in the statutory basis statements of admitted assets, liabilities and capital and surplus.

31. ANTICIPATED SALVAGE AND SUBROGATION

No significant change.

GENERAL INTERROGATORIES

PART 1 - COMMON INTERROGATORIES

GENERAL

1.1	Did the reporting entity experience any material transactions requiring the filing of Disclosure of Material Transactions with the State of Domicile, as required by the Model Act?	Yes [] No [X]				
1.2	If yes, has the report been filed with the domiciliary state?	Yes [] No []				
2.1	Has any change been made during the year of this statement in the charter, by-laws, articles of incorporation, or deed of settlement of the reporting entity?					
2.2	If yes, date of change:					
3.1	Is the reporting entity a member of an Insurance Holding Company System consisting of two or more affiliated persons, one or more of which is an insurer? If yes, complete Schedule Y, Parts 1 and 1A.	Yes [X] No []				
3.2	Have there been any substantial changes in the organizational chart since the prior quarter end?	Yes [X] No []				
3.3	If the response to 3.2 is yes, provide a brief description of those changes.	100 [X] 110 []				
0.0	Handles Merger Sub, Inc., a Delaware corporation, merged with and into HealthMarkets, Inc., a Delaware corporation, with HealthMarkets, Inc. being the surviving entity in the merger. As a result of the merger, HealthMarkets, Inc. became a wholly owned subsidiary of Golden Rule Financial Corporation, a Delaware corporation.					
	HealthMarkets, Inc. owns 100% of the equity interests in HealthMarkets NewCo, Inc., a Delaware corporation, which owns 100% of the membership interests in HMI NewCo, LLC, a Delaware limited liability company.					
	HealthMarkets, Inc. is the sole member of HealthMarkets, LLC, a Delaware limited liability company. HealthMarkets, LLC owns 100% of the membership interests/equity interests in:					
	Grapevine Finance LLC, a Delaware limited liability company Mid-West National Life Insurance Company of Tennessee, a Texas corporation and insurance company United Group Reinsurance, Inc., a Turks & Caicos corporation UICI Funding Corp. 2, a Delaware corporation					
	United Management Services, Inc., a New York corporation HealthMarkets Group, Inc., a Delaware corporation, which owns 100% of the equity interests in:					
	HealthMarkets Services, Inc., a Delaware corporation The Chesapeake Life Insurance Company, an Oklahoma corporation and insurance company HealthMarkets Insurance Agency, Inc., a Delaware corporation, which owns 100% of the equity interests in: Benefitter Insurance Solutions, Inc., a Delaware corporation TeamUP Insurance Services, Inc., a California corporation Excelsior Insurance Brokerage, Inc., a Delaware corporation					
	HealthMarkets, LLC owns an 80% membership interest in Benefit Administration for the Self Employed, L.L.C., an lowa limited liability company. The remaining 20% is owned by an individual manager of the entity.					
3.4	Is the reporting entity publicly traded or a member of a publicly traded group?	Yes [X] No []				
3.5	If the response to 3.4 is yes, provide the CIK (Central Index Key) code issued by the SEC for the entity/group.					
4.1	Has the reporting entity been a party to a merger or consolidation during the period covered by this statement?					
4.2	If yes, provide the name of the entity, NAIC Company Code, and state of domicile (use two letter state abbreviation) for any entity that has ceased to exist as a result of the merger or consolidation.					
	1 Name of Entity NAIC Company Code State of Domicile					
	Than to Emaily State of State					
5.	If the reporting entity is subject to a management agreement, including third-party administrator(s), managing general agent(s), attorney-in-fact, or similar agreement, have there been any significant changes regarding the terms of the agreement or principals involved? Yes [If yes, attach an explanation.] No [X] N/A []				
6.1	State as of what date the latest financial examination of the reporting entity was made or is being made.	12/31/2014				
6.2	State the as of date that the latest financial examination report became available from either the state of domicile or the reporting entity. This date should be the date of the examined balance sheet and not the date the report was completed or released.	12/31/2014				
6.3	State as of what date the latest financial examination report became available to other states or the public from either the state of domicile or the reporting entity. This is the release date or completion date of the examination report and not the date of the examination (balance sheet date).	06/06/2016				
6.4	By what department or departments?					
6.5	Rhode Island Department of Business Regulation Have all financial statement adjustments within the latest financial examination report been accounted for in a subsequent financial statement filed with Departments? Yes [] No [] N/A [X]				
6.6	Have all of the recommendations within the latest financial examination report been complied with?] No [] N/A [X]				
7.1	Has this reporting entity had any Certificates of Authority, licenses or registrations (including corporate registration, if applicable) suspended or revoked by any governmental entity during the reporting period?	Yes [] No [X]				
7.2	If yes, give full information:					
8.1	Is the company a subsidiary of a bank holding company regulated by the Federal Reserve Board?	Yes [] No [X]				
8.2	If response to 8.1 is yes, please identify the name of the bank holding company.					
8.3	Is the company affiliated with one or more banks, thrifts or securities firms?	Yes [X] No []				
8.4	If response to 8.3 is yes, please provide below the names and location (city and state of the main office) of any affiliates regulated by a federal regulatory services agency [i.e. the Federal Reserve Board (FRB), the Office of the Comptroller of the Currency (OCC), the Federal Deposit Insurance Corporation (FDIC) and the Securities Exchange Commission (SEC)] and identify the affiliate's primary federal regulator.					

		•		
2	3	4	5	6
Location (City, State)	FRB	OCC	FDIC	SEC
Salt Lake City, UT	NO	NO	YES	NO
,,				
		(-3),	2 3 4 Location (City, State) FRB OCC	2 3 4 5 Location (City, State) FRB OCC FDIC

GENERAL INTERROGATORIES

9.11	Are the senior officers (principal executive officer, principal financial officer, principal accounting officer or controller similar functions) of the reporting entity subject to a code of ethics, which includes the following standards?	sonal and professional	Yes [Х]	No	[]	
			V .			r v 1	
9.2 9.21	Has the code of ethics for senior managers been amended?		res [J	I INO) [X]	
9.3 9.31	Have any provisions of the code of ethics been waived for any of the specified officers?		. Yes []	l No	[X]	
	FINANCIAL						
10.1 10.2	Does the reporting entity report any amounts due from parent, subsidiaries or affiliates on Page 2 of this statement If yes, indicate any amounts receivable from parent included in the Page 2 amount:						
	INVESTMENT						
11.1 11.2	Were any of the stocks, bonds, or other assets of the reporting entity loaned, placed under option agreement, or other use by another person? (Exclude securities under securities lending agreements.) If yes, give full and complete information relating thereto:	nerwise made available for	_ Yes [.]	l No	[X]	
12.	Amount of real estate and mortgages held in other invested assets in Schedule BA:						
13.	Amount of real estate and mortgages held in short-term investments:						
14.1 14.2	Does the reporting entity have any investments in parent, subsidiaries and affiliates?		Yes [J	l No) [X]	
		1 Prior Year-End Book/Adjusted Carrying Value		Воо	k/Ad	Quarte ljusted Value	
14.21	Bonds	\$0					
	Preferred Stock						
	Common Stock						
	Short-Term Investments						
14.25	Mortgage Loans on Real Estate	\$0					
	All Other						
	Total Investment in Parent, Subsidiaries and Affiliates (Subtotal Lines 14.21 to 14.26)						
45.4	Has the reporting entity entered into any hedging transactions reported on Schedule DB?		V I			r v 1	
15.1 15.2	If yes, has a comprehensive description of the hedging program been made available to the domiciliary state?						
16.	For the reporting entity's security lending program, state the amount of the following as of the current statement date	e:					
	16.1 Total fair value of reinvested collateral assets reported on Schedule DL, Parts 1 and 2		\$				0
	16.2 Total book adjusted/carrying value of reinvested collateral assets reported on Schedule DL, F	arts 1 and 2	\$				0
	16.3. Total payable for equities landing reported on the liability page.						

GENERAL INTERROGATORIES

	1				2			
Dank of Now York Ma	Name of Custo	dian(s)	Claballia	iditu Camuiaaa	Custodian Addi	ress	10006	
For all agreements th location and a comple		th the requirements of the NAI	C Financial Co	ndition Examine	rs Handbook, p	provide the name,		
1 Name	(s)	2 Location(s)		(3 Complete Expla	nation(s)		
Have there been any If yes, give full inform		name changes, in the custodia	an(s) identified	in 17.1 during th	e current quarte	er?	Yes	[] No
1		2		3		4		
Old Cust	odian	New Custodian	Dat	te of Change		Reason		
make investment dec	isions on behalf of t ccess to the investr 1	restment advisors, investment the reporting entity. For assets ment accounts"; "handle sec	that are managurities"]	ged internally by				
Internally Managed	Name of Firm	or Individual		liation				
o ga	Wanagement Inc							
Deutsche Investment	Management Americ	as Inc.	U					
Deutsche Investment 17.5097 For those firr designated v	Management America ms/individuals listed vith a "U") manage i	In the table for Question 17.5	do any firms/ig entity's assets	ndividuals unaffi			. Yes	[X] No
Deutsche Investment 17.5097 For those fin designated v 17.5098 For firms/ind	Management America	as Inc.	do any firms/ii g entity's assets	ndividuals unaffi	ne table for Que	estion 17.5, does the		
Deutsche Investment 17.5097 For those firr designated v 17.5098 For firms/ind total assets of the total	Management America ms/individuals listed vith a "U") manage r ividuals unaffiliated under management	In the table for Question 17.5 more than 10% of the reporting with the reporting entity (i.e. di	do any firms/ing entity's assets esignated with f the reporting	ndividuals unaffile? a "U") listed in the entity's assets?	ne table for Que	estion 17.5, does the	. Yes	
Deutsche Investment 17.5097 For those firr designated v 17.5098 For firms/ind total assets of the total	Management America ms/individuals listed vith a "U") manage r ividuals unaffiliated under management	In the table for Question 17.5 more than 10% of the reporting with the reporting entity (i.e. draggregate to more than 50% of	do any firms/ing entity's assets esignated with f the reporting	ndividuals unaffile? a "U") listed in the entity's assets?	ne table for Que	estion 17.5, does the	. Yes	[X] No
Deutsche Investment 17.5097 For those firm designated v 17.5098 For firms/ind total assets of the second total assets of the se	Management America ms/individuals listed vith a "U") manage r ividuals unaffiliated under management ividuals listed in the	In the table for Question 17.5 more than 10% of the reporting with the reporting entity (i.e. draggregate to more than 50% or table for 17.5 with an affiliation	do any firms/ii y entity's assets esignated with of the reporting n code of "A" (a	a "U") listed in the entity's assets?	(unaffiliated), pr	rovide the information for	. Yes	5 Investme Managem Agreeme
Deutsche Investment 17.5097 For those firm designated v 17.5098 For firms/ind total assets of those firms or indicable below. 1 Central Registration Depository Number	Management America	In the table for Question 17.5 more than 10% of the reporting with the reporting entity (i.e. diaggregate to more than 50% of table for 17.5 with an affiliation	do any firms/ii g entity's assets esignated with of the reporting	a "U") listed in the entity's assets?	(unaffiliated), pr	rovide the information for 4 Registered With	. Yes	5 Investme Managem Agreeme (IMA) File
Deutsche Investment 17.5097 For those firm designated v 17.5098 For firms/ind total assets of For those firms or ind table below. 1 Central Registration	Management America ms/individuals listed with a "U") manage in ividuals unaffiliated under management ividuals listed in the JPMorgan Investme Deutsche Investme	In the table for Question 17.5 more than 10% of the reporting with the reporting entity (i.e. da aggregate to more than 50% of table for 17.5 with an affiliation 2 Name of Firm or Individual ent Management Inc.	do any firms/ii y entity's assets esignated with of the reporting n code of "A" (i	a "U") listed in the entity's assets? affiliated) or "U" Legal Entity 549300W78QHV4 CZ83K4EEEX8QV	(unaffiliated), programme table for Que	rovide the information for Registered With SEC	. Yes	5 Investme Managem Agreeme (IMA) File N0
Deutsche Investment 17.5097 For those firm designated v 17.5098 For firms/ind total assets of the second total assets of total assets	Management America ms/individuals listed vith a "U") manage in viduals unaffiliated under management ividuals listed in the JPMorgan Investme Deutsche Investme	In the table for Question 17.5 more than 10% of the reporting with the reporting entity (i.e. draggregate to more than 50% of table for 17.5 with an affiliation 2 Name of Firm or Individual and Management Inc.	do any firms/ii y entity's assets esignated with of the reporting n code of "A" (a	a "U") listed in the entity's assets? affiliated) or "U" Legal Entity 549300W780HV4 CZ83K4EEEX80V	(unaffiliated), programme table for Que	rovide the information for 4 Registered With SEC SEC	. Yes	5 Investme Managem Agreeme (IMA) File NO
Deutsche Investment 17.5097 For those firr designated v 17.5098 For firms/ind total assets of those firms or indicable below. 1 Central Registration Depository Number 107038 104518 104518 104518 1055 1055 1055 1055 1055 1055 1055 1	Management America ms/individuals listed vith a "U") manage i ividuals unaffiliated under management ividuals listed in the JPMorgan Investme Deutsche Investme uirements of the Pu GI securities, the rep n necessary to perm available. or is current on all c s an actual expecta	In the table for Question 17.5 more than 10% of the reporting with the reporting entity (i.e. draggregate to more than 50% of table for 17.5 with an affiliation 2 Name of Firm or Individual ent Management Inc	do any firms/ii y entity's assets esignated with of the reporting n code of "A" (i	a "U") listed in the entity's assets?	(unaffiliated), programme table for Que	Registered With SEC	the Yes	5 Investme Managem Agreeme (IMA) File NO
Deutsche Investment 17.5097 For those firm designated v 17.5098 For firms/ind total assets of those firms or indicable below. 1 Central Registration Depository Number 107038 104518 104518 1050 1050 1050 1050 1050 1050 1050 1	Management America ms/individuals listed vith a "U") manage i ividuals unaffiliated under management ividuals listed in the JPMorgan Investme Deutsche Investme Deutsche Investme uirements of the Pu GI securities, the rein necessary to permavailable. or is current on all cost an actual expectaty self-designated 5 LGI securities, the rein sepurchased prior to the properties of the prope	In the table for Question 17.5 more than 10% of the reporting with the reporting entity (i.e. draggregate to more than 50% of table for 17.5 with an affiliation 2 Name of Firm or Individual and Management Incompany and Procedures Manual corting entity is certifying the foilt a full credit analysis of the sontracted interest and principal tion of ultimate payment of all GI securities?	do any firms/ii y entity's assets esignated with of the reporting n code of "A" (i	a "U") listed in the entity's assets?	ine table for Que (unaffiliated), pi 3 Identifier (LEI) IXMM6K69 (CT3B128 /sis Office been designated 5GI C CRP credit ra al. f-designated PL security. capacity as a NI	Registered With SEC	the Yes	5 Investme Managem Agreeme (IMA) File NO

GENERAL INTERROGATORIES

PART 2 - HEALTH

1. Operating Percentages:

	1.1 A&H loss percent	 87.1 %
	1.2 A&H cost containment percent	 2.4 %
	1.3 A&H expense percent excluding cost containment expenses	 9.2 %
2.1	Do you act as a custodian for health savings accounts?	 Yes [] No [X]
2.2	If yes, please provide the amount of custodial funds held as of the reporting date	\$
2.3	Do you act as an administrator for health savings accounts?	 Yes [] No [X]
2.4	If yes, please provide the balance of the funds administered as of the reporting date	\$
3.	Is the reporting entity licensed or chartered, registered, qualified, eligible or writing business in at least two states?	 Yes [X] No []
3.1	If no, does the reporting entity assume reinsurance business that covers risks residing in at least one state other than the state of domicile of the reporting entity?	 Yes [] No []

SCHEDULE S - CEDED REINSURANCE

1 2 3 4 5 6 7 8 9 Effective NAIC Company ID Effective Domiciliary Reinsurance Domiciliary Reinsurance Rating Reinsurance		Showing All New Reinsurance Treaties - Current Year to Date						
NONE	1 NAIC Company Code	ID	3 4 Effective	5 Domiciliary	6 Type of Reinsurance	7	Certified Reinsurer	Effective Date of Certified
NONE					-			
NONE	······································							
NONE	·							
NONE					-			
NONE					-			
NONE								-
NONE								
NONE	······							
								-
NONE								
NONE								
NONE					-			-
NONE								
NONE								
NONE	·							
NONE					-			-
NONE	· · · · · · · · · · · · · · · · · · ·							
								-
					-			
					-			-
					-			-
					-			-
					-			-
								-

SCHEDULE T - PREMIUMS AND OTHER CONSIDERATIONS

Current Year to Date - Allocated by States and Territories Direct Business Only Federal Employees Life and Health Annuity Active Accident and **Benefits** Premiums & Property/ Total Status Other Casualty Medicaid Columns 2 Deposit-Type Health Program Premiums States, etc (a) Title XVIII Title XIX Premiums Consideration Premiums Through 7 Contracts 1. Alabama ALN. Alaska 2. ΑK N 0 3. Arizona ΑZ .N. 0 4. Arkansas AR N 0 5. California CA N 0 6. Colorado . CO N 0 7. Connecticut ... CT N 0 8. Delaware 0 DE N District of Columbia DC 9. N 0 10. Florida .. FL N. 0 Georgia .. 11. GΑ N 0 12. Hawaii .. ΗΙ .N. 0 13. Idaho .. ID N 0 Illinois 14. Ш N 0 15. Indiana .. IN N 0 16. lowa .. IΑ N 0 17. Kansas KS N 0 18. Kentucky. ΚY N 0 19. Louisiana LA N. 0 20. Maine. MF N 0 21. Maryland . MD .N. 0 52.648.899 22. Massachusetts ... 52.648.899 MA 23. Michigan . М N 0 24. Minnesota 0 MN N Mississippi 25. MS N 0 26. Missouri . 0 MO N. 27. Montana MT N 0 28. Nebraska. NE .N. 0 29. Nevada .. NV N 0 24 561 052 24 561 052 30. New Hampshire NH 1 31. New Jersey .. . N.I N 0 32. New Mexico NM N 0 33. New York . NY N 0 North Carolina ... 34. NC N 0 35. North Dakota ... - ND N. 0 36. Ohio. ОН N 0 37. Oklahoma ... OK .N. 0 38. Oregon .. OR N 0 44 730 123 39. 44 730 123 Pennsylvania ... PΑ 1 188.358.451 40. Rhode Island. 2.046.309 .63,200,708 123.111.434 RI L South Carolina ... 41. SC N 0 42. South Dakota ... 0 SD N 43. Tennessee ... TN N 0 44. Texas TX N. 0 45. Utah .. UT N 0 10.895.067 10.895.067 46. Vermont. VT L 47. Virginia .. VA N 0 48. Washington . WA N 0 West Virginia ... 49. . WV N 0 50. Wisconsin ... WI N 0 51. Wyoming. WY N. 0 American Samoa AS 52. N 0 53. Guam . GU .N. 0 Puerto Rico .. 54. PR N 0 55. U.S. Virgin Islands ... VI N 0 Northern Mariana 56. N 0 Islands MP 57. Canada CAN N 0 Aggregate Other 58. 0 0 OT XXX 0 0 0 0 0 196.035,849 59. 2 046 309 123.111.434 321.193.592 Subtotal XXX 0 0 0 0 Reporting Entity 60. Contributions for Employee Benefit Plans XXX 61. Totals (Direct Business) 196,035,849 0 0 321,193,592 0 2,046,309 123,111,434 XXX **DETAILS OF WRITE-INS** 58001. XXX 58002. XXX 58003 58998. Summary of remaining write-ins for Line 58 from overflow page ..0 ..0 ..0 .0 ..0 .0 ..0 .0 XXX Totals (Lines 58001 through 58003 plus 58998)(Line 58 58999

(a) Active Status Counts:	
L - Licensed or Chartered - Licensed Insurance carrier or domiciled RRG5	R - Registered - Non-domiciled RRGs0
E - Eligible - Reporting entities eligible or approved to write surplus lines in the state0	Q - Qualified - Qualified or accredited reinsurer0
N - None of the above - Not allowed to write business in the state52	
Premiums are allocated by state based on geographic market.	

0

0

XXX

above)

0

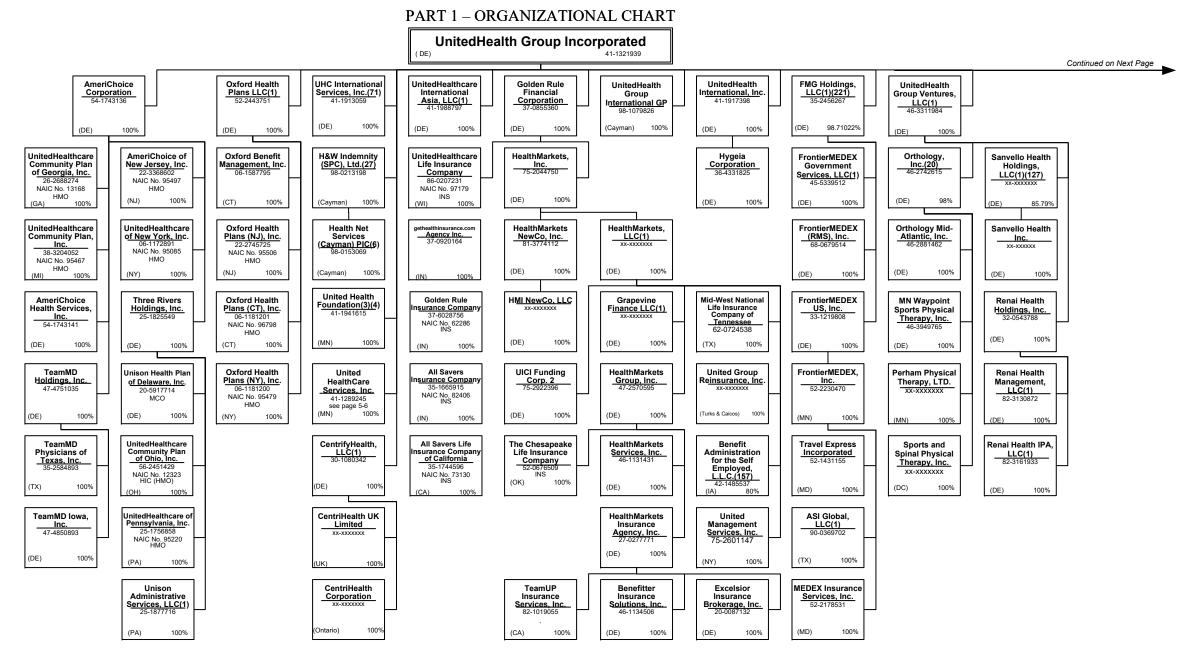
0

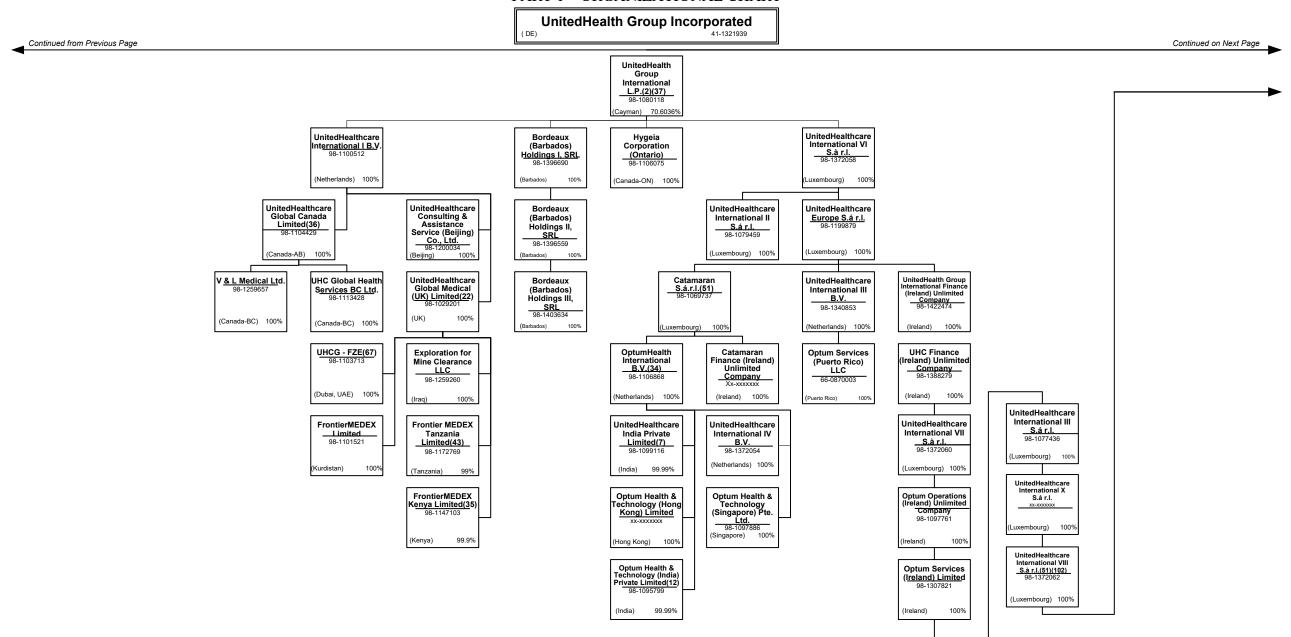
0

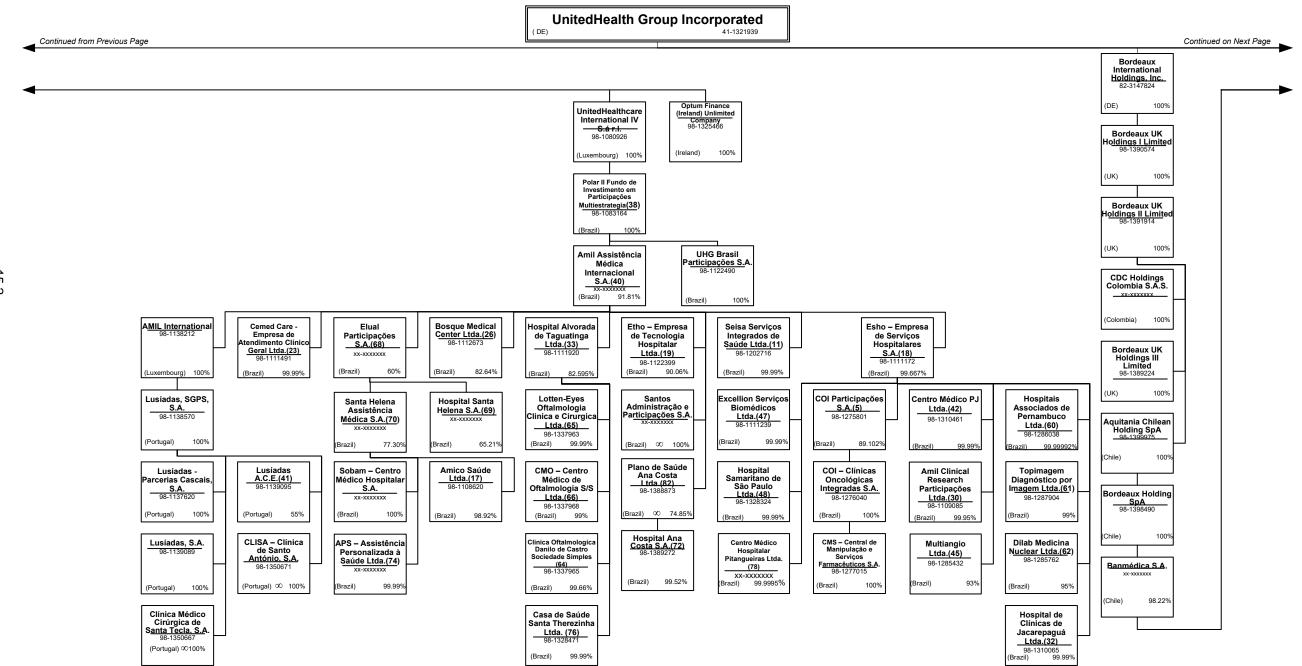
0

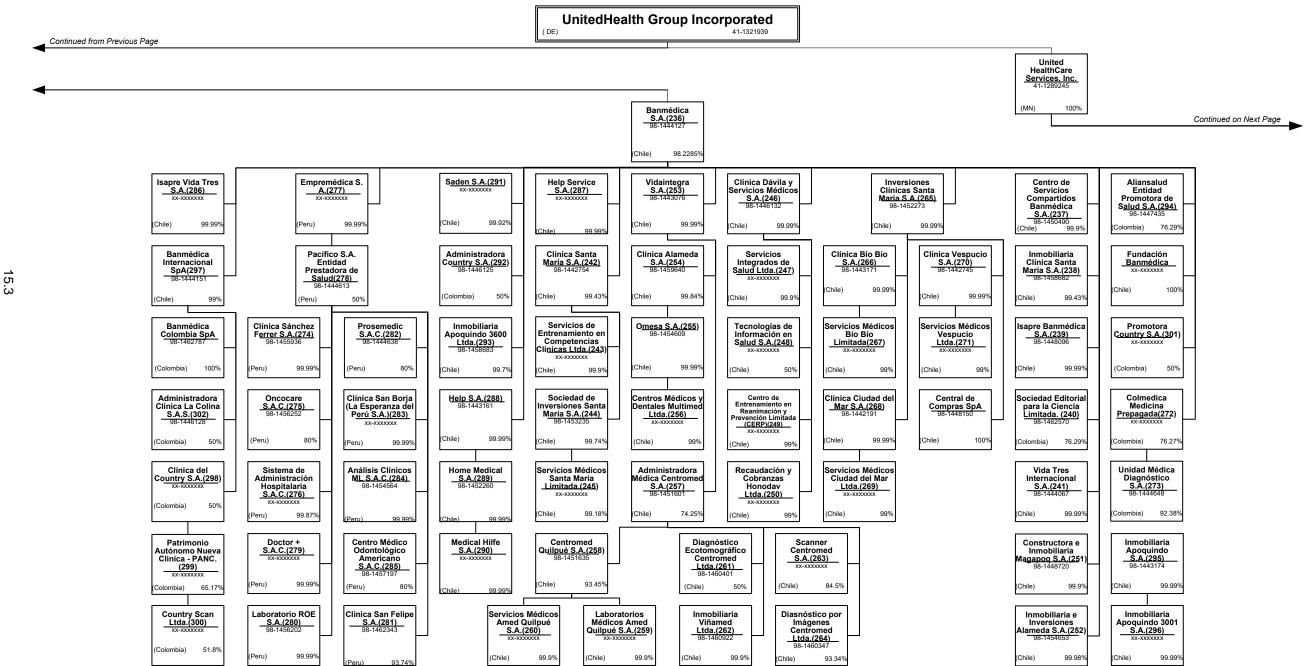
0


0




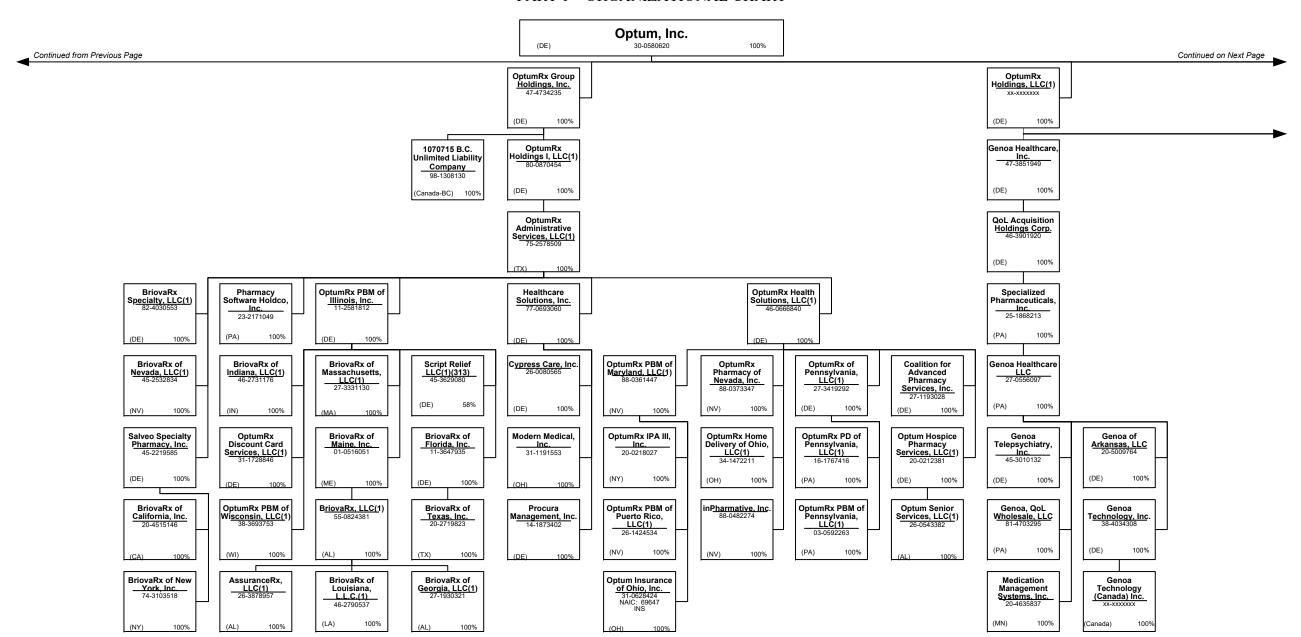




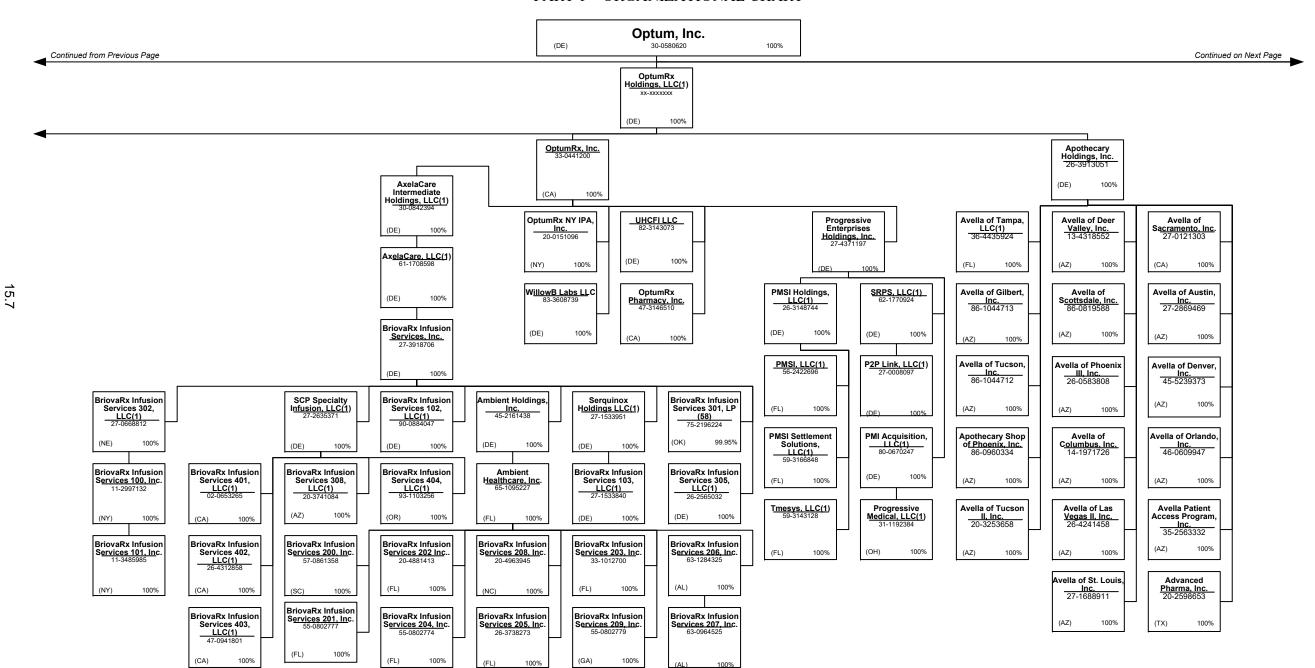


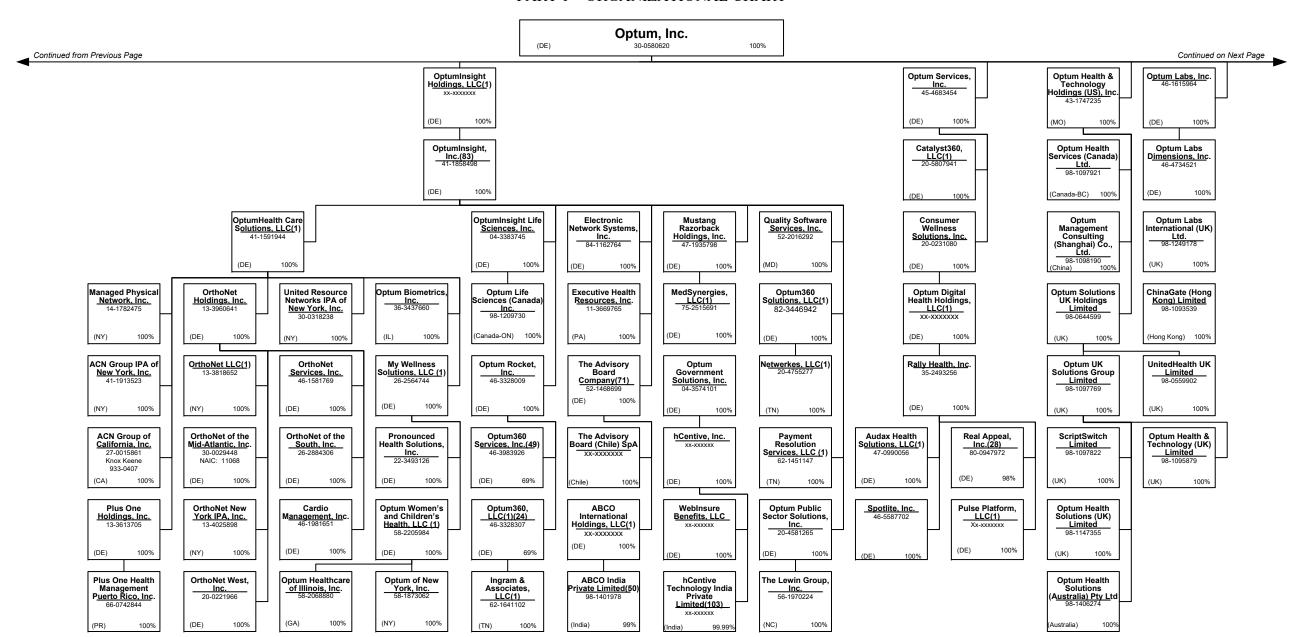


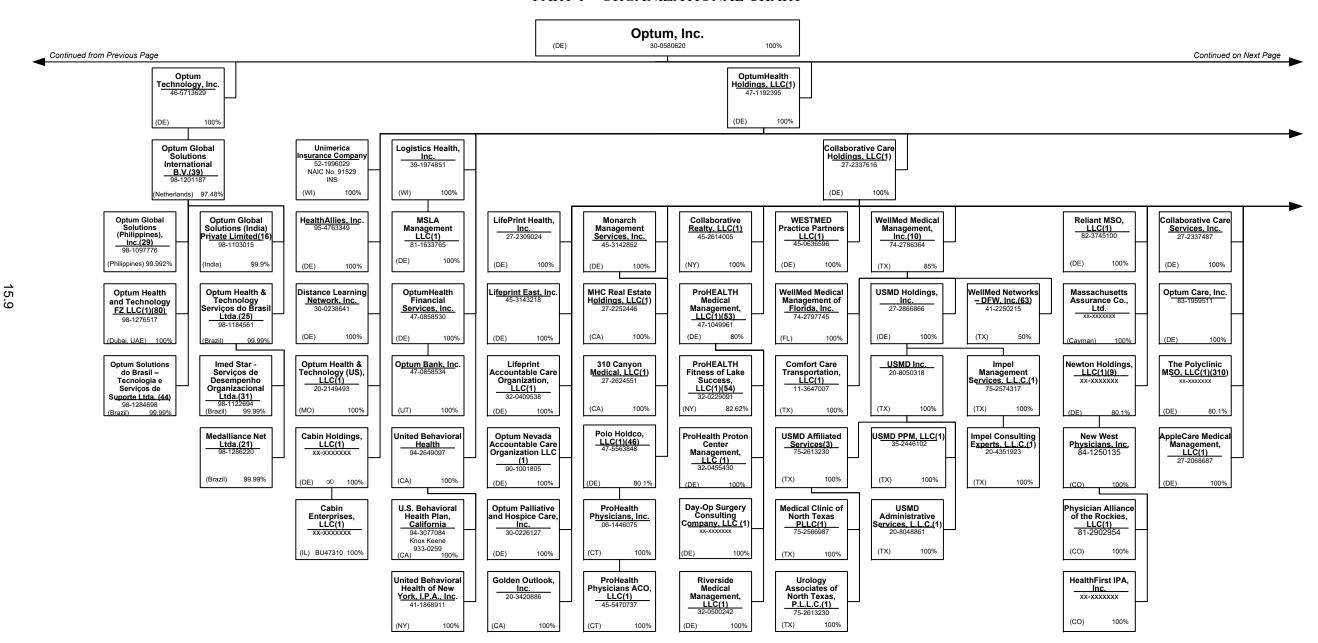


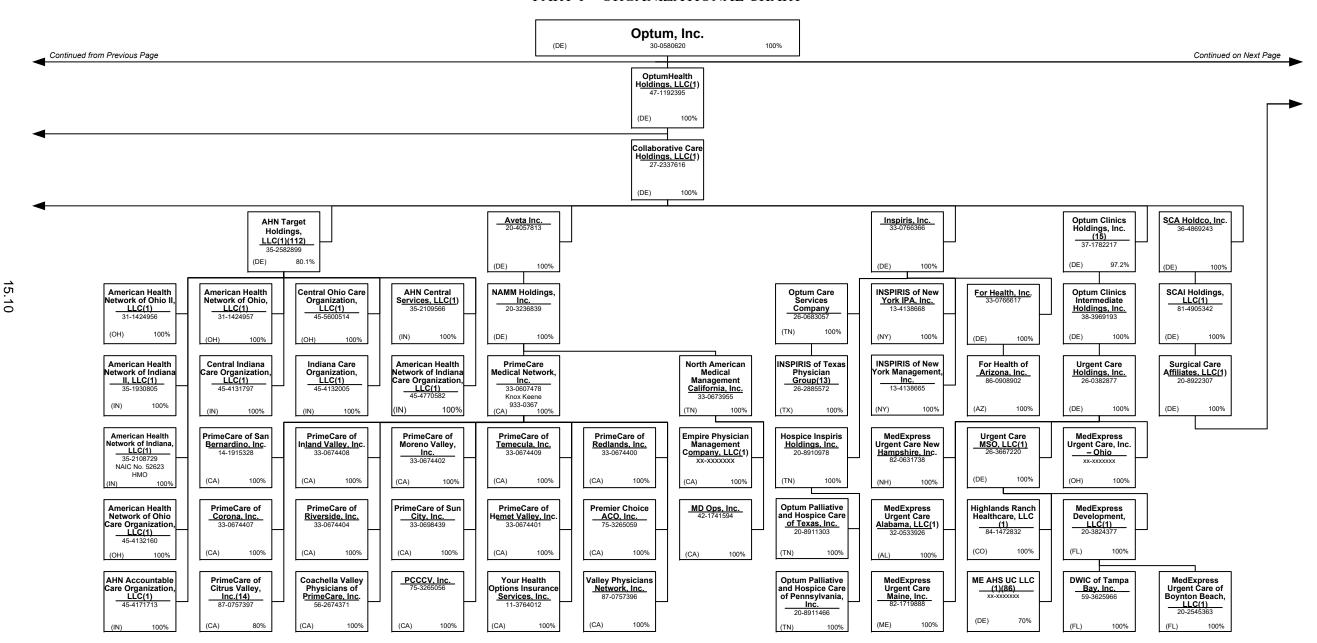


RITING ACTIVITIES OF INSURER IN









LLC(1)(86)

46-1454664

55-0790742

100%

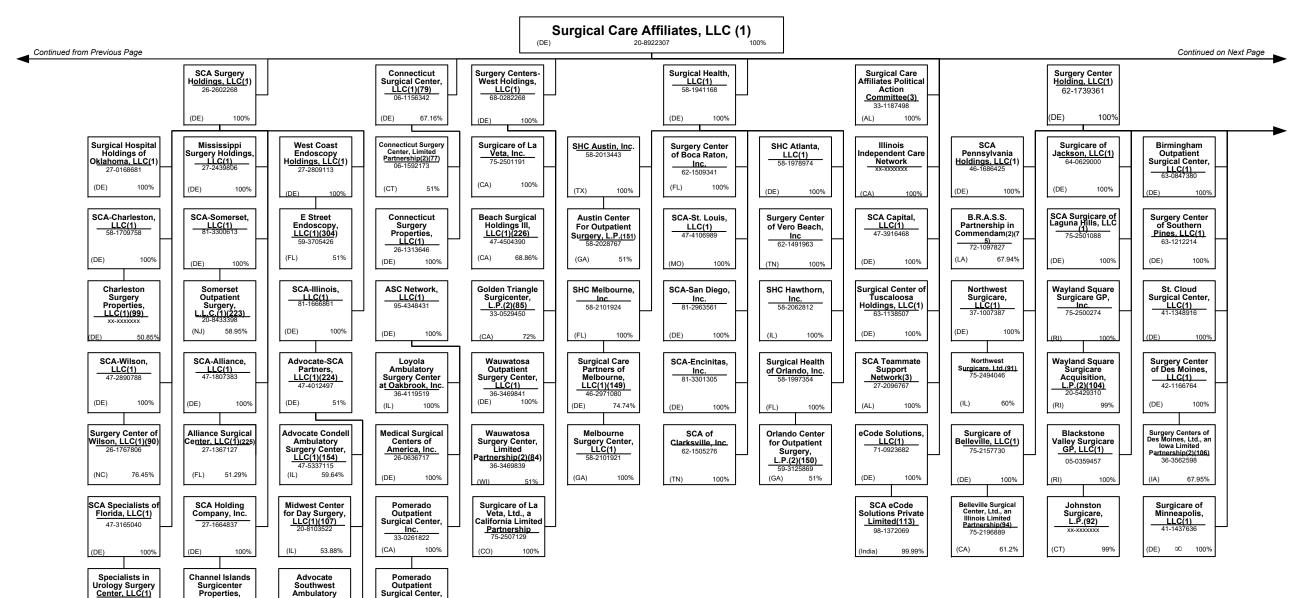
(FL)

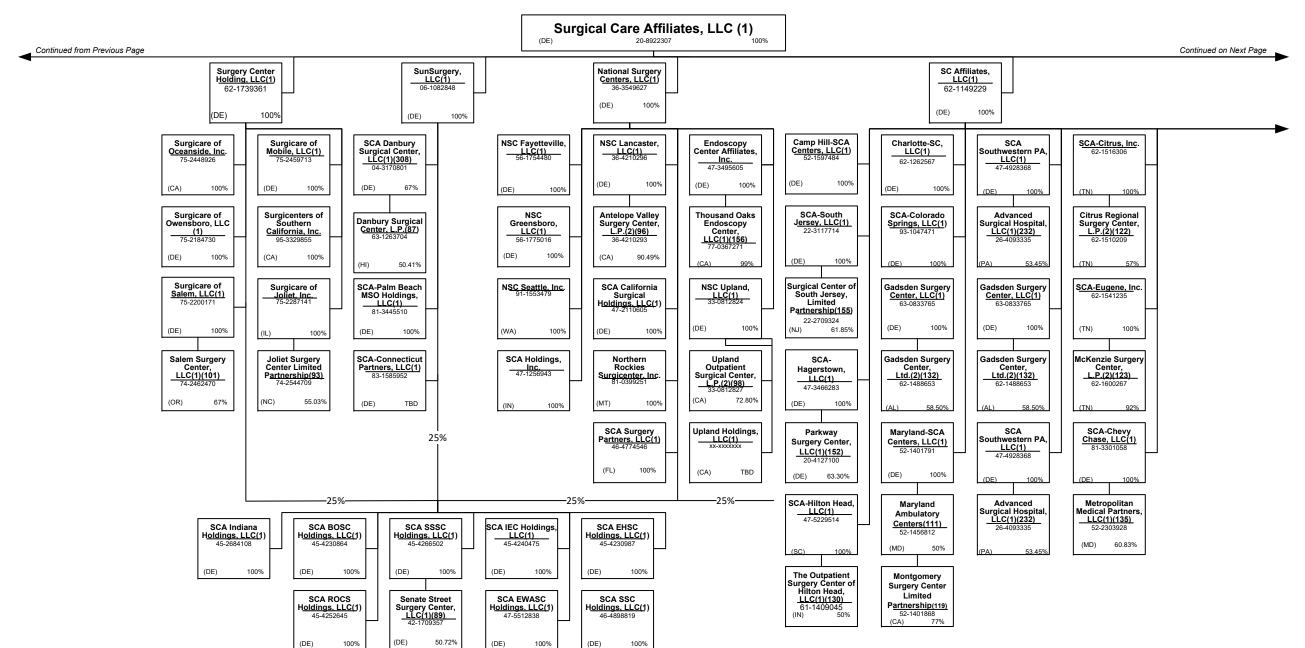
Surgery Center, LLC(1)(303) 36-4437931 L.P.(2)(73)

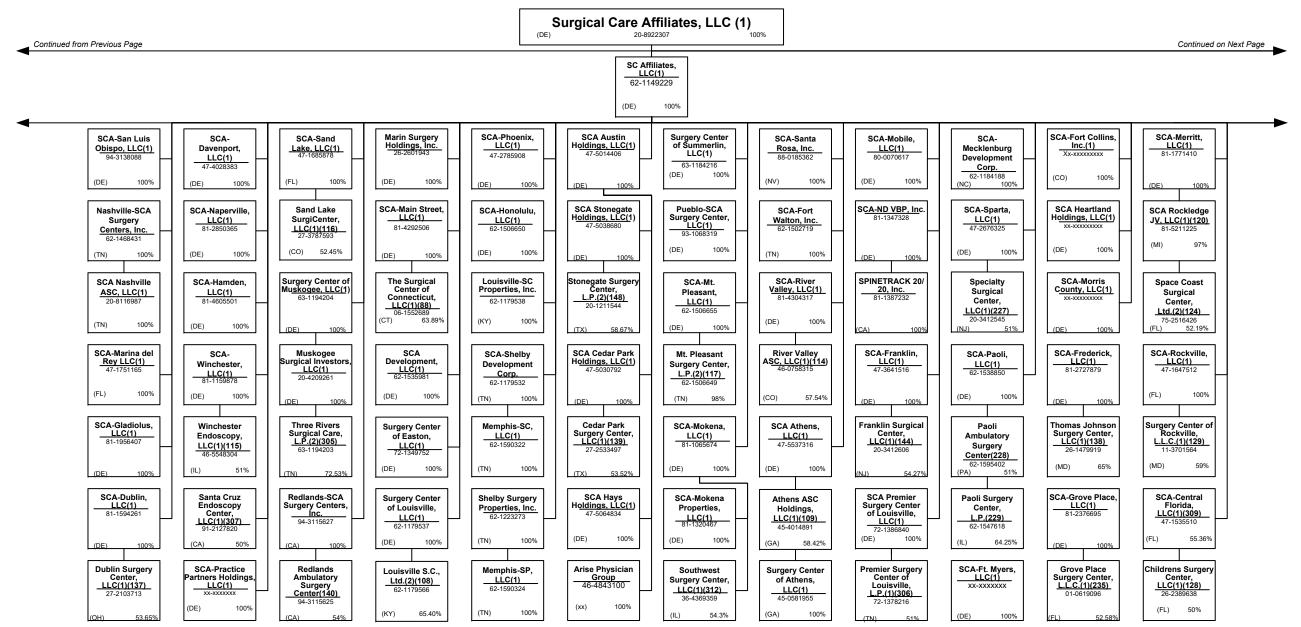
33-0752699


57.50%

SCHEDULE Y – INFORMATION CONCERNING ACTIVITIES OF INSURER MEMBERS OF A HOLDING COMPANY GROUP



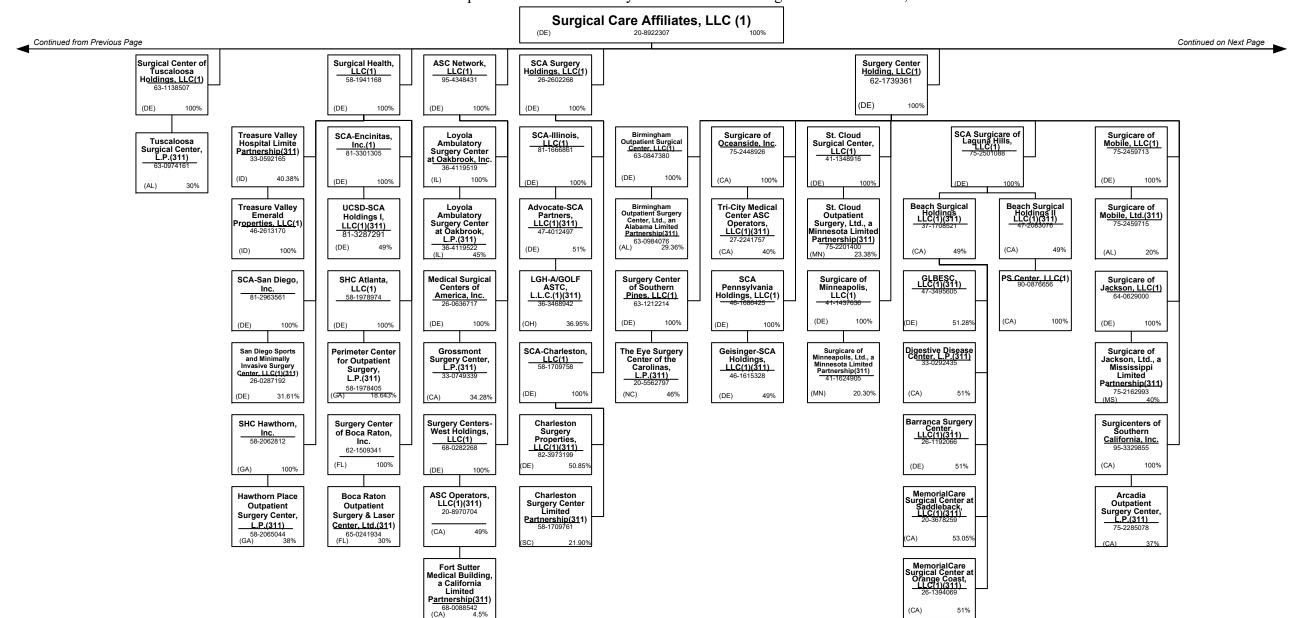






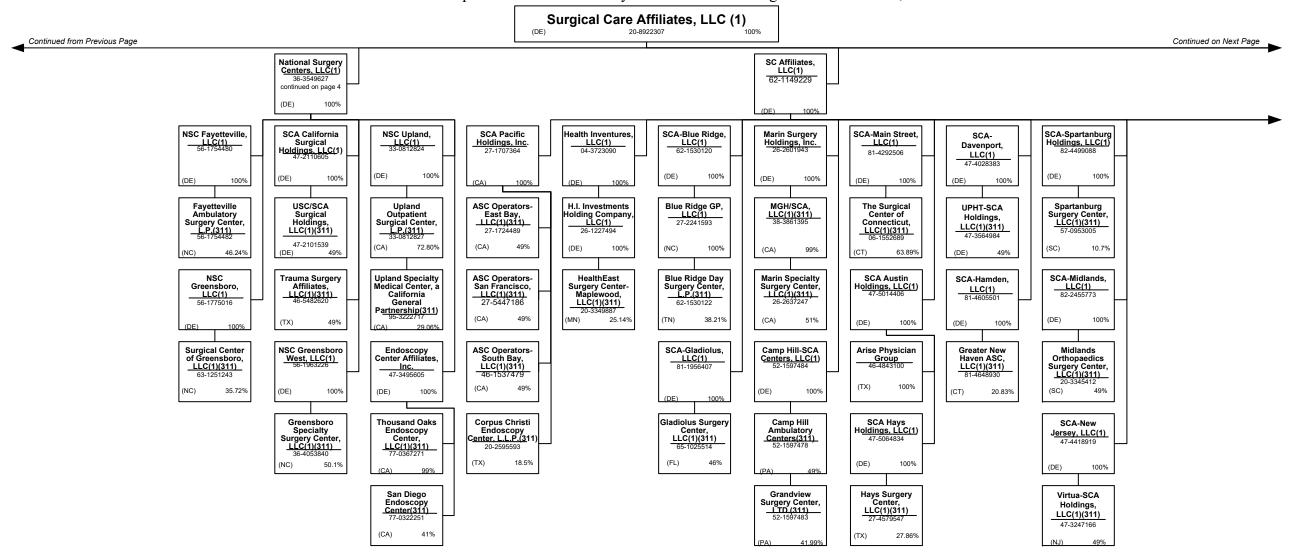
PART 1 – ORGANIZATIONAL CHART

NOTE: All Companies below are minority owned entities of Surgical Care Affiliates, LLC.



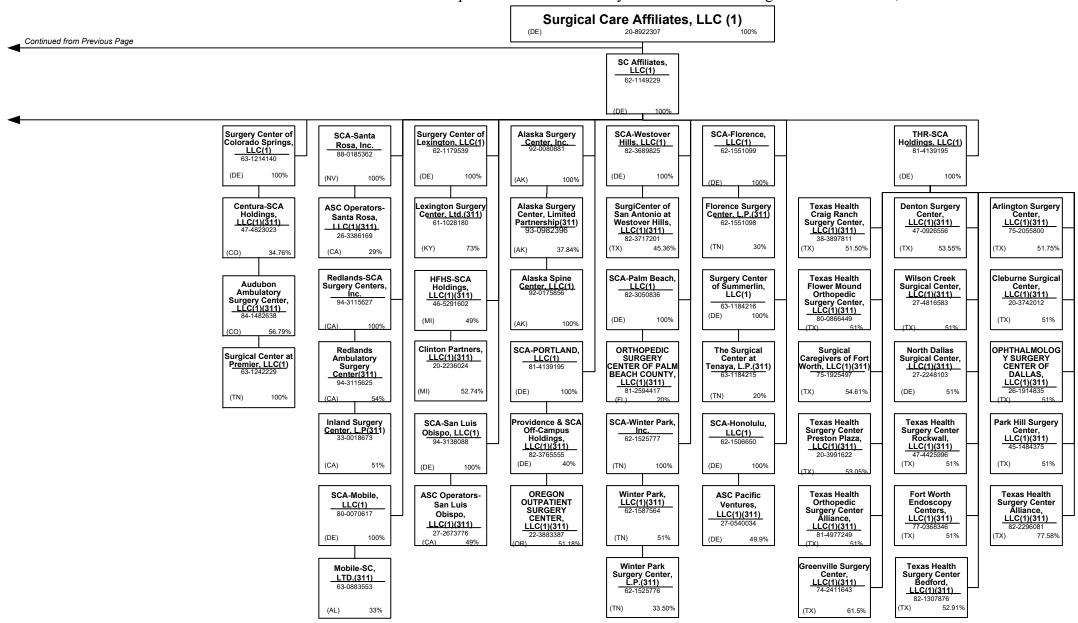
PART 1 – ORGANIZATIONAL CHART

NOTE: All Companies below are minority owned entities of Surgical Care Affiliates, LLC.



PART 1 – ORGANIZATIONAL CHART

NOTE: All Companies below are minority owned entities of Surgical Care Affiliates, LLC.



PART 1 – ORGANIZATIONAL CHART

Physician Owned Entities

	Domiciliary			Domiciliary			Domiciliary	
Name	Location	ID Number	Name	Location	ID Number	Name	Location	ID Number
AppleCare Hospitalists Medical Group, Inc.	CA	14-1890491	MedExpress Primary Care Wisconsin, S.C.	WI	81-4563448	Monarch Health Plan, Inc.	CA	22-3935634
AppleCare Medical ACO, LLC	CA	45-2852872	MedExpress Urgent Care - New Jersey, P.C.	NJ	45-5388778	Monarch HealthCare, A Medical Group, Inc.	CA	33-0587660
AppleCare Medical Group St. Francis, Inc.	CA	33-0845269	MedExpress Urgent Care - Northern New Jersey PC	NJ	83-2089623	Monarch Hospice, LLC	CA	30-0606451
AppleCare Medical Group, Inc.	CA	33-0898174	MedExpress Urgent Care Arizona, P.C.	AZ	81-4030280	NAMM Medical Group Holdings, Inc.	CA	56-2627070
Aspectus, Inc.	MA	04-3403101	MedExpress Urgent Care Arkansas, P.A.	AR	46-4348120	NAMM MGH, Inc.	CA	61-1627269
Bexar Imaging Center, LLC	TX	22-3858211	MedExpress Urgent Care California, P.C.	CA	82-0930142	Optum Clinic, P.A.	TX	75-2778455
California Spring Holdings, PC	CA	81-0881243	MedExpress Urgent Care Connecticut, P.C.	СТ	_73 -1956812	Optum Medical Services of California, P.C.	CA	30-0826311
Centers for Family Medicine, GP	CA	33-0483510	MedExpress Urgent Care Idaho, P.C.	ID	82-1135336	Optum Medical Services, P.C.	NC	45-3866363
Centers for Family Medicine, GP	CA	33-0483510	MedExpress Urgent Care Illinois, P.C.	IL	47-4308614	Physician Partners Medical Group, Inc.	CA	30-0516435
David Moen, M.D. P.C.	NY		MedExpress Urgent Care Iowa, P.C.	IA	81-5353472	Primary Care Associated Medical Group, Inc.	CA	33-0527335
David R. Ferrell, M.D., P.C.	NV	45-2380022	MedExpress Urgent Care Kansas, P.A.	KS	47-1919283	Prime Community Care, Inc.	CA	30-0516440
Day-Op Center of Long Island Inc.	NY		MedExpress Urgent Care Minnesota P.C.	MN	81-1125396	ProHEALTH Accountable Care Medical Group, PLLC	NY	45-4469117
Durable Medical Equipment, Inc.	MA	04-3106404	MedExpress Urgent Care Missouri P.C.	MO	47-3132625	ProHEALTH Ambulatory Surgery Center, Inc.	NY	11-3447394
Empire Physicians' Medical Group, Inc.	CA	33-0181426	MedExpress Urgent Care North Carolina, P.C.	NC	81-5138747	ProHEALTH Care Associates LLP	NY	11-3355604
Greater Phoenix Collaborative Care, P.C.	AZ	27-2337725	MedExpress Urgent Care Oregon, P.C.	OR	82-1919436	ProHealth Physicians, P.C.	CT	06-1469068
Greater Phoenix Collaborative Care, P.C.	AZ	27-2337725	MedExpress Urgent Care Rhode Island, P.C.	RI	81-5362765	ProHEALTH Urgent Care Medicine of New Jersey LLP	NJ	47-5661535
Homecare Dimensions of Florida, Inc.	TX		MedExpress Urgent Care South Carolina, P.C.	sc	81-5380706	ProHEALTH Urgent Care Medicine, PLLC	NY	46-1883579
Homecare Dimensions, Inc.	TX		MedExpress Urgent Care Texas, P.A.	TX	47-5147441	Redlands Family Practice Medical Group, Inc.	CA	56-2627067
IN Style OPTICAL, LLC	MA	27-3296953	MedExpress Urgent Care Washington, P.C.	WA	82-2443118	Reliant Medical Group, Inc.	MA	22-2912515
Inland Faculty Medical Group, Inc.	CA	33-0618077	MedExpress Urgent Care Wisconsin, S.C.	WI	81-4281678	Riverside Pediatric Group, P.C.	NJ	22-3624559
Inspiris Medical Services of New Jersey, P.C.	NJ	45-2563134	MedExpress Urgent Care, Inc West Virginia	wv	26-4546400	Robert B. McBeath, M.D. II, P.C.	NV	86-0857176
INSPIRIS of Michigan Medical Services, P.C.	MI	27-1561674	MedExpress Urgent Care, P.C Georgia	GA	47-1804667	Robert B. McBeath, M.D. III, P.C.	NV	
INSPIRIS of New York Medical Services, P.C.	NY	13-4168739	MedExpress Urgent Care, P.C Indiana	IN	90-0929572	Robert B. McBeath, M.D., Professional Corporation	NV	88-0310956
INSPIRIS of Pennsylvania Medical Services, P.C.	PA		MedExpress Urgent Care, P.C Maryland	MD	45-3461101	Surgical Eye Experts, LLC	MA	
March Vision Care Group, Incorporated	CA	95-4874334	MedExpress Urgent Care, P.C Massachusetts	MA	47-1857908	Surgicare of La Veta, Ltd.	CA	75-2507129
March Vision Care IPA, Inc.	NY	27-3115058	MedExpress Urgent Care, P.C Michigan	MI	46-4793937	TeamMD Physicians, P.C.	IA	30-0445773
Mat-Rx Development, L.L.C.	TX	43-1967820	MedExpress Urgent Care, P.C Oklahoma	OK	47-1824365	Urgent Care New York, P.C.	NY	82-2400620
ME Urgent Care Nebraska, Inc.	NE	81-0936574	MedExpress Urgent Care, P.C Pennsylvania	PA	26-3750502	USMD of Arlington GP, L.L.C.	TX	73-1662757
MedExpress Employed Services, Inc.	DE	81-1265129	MedExpress Urgent Care, P.C Tennessee	TN	45-4973138	Waypoint Minnesota PC	MN	46-2854394
MedExpress Primary Care Arizona P.C.	AZ	81-4550969	MedExpress Urgent Care, P.C Virginia	VA	45-3123110	WellMed Medical Group, P.A.	TX	74-2574229
MedExpress Primary Care Kansas, P.A.	KS	81-4605885	MedExpress Urgent Care, P.S.C Kentucky	KY	83-1565124	WellMed Network of Florida, Inc.	TX	35-2314192
MedExpress Primary Care Maryland, P.C.	MD	82-3384324	MedExpress, Inc Delaware	DE	45-5436856	WellMed Networks, Inc.	TX	74-2889447
MedExpress Primary Care Massachusetts, P.C.	MA	82-1096099	Medical Clinic of North Texas, PLLC	TX	75-2566987	WellMed of Las Cruces, Inc.	TX	92-0183013
MedExpress Primary Care Minnesota P.C.	MN	81-4396738	Medical Support Los Angeles, A Medical Corporation	CA	95-4708497	WND Medical, PLLC	TX	45-2158334
MedExpress Primary Care Oklahoma, P.C.	OK	83-1077265	Memorial Healthcare IPA, GP	CA	95-4688463	XLHome Michigan, P.C.	MI	46-3537245
MedExpress Primary Care South Carolina, P.C.	sc	83-0764858	Memorial Healthcare IPA, GP	CA	95-4688463	XLHome Northeast, P.C.	NJ	45-5530241
MedExpress Primary Care Virginia, P.C.	VA	82-3395792	MHCH, Inc.	CA	80-0507474	XLHome Oklahoma, Inc.	OK	46-2931689
MedExpress Primary Care West Virginia, Inc.	wv	82-4401181	Mobile Medical Services, P.C.	NY	30-0445773	XLHome, P.C.	MD	27-3543997

Note: Represents physician-owned entities where the ultimate owner is deemed to have influence over the entity.

PART 1 – ORGANIZATIONAL CHART

Notes

All legal entities on the Organization Chart are Corporations unless otherwise indicated

- (1) Entity is a Limited Liability Company
- (2) Entity is a Partnership
- (3) Entity is a Non-Profit Corporation
- (4) Control of the Foundation is based on sole membership, not the ownership of voting securities
- (5) COI Participações S.A. is 89.10289% owned by Esho Empresa de Serviços Hospitalares S.A. and 10.8971% owned by COIPAR Participações S.A.
- (6) Health Net Services (Cayman) PIC is a Cayman exempted company
- (7) UnitedHealthcare India Private Limited is 99.999335% owned by OptumHealthInternational B.V. and 0.000665% owned by UnitedHealth International Inc. OptumHealth International BV holds 100% of the issued preference shares.
- (8) General partnership interests are held by United HealthCare Services, Inc. (89.77%) and by UnitedHealthCare, Inc. (10.23%). United HealthCare Services, Inc. also holds 100% of the limited partnership interests. When combining general and limited partner interests, United HealthCare Services, Inc. owns 94.18% and UnitedHealthCare, Inc. owns 5.83%.
- (9) Newton Holdings, LLC, is 80.1% owned by Collaborative Care Holdings, LLC and the remaining 19.9% is owned by outside shareholders.
- (10) WellMed Medical Management, Inc. is 85% owned by Collaborative Care Holdings, LLC and 15% owned by WMG Healthcare Partners, L.P.
- (11) Seisa Serviços Integrados de Saúde Ltda is 99.99% owned by Amil Assistência Médica Internacional S.A. and 0.00001% owned by Cemed Care – Empresa de Atendimento Clinico Geral Ltda.
- (12) Optum Health & Technology (India) Private Limited is 99.9995% owned by OptumHealth International B.V. and 0.0005 % owned by United Behavioral Health.
- (13) INSPIRIS of Texas Physician Group is a Texas non-profit (taxable) whose sole member is Inspiris Services Company.
- (14) PrimeCare of Citrus Valley, Inc. is 80% owned by PrimeCare Medical Network, Inc. and 20% owned by Citrus Valley Medical Associates, Inc.
- (15) Optum Clinics Holdings, Inc. is 97.2% owned by Collaborative Care Holdings, LLC and 2.8% is owned by external shareholders.
- (16) Optum Global Solutions (India) Private Limited is 99.999466 % owned by Optum Global Solutions International BV and 0.000534% UnitedHealth International, Inc. as nominee of Optum Global Solutions International BV per India requirement to have two shareholders.
- (17) Amico Saúde Ltda. is 98.927933% owned by Santa Helena Assistência Médica S.A. and 1.072067% owned by Cemed Care – Empresa de Atendimento Clinico Geral Ltda.
- (18) Esho Empresa de Serviços Hospitalares S.A. is 99.667% owned by Amil Assistência Médica Internacional S.A. and the remaining 0.31798923769% is owned by external shareholders and 0.01462081847% is owned by Treasury Shares.
- (19) Etho Empresa de Technologia Hospitalar Ltda. 82.642% owned by Amil Assistência Médica Internacional S.A.and 17.358% owned by an external shareholder.
- (20) Orthology, Inc. is 98% owned by UnitedHealth Group Ventures, LLC and 2% owned by external shareholders.
- (21) Medalliance Net Ltda. is owned 99.999985% by Optum Health & Technology Serviços do Brasil Ltda. and 0.000015% by UHG Brasil Participações S.A.
- (22) Branch offices in Iraq and Uganda.
- (23) Cemed Care Empressa de Átendimento Clínico Geral Ltda. Is 99.9999996% owned by Amil Assistência Médica Internacional S.A. and 0.000004% owned by Esho Empresa de Serviços Hospitalares S.A.
- (24) Optum 360, LLC is 69% owned by Optum Rocket, Inc; the remaining 31% is owned by external holders.

- (25) Optum Health & Technology Serviços do Brasil Ltda. is 99.9964% owned by Optum Global Solutions International B.V. and .0036% owned by OptumInsight. Inc.
- (26) Bosque Medical Center Ltda. is 82.64% owned by Amil Assistência Médica Internacional S.A.and 17.3521% owned by Esho – Empresa de Servicos Hospitalares S.A.
- (27) H&W Indemnity (SPC), Ltd. is an exempted segregated portfolio company organized under the laws of the Cayman Islands and holds a Cayman insurance license.
- (28) Real Appeal, Inc. is 98% owned by Rally Health, and the remaining 2% is owned by external shareholders.
- (29) Optum Global Solutions (Philippines), Inc. is 99.992% owned by Optum Global Solutions International B.V., and the remaining 0.008% is held by individual shareholders who are directors of the company.
- (30) Amil Clinical Research Participações Ltda. is 99.95% owned by Esho Empresa de Serviços Hospitalares S.A. and 0.05% owned by Cemed Care – Empresa de Atendimento Clinico Geral Ltda.
- (31) Imed Star Serviços de Desempenho Organizacional Ltda. is 99.99998% owned by Optum Health & Technology Serviços do Brasil Ltda and 0.00002% owned by UHG Brasil Participações S.A.
- (32) Hospital de Clínicas de Jacarepaguá Ltda. is 99.999999 owned by Esho Empresa de Serviços Hospitalares S.A. and 0.000001% is owned by Cemed Care – Empresa de Atendimento Clínico Geral Ltda.
- (33) Hospital Alvorada Taguatinga Ltda. is 82.595% owned by Amil Assistência Médica Internacional S.A, 9.90% by Bosque Medical Center Ltda., and 5.06% is owned by Hospital Samaritano de São Paulo Ltda.
- (34) Registered as foreign shareholder in Brazil.
- (35) FrontierMEDEX Kenya Limited is 99.9% owned by UnitedHealthcare Global Medical (UK) Limited and 0.1% owned by UnitedHealthcare International I B.V.
- (36) UnitedHealthcare Global Canada Limited is registered in Nova Scotia and Newfoundland& Labrador.
- (37) The limited partners of UnitedHealth Group International, L.P. include FMG Holdings, LLC (29.39634%), and UnitedHealth Group Incorporated (70.60366%).
- (38) Polar II Fundo de Investimento em Participações is a Brazilian private equity investment fund incorporated in the form of a closed-end condominium.
- (39) Optum Global Solutions International B.V. is 97.48% owned by Optum Technology, Inc. and 2.52% is owned by OptumHealth International B.V.
- (40) Amil Assistência Médica Internacional S.A. is 91.81% owned by Polar II Fundo de Investimento em Participações and the remaining 8.19% is owned by the former controlling shareholders of Amil Assistência Médica Internacional S.A.
- (41) Lusíadas A.C.E. is 55% owned by Lusíadas, SGPS, S.A., 10% owned by Lusíadas Parcerias Cascais, S.A., 20% owned by Lusiadas, S.A., 5% owned by Clínica Médico Cirúrgica de Santa Tecla, S.A. and 10% owned by CLISA Clínica de Santo António, S.A.
- (42) Centro Médico PJ Ltda. is 99.99998% owned by Esho Empresa de Serviços Hospitalares S.A. and 0.00002% is owned by Cemed Care – Empresa de Atendimento Clínico Geral Ltda.
- (43) Frontier Medex Tanzania Limited is 99% owned by UnitedHealthcare Global Medical (UK) Limited. The remaining 1% is owned by a former officer of Frontier MEDEX Limited and is being transferred to UnitedHealthcare International I BV.
- (44) Optum Solutions do Brasil Tecnologia e Serviços de Suporte Ltda., is 99.999998% owned by Optum Global Solutions International B.V. and 0.00002% owned by OptumInsight. Inc.
- (45) Multiangio Ltda. is 93% owned by Esho Empresa de Serviços Hospitalares S.A. and the remaining 7% is owned by external shareholders.

- (46) Polo Holdco, LLC is 80.1% owned by Collaborative Care Holdings, LLC and the remaining 19.9% being owned by an outside third party.
- (47) Excellion Serviços Biomédicos Ltda is 99.999997% owned by Esho Empresa de Serviços Hospitalares S.A. and 0.000003% is owned by Cemed Care - Empresa de Atendimento Clínico Geral Ltda.
- (48) Hospital Samaritano de São Paulo Ltda. is 99.9999998% owned by Esho Empresa de Serviços Hospitalares S.A.and the remaining 0.0000002% is owned by Hospital Alvorada Taguatinga Ltda.
- (49) Optum360 Services, Inc. is 69% owned by Optum Rocket, Inc. and the remaining 31% is owned by external investors.
- (50) ABCO India Private Limited is 99% owned by ABCO International Holdings, LLC and 1% owned by The Advisory Board Company.
- (51) Branch office located in the United States.
- (52) UnitedHealthcare Insurance Company has a representative office in Beijing, China.
- (53) ProHEALTH Medical Management, LLC is 80% owned by Collaborative Care Holdings, LLC and 20% owned by an external shareholder.
- (54) ProHEALTH Fitness of Lake Success, LLC is 82.62% owned by ProHEALTH Medical Management, LLC and 17.38% by an external shareholder.
- (55) Savvysherpa Asia, Inc. is 99% owned by Savvysherpa, LLC and the remaining 1% is owned by a number of individual shareholders.
- (56) Fortify Technologies Asia, LLC is 99% owned by Savvysherpa, LLC and the remaining 1% is owned by a number of individual shareholders.
- (57) Virtual Therapeutics Corporation is 67% owned by Savvysherpa, LLC and the remaining 33.4% is owned by an outside third party.
- (58) BriovaRx Infusion Services 301, LP is 99.95% owned by AxelaCare Holdings, Inc. with the remaining 0.05% interest as a limited partner being held by BriovaRx Infusion Services 305, LLC.
- (59) XLHealth Corporation holds 99.998%, UnitedHealth International, Inc. holds .002%.
- (60) Hospitais Associados de Pernambuco Ltda. is 99.99992% owned by Esho Empresa de Serviços Hospitalares S.A. and the remaining 0.00008% is owned by Hospital Alvorada Taguatinga Ltda
- (61) Topimagem Diagnóstico por Imagem Ltda.is 99% owned by Esho Empresa de Serviços Hospitalares S.A., and the remaining 1% interest is owned by external shareholders
- (62) Dilab Medicina Nuclear Ltda is 95% owned by Esho Empresa de Serviços Hospitalares S.A. and the remaining 5% is owned by external shareholders.
- (63) WellMed Networks DFW, Inc. is 50% owned by WellMed Networks, Inc. and 50% owned by USMD Inc. WellMed Medical Management, Inc. controls 100% of WellMed Networks DFW.
- (64) Clinica Oftalmologica Danilo de Castro Sociedade Simples is 99.66% owned by Hospital Alvorada de Taguatinga Ltda. and the remaining 0.333333% is owned by Lotten-Eyes Oftalmologia Clinica e Cirurgica Ltda.
- (65) Lotten-Eyes Oftalmologia Clinica e Cirurgica Ltda. is 99.99% owned by Hospital Alvorada de Taguatinga Ltda.and the remaining 0.000012% is owned by Esho – Empresa de Serviços Hospitalares S.A.
- (66) CMO Centro Médico de Oftalmologia S/S Ltda. is 99% owned by Hospital Alvorada de Taguatinga Ltda. and the remaining 1% is owned by Lotten-Eyes Oftalmologia Clinica e Cirurgica Ltda.
- (67) UHCG-FZE is registered in the Dubai Silicon Oasis free zone.
- (68) Elual Participações S.A. is 60% owned by Amil Assistência Médica Internacional S.A. and 40% by Esho – Empresa de Serviços Hospitalares S.A.
- (69) Hospital Santa Helena S.A. is 65.21% owned by Elual Participações S.A. and 33.60% owned by Esho Empresa de Serviços Hospitalares S.A. and 1.19% is owned by external shareholder

PART 1 – ORGANIZATIONAL CHART

Notes

All legal entities on the Organization Chart are Corporations unless otherwise indicated.

- (70) Santa Helena Assistência Médica S.A. is 77.30% owned by Elual Participações S.A. and The remaining 22.29222% is owned by Amil Assistência Médica Internacional S.A. and 0.40649% is owned by external shareholder.
- (71) Registered branches in Australia and the UK.(72) Hospital Ana Costa S.A. is 99.52% owned by Plano de Saúde Ana Costa Ltda.. 0.375900% is owned by Hospital Alvorada de Taguatinga Ltda, and 0.104634107% is owned by external shareholders
- (73) The remaining 42.50% is owned by multiple sources.
- (74) The remaining 0.0001% is owned by Amil Assistência Médica Internacional S.A.
- (75) The remaining 32.06% is owned by multiple sources.
- (76) Hospital Alvorada de Taguatinga Ltda, decreased its ownership in Casa de Saúde Santa Therezinha S.A. from 100% to 99.99%. The remaining 0.000001% is owned by Esho - Empresa de Serviços Hospitalares S.A.
- (77) The remaining 49% is owned by multiple sources.
- (78) The remaining 0.0005% is owned by Hospital Alvorada Taguatinga Ltda.
- (79) The remaining 32.85% is owned by multiple sources.
- (80) Registered in the Dubai Healthcare City free zone.
- (82) Plano de Saúde Ana Costa Ltda. is 74.85961% owned by Amil Assistência Médica. Internacional S.A. and the remaining 25.14039% is owned by Santos Administração e Participações S.A.
- (83) OptumInsight, Inc. is registered as foreigh shareholders in Brazil.
- (84) The remaining 49% is owned by multiple sources.
- (85) The remaining 28% is owned by multiple sources.
- (86) The remaining 37.26% is owned by multiple sources.
- (87) The remaining 49.59% is owned by multiple sources.
- (88) The remaining 36.11% is owned by multiple sources.
- (89) The remaining 49.28% is owned by multiple sources...
- (90) The remaining 23.55% is owned by multiple sources.
- (91) The remaining 40% is owned by multiple sources.
- (92) The remaining 1% is owned by multiple sources.
- (93) The remaining 44.97% is owned by multiple sources.
- (94) The remaining 38.80% is owned by multiple sources.
- (95) TBD
- (96) The remaining 9.51% is owned by multiple sources.
- (97) The remaining 45% is owned by multiple sources.
- (98) The remaining 27.20% is owned by multiple sources.
- (99) The remaining 49.15% is owned by multiple sources.
- (100) The remaining 45% is owned by multiple sources.
- (101) The remaining 33% is owned by multiple sources.
- (102) UnitedHealthcare International X S.á.r.l. holds 100% of the common shares, 403.948.524 common shares.
 - UnitedHealthcare International III S.á.r.l. holds 100% of the preferred shares. 513.899.520 preferred shares.
- (103) The remaining 0.01% is owned by an individual shareholder.
- (104) The remaining 1% is owned by multiple sources.
- (105) The remaining 49.82% is owned by multiple sources.
- (106) The remaining 32.05% is owned by multiple sources.
- (107) The remaining 46.12% is owned by multiple sources.
- (108) The remaining 34.6% is owned by multiple sources.
- (109) The remaining 41.58% is owned by multiple sources.

- (110) The remaining 21.13% is owned by multiple sources.
- (111) The remaining 50% is owned by multiple sources.
- (112) The remaining 19.9% is owned by Nineteen. Nine Holdings, LLC.
- (113) The remaining 0.01% is owned by an individual shareholder.
- (114) The remaining 42.46% is owned by multiple sources.
- (115) The remaining 49% is owned by multiple sources.
- (116) The remaining 47.55% is owned by multiple sources.
- (117) The remaining 2% is owned by multiple sources.
- (118) The remaining 45.91% is owned by multiple sources.
- (119) The remaining 23% is owned by multiple sources. (120) The remaining 3% is owned by multiple sources.
- (121) TBD
- (122) The remaining 43% is owned by multiple sources.
- (123) The remaining 8% is owned by multiple sources.
- (124) The remaining 47.81% is owned by multiple sources.
- (125) The remaining 45% is owned by multiple sources.
- (126) The remaining 41% is owned by multiple sources.
- (127) The co-founders of Pacifica Labs. Inc. own the remaining 14.21%.
- (128) The remaining 50% is owned by multiple sources.
- (129) The remaining 41% is owned by multiple sources.
- (130) The remaining 50% is owned by multiple sources.
- (131) The remaining 40.68% is owned by multiple sources.
- (132) The remaining 51.50% is owned by multiple sources.
- (133) The remaining 49.9% is owned by multiple sources.
- (134) The remaining 13% is owned by multiple sources. (135) The remaining 39.17% is owned by multiple sources.
- (136) The remaining 46.48% is owned by multiple sources.
- (137) The remaining 46.34% is owned by multiple sources.
- (138) The remaining 35% is owned by multiple sources.
- (139) The remaining 48.06% is owned by multiple sources.
- (140) The remaining 46% is owned by multiple sources.
- (141) The remaining 45% is owned by multiple sources.
- (142) The remaining 43.31% is owned by multiple sources.
- (143) The remaining 49.02% is owned by multiple sources.
- (144) The remaining 45.73% is owned by multiple sources.
- (145) The remaining 45% is owned by multiple sources.
- (146) The remaining 27.47% is owned by multiple sources.
- (147) The remaining 45.46% is owned by multiple sources.
- (148) The remaining 41.33% is owned by multiple sources.
- (149) The remaining 23.26% is owned by multiple sources.
- (150) The remaining 49% is owned by multiple sources.
- (151) The remaining 49% is owned by multiple sources.
- (152)The remaining 36.7% is owned by multiple sources.
- (153) The remaining 26.96% is owned by multiple sources. (154) The remaining 40.35% is owned by multiple sources
- (155) The remaining 38.14% is owned by multiple sources.
- (156) The remaining 1% is owned by another source.
- (157) The remaining 20% is owned by an individual manager of the entity.
- (166) The remaining 29% is owned by multiple sources.
- (167) The remaining 49% is owned by multiple sources.
- (168) The remaining 49% is owned by multiple sources.
- (169) The remaining 50% is owned by multiple sources.

- (170) The remaining 40.41% is owned by multiple sources.
- (171) The remaining 44.49% is owned by multiple sources.
- (172) The remaining 49% is owned by multiple sources.
- (173-218) TBD
- (219) The remaining 49% is owned by multiple sources.
- (220) The remaining 50% is owned by multiple sources.
- (221) Hygeia Corporation, a Delaware corporation, acquired a 1.28978% ownership interest in FMG Holdings LLC, a Delaware limited liability company.
- (223) The remaining 41.06% is owned by multiple sources.
- (224) The remaining 49% is owned by multiple sources.
- (225) The remaining 48.7% is owned by multiple sources.
- (226) The remaining 31.14% is owned by multiple sources.
- (227) The remaining 49% is owned by multiple sources.
- (228) The remaining 49% is owned by multiple sources.
- (229) The remaining 35.75% is owned by multiple sources.
- (230) TBD
- (231) The remaining 49% is owned by multiple sources.
- (232) The remaining 46.55 is owned by multiple sources.
- (233) The remaining 49% is owned by multiple sources.
- (234) The remaining 26% is owned by multiple sources.
- (235) The remaining 47.42% is owned by multiple sources
- (236) The remaining 1.77% is owned by external shareholders.
- (237) The remaining 0.1% is owned by Inversiones Clínicas Santa María S.A. (238) Minority ownership is held by thid party shareholders. Corporate name is Inmobiliaria Santa María S.A.
- (239) The remaining 0.0001% is owned by Clínica Dávila y Servicios Médicos S.A.
- (240) Constructora Inmobiliaria Megapog S.A owns 1 share.
- (241) The remaining 0.0001% is owned by Saden S.A.
- (242) Minority ownership is held by several third party shareholders.
- (243) In acordance to a capital increase executed on 2018, Clínica Santa María S.A. owns 99,9% of the shares. Minority ownership is held by Sociedad de Inversiones Santa
- (244) The remaining 0.2569% is owned by Clínica Dávila y Servicios Médicos S.A.
- (245) The remaining 0.8238% is owned by Clínica Santa María S.A.
- (246) The remaining 0.009% is owned by Clínica Santa María S.A.
- (247) The remaining 0.10% is owned by Clínica Santa María S.A.
- (248) The remaining 50% is owned by Clínica Santa María S.A.
- (249) The remaining 1% is owned by Servicios Integrados de Salud Ltda.
- (250) The remaining 1% is owned by Servicios Integrados de Salud Ltda.
- (251) The remaining 0.1% is owned by Inmobiliaria Apoquindo 3600 Ltda.
- (252) The remaining 0.02% is owned by Saden S.A.
- (253) The remaining 0.0001% is owned by Saden S.A.
- (254) The remaining 0.159% is owned by Saden S.A.
- (255) The remaining 0.01% is owned by Saden S.A.
- (256) The remaining 0.01% is owned by Clínica Dávila y Servicios Médicos S.A.
- (257) The remaining 25.75% is owned by several third party shareholders.
- (258) The remaining 6.55% is owned by third party shareholders.
- (259) The remaining 0.1% is owned by Servicios Amed Quilpué S.A.

PART 1 – ORGANIZATIONAL CHART

Notes

All legal entities on the Organization Chart are Corporations unless otherwise indicated

- (260) The remaining 0.1% is owned by Laboratorios Médicos Amed Quilpué S.A.
- (261) The remaining 50% is owned by Gorki Osorio Vargas (25%) and Danilo Valderrama Torrealba (25%).
- (262) The remaining 0.1% is owned by Simón Sacks Link.
- (263) The remaining 15.5% is owned by third pary shareholders.
- (264) The remaining 6,66% is owned by Centromed Quilpué S.A.
- (265) The remaining 0.000065% is owned by Clínica Dávila y Servicios Médicos S.A.
- (266) The remaining 0.0001% is owned by Banmédica S.A.
- (267) The remaining 1% is owned by Saden S.A.
- (268) The remaining 0.0001% is owned by Banmédica S.A.
- (269) The remaining 1% is owned by Saden S.A.
- (270) The remaining 0.0001% is owned by Banmédica S.A.
- (271) The remaining 1% is owned by Saden S.A.
- (272) Inmobiliaria Megapoq S.A owns 1 share (0,0000%)
- (273) The remaining 7.62% is owned by Banmédica Colombia S.A. (7.619%), Juan Guillermo Ruiz (0.000142%) and Servicios Legales Corporativos Ltda. (0.000142%).
- (274) No information of the minority shareholder(s) has been provided.
- (275) No information of the minority shareholder(s) has been provided.
- (276) No information of the minority shareholder(s) has been provided.
- (277) No information of the minority shareholder(s) has been provided.
- (278) The other shareholder, with the other 50% is El Pacífico-Peruano Suiza Compañía de Seguros y Reaseguros S.A., part of the Credicorp Group
- (279) No information of the minority shareholder(s) has been provided.
- (280) No information of the minority shareholder(s) has been provided.
- (281) No information of the minority shareholder(s) has been provided
- (282) No information of the minority shareholder(s) has been provided.
- (283) No information of the minority shareholder(s) has been provided.
- (284) No information of the minority shareholder(s) has been provided.
- (285) No information of the minority shareholder(s) has been provided.
- (286) The remaining 0.0001% is owned by Clínica Dávila y Servicios Médicos S.A.
- (287) The remaining 0.00004% is owned by Saden S.A.
- (288) The remaining 0.00004% is owned by Saden S.A.
- (289) The remaining 0.0017% is owned by Saden S.A.
- (290) The remaining 0.0001% is owned by Saden S.A.
- (291) The remaining 0.08% is owned by Clínica Dávila y Servicios Médicos S.A.
- (292) TBI
- (293) No information of the other shareholder(s) has been provided.
- (294) The remaining 0.3% is owned by Inmobiliaria Apoquindo 3001 S.A.

- (294) Inmobiliaria Megapoq S.A owns 1 share (0,0000%)
- (295) The remaining 0.0001% is owned by Saden S.A.
- (296) The remaining 0.0008% is owned by Vida Tres Internacional S.A.
- (297) The remaining 0.01% is owned by Saden S.A.
- (298) Currently undergoing a liquidation procedure
- (299) No information of the other shareholder(s) has been provided
- (300) No information of the other shareholder(s) has been provided
- (301) Banmédica S.A. owns 9.67% and Promotora del Country S.A. (Colombia) owns 0.23%. This Patrimony has two business units (Conuntry and Hill).
- (302) The remaining 49.2% is owned by third party shareholders.
- (303) The remaining 49% is owned by multiple sources.
- (304) The remaining 49% is owned by multiple sources
- (305) The remaining 27.47% is owned by multiple sources
- (306) The remaining 49% is owned by multiple sources
- (307) The remaining 50% is owned by multiple sources.
- (308) The remaining 33% is owned by multiple sources.
- (309) The remaining 44.64% is owned by multiple sources.
- (310) The remaining 19.9% is owned by an external third party.
- (311) This entity is a minority-owned entity for which the ultimate owner, UnitedHealth Group, Inc., is deemed to have influence over the entity. The remaining ownership is by a non-affiliated entity or entities.
- (312) The remaining 45.7% is owned by multiple sources.
- (313) The remaining 42% is owned by OptumRx Health Solutions, LLC.

1	2	3	4	5	6	7	L OF INSURANC	0	10	11	12	12	14	15	16
'	2	3	4	5	О	/	0	9	10	''	· -	13	14	15	10
											Туре	lf .			Ĭ
											of Control	Control			
											(Ownership,	is		Is an	
						Name of Securities			Relation-		Board,	Owner-		SCA	
						Exchange		Domi-	ship		Management,	ship		Filing	
		NAIC				if Publicly Traded	Names of	ciliary	to		Attorney-in-Fact,	Provide		Re-	
Group		Company	ID	Federal		(U.S. or	Parent, Subsidiaries	Loca-	Reporting	Directly Controlled by	Influence,	Percen-	Ultimate Controlling	quired?	
Code	Group Name	Code	Number	RSSD	CIK	International)	Or Affiliates	tion	Entity	(Name of Entity/Person)	Other)	tage	Entity(ies)/Person(s)	(Y/N)	*
		00000	98-1308130				1070715 B.C. Unlimited Liability Company	CAN	NI A	OptumRx Group Holdings, Inc.	Ownership	100.000	UnitedHealth Group Incorporated		
		00000	27-2624551				310 Canyon Medical, LLC	CA	NI A	Monarch Management Services, Inc.	Ownership	100.000	UnitedHealth Group Incorporated		
		00000	35-2607738				5995 Minnetonka, LLC	DE	NI A	UnitedHealthcare Insurance Company	Ownership	100.000	UnitedHealth Group Incorporated		
		00000	98-1401978				ABCO India Private Limited	IND	NI A	ABCO International Holdings, LLC	Ownership	99.065	UnitedHealth Group Incorporated		
		00000	98-1401978				ABCO India Private Limited	IND	NI A	The Advisory Board Company	Ownership	0.935	UnitedHealth Group Incorporated		
		00000					ABCO International Holdings, LLC	DE	NI A	The Advisory Board Company	Ownership	100.000	UnitedHealth Group Incorporated		
		00000	74-2819189				Access Administrators, Inc.	TX	NI A	Access HealthSource, Inc.	Ownership	100.000	UnitedHealth Group Incorporated		ļ
		00000	74-2943370				Access HealthSource Administrators, Inc	TX	NI A	Access HealthSource, Inc.	Ownership	100.000	UnitedHealth Group Incorporated		
		00000	74-2843073				Access HealthSource, Inc.	TX	NI A	HealthSCOPE Benefits, Inc.	Ownership	100.000	UnitedHealth Group Incorporated		ļ
		00000	41-1913523				ACN Group IPA of New York, Inc.	NY	NI A	OptumHealth Care Solutions, LLC	Ownership	100.000	UnitedHealth Group Incorporated		
		00000	27-0015861				ACN Group of California, Inc.	CA	IA	OptumHealth Care Solutions, LLC	Ownership	100.000	UnitedHealth Group Incorporated		ļ,
		00000	98-1446128				Administradora Clínica La Colina S.A.S.	COL	NI A	Banmédica Internacional SpA	Ownership	50.000	UnitedHealth Group Incorporated		1
		00000	98-1446125 98-1451601				Administradora Country S.A	COL CHL	NI A	Banmédica S.A.	Ownership	50.000	UnitedHealth Group Incorporated		1
		00000	20-2598653					TX	NIA		Ownership	74.250	UnitedHealth Group Incorporated		2
		00000	26-4093335				Advanced Pharma, IncAdvanced Surgical Hospital, LLC	PA	NIA	Apothecary Holdings, IncSCA Southwestern PA. LLC	Ownership	53.450	UnitedHealth Group Incorporated UnitedHealth Group Incorporated		2
		00000	74-2642393				Advantage Care Network, Inc.	TX	NIA	Access HealthSource, Inc.	Ownership	100.000	UnitedHealth Group Incorporated		2
		00000	. 74-2042393				Advocate Condell Ambulatory Surgery Center,	Ι Λ	NI A	Access nearthsource, Inc.	owner snrp		Unitednearth Group Incorporated		
		00000	47-5337115				LLC		NIA	Advocate-SCA Partners, LLC	Ownership	59.645	UnitedHealth Group Incorporated		22
		00000	47-3337113				Advocate Sherman Ambulatory Surgery Center,	L	NI /	Advocate-30A Fai thers, LLC	Owner Strip		Jointed learth droup moorporated		
		00000					LLC	Ш	NIA	Advocate-SCA Partners, LLC	Ownership	100.000	UnitedHealth Group Incorporated		
							Advocate Southwest Ambulatory Surgery Center,	/ 1		havocate ook rai tilers, EEO	owner strip		Jointed Rartin Group Theorporated		
		00000	36-4437931				LLC	IL	NI A	Advocate-SCA Partners, LLC	Ownership	51.000	UnitedHealth Group Incorporated		2
		00000	47-4012497				Advocate-SCA Partners, LLC	DE	NI A	SCA-Illinois. LLC	Ownership	51.000	UnitedHealth Group Incorporated		2
										Amil Assistência Médica Internacional S.A.					
		00000					Aeromil Táxi Aéreo Ltda.	BRA	NI A		Influence	20.000	UnitedHealth Group Incorporated		5
		00000	45-4171713				AHN Accountable Care Organization, LLC	IN	NI A	American Health Network of Indiana, LLC	Ownership	100.000	UnitedHealth Group Incorporated		<u> </u>
		00000	35-2109566				AHN Central Services, LLC	IN	NI A	AHN Target Holdings, LLC	Ownership	100.000	UnitedHealth Group Incorporated		
		00000	35-2582899				AHN Target Holdings, LLC	DE	NI A	Collaborative Care Holdings, LLC	Ownership		UnitedHealth Group Incorporated		2
										Alaska Surgery Center, Limited Partnership					
		00000	92-0175856				Alaska Spine Center, LLC	AK	NI A		Influence	100.000	UnitedHealth Group Incorporated		5
		00000	92-0080881				Alaska Surgery Center, Inc.	AK	NIA	SC Affiliates, LLC	Ownership	100.000	UnitedHealth Group Incorporated		
		00000	93-0982396				Alaska Surgery Center, Limited Partnership	AK	NI A	Alaska Surgery Center, Inc.	Influence	37.845	.UnitedHealth Group Incorporated		5
		00000	98-1447435				Aliansalud Entidad Promotora de Salud S.A	COL	IA	Banmédica S.A.	Ownership		_UnitedHealth Group Incorporated		
0707 U	InitedHealth Group Incorporated	82406	35-1665915				All Savers Insurance Company	IN	I A	Golden Rule Financial Corporation	Ownership	100.000	UnitedHealth Group Incorporated		
0707		70400	05 4744500				All Savers Life Insurance Company of	0.4		0.11 0.1 5:0 4:	l	400.000			1
0707 l	InitedHealth Group Incorporated	73130	35-1744596				California	CA	IA	Golden Rule Financial Corporation	Ownership	100.000	UnitedHealth Group Incorporated		
		00000	27-1367127				Alliance Surgical Center, LLC	FL	NI A NI A	SCA-Alliance, LLC	Ownership	51.290	UnitedHealth Group Incorporated		2
		00000	63-1231942 65-1095227				Aloha Surgical Center, LLC	TN	NIA NIA	Surgery Center of Maui, LLC	Ownership	74.000	UnitedHealth Group Incorporated UnitedHealth Group Incorporated		2
		00000	45-2161438				Ambient Holdings, Inc.	FL	NIA	BriovaRx Infusion Services, Inc.	Ownership	100.000	UnitedHealth Group Incorporated		·
			140-2101400				American Health Network of Indiana Care	VE	NIA	DITOVALIA IIIIUSTOII SELVICES, IIIC.	owner strip		Join teureartii droup moorporated		
		00000	45-4770582				Organization, LLC	IN	NI A	AHN Target Holdings, LLC	Ownership.	80.100	UnitedHealth Group Incorporated		2
		00000	35-1930805				American Health Network of Indiana II, LLC	IN	NIA	AHN Target Holdings, LLC	Ownership	100.000	UnitedHealth Group Incorporated		
0707	UnitedHealth Group Incorporated	52623	35-2108729				American Health Network of Indiana, LLC	IN	IA	AHN Target Holdings, LLC	Ownership	100.000	UnitedHealth Group Incorporated		İ
			1 2 2 . 30 / 20				American Health Network of Ohio Care			got nordingo, LLO			The same of the same same same same same same same sam		
		00000	45-4132160				Organization, LLC	OH	NI A	AHN Target Holdings, LLC	Ownership	100.000	UnitedHealth Group Incorporated		1
		00000	31-1424956				American Health Network of Ohio II, LLC	0H	NI A	AHN Target Holdings, LLC	Ownership		UnitedHealth Group Incorporated		[
		00000	31-1424957				American Health Network of Ohio, LLC	OH	NI A	AHN Target Holdings, LLC	Ownership	100.000	UnitedHealth Group Incorporated		
		00000	54-1743136	.			AmeriChoice Corporation	DE	NI A	UnitedHealth Group Incorporated	Ownership	100.000	UnitedHealth Group Incorporated		ļ
		00000	54-1743141				AmeriChoice Health Services, Inc.	DE	NI A	AmeriChoice Corporation	Ownership	100.000	UnitedHealth Group Incorporated		ļ
0707 U	InitedHealth Group Incorporated	95497	22-3368602				AmeriChoice of New Jersey, Inc.	NJ		AmeriChoice Corporation	Ownership	100.000	UnitedHealth Group Incorporated		
1		00000	98-1108620		1	1	Amico Saúde Ltda.	BRA	NI A	Santa Helena Assistência Médica S.A.	Ownership	98.920	UnitedHealth Group Incorporated		2

			T .		_		L OF INSURANC								
1	2	3	4	5	6	7	8	9	10	11	12	13	14	15	16
											Type	If			
											of Control	Control			
											(Ownership,	is		ls an	
						Name of Securities			Relation-		Board,	Owner-		SCA	
						Exchange		Domi-	ship		Management,	ship		Filing	
		NAIC				if Publicly Traded	Names of	ciliary	to		Attorney-in-Fact,	Provide		Re-	
Group		Company	ID	Federal		(U.Š. or	Parent, Subsidiaries	Loca-	Reporting	Directly Controlled by	Influence,	Percen-	Ultimate Controlling	quired?	
Code	Group Name	Code	Number	RSSD	CIK	International)	Or Affiliates	tion	Entity	(Name of Entity/Person)	Other)	tage	Entity(ies)/Person(s)	(Y/N)	*
Oouc	Group Harrie	Oouc	Number	ROOD	Oiix	international)	Of 7 tilliates	tion	Littly	Cemed Care — Empresa de Atendimento Clínico	Strict)	lage	Entity(les)/i elsen(s)	(1/14)	+
		00000	98-1108620				Amico Saúde Ltda.	BRA	NIA	Geral Ltda.) 0	1 070	UnitedHealth Group Incorporated		
		00000	98-1108620				Amico Saude Lida.	BHA	NI A		Ownership	1.072	Unitedmealth Group Incorporated		2
										Polar II Fundo de Investimento em					_
		00000					Amil Assistência Médica Internacional S.A	BRA	IA	Participações Multiestrategia	Ownership	91.810	.UnitedHealth Group Incorporated		2
										Esho — Empresa de Serviços Hospitalares					
		00000	98-1109085				Amil Clinical Research Participações Ltda	BRA	NI A	S.A	Ownership	99.950	.UnitedHealth Group Incorporated		
										Cemed Care — Empresa de Atendimento Clínico					
		00000	98-1109085				Amil Clinical Research Participações Ltda	BRA	NI A	Geral Ltda.	Ownership	0.050	UnitedHealth Group Incorporated		
										Amil Assistência Médica Internacional S.A.					
		00000	98-1138212			ĺ	AMIL International	LUX	NIA	The state of the s	Ownership	100.000	UnitedHealth Group Incorporated		1
		00000	98-1454564				Análisis Clínicos ML S.A.C.	PER	NIA	Pacífico S.A. Entidad Prestadora de Salud	Ownership	99.990	UnitedHealth Group Incorporated		11
		00000	36-4210293						NIA	NSC Lancaster, LLC	Ownership.	90.490	UnitedHealth Group Incorporated		
							Antelope Valley Surgery Center, L.P.	CA							2
		00000	26-3913051				Apothecary Holdings, Inc.	DE	NI A	OptumRx Holdings, LLC	Ownership	100.000	UnitedHealth Group Incorporated		
		00000	86-0960334				Apothecary Shop of Phoenix, Inc.	AZ	NI A	Apothecary Holdings, Inc.	Ownership	100.000	UnitedHealth Group Incorporated		
		00000	14-1890491				AppleCare Hospitalists Medical Group, Inc	CA	NI A	Physician(s) owned	Influence	0.000	UnitedHealth Group Incorporated		4
		00000	45-2852872				AppleCare Medical ACO, LLC	CA	NI A	AppleCare Medical Group, Inc	Influence	0.000	UnitedHealth Group Incorporated		4
		00000	33-0845269				AppleCare Medical Group St. Francis, Inc	CA	NI A	Physician(s) owned	Influence	0.000	UnitedHealth Group Incorporated		4
		00000	33-0898174				AppleCare Medical Group, Inc.	CA	NIA	Physician(s) owned	Influence	0.000	UnitedHealth Group Incorporated		4
		00000	27-2068687				AppleCare Medical Management, LLC	DE	NI A	Collaborative Care Holdings, LLC	Ownership	100.000	UnitedHealth Group Incorporated		1
							APS — Assistência Personalizada à Saúde Ltda.			Corraborative date norunigo, EEO	omior on p		on tourout in aroup moorporatou		1
		00000					AI 0 - ASSISTERICIA FEISORATIZADA A SAUDE ETDA.	BRA	IA	Santa Helena Assistência Médica S.A.	Ownership	99.990	UnitedHealth Group Incorporated		
		00000					ADO A:	DNA	IA		Owner Strip	086.88	Junitednearth Group Incorporated		-
		*****					APS — Assistência Personalizada à Saúde Ltda.	201		Amil Assistência Médica Internacional S.A.					
		00000						BRA	IA		Ownership	0.010	UnitedHealth Group Incorporated		
		00000	98–1399975				Aquitania Chilean Holding SpA	<u>C</u> HL	NI A	Bordeaux UK Holdings II Limited	Ownership	100.000	UnitedHealth Group Incorporated		
		00000	75-2285078				Arcadia Outpatient Surgery Center, L.P	CA	NI A	Surgicenters of Southern California, Inc	Influence	37.000	UnitedHealth Group Incorporated		5
		00000	46-4843100				Arise Physician Group	TX	NI A	SCA Austin Holdings, LLC	Ownership	100.000	UnitedHealth Group Incorporated		
		00000	86-0813232				Arizona Physicians IPA, Inc	AZ	IIA	UnitedHealthcare, Inc.	Ownership	100.000	UnitedHealth Group Incorporated		
		00000	75-2055800				Arlington Surgery Center, LLC	TX	NIA	THR-SCA Holdings, LLC	Influence	52.754	UnitedHealth Group Incorporated		5
		00000	46-3907136				ASC Holdings of New Jersey, LLC	NJ	NI A	SC Affiliates, LLC	Ownership.	100.000	UnitedHealth Group Incorporated		1
		00000	95-4348431				ASC Network, LLC	DE	NIA	Surgical Care Affiliates, LLC	Ownership	100.000	UnitedHealth Group Incorporated		
		00000	20-8970704				ASC Operators, LLC	CA	NIA	Surgery Centers-West Holdings, LLC	Influence	49.000	UnitedHealth Group Incorporated		5
		00000	27-1724489					CA	NIA	SCA Pacific Holdings, Inc.	Influence	49.000			5
							ASC Operators-East Bay, LLC				Influence		UnitedHealth Group Incorporated		
		00000	27-5447186				ASC Operators-San Francisco, LLC	CA	NI A	SCA Pacific Holdings, Inc.		49.000	UnitedHealth Group Incorporated		5
		00000	27-2673776	-			ASC Operators-San Luis Obispo, LLC	CA	NI A	SCA-San Luis Obispo, LLC	Influence	49.000	UnitedHealth Group Incorporated		5
		00000	26-3386169				ASC Operators-Santa Rosa, LLC	CA	NI A	SCA-Santa Rosa, Inc.	Influence	39.000	.UnitedHealth Group Incorporated		5
		00000	46-1537479				ASC Operators-South Bay, LLC	CA	NI A	SCA Pacific Holdings, Inc.	Influence	49.000	UnitedHealth Group Incorporated		5
		00000	90-0369702				ASI Global, LLC	TX	NI A	FrontierMEDEX, Inc.	Ownership	100.000	UnitedHealth Group Incorporated		
		00000	04-3403101				Aspectus, Inc.	MA	NIA	Physician(s) owned	Influence	0.000	UnitedHealth Group Incorporated		4
		00000	26-3878957	1			AssuranceRx, LLC	AL	NI A.	BriovaRx. LLC	Ownership.	100.000	UnitedHealth Group Incorporated	1	T
		00000	45-4014891				Athens ASC Holdings, LLC	GA	NIA	SCA Athens. LLC	Ownership	58.420	UnitedHealth Group Incorporated		2
		00000	47-0990056				Audax Health Solutions, LLC	DE	NIA	Rally Health, Inc.	Ownership	100.000	UnitedHealth Group Incorporated		
			58-2028767							naily meaith, inc.					1
		00000					Austin Center for Outpatient Surgery, L.P	GA	NI A	SHC Austin, Inc.	Ownership	51.000	UnitedHealth Group Incorporated		2
		00000	27-2869469				Avella of Austin, Inc.	AZ	NI A	Apothecary Holdings, Inc.	Ownership	100.000	UnitedHealth Group Incorporated		
		00000	14-1971726	-			Avella of Columbus, Inc.	AZ	NI A	Apothecary Holdings, Inc.	Ownership	100.000	UnitedHealth Group Incorporated	[
		00000	13-4318552				Avella of Deer Valley, Inc.	AZ	NI A	Apothecary Holdings, Inc.	Ownership	100.000	_UnitedHealth Group Incorporated		
		00000	45-5239373	.			Avella of Denver, Inc	AZ	NI A	Apothecary Holdings, Inc.	Ownership	100.000	UnitedHealth Group Incorporated		
		00000	86-1044713				Avella of Gilbert, Inc.	AZ	NI A	Apothecary Holdings, Inc.	Ownership	100.000	UnitedHealth Group Incorporated		
		00000	26-4241458				Avella of Las Vegas II, Inc.	AZ	NI A	Apothecary Holdings, Inc.	Ownership.	100.000	UnitedHealth Group Incorporated		
		00000	46-0609947				Avella of Orlando, Inc.	AZ	NIA	Apothecary Holdings, Inc.	Ownership	100.000	UnitedHealth Group Incorporated		1
		00000	26-0583808				Avella of Phoenix III, Inc.	AZ	NIA	Apothecary Holdings, Inc.	Ownership	100.000	UnitedHealth Group Incorporated		1
		00000	27-0121303					CA	NIA NIA	Apothecary Holdings, Inc.	Ownership	100.000			-
							Avella of Sacramento, Inc.						UnitedHealth Group Incorporated		
		00000	86-0819588				Avella of Scottsdale, Inc.	AZ	NI A	Apothecary Holdings, Inc.	Ownership	100.000	UnitedHealth Group Incorporated		
		00000	27-1688911				Avella of St. Louis, Inc.	AZ	NI A	Apothecary Holdings, Inc.	Ownership		_UnitedHealth Group Incorporated		
		00000	36-4435924	.			Avella of Tampa, LLC	FL	NI A	Apothecary Holdings, Inc	Ownership	100.000	UnitedHealth Group Incorporated		

				PA		A - DE I AI	L OF INSURANCE	· C	JOLL	ING COMPANT	SISIEIVI				
1	2	3	4	5	6	7	8	9	10	11	12	13	14	15	16
											Type	If			
											of Control	Control			
											(Ownership,	is		ls an	
						Name of Securities			Relation-		Board,	Owner-		SCA	
						Exchange		Domi-	ship		Management,	ship		Filina	
		NAIC					Names of		- 1			Provide			
0			ID	Fadami		if Publicly Traded	Names of	ciliary	to	Discording Constraint of the	Attorney-in-Fact,	Percen-	Lille and a Company line of	Re-	
Group	O No	Company		Federal RSSD	Olle	(U.S. or	Parent, Subsidiaries Or Affiliates	Loca-	Reporting	Directly Controlled by	Influence,		Ultimate Controlling	quired?	
Code	Group Name	Code	Number	RSSD	CIK	International)		tion	Entity	(Name of Entity/Person)	Other)	tage	Entity(ies)/Person(s)	(Y/N)	
		00000	20-3253658				Avella of Tucson II, Inc.	AZ	NI A	Apothecary Holdings, Inc.	Ownership	100.000	UnitedHealth Group Incorporated		
		00000	86-1044712				Avella of Tucson, Inc.	AZ	NI A	Apothecary Holdings, Inc.	Ownership	100.000	UnitedHealth Group Incorporated		4
		00000	35-2563332 20-4057813				Avella Patient Access Program, Inc.	AZ DE	NIA NIA	Apothecary Holdings, Inc.	Ownership	100.000	UnitedHealth Group Incorporated		
		00000	30-0842394				Aveta Inc	DE	NIA	Collaborative Care Holdings, LLC OptumRx. Inc.	Ownership	100.000	UnitedHealth Group Incorporated		
		00000	61-1708598				AxelaCare, LLC	DE	NIA	AxelaCare Intermediate Holdings, LLC	Ownership	100.000	UnitedHealth Group Incorporated UnitedHealth Group Incorporated		
		00000	72-1097827				B.R.A.S.S. Partnership in Commendam	LA	NIA	Surgery Center Holding, LLC	Ownership	67.940	UnitedHealth Group Incorporated		2
		00000	98-1462787				Banmédica Colombia SpA	COL	NIA	Banmédica Internacional SpA	Ownership	100.000	UnitedHealth Group Incorporated		£
		00000	98-1444151				Banmédica Internacional SpA	CHL	NIA	Banmédica S.A.	Ownership	99.000	UnitedHealth Group Incorporated		
		00000	98-1444151				Banmédica Internacional SpA	CHL	NIA	Saden S.A.	Ownership.	1.000	UnitedHealth Group Incorporated		
		00000	98-1444127				Banmédica S.A.	CHL	NIA	Bordeaux Holding SpA	Ownership	98.229	UnitedHealth Group Incorporated		2
		00000	26-1192066				Barranca Surgery Center, LLC	DE	NIA	Beach Surgical Holdings LLC	Influence	51.000	UnitedHealth Group Incorporated		5
		00000	47-2083076				Beach Surgical Holdings II LLC	CA	NIA	SCA Surgicare of Laguna Hills, LLC	Influence	49.000	UnitedHealth Group Incorporated		5
		00000	47-4504390				Beach Surgical Holdings III, LLC	CA	NI A	Surgicare of La Veta, Inc.	Ownership.	68.860	UnitedHealth Group Incorporated		2
		00000	37-1708521				Beach Surgical Holdings LLC	CA	NI A	SCA Surgicare of Laguna Hills, LLC	Influence	49.000	UnitedHealth Group Incorporated		5
		00000	88-0267857				Behavioral Healthcare Options, Inc.	NV	NI A	Sierra Health Services, Inc.	Ownership	100.000	UnitedHealth Group Incorporated		
							Belleville Surgical Center, Ltd., an Illinois			·	•				
		00000	75-2196889				Limited Partnership	IL	NI A	Surgicare of Belleville, LLC	Ownership	61.200	UnitedHealth Group Incorporated		2
							Benefit Administration for the Self Employed,				•				
		00000	42-1485537				L.L.C.	IA	NI A	HealthMarkets, LLC	Ownership	80.000	UnitedHealth Group Incorporated		2
		00000	46-1134506				Benefitter Insurance Solutions, Inc	DE	NI A	HealthMarkets Insurance Agency, Inc	Ownership	100.000	UnitedHealth Group Incorporated		
		00000	22-3858211				Bexar Imaging Center, LLC	TX	NIA	WellMed Networks, Inc.	Influence	0.000	UnitedHealth Group Incorporated		4
							Birmingham Outpatient Surgery Center, Ltd.,			Birmingham Outpatient Surgical Center, LLC					
		00000	63-0984076				an Alabama Limited Partnership	AL	NIA		Influence	30.220	UnitedHealth Group Incorporated		5
		00000	63-0847380				Birmingham Outpatient Surgical Center, LLC	DE	NI A	Surgery Center Holding, LLC	Ownership	100.000	UnitedHealth Group Incorporated		
		00000	05-0359457				Blackstone Valley Surgicare GP, LLC	DE	NIA	Surgery Center Holding, LLC	Ownership	100.000	UnitedHealth Group Incorporated		
		00000	62-1530122				Blue Ridge Day Surgery Center, L.P.	TN	NI A	Blue Ridge GP, LLC	Influence	38.208	UnitedHealth Group Incorporated		5
		00000	27-2241593				Blue Ridge GP, LLC	NC	NI A	SCA-Blue Ridge, LLC	Ownership	100.000	UnitedHealth Group Incorporated		
		00000	05 0044004				Boca Raton Outpatient Surgery & Laser Center,	-			Influence	00.000			_
		00000	65-0241934				Ltd.	FL	NI A	Surgery Center of Boca Raton, Inc	Influence	20.000	UnitedHealth Group Incorporated		5
		00000	65-0241934				Boca Raton Outpatient Surgery & Laser Center,	п	NIA	Owner Orator of Boss Boton Inc	Influence	10,000	Haidadha Idh Oann Iarra andad		5
		00000	98-1396690				Bordeaux (Barbados) Holdings I. SRL	FL BRB	NIA	Surgery Center of Boca Raton, Inc UnitedHealth Group International L.P.	Ownership	100.000	UnitedHealth Group Incorporated		s
			98-1396559					BRB	NIA		Ownership	100.000	UnitedHealth Group Incorporated		
		00000	98-1396559				Bordeaux (Barbados) Holdings II, SRL Bordeaux (Barbados) Holdings III, SRL	BRB	NIA	Bordeaux (Barbados) Holdings I, SRL Bordeaux (Barbados) Holdings II, SRL	Ownership	100.000	UnitedHealth Group Incorporated UnitedHealth Group Incorporated		·
		00000	98-1403634				Bordeaux (Barbados) Holdings III, SHL	bHB	NIA	Aguitania Chilean Holding SpA	Ownership	100.000	UnitedHealth Group Incorporated		
		00000	82-3147824				Bordeaux International Holdings, Inc.	DE	NIA	UnitedHealth Group Incorporated	Owner ship	100.000	UnitedHealth Group Incorporated		1
		00000	98-1390574				Bordeaux UK Holdings I Limited	GBR	NIA	Bordeaux International Holdings, Inc.	Ownership	100.000	UnitedHealth Group Incorporated		1
		00000	98-1391914				Bordeaux UK Holdings I Limited	GBR	NIA	Bordeaux UK Holdings Limited	Ownership	100.000	UnitedHealth Group Incorporated		
		00000	98-1389224				Bordeaux UK Holdings III Limited	GBR	NIA	Bordeaux UK Holdings II Limited	Ownership	100.000	UnitedHealth Group Incorporated		
		00000	45-4147343				BOSC Holdings, LLC		NIA	SCA BOSC Holdings, LLC	Influence	49.000	UnitedHealth Group Incorporated		5
							,			Amil Assistência Médica Internacional S.A.	+		1		
l		00000	98-1112673				Bosque Medical Center Ltda.	BRA	NI A		Ownership	82.648	UnitedHealth Group Incorporated		1
							,			Esho — Empresa de Serviços Hospitalares					
		00000	98-1112673				Bosque Medical Center Ltda.	BRA	NIA	S.A	Ownership	17.352	UnitedHealth Group Incorporated		
		00000	20-2387834				Brandon Ambulatory Surgery Center, LC	FL	NI A	SCA-Brandon, LLC	Ownership	54.540	UnitedHealth Group Incorporated		2
		00000	11-2997132				BriovaRx Infusion Services 100, Inc.	NY	NIA	BriovaRx Infusion Services, Inc.	Ownership	100.000	UnitedHealth Group Incorporated		
		00000	11-3485985				BriovaRx Infusion Services 101, Inc.	NY	NI A	BriovaRx Infusion Services 100, Inc	Ownership	100.000	UnitedHealth Group Incorporated		
		00000	90-0884047				BriovaRx Infusion Services 102, LLC	DE	NIA	BriovaRx Infusion Services, Inc.	Ownership	100.000	UnitedHealth Group Incorporated		
		00000	27-1533840				BriovaRx Infusion Services 103, LLC	DE	NI A	Serquinox Holdings LLC	Ownership	100.000	UnitedHealth Group Incorporated		l
		00000	57-0861358				BriovaRx Infusion Services 200, Inc	SC	NIA	Ambient Healthcare, Inc.	Ownership	100.000	UnitedHealth Group Incorporated		
		00000	55-0802777				BriovaRx Infusion Services 201, Inc.	FL	NI A	Ambient Healthcare, Inc.	Ownership	100.000	UnitedHealth Group Incorporated		
		00000	20-4881413				BriovaRx Infusion Services 202, Inc.	FL	NIA	Ambient Healthcare, Inc.	Ownership	100.000	UnitedHealth Group Incorporated		
		00000	33-1012700				BriovaRx Infusion Services 203, Inc	FL	NI A	Ambient Healthcare, Inc.	Ownership	100.000	UnitedHealth Group Incorporated		

1 2 3 4 5 6 7 8 9 10 11 12 13 17 17 17 17 17 17 17	-	Is an SCA Filing Required? (Y/N) *
Name of Securities Name of Securities Name of Securities Name of Securities Name of Securities Name of Securities Name of Securities Security Secur	Ultimate Controlling Entity(ies)/Person(s) UnitedHealth Group Incorporated UnitedHealth Group Incorporated UnitedHealth Group Incorporated UnitedHealth Group Incorporated UnitedHealth Group Incorporated UnitedHealth Group Incorporated UnitedHealth Group Incorporated UnitedHealth Group Incorporated UnitedHealth Group Incorporated UnitedHealth Group Incorporated UnitedHealth Group Incorporated UnitedHealth Group Incorporated UnitedHealth Group Incorporated UnitedHealth Group Incorporated UnitedHealth Group Incorporated UnitedHealth Group Incorporated UnitedHealth Group Incorporated	Is an SCA Filing Re- quired?
NAIC Company Company	Ultimate Controlling Entity(ies)/Person(s) UnitedHeal th Group Incorporated UnitedHeal th Group Incorporated UnitedHeal th Group Incorporated UnitedHeal th Group Incorporated UnitedHeal th Group Incorporated UnitedHeal th Group Incorporated UnitedHeal th Group Incorporated UnitedHeal th Group Incorporated UnitedHeal th Group Incorporated UnitedHeal th Group Incorporated UnitedHeal th Group Incorporated UnitedHeal th Group Incorporated UnitedHeal th Group Incorporated UnitedHeal th Group Incorporated UnitedHeal th Group Incorporated UnitedHeal th Group Incorporated UnitedHeal th Group Incorporated	SCA Filing Re- quired?
Name of Securities Exchange Name of Securities Exchange Names of Group Name of Group Name of Group Name of Group Name of Group Name of Group Name of Group Name of Group Name of Group Name of Entity Order Name of Entity Name of Entity Order Name of Entity Order Name of Entity Name of Entity Order Name of Entity Order Name of Entity Name of Entity Order Order Name of Entity Order Order Name of Entity Order	Ultimate Controlling Entity(ies)/Person(s) UnitedHeal th Group Incorporated UnitedHeal th Group Incorporated UnitedHeal th Group Incorporated UnitedHeal th Group Incorporated UnitedHeal th Group Incorporated UnitedHeal th Group Incorporated UnitedHeal th Group Incorporated UnitedHeal th Group Incorporated UnitedHeal th Group Incorporated UnitedHeal th Group Incorporated UnitedHeal th Group Incorporated UnitedHeal th Group Incorporated UnitedHeal th Group Incorporated UnitedHeal th Group Incorporated UnitedHeal th Group Incorporated UnitedHeal th Group Incorporated UnitedHeal th Group Incorporated	SCA Filing Re- quired?
NAIC Company NAIC	Ultimate Controlling Entity(ies)/Person(s) UnitedHealth Group Incorporated UnitedHealth Group Incorporated UnitedHealth Group Incorporated UnitedHealth Group Incorporated UnitedHealth Group Incorporated UnitedHealth Group Incorporated UnitedHealth Group Incorporated UnitedHealth Group Incorporated UnitedHealth Group Incorporated UnitedHealth Group Incorporated UnitedHealth Group Incorporated UnitedHealth Group Incorporated UnitedHealth Group Incorporated UnitedHealth Group Incorporated UnitedHealth Group Incorporated UnitedHealth Group Incorporated UnitedHealth Group Incorporated	SCA Filing Re- quired?
Code Company Code Company Code Company Code Company Code Company Code Company Code Code Number RSSD Cik International) Federal Cut S. or Parent, Subsidiaries Code Code Number Code Number RSSD Cik International) Code Parent, Subsidiaries Code Co	Ultimate Controlling Entity(ies)/Person(s) UnitedHealth Group Incorporated UnitedHealth Group Incorporated UnitedHealth Group Incorporated UnitedHealth Group Incorporated UnitedHealth Group Incorporated UnitedHealth Group Incorporated UnitedHealth Group Incorporated UnitedHealth Group Incorporated UnitedHealth Group Incorporated UnitedHealth Group Incorporated UnitedHealth Group Incorporated UnitedHealth Group Incorporated UnitedHealth Group Incorporated UnitedHealth Group Incorporated UnitedHealth Group Incorporated UnitedHealth Group Incorporated UnitedHealth Group Incorporated	Filing Re- quired?
Croup Code Comp Name Code Comp Name Federal Federal (U.S. or Parent, Subsidiaries Code	Ultimate Controlling Entity(ies)/Person(s) UnitedHealth Group Incorporated UnitedHealth Group Incorporated UnitedHealth Group Incorporated UnitedHealth Group Incorporated UnitedHealth Group Incorporated UnitedHealth Group Incorporated UnitedHealth Group Incorporated UnitedHealth Group Incorporated UnitedHealth Group Incorporated UnitedHealth Group Incorporated UnitedHealth Group Incorporated UnitedHealth Group Incorporated UnitedHealth Group Incorporated UnitedHealth Group Incorporated UnitedHealth Group Incorporated UnitedHealth Group Incorporated UnitedHealth Group Incorporated	Re- quired?
Code Code	Ultimate Controlling Entity(ies)/Person(s) UnitedHealth Group Incorporated UnitedHealth Group Incorporated UnitedHealth Group Incorporated UnitedHealth Group Incorporated UnitedHealth Group Incorporated UnitedHealth Group Incorporated UnitedHealth Group Incorporated UnitedHealth Group Incorporated UnitedHealth Group Incorporated UnitedHealth Group Incorporated UnitedHealth Group Incorporated UnitedHealth Group Incorporated UnitedHealth Group Incorporated UnitedHealth Group Incorporated UnitedHealth Group Incorporated UnitedHealth Group Incorporated UnitedHealth Group Incorporated	quired?
Code Group Name Code Number RSSD CIK International) O' Affiliates tion Entity (Name of Entity/Person) Other) tage	Entity(ies)/Person(s) UnitedHealth Group Incorporated UnitedHealth Group Incorporated UnitedHealth Group Incorporated UnitedHealth Group Incorporated UnitedHealth Group Incorporated UnitedHealth Group Incorporated UnitedHealth Group Incorporated UnitedHealth Group Incorporated UnitedHealth Group Incorporated UnitedHealth Group Incorporated UnitedHealth Group Incorporated UnitedHealth Group Incorporated UnitedHealth Group Incorporated UnitedHealth Group Incorporated UnitedHealth Group Incorporated UnitedHealth Group Incorporated UnitedHealth Group Incorporated	
Betrowth Infusion Services 204, Inc. FL. NIA Schient Near Inc. Denership. 100,000	UnitedHealth Group Incorporated UnitedHealth Group Incorporated UnitedHealth Group Incorporated UnitedHealth Group Incorporated UnitedHealth Group Incorporated UnitedHealth Group Incorporated UnitedHealth Group Incorporated UnitedHealth Group Incorporated UnitedHealth Group Incorporated UnitedHealth Group Incorporated UnitedHealth Group Incorporated UnitedHealth Group Incorporated UnitedHealth Group Incorporated UnitedHealth Group Incorporated UnitedHealth Group Incorporated UnitedHealth Group Incorporated	(Y/N)
Description Description	UnitedHealth Group Incorporated UnitedHealth Group Incorporated UnitedHealth Group Incorporated UnitedHealth Group Incorporated UnitedHealth Group Incorporated UnitedHealth Group Incorporated UnitedHealth Group Incorporated UnitedHealth Group Incorporated UnitedHealth Group Incorporated UnitedHealth Group Incorporated UnitedHealth Group Incorporated UnitedHealth Group Incorporated UnitedHealth Group Incorporated UnitedHealth Group Incorporated UnitedHealth Group Incorporated	
Description Description	UnitedHealth Group Incorporated UnitedHealth Group Incorporated UnitedHealth Group Incorporated UnitedHealth Group Incorporated UnitedHealth Group Incorporated UnitedHealth Group Incorporated UnitedHealth Group Incorporated UnitedHealth Group Incorporated UnitedHealth Group Incorporated UnitedHealth Group Incorporated UnitedHealth Group Incorporated UnitedHealth Group Incorporated UnitedHealth Group Incorporated	
	UnitedHealth Group Incorporated UnitedHealth Group Incorporated UnitedHealth Group Incorporated UnitedHealth Group Incorporated UnitedHealth Group Incorporated UnitedHealth Group Incorporated UnitedHealth Group Incorporated UnitedHealth Group Incorporated UnitedHealth Group Incorporated UnitedHealth Group Incorporated UnitedHealth Group Incorporated UnitedHealth Group Incorporated	
Description Description	UnitedHealth Group Incorporated UnitedHealth Group Incorporated UnitedHealth Group Incorporated UnitedHealth Group Incorporated UnitedHealth Group Incorporated UnitedHealth Group Incorporated UnitedHealth Group Incorporated UnitedHealth Group Incorporated UnitedHealth Group Incorporated UnitedHealth Group Incorporated	
Description Description	UnitedHealth Group Incorporated UnitedHealth Group Incorporated UnitedHealth Group Incorporated UnitedHealth Group Incorporated UnitedHealth Group Incorporated UnitedHealth Group Incorporated UnitedHealth Group Incorporated UnitedHealth Group Incorporated UnitedHealth Group Incorporated	
Description Description	UnitedHealth Group Incorporated UnitedHealth Group Incorporated UnitedHealth Group Incorporated UnitedHealth Group Incorporated UnitedHealth Group Incorporated UnitedHealth Group Incorporated UnitedHealth Group Incorporated UnitedHealth Group Incorporated	
December December	UnitedHealth Group Incorporated UnitedHealth Group Incorporated UnitedHealth Group Incorporated UnitedHealth Group Incorporated UnitedHealth Group Incorporated UnitedHealth Group Incorporated UnitedHealth Group Incorporated	
December December	UnitedHealth Group Incorporated UnitedHealth Group Incorporated UnitedHealth Group Incorporated UnitedHealth Group Incorporated UnitedHealth Group Incorporated	
Description Description	UnitedHealth Group Incorporated	
Description Description	UnitedHealth Group Incorporated	l
Description Description	UnitedHealth Group Incorporated	1
Description	UnitedHealth Group Incorporated	
Description Description		
Description		
Decoration Dec	UnitedHealth Group Incorporated	
Decomposition Decompositio	UnitedHealth Group Incorporated	
Description	UnitedHealth Group Incorporated	
BriovaRx of Indiana, LLC	UnitedHealth Group Incorporated	
Description	UnitedHealth Group Incorporated	
Description Description	UnitedHealth Group Incorporated	
BriovaRx of Massachusetts, LLC MA NIA OptumRx PBM of Illinois, Inc. Ownership. 100.000	UnitedHealth Group Incorporated	
Description Description	UnitedHealth Group Incorporated	
Description	UnitedHealth Group Incorporated	
Description Description	UnitedHealth Group Incorporated	
DE NIA OptumRx Administrative Services, LLC Ownership. 100.000 December 20000 Decembe	UnitedHealth Group Incorporated	
Description	UnitedHealth Group Incorporated	
D0000 45-2314634 BSC Holdings, LLC IN NIA SCA Indiana Holdings, LLC Influence 49.000 47-4278378 Cabin Enterprises, LLC DE NIA Cabin Holdings, LLC Ownership 100.000 100.000 47-4264867 Cabin Holdings, LLC DE NIA OptumHealth Holdings, LLC Ownership 100.000	UnitedHealth Group Incorporated	
	UnitedHealth Group Incorporated	
	UnitedHealth Group Incorporated	5
	UnitedHealth Group Incorporated	
	UnitedHealth Group Incorporated	4
	UnitedHealth Group Incorporated UnitedHealth Group Incorporated	5
		[
	UnitedHealth Group Incorporated UnitedHealth Group Incorporated	
During the content of the content	UnitedHealth Group Incorporated	
Care Improvement Plus of Ober Improvement Plus	Jointeurearth droup incorporated	
.0707 UnitedHealth Group Incorporated .12558 45-4976934 Company TX IA XLHealth Corporation Ownership100.000	UnitedHealth Group Incorporated	
Care Improvement Plus South Central Insurance	on tealearth droup moorporated	
	UnitedHealth Group Incorporated	
Care Improvement Plus Wisconsin Insurance Care Improvement Plus Wisconsin Insurance	on tourcartin droup moorporated	
	UnitedHealth Group Incorporated	
Double State State Saude Saude Santa Therezinha Ltda BRA NIA Hospital Alvorada de Taguatinga Ltda Ownership 99-990		2
Esho – Empresa de Servicos Hospital lares		
00000 98-1328471 Casa de Saúde Santa Therezinha Ltda. BRA. NIA. S.A. Ownership	UnitedHealth Group Incorporated	2
	UnitedHealth Group Incorporated	2
00000 20-5807941 Catalyst360, LLC DE NIA Optum Services, Inc. Ownership100.000		I
Catamaran Finance (Ireland) Unlimited Company	UnitedHealth Group Incorporated UnitedHealth Group Incorporated	
	UnitedHealth Group Incorporated UnitedHealth Group Incorporated UnitedHealth Group Incorporated	
	UnitedHealth Group Incorporated UnitedHealth Group Incorporated UnitedHealth Group Incorporated	
	UnitedHealth Group Incorporated	

				PA	KI 1	A - DE I AI	L OF INSURANC	ノヒド	TULL	ING COMPANT	3 1 2 1 E W				
1	2	3	4	5	6	7	8	9	10	11	12	13	14	15	16
	-				_						Type	If			
											of Control	Control			
											(Ownership,	is		Is an	
						No			D. L. C.			-			
						Name of Securities			Relation-		Board,	Owner-		SCA	
						Exchange		Domi-	ship		Management,	ship		Filing	
		NAIC				if Publicly Traded	Names of	ciliary	to		Attorney-in-Fact,	Provide		Re-	
Group		Company	ID	Federal		(U.S. or	Parent, Subsidiaries	Loca-	Reporting	Directly Controlled by	Influence,	Percen-	Ultimate Controlling	quired?	
Code	Group Name	Code	Number	RSSD	CIK	International)	Or Affiliates	tion	Entity	(Name of Entity/Person)	Other)	tage	Entity(ies)/Person(s)	(Y/N)	*
	'	00000	27-2533497			,	Cedar Park Surgery Center, LLC	TX	NIA	SCA Cedar Park Holdings, LLC	Ownership	53.520	UnitedHealth Group Incorporated		2
							Cemed Care — Empresa de Atendimento Clínico			Amil Assistência Médica Internacional S.A.	,				
		00000	98-1111491				Geral Ltda.	BRA	NI A		Ownership	99.990	UnitedHealth Group Incorporated		2
							Cemed Care — Empresa de Atendimento Clínico			Esho — Empresa de Serviços Hospitalares	·				
		00000	98-1111491				Geral Ltda.	BRA	NI A	S.A	Ownership	0.000	UnitedHealth Group Incorporated		2
		00000	33-0483510				Centers for Family Medicine, GP	CA	NI A	MHIPA Physician Two Holdco	Influence.	0.000	UnitedHealth Group Incorporated		44
		00000	33-0483510				Centers for Family Medicine, GP	CA	NI A	MH Physician Three Holdco	Influence	0.000	UnitedHealth Group Incorporated		4
		00000	98-1448150				Central de Compras SpA	CHL	NI A	Inversiones Clínicas Santa María S.A	Ownership	100.000	_UnitedHealth Group Incorporated		
		00000	45-4131797				Central Indiana Care Organization, LLC	IN	NI A	AHN Target Holdings, LLC	Ownership	100.000	UnitedHealth Group Incorporated		
		00000	45-5600514				Central Ohio Care Organization, LLC	H0	NI A	AHN Target Holdings, LLC	Ownership	100.000	. UnitedHealth Group Incorporated		
		00000	30-1080342				CentrifyHealth, LLC	DE	NI A	UnitedHealth Group Incorporated	Ownership	100.000	_UnitedHealth Group Incorporated		
		00000					CentriHealth UK Limited	GBR	NI A	CentrifyHealth, LLC	Ownership	100.000	_UnitedHealth Group Incorporated		
							Centro de Entrenamiento en Reanimación y								
		00000					Prevención Limitada (CERP)	CHL	NI A	Clínica Dávila y Servicios Médicos S.A	Ownership	99.000	UnitedHealth Group Incorporated		
							Centro de Entrenamiento en Reanimación y								
		00000					Prevención Limitada (CERP)	CHL	NI A	Servicios Integrados de Salud Ltda	Ownership	1.000	UnitedHealth Group Incorporated		
							Centro de Servicios Compartidos Banmédica								
		00000	. 98-1450490				S.A	CHL	NI A	Banmédica S.A.	Ownership	99.900	UnitedHealth Group Incorporated		1
										Esho — Empresa de Serviços Hospitalares					
		00000					Centro Médico Hospitalar Pitangueiras Ltda.	BRA	NI A	S.A	Ownership	100.000	_UnitedHealth Group Incorporated		
		00000					Centro Médico Hospitalar Pitangueiras Ltda.	BRA	NI A	Hospital Alvorada de Taguatinga Ltda	Ownership	0.001	UnitedHealth Group Incorporated		
		00000	98-1457197				Centro Médico Odontológico Americano S.A.C.	PER	NI A	Pacífico S.A. Entidad Prestadora de Salud.	Ownership	80.000	UnitedHealth Group Incorporated		1
										Esho — Empresa de Serviços Hospitalares					
		00000	98-1310461				Centro Médico PJ Ltda	BRA	NI A	S.A	Ownership	100.000	_ UnitedHealth Group Incorporated		
		00000	. 98-1310461				Centro Médico PJ Ltda	BRA	NI A	Hospital Alvorada de Taguatinga Ltda	Ownership	0.001	UnitedHealth Group Incorporated		
			98-1451635				Centromed Quilpué S.A.	CHL	NI A	Administradora Médica Centromed S.A	Ownership	93.450	UnitedHealth Group Incorporated		2
		00000					Centros Médicos y Dentales Multimed Ltda	CHL	NI A	Omesa S.A	Ownership	99.990	UnitedHealth Group Incorporated		
		00000					Centros Médicos y Dentales Multimed Ltda	CHL	NI A	Clínica Dávila y Servicios Médicos S.A	Ownership	0.010	UnitedHealth Group Incorporated		
		00000	. 47-4823023				Centura-SCA Holdings, LLC	CO	NI A	Surgery Center of Colorado Springs, LLC	Influence	34.760	UnitedHealth Group Incorporated		5
		00000	. 46-1454664				Channel Islands Surgicenter Properties, LLC		NI A	SCA Holding Company, Inc.	Ownership	62.743	UnitedHealth Group Incorporated		2
							Charleston Surgery Center Limited Partnersh								
			58-1709761					SC	NI A	SCA-Charleston, LLC	Influence	20.343	UnitedHealth Group Incorporated		5
			. 82-3973199				Charleston Surgery Properties, LLC	DE	NI A	SCA-Charleston, LLC	Ownership	50.850	UnitedHealth Group Incorporated		2
			56-1449531	-			Charlotte Surgery Center, LLC	NC	NI A	Charlotte-SC, LLC	Influence	21.780	UnitedHealth Group Incorporated	.	5
		00000	. 62-1262567				Charlotte-SC, LLC	DE	NI A	SC Affiliates, LLC	Ownership	100.000	UnitedHealth Group Incorporated		·····
		00000	26-2389638	-			Childrens Surgery Center, LLC	FL	NI A	SCA-Central Florida, LLC	Ownership	52.202	UnitedHealth Group Incorporated		2
			. 98–1093539				ChinaGate (Hong Kong) Limited		NI A	Optum, Inc.	Ownership	100.000	UnitedHealth Group Incorporated		·····
		00000	62-1510209	-			Citrus Regional Surgery Center, L.P.	TN	NI A	SCA-Citrus, Inc.	Ownership	57.000	UnitedHealth Group Incorporated	·	2
		00000	. 20-3742012				Cleburne Surgical Center, LLC	TX	NI A	THR-SCA Holdings, LLC	Influence	51.000			5
		00000	. 98-1459640	-			Clínica Alameda S.A.	CHL	NI A	Vidaintegra S.A.	Ownership	99.841	UnitedHealth Group Incorporated	·	
			. 98-1459640				Clínica Alameda S.A.	CHL	NI A	Saden S.A.	Ownership	0.159	UnitedHealth Group Incorporated		ļ
		00000	. 98-1443171	-			Clínica Bío Bío S.A.	CHL	NI A	Inversiones Clínicas Santa María S.A.	Ownership	100.000	. UnitedHealth Group Incorporated	·	·····
		00000	. 98-1442191				Clínica Ciudad del Mar S.A.	CHL	NI A	Inversiones Clínicas Santa María S.A.	Ownership	100.000	UnitedHealth Group Incorporated		
		00000	. 98-1446132	-			Clínica Dávila y Servicios Médicos S.A	CHL	NI A	Banmédica S.A.	Ownership	99.991	UnitedHealth Group Incorporated	-	
		00000	. 98–1446132				Clínica Dávila y Servicios Médicos S.A	CHL	NI A	Clínica Santa María S.A.	Ownership	0.009	UnitedHealth Group Incorporated		·····
		00000	+				Clínica del Country S.A.	LOOL	NI A	Banmédica Internacional SpA	Ownership	50.000	UnitedHealth Group Incorporated	-	1
			00 405				Clínica Médico Cirúrgica de Santa Tecla, S./	۱.				400			
ļ		00000	. 98-1350667					PRT	NI A	Lusíadas, SGPS, S.A.	Ownership	100.000	UnitedHealth Group Incorporated	·	·
1			00 105				Clinica Oftalmologica Danilo de Castro	pc :		l., ., .,	l				_
		00000	. 98–1337965	-			Sociedade Simples	BRA	NI A	Hospital Alvorada de Taguatinga Ltda	Ownership	99.660	UnitedHealth Group Incorporated	-	2
1			00 100700-				Clinica Oftalmologica Danilo de Castro	201	l	Lotten-Eyes Oftalmologia Clinica e	l				1
		00000	. 98–1337965				Sociedade Simples	BRA	NI A	Cirurgica Ltda.	Ownership	0.333	UnitedHealth Group Incorporated		2
		00000					Clínica San Borja (La Esperanza del Perú	חבי	No. 4	D //: 04 54:1/2		00 000			
		00000					S.A.)	PER	NI A	Pacífico S.A. Entidad Prestadora de Salud.	Uwnersnip	99.990	UnitedHealth Group Incorporated		1

							L OF INSURANC		,							
1	2	3	4	5	6	7	8	9	10	11	12	13		14	15	16
											Type	lf				
											of Control	Control				
											(Ownership,	is			ls an	
						Name of Securities			Relation-		Board,	Owner-			SCA	
						Exchange		Domi-	ship		Management,	ship			Filing	
		NAIG					N1									
		NAIC				if Publicly Traded	Names of	ciliary	to		Attorney-in-Fact,	Provide			Re-	
Group		Company	ID	Federal		(U.S. or	Parent, Subsidiaries	Loca-	Reporting	Directly Controlled by	Influence,	Percen-	Ultir	nate Controlling	quired?	
Code	Group Name	Code	Number	RSSD	CIK	International)	Or Affiliates	tion	Entity	(Name of Entity/Person)	Other)	tage	Entit	v(ies)/Person(s)	(Y/N)	*
0000	3.54p . ta5	00000	98-1462343	11005	0	torriatiorial)	Clínica San Felipe S.A.	PER	NIA	Pacífico S.A. Entidad Prestadora de Salud	Ownership	93.740		Group Incorporated	(17.11)	+
																!
		00000	98-1455936				Clínica Sánchez Ferrer S.A.	PER	NI A	Pacífico S.A. Entidad Prestadora de Salud.	Ownership	99.990		Group Incorporated		1
		00000	98-1442754				Clínica Santa María S.A.	CHL	NI A	Banmédica S.A.	Ownership	99.433		Group Incorporated		2
		00000	98-1442745				Clínica Vespucio S.A.	CHL	NI A	Inversiones Clínicas Santa María S.A	Ownership	100.000	UnitedHealth	Group Incorporated		
		00000	20-2236024				Clinton Partners, LLC	MI	NI A	HFHS-SCA Holdings, LLC	Influence	51.780	UnitedHealth	Group Incorporated		5
		00000	98-1350671				CLISA — Clínica de Santo António, S.A.	PRT	NI A	Lusíadas, SGPS, S.A.	Ownership	100.000		Group Incorporated		1
		00000	. 30-1000071				CMO — Centro Médico de Oftalmologia S/S Ltda.			Lusiauas, sui o, o.n.	Owner strip		OIII LEUI IEAT LII	uroup moorporated		
							CMO — Certiro medico de Oftalmologia 5/5 Lida.			l <u>-</u>						
		00000	98-1337968					BRA	NI A	Hospital Alvorada de Taguatinga Ltda	Ownership		UnitedHealth	Group Incorporated		
							CMO — Centro Médico de Oftalmologia S/S Ltda.			Lotten-Eyes Oftalmologia Clinica e						
		00000	98-1337968	l	l			BRA	NI A	Cirurgica Ltda.	Ownership.	1.000	UnitedHealth	Group Incorporated		.1
							CMS — Central de Manipulação e Serviços			COI — Clínicas Oncológicas Integradas S.A.			1			
		00000	98-1277015		1		Farmacêuticos S.A.	BRA	NI A	o. ommous shootsgrous mitograuds G.A.	Ownership.	100.000	UnitedHealth	Group Incorporated	1	
		00000	30-12//010				raimaceuticos S.A.	nn	NI A	5 1 H 4 1 H 1 H 2 1 1	Owner Sirip		onnteuneanth	aroup incorporated	-	+
										Rocky Mountain Health Maintenance						
		00000	71-0873411				CNIC Health Solutions, Inc.	CO	NI A	Organization, Incorporated	Ownership	100.000	UnitedHealth	Group Incorporated		
							Coachella Valley Physicians of PrimeCare,									
		00000	56-2674371				Inc.	CA	NIA	PrimeCare of Riverside, Inc.	Ownership	100.000	UnitedHealth	Group Incorporated		
			. 00 20/10/1				Coalition for Advanced Pharmacy Services,			Trimodro di involordo, ino.	Carlot Grit P.		om tourourtm	aroup moorporatou		
		00000	07 4400000					DE		0 4 B 11 111 0 1 41 110		00.000		0 1 1 1		
		00000	27-1193028				Inc	DE	NI A	OptumRx Health Solutions, LLC	Ownership	93.266	UnitedHeaith	Group Incorporated		-
							Coalition for Advanced Pharmacy Services,									
		00000	27-1193028				Inc.	DE	NI A	OptumRx PBM of Maryland, LLC	Ownership	5.341	UnitedHealth	Group Incorporated		
							Coalition for Advanced Pharmacy Services,			, ,						
		00000	27-1193028				Inc.	DE	NI A	Optum Hospice Pharmacy Services, LLC	Ownership	1.277	llnitedHealth	Group Incorporated		
		00000	1130020				Coalition for Advanced Pharmacy Services,			optum hospite i marmaey ocivites, ELO	Owner Sirrp		on tourourth	droup modrporated		
		00000	07 4400000					DE		0 + D D 10 110		0 440		0 1 1 1		
		00000	27-1193028				Inc	DE	NI A	OptumRx Home Delivery of Ohio, LLC	Ownership	0.116		Group Incorporated		
		00000	98-1276040				COI — Clínicas Oncológicas Integradas S.A	BRA	NI A	COI Participações S.A	Ownership	100.000	UnitedHealth	Group Incorporated		
										Esho — Empresa de Serviços Hospitalares						
		00000	98-1275801				COI Participações S.A.	BRA	NI A	S.A.	Ownership		UnitedHealth	Group Incorporated		2
		00000	27-2337616				Collaborative Care Holdings, LLC	DE	NIA	OptumHealth Holdings, LLC	Ownership	100.000		Group Incorporated		
		00000	27-2337487				Collaborative Care Services, Inc	DE	NI A	Collaborative Care Holdings, LLC	Ownership	100.000		Group Incorporated		
		00000	45-2614005				Collaborative Realty, LLC	NY	NI A	Collaborative Care Holdings, LLC	Ownership	100.000		Group Incorporated		
		00000					Colmedica Medicina Prepagada	COL	NI A	Banmédica S.A.	Ownership	76.270	UnitedHealth	Group Incorporated		
		00000	84-1160450				Colorado Springs Surgery Center, Ltd.	CO	NI A	SCA-Colorado Springs, LLC	Ownership	95.000		Group Incorporated		2
		00000	11-3647007				Comfort Care Transportation, LLC	TX	NI A	WellMed Medical Management, Inc.	Ownership	100.000		Group Incorporated		1
		00000	. 11-304/00/					۱۸	INI /	merimed medical management, inc.	Owner strip		OIII LEUI IEAT LII	uroup moorporated		
							Connecticut Surgery Center, Limited									_
		00000	06-1592173				Partnership	CT	NI A	Connecticut Surgical Center, LLC	Ownership	51.000		Group Incorporated		2
		00000	26-1313646				Connecticut Surgery Properties, LLC	DE	NI A	Connecticut Surgical Center, LLC	Ownership	100.000	UnitedHealth	Group Incorporated		
		00000	06-1156342	l	l		Connecticut Surgical Center, LLC	DE	NI A	Surgical Care Affiliates, LLC	Ownership	67.160		Group Incorporated		2
		00000	98-1448720				Constructora e Inmobiliaria Magapog S.A	CHL	NIA	Banmédica S.A.	Ownership			Group Incorporated		
		00000	98-1448720				Constructora e Inmobiliaria Magapoq S.A	CHL	NIA	Inmobiliaria Apoquindo 3600 Ltda.	Ownership.	0.100		Group Incorporated		1
															-	
		00000	20-0231080				Consumer Wellness Solutions, Inc.	DE	NI A	Optum Services, Inc.	Ownership	100.000		Group Incorporated		
		00000	20-2595593				Corpus Christi Endoscopy Center, L.L.P	TX	NI A	SCA Pacific Holdings, Inc.	Influence	18.500		Group Incorporated		5
		00000	1				Country Scan Ltda.	COL	NI A	Patrimonio Autónomo Nueva Clínica - PANC.	Ownership	51.800	UnitedHealth	Group Incorporated		
		00000	26-0080565				Cypress Care, Inc.	DE	NIA	Healthcare Solutions, Inc.	Ownership	100.000		Group Incorporated	1	
		00000	63-1263704				Danbury Surgical Center, L.P.	GA	NIA	SCA Danbury Surgical Center, LLC	Ownership.	50.419		Group Incorporated	-	2
			1203/04					NY NY							-	
		00000					David Moen, M.D. P.C.		NI A	Orthology, Inc.	Influence	0.000		Group Incorporated		4
		00000	45-2380022				David R. Ferrell, M.D., P.C.	NV	NI A	Physician(s) owned	Influence	0.000		Group Incorporated		4
		00000					Day-Op Center of Long Island Inc.	NY	NI A	Physician(s) owned	Influence	0.000	UnitedHealth	Group Incorporated		4
		00000					Day-Op Surgery Consulting Company, LLC	DE	NI A	ProHEALTH Medical Management, LLC	Ownership	100.000		Group Incorporated		
		00000	52-1811176				DBP Services of New York IPA, Inc.	NY	NIA	Dental Benefit Providers, Inc.	Ownership	100.000		Group Incorporated		1
		00000	32-10111/0					INT	NI A	Dental Denetit Floviders, Inc.	Owner Strp		onneanth	or out incorporated	-	-
			1		1		Dental Benefit Providers of California, Inc.				1		1		1	1
			52-1452809					CA	IA	Dental Benefit Providers, Inc.	Ownership	100.000	UnitedHealth	Group Incorporated		
0707 Unit	edHealth Group Incorporated	52053	36-4008355		1		Dental Benefit Providers of Illinois, Inc	IL	IA	Dental Benefit Providers, Inc.	Ownership	100.000		Group Incorporated	1	1
	a. capor por a coa	00000	41-2014834				Dental Benefit Providers, Inc.	DE	NIA	United HealthCare Services, Inc.	Ownership			Group Incorporated	.	1
															-	
		00000	47-0926556				Denton Surgery Center, LLC	TX	NI A	THR-SCA Holdings, LLC	Influence	63.995	∪nitedHealth	Group Incorporated		b

				PA	KI 1/	4 - DE I AI	L OF INSURANC	, E I	JOLL	ING COMPANT	3131EIVI				
1	2	3	4	5	6	7	8	9	10	11	12	13	14	15	16
											Type	If		'	
											of Control	Control			ļ ļ
											(Ownership,	is		ls an	ļ ļ
						Name of Securities			Relation-		Board,	Owner-		SCA	ļ ļ
						Exchange		Domi-	ship		Management,	ship		Filing	ļ ļ
		NAIC				if Publicly Traded	Names of	ciliary	to		Attorney-in-Fact,	Provide		Re-	ļ ļ
Group		Company	ID	Federal		(U.S. or	Parent, Subsidiaries	Loca-	Reporting	Directly Controlled by	Influence,	Percen-	Ultimate Controlling	quired?	, J
Code	Group Name	Code	Number	RSSD	CIK	International)	Or Affiliates	tion	Entity	(Name of Entity/Person)	Other)	tage	Entity(ies)/Person(s)	(Y/N)	*
Couc	Group Harrie	00000	82-1436601	NOOD	Oiix	internationary	Derry Surgical Center, LLC	NH	NIA	SCA-Derry, LLC	Ownership	71.000	UnitedHealth Group Incorporated	(1/11)	2
		00000	98-1460401				Diagnóstico Ecotomográfico Centromed Ltda	CHL	NI A	Administradora Médica Centromed S.A.	Ownership	50.000	UnitedHealth Group Incorporated		
		00000	98-1460347				Diasnóstico por Imágenes Centromed Ltda.	CHL	NI A	Administradora Médica Centromed S.A.	Ownership	93.340	UnitedHealth Group Incorporated		1
		00000	98-1460347				Diasnóstico por Imágenes Centromed Ltda.	CHL	NI A	Centromed Quilpué S.A.	Ownership	6.660	UnitedHealth Group Incorporated]
		00000	33-0292435				Digestive Disease Center, L.P.	CA	NI A	Beach Surgical Holdings LLC	Influence	51.000	UnitedHealth Group Incorporated		5
										Esho — Empresa de Serviços Hospitalares					ļ ļ
		00000	98-1285762				Dilab Medicina Nuclear Ltda	BRA	NIA	S.A	Ownership	95.000	UnitedHealth Group Incorporated		2
		00000	30-0238641				Distance Learning Network, Inc.	DE	NI A	OptumHealth Holdings, LLC	Ownership	100.000	UnitedHealth Group Incorporated		
		00000					Doctor + S.A.C.	PER	NI A	Pacífico S.A. Entidad Prestadora de Salud	Ownership	99.900	UnitedHealth Group Incorporated		1
		00000	82-5264853				Dry Creek Surgery Center, LLC	CO	NIA	SCA-DRY CREEK, LLC	Ownership	55.000	UnitedHealth Group Incorporated		2
		00000	82-5181311				DTC Surgery Center, LLC	CO OH	NIA	SCA-DTC Holdings, LLC	Ownership	55.000	UnitedHealth Group Incorporated		2
		00000	27-2103713				Dublin Surgery Center, LLC	SC	NIA	SCA-Dublin, LLC UnitedHealthcare Insurance Company	Ownership	53.657	UnitedHealth Group Incorporated UnitedHealth Group Incorporated		2
		00000	04-3106404				Durable Medical Equipment, Inc.	SC	NIA	Physician(s) owned	Uwnersnip	0.000	UnitedHealth Group Incorporated		4
		00000	59-3625966				DWIC of Tampa Bay, Inc.	FL	NIA	MedExpress Development, LLC	Ownership	100.000	UnitedHealth Group Incorporated		
		00000	59-3705426				E Street Endoscopy, LLC	FL	NI A	West Coast Endoscopy Holdings, LLC	Ownership	51.000	UnitedHealth Group Incorporated		2
		00000	95-4660712				Ear Professionals International Corporation	DE	NIA	Specialty Benefits, LLC	Ownership		UnitedHealth Group Incorporated		1
		00000	02-0593133				East Brunswick Surgery Center, LLC	NJ	NI A	ASC Holdings of New Jersey, LLC	Ownership	51.000	UnitedHealth Group Incorporated		2
		00000	71-0923682				eCode Solutions, LLC	DE	NI A	Surgical Care Affiliates, LLC	Ownership	100.000	UnitedHealth Group Incorporated	ļ	
		00000	84-1162764				Electronic Network Systems, Inc.	DE	NI A	OptumInsight, Inc.	Ownership	100.000	UnitedHealth Group Incorporated		
										Amil Assistência Médica Internacional S.A.					ļ ļ
		00000	98-1339173				Elual Participações S.A.	BRA	NI A		Ownership	60.000	UnitedHealth Group Incorporated		
										Esho — Empresa de Serviços Hospitalares					ļ ļ
		00000	98-1339173				Elual Participações S.A.	BRA	NI A	S.A	Ownership	40.000	UnitedHealth Group Incorporated		
										North American Medical Management		400.000			ļ ļ
		00000	33-0181426				Empire Physician Management Company, LLC	CA	NIA NIA	California, Inc.	Ownership	100.000	UnitedHealth Group Incorporated		
		00000	26-4682368				Empire Physicians' Medical Group, Inc Employers' Health Choice PPO, Inc	AR	NIA	NAMM Medical Group Holdings, Inc HealthSCOPE Benefits. Inc.	Ownership	50.000	UnitedHealth Group Incorporated UnitedHealth Group Incorporated		5 2
		00000	20-4002300				Empremédica S. A	PER	NIA	Banmédica S.A.	Ownership	99.990	UnitedHealth Group Incorporated		1
		00000	47-3495605				Endoscopy Center Affiliates, Inc.	DE	NIA	National Surgery Centers, LLC	Ownership	100.000	UnitedHealth Group Incorporated		11
		00000					EP Campus I, LLC	DE	NI A	UnitedHealthcare Insurance Company	Ownership	100.000	UnitedHealth Group Incorporated		
							Esho — Empresa de Serviços Hospitalares S.A.			Amil Assistência Médica Internacional S.A.					
		00000					, , ,	BRA	NI A		Ownership	99.667	UnitedHealth Group Incorporated		2
							Etho — Empresa de Tecnologia Hospitalar Ltda.			Amil Assistência Médica Internacional S.A.					ļ ļ
		00000	98-1122399					BRA	NI A		Ownership	90.060	UnitedHealth Group Incorporated		2
		00000	86-0964571				Evercare Collaborative Solutions, Inc	DE	NI A	Ovations, Inc.	Ownership	100.000	UnitedHealth Group Incorporated		
										Esho — Empresa de Serviços Hospitalares	l	20.005	l		
		00000	98-1111239				Excellion Serviços Biomédicos Ltda	BRA	NI A	S.A Gamed Course of Atlandiments Cilinian	Ownership	99.990	UnitedHealth Group Incorporated		2
		00000	98-1111239				Excellion Servicos Biomédicos Ltda.	BRA	NIA	Cemed Care — Empresa de Atendimento Clínico Geral Ltda.	Ownership	0.000	UnitedHealth Group Incorporated		2
		00000	20-0087132				Excelsior Insurance Brokerage, Inc.	DE	NIA	HealthMarkets Insurance Agency, Inc.	Ownership		UnitedHealth Group Incorporated UnitedHealth Group Incorporated		
		00000	11-3669765				Executive Health Resources, Inc.	PA	NIA	OptumInsight. Inc.	Ownership	100.000	UnitedHealth Group Incorporated		1
		00000	30-0701899				Executive Surgery Center, LLC	TX	NIA	SCA-Houston Executive, LLC	Ownership	54.090	UnitedHealth Group Incorporated		2
										UnitedHealthcare Global Medical (UK)	P				
		00000	98-1259260				Exploration for Mine Clearance LLC	IRQ	NIA	Limited	Ownership	100.000	UnitedHealth Group Incorporated		
		00000	88-0223385				Family Health Care Services	NV	NI A	Sierra Health Services, Inc.	Ownership	100.000	UnitedHealth Group Incorporated		
		00000	88-0257036				Family Home Hospice, Inc.	NV	NIA	Sierra Health Services, Inc.	Ownership	100.000	UnitedHealth Group Incorporated		
							Fayetteville Ambulatory Surgery Center, L.P.		1		L			1	1
		00000	56-1754482					NC	NI A	NSC Fayetteville, LLC	Influence	46.244	UnitedHealth Group Incorporated		5
		00000	62-1551098				Florence Surgery Center, L.P.	TN	NI A	SCA-Florence, LLC	Influence	30.000	UnitedHealth Group Incorporated		5
		00000	32-0432993				Florida MedTrans Network LLC	FL	NIA	Florida MedTrans Network MSO LLC	Ownership	100.000	UnitedHealth Group Incorporated		
		00000	36-4778512				Florida MedTrans Network MSO LLC	FL	NIA	Metropolitan Medical Transportation IPA,	Ownership	100.000	United Health Group Incorporated	1	
			35-2456267				FMG Holdings, LLC	PL	NIA	UnitedHealth Group Incorporated	Ownership		UnitedHealth Group Incorporated UnitedHealth Group Incorporated		1
		טטטטע	+00-6400601				It ma tiotatings, LLV	VE	+INI M	om tour cartin droup incorporated	. [viiiivi aiii p	U 1.0c.	John touricantin unuap micorporateu		

4	•						L OF INSURANC			***		- 10	1		1 40
1	2	3	4	5	6	7	8	9	10	11	_12	13	14	15	16
											Туре	If			
											of Control	Control			
											(Ownership,	is		ls an	
						Name of Securities			Relation-		Board,	Owner-		SCA	
						Exchange		Domi-	ship		Management,	ship		Filing	
		NAIC				if Publicly Traded	Names of	ciliary	to		Attorney-in-Fact,	Provide		Re-	
Croup		Company	ID	Federal		(U.S. or	Parent, Subsidiaries		Reporting	Directly Controlled by	Influence.	Percen-	Ultimate Controlling	quired?	
Group	One we Name			RSSD	Olle			Loca-		Directly Controlled by	Other)				
Code	Group Name	Code	Number	K99D	CIK	International)	Or Affiliates	tion	Entity	(Name of Entity/Person)		tage	Entity(ies)/Person(s)	(Y/N)	
		00000	35-2456267				FMG Holdings, LLC	DE	NI A	Hygeia Corporation	Ownership	1.290	UnitedHealth Group Incorporated		
		00000	86-0908902				For Health of Arizona, Inc.	AZ	NI A	For Health, Inc.	Ownership	100.000	UnitedHealth Group Incorporated		
		00000	33-0766617				For Health, Inc.	DE	NI A	Inspiris, Inc.	Ownership	100.000	UnitedHealth Group Incorporated		
							Fort Sutter Medical Building, a California								
		00000	68-0088542				Limited Partnership	CA	NI A	Surgery Centers-West Holdings, LLC	Influence	4.500	UnitedHealth Group Incorporated		5
		00000	77-0368346				Fort Worth Endoscopy Centers, LLC	TX	NI A	THR-SCA Holdings, LLC	Influence	51.000	UnitedHealth Group Incorporated		5
		00000	27-0695411				Fortify Technologies, LLC	MN	NIA	Savvysherpa, LLC	Ownership	100.000	UnitedHealth Group Incorporated		
		00000	20-3412606				Franklin Surgical Center, LLC	NJ	NI A	SCA-Franklin, LLC	Ownership	54.290	UnitedHealth Group Incorporated		2
		00000	82-3453993				Freeway Surgicenter of Houston, LLC	TX	NIA	SCA-Freeway Holdings, LLC	Ownership	59.320	UnitedHealth Group Incorporated		2
										UnitedHealthcare Global Medical (UK)					
		00000	98-1172769				Frontier Medex Tanzania Limited	TZA	NI A	Limited	Ownership	99.000	UnitedHealth Group Incorporated		2
		00000	68-0679514				FrontierMEDEX (RMS), Inc.	DE	NI A	FMG Holdings, LLC	Ownership	100.000	UnitedHealth Group Incorporated		
		00000	45-5339512				FrontierMEDEX Government Services, LLC	DE	NI A	FMG Holdings, LLC	Ownership	100.000	UnitedHealth Group Incorporated		ļ
							,			UnitedHealthcare Global Medical (UK)					
		00000	98-1147103				FrontierMEDEX Kenya Limited	KEN	NI A	Limited	Ownership	99.900	UnitedHealth Group Incorporated		1
		00000	98-1147103				FrontierMEDEX Kenya Limited	KEN	NIA	UnitedHealthcare International I B.V.	Ownership	0.100	UnitedHealth Group Incorporated		
							, , , , , , , , , , , , , , , , , , , ,			UnitedHealthcare Global Medical (UK)					
		00000	98-1101521				FrontierMEDEX Limited	IRQ	NIA	Limited	Ownership.	100.000	UnitedHealth Group Incorporated		
		00000	33-1219808				FrontierMEDEX US. Inc.	DE	NIA	FMG Holdings. LLC	Ownership.	100.000	UnitedHealth Group Incorporated		
		00000	52-2230470				FrontierMEDEX, Inc.	MN	NI A	FrontierMEDEX US, Inc.	Ownership	100.000	UnitedHealth Group Incorporated		1
		00000	. 02 2200 0				Fundación Banmédica	CHL	NIA	Banmédica S.A.	Ownership.	100.000	UnitedHealth Group Incorporated		
		00000	63-0833765				Gadsden Surgery Center, LLC	DE	NIA	SC Affiliates, LLC	Ownership	100.000	UnitedHealth Group Incorporated		
		00000	62-1488653				Gadsden Surgery Center, Ltd.	AL	NIA	Gadsden Surgery Center, LLC	Ownership.	58.500	UnitedHealth Group Incorporated		2
		00000	62-1600268				Gainesville Surgery Center, L.P.	TN	NI A	SCA-Northeast Georgia Health, LLC	Ownership	87.000	UnitedHealth Group Incorporated		2
		00000	02 1000200				Gainesville Surgery Properties, LLC	DE	NIA	Gainesville Surgery Center, L.P.	Ownership.	100.000	UnitedHealth Group Incorporated		
		00000	46-1615328				Geisinger-SCA Holdings, LLC	DE	NIA	SCA Pennsylvania Holdings, LLC	Influence	49.000	UnitedHealth Group Incorporated		5
		00000	27-0556097				Genoa Healthcare LLC	PA	NIA	Specialized Pharmaceuticals, Inc.	Ownership.	100.000	UnitedHealth Group Incorporated		-
		00000	47-3851949				Genoa Healthcare, Inc.	DE	NIA	OptumRx Holdings, LLC	Ownership	100.000	UnitedHealth Group Incorporated		
		00000	20-5009764				Genoa of Arkansas, LLC	AR	NIA	Genoa Healthcare LLC	Ownership	100.000	UnitedHealth Group Incorporated		
		00000	20-3009704				Genoa Technology (Canada) Inc.	CAN	NIA	Genoa Technology, Inc.	Ownership	100.000	UnitedHealth Group Incorporated		
		00000	38-4034308				Genoa Technology, Inc.	DE	NIA	Genoa Healthcare LLC	Ownership	100.000	UnitedHealth Group Incorporated		
		00000	45-3010132				Genoa Telepsychiatry, Inc.	DE	NIA	Genoa Healthcare LLC	Ownership	100.000	UnitedHealth Group Incorporated		
		00000	81-4703295					DE	NIA	Genoa Healthcare LLC	Ownership	100.000			
							Genoa, QoL Wholesale, LLC				Ownership		UnitedHealth Group Incorporated		
		00000	37-0920164				gethealthinsurance.com Agency Inc.	IN	NI A	Golden Rule Financial Corporation	Influence	100.000	UnitedHealth Group Incorporated		
		00000	65-1025514 47-3495605				Gladiolus Surgery Center, LLC	FL	NI A	SCA-Gladiolus, LLC		45.981	UnitedHealth Group Incorporated		5
		00000					GLBESC, LLC	DE	NI A	Beach Surgical Holdings LLC	Influence	51.280	UnitedHealth Group Incorporated		5
		00000	33-0595220				Glenwood Surgical Center, L.P.	CA	NI A	Glenwood-SC, Inc.	Ownership	56.730	UnitedHealth Group Incorporated		2
		00000	62-1601450				Glenwood-SC, Inc.	TN	NI A	SC Affiliates, LLC	Ownership	100.000	UnitedHealth Group Incorporated	ļ	····-
		00000	98-1260839				GLGC Medical Ltd.	CAN	NI A	UnitedHealthcare Global Canada Limited	Influence	49.000	UnitedHealth Group Incorporated		5
		00000	20-3420886				Golden Outlook, Inc.	CA	NI A	Collaborative Care Holdings, LLC	Ownership	100.000	UnitedHealth Group Incorporated		·
		00000	37-0855360				Golden Rule Financial Corporation	DE	NI A	UnitedHealth Group Incorporated	Ownership	100.000	UnitedHealth Group Incorporated		
United	dHealth Group Incorporated	62286	37-6028756	3057283			Golden Rule Insurance Company	IN	IA	Golden Rule Financial Corporation	Ownership	100.000	UnitedHealth Group Incorporated		
		00000	33-0529450				Golden Triangle Surgicenter, L.P.	CA	NI A	Surgery Centers-West Holdings, LLC	Ownership	72.000	UnitedHealth Group Incorporated		2
		00000	52-1597483				Grandview Surgery Center, LTD	PA	NI A	Camp Hill Ambulatory Centers	Influence	41.993	UnitedHealth Group Incorporated		5
		00000	93-1237063				GRANTS PASS SURGERY CENTER, LLC	OR	NI A	SCA-GRANTS PASS, LLC	Ownership	51.000	UnitedHealth Group Incorporated		2
		00000					Grapevine Finance LLC	DE	NI A	HealthMarkets, LLC	Ownership	100.000	UnitedHealth Group Incorporated		ļ
		00000	81-4648930				Greater New Haven ASC, LLC	CT	NI A	SCA-Hamden, LLC	Influence	20.830	UnitedHealth Group Incorporated		5
		00000	27-2337725				Greater Phoenix Collaborative Care, P.C	AZ	NI A	Physician(s) owned	Influence	0.000	UnitedHealth Group Incorporated		4
		00000	27-2337725				Greater Phoenix Collaborative Care, P.C	AZ	NI A	Collaborative Care Holdings, LLC	Influence	0.000	UnitedHealth Group Incorporated		4
		00000	36-4053840				Greensboro Specialty Surgery Center, LLC	NC	NI A	NSC Greensboro West, LLC	Influence	50 . 100	UnitedHealth Group Incorporated		5
		00000	74-2411643				Greenville Surgery Center, LLC	TX	NI A	THR-SCA Holdings, LLC	Influence	57.500	UnitedHealth Group Incorporated		5
		00000	33-0749339				Grossmont Surgery Center, L.P.	CA	NI A	Medical Surgical Centers of America, Inc.	. Influence	33.280	UnitedHealth Group Incorporated		5
		00000	33-0749339				Grossmont Surgery Center, L.P.	CA	NIA	SunSurgery, LLC	Influence	1.000	UnitedHealth Group Incorporated		5
		00000	01-0619096	1	1	1	Grove Place Surgery Center, L.L.C.	. FL	NIA	SCA-Grove Place, LLC	Ownership	52.580	UnitedHealth Group Incorporated	1	1 -

				FA		A - DE I AI	L OF INSURANCE	J⊑ I	JOLL	TING COMPAINT	SISIEIVI				
1	2	3	4	5	6	7	8	9	10	11	12	13	14	15	16
											Type	If			'
											of Control	Control			
											(Ownership,	is		ls an	,
						Name of Securities			Relation-		Board,	Owner-		SCA	
						Exchange		Domi-	ship		Management,	ship		Filina	,
		NAIG					Names of	-	- 1						,
		NAIC	ID.	F. 4		if Publicly Traded	Names of	ciliary	to	Discoult Constanting Lie	Attorney-in-Fact,	Provide	LIII CAALAA CAALAA II CAA	Re-	,
Group		Company	ID.	Federal	0114	(U.S. or	Parent, Subsidiaries	Loca-	Reporting	Directly Controlled by	Influence,	Percen-	Ultimate Controlling	quired?	_ '
Code	Group Name	Code	Number	RSSD	CIK	International)	Or Affiliates	tion	Entity	(Name of Entity/Person)	Other)	tage	Entity(ies)/Person(s)	(Y/N)	*
		00000	98-0213198				H&W Indemnity (SPC), Ltd.	CYM	NI A	UnitedHealth Group Incorporated	Ownership	100.000	UnitedHealth Group Incorporated		
		00000	26-1227494				H.I. Investments Holding Company, LLC	DE	NI A	Health Inventures, LLC	Ownership	100.000	UnitedHealth Group Incorporated		
0707	UnitedHealth Group Incorporated	79480	35-1279304				Harken Health Insurance Company	WI	IA	UnitedHealthcare, Inc.	Ownership	100.000	UnitedHealth Group Incorporated		ļl
		00000	58-2065044				Hawthorn Place Outpatient Surgery Center,	GA	NIA	SHC Hawthorn, Inc.	Influence	38.000	Haidadha Idh Oann Iarra andad		- '
		00000	27-4579547				L.P Hays Surgery Center, LLC	TX	NIA	SCA Hays Holdings, LLC	Influence	27.270	UnitedHealth Group Incorporated		5
		00000	27-45/954/				hCentive, Inc.	DE	NIA	Optum Government Solutions, Inc.	Ownership	100.000	UnitedHealth Group Incorporated UnitedHealth Group Incorporated		c
		00000	20-5944768				Health Inventures Employment Solutions, LLC .	DE	NIA	Health Inventures, LLC	Ownership	100.000	UnitedHealth Group Incorporated		}
		00000	04-3723090				Health Inventures, LLC	DE	NI A	SC Affiliates, LLC	Ownership	100.000	UnitedHealth Group Incorporated		
		00000	98-0153069				Health Net Services (Cayman) PIC	CYM	NIA	H&W Indemnity (SPC), Ltd.	Ownership.	100.000	UnitedHealth Group Incorporated		
0707	UnitedHealth Group Incorporated	96342	88-0201035				Health Plan of Nevada, Inc.	NV	IA.	Sierra Health Services, Inc.	Ownership	100.000	UnitedHealth Group Incorporated		
	on townself in order intolled attention	00000	95-4763349				HealthAllies, Inc.	DE	NIA	OptumHealth Holdings, LLC	Ownership	100.000	UnitedHealth Group Incorporated		
		00000	77-0693060				Healthcare Solutions, Inc.	DE	NI A	OptumRx Administrative Services, LLC	Ownership	100.000	UnitedHealth Group Incorporated		
		00000	20-3349887				HealthEast Surgery Center-Maplewood, LLC	MN	NI A	H.I. Investments Holding Company, LLC	Influence	25.962	UnitedHealth Group Incorporated		5
		00000					HealthFirst IPA, Inc.	CO	NIA	New West Physicians, Inc.	Ownership	100.000	UnitedHealth Group Incorporated		
		00000	47-2570595				HealthMarkets Group, Inc.	DE	NI A	HealthMarkets, LLC	Ownership.	100.000	UnitedHealth Group Incorporated		
		00000	27-0277771				HealthMarkets Insurance Agency, Inc.	DE	NI A	HealthMarkets Group, Inc.	Ownership	100.000	UnitedHealth Group Incorporated		
		00000	81-3774112				HealthMarkets NewCo, Inc.	DE	NI A	HealthMarkets, Inc.	Ownership.	100.000	UnitedHealth Group Incorporated		
		00000	46-1131431				HealthMarkets Services, Inc.	DE	NI A	HealthMarkets Group, Inc.	Ownership	100.000	UnitedHealth Group Incorporated		. !
		00000	75-2044750	4346649			HealthMarkets, Inc.	DE	NI A	Golden Rule Financial Corporation	Ownership	100.000	UnitedHealth Group Incorporated		!
		00000					HealthMarkets, LLC	DE	NI A	HealthMarkets, Inc.	Ownership	100.000	UnitedHealth Group Incorporated		!
		00000	71-0847266				HealthSCOPE Benefits, Inc.	DE	NI A	HealthSCOPE Holdings, Inc.	Ownership	100.000	UnitedHealth Group Incorporated		.
		00000	47-1409110				HealthSCOPE Holdings, Inc.	DE	NI A	UMR, Inc	Ownership	100.000	UnitedHealth Group Incorporated		. '
		00000	98-1443161				Help S.A	CHL	NI A	Banmédica S.A.	Ownership	100.000	UnitedHealth Group Incorporated		. '
		00000					Help Service S.A.	CHL	NI A	Banmédica S.A.	Ownership	100.000	UnitedHealth Group Incorporated		!
										Esho — Empresa de Serviços Hospitalares					
		00000					Hemonefro — Hemodiálise e Nefrologia Ltda	BRA	NI A	S.A	Influence	28.500	UnitedHealth Group Incorporated		5
		00000	46-5291602				HFHS-SCA Holdings, LLC	MI	NI A	SC Affiliates, LLC	Influence	49.000	UnitedHealth Group Incorporated		5
		00000	84-1472832				Highlands Ranch Healthcare, LLC	CO	NI A	Urgent Care MSO, LLC	Ownership	100.000	UnitedHealth Group Incorporated		
		00000					HMI NewCo, LLC	DE	NI A	HealthMarkets NewCo, Inc.	Ownership	100.000	UnitedHealth Group Incorporated		!
		00000	98-1452260				Home Medical S.A.	CHL		Help S.A.	Ownership	99.998	UnitedHealth Group Incorporated		
		00000	98-1452260				Home Medical S.A.	CHL	NIA	Saden S.A.	Ownership	0.002	UnitedHealth Group Incorporated		······
		00000					Homecare Dimensions of Florida, Inc.	TX	NIA	WellMed Networks, Inc.	Influence	0.000	. UnitedHealth Group Incorporated		4
		00000	20-8910978				Homecare Dimensions, Inc. Hospice Inspiris Holdings, Inc.	TX	NIA	WellMed Networks, Inc.	Influence	0.000	UnitedHealth Group Incorporated UnitedHealth Group Incorporated		4
			20-0910978				nuspice inspiris notatings, inc.	IN.	NI A	Esho — Empresa de Serviços Hospitalares	Owner Strip	100.000	Jointeunearth Group Incorporated		
		00000	98-1286038				Hospitais Associados de Pernambuco Ltda.	BRA	NIA	S.A.	Ownership.	100.000	UnitedHealth Group Incorporated		'
			30-1200030				mospitais Associatios de Fernambuco Etta	nnd	NI A	Amil Assistência Médica Internacional S.A.	owner strip	100.000	Jointed learth droup incorporated		
		00000					Hospital Alvorada de Taguatinga Ltda	BRA	NIA	mini noototeleta meutea internacional 5.A.	Ownership.	82.595	UnitedHealth Group Incorporated		2
		00000					Hospital Alvorada de Taguatinga Ltda.	BRA	NIA	Bosque Medical Center Ltda.	Ownership	9.310	UnitedHealth Group Incorporated		22
		00000	1				Hospital Alvorada de Taguatinga Etda	BRA	NIA	Hospital Samaritano de São Paulo Ltda	Ownership.	8.094	UnitedHealth Group Incorporated		2
		00000	98-1389272				Hospital Ana Costa S.A.	BRA	NIA	Plano de Saúde Ana Costa Ltda.	Ownership	99.520	UnitedHealth Group Incorporated		22
		00000	98-1389272				Hospital Ana Costa S.A.	BRA	NIA	Hospital Alvorada de Taguatinga Ltda.	Ownership	0.376	UnitedHealth Group Incorporated		2
										Esho — Empresa de Serviços Hospitalares					
l		00000	98-1310065	l			Hospital de Clínicas de Jacarepaguá Ltda	BRA	NI A	S.A.	Ownership	100.000	UnitedHealth Group Incorporated		ļ '
							The second secon			Cemed Care — Empresa de Atendimento Clínico	0				[
		00000	98-1310065	.l			Hospital de Clínicas de Jacarepaguá Ltda.	BRA	NI A	Geral Ltda.	Ownership	0.000	UnitedHealth Group Incorporated		.l '
							,			Esho — Empresa de Serviços Hospitalares	1				
		00000	98-1328324				Hospital Samaritano de São Paulo Ltda.	BRA	NIA	S.A	Ownership	99.990	UnitedHealth Group Incorporated		2
		00000	98-1328324				Hospital Samaritano de São Paulo Ltda.	BRA	NI A	Amico Saúde Ltda.	Ownership	0.000	UnitedHealth Group Incorporated		2
		00000	98-1332673				Hospital Santa Helena S.A.	BRA	NI A	Elual Participações S.A.	Ownership	65.210	UnitedHealth Group Incorporated		2
									1	Esho — Empresa de Serviços Hospitalares					
		00000	98-1332673				Hospital Santa Helena S.A.	BRA	NIA	S.A	Ownership		UnitedHealth Group Incorporated		2
		00000	26-2912304				Humedica, Inc.	DE	NI A	United HealthCare Services, Inc	Ownership	100.000	UnitedHealth Group Incorporated	l	1

Name of Securities								L OF INSURANCE		- 0	1110		- 10	T		- 10
Name Page	1	2	3	4	5	6	7	8	9	10	11	_12	13	14	15	16
Name of Companies Companie																
No. No.												of Control	Control			
Color												(Ownership,	is		Is an	
Crop Name Crop Feet Product Produc							Name of Securities			Relation-		Board,	Owner-		SCA	
Comp Name							Exchange		Domi-	ship		Management.	ship		Filina	
Corporning			NAIC					Names of	ciliary				Provide		Re-	
Code	Group			ID	Federal				,		Directly Controlled by			Ultimate Controlling		
1.000 1.00		Group Name				CIK										*
Main	0000	Croup Hamo			TROOP	Ont	intornational)			,					(1/14)	
1.000 1.00																
11 10 10 10 10 10 10 10								IEC Holdings, LLC	IN		SCA IEC Holdings, LLC					5
Per 1998 Propriet minute																
Section Sect			00000	98-1122694				Organizacional Ltda.	BRA	NI A		Ownership.	100.000	UnitedHealth Group Incorporated		
1,000 20-45/207								Imed Star - Serviços de Desempenho								
										NI A		Ownership				
1.000																
Indian Price Surgery Proportion U.S. M. M. Surgery (other of Vern Baron. Inc. Oncording. Oncord																
Indiana Care Organization LLC											,					4
10,000 3																
March Marc																
March Supplement Color																
March Internal Far Apopurino S. A. Obt. Mil. M																4
1,0000 1				33-0018673												5
March Marc										1						
Month Services Month Ser				00 4450000												
																2
MOVE Surgical at Meror in City Partners LLC Dunership 100,000 United his frozgo Incorporated 100 United his frozgo Incorpor																
Company Comp																
Impair is Medical Services of New Junes P. N. N.A. Physician(s) owned Influence 0.000 United to this from pincoprosted December P. N. N.A. Physician(s) owned Influence 0.000 United to the from pincoprosted December P. N. N.A. Physician(s) owned Influence 0.000 United to the from pincoprosted December P. N. N.A. Physician(s) owned Influence 0.000 United to the from pincoprosted December P. N. N.A. Physician(s) owned Influence 0.000 United to the from pincoprosted December																
Month Mont			90000	00 0402214					!**		optumin nearth corations, LLC	owner strip		on tealearth aroup meorporated		
			00000	45-2563134				maprina medicar ocivioca or new ociacy, i.o.	N. I	NIA	Physician(s) owned	Influence	0.000	UnitedHealth Group Incorporated		4
1966 1975 1986 1987 1898 1987 1898 1987 1898 1987 1898 1987 1898 1987 1898 1987 1898 1987 1898 1987 1898 1987 1898 1987 1898 1987 1898 1987 1898 1987 1898 1987 1988 1987 1988 1987 1988 1987 1988 1987 1988 1987 1988 1987 1988								INSPIRIS of Michigan Medical Services P.C.								4
INSPIRIS of New York Medical Services P.C. W. NIA Physician(s) owned Influence 0.000 United the lift Group Incorporated			00000	13-4138665				INSPIRIS of New York Management, Inc.	NY	NI A	Inspiris. Inc.	Ownership	100.000			
NSPIRIS of Pennsylvania Medical Services, P.C. P.C. P.C. NIA. Physician(s) owned Influence. 0.000 UnitedHeal th Group Incorporated P.C. NIA. Optum Care Services Company Ownership. 100.000 UnitedHeal th Group Incorporated NSPIRIS of Texas Physician Group Inspiris, Inc. DEL NIA. Optum Care Services Company Ownership. 100.000 UnitedHeal th Group Incorporated November 1, NIA. Optum Care Services Company Ownership. 100.000 UnitedHeal th Group Incorporated November 1, NIA. Optum Care Services Company Ownership. 100.000 UnitedHeal th Group Incorporated November 1, NIA. Optum Care Services Company Ownership. 100.000 UnitedHeal th Group Incorporated November 1, NIA. Optum Care Services Company Ownership. 100.000 UnitedHeal th Group Incorporated November 1, NIA. Optum Care Services Company Ownership. 100.000 UnitedHeal th Group Incorporated November 1, NIA. Optum Care Services Company Ownership. 100.000 UnitedHeal th Group Incorporated November 1, NIA. Optum Care Services Company Ownership. 100.000 UnitedHeal th Group Incorporated November 1, NIA. Optum Care Services Company Ownership. 100.000 UnitedHeal th Group Incorporated November 1, NIA. Optum Care Services Company Ownership. 100.000 UnitedHeal th Group Incorporated November 1, NIA. Optum Care Services Company Ownership. 100.000 UnitedHeal th Group Incorporated November 1, NIA. NIA. Optum Care Services Company Ownership. 100.000 UnitedHeal th Group Incorporated NIA. NIA			00000	13-4168739						NI A		Influence_	0.000			4
P.C. P.A. NIA Physician(s) omed P.C. P.A. NIA Physician(s) omed Influence D.0000 Unitedheal th Group Incorporated D.0000 Unitedheal th Group Incorporated D.0000 D.0000 Unitedheal th Group Incorporated D.0000 D.0000 Unitedheal th Group Incorporated D.0000 D.0000 Unitedheal th Group Incorporated D.0000 D.0000 D.0000 D.0000 D.0000 D.00000 D.000000 D.000000 D.000000 D.000000 D.000000 D.000000 D.0000000 D.0000000 D.0000000 D.0000000 D.0000000 D.00000000 D.00000000 D.0000000000																
			00000					P.C		NI A	Physician(s) owned	Influence		UnitedHealth Group Incorporated		4
Inversiones Clínicas Santa María S.A. CML NIA Bamédica S.A. Ownership 100.000 Unitedheal th Group Incorporated Ownership 0.0000																
Isapre Bamédica S.A. CHL IA Bamédica S.A. Ownership 100.000 UnitedHealth Group Incorporated 1sapre Vida Tres S.A. CHL IA Bamédica S.A. Ownership 100.000 UnitedHealth Group Incorporated 1sapre Vida Tres S.A. CHL IA Bamédica S.A. Ownership 100.000 UnitedHealth Group Incorporated 1sapre Vida Tres S.A. CHL IA Bamédica S.A. Ownership 100.000 UnitedHealth Group Incorporated 1sapre Vida Tres S.A. CHL IA Bamédica S.A. Ownership 1sapre Vida Tres Vida Vida Vida Vida Vida Vida Vida Vida												**************************************				ļ
Sapre Vida Tres S.A. CPL I.A. Bamédica S.A. Onership. 100,000 UnitedHealth Group Incorporated Donoton Surgicare, L.P. RI NIA Blackstone Valley Surgicare GP, LLC Onership. 100,000 UnitedHealth Group Incorporated Donoton Surgicare, L.P. RI NIA Surgery Center Holding, LLC Onership. 1.000 UnitedHealth Group Incorporated Donoton Surgicare, L.P. RI NIA Surgery Center Holding, LLC Onership. 1.000 UnitedHealth Group Incorporated Donoton Surgicare, L.P. RI NIA Surgery Center Holding, LLC Onership. 1.000 UnitedHealth Group Incorporated Donoton Surgicare, L.P. RI NIA Surgery Center Holding, LLC Onership. 1.000 UnitedHealth Group Incorporated Donoton Surgicare, L.P. RI NIA Surgery Center Holding, LLC Onership. 1.000 UnitedHealth Group Incorporated Donoton Surgicare, L.P. NIA Surgery Center Holding, LLC Onership. 1.000 UnitedHealth Group Incorporated Donoton Surgicare, L.P. NIA Surgery Center Holding, LLC Donoton Surgicare, L.P. NIA Surgery Center Holding, LLC Donoton Surgery Center Holding, LLC Donoton Surgery Center Holding, LLC Donoton Surgery Center Holding, LLC Donoton Surgery Center Holding, LLC Donoton Surgery Center Holding, LLC Donoton Surgery Center Holding, LLC Donoton Surgery Center Holdings, LLC Don																
Description Description				98-1448096						1						ļ
Johnston Surgicare, L.P. Johnston Johnston Surgicare, L.P. Johnston Sur												**************************************				
Joliet Surgery Center Limited Partnership Doublet S.A. Definion Salded Prestadora de Salud Dowership															ļ	
Laboratorio ROE S.A. PER NIA Pacífico S.A. Entidad Prestadora de Salud Ownership. 99.990 UnitedHealth Group Incorporated Description Médicos Amed Quilpué S.A. CHL NIA Servicios Médicos Amed Quilpué S.A. Ownership. 99.990 UnitedHealth Group Incorporated Ownership. 99.990 UnitedHealth Group Incorporated Description Medicos Amed Quilpué S.A. Ownership. 99.990 UnitedHealth Group Incorporated Description Medicos Amed Quilpué S.A. Ownership. 99.990 UnitedHealth Group Incorporated Description Medicos Amed Quilpué S.A. Ownership. 99.990 UnitedHealth Group Incorporated Description Medicos Amed Quilpué S.A. Ownership. 99.990 UnitedHealth Group Incorporated Description Medicos Amed Quilpué S.A. Ownership. 99.990 UnitedHealth Group Incorporated Description Medicos Amed Quilpué S.A. Ownership. 99.990 UnitedHealth Group Incorporated Description Medicos Amed Quilpué S.A. Ownership. 99.990 UnitedHealth Group Incorporated Description Medicos Amed Quilpué S.A. Ownership. 99.990 UnitedHealth Group Incorporated Description Medicos Amed Quilpué S.A. Ownership. 99.990 UnitedHealth Group Incorporated Description Medicos Amed Quilpué S.A. OHL NIA Servicios Médicos Amed Quilpué S.A. Ownership. 99.990 UnitedHealth Group Incorporated Description Medicos Amed Quilpué S.A. OHL NIA Collaborative Care Holdings, LLC Ownership. 99.990 UnitedHealth Group Incorporated Description Medicos Amed Quilpué S.A. OHL NIA Collaborative Care Holdings, LLC Ownership. 99.990 UnitedHealth Group Incorporated Description Medicos Amed Quilpué S.A. OHL NIA Collaborative Care Holdings, LLC Ownership. 99.990 UnitedHealth Group Incorporated Description Medicos Amed Quilpué S.A. OHL NIA Collaborative Care Holdings, LLC Ownership. 99.990 UnitedHealth Group Incorporated Description Medicos Amed Quilpué S.A. OHL NIA Collaborative Care Holdings, LLC Ownership. 99.990 UnitedHealth Group Incorporated Description Medicos Amed Quilpué S.A. CHL NIA Collaborative Care Holdings, LLC Ownership. 99.990 UnitedHealth Group Incorporated Description Medicos Amed Quilpué S.A. CHL NIA																
Laboratorios Médicos Amed Quilpué S.A. CH. NIA Centromed Quilpué S.A. Ownership. 99.900 UnitedHealth Group Incorporated Laboratorios Médicos Amed Quilpué S.A. Ownership. 99.900 UnitedHealth Group Incorporated Department of Lexington Surgery Center, Ltd. NIA Servicios Médicos Amed Quilpué S.A. Ownership. 0.100 UnitedHealth Group Incorporated Department of Lexington Surgery Center, Ltd. NIA Surgery Center of Lexington, LLC Influence. 73.000 UnitedHealth Group Incorporated Department of Lexington Surgery Center, Ltd. NIA Surgery Center, Ltd. Influence. 36.950 UnitedHealth Group Incorporated Department of Lexington Surgery Center, Ltd. NIA Surgery Center, Ltd. Influence. 36.950 UnitedHealth Group Incorporated Department of Lexington Surgery Center, Ltd. NIA Surgery Center, Ltd. NIA Surgery Center, Ltd. Influence. 36.950 UnitedHealth Group Incorporated Department of Lifeprint East, Inc. Department of Lifeprint East, I															-	2
Laboratorios Médicos Amed Quilpué S.A. CH. NIA Servicios Médicos Amed Quilpué S.A. Ownership				98-1456202												1
Lexington Surgery Center, LtdKY. NIA Surgery Center of Lexington, LLC Influence				+				Laboratorios Medicos Amed Quilpuè S.A.							-	·····
LGH-A/GOLF ASTC, L.L.C. OH. NIA Advocate-SCA Partners, LLC Influence				61 1020100												F
Lifeprint Accountable Care Organization, LLC DE NIA Collaborative Care Holdings, LLC Ownership								LEXINGTON SURGERY CENTER, Ltd.								5
DE NIA Collaborative Care Holdings, LLC Ownership 100.000 UnitedHealth Group Incorporated			00000	30-3408942				Liferrint Associated la Cara Organization LLC	urt	NIA	MUVUCATE-SUA FAITHERS, LLC		008.00			5
Lifeprint East, Inc. DE. NIA Collaborative Care Holdings, LLC Ownership100.000 UnitedHealth Group Incorporated			00000	32_0400520	1			Liteprint Accountable Care Organization, LLC	DE	MIA	Collaborative Care Holdings IIC	Ownership	100 000	UnitedHealth Group Incorporated		
								Liferrint Fact Inc								
LITORITI LUI VIII. INC. INC. INC. INC. INC. INC. INC.																
I UNUNU 139-1974851 I I I I I I I I I I I I I I I I I I I				39-1974851				Logistics Health, Inc.	WI	NIA	OptumHealth Holdings, LLC	Ownership		UnitedHealth Group Incorporated		

				ΓA		A - DE I AI	L OF INSURANC	,	TOLL	ING COMPAIN	SISIEW				
1	2	3	4	5	6	7	8	9	10	11	12	13	14	15	16
											Туре	lf			
											of Control	Control			
											(Ownership,	is		ls an	
						Name of Securities			Relation-		Board,	Owner-		SCA	
						Exchange		Domi-	ship		Management,	ship		Filing	
		NAIC				if Publicly Traded	Names of	ciliary	to		Attorney-in-Fact,	Provide		Re-	
Group		Company	ID	Federal		(U.S. or	Parent, Subsidiaries	Loca-	Reporting	Directly Controlled by	Influence,	Percen-	Ultimate Controlling	quired?	
Code	Group Name	Code	Number	RSSD	CIK	International)	Or Affiliates	tion	Entity	(Name of Entity/Person)	Other)	tage	Entity(ies)/Person(s)	(Y/N)	*
							Lotten-Eyes Oftalmologia Clinica e Cirurgica								
		00000	98-1337963				Ltda.	BRA	NI A	Hospital Alvorada de Taguatinga Ltda	Ownership	99.990	UnitedHealth Group Incorporated		2
		00000	00 4007000				Lotten-Eyes Oftalmologia Clinica e Cirurgica	DDA	NIA	Esho — Empresa de Serviços Hospitalares S A		0.000			_
		00000	. 98-1337963 62-1179566				Ltda Louisville S.C., Ltd.	BRA KY	NIA	Surgery Center of Louisville, LLC	Ownership	0.000 65.400	.UnitedHealth Group Incorporated UnitedHealth Group Incorporated		2
		00000	62-1179538				Louisville-SC Properties, Inc.	KY	NIA	SC Affiliates. LLC	Ownership		UnitedHealth Group Incorporated		2
		00000	. 02-11/9550				Loyola Ambulatory Surgery Center at Oakbrook,	NI	NIA	So Allillates, LLC	. Towner Sirrp	100.000	. On teunearth Group incorporated		
		00000	36-4119519				Inc.	IL	NIA	ASC Network, LLC	Ownership	100.000	UnitedHealth Group Incorporated		
							Loyola Ambulatory Surgery Center at Oakbrook,			Loyola Ambulatory Surgery Center at	- Carrier Giri p		on tourself droup moorporated		
		00000	36-4119522				L.P.	IL	NI A	Oakbrook, Inc.	Influence	45.000	UnitedHealth Group Incorporated		5
		00000	98-1137620				Lusíadas - Parcerias Cascais, S.A.	PRT	NI A	Lusíadas, SGPS, S.A.	Ownership	100.000	UnitedHealth Group Incorporated		
		00000	98-1139095				Lusíadas A.C.E.	PRT	NI A	Lusíadas, SGPS, S.A.	Ownership	55.000	UnitedHealth Group Incorporated		
		00000	98-1139095				Lusíadas A.C.E.	PRT	NI A	Lusíadas, S.A.	Ownership	20.000	UnitedHealth Group Incorporated		
		00000	98-1139095				Lusíadas A.C.E.	PRT	NI A	CLISA — Clínica de Santo António, S.A	Ownership	10.000	.UnitedHealth Group Incorporated		
		00000	98-1139095				Lusíadas A.C.E.	PRT	NI A	Lusíadas - Parcerias Cascais, S.A.	Ownership	10.000	.UnitedHealth Group Incorporated		
										Clínica Médico Cirúrgica de Santa Tecla,					
		00000	98-1139095				Lusíadas A.C.E.	PRT	NI A	S.A	Ownership	5.000	UnitedHealth Group Incorporated		
		00000	98-1139089				Lusíadas, S.A. Lusíadas, SGPS, S.A.	PRT PRT	NI A	Lusíadas, SGPS, S.A.	Ownership	100.000	UnitedHealth Group Incorporated		
		00000	. 98-1138570 52-2129787				MAMSI Insurance Resources, LLC	PR1	NI A NI A	OneNet PPO. LLC	Ownership	100.000	UnitedHealth Group Incorporated UnitedHealth Group Incorporated		
0707	UnitedHealth Group Incorporated	60321	52-2129767				MAMSI Life and Health Insurance Company	MD	NI A	United HealthCare Services, Inc.	Ownership	100.000	UnitedHealth Group Incorporated		
וטוע	officenearth Group incorporated	00000	14-1782475				Managed Physical Network, Inc.	NY	NIA	OptumHealth Care Solutions, LLC	Ownership	100.000	UnitedHealth Group Incorporated		
		00000	20-2880404				March Holdings, Inc.	CA	NIA	Specialty Benefits, LLC	Ownership	100.000	UnitedHealth Group Incorporated		
		00000	95-4874334				March Vision Care Group, Incorporated	CA	NI A	California Spring Holdings, PC	Influence	0.000	.UnitedHealth Group Incorporated		4
		00000	27-3115058				March Vision Care IPA, Inc.	NY	NI A	California Spring Holdings, PC	Influence	0.000	.UnitedHealth Group Incorporated		4
		00000	20-3042852				March Vision Care, Inc.	CA	NI A	March Holdings, Inc.	Ownership	100.000	UnitedHealth Group Incorporated		
		00000	26-2637247				Marin Specialty Surgery Center, LLC	CA	NI A	MGH/SCA, LLC	Influence	51.000	.UnitedHealth Group Incorporated		5
		00000	26-2601943				Marin Surgery Holdings, Inc.	DE	NI A	SC Affiliates, LLC	Ownership	100.000	UnitedHealth Group Incorporated		
		00000	52-1456812				Maryland Ambulatory Centers	MD	NI A	Maryland-SCA Centers, LLC	Ownership	50.000	UnitedHealth Group Incorporated		2
		00000	52-1401791				Maryland-SCA Centers, LLC	DE	NI A	SC Affiliates, LLC	Ownership	100.000	UnitedHealth Group Incorporated		
		00000	00 0045005				Massachusetts Assurance Co., Ltd.	CYM	NI A	Collaborative Care Holdings, LLC	Ownership	100.000	UnitedHealth Group Incorporated		
		00000	20-0815305 43-1967820				Massachusetts Avenue Surgery Center, LLC Mat-Rx Development, L.L.C	MD	NI A NI A	SCA-Bethesda, LLC	Ownership	56.690	UnitedHealth Group Incorporated UnitedHealth Group Incorporated		2
		00000	62-1600267				McKenzie Surgery Center, L.P.	I X	NIA	SCA-Eugene, Inc.	Ownership	92.000	UnitedHealth Group Incorporated _UnitedHealth Group Incorporated		4
		00000					workenzie durgery benter, E.F.	1110	NI 7	North American Medical Management	- Owner Sirrp	92.000	Jointed learth Group Incorporated		£
		00000	42-1741594				MD Ops. Inc.	CA	NIA	California. Inc.	Ownership	100.000	UnitedHealth Group Incorporated		
0707	UnitedHealth Group Incorporated	96310	52-1169135				MD-Individual Practice Association, Inc.	MD	IA	United HealthCare Services, Inc.	Ownership.	100.000	UnitedHealth Group Incorporated		l
		00000	83-1183650				ME AHS UC LLC	DE	NI A	Urgent Care MSO, LLC	Ownership	70.000	UnitedHealth Group Incorporated		2
		00000	81-0936574				ME Urgent Care Nebraska, Inc.	NE	NI A	Physician(s) owned	Influence	0.000	UnitedHealth Group Incorporated		4
					1					Optum Health & Technology Serviços do					1
		00000	98-1286220				Medalliance Net Ltda.	BRA	NI A	Brasil Ltda.	Ownership	100.000	UnitedHealth Group Incorporated		
		00000	98-1286220				Medalliance Net Ltda	BRA	NI A	UHG Brasil Participações S.A	Ownership	0.000	.UnitedHealth Group Incorporated		
		00000	52-2178531				MEDEX Insurance Services, Inc.	MD	NI A	FrontierMEDEX, Inc.	Ownership	100.000	UnitedHealth Group Incorporated		
		00000	20-3824377				MedExpress Development, LLC	FL	NI A	Urgent Care MSO, LLC	Ownership	100.000	UnitedHealth Group Incorporated		
		00000	81-1265129				MedExpress Employed Services, Inc.	DE	NI A	Physician(s) owned	Influence	0.000			4
		00000	81-4550969 81-4605885				MedExpress Primary Care Arizona P.C	AZ KS	NI A NI A	Physician(s) ownedPhysician(s) owned	Influence	0.000 0.000	UnitedHealth Group Incorporated		4
		00000	82-3384324				MedExpress Primary Care Mansas, P.A	NS	NI A	Physician(s) owned	Influence	0.000	UnitedHealth Group Incorporated UnitedHealth Group Incorporated		44
		00000	82-3384324				MedExpress Primary Care Massachusetts, P.C	MA	NIA	Physician(s) owned	Influence	0.000	UnitedHealth Group Incorporated _UnitedHealth Group Incorporated		44
		00000	81-4396738				MedExpress Primary Care Minnesota P.C	MN	NIA	Physician(s) owned	Influence	0.000	UnitedHealth Group Incorporated		4
		00000	83-1077265				MedExpress Primary Care Oklahoma, P.C.	0K	NIA	Physician(s) owned	Influence	0.000	UnitedHealth Group Incorporated		4
							MedExpress Primary Care South Carolina, P.C.			,					
[00000	83-0764858					SC	NI A	Physician(s) owned	Influence	0.000	UnitedHealth Group Incorporated		4
		00000	82-3395792	.			MedExpress Primary Care Virginia, P.C	VA	NI A	Physician(s) owned	Influence	0.000	UnitedHealth Group Incorporated		4

				FA		A - DE I AI	L OF INSURANC		TOLL	ING COMPANT	SISIEIVI				
1	2	3	4	5	6	7	8	9	10	11	12	13	14	15	16
											Type	If			-
											of Control	Control			
											(Ownership,	is		Is an	
						Name of Constition			Deletion			-		SCA	
						Name of Securities			Relation-		Board,	Owner-			
						Exchange		Domi-	ship		Management,	ship		Filing	
		NAIC				if Publicly Traded	Names of	ciliary	to		Attorney-in-Fact,	Provide		Re-	
Group		Company	ID	Federal		(U.S. or	Parent, Subsidiaries	Loca-	Reporting	Directly Controlled by	Influence,	Percen-	Ultimate Controlling	quired?	
Code	Group Name	Code	Number	RSSD	CIK	International)	Or Affiliates	tion	Entity	(Name of Entity/Person)	Other)	tage	Entity(ies)/Person(s)	(Y/N)	*
	·	00000	82-4401181				MedExpress Primary Care West Virginia, Inc.	WV	NIA	Physician(s) owned	Influence	0.000	UnitedHealth Group Incorporated		4
		00000	81-4563448				MedExpress Primary Care Wisconsin, S.C	WI	NI A	Physician(s) owned	Influence	0.000	UnitedHealth Group Incorporated		4
		00000	45-5388778				MedExpress Urgent Care - New Jersey, P.C	NJ	NI A	Physician(s) owned	Influence	0.000	UnitedHealth Group Incorporated		4
							MedExpress Urgent Care - Northern New Jersey								
		00000	83-2089623				PC	NJ	NI A	Physician(s) owned	Influence	0.000	UnitedHealth Group Incorporated		4
		00000	32-0533926				MedExpress Urgent Care Alabama, LLC	AL	NI A	Urgent Care Holdings, Inc	Ownership	100.000	UnitedHealth Group Incorporated		
		00000	81-4030280				MedExpress Urgent Care Arizona, P.C.	AZ	NI A	Physician(s) owned	Influence	0.000	UnitedHealth Group Incorporated		4
		00000	46-4348120				MedExpress Urgent Care Arkansas, P.A	AR	NI A	Physician(s) owned	Influence	0.000	UnitedHealth Group Incorporated		4
		00000	82-0930142				MedExpress Urgent Care California, P.C.	CA	NI A	Physician(s) owned	Influence	0.000	UnitedHealth Group Incorporated		4
		00000	81-1956812				MedExpress Urgent Care Connecticut, P.C	CT	NI A	Physician(s) owned	Influence.	0.000	UnitedHealth Group Incorporated		4
		00000	82-1135336	.			MedExpress Urgent Care Idaho, P.C.	ID	NI A	Physician(s) owned	Influence	0.000	UnitedHealth Group Incorporated		4
		00000	47-4308614				MedExpress Urgent Care Illinois, P.C	IL	NI A	Physician(s) owned	Influence.	0.000	UnitedHealth Group Incorporated		4
		00000	81-5353472				MedExpress Urgent Care Iowa, P.C.	IA	NI A	Physician(s) owned	Influence	0.000	UnitedHealth Group Incorporated		4
		00000	47-1919283				MedExpress Urgent Care Kansas, P.A.	KS	NI A	Physician(s) owned	Influence	0.000	UnitedHealth Group Incorporated		4
		00000	82-1719888				MedExpress Urgent Care Maine, Inc.	ME	NI A	Urgent Care Holdings, Inc.	Ownership	100.000	UnitedHealth Group Incorporated		
		00000	81-1125396				MedExpress Urgent Care Minnesota P.C.	MN	NI A	Physician(s) owned	Influence.	0.000	UnitedHealth Group Incorporated		4
		00000	47-3132625				MedExpress Urgent Care Missouri P.C.	MO	NI A	Physician(s) owned	Influence	0.000	UnitedHealth Group Incorporated		4
		00000	82-0631738				MedExpress Urgent Care New Hampshire, Inc	NH	NI A	Urgent Care Holdings, Inc.	Ownership	100.000	UnitedHealth Group Incorporated		
		00000	81-5138747				MedExpress Urgent Care North Carolina, P.C.	NC	NI A	Physician(s) owned	Influence	0.000	UnitedHealth Group Incorporated		4
							MedExpress Urgent Care of Boynton Beach, LLC								
		00000	20-2545363					FL	NI A	MedExpress Development, LLC	Ownership	100.000	UnitedHealth Group Incorporated		
		00000	82-1919436				MedExpress Urgent Care Oregon, P.C.	OR	NI A	Physician(s) owned	Influence	0.000	UnitedHealth Group Incorporated		4
		00000	81-5362765				MedExpress Urgent Care Rhode Island, P.C	RI	NI A	Physician(s) owned	Influence	0.000	UnitedHealth Group Incorporated		4
		00000	81-5380706				MedExpress Urgent Care South Carolina, P.C.	SC	NI A	Physician(s) owned	Influence	0.000	UnitedHealth Group Incorporated		4
		00000	47-5147441				MedExpress Urgent Care Texas, P.A.	TX	NI A	Physician(s) owned	Influence	0.000	UnitedHealth Group Incorporated		4
		00000	82-2443118				MedExpress Urgent Care Washington, P.C.	WA	NI A	Physician(s) owned	Influence	0.000	UnitedHealth Group Incorporated		4
		00000	81-4281678				MedExpress Urgent Care Wisconsin, S.C.	WI	NI A	Physician(s) owned	Influence.	0.000	UnitedHealth Group Incorporated		4
		00000					MedExpress Urgent Care, Inc Ohio	0H	NI A	Urgent Care Holdings, Inc.	Ownership	100.000	UnitedHealth Group Incorporated		
							MedExpress Urgent Care, Inc West Virginia								
		00000	26-4546400					WV	NI A	Physician(s) owned	Influence	0.000	UnitedHealth Group Incorporated		4
		00000	47-1804667				MedExpress Urgent Care, P.C Georgia	GA	NI A	Physician(s) owned	Influence	0.000	UnitedHealth Group Incorporated		4
		00000	90-0929572				MedExpress Urgent Care, P.C Indiana	IN	NI A	Physician(s) owned	Influence	0.000	UnitedHealth Group Incorporated		4
		00000	45-3461101				MedExpress Urgent Care, P.C Maryland	MD	NI A	Physician(s) owned	Influence	0.000	UnitedHealth Group Incorporated		4
							MedExpress Urgent Care, P.C. — Massachusetts								
		00000	47-1857908					MA	NI A	Physician(s) owned	Influence	0.000	UnitedHealth Group Incorporated		4
		00000	46-4793937				MedExpress Urgent Care, P.C. — Michigan	MI	NI A	Physician(s) owned	Influence	0.000	UnitedHealth Group Incorporated	[4
		00000	47-1824365				MedExpress Urgent Care, P.C. — Oklahoma	OK	NI A	Physician(s) owned	Influence	0.000	UnitedHealth Group Incorporated		4
		00000	26-3750502				MedExpress Urgent Care, P.C Pennsylvania .	PA	NI A	Physician(s) owned	Influence	0.000	UnitedHealth Group Incorporated	1	4
		00000	45-4973138				MedExpress Urgent Care, P.C. — Tennessee	TN	NI A	Physician(s) owned	Influence	0.000	UnitedHealth Group Incorporated		4
		00000	45-3123110				MedExpress Urgent Care, P.C. — Virginia	VA	NI A	Physician(s) owned	Influence	0.000	UnitedHealth Group Incorporated		4
		00000	83–1565124				MedExpress Urgent Care, P.S.C Kentucky	KY	NI A	Physician(s) owned	Influence	0.000	UnitedHealth Group Incorporated		4
		00000	45-5436856				MedExpress, Inc. — Delaware	DE	NI A	Physician(s) owned	Influence	0.000	UnitedHealth Group Incorporated		4
0707	UnitedHealth Group Incorporated	12756	20–3391186				Medica Health Plans of Florida, Inc	FL	IA	United HealthCare Services, Inc	Ownership	100.000	UnitedHealth Group Incorporated		
9707	UnitedHealth Group Incorporated	12155	. 01–0788576				Medica HealthCare Plans, Inc.	FL		United HealthCare Services, Inc	Ownership	100.000	UnitedHealth Group Incorporated		ļ
		00000	75–2566987				Medical Clinic of North Texas PLLC	TX	NI A	USMD Affiliated Services	Ownership	100.000	UnitedHealth Group Incorporated		
		00000					Medical Hilfe S.A.	CHL	NI A	Home Medical S.A.	Ownership	100.000	UnitedHealth Group Incorporated		ļ
1							Medical Support Los Angeles, A Medical								
		00000	95-4708497				Corporation	CA	NI A	Physician(s) owned	Influence	0.000	UnitedHealth Group Incorporated		4
		00000	. 26-0636717				Medical Surgical Centers of America, Inc	DE	NI A	ASC Network, LLC	Ownership	100.000	UnitedHealth Group Incorporated		
		00000	32-0037402				Medical Transportation Services, LLC	FL	NI A	United HealthCare Services, Inc.	Ownership	100.000	UnitedHealth Group Incorporated		
		00000	20-4635837				Medication Management Systems, Inc.	MN	NI A	Genoa Healthcare LLC	Ownership	100.000	UnitedHealth Group Incorporated		
		00000	75-2515691				MedSynergies, LLC	DE	NI A	Mustang Razorback Holdings, Inc.	Ownership	100.000	UnitedHealth Group Incorporated		ļ
		00000	58-2101921				Melbourne Surgery Center, LLC	GA	NI A	Surgical Care Partners of Melbourne, LLC	Ownership	100.000	UnitedHealth Group Incorporated	[ļ
		00000	82-4964787	.			Memorial City Holdings, LLC	DE	NI A	SCA-Memorial City, LLC	Ownership	51.000	UnitedHealth Group Incorporated	1	12

				I /\	V 1 1 1	~ <i>D</i>		'		ING COMPANT					
1	2	3	4	5	6	7	8	9	10	11	12	13	14	15	16
	-	Ŭ	·		Ü	•	, and the second	•			Type	If		.0	
											of Control				
												Control			
											(Ownership,	is		ls an	
						Name of Securities			Relation-		Board,	Owner-		SCA	
						Exchange		Domi-	ship		Management,	ship		Filing	
		NAIC				if Publicly Traded	Names of	ciliary	to		Attorney-in-Fact,	Provide		Re-	
Group		Company	ID	Federal		(U.S. or	Parent, Subsidiaries	Loca-	Reporting	Directly Controlled by	Influence,	Percen-	Ultimate Controlling	quired?	
Code	Group Name	Code	Number	RSSD	CIK	International)	Or Affiliates	tion	Entity	(Name of Entity/Person)	Other)		Entity(ies)/Person(s)	(Y/N)	*
Code	Group Marrie			KOOD	CIK	international)			,		/	tage		(1/IN)	0
		00000	82-3689933				Memorial City Partners, LLC	DE	NI A	Memorial City Holdings, LLC	Ownership	51.000	UnitedHealth Group Incorporated		2
										MHIPA Physician Two Holdco, A Medical					
		00000	95-4688463				Memorial Healthcare IPA, GP	CA	NI A	Corporation	Influence	0.000	UnitedHealth Group Incorporated		4
										MH Physician Three Holdco, A Medical					
		00000	95-4688463				Memorial Healthcare IPA, GP	CA	NI A	Corporation	Influence	0.000	UnitedHealth Group Incorporated		44
							MemorialCare Surgical Center at Orange Coast,								
		00000	26-1394069				LLC	CA	NI A	Beach Surgical Holdings, LLC	Influence	51.000	UnitedHealth Group Incorporated		5
							MemorialCare Surgical Center at Saddleback,								
		00000	20-3678259				LLC	CA	NI A	Beach Surgical Holdings, LLC	Influence	53.050	UnitedHealth Group Incorporated		5
		00000	62-1590322				Memphis-SC. LLC	TN	NI A	SCA-Shelby Development Corp.	Ownership.	100.000	UnitedHealth Group Incorporated		
		00000	62-1590324				Memphis-SP, LLC	TN	NIA	Shelby Surgery Properties, Inc.	Ownership	100.000	UnitedHealth Group Incorporated		1
		00000	27-0203906				Mesquite Liberty, LLC	NV	NIA	Sierra Health Services, Inc.	Ownership.	80.357	UnitedHealth Group Incorporated		2
		00000	52-2303928				Metropolitan Medical Partners, LLC	MD	NIA	SCA-Chevy Chase, LLC	Ownership	60.830	UnitedHealth Group Incorporated		2
		00000	. 32-2303320				Metropolitan Medical Transportation IPA, LLC		INI /L	Joh-onevy onase, LLO	Owner Sirrp		on tealearth aroup incorporated		
		00000	20-8998927				wetroporital wedical fransportation if A, LLC	NY	NIA	TriMed. LLC	Ownership	100.000	Heiden Heeldhoon on the control of		
							HOLI/OOA III O	NY					UnitedHealth Group Incorporated		
		00000	38-3861395				MGH/SCA, LLC	CA	NI A	Marin Surgery Holdings, Inc	Influence	49.000	UnitedHealth Group Incorporated		5
			27-2252446				MHC Real Estate Holdings, LLC	CA	NI A	Monarch Management Services, Inc	Ownership	100.000	UnitedHealth Group Incorporated		· · · · · · · · · · · · · · · · · · ·
			80-0507474				MHCH, Inc.	CA	NI A	Monarch HealthCare, A Medical Group, Inc	Influence	0.000	UnitedHealth Group Incorporated		4
		00000	36-4600281				MIAMI SURGERY CENTER, LLC	DE	NI A	SCA-Doral, LLC	Ownership	50.180	UnitedHealth Group Incorporated		2
		00000	20-3345412				Midlands Orthopaedics Surgery Center, LLC	SC	NI A	SCA-Midlands, LLC	Influence	49.000	UnitedHealth Group Incorporated		5
		00000	20-8103522				Midwest Center for Day Surgery, LLC	IL	NI A	Advocate-SCA Partners, LLC	Ownership	53.880	UnitedHealth Group Incorporated		2
							Mid-West National Life Insurance Company of								
0707	UnitedHealth Group Incorporated	66087	62-0724538				Tennessee	TX	IA	HealthMarkets. LLC	Ownership	100.000	UnitedHealth Group Incorporated		
	· · · · · ·	00000	83-0543458				Mile High SurgiCenter, LLC	CO	NI A	SCA-Mile High Holdings, LLC	Ownership	55.000	UnitedHealth Group Incorporated		2
		00000	27-2439806				Mississippi Surgery Holdings, LLC	DE	NI A	SCA Surgery Holdings, LLC	Ownership	100.000	UnitedHealth Group Incorporated		
		00000	46-3949765				MN Waypoint Sports Physical Therapy, Inc	DE	NIA	Orthology, Inc.	Ownership	100.000	UnitedHealth Group Incorporated		
		00000	30-0445773				Mobile Medical Services, P.C.	NY	NIA	Physician(s) owned	Influence		UnitedHealth Group Incorporated		4
		00000	63-0883553				Mobile-SC, LTD.	AL	NIA	SCA-Mobile, LLC	Influence	33.000	UnitedHealth Group Incorporated		5
		00000	31-1191553				Modern Medical, Inc.	0H	NIA	Healthcare Solutions, Inc.	Ownership.	100.000	UnitedHealth Group Incorporated		
		00000	22-3935634				Monarch Health Plan, Inc.	CA	NIA	Monarch HealthCare, A Medical Group, Inc.	Influence	0.000	UnitedHealth Group Incorporated		A
		00000	22-3933034				Monarch nearth Fran, Inc.		NI A	MH Physician Three Holdco, A Medical	IIII Tuelice		Officeunearth Group Theorporated		
		00000	33-0587660				Monarch HealthCare, A Medical Group, Inc	CA	NIA		Influence	0.000	UnitedHealth Group Incorporated		
		00000								Corporation	Influence				4
		00000	30-0606451				Monarch Hospice, LLC	CA	NIA	MHCH, Inc.		0.000	UnitedHealth Group Incorporated		4
		00000	45-3142852				Monarch Management Services, Inc.	DE	NIA	Collaborative Care Holdings, LLC	Ownership	100.000	UnitedHealth Group Incorporated		·
			F0 440:				Montgomery Surgery Center Limited Partnership			l.,	l				1
		00000	52-1401868					MD	NI A	Maryland Ambulatory Centers	Ownership	77.000	UnitedHealth Group Incorporated		2
		00000	81-1633765				MSLA Management LLC	DE	NI A	Logistics Health, Inc.	Ownership	100.000	UnitedHealth Group Incorporated		
		00000	62-1506649				Mt. Pleasant Surgery Center, L.P	TN	NI A	SCA-Mt. Pleasant, LLC	Ownership	98.000	UnitedHealth Group Incorporated		2
										Esho — Empresa de Serviços Hospitalares					
		00000	98-1285432				Multiangio Ltda.	BRA	NI A	S.A	Ownership	93.000	UnitedHealth Group Incorporated		2
		00000	20-4209261				Muskogee Surgical Investors, LLC	OK	NI A	Surgery Center of Muskogee, LLC	Ownership	100.000	UnitedHealth Group Incorporated		
		00000	47-1935798				Mustang Razorback Holdings, Inc.	DE	NIA	OptumInsight, Inc.	Ownership	100.000	UnitedHealth Group Incorporated		
			26-2564744				My Wellness Solutions, LLC	DE	NI A	OptumHealth Care Solutions, LLC	Ownership.	100.000	UnitedHealth Group Incorporated		l
		00000	20-3236839				NAMM Holdings, Inc.	DE	NIA	Aveta Inc.	Ownership	100.000	UnitedHealth Group Incorporated		
		00000	56-2627070				NAMM Medical Group Holdings, Inc.	CA	NIA	Physician(s) owned	Influence	0.000	UnitedHealth Group Incorporated		4
		00000	61-1627269				NAMM MGH, Inc.	CA	NIA	Physician(s) owned	Influence	0.000	UnitedHealth Group Incorporated		4
		00000	62-1468431					TN	NIA	SC Affiliates, LLC	Ownership.	100.000			#
							Nashville-SCA Surgery Centers, Inc.						UnitedHealth Group Incorporated		
0707		00000	47-2336925				National MedTrans, LLC	NY	NI A	Specialty Benefits, LLC	Ownership	100.000	UnitedHealth Group Incorporated	ļ	·
0707	UnitedHealth Group Incorporated	95251	76-0196559				National Pacific Dental, Inc.	TX	IA	Dental Benefit Providers, Inc.	Ownership	100.000	UnitedHealth Group Incorporated		
		00000	36-3549627				National Surgery Centers, LLC	DE	NI A	Surgical Care Affiliates, LLC	Ownership	100.000	UnitedHealth Group Incorporated		ļ
0707	UnitedHealth Group Incorporated	95123	65-0996107				Neighborhood Health Partnership, Inc	FL	IA	UnitedHealthcare, Inc.	Ownership	100.000	UnitedHealth Group Incorporated		
		00000	20-4755277				Netwerkes, LLC	TN	NI A	Optum360 Solutions, LLC	Ownership	100.000	UnitedHealth Group Incorporated		
0707	UnitedHealth Group Incorporated	95758	88-0228572				Nevada Pacific Dental	NV	IA	Dental Benefit Providers, Inc.	Ownership	100.000	UnitedHealth Group Incorporated		.l

				FA		A - DE I AI	L OF INSURANC	, C I	JOLL	ING COMPANT	SISIEW				
1	2	3	4	5	6	7	8	9	10	11	12	13	14	15	16
											Type	If			
											of Control	Control			
											(Ownership,	is		ls an	
						Name of Securities			Relation-		Board,	Owner-		SCA	
						Exchange		Domi-	ship		Management,	ship		Filing	
		NAIC				if Publicly Traded	Names of	ciliary	to		Attorney-in-Fact,	Provide		Re-] ,
Group		Company	ID	Federal		(U.S. or	Parent, Subsidiaries	Loca-	Reporting	Directly Controlled by	Influence,	Percen-	Ultimate Controlling	quired?] ,
Code	Group Name	Code	Number	RSSD	CIK	International)	Or Affiliates	tion	Entity	(Name of Entity/Person)	Other)	tage	Entity(ies)/Person(s)	(Y/N)	*
	3.34p . ta3	5545		11002	0	international)	New Orleans Regional Physician Hospital		Linety	(riamo or zmitym ordany	0 0.0.7	iage .		(1711)	\vdash
		00000	72-1267232				Organization, L.L.C.	LA	NI A	UnitedHealthcare, Inc.	Ownership	100.000	UnitedHealth Group Incorporated		J
		00000	84-1250135				New West Physicians, Inc.	CO	NI A	Newton Holdings, LLC	Ownership	100.000	UnitedHealth Group Incorporated		
		00000					Newton Holdings, LLC	DE	NI A	Collaborative Care Holdings, LLC	Ownership	80 . 100	UnitedHealth Group Incorporated		2
							North American Medical Management California,								
		00000	33-0673955				Inc	TN	NI A	NAMM Holdings, Inc.	Ownership	100.000	UnitedHealth Group Incorporated		
		00000	27-2248103				North Dallas Surgical Center, LLC	DE	NIA	THR-SCA Holdings, LLC	Influence	51.000	_UnitedHealth Group Incorporated		5
		00000	88-0245121				Northern Nevada Health Network, Inc.	NV	NI A	Sierra Health Services, Inc.	Ownership	100.000	UnitedHealth Group Incorporated		
		00000	81-0399251 37-1007387	-			Northern Rockies Surgicenter, Inc.	MT	NIA NIA	National Surgery Centers, LLC	Ownership	100.000	UnitedHealth Group Incorporated		
		00000	75-2494046				Northwest Surgicare, LLC	DE	NIA NIA	Surgery Center Holding, LLC Northwest Surgicare, LLC	Ownership	60.000	UnitedHealth Group Incorporated UnitedHealth Group Incorporated		2
		00000	56-1754480				NSC Fayetteville, LLC	DE	NIA	National Surgery Centers, LLC	Ownership.	100.000	UnitedHealth Group Incorporated		
		00000	56-1775016				NSC Greensboro. LLC	DE	NIA	National Surgery Centers, LLC	Ownership	100.000	UnitedHealth Group Incorporated		1
		00000	36-4210296]			NSC Lancaster, LLC	DE	NIA	National Surgery Centers, LLC	Ownership.	100.000	UnitedHealth Group Incorporated		<u> </u>
		00000	91-1553479				NSC Seattle, Inc.	WA	NI A	National Surgery Centers, LLC	Ownership	100.000	UnitedHealth Group Incorporated		
		00000	33-0812824				NSC Upland, LLC	DE	NI A	National Surgery Centers, LLC	Ownership	100.000	UnitedHealth Group Incorporated		
		00000	98-1454609	.			Omesa S.A	CHL	NI A	Vidaintegra S.A	Ownership	99.990	UnitedHealth Group Incorporated		
		00000	98-1454609				Omesa S.A	CHL	NI A	Saden S.A.	Ownership	0.010	UnitedHealth Group Incorporated		
		00000	98-1456252				Oncocare S.A.C.	PER	NI A	Pacífico S.A. Entidad Prestadora de Salud.	Ownership	000.08	.UnitedHealth Group Incorporated		2
		00000	52-2129786				OneNet PPO, LLC	MD	NI A	UnitedHealthcare Insurance Company	Ownership	100.000	UnitedHealth Group Incorporated		
		00000	26-1914835				OPHTHALMOLOGY SURGERY CENTER OF DALLAS, LLC .	TX	NI A	THR-SCA Holdings, LLC	Influence	51.000	UnitedHealth Group Incorporated		5
0707	UnitedHealth Group Incorporated	96940	52-1518174				Optimum Choice, Inc.	MD	IA	United HealthCare Services, Inc.	Ownership	100.000	UnitedHealth Group Incorporated		
		00000	47-0858534 36-3437660	3202702			Optum Bank, Inc	UT	NI A NI A	OptumHealth Financial Services, Inc OptumHealth Care Solutions, LLC	Ownership	100.000	UnitedHealth Group Incorporated UnitedHealth Group Incorporated		·
		00000	26-0683057				Optum Care Services Company	TN	NIA	Inspiris, Inc.	Ownership	100.000	UnitedHealth Group Incorporated		
		00000	83-1959511				Optum Care, Inc.	DE	NIA	Collaborative Care Services, Inc.	Ownership	100.000	UnitedHealth Group Incorporated		
		00000	75–2778455				Optum Clinic, P.A.	TX	NIA	Physician(s) owned	Influence	0.000	UnitedHealth Group Incorporated		4
		00000	37-1782217				Optum Clinics Holdings, Inc.	DE	NIA	Collaborative Care Holdings, LLC	Ownership.	100.000	UnitedHealth Group Incorporated]
		00000	38-3969193				Optum Clinics Intermediate Holdings, Inc	DE	NI A	Optum Clinics Holdings, Inc.	Ownership	100.000	UnitedHealth Group Incorporated		
		00000					Optum Digital Health Holdings, LLC	DE	NI A	Consumer Wellness Solutions, Inc.	Ownership	100.000	UnitedHealth Group Incorporated		.
										UnitedHealthcare International VIII S.à					
		00000	98-1325466				Optum Finance (Ireland) Unlimited Company	IRL	NI A	r.l	Ownership	100.000	UnitedHealth Group Incorporated		.
			00 4400045				Optum Global Solutions (India) Private] ,
		00000	98-1103015	-			Limited	IND	NI A	Optum Global Solutions International B.V.	Ownership	99.999	UnitedHealth Group Incorporated		
		00000	98-1103015				Optum Global Solutions (India) Private Limited	IND	NIA	UnitedHealth International, Inc.	Ownership	0.001	UnitedHealth Group Incorporated		
		00000	98-1097776				Optum Global Solutions (Philippines), Inc	PHL	NIA	Optum Global Solutions International B.V.	Owner Ship	99.992	UnitedHealth Group Incorporated		2
		00000	98-1201187				Optum Global Solutions International B.V	NLD	NIA	Optum Technology, Inc.	Ownership	97.480	UnitedHealth Group Incorporated		
		00000	98-1201187				Optum Global Solutions International B.V.	NLD	NIA	OptumHealth International B.V.	Ownership.	2.520	.UnitedHealth Group Incorporated		<u> </u>
		00000	04-3574101				Optum Government Solutions, Inc.	DE	NIA	OptumInsight, Inc.	Ownership	100.000	UnitedHealth Group Incorporated		
							Optum Health & Technology (Hong Kong) Limited						, , , , , , , , , , , , , , , , , , , ,]
		00000	ļ					CHN	NI A	OptumHealth International B.V	Ownership	100.000	UnitedHealth Group Incorporated		l
							Optum Health & Technology (India) Private								1
		00000	98-1095799	-			Limited	IND	NI A	OptumHealth International B.V.	Ownership	99.999	UnitedHealth Group Incorporated	[l
		00000	00 4005700				Optum Health & Technology (India) Private	INC.			l	0.004			1
		00000	98-1095799	-			Limited	IND	NI A	United Behavioral Health	Ownership	0.001	UnitedHealth Group Incorporated		
		00000	98-1097886				Optum Health & Technology (Singapore) Pte. Ltd.	SGP	NIA	OptumHealth International B.V	Ownership	100.000	United Health Group Incom-		1
		0000	98-1097886	1			Optum Health & Technology (UK) Limited	SGP	NIA	Optum UK Solutions Group Limited	Ownership	100.000	UnitedHealth Group Incorporated UnitedHealth Group Incorporated	I	
		00000	20-2149493				Optum Health & Technology (US), LLC	MO	NIA	OptumHealth Holdings, LLC	Ownership	100.000	UnitedHealth Group Incorporated		
							Optum Health & Technology Holdings (US), Inc.			op comical in notatingo, LLO	5.11 p.		- Control of our moor portatou		
		00000	43-1747235	.			3,	MO	NI A	Optum, Inc	Ownership	100.000	UnitedHealth Group Incorporated		<u> </u>
							Optum Health & Technology Serviços do Brasil						, , , , , , , , , , , , , , , , , , , ,		
		00000	98-1184561	.			Ltda.	BRA	NI A	Optum Global Solutions International B.V	Ownership	99.998	UnitedHealth Group Incorporated	I	1

				PA	KI 14	A - DE I AI	L OF INSURANC		HOLL	ING COMPANT	2121 EIM				
1	2	3	4	5	6	7	8	9	10	11	12	13	14	15	16
											Type	If		-	
											of Control	Control			
											(Ownership,	is		ls an	
						Name of Securities			Relation-		Board,	Owner-		SCA	
						Exchange		Domi-	ship		Management,	ship		Filina	
		NAIC				if Publicly Traded	Names of	ciliary	to		Attorney-in-Fact,	Provide		Re-	
Group		Company	ID	Federal		(U.S. or	Parent, Subsidiaries	Loca-	Reporting	Directly Controlled by	Influence,	Percen-	Ultimate Controlling	quired?	
Code	Group Name	Code	Number	RSSD	CIK	International)	Or Affiliates	tion	Entity	(Name of Entity/Person)	Other)	tage	Entity(ies)/Person(s)	(Y/N)	*
	·					,	Optum Health & Technology Serviços do Brasil		,	, , , , , , , , , , , , , , , , , , ,	,	Ŭ	, , , , ,	. /	
		00000	98-1184561				Ltda.	BRA	NI A	OptumInsight, Inc.	Ownership	0.002	UnitedHealth Group Incorporated		
		00000	98-1276517				Optum Health and Technology FZ-LLC	ARE	NI A	Optum Global Solutions International B.V.	Ownership	100.000	UnitedHealth Group Incorporated		
		00000	00 4007004					0411		Optum Health & Technology Holdings (US),		400.000			
		00000	98-1097921 98-1406274				Optum Health Services (Canada) Ltd	CAN AUS	NIA NIA	Optum UK Solutions Group Limited	Ownership	100.000	UnitedHealth Group Incorporated UnitedHealth Group Incorporated		
		00000	98-1406274				Optum Health Solutions (UK) Limited	GBR	NIA	Optum UK Solutions Group Limited	Ownership	100.000	UnitedHealth Group Incorporated		
		00000	58-2068880				Optum Healthcare of Illinois, Inc.	GA	NIA	Optum Women's and Children's Health, LLC	Ownership.	100.000	UnitedHealth Group Incorporated		
		00000	20-0212381				Optum Hospice Pharmacy Services, LLC	DE	NIA	OptumRx Health Solutions, LLC	Ownership	100.000	UnitedHealth Group Incorporated		
0707	UnitedHealth Group Incorporated	69647	31-0628424				Optum Insurance of Ohio, Inc.	OH	IA	OptumRx PBM of Maryland, LLC	Ownership.	100.000	UnitedHealth Group Incorporated		
		00000	46-4734521				Optum Labs Dimensions, Inc.	DE	NI A	Optum Labs, Inc.	Ownership	100.000	UnitedHealth Group Incorporated		
		00000	98-1249178				Optum Labs International (UK) Ltd	GBR	NI A	Optum, Inc.	Ownership	100.000	UnitedHealth Group Incorporated		
		00000	46-1615964				Optum Labs, Inc.	DE	NI A	Optum, Inc.	Ownership	100.000	UnitedHealth Group Incorporated		
		00000	98-1209730				Optum Life Sciences (Canada) Inc.	CAN	NI A	OptumInsight Life Sciences, Inc.	Ownership	100.000	UnitedHealth Group Incorporated		
			00 1000100				Optum Management Consulting (Shanghai) Co.,	0.11		Optum Health & Technology Holdings (US),		400.000			
		00000	98-1098190				Ltd.	CHN	NIA	Inc.	Ownership	100.000	UnitedHealth Group Incorporated		
		00000	. 30-0826311 45-3866363				Optum Medical Services of California, P.C Optum Medical Services, P.C.	CA	NI A NI A	Physician(s) owned Physician(s) owned	InfluenceInfluence	0.000 0.000			4
		90000	. 45-3600303				Optum Nevada Accountable Care Organization		NIA	rnysician(s) owned	Titi fuelice	0.000			4
		00000	90-1001805				LLC	DE	NI A	Collaborative Care Holdings, LLC	Ownership	100.000	UnitedHealth Group Incorporated		
		00000	58-1873062				Optum of New York, Inc.	NY	NI A.	Optum Women's and Children's Health, LLC	Ownership	100.000	UnitedHealth Group Incorporated		
							Optum Operations (Ireland) Unlimited Company			UnitedHealthcare International VII S.à r.I					
		00000	98-1097761					IRL	NI A		Ownership	100.000	UnitedHealth Group Incorporated		
							Optum Palliative and Hospice Care of								
		00000	20-8911466				Pennsylvania, Inc.	TN	NI A	Hospice Inspiris Holdings, Inc	Ownership	100.000	UnitedHealth Group Incorporated		
		00000	00 0011000				Optum Palliative and Hospice Care of Texas,	TN	NI A	United the desired Heldings Inc.	Ownership	100.000	Haidadha Idh Oann Iarra andad		
		00000	. 20-8911303 30-0226127				Inc Optum Palliative and Hospice Care, Inc	IN	NIA	Hospice Inspiris Holdings, Inc Collaborative Care Holdings, LLC	Ownership	100.000	UnitedHealth Group Incorporated UnitedHealth Group Incorporated		
		00000	20-4581265				Optum Public Sector Solutions, Inc.	DE	NI A	OptumInsight, Inc.	Ownership.	100.000	UnitedHealth Group Incorporated		
		00000	46-3328009				Optum Rocket, Inc.	DE	NI A	OptumInsight, Inc.	Ownership	100.000	UnitedHealth Group Incorporated		
		00000	26-0543382				Optum Senior Services, LLC	AL	NI A	Optum Hospice Pharmacy Services, LLC	Ownership	100.000	UnitedHealth Group Incorporated		
										Optum Operations (Ireland) Unlimited					
		00000	98-1307821				Optum Services (Ireland) Limited	IRL	NI A	Company	Ownership	100.000	UnitedHealth Group Incorporated		
		00000	66-0870003				Optum Services (Puerto Rico) LLC	PR	NI A	UnitedHealthcare International III B.V.	Ownership	100.000	UnitedHealth Group Incorporated		
		00000	45-4683454				Optum Services, Inc	DE	NI A	Optum, Inc	Ownership	100.000	UnitedHealth Group Incorporated		
1		00000	98-1284698				Serviços de Suporte Ltda.	BRA	NI A	Brasil Ltda.	Ownership.	100.000	UnitedHealth Group Incorporated		
		50000					Optum Solutions do Brasil — Tecnologia e	۸ ابر		Diagni Liua.	oo		John tourcartin droup intoliporated		
		00000	98-1284698				Serviços de Suporte Ltda.	BRA	NI A	OptumInsight, Inc.	Ownership	0.000	UnitedHealth Group Incorporated		
							, .			Optum Health & Technology Holdings (US),	·				
		00000	98-0644599				Optum Solutions UK Holdings Limited	GBR	NI A	Inc.	Ownership	100.000	UnitedHealth Group Incorporated		
		00000	46-5713629				Optum Technology, Inc.	DE	NI A	Optum, Inc.	Ownership	100.000	UnitedHealth Group Incorporated		
		00000	98-1097769				Optum UK Solutions Group Limited	GBR	NI A	Optum Solutions UK Holdings Limited	Ownership	100.000	UnitedHealth Group Incorporated		
		00000	58-2205984	2110004			Optum Women's and Children's Health, LLC	DE	NIA	My Wellness Solutions, LLC	Ownership	100.000	UnitedHealth Group Incorporated		·····
		00000	 46-3983926	3119994			Optum, Inc. Optum360 Services, Inc.	DE	NIA NIA	Optum Rocket, Inc.	Ownership	69.000	UnitedHealth Group Incorporated UnitedHealth Group Incorporated		2
		00000	82-3446942				Optum360 Solutions, LLC	DE	NIA	OptumInsight, Inc.	Ownership.	100.000	UnitedHealth Group Incorporated		£
		00000	46-3328307				Optum360. LLC	DE	NI A	Optum Rocket. Inc.	Ownership	69.000	UnitedHealth Group Incorporated		2
		00000	41-1591944				OptumHealth Care Solutions, LLC	DE	NI A	OptumInsight, Inc.	Ownership	100.000	UnitedHealth Group Incorporated		
		00000	47-0858530				OptumHealth Financial Services, Inc	DE	NI A	OptumHealth Holdings, LLC	Ownership	100.000	UnitedHealth Group Incorporated		ļ
		00000	47-1192395				OptumHealth Holdings, LLC	DE	NI A	Optum, Inc.	Ownership	100.000	UnitedHealth Group Incorporated		
		00000	98-1106868				OptumHealth International B.V.	NLD	NI A	Catamaran S.á.r.I.	Ownership	100.000	UnitedHealth Group Incorporated		
		00000	04.0000745				OptumInsight Holdings, LLC	DE	NI A	Optum, Inc.	Ownership	100.000	UnitedHealth Group Incorporated		
		00000	04-3383745				OptumInsight Life Sciences, Inc.	DE	NI A	OptumInsight, Inc.	Ownership	100.000	_UnitedHealth Group Incorporated		

A					PA		A - DE I AI	L OF INSURANC	/C [JOLD	ING COMPANT	SISIEIVI				
Name of Sections Name of Sec	1	2	3	4	5	6	7	8	9	10	11	12	13	14	15	16
Note Compound Co												Type	If			
Part													Control			
Name Name															ls an	
Code Code							Name of Securities			Relation-						
Process Proc									Domi-							
Strong Comp			NAIC					Names of	-	- 1			- 1		3	
Code Group Name	Group			ID	Federal						Directly Controlled by			Liltimate Controlling		
		Group Namo				CIK										*
September Sept	Code	Group Name			NOOD	OIIX	international)					/			(1/11)	+
Company Comp																
C																
Company Comp			00000	46-0666840						NI A	OptumRx Administrative Services, LLC	Ownership	100.000			
Section Sect			00000	80-0870454				OptumRx Holdings I, LLC		NI A	OptumRx Group Holdings, Inc.	Ownership	100.000	UnitedHealth Group Incorporated		
Company Comp																·
																4
Company Comp																
Company Comp																
Company Comp																
Description Description																
1.0000										NI A		Ownership	100.000			
Description Description			00000	47-3146510						NI A	OptumRx, Inc.	Ownership	100.000			
Commonweight Comm										NI A						
																2
												- · · · · · · · · · · · · · · · · · · ·				
United to the Mid-Allantic, Inc. Inc.																
	0707	UnitedHealth Group Incorporated														
		on tourout in aroup moorporatou														
COUNTY LLC			00000	20-0221966				OrthoNet West, Inc.	DE	NI A	OrthoNet Holdings, Inc.	Ownership	100.000			
December December											-					
100 100																5
1,000 1,00											United HealthCare Services, Inc.	- · · · · · · · · · · · · · · · · · · ·				
Description Description	0707	II-14-All-14- O														
District District																·
District Health Group Incorporated 95479 06-1181200 0xford Health Plans (NY) Inc. NY IA 0xford Health Plans LLC 0unership 100,0000 UnitedHealth Group Incorporated 0xford Health Plans LLC 0xford Health Group Incorporated 0xford Health																·····
Oxford Health Plans LLC																
P2P Link LLC	1010	om tourout in aroup Thousput ateu														1
PacifiCare Life and Health Insurance Company UnitedHealth Group Incorporated A506 95-2829463 PacifiCare Life Assurance Company C.O. IA UnitedHealthCare Services, Inc. UnitedHealthCare Services																
D707 UnitedHeal th Group Incorporated D7785 J5-1137395 D707 UnitedHeal th Group Incorporated D7070 UnitedHeal th G7070 Uni																
D707 UnitedHealth Group Incorporated 95617 94-3267522 PacifiCare of Arizona, Inc. AZ IA United HealthCare Services, Inc. Ownership. 100.000 UnitedHealth Group Incorporated 95434 84-1011378 PacifiCare of Colorado, Inc. CO. IA United HealthCare Services, Inc. Ownership. 100.000 UnitedHealth Group Incorporated 95685 86-0875231 PacifiCare of Nevada, Inc. NW IA United HealthCare Services, Inc. Ownership. 100.000 UnitedHealth Group Incorporated 100.000 1	0707	UnitedHealth Group Incorporated	70785	35-1137395						IA	United HealthCare Services, Inc.	Ownership	100.000	UnitedHealth Group Incorporated		
D707										IA						l
D0007										IA						
D0000 98-1444613										IA						·
Description Description	0707	UnitedHealth Group Incorporated														
D0000 62-1547618 Paol i Surgery Center L.P. TN. NIA Paol i Ambulatory Surgery Center Ownership. 64.250 UnitedHealth Group Incorporated 2 D0000 45-1484375 Park Hill Surgery Center LLC TX. NIA THR-SCA Holdings, LLC Influence 51.000 UnitedHealth Group Incorporated 5 D0000 C0-4127100 Parkway Surgery Center LLC DE NIA SCA-Hagerstown, LLC S3.300 UnitedHealth Group Incorporated 2 D0000 C0-4127100 D10000 D10000 D100000 D10000000 D10000000000																
Double 20-4127100 Parkway Surgery Center, LLC DE NIA SCA-Hagerstown, LLC Ownership 63.300 UnitedHealth Group Incorporated 2 Pasteur Plaza Surgery Center GP, Inc. DE NIA ASC Network, LLC Ownership 100.000 UnitedHealth Group Incorporated 100.000 Un																
										NI A		Ownership				

				PA	KI 1	A - DE I AI	L OF INSURANC	, C [JOLL	ING COMPANT	9191EM				
1	2	3	4	5	6	7	8	9	10	11	12	13	14	15	16
											Type	If		, '	
											of Control	Control		1 '	
											(Ownership,	is		ls an	
						Name of Securities			Relation-		Board,	Owner-		SCA	
						Exchange		Domi-	ship		Management,	ship		Filina	
		NAIC				if Publicly Traded	Names of	ciliary	to		Attorney-in-Fact,	Provide		Re-	
Group		Company	ID	Federal		(U.S. or	Parent, Subsidiaries	Loca-	Reporting	Directly Controlled by	Influence,	Percen-	Ultimate Controlling	quired?	,
Code	Group Name	Code	Number	RSSD	CIK	International)	Or Affiliates	tion	Entity	(Name of Entity/Person)	Other)	tage	Entity(ies)/Person(s)	(Y/N)	*
Code	Group Name	00000	Number	NOOD	OIIX	international)	Patrimonio Autónomo Nueva Clínica - PANC.	COL	NIA	Banmédica Internacional SpA	Ownership	9.590	UnitedHealth Group Incorporated	(1/11)	+
		00000	62-1451147				Payment Resolution Services, LLC	TN	NIA	OptumInsight. Inc.	Ownership	100.000	UnitedHealth Group Incorporated	I	
		00000	75-3265056				PCCCV. Inc.	CA	NIA	PrimeCare Medical Network, Inc.	Ownership	100.000	UnitedHealth Group Incorporated	I	1
										New Orleans Regional Physician Hospital				ı	
		00000	20-5662149				Peoples Health, Inc.	LA	IA	Organization, L.L.C.	Ownership	100.000	UnitedHealth Group Incorporated	l'	
		00000					Perham Physical Therapy, LTD.	MN	NI A	Orthology, Inc.	Ownership	100.000	UnitedHealth Group Incorporated	l	
							Perimeter Center for Outpatient Surgery, L.P.							1 '	
		00000	. 58-1978405					GA	NI A	SHC Atlanta, LLC	Influence	18.643	UnitedHealth Group Incorporated		5
		00000	23-2171049	-			Pharmacy Software Holdco, Inc.	PA	NI A	OptumRx Administrative Services, LLC	Ownership	100.000	UnitedHealth Group Incorporated	[!]	
		00000	35-2288416				PHC Subsidiary Holdings, LLC	TX	NI A	United HealthCare Services, Inc.	Ownership	100.000	UnitedHealth Group Incorporated	l'	
		00000	81-2902954	-			Physician Alliance of the Rockies, LLC	00	NIA	New West Physicians, Inc.	Ownership	100.000	UnitedHealth Group Incorporated	l'	·,
		00000	. 30-0516435 59-3438026				Physician Partners Medical Group, Inc PHYSICIANS DAY SURGERY CENTER, LLC	CA	NIA NIA	Physician(s) owned	Influence		UnitedHealth Group Incorporated UnitedHealth Group Incorporated	l	4
0707	UnitedHealth Group Incorporated	11494	04-3677255	-			Physicians Health Choice of Texas, LLC	FL	IA	PHC Subsidiary Holdings, LLC	Ownership	51.000	UnitedHealth Group Incorporated		
1010	on teunearth droup incorporated	00000	52-1162824				Physicians Health Plan of Maryland, Inc.	MD	NIA	United HealthCare Services, Inc.	Ownership	100.000	UnitedHealth Group Incorporated	I	-
			. 32-1102024				Thysicians hearth fran of maryland, file	IIID		Amil Assistência Médica Internacional S.A.	Owner Sirrp		on real earth droup moorporated		
		00000	98-1388873				Plano de Saúde Ana Costa Ltda.	BRA	IA	Tamir Noorotonora mouroa internaeronar e.n.	Ownership	74.860	UnitedHealth Group Incorporated	1 '	
		00000	98-1388873				Plano de Saúde Ana Costa Ltda.	BRA	IA	Santos Administração e Participações S.A.	Ownership.	25.140	UnitedHealth Group Incorporated	1	
							Plus One Health Management Puerto Rico, Inc.							1	
		00000	66-0742844					PR	NI A	Plus One Holdings, Inc.	Ownership	100.000	UnitedHealth Group Incorporated	l	
		00000	. 13-3613705				Plus One Holdings, Inc.	DE	NI A	OptumHealth Care Solutions, LLC	Ownership	100.000	UnitedHealth Group Incorporated	[']	
		00000	80-0670247				PMI Acquisition, LLC	DE	NI A	Progressive Enterprises Holdings, Inc	Ownership	100.000	UnitedHealth Group Incorporated		
		00000	26-3148744				PMSI Holdings, LLC	DE	NI A	Progressive Enterprises Holdings, Inc	Ownership	100.000	UnitedHealth Group Incorporated	l'	
		00000	59-3166848				PMSI Settlement Solutions, LLC	FL	NI A	PMSI Holdings, LLC	Ownership	100.000	UnitedHealth Group Incorporated		
		00000	. 56-2422696				PMSI, LLC Polar II Fundo de Investimento em	FL	NI A	PMSI Holdings, LLCUnitedHealthcare International IV S.á r.l.	Ownership	100.000	UnitedHealth Group Incorporated	l	
		00000	98-1083164				Participações Multiestrategia	BRA	NIA	UnitedHearthcare international IV S.a r.i.	Ownership	100.000	UnitedHealth Group Incorporated	1 '	
		00000	47-5563848				Polo Holdco, LLC	DE	NIA	Collaborative Care Holdings, LLC	Owner ship	80.100	UnitedHealth Group Incorporated		2
		00000	46-5415205				POMCO Network, Inc.	NY	NIA	POMCO, Inc.	Ownership	100.000	UnitedHealth Group Incorporated		
		00000	65-0392785				POMCO of Florida Ltd., Inc.	FL.	NIA	UMR. Inc.	Ownership	100.000	UnitedHealth Group Incorporated	l	
		00000	46-2975338				POMCO West, Inc.	DE	NI A	POMCO, Inc.	Ownership	100.000	UnitedHealth Group Incorporated	1	
		00000	15-0581348	-			POMCO, Inc.	NY	NI A	UMR, İnc	Ownership	100.000	UnitedHealth Group Incorporated	l'	
		00000	45-0482796				Pomcoplus, LLC	NY	NI A	UMR, Inc	Ownership	100.000	UnitedHealth Group Incorporated	["]	
		00000	33-0261822	-			Pomerado Outpatient Surgical Center, Inc	CA	NI A	ASC Network, LLC	Ownership	100.000	UnitedHealth Group Incorporated		ļ
		00000	33-0752699				Pomerado Outpatient Surgical Center, L.P	CA	NI A	Pomerado Outpatient Surgical Center, Inc	Ownership	57.500	UnitedHealth Group Incorporated	l'	2
		00000	65-0683927	-			Preferred Care Partners Holding, Corp.	FL	NIA	United HealthCare Services, Inc.	Ownership	100.000	UnitedHealth Group Incorporated	l'	
0707	United to the Court Income of	00000	26-1845018	-			Preferred Care Partners Medical Group, Inc.	FL	NIA	Preferred Care Partners Holding, Corp.	Ownership	100.000	UnitedHealth Group Incorporated	l	
0707	UnitedHealth Group Incorporated	11176	65-0885893 75-3265059	-			Preferred Care Partners, Inc.	FL	IA NIA	Preferred Care Partners Holding, Corp PrimeCare Medical Network, Inc	Ownership	100.000	UnitedHealth Group Incorporated UnitedHealth Group Incorporated		
		00000		1			Trainer office Acc, IIIC.	on	NI M	SCA Premier Surgery Center of Louisville,	omidianip		om tourisartii uruup moorporateu		
		00000	72-1378216				Premier Surgery Center of Louisville, L.P	TN	NIA	LLC	Ownership	51.000	UnitedHealth Group Incorporated	1 '	2
		00000	33-0527335				Primary Care Associated Medical Group, Inc.	CA	NI A	Physician(s) owned	Influence	0.000	UnitedHealth Group Incorporated	l	4
		00000	30-0516440				Prime Community Care, Inc.	CA	NIA	Physician(s) owned	Influence	0.000	UnitedHealth Group Incorporated		4
		00000	88-0253112	.			Prime Health, Inc.	NV	NI A	Sierra Health Services, Inc.	Ownership	100.000	UnitedHealth Group Incorporated		
		00000	33-0607478				PrimeCare Medical Network, Inc.	CA	IA	NAMM Holdings, Inc.	Ownership	100.000	UnitedHealth Group Incorporated		
		00000	87-0757397	-			PrimeCare of Citrus Valley, Inc	CA	NI A	PrimeCare Medical Network, Inc	Ownership	80.000	UnitedHealth Group Incorporated		2
		00000	33-0674407				PrimeCare of Corona, Inc.	CA	NI A	PrimeCare Medical Network, Inc.	Ownership	100.000	UnitedHealth Group Incorporated		
		00000	33-0674401	-			PrimeCare of Hemet Valley, Inc.	CA	NI A	PrimeCare Medical Network, Inc.	Ownership	100.000	UnitedHealth Group Incorporated	l'	
		00000	33-0674408	-			PrimeCare of Inland Valley, Inc.	CA	NIA	PrimeCare Medical Network, Inc.	Ownership	100.000	UnitedHealth Group Incorporated	l	
		00000	33-0674402 33-0674400	-			PrimeCare of Moreno Valley, Inc.	CA	NIA NIA	PrimeCare Medical Network, Inc.	Ownership	100.000	UnitedHealth Group Incorporated	l	
		00000	33-0674400				PrimeCare of Riverside, Inc.	CA	NIA	PrimeCare Medical Network, Inc.	Ownership	100.000	UnitedHealth Group Incorporated UnitedHealth Group Incorporated	I	
		00000	14-1915328	-			PrimeCare of San Bernardino, Inc.	CA	NIA	PrimeCare Medical Network, Inc.	Ownership	100.000	UnitedHealth Group Incorporated	I	
		00000	33-0698439				PrimeCare of Sun City, Inc.	CA	NIA	PrimeCare Medical Network, Inc.	Ownership		UnitedHealth Group Incorporated	 	
			1 00 0000TUU				Todaro or our orty, Ino.	v/1	p	mourour mothern, inc.			John Comitour til Group Hilotriporatou		

						A DEIA	L OF INSURANC		IOLD	IIIO OOMI AIII	OIOILI				
1	2	3	4	5	6	7	8	9	10	11	12	13	14	15	16
											Type	If			
											of Control	Control			
											(Ownership,	is		ls an	
						Name of Securities			Relation-		Board,	Owner-		SCA	
						Exchange		Domi-	ship		Management,	ship		Filing	
		NAIC				if Publicly Traded	Names of	ciliary	to		Attorney-in-Fact,	Provide		Re-	
Group		Company	ID	Federal		(U.S. or	Parent, Subsidiaries	Loca-	Reporting	Directly Controlled by	Influence.	Percen-	Ultimate Controlling	auired?	
Code	Group Name	Code	Number	RSSD	CIK	International)	Or Affiliates	tion	Entity	(Name of Entity/Person)	Other)	tage	Entity(ies)/Person(s)	(Y/N)	*
		00000	33-0674409				PrimeCare of Temecula, Inc.	CA	NIA	PrimeCare Medical Network, Inc.	Ownership	100.000	UnitedHealth Group Incorporated		
		00000	14-1873402				Procura Management, Inc.	DE	NI A	Healthcare Solutions, Inc.	Ownership	100.000	UnitedHealth Group Incorporated		
		00000	27-4371197				Progressive Enterprises Holdings, Inc	DE	NI A	OptumRx, Inc.	Ownership	100.000	UnitedHealth Group Incorporated		
		00000	31-1192384				Progressive Medical, LLC	OH	NI A	PMI Acquisition, LLC	Ownership	100.000	UnitedHealth Group Incorporated		
							ProHEALTH Accountable Care Medical Group,								
		00000	45-4469117				PLLC	NY	NI A	PROHEALTH CARE ASSOCIATES, L.L.P.	Influence	0.000	UnitedHealth Group Incorporated		4
		00000	11-3447394				ProHEALTH Ambulatory Surgery Center, Inc.	NY	NI A	Physician(s) owned	Influence	0.000	UnitedHealth Group Incorporated		4
		00000	11-3355604				ProHEALTH Care Associates LLP	NY	NIA	ProHEALTH Medical NY, P.C.	Influence	0.000	UnitedHealth Group Incorporated		4
		00000	32-0229091 47-1049961				ProHEALTH Fitness of Lake Success, LLC	NY DE	NIA NIA	ProHEALTH Medical Management, LLC	Ownership	82.620 80.000	UnitedHealth Group Incorporated	l	2
		00000	47-1049961 45-5470737				ProHEALTH Medical Management, LLC ProHealth Physicians ACO, LLC	DE	NIA	Collaborative Care Holdings, LLC ProHealth Physicians. Inc.	Ownership	100.000	UnitedHealth Group Incorporated UnitedHealth Group Incorporated		2
		00000	06-1446075				ProHealth Physicians, Inc.	CT	NIA	Polo Holdco, LLC	Ownership	100.000	UnitedHealth Group Incorporated		
		00000	06-1446075				ProHealth Physicians, P.C.	CT	NIA	Physician(s) owned	Influence	0.000	UnitedHealth Group Incorporated		4
		00000	06-1469068				ProHealth Physicians, P.C.	CT	NI A	ProHealth Physicians, Inc.	Influence	0.000	UnitedHealth Group Incorporated		4
		00000	32-0455430				ProHealth Proton Center Management, LLC	DE	NIA	ProHEALTH Medical Management, LLC	Ownership	100.000	UnitedHealth Group Incorporated		
			02 0 100 100 111				ProHEALTH Urgent Care Medicine of New Jersey			Trong Park Modrod Managomort, 220	0		on toursalth aroup moorporatou		
		00000	47-5661535				LLP	NJ	NI A	Physician(s) owned	Influence	0.000	UnitedHealth Group Incorporated		4
		00000	46-1883579				ProHEALTH Urgent Care Medicine, PLLC	NY	NI A	PROHEALTH CARE ASSOCIATES, L.L.P.	Influence	0.000	UnitedHealth Group Incorporated		4
		00000					Promotora Country S.A.	LOD	NI A	Banmédica S.A.	Ownership	50.000	UnitedHealth Group Incorporated		3
		00000	22-3493126				Pronounced Health Solutions, Inc.	DE	NI A	My Wellness Solutions, LLC	Ownership	100.000	UnitedHealth Group Incorporated		
		00000	98-1444638				Prosemedic S.A.C.	PER	NI A	Pacífico S.A. Entidad Prestadora de Salud.	Ownership		UnitedHealth Group Incorporated		1
		00000	90-0876656				PS Center, LLC	CA	NI A	Beach Surgical Holdings II LLC	Influence	100.000	UnitedHealth Group Incorporated		5
		00000	93-1068319				Pueblo-SCA Surgery Center, LLC	DE	NI A	SC Affiliates, LLC	Ownership	100.000	UnitedHealth Group Incorporated		
		00000					Pulse Platform, LLC	DE	NI A	Rally Health, Inc.	Ownership	100.000	UnitedHealth Group Incorporated		
		00000	46-3901920				QoL Acquisition Holdings Corp.	DE	NI A	Genoa Healthcare, Inc.	Ownership	100.000	UnitedHealth Group Incorporated		
		00000	52-2016292				Quality Software Services, Inc.	MD	NIA	OptumInsight, Inc.	Ownership	100.000	UnitedHealth Group Incorporated		
		00000	35-2493256 80-0947972				Rally Health, Inc.	DE	NIA NIA	Optum Digital Health Holdings, LLC Rally Health, Inc.	Ownership	100.000	UnitedHealth Group Incorporated UnitedHealth Group Incorporated		
		00000	00-094/9/2				Recaudación y Cobranzas Honodav Ltda.	CHL	NIA	Clínica Dávila y Servicios Médicos S.A	Ownership	99.000	UnitedHealth Group Incorporated		
		00000					Recaudación y Cobranzas Honodav Etda.	CHL	NIA	Servicios Integrados de Salud Ltda.	Ownership	1.000	UnitedHealth Group Incorporated		
		00000	94-3115625				Redlands Ambulatory Surgery Center	CA	NIA	Redlands-SCA Surgery Centers, Inc.	Ownership	54.000	UnitedHealth Group Incorporated		2
			01 0110020				Redlands Family Practice Medical Group, Inc.			Thousands son surgery someons, me.	omor on p.		on tourearth aroup moorporated		
		00000	56-2627067					CA	NI A	Physician(s) owned	Influence	0.000	UnitedHealth Group Incorporated		4
		00000	94-3115627				Redlands-SCA Surgery Centers, Inc.	CA	NI A	SC Affiliates, LLC	Ownership	100.000	UnitedHealth Group Incorporated		
		00000	22-2912515				Reliant Medical Group, Inc.	MA	NIA	Reliant MSO, LLC	Influence.	0.000	UnitedHealth Group Incorporated		4
		00000	82-3745100				Reliant MSO, LLC	DE	NI A	Collaborative Care Holdings, LLC	Ownership	100.000	UnitedHealth Group Incorporated		
		00000	32-0543788				Renai Health Holdings, Inc.	DE	NIA	UnitedHealth Group Ventures, LLC	Ownership	100.000	UnitedHealth Group Incorporated		
		00000	82-3161933				Renai Health IPA, LLC	DE	NI A	Renai Health Holdings, Inc.	Ownership	100.000	UnitedHealth Group Incorporated		
		00000	82-3130872				Renai Health Management, LLC	DE	NI A	Renai Health Holdings, Inc.	Ownership	100.000	UnitedHealth Group Incorporated		
		00000	46-0758315				River Valley ASC, LLC	CT	NI A	SCA-River Valley, LLC	Ownership	57.540	UnitedHealth Group Incorporated		2
		00000	32-0500242				Riverside Medical Management, LLC	DE	NIA	ProHEALTH Medical Management, LLC	Ownership	100.000	UnitedHealth Group Incorporated		
		00000	22-3624559 86-0857176				Riverside Pediatric Group, P.C	NJ	NIA	Physician(s) owned	InfluenceInfluence	0.000 0.000	UnitedHealth Group Incorporated	l	4
		00000	00-083/1/6					NV	NIA	Physician(s) owned	Influence		UnitedHealth Group Incorporated		4
		טטטטע					Robert B. McBeath, M.D. III, P.C	INV	NI A	Physician(s) owned	ini ruence	0.000	UnitedHealth Group Incorporated		4
		00000	88-0310956				Corporation	NV	NIA	Physician(s) owned	Influence	0.000	UnitedHealth Group Incorporated		4
		טטטטע	00-00 10800				Rocky Mountain Health Maintenance	IAA		inysician(s) owned	IIII IUGIICG	000. لا	om tourearth droup mourporated		
0707	nitedHealth Group Incorporated	95482	84-0614905				Organization, Incorporated	CO	IA	United HealthCare Services, Inc	Ownership	100.000	UnitedHealth Group Incorporated		
0	uroup moorporated	JUTUZ					Rocky Mountain Health Management Corporation			Rocky Mountain Health Maintenance	551 GIT P		S to a loar till or oup illioor por a tou		1
		00000	84-1009248				,	CO	NIA	Organization, Incorporated	Ownership	100.000	UnitedHealth Group Incorporated		
										Rocky Mountain Health Maintenance			The state of the s		
		00000	84-1224718				Rocky Mountain HealthCare Options, Inc	CO	NI A	Organization, Incorporated	Ownership	100.000	UnitedHealth Group Incorporated		
		00000	45-4148369				ROCS Holdings, LLC	IN	NIA	SCA ROCS Holdings, LLC	Influence	49.000	UnitedHealth Group Incorporated		5
7		00000	l	1	1		Saden S.A.	CHL	NI A	Banmédica S.A.	Ownership	99.920	UnitedHealth Group Incorporated	1	1

	•					_				ING COMPANT		- 10			1 4-	
1	2	3	4	5	6	/	8	9	10	11	_12	13		14	15	16
											Type	lf				
											of Control	Control				
											(Ownership,	is			ls an	
						Name of Securities			Relation-		Board,	Owner-			SCA	
						Exchange		Domi-	ship						Filing	
											Management,	ship				
		NAIC				if Publicly Traded	Names of	ciliary	to		Attorney-in-Fact,	Provide			Re-	
Group		Company	ID	Federal		(U.S. or	Parent, Subsidiaries	Loca-	Reporting	Directly Controlled by	Influence,	Percen-		timate Controlling	quired?	
Code	Group Name	Code	Number	RSSD	CIK	International)	Or Affiliates	tion	Entity	(Name of Entity/Person)	Other)	tage	En	tity(ies)/Person(s)	(Y/N)	*
	•	00000				Í	Saden S.A.	CHL	NIA	Clínica Dávila y Servicios Médicos S.A	Ownership	0.080	UnitedHealt	h Group Incorporated	1	1
		00000	74-2462470				Salem Surgery Center, LLC	OR	NI A	Surgicare of Salem, LLC	Ownership	67.000		h Group Incorporated		2
		00000	45-2219585				Salveo Specialty Pharmacy, Inc.	DE	NIA	OptumRx Administrative Services, LLC	Ownership	100.000		h Group Incorporated		1
		00000	77-0322251				San Diego Endoscopy Center		NI A.	Endoscopy Center Affiliates, Inc.	Influence	42.000		h Group Incorporated		5
			TT GOLLLOT				San Diego Sports and Minimally Invasive			Lindoscopy contor Arrivitation, mo.	THI TUONOU		on touriour	ii di dap iiidoi poi atou		1
		00000	26-0287192				Surgery Center, LLC	DE	NI A	SCA-San Diego, Inc.	Influence	31,608	UnitedHealt	h Group Incorporated		5
		00000	27-3787593				Sand Lake SurgiCenter, LLC	FL	NIA	SCA-Sand Lake, LLC	Ownership	52.450		h Group Incorporated		2
		00000	91-2127820				Santa Cruz Endoscopy Center, LLC	CA	NIA	SCA Pacific Holdings, Inc.	Ownership	50.000		h Group Incorporated		2
		00000	91-212/020				Santa Helena Assistência Médica S.A.	BRA	NIA	Elual Participações S.A.	Ownership	77.301	Unitedhealt	h Group Incorporatedh		2
		00000					Santa merena Assistencia Medica S.A.	DHA	NIA		Owner Strip	11.301	unitedneari	n Group incorporated		
		00000					0 4 11 1 4 1 40 1 11/11 0 4	201		Amil Assistência Médica Internacional S.A.		00.000				
		00000	+				Santa Helena Assistência Médica S.A.	BRA	NI A	A 11 A 1 40 1 11/11 1 1 1 1 1 1 1 1 1 1 1 1 1 1 1	Ownership	22.292	uniteamealt	h Group Incorporated		2
										Amil Assistência Médica Internacional S.A.	L		l ·			
		00000					Santos Administração e Participações S.A	BRA	NI A		Ownership	100.000		h Group Incorporated		
		00000	83-3057919				Sanvello Health Holdings, LLC	DE	NI A	UnitedHealth Group Ventures, LLC	Ownership	85.790		h Group Incorporated		
		00000	47-1920345				Sanvello Health Inc.	DE	NI A	Sanvello Health Holdings, LLC	Ownership	100.000		h Group Incorporated		
		00000	27-4028885				Savvysherpa Administrative Services, LLC	MN	NI A	Savvysherpa, LLC	Ownership	100.000	UnitedHealt	h Group Incorporated		
		00000					Savvysherpa Asia, Inc	PHL	NI A	Savvysherpa, LLC	Ownership	99.986	UnitedHealt	h Group Incorporated		2
		00000	41-1934238				Savvysherpa, LLC	DE	NI A	United HealthCare Services, Inc.	Ownership	100.000	UnitedHealt	h Group Incorporated		
		00000	62-1149229				SC Affiliates, LLC	DE	NI A	Surgical Care Affiliates, LLC	Ownership	100.000		h Group Incorporated		
		00000	47-5537316				SCA Athens, LLC	DE	NI A	SC Affiliates, LLC	Ownership	100,000		h Group Incorporated		
		00000	47-5014406				SCA Austin Holdings. LLC	DE	NIA	SC Affiliates, LLC	Ownership	100.000		h Group Incorporated		1
		00000	45-4230864				SCA BOSC Holdings, LLC	DE	NIA	National Surgery Centers, LLC	Ownership	25.000		h Group Incorporated		1
		00000	45-4230864				SCA BOSC Holdings, LLC	DE	NIA	SC Affiliates. LLC	Ownership	25.000		h Group Incorporated		
		00000	45-4230864				SCA BOSC Holdings, LLC	DE	NIA	SunSurgery, LLC	Ownership	25.000		h Group Incorporated		1
		00000	45-4230864				SCA BOSC Holdings, LLC	DE	NIA	Surgery Center Holding, LLC	Ownership	25.000		h Group Incorporatedh		
		00000	47-2110605				SCA California Surgical Holdings, LLC	DE	NIA	National Surgery Centers, LLC	Ownership.	100.000		h Group Incorporatedh		
			47-2110605													
		00000	47-39 16468				SCA Capital, LLC	DE	NI A NI A	Surgical Care Affiliates, LLC	Ownership	100.000		h Group Incorporated		
		00000					SCA Cedar Park Holdings, LLC	DE		SCA Austin Holdings, LLC		100.000		h Group Incorporated		
		00000	04-3170801				SCA Danbury Surgical Center, LLC	DE	NI A	SunSurgery, LLC	Ownership	67.000	UnitedHealt	h Group Incorporated		2
		00000	62-1535981				SCA Development, LLC	DE	NI A	SC Affiliates, LLC	Ownership	100.000		h Group Incorporated		
		00000	98-1372069				SCA eCode Solutions Private Limited	IND	NI A	eCode Solutions, LLC	Ownership	100.000		h Group Incorporated		
		00000	98-1372069				SCA eCode Solutions Private Limited	IND	NI A	eCode Solutions, LLC	Ownership	99.990		h Group Incorporated		
		00000	45-4230987				SCA EHSC Holdings, LLC	DE	NI A	National Surgery Centers, LLC	Ownership	25.000		h Group Incorporated		
		00000	45-4230987				SCA EHSC Holdings, LLC	DE	NI A	SC Affiliates, LLC	Ownership	25.000		h Group Incorporated		
		00000	45-4230987				SCA EHSC Holdings, LLC	DE	NI A	SunSurgery, LLC	Ownership	25.000		h Group Incorporated		
		00000	45-4230987				SCA EHSC Holdings, LLC	DE	NI A	Surgery Center Holding, LLC	Ownership	25.000		h Group Incorporated		
		00000	47-5512838				SCA EWASC Holdings, LLC	DE	NI A	National Surgery Centers, LLC	Ownership	25.000		h Group Incorporated		
		00000	47-5512838				SCA EWASC Holdings, LLC	DE	NI A	SC Affiliates, LLC	Ownership	25.000		h Group Incorporated		
		00000	47-5512838				SCA EWASC Holdings, LLC	DE	NI A	SunSurgery, LLC	Ownership.	25.000		h Group Incorporated		
		00000	47-5512838				SCA EWASC Holdings, LLC	DE	NI A	Surgery Center Holding, LLC	Ownership	25.000		h Group Incorporated		
		00000	47-5064834	1			SCA Hays Holdings, LLC	DE	NI A	SCA Austin Holdings, LLC	Ownership	100.000		h Group Incorporated		1
		00000					SCA Heartland Holdings, LLC	DE	NI A.	SC Affiliates. LLC	Ownership	100.000		h Group Incorporated		1
		00000	36-4869243				SCA HoldCo, Inc.	DE	NI A	Collaborative Care Holdings, LLC	Ownership	100.000		h Group Incorporated	-	T
		00000	27-1664837				SCA Holding Company, Inc.	DE	NIA	SCA Surgery Holdings, LLC	Ownership	100.000		h Group Incorporated		1
		00000	47-1256943				SCA Holdings, Inc.	CA	NIA	National Surgery Centers, LLC	Ownership	100.000		h Group Incorporatedh		1
		00000	45-4240475				SCA IEC Holdings, LLC	DE	NIA	National Surgery Centers, LLC	Ownership	25.000		h Group Incorporatedh		
		00000	45-4240475				SCA IEC Holdings, LLC	DE	NIA	SC Affiliates, LLC	Ownership	25.000		h Group Incorporatedh		1
		00000	45-4240475					DE			Ownership					1
							SCA IEC Holdings, LLC		NI A	SunSurgery, LLC		25.000		h Group Incorporated		-
		00000	45-4240475				SCA IEC Holdings, LLC	DE	NI A	Surgery Center Holding, LLC	Ownership	25.000		h Group Incorporated		-
		00000	45-2684108				SCA Indiana Holdings, LLC	DE	NI A	National Surgery Centers, LLC	Ownership	25.000		h Group Incorporated		
		00000	45-2684108				SCA Indiana Holdings, LLC	DE	NI A	SC Affiliates, LLC	Ownership	25.000		h Group Incorporated		
		00000	45-2684108				SCA Indiana Holdings, LLC	. DE	NI A	SunSurgery, LLC	Ownership	25.000		h Group Incorporated		
		00000	45-2684108				SCA Indiana Holdings, LLC	DE	NI A	Surgery Center Holding, LLC	Ownership			h Group Incorporated		
		00000	20-8116987	1	1	1	SCA Nashville ASC. LLC	TN	NI A	Nashville-SCA Surgery Centers, Inc	Ownership	99.000		h Group Incorporated		1

						~ DEI/\\\	- 01 11100117411			ING COMPANT	O I O I E IVI				
1	2	3	4	5	6	7	8	9	10	11	12	13	14	15	16
											Type	If			
											of Control	Control			
											(Ownership,	is		ls an	
						Name of Securities			Relation-		Board,	Owner-		SCA	
						Exchange		Domi-	ship		Management,	ship		Filing	
		NAIC				if Publicly Traded	Names of	ciliary	to		Attorney-in-Fact,	Provide		Re-	
Group		Company	ID	Federal		(U.S. or	Parent, Subsidiaries	Loca-	Reporting	Directly Controlled by	Influence,	Percen-	Ultimate Controlling	quired?	
Code	Group Name	Code	Number	RSSD	CIK	International)	Or Affiliates	tion	Entity	(Name of Entity/Person)	Other)	tage	Entity(ies)/Person(s)	(Y/N)	*
Code	Gloup Name	00000	20-8116987	NOOD	Oil		CA Nashville ASC, LLC	TNI	NIA	SC Affiliates, LLC	Ownership	1.000	UnitedHealth Group Incorporated	(1/11)	-
			62-1505276				CA of Clarksville. Inc.	IN	NIA	Surgical Health, LLC	Ownership	100.000	UnitedHealth Group Incorporated		
			27-1707364				CA Pacific Holdings, Inc.	CA	NIA	SC Affiliates, LLC	Ownership	100.000	UnitedHealth Group Incorporated		
			46-1686425				CA Pennsylvania Holdings, LLC	DE	NIA	Surgery Center Holding, LLC	Ownership.		UnitedHealth Group Incorporated		
			40 1000420				CA Premier Surgery Center of Louisville,			ourgery contentionaling, LEC	owner sirrp.		on tearestin aroup meorporates		
		00000	72-1386840				on trainer dargery denter or Edulavitie,	DE	NIA	SC Affiliates, LLC	Ownership	100.000	UnitedHealth Group Incorporated		
			81-5211225			S	CA Rockledge JV, LLC	DE	NIA	SCA-Merritt, LLC	Ownership		UnitedHealth Group Incorporated		2
			45-4252645				CA ROCS Holdings, LLC	DE	NI A	National Surgery Centers, LLC	Ownership		UnitedHealth Group Incorporated		
			45-4252645				CA ROCS Holdings, LLC	DE	NIA	SC Affiliates, LLC	Ownership		UnitedHealth Group Incorporated		1
			45-4252645]			CA ROCS Holdings, LLC	DE	NIA	SunSurgery, LLC	Ownership.		UnitedHealth Group Incorporated		1
			45-4252645				CA ROCS Holdings, LLC	DE	NIA	Surgery Center Holding, LLC	Ownership		UnitedHealth Group Incorporated		1
			47-4928368				CA Southwestern PA, LLC	DE	NI A	SC Affiliates, LLC	Ownership	100.000	UnitedHealth Group Incorporated		1
			47-3165040				CA Specialists of Florida, LLC	DE	NI A	SCA Surgery Holdings, LLC	Ownership		UnitedHealth Group Incorporated		I
			46-4898819				CA SSC Holdings, LLC	DE	NI A	National Surgery Centers, LLC	Ownership		UnitedHealth Group Incorporated		1
		00000	46-4898819			S	CA SSC Holdings, LLC	DE	NI A	SC Affiliates, LLC	Ownership		UnitedHealth Group Incorporated		1
		00000	46-4898819			S	CA SSC Holdings, LLC	DE	NIA	SunSurgery, LLC	Ownership		UnitedHealth Group Incorporated		
		00000	46-4898819			S	CA SSC Holdings, LLC	DE	NI A	Surgery Center Holding, LLC	Ownership	25.000	UnitedHealth Group Incorporated		
		00000	45-4266502			S	CA SSSC Holdings, LLC	DE	NI A	National Surgery Centers, LLC	Ownership	25.000	UnitedHealth Group Incorporated		
		00000	45-4266502			S	CA SSSC Holdings, LLC	DE	NI A	SC Affiliates, LLC	Ownership		UnitedHealth Group Incorporated		
			45-4266502				CA SSSC Holdings, LLC	DE	NIA	SunSurgery, LLC	Ownership	25.000	UnitedHealth Group Incorporated		
		00000	45-4266502				CA SSSC Holdings, LLC	DE	NI A	Surgery Center Holding, LLC	Ownership	25.000	UnitedHealth Group Incorporated		
		00000	47-5038680			S	CA Stonegate Holdings, LLC	DE	NI A	SCA Austin Holdings, LLC	Ownership	100.000	UnitedHealth Group Incorporated		
			63-1286887			S	CA Surgery Center of Cullman, LLC	DE	NI A	SC Affiliates, LLC	Ownership	100.000	UnitedHealth Group Incorporated		
		00000	26-2602268				CA Surgery Holdings, LLC	DE	NI A	Surgical Care Affiliates, LLC	Ownership	100.000	UnitedHealth Group Incorporated		
			46-4774546				CA Surgery Partners, LLC	DE	NI A	National Surgery Centers, LLC	Ownership		UnitedHealth Group Incorporated		
			75-2501088			S	CA Surgicare of Laguna Hills, LLC	DE	NI A	Surgery Center Holding, LLC	Ownership	100.000	UnitedHealth Group Incorporated		
			27-2096767			S	CA Teammate Support Network	AL	NI A	Surgical Care Affiliates, LLC	Ownership		UnitedHealth Group Incorporated		
			74-2555097			S	CA-Albuquerque Surgery Properties, Inc.	NM	NI A	SC Affiliates, LLC	Ownership	100.000	UnitedHealth Group Incorporated		
			47-1807383			S	CA-Alliance, LLC	DE	NI A	SCA Surgery Holdings, LLC	Ownership		UnitedHealth Group Incorporated		
			82-4763869				CA-Anne Arundel, LLC	DE	NI A	SC Affiliates, LLC	Ownership		UnitedHealth Group Incorporated		
		00000	82-3857984				CA-Bethesda, LLC	DE	NI A	SC Affiliates, LLC	Ownership		UnitedHealth Group Incorporated		
			62-1530120				CA-Blue Ridge, LLC	DE	NI A	SC Affiliates, LLC	Ownership		UnitedHealth Group Incorporated		
		00000					CA-Bonita Springs, LLC	DE	NI A	SC Affiliates, LLC	Ownership		UnitedHealth Group Incorporated		
			82-1980137	-			CA-Brandon, LLC	DE	NI A	SC Affiliates, LLC	Ownership		UnitedHealth Group Incorporated		2
			83-1094012				CA-Castle Rock, LLC	DE	NI A	SC Affiliates, LLC	Ownership	100.000	UnitedHealth Group Incorporated		·
			47-1535510	-			CA-Central Florida, LLC	FL	NI A	SC Affiliates, LLC	Ownership		UnitedHealth Group Incorporated		2
			58-1709758				CA-Charleston, LLC	DE	NI A	SCA Surgery Holdings, LLC	Ownership		UnitedHealth Group Incorporated		
		00000	82-4511713	-		. \$	CA-Chatham, LLC	DE	NI A	SC Affiliates, LLC	Ownership		UnitedHealth Group Incorporated		-
			83-1093626			S	CA-Cherry Creek, LLC	DE	NI A	SC Affiliates, LLC	Ownership		UnitedHealth Group Incorporated		
			81-3301058	-			CA-Chevy Chase, LLC	DE	NI A	SC Affiliates, LLC	Ownership		UnitedHealth Group Incorporated		-
			62-1516306				CA-Citrus, Inc.	TN	NI A	SC Affiliates, LLC	Ownership		UnitedHealth Group Incorporated		
			93-1047471	-			CA-Colorado Springs, LLC	DE	NI A	SC Affiliates, LLC	Ownership		UnitedHealth Group Incorporated		
			83-1585952				CA-Connecticut Partners, LLC	DE	NI A	SunSurgery, LLC	Ownership		UnitedHealth Group Incorporated		
			47-4028383	-			CA-Davenport, LLC	DE	NI A	SC Affiliates, LLC	Ownership		UnitedHealth Group Incorporated		- <u>-</u>
			82-1470227			. S	CA-Derry, LLC	DE	NI A	SC Affiliates, LLC	Ownership		UnitedHealth Group Incorporated		2 .
			81-3734814	-			CA-Doral, LLC	DE	NI A	SC Affiliates, LLC	Ownership		UnitedHealth Group Incorporated		
			83-1093886				CA-DRY CREEK, LLC	DE	NI A	SC Affiliates, LLC	Ownership		UnitedHealth Group Incorporated		
			83-1102015	-			CA-DTC Holdings, LLC	DE	NI A	SC Affiliates, LLC	Ownership		UnitedHealth Group Incorporated		-
			81-1594261				CA-Dublin, LLC	DE	NI A	SC Affiliates, LLC	Ownership	100.000	UnitedHealth Group Incorporated		
			81-3301305	-			CA-Encinitas, Inc.	DE	NI A	Surgical Health, LLC	Ownership	100.000	UnitedHealth Group Incorporated		
			62-1541235				CA-Eugene, Inc.	TN	NI A	SC Affiliates, LLC	Ownership		UnitedHealth Group Incorporated		
		00000	00 455 1000				CA-First Coast, LLC	DE	NI A	SC Affiliates, LLC	Ownership	100.000	UnitedHealth Group Incorporated		
			62-1551099				CA-Florence, LLC	DE	NI A	SC Affiliates, LLC	Ownership		UnitedHealth Group Incorporated		
		00000	93-1067967			. S	CA-Fort Collins, Inc	00	NI A	SC Affiliates, LLC	Ownership	100.000	UnitedHealth Group Incorporated		<u></u>

				PA	KI 1	A - DE I AI	L OF INSURAI	NCEI	10LL	ING COMPANY	SISIEW				
1	2	3	4	5	6	7	8	9	10	11	12	13	14	15	16
											Type	If			1
											of Control	Control			1
											(Ownership,	is		Is an	
						Name of Securities			Relation-		Board,	Owner-		SCA	
						Exchange		Domi-	ship		Management,	ship		Filing	
		NAIC				if Publicly Traded	Names of	ciliary	to		Attorney-in-Fact,	Provide		Re-	1
Group		Company	ID	Federal		(U.S. or	Parent, Subsidiaries	Loca-	Reporting	Directly Controlled by	Influence,	Percen-	Ultimate Controlling	quired?	,
Code	Group Name	Code	Number	RSSD	CIK	International)	Or Affiliates	tion	Entity	(Name of Entity/Person)	Other)	tage	Entity(ies)/Person(s)	(Y/N)	*
Code	Group Name	00000	62-1502719	NOOD	CIIX	international)	SCA-Fort Walton, Inc.	TN	NIA	SC Affiliates, LLC	Ownership	100.000	UnitedHealth Group Incorporated	(1/14)	+
		00000	47-3641516				SCA-Franklin, LLC	DE	NIA	SC Affiliates, LLC	Ownership	100.000	UnitedHealth Group Incorporated		
		00000	81-2727879				SCA-Frederick, LLC	DE	NIA	SC Affiliates, LLC	Ownership	100.000	UnitedHealth Group Incorporated		
		00000	82-3535257				SCA-Freeway Holdings, LLC	DE	NIA	SC Affiliates, LLC	Ownership	100.000	UnitedHealth Group Incorporated		
		00000					SCA-Ft. Myers, LLC	DE	NI A	SC Affiliates, LLC	Ownership	_100.000	UnitedHealth Group Incorporated		
		00000	62-1547690				SCA-Gainesville, LLC	DE	NI A	SC Affiliates, LLC	Ownership	100.000	UnitedHealth Group Incorporated		
		00000	81-1956407				SCA-Gladiolus, LLC	DE	NI A	SC Affiliates, LLC	Ownership	100.000	UnitedHealth Group Incorporated		
		00000	. 82-1438326				SCA-GRANTS PASS, LLC	DE	NI A	SC Affiliates, LLC	Ownership	100.000	UnitedHealth Group Incorporated		
		00000	81-2376695				SCA-Grove Place, LLC	DE	NI A	SC Affiliates, LLC	Ownership	100.000	UnitedHealth Group Incorporated		
		00000	. 47-3466283				SCA-Hagerstown, LLC	DE	NI A	SC Affiliates, LLC	Ownership	100.000	UnitedHealth Group Incorporated		
		00000	81-4605501				SCA-Hamden, LLC	DE	NIA	SC Affiliates, LLC	Ownership	100.000	UnitedHealth Group Incorporated		
		00000	47-5229514				SCA-Hilton Head, LLC	DE	NI A	SC Affiliates, LLC	Ownership	100.000	UnitedHealth Group Incorporated		
		00000	62-1506650 81-3445356				SCA-Honolulu, LLC	DE DE	NIA	SC Affiliates, LLCSCA Pacific Holdings, Inc.	0wnership	100.000	UnitedHealth Group Incorporated		
		00000	81-4905342				SCA-Houston Executive, LLC	DE	NIA	SCA HoldCo, Inc.	Ownership	100.000	UnitedHealth Group Incorporated UnitedHealth Group Incorporated		
		00000	81-1666861				SCA-III inois, LLC	DE	NIA	SCA Surgery Holdings, LLC	Ownership	100.000	UnitedHealth Group Incorporated		
		00000	47-3930052				SCA-IT Holdings, LLC	DE	NIA	SC Affiliates, LLC	Ownership	100.000	UnitedHealth Group Incorporated		
		00000	83-1102109				SCA-Kissing Camels Holdings, LLC	DE	NIA	SC Affiliates, LLC	Ownership.	100.000	UnitedHealth Group Incorporated		
		00000	81-4292506				SCA-Main Street, LLC	DE	NIA	SC Affiliates, LLC	Ownership.	100.000	UnitedHealth Group Incorporated	-	
		00000					SCA-Marina del Rey, LLC	CA	NI A	SC Affiliates, LLC	Ownership	100.000	UnitedHealth Group Incorporated		
		00000	81-1367813				SCA-MC VBP, Inc.	DE	NI A	SC Affiliates, LLC	Ownership	100.000	UnitedHealth Group Incorporated		
		00000	62-1184188				SCA-Mecklenburg Development Corp	NC	NI A	SC Affiliates, LLC	Ownership	100.000	UnitedHealth Group Incorporated		
			. 81-4616104				SCA-Memorial City, LLC	DE	NI A	SC Affiliates, LLC	Ownership	100.000	UnitedHealth Group Incorporated		!
		00000	81-1771410				SCA-Merritt, LLC	DE	NIA	SC Affiliates, LLC	Ownership	100.000	_UnitedHealth Group Incorporated		
		00000	82–2455773				SCA-Midlands, LLC	DE	NI A	SC Affiliates, LLC	Ownership	100.000	UnitedHealth Group Incorporated		
			81-2976543				SCA-Midway Management, LLC	<u> </u> <u> </u> L	NI A	SC Affiliates, LLC	Ownership	100.000	UnitedHealth Group Incorporated		
		00000	. 83-1093787				SCA-Mile High Holdings, LLCSCA-Mobile, LLC	DE	NI A	SC Affiliates, LLC	Ownership	100.000	UnitedHealth Group Incorporated		
		00000	80-0070617 81-1320467				SCA-Mokena Properties, LLC	DE DE	NIA NIA	SC Affiliates, LLCSCA-Mokena, LLC	Ownership	100.000	UnitedHealth Group Incorporated		
		00000	81-1065674				SCA-Mokena, LLC	DE	NIA	SC Affiliates, LLC	Ownership	100.000	UnitedHealth Group Incorporated UnitedHealth Group Incorporated		
		00000	01-1003074				SCA-Morris County, LLC	DE	NIA	SC Affiliates, LLC	Ownership	100.000	UnitedHealth Group Incorporated		
		00000	62-1506655				SCA-Mt. Pleasant, LLC		NIA	SC Affiliates, LLC	Ownership	100.000	UnitedHealth Group Incorporated		
		00000	81-2850365				SCA-Naperville, LLC	DE	NI A	SC Affiliates, LLC	Ownership.	100.000	UnitedHealth Group Incorporated		
		00000	82-3002171				SCA-Naples, LLC	DE	NIA	SC Affiliates, LLC	Ownership	_100.000	UnitedHealth Group Incorporated		
		00000	81-1347328				SCA-ND VBP, Inc.	DE	NI A	SC Affiliates, LLC	Ownership	100.000	UnitedHealth Group Incorporated		
		00000	47-4418919				SCA-New Jersey, LLC	DE	NIA	SC Affiliates, LLC	Ownership	100.000	UnitedHealth Group Incorporated	.	
		00000	. 47-1760663				SCA-Newport Beach, LLC	CA	NI A	SC Affiliates, LLC	Ownership	100.000	UnitedHealth Group Incorporated		
		00000		.			Scanner Centromed S.A.	L.CHL	NI A	Administradora Médica Centromed S.A	Ownership	84.500	UnitedHealth Group Incorporated	-	2
		00000	. 62-1589343				SCA-Northeast Georgia Health, LLC	TN	NIA	SCA-Gainesville, LLC	Ownership	50.100	UnitedHealth Group Incorporated	-	2
		00000	81-3445510	-		-	SCA-Palm Beach MSO Holdings, LLC	DE	NI A	SunSurgery, LLC	Ownership	100.000	UnitedHealth Group Incorporated	-	
		00000	82-3050836 62-1538850				SCA-Palm Beach, LLCSCA-Paoli, LLC	DE	NIA NIA	SC Affiliates, LLCSC Affiliates, LLC	Ownership	100.000	UnitedHealth Group Incorporated	-	
		00000	47-2785908				SCA-Phoenix, LLC	DE	NIA	SC Affiliates, LLC	Ownership	100.000	UnitedHealth Group Incorporated UnitedHealth Group Incorporated		
		00000	47-1620189				SCA-Pricerrix, LLC	DE	NIA	SC Affiliates, LLC	Ownership	100.000	UnitedHealth Group Incorporated	-	
		00000	81-4139195				SCA-POCONO, LLC	DE	NIA	SC Affiliates, LLC	Ownership	100.000	UnitedHealth Group Incorporated		1
		00000					SCA-Practice Partners Holdings, LLC	DE	NIA	SC Affiliates, LLC	Ownership	100.000	UnitedHealth Group Incorporated		
		00000	81-4304317				SCA-River Valley, LLC	DE	NI A	SC Affiliates, LLC	Ownership	100.000	UnitedHealth Group Incorporated		
		00000	47-1647512				SCA-Rockville, LLC	DE	NIA	SC Affiliates, LLC	Ownership	100.000	UnitedHealth Group Incorporated		
		00000	81-2963561				SCA-San Diego, Inc.	DE	NIA	Surgical Health, LLC	Ownership	100.000	UnitedHealth Group Incorporated		
		00000	. 94-3138088				SCA-San Luis Obispo, LLC	DE	NI A	SC Affiliates, LLC	Ownership	100.000	UnitedHealth Group Incorporated		
		00000	47-1685878				SCA-Sand Lake, LLC	FL	NIA	SC Affiliates, LLC	Ownership	100.000	_UnitedHealth Group Incorporated		
		00000	. 88-0185362				SCA-Santa Rosa, Inc.	NV	NI A	SC Affiliates, LLC	Ownership	100.000	UnitedHealth Group Incorporated		
		00000	. 62-1179532				SCA-Shelby Development Corp.	TN	NI A	SC Affiliates, LLC	Ownership	100.000	UnitedHealth Group Incorporated	-	
		00000	. 81-3300613				SCA-Somerset, LLC	DE	NI A	SCA Surgery Holdings, LLC	Ownership	100.000	_UnitedHealth Group Incorporated		

				PA		A - DE I AI	L OF INSURANCE		JOLL	ING COMPANT	SISIEIVI				
1	2	3	4	5	6	7	8	9	10	11	12	13	14	15	16
1	_	_			-		_	_			Type	If			
											of Control	Control			
											(Ownership,	is		ls an	
						Name of Securities			Relation-		Board,	Owner-		SCA	
						Exchange		Domi-	ship		Management,	ship		Filina	
		NAIC					Names of	-	- 1						
		NAIC	ID.	F. 4		if Publicly Traded	Names of	ciliary	to	Discoult Constanting Lie	Attorney-in-Fact,	Provide	LHC t O t H'	Re-	
Group	0 11	Company	ID.	Federal	0114	(U.S. or	Parent, Subsidiaries	Loca-	Reporting	Directly Controlled by	Influence,	Percen-	Ultimate Controlling	quired?	
Code	Group Name	Code	Number	RSSD	CIK	International)	Or Affiliates	tion	Entity	(Name of Entity/Person)	Other)	tage	Entity(ies)/Person(s)	(Y/N)	*
		00000	22-3117714				SCA-South Jersey, LLC	DE	NI A	SC Affiliates, LLC	Ownership	100.000	UnitedHealth Group Incorporated		
		00000	47-2676325				SCA-Sparta, LLC	DE	NI A	SC Affiliates, LLC	Ownership	100.000	UnitedHealth Group Incorporated		
		00000	82-4499088				SCA-Spartanburg Holdings, LLC	DE	NI A	SC Affiliates, LLC	Ownership	100.000	UnitedHealth Group Incorporated		
		00000	47-4106989				SCA-St. Louis, LLC	DE DE	NIA NIA	Surgical Health, LLC	Ownership	100.000	UnitedHealth Group Incorporated		
		00000	82-3270591 81-4371453				SCA-St. Lucie, LLCSCA-SurgiCare, LLC	DE	NIA	SC Affiliates, LLCSC Affiliates, LLC	Ownership	100.000	UnitedHealth Group Incorporated		
		00000	81-437 1453				SCA-Swiftpath, LLC	DE	NIA	SC Affiliates, LLC	Ownership	100.000	UnitedHealth Group Incorporated UnitedHealth Group Incorporated		
		00000	82-1987225				SCA-VERTA, LLC	DE	NIA	SC Affiliates, LLC	Ownership	100.000	UnitedHealth Group Incorporated		
		00000	82-1987225				SCA-Wake Forest, LLC	DE	NIA	SC Affiliates, LLC	Ownership	100.000	UnitedHealth Group Incorporated		
		00000	82-1449412				SCA-Wastern Connecticut, LLC	DE	NIA	SC Affiliates, LLC	Ownership	100.000	UnitedHealth Group Incorporated		
		00000	82-3689825				SCA-Western connecticut, LLC	DE	NIA	SC Affiliates, LLC	Ownership	100.000	UnitedHealth Group Incorporated		
		00000					SCA-Westover Hills, LLC	DE	NIA	SC Affiliates, LLC	Ownership	100.000	UnitedHealth Group Incorporated		
		00000	47-2890788				SCA-Wilson, LLC	DE	NIA	SCA Surgery Holdings, LLC	Ownership	100.000	UnitedHealth Group Incorporated		
		00000	81-1159878				SCA-Winchester LLC	DE	NI A	SC Affiliates. LLC	Ownership.	100.000	UnitedHealth Group Incorporated		
		00000	62-1525777				SCA-Winter Park, Inc.	TN	NI A	SC Affiliates, LLC	Ownership	100.000	UnitedHealth Group Incorporated		
		00000	82-3528300				SCA-Woodlands Holdings, LLC	DE	NIA	SC Affiliates, LLC	Ownership.	100.000	UnitedHealth Group Incorporated		
		00000	27-2635371				SCP Specialty Infusion, LLC	DE	NIA	BriovaRx Infusion Services, Inc.	Ownership	100.000	UnitedHealth Group Incorporated		
		00000	45-3629080				Script Relief LLC	DE	NI A.	OptumRx PBM of Illinois. Inc.	Ownership	58.000	UnitedHealth Group Incorporated		
		00000	45-3629080				Script Relief LLC	DE	NI A	OptumRx Health Solutions, LLC	Ownership	42.000	UnitedHealth Group Incorporated		
		00000	98-1097822				ScriptSwitch Limited	GBR	NI A	Optum UK Solutions Group Limited	Ownership	100.000	UnitedHealth Group Incorporated		
										Amil Assistência Médica Internacional S.A.	1				
		00000	98-1202716				Seisa Serviços Integrados de Saúde Ltda	BRA	NI A		Ownership	99.990	UnitedHealth Group Incorporated		2
							, ,			Cemed Care — Empresa de Atendimento Clínic					
		00000	98-1202716				Seisa Serviços Integrados de Saúde Ltda	BRA	NI A	Geral Ltda.	Ownership	0.000	UnitedHealth Group Incorporated		2
		00000	42-1709357				Senate Street Surgery Center, LLC	IN	NI A	SCA SSSC Holdings, LLC	Ownership	50.720	UnitedHealth Group Incorporated		2
		00000	27-1533951				Serquinox Holdings LLC	DE	NI A	BriovaRx Infusion Services, Inc.	Ownership	100.000	UnitedHealth Group Incorporated		
							Servicios de Entrenamiento en Competencias								
		00000					Clínicas Ltda.	CHL	NI A	Clínica Santa María S.A.	Ownership	99.900	UnitedHealth Group Incorporated		
							Servicios de Entrenamiento en Competencias								
		00000					Clínicas Ltda.	<u></u> CHL	NI A	Sociedad de Inversiones Santa María S.A	Ownership	0.100	UnitedHealth Group Incorporated		
		00000					Servicios Integrados de Salud Ltda.	CHL	NI A	Clínica Dávila y Servicios Médicos S.A	Ownership	99.900	UnitedHealth Group Incorporated		
		00000					Servicios Integrados de Salud Ltda	CHL	NI A	Clínica Santa María S.A.	Ownership	0.100	UnitedHealth Group Incorporated		
		00000					Servicios Médicos Amed Quilpué S.A	CHL	NI A	Centromed Quilpué S.A.	Ownership	99.900	UnitedHealth Group Incorporated		
		00000					Servicios Médicos Amed Quilpué S.A.	CHL	NIA	Laboratorios Médicos Amed Quilpué S.A.	Ownership	0.100	UnitedHealth Group Incorporated		
		00000					Servicios Médicos Bío Bío Limitada	CHL	NIA	Clínica Bío Bío S.A.	Ownership	99.000	UnitedHealth Group Incorporated		
		00000					Servicios Médicos Bío Bío Limitada	CHL	NIA	Saden S.A	Ownership	1.000	UnitedHealth Group Incorporated		
		00000					Servicios Médicos Ciudad del Mar Ltda.	CHL	NIA	Saden S.A.	Ownership	99.000	UnitedHealth Group Incorporated		
		00000					Servicios Médicos Ciudad del Mar Ltda Servicios Médicos Santa María Limitada	CHL	NIA	Sociedad de Inversiones Santa María S.A	Ownership	99.176	UnitedHealth Group Incorporated		
		00000					Servicios Medicos Santa María Limitada		NIA	Clínica Santa María S.A.	Ownership	0.824	UnitedHealth Group Incorporated UnitedHealth Group Incorporated		
		0000					Servicios Médicos Vespucio Ltda.	CHL	NIA	Clínica Vespucio S.A.	Ownership	99.000	UnitedHealth Group Incorporated		
		00000					Servicios Médicos Vespucio Ltda.		NIA	Saden S.A.	Ownership	1.000	UnitedHealth Group Incorporated		
		0000	45-4233576				SharedClarity LLC	DE	NIA	United HealthCare Services, Inc.	Ownership	100.000	UnitedHealth Group Incorporated		
		00000	58-1978974				SHC Atlanta, LLC	DE	NIA	Surgical Health, LLC	Ownership	100.000	UnitedHealth Group Incorporated		
		00000	58-2013443				SHC Austin, Inc.	GA	NIA	Surgical Health, LLC	Ownership.	100.000	UnitedHealth Group Incorporated		
		00000	58-2062812				SHC Hawthorn, Inc.	GA	NIA	Surgical Health, LLC	Ownership	100.000	UnitedHealth Group Incorporated		
		00000	58-2101924				SHC Melbourne, Inc.	GA	NIA	Surgical Health, LLC	Ownership.	100.000	UnitedHealth Group Incorporated		
		00000	62-1223273				Shelby Surgery Properties, Inc.	TN	NIA	SC Affiliates. LLC	Ownership.	100.000	UnitedHealth Group Incorporated		
							Sierra Health and Life Insurance Company.						The state of the s		
0707	UnitedHealth Group Incorporated	71420	94-0734860	l			Inc.	NV	IA	Sierra Health Services, Inc.	Ownership	100.000	UnitedHealth Group Incorporated		
		00000	88-0200415				Sierra Health Services, Inc.	NV	NI A	UnitedHealthcare, Inc.	Ownership	100.000	UnitedHealth Group Incorporated		
		00000	88-0254322				Sierra Health-Care Options, Inc.	NV	NIA	Sierra Health Services, Inc.	Ownership	100.000	UnitedHealth Group Incorporated		ļ
		00000	88-0385705				Sierra Home Medical Products, Inc.	NV	NIA	Sierra Health Services, Inc.	Ownership	100.000	UnitedHealth Group Incorporated		<u> </u>
		00000	88-0264562				Sierra Nevada Administrators, Inc.	NV	NIA	Sierra Health Services, Inc.	Ownership	100.000	UnitedHealth Group Incorporated		

				ΓA		A - DE I AI	IL OF INSURANC	, ⊏ [JOLL	DING COMPANT	SISIEIVI				
1	2	3	4	5	6	7	8	9	10	11	12	13	14	15	16
											Type	If			
											of Control	Control			
											(Ownership,	is		ls an	
						Name of Securities			Relation-		Board,	Owner-		SCA	
						Exchange		Domi-	ship		Management,	ship		Filing	
		NAIC				if Publicly Traded	Names of	ciliary	to		Attorney-in-Fact,	Provide		Re-	
Group		Company	ID	Federal		(U.S. or	Parent, Subsidiaries	Loca-	Reporting	Directly Controlled by	Influence,	Percen-	Ultimate Controlling	auired?	,
Code	Group Name	Code	Number	RSSD	CIK	International)	Or Affiliates	tion	Entity	(Name of Entity/Person)	Other)	tage	Entity(ies)/Person(s)	(Y/N)	*
Code	Gloup Name	Code	Number	ROOD	Oil	international)	Sistema de Administración Hospitalaria S.A.C.	tion	Littly	(Name of Entity/1 erson)	Other)	lage	Littly(les)/i erson(s)	(1/14)	+
		00000					orotoma do Mammotraorom noopitarama c.m.o.	PER	NIA	Pacífico S.A. Entidad Prestadora de Salud .	Ownership	99.870	UnitedHealth Group Incorporated		1
		00000					Sobam — Centro Médico Hospitalar S.A.	BRA	IA	Santa Helena Assistência Médica S.A.	Ownership	100.000	UnitedHealth Group Incorporated		
		00000	98-1453235				Sociedad de Inversiones Santa María S.A	CHL	NI A	Clínica Santa María S.A.	Ownership	99.743	UnitedHealth Group Incorporated		
		00000	98-1453235				Sociedad de Inversiones Santa María S.A	CHL	NIA	Clínica Dávila y Servicios Médicos S.A	Ownership	0.257	UnitedHealth Group Incorporated		
							Sociedad Editorial para la Ciencia Limitada.								
		00000	98–1462570					COL	NIA	Banmédica S.A.	Ownership	76.290	_UnitedHealth Group Incorporated		2
		00000	20-8433398				Somerset Outpatient Surgery, L.L.C.	NJ	NI A	SCA-Somerset, LLC	Ownership	58.950	.UnitedHealth Group Incorporated		2
		00000	88-0201420				Southwest Medical Associates, Inc.	NV	NIA	Sierra Health Services, Inc.	Ownership	100.000	UnitedHealth Group Incorporated		
		00000	38-2609888				Southwest Michigan Health Network Inc.	MI	NI A	UnitedHealthcare, Inc.	Ownership	100.000	UnitedHealth Group Incorporated		
		00000	36-4369359	-			Southwest Surgery Center, LLC	IL	NI A	SCA-Mokena, LLC	Ownership	54.300	UnitedHealth Group Incorporated	-	2
		00000	75–2516426 57–0953005	-			Space Coast Surgical Center, Ltd.	FL SC	NI A NI A	SCA Rockledge JV, LLCSCA-Spartanburg Holdings, LLC	Ownership	52.190	.UnitedHealth Group Incorporated .UnitedHealth Group Incorporated		25
		00000	55-0790742				Spartanburg Surgery Center, LLC	SU FL	NIA	SCA-Spartanburg Holdings, LLCSCA Specialists of Florida, LLC	Ownership	10.700	UnitedHealth Group Incorporated _UnitedHealth Group Incorporated	-	J 5
		00000	25-1868213				Specialists in Urology Surgery Center, LLC Specialized Pharmaceuticals, Inc	PA	NI A	QoL Acquisition Holdings Corp.	Ownership	100.000	UnitedHealth Group Incorporated		
		00000	41-1921983				Specialty Benefits, LLC	DE	NI A	United HealthCare Services, Inc.	Ownership	100.000	UnitedHealth Group Incorporated		
		00000	20-3412545				Specialty Surgical Center, LLC	NJ	NI A	SCA-Sparta, LLC	Ownership	51.000	UnitedHealth Group Incorporated		2
		00000	71-0886811				Spectera of New York, IPA, Inc.	NY	NIA	Spectera. Inc.	Ownership.	100.000	UnitedHealth Group Incorporated		
		00000	52-1260282				Spectera, Inc.	MD	NIA	Specialty Benefits, LLC	Ownership	100.000	UnitedHealth Group Incorporated		
		00000	81-1387232				SPINETRACK 20/20, Inc.	CA	NIA	SCA-ND VBP. Inc.	Ownership	100.000	UnitedHealth Group Incorporated		1
		00000					Sports and Spinal Physical Therapy, Inc.	DC	NIA	Orthology, Inc.	Ownership	100.000	UnitedHealth Group Incorporated		1
		00000	46-5587702				Spotlite, Inc.	DE	NIA	Rally Health, Inc.	Ownership	100.000	UnitedHealth Group Incorporated		1
		00000	62-1770924				SRPS, LLC	DE	NI A	Progressive Enterprises Holdings, Inc.	Ownership	100.000	UnitedHealth Group Incorporated		
		00000	45-4148167				SSSC Holdings, LLC	IN	NI A	SCA SSSC Holdings, LLC	Influence	49.000	UnitedHealth Group Incorporated		5
							St. Cloud Outpatient Surgery, Ltd., a			• .					
		00000	75-2201400				Minnesota Limited Partnership	MN	NIA	St. Cloud Surgical Center, LLC	Influence	23.383	_UnitedHealth Group Incorporated		5
		00000	41-1348916				St. Cloud Surgical Center, LLC	DE	NI A	Surgery Center Holding, LLC	Ownership	100.000	UnitedHealth Group Incorporated		
		00000	20-1211544				Stonegate Surgery Center, L.P.	TX	NIA	SCA Stonegate Holdings, LLC	Ownership	58.670	_UnitedHealth Group Incorporated		2
		00000	27-2944223				Streamlines Health, LLC	MN	NI A	Savvysherpa, LLC	Ownership	100.000	UnitedHealth Group Incorporated		
		00000	06-1082848				SunSurgery, LLC	DE	NIA	Surgical Care Affiliates, LLC	Ownership	100.000	UnitedHealth Group Incorporated		
		00000	82-5207693	-			Surgery Center at Kissing Camels, LLC	CO	NI A	SCA-Kissing Camels Holdings, LLC	Ownership	55.000	UnitedHealth Group Incorporated		2
		00000	62-1739361	-			Surgery Center Holding, LLC	DE	NI A	Surgical Care Affiliates, LLC	Ownership	100.000	UnitedHealth Group Incorporated		
		00000	45-0581955				Surgery Center of Athens, LLC	GA	NI A	Athens ASC Holdings, LLC	Ownership	100.000	UnitedHealth Group Incorporated		
		00000	62-1509341				Surgery Center of Boca Raton, Inc Surgery Center of Clarksville, L.P	FL	NI A	Surgical Health, LLC	Ownership	100.000 99.900	UnitedHealth Group Incorporated		2
		00000	63-1214140					DE	NIA	SC Affiliates, LLC	Ownership	100.000	UnitedHealth Group Incorporated		2
		00000	42-1166764				Surgery Center of Colorado Springs, LLC Surgery Center of Des Moines, LLC	DE	NIA	Surgery Center Holding, LLC	Ownership	100.000	UnitedHealth Group Incorporated UnitedHealth Group Incorporated	-	1
		00000	72-1349752				Surgery Center of Des Morries, LLC	DE	NI A	SC Affiliates, LLC	Ownership	100.000	UnitedHealth Group Incorporated	-	-
		00000	63-1212213				Surgery Center of Ellicott City, Inc.	DE	NIA	SC Affiliates, LLC	Ownership.	100.000	UnitedHealth Group Incorporated	-	
		Ω0000	20-1733152				Surgery Center of Fairfield County, LLC	DE	NIA	SunSurgery, LLC	Influence	43.204	UnitedHealth Group Incorporated		5
		00000	62-1179539				Surgery Center of Lexington, LLC	DE	NIA	SC Affiliates. LLC	Ownership	100.000	UnitedHealth Group Incorporated		
		00000	62-1179537				Surgery Center of Louisville, LLC	DE	NIA	SC Affiliates, LLC	Ownership	100.000	UnitedHealth Group Incorporated		
		00000	63-1231944				Surgery Center of Maui, LLC	DE	NIA	SC Affiliates, LLC	Ownership	100.000	UnitedHealth Group Incorporated		
		00000	63-1194204				Surgery Center of Muskogee, LLC	DE	NIA	SC Affiliates, LLC	Ownership	100.000	UnitedHealth Group Incorporated		1
		00000	11-3701564				Surgery Center of Rockville, L.L.C.	MD	NI A	SCA-Rockville, LLC	Ownership	59.000	UnitedHealth Group Incorporated		2
		00000	63-1212214				Surgery Center of Southern Pines, LLC	DE	NI A	Surgery Center Holding, LLC	Ownership	100.000	UnitedHealth Group Incorporated		
		00000	63-1178497				Surgery Center of Spokane, LLC	DE	NIA	SC Affiliates, LLC	Ownership	100.000	UnitedHealth Group Incorporated		
		00000	63-1184216				Surgery Center of Summerlin, LLC	DE	NI A	SC Affiliates, LLC	Ownership	100.000	UnitedHealth Group Incorporated		
		00000	82-3448050				Surgery Center of The Woodlands, LLC	TX	NIA	SCA-Woodlands Holdings, LLC	Ownership	55.510	.UnitedHealth Group Incorporated		2
		00000	62-1491963				Surgery Center of Vero Beach, Inc	TN	NI A	Surgical Health, LLC	Ownership	100.000	UnitedHealth Group Incorporated		
							Surgery Center of Wilmington Properties, LLC								
		00000						NC	NI A	Surgery Center of Wilmington, LLC	Ownership	100.000	UnitedHealth Group Incorporated		
		00000	+				Surgery Center of Wilmington, LLC	NC	NIA	SCA-Wilmington, LLC	Ownership	100.000	UnitedHealth Group Incorporated		
		00000	26-1767806		l	l	Surgery Center of Wilson, LLC	NC	NI A	SCA-Wilson, LLC	Ownership	76.450	UnitedHealth Group Incorporated		2

						4 - DE I AI	L OF INSURANC		IOLL	TING COMPAINT	SISILIVI				
1	2	3	4	5	6	7	8	9	10	11	12	13	14	15	16
											Type	If			
											of Control	Control			
											(Ownership,	is		ls an	
						Name of Securities			Dolotion		Board,	-		SCA	
								D	Relation-			Owner-			
						Exchange		Domi-	ship		Management,	ship		Filing	
		NAIC				if Publicly Traded	Names of	ciliary	to		Attorney-in-Fact,	Provide		Re-	
Group		Company	ID	Federal		(U.S. or	Parent, Subsidiaries	Loca-	Reporting	Directly Controlled by	Influence,	Percen-	Ultimate Controlling	quired?	
Code	Group Name	Code	Number	RSSD	CIK	International)	Or Affiliates	tion	Entity	(Name of Entity/Person)	Other)	tage	Entity(ies)/Person(s)	(Y/N)	*
							Surgery Centers of Des Moines, Ltd., an Iowa								
		00000	36-3562598				Limited Partnership	IA	NI A	Surgery Center Holding, LLC	Ownership	67.950	UnitedHealth Group Incorporated		2
		00000	68-0282268				Surgery Centers-West Holdings, LLC	DE	NI A	Surgical Care Affiliates, LLC	Ownership	100.000	UnitedHealth Group Incorporated		
							Surgical Care Affiliates Political Action								
		00000	33-1187498				Committee	AL	NI A	Surgical Care Affiliates, LLC	Ownership	100.000	UnitedHealth Group Incorporated		
		00000	20-8922307				Surgical Care Affiliates, LLC	DE	NI A	SCAI Holdings, LLC	Ownership	100.000	UnitedHealth Group Incorporated		
		00000	46-2971080				Surgical Care Partners of Melbourne, LLC	DE	NI A	SHC Melbourne, Inc.	Ownership	74.740	UnitedHealth Group Incorporated		2
		00000	75-1925497				Surgical Caregivers of Fort Worth, LLC	TX	NI A	THR-SCA Holdings, LLC	Influence	56.423	UnitedHealth Group Incorporated		5
ļ		00000	63-1242229				Surgical Center at Premier, LLC	TN	NI A	Audubon Ambulatory Surgery Center, LLC	Influence	100.000	UnitedHealth Group Incorporated		5
		00000	63-1251243				Surgical Center of Greensboro, LLC	NC	NI A	NSC Greensboro, LLC	Influence.	35.720	UnitedHealth Group Incorporated		5
					1		Surgical Center of South Jersey, Limited		1						
		00000	22-2709324				Partnership	NJ	NI A	SCA-South Jersey, LLC	Ownership	61.853	UnitedHealth Group Incorporated		2
		00000	63-1138507				Surgical Center of Tuscaloosa Holdings, LLC	AL	NI A	Surgical Care Affiliates, LLC	Ownership	_100.000	UnitedHealth Group Incorporated		
		00000					Surgical Eye Experts, LLC	MA	NI A	Physician(s) owned	Influence.	0.000	UnitedHealth Group Incorporated		4
		00000	58-1997354				Surgical Health of Orlando, LLC	FL	NI A	Surgical Health, LLC	Ownership	_100.000	UnitedHealth Group Incorporated		
		00000	58-1941168				Surgical Health, LLC	DE	NI A	Surgical Care Affiliates, LLC	Ownership	_100.000	UnitedHealth Group Incorporated		
		00000	27-0168681				Surgical Hospital Holdings of Oklahoma, LLC .	DE	NIA	SCA Surgery Holdings, LLC	Ownership	_100.000	UnitedHealth Group Incorporated		
		00000	75-2157730				Surgicare of Belleville, LLC	DE	NI A.	Surgery Center Holding, LLC	Ownership.	100.000	UnitedHealth Group Incorporated		1
		00000	64-0629000				Surgicare of Jackson, LLC	DE	NI A	Surgery Center Holding, LLC	Ownership	_100.000	UnitedHealth Group Incorporated		
							Surgicare of Jackson, Ltd., a Mississippi			Sargery content notating, 220	отпот от гр		on tour our or our moor por a tou		
		00000	75-2162993				Limited Partnership	MS	NIA	Surgicare of Jackson, LLC	Influence	40.000	UnitedHealth Group Incorporated		5
		00000	75-2287141				Surgicare of Joliet, Inc.	IL.	NIA	Surgery Center Holding, LLC	Ownership	100.000	UnitedHealth Group Incorporated		1
		00000	75-2501191				Surgicare of La Veta. Inc.	CA	NIA	Surgery Centers-West Holdings, LLC	Ownership	100.000	UnitedHealth Group Incorporated		1
		00000	75-2507129				Surgicare of La Veta, Ltd.	CA	NI A	Monarch HealthCare, A Medical Group, Inc.	Influence	0.000	UnitedHealth Group Incorporated		4
		00000	41-1437636				Surgicare of Minneapolis, LLC	DE	NI A	Surgery Center Holding, LLC	Ownership	100.000	UnitedHealth Group Incorporated		1
			11 1101000				Surgicare of Minneapolis, Ltd., a Minnesota			ourgery content notating, EEC	omior on p		on toursal aloup moorpolated		
		00000	41-1624905				Limited Partnership	MN	NI A	Surgicare of Minneapolis, LLC	Influence	20.000	UnitedHealth Group Incorporated		5
		00000	75-2459713				Surgicare of Mobile, LLC	DE	NIA	Surgery Center Holding, LLC	Ownership	100.000	UnitedHealth Group Incorporated		
		00000	75-2459715				Surgicare of Mobile, Ltd.	AL	NI A.	Surgicare of Mobile, LLC	Influence	20.000	UnitedHealth Group Incorporated		5
		00000	75-2448926				Surgicare of Oceanside, Inc.	CA	NIA	Surgery Center Holding, LLC	Ownership	100.000	UnitedHealth Group Incorporated		
		00000	75–2184730				Surgicare of Owensboro, LLC	DE	NI A.	Surgery Center Holding, LLC	Ownership.	100.000	UnitedHealth Group Incorporated		1
		00000	75-2200171				Surgicare of Salem, LLC	DE	NIA	Surgery Center Holding, LLC	Ownership	100.000	UnitedHealth Group Incorporated		
		00000	35-1975122				Surgicare, LLC	IN	NI A.	SCA-SurgiCare, LLC	Ownership.	53.680	UnitedHealth Group Incorporated		2
							SurgiCenter of San Antonio at Westover Hills,								
		00000	82-3717201		I		LLC	TX	NIA	SCA-Westover Hills, LLC	Influence	45.360	UnitedHealth Group Incorporated	1	5
		00000	95-3329855				Surgicenters of Southern California, Inc.	CA	NIA	Surgery Center Holding, LLC	Ownership	100.000	UnitedHealth Group Incorporated		
		00000	46-1536748				Symphonix Health Holdings, LLC	DE	NIA	United HealthCare Services, Inc.	Ownership.	100.000	UnitedHealth Group Incorporated		1
0707	UnitedHealth Group Incorporated	84549	38-2044243				Symphonix Health Insurance, Inc.	IL	IA	Symphonix Health Holdings, LLC	Ownership	100.000	UnitedHealth Group Incorporated		
101	otownoutti droup intotrporated	00000	47-4751035				TeamMD Holdings. Inc.	DE	NIA	AmeriChoice Corporation	Ownership.	100.000	UnitedHealth Group Incorporated		1
		00000	47-4850893				TeamMD Iova, Inc.	DE	NIA	TeamMD Holdings, Inc.	Ownership	100.000	UnitedHealth Group Incorporated		
		00000	35-2584893				TeamMD Physicians of Texas, Inc.	TX	NIA	TeamMD Holdings, Inc.	Ownership.	100.000	UnitedHealth Group Incorporated		1
		00000	30-0445773				TeamMD Physicians. P.C.	IA	NIA	Physician(s) owned	Influence	0.000	UnitedHealth Group Incorporated		4
		00000	82-1019055				TeamUP Insurance Services, Inc.	CA	NIA	HealthMarkets Insurance Agency, Inc.	Ownership	100.000	UnitedHealth Group Incorporated		
		00000					Tecnologías de Información en Salud S.A.	CHL	NIA	Clínica Santa María S.A.	Ownership	50.000	UnitedHealth Group Incorporated		
		00000					Tecnologías de Información en Salud S.A.	CHL	NI A	Clínica Dávila y Servicios Médicos S.A	Ownership	50.000	. UnitedHealth Group Incorporated		1
							Texas Health Craig Ranch Surgery Center, LLC			January Scriving modicos C.A					
		00000	38-3897811		I		rout in orang handi ourgery conter, LLC	TX	NI A	THR-SCA Holdings, LLC	Influence	51.500	UnitedHealth Group Incorporated	1	5
							Texas Health Flower Mound Orthopedic Surgery	1/		coordingo, LLo					
		00000	80-0866449				Center, LLC	TX	NI A	THR-SCA Holdings, LLC	Influence	51,000	UnitedHealth Group Incorporated		5
		00000	0000				Texas Health Orthopedic Surgery Center	1/\		in con noturings, LLV	11111401100		Join toursaith droup moorporated		تد
		00000	81-4977249		I		Alliance, LLC	TX	NI A	THR-SCA Holdings, LLC	Influence	51,000	UnitedHealth Group Incorporated	1	5
		00000	82-2296081				Texas Health Surgery Center Alliance, LLC	TX	NIA	THR-SCA Holdings, LLC	Influence	77.583	UnitedHealth Group Incorporated		5
			82-1307876				Texas Health Surgery Center Bedford, LLC	TX	NIA	THR-SCA Holdings, LLC	Influence	51.010	UnitedHealth Group Incorporated		F
		00000	04-100/0/0				TIONAS HEATTH Surgery Sellter Deutstu, LLC	J I A	hNIW	I IIII OUN IIVIUIIIYS, LLU	uciicc	١٠٠١ الدينيا	uncartii uruup Illuulpulateu		-1 4

				PA		A - DE I AI	L OF INSURANC	, – [JOLL	ING COMPANT	SISIEIVI				
1	2	3	4	5	6	7	8	9	10	11	12	13	14	15	16
		-									Type	If		-	
											of Control	Control			1
											(Ownership,	is		ls an	1
						Name of Securities			Relation-		Board,	Owner-		SCA	1
						Exchange		Domi-	ship		Management,	ship		Filina	
		NAIC					Names of	_	- 1			- 1			
		NAIC	ID.	F. 4		if Publicly Traded	Names of	ciliary	to	Discoult Constanting Lie	Attorney-in-Fact,	Provide	LUC - A CONTROL	Re-	1
Group		Company	, ID	Federal	0114	(U.S. or	Parent, Subsidiaries	Loca-	Reporting	Directly Controlled by	Influence,	Percen-	Ultimate Controlling	quired?	. '
Code	Group Name	Code	Number	RSSD	CIK	International)	Or Affiliates	tion	Entity	(Name of Entity/Person)	Other)	tage	Entity(ies)/Person(s)	(Y/N)	*
							Texas Health Surgery Center Preston Plaza,					50.040			_ '
		00000	20-3991622				LLC	TX	NI A	THR-SCA Holdings, LLC	Influence	53.048	UnitedHealth Group Incorporated		5
		00000	47-4425996				Texas Health Surgery Center Rockwall, LLC	TX	NI A	THR-SCA Holdings, LLC	Influence	51.000	UnitedHealth Group Incorporated		5
		00000	52-1468699				The Advisory Board (Chile) SpA	CHL DE	NIA	The Advisory Board CompanyOptumInsight, Inc.	Ownership	100.000 100.000	UnitedHealth Group Incorporated UnitedHealth Group Incorporated		
0707	UnitedHealth Group Incorporated	61832	52-1468699				The Chesapeake Life Insurance Company	0K	NIA	HealthMarkets Group, Inc.	Ownership	100.000	UnitedHealth Group Incorporated		
0707	unitednearth Group Incorporated	0 1032	32-06/6309				The Eye Surgery Center of the Carolinas, L.P.	UN	IA	nearthmarkets Group, Inc.	Owner Ship	100.000	. Unitednearth Group Incorporated		
		00000	20-5562797				The Eye Surgery Center of the Caroffias, E.F.	NC	NIA	Surgery Center of Southern Pines, LLC	Influence	46.000	UnitedHealth Group Incorporated		5
			56-1970224				The Lewin Group, Inc.	NC	NIA	Optum Public Sector Solutions, Inc.	Ownership	100.000	UnitedHealth Group Incorporated		
			00 10/0224				The Outpatient Surgery Center of Hilton Head,	110		optum rubilo ocotor ociutiono, Ilic.	οπιοι σιτιρ		Sin tourour til droup moorporated		ļ
		00000	61-1409045				LLC	SC	NIA	SCA-Hilton Head, LLC	Ownership	50.000	UnitedHealth Group Incorporated		2
		00000					The Polyclinic MSO, LLC	DE	NIA	Collaborative Care Holdings, LLC	Ownership	80.100	UnitedHealth Group Incorporated		2
		00000	72-1349755				The Surgery Center of Easton, L.P.	TN	NIA	Surgery Center of Easton, LLC	Ownership	57.000	UnitedHealth Group Incorporated		2
		00000	63-1184215				The Surgical Center at Tenaya, L.P.	TN	NIA	Surgery Center of Summerlin, LLC	Influence	20.000	UnitedHealth Group Incorporated		5
		00000	06-1552689				The Surgical Center of Connecticut, LLC	CT	NIA	SCA-Main Street, LLC	Ownership	63.890	UnitedHealth Group Incorporated		2
							THE SURGICAL CENTER OF THE TREASURE COAST,								
		00000	37-1446353				L.L.C.	FL	NI A	SCA-St. Lucie, LLC	Ownership	51.000	UnitedHealth Group Incorporated		2
		00000	26-1479919				Thomas Johnson Surgery Center, LLC	MD	NI A	SCA-Frederick, LLC	Ownership.	65.000	UnitedHealth Group Incorporated		2
		00000	77-0367271				Thousand Oaks Endoscopy Center, LLC	CA	NI A	Endoscopy Center Affiliates, Inc	Ownership	99.000	UnitedHealth Group Incorporated		2
		00000	25-1825549				Three Rivers Holdings, Inc.	DE	NI A	AmeriChoice Corporation	Ownership	100.000	UnitedHealth Group Incorporated		
		00000	63-1194203				Three Rivers Surgical Care, L.P.	TN	NI A	Muskogee Surgical Investors, LLC	Ownership	72.530	UnitedHealth Group Incorporated		2
		00000	59-3143128				Tmesys, LLC	FL	NI A	PMSI Holdings, LLC	Ownership	100.000	UnitedHealth Group Incorporated		
										Esho — Empresa de Serviços Hospitalares					
		00000	98-1287904				Topimagem Diagnóstico por Imagem Ltda	BRA	NIA	S.A	Ownership	89.000	UnitedHealth Group Incorporated		2
		00000					Trails Edge Surgery Center, LLC	FL	NI A	SCA-Bonita Springs, LLC	Ownership	59.000	UnitedHealth Group Incorporated		2
		00000	46-5482620				Trauma Surgery Affiliates, LLC	TX	NIA	National Surgery Centers, LLC	Influence	49.000	UnitedHealth Group Incorporated		5
		00000	52-1431155				Travel Express Incorporated	MD	NI A	FrontierMEDEX, Inc.	Ownership	100.000	UnitedHealth Group Incorporated		
			40.0040470							Treasure Valley Hospital Limited		400.000			_ '
		00000	46-2613170				Treasure Valley Emerald Properties, LLC	ID	NI A	Partnership	Influence	100.000	UnitedHealth Group Incorporated		5
		00000	00 0000400				Treasure Valley Hospital Limited Partnership	ID.	ALLA	0	Influence	40.075	Illa i Andlina I Alba Onnon allana anno anno And		_
		00000	33-0592165 27-2241757				Tri-City Medical Center ASC Operators, LLC	ID	NI A NI A	Surgical Health, LLC	Influence	40.375 40.000	UnitedHealth Group Incorporated UnitedHealth Group Incorporated		5
		00000	47-5088596				TriMed. LLC	UT	NIA	Surgicare of Oceanside, Inc	Ownership	100.000	UnitedHealth Group Incorporated		5
		00000	46-5530255				Trio Motion, LLC	DE	NIA	Savvysherpa, LLC	Ownership	100.000	UnitedHealth Group Incorporated		
							TITO MOTION, LLO		INI M	Surgical Center of Tuscaloosa Holdings, LLC		100.000	John tourearth Group Hicorporated		1
		00000	63-0974161				Tuscaloosa Surgical Center, L.P.	AL	NIA	ourgival contor of fuscalousa horullys, LL	Influence	30.000	UnitedHealth Group Incorporated		5
		00000	94-3077084				U.S. Behavioral Health Plan, California	CA	IA	United Behavioral Health	Ownership	100.000	UnitedHealth Group Incorporated		
		00000	81-3287291				UCSD-SCA Holdings I, LLC	DE	NIA	SCA-Encinitas. Inc.	Influence	49.000	UnitedHealth Group Incorporated		5
			81-3144140				UCSD-SCA Holdings II, LLC	DE	NIA	SCA-San Diego. Inc.	Influence	47.961	UnitedHealth Group Incorporated		5
										UnitedHealth Group International Finance					
		00000	98-1388279				UHC Finance (Ireland) Unlimited Company	IRL	NI A	(Ireland) Unlimited Company	Ownership	100.000	UnitedHealth Group Incorporated		<u> </u>
		00000	98-1113428				UHC Global Health Services BC Ltd.	CAN	NI A	UnitedHealthcare Global Canada Limited	Ownership	100.000	UnitedHealth Group Incorporated		1
		00000	41-1913059				UHC International Services, Inc.	DE	NIA	UnitedHealth Group Incorporated	Ownership	100.000	UnitedHealth Group Incorporated		
		00000	95-2931460	.			UHC of California	CA	IA	United HealthCare Services, Inc.	Ownership	100.000	UnitedHealth Group Incorporated		ļ
		00000	82-3143073				UHCFI LLC	DE	NI A	OptumRx, Inc.	Ownership	100.000	UnitedHealth Group Incorporated		
										UnitedHealthcare Global Medical (UK)					1
		00000	98-1103713				UHCG — FZE	ARE	NIA	Limited	Ownership	100.000	UnitedHealth Group Incorporated		
		00000	98-1372063				UHCG Holdings (Ireland) Limited	IRL	NI A	United HealthCare Services, Inc	Ownership	100.000	UnitedHealth Group Incorporated		[']
		00000	98-1372064				UHCG Services (Ireland) Limited	IRL	NIA	UHCG Holdings (Ireland) Limited	Ownership	100.000	UnitedHealth Group Incorporated		'
										Polar II Fundo de Investimento em					1
		00000	98-1122490				UHG Brasil Participações S.A.	BRA	NI A	Participações Multiestrategia	Ownership	100.000	UnitedHealth Group Incorporated		
		00000	41-1921008				UHIC Holdings, Inc.	DE	NI A	United HealthCare Services, Inc.	Ownership	100.000	UnitedHealth Group Incorporated		·
		00000	75-2922396				UICI Funding Corp. 2	DE	NI A	HealthMarkets, LLC	Ownership	100.000	UnitedHealth Group Incorporated		·'
		00000	39-1995276	.			UMR, Inc	DE	NI A	United HealthCare Services, Inc	Ownership	100.000	UnitedHealth Group Incorporated	l	.1

Part					FA		A - DE I AI	L OF INSURAN		JOLL	ING COMPANT	SISIEIVI				
Part	1	2	3	4	5	6	7	8	9	10	11	12	13	14	15	16
Part		_	_				-	_				Tyne				
Column																
Part															1	
Part																
Property Property																
Strong Corporation Corpo							Exchange		Domi-	ship		Management,	ship		Filing	
Strong Corporation Corpo			NAIC				if Publicly Traded	Names of	ciliary	to		Attorney-in-Fact,	Provide		Re-	
Control Cont	Group		Company	ID	Federal			Parent, Subsidiaries	Loca-	Reporting	Directly Controlled by		Percen-	Ultimate Controlling	auired?	
Marchael Hospy Foundation Services 1985 Marchael Hospy Found		Group Name				CIK										*
Marchan 1900	0000	0.040			11002	0	terriational,			,		/			(1/11)	1
Second 1985																
Marchael Marchael Marchael Marchael Marchael Marchael Marchael Marchael Marchael Marchael Marchael Marchael Marchael Marchael Marchael Marchael Marchael Marchael Marchael Marchael Marchael Marchael Marchael Marchael Marchael Marchael Marchael Marchael Marchael Marchael Marchael Marchael Marchael Marchael Marchael Marchael Marchael Marchael Marchael Marchael Marchael Marchael Marchael Marchael Marchael Marchael Marchael Marchael Marchael Marchael Marchael Marchael Marchael Marchael Mar	0707	UnitedHealth Group Incorporated														
	9101	Jointed Cartin Group Theorperated	51025	102 1000020							optumicatin noturngs, LEO	Owner Sirrp		on teareatti aroup meorporatea		
	0707	UnitedHealth Group Incorporated	11506	01 0627140				Offinerica Life insurance company of New Yor		1.6	UnitedHealtheare Inquirence Company	Ownership	100 000	UnitedHealth Group Incorporated		
Second 1900	0101	Officeunearth Group incorporated						Union Administrative Convince IIC								
Mile Mile																
			00000	94-2049097					UA	NI A	optumnearth nordings, LLC	owner snrp	100.000	Unitednearth Group Incorporated		
			00000	44 4000044					- ,	ALL A	Ibiland Behavitana I Ilandah	0 h i	100 000	Heidelle Ide Occur Income and		
March Marc																
March Marc																·
Description Description																
					3410132											
1.0000 3-03825			00000	/5-260114/					NY	NI A	HealthMarkets, LLC	Ownership	100.000	UnitedHealth Group Incorporated		
March Marc																
Miles Mile																
			00000	41-1321939	4665014	0000731766			DE	UIP	Self	Ownership	0.000	UnitedHealth Group Incorporated		2
Mile Mile																
			00000	. 98-1422474				(Ireland) Unlimited Company		NI A	UnitedHealthcare Europe S.á r.l	Ownership	100.000	UnitedHealth Group Incorporated		
			00000	98-1079826				UnitedHealth Group International GP	CYM	NI A		Ownership	100.000	UnitedHealth Group Incorporated		
			00000	98-1080118				UnitedHealth Group International L.P.		NI A	UnitedHealth Group Incorporated	Ownership	70.604	_UnitedHealth Group Incorporated		
			00000	98-1080118				UnitedHealth Group International L.P	CYM	NI A	FMG Holdings, LLC	Ownership	29.396	UnitedHealth Group Incorporated		
Description Description			00000	46-3311984				UnitedHealth Group Ventures, LLC	DE	NI A	UnitedHealth Group Incorporated	Ownership	100.000	UnitedHealth Group Incorporated		
1.0000 26-25/4677			00000	41-1917398				UnitedHealth International, Inc.	DE	NI A	UnitedHealth Group Incorporated	Ownership	100.000	UnitedHealth Group Incorporated		
												·		· · ·		
]	00000	26-2574977				LLC	DE	NI A	United HealthCare Services, Inc.	Ownership	100.000	UnitedHealth Group Incorporated		
Districted Dis									GBR	NIA						
United set 1	0707	UnitedHealth Group Incorporated										Ownership				
UnitedHeal th Group Incorporated 13168 26-2688274 UnitedHeal th Group Incorporated 13168 27 UnitedHeal th Group Incorporated 13168 27 UnitedHeal th Group Incorporated 13168 27 UnitedHeal th Group Incorporated 13168 27 UnitedHeal th Group Incorporated 13168 27 UnitedHeal th Group Incorporated 13168 27 UnitedHeal th Group Incorporated 27 UnitedHeal th Group Incorporated 28 UnitedHeal th Group Incorporated 28 UnitedHeal th Group Incorporated 28 UnitedHeal th Group Incorporated 28 UnitedHeal th Group Incorporated 29 UnitedHeal th Group Incorporated 29 UnitedHeal th Group Incorporated 29 UnitedHeal th Group Incorporated 29 UnitedHeal th Group Incorporated 29 UnitedHeal th Group Incorporated 29 UnitedHeal th Group Incorporated 29 UnitedHeal th Group Incorporated 29 UnitedHeal th Group Incorporated 29 UnitedHeal th Group Incorporated 29 UnitedHeal th Group Incorporated 29 UnitedHeal th Group Incorporated 29 UnitedHeal th Group Incorporated 29 UnitedHeal th Group Incorporated 29 UnitedHeal			00000	47-3221444						IA	United HealthCare Services Inc	Ownership	100 000	UnitedHealth Group Incorporated		
California, Inc. LinkeHealth Group Incorporated 13168 26-2688274 LinkeHealth Group Incorporated 13168 26-2688274 LinkeHealth Group Incorporated Lin				022				UnitedHealthcare Community Plan of			on tour nour mount of our mood, more management			on tours and an out most por a con-		
UnitedHealth Group Incorporated 13168 26-2688274 UnitedHealth Group Incorporated Inc. United			00000	46-4348775					CA	14	United HealthCare Services Inc	Ownership	100 000	UnitedHealth Group Incorporated		
100 100				. 10 1010110							on tour nour thour of our visco, Tho.	omioromp		on tourent aroup moorporated		
UnitedHealth Group Incorporated 12323 56-2451429 UnitedHealth Group Incorporated 11411 91-2008361 UnitedHealth Group Incorporated 11411 91-2008361 UnitedHealth Group Incorporated 11411 91-2008361 UnitedHealth Group Incorporated UnitedHealth Group Incorporated 11411 91-2008361 UnitedHealth Group Incorporated 95-467 38-3204052 UnitedHealth Group Incorporated UnitedHealth	0707	UnitedHealth Group Incorporated	13168	26-2688274	1			Inc	GΑ	14	AmeriChoice Corporation	Ownership	100 000	UnitedHealth Group Incorporated		
UnitedHealth Group Incorporated 12323 56-2451429	101	John Councartin Group Theorporated		2000214				UnitedHealthcare Community Plan of Obio In			The state of the s	omioi sirip		on councartin droup intolipolated		
DitedHealth Group Incorporated 11141 91-2008361 L.L.C. UnitedHealth Group Incorporated 95467 38-3204052 UnitedHealth Group Incorporated 95467 38-3204052 UnitedHealth Group Incorporated 95467 38-3204052 UnitedHealth Group Incorporated 95467 95467 95-304052 UnitedHealth Group Incorporated 1141 91-2008361 L.L.C. UnitedHealth Group Incorporated 18.V. UnitedHealth Group Incorporated 18.V. UnitedHealth Group Incorporated 19.V. UnitedHealt	0707	UnitedHealth Group Incorporated	10202	56-2451420	1			on toursarthouse community i fair of offic, iff		1.4	Three Rivers Holdings Inc	Ownership	100 000	UnitedHealth Group Incorporated		
L.L.C. L.C.	וטוע	on tourearth droup Hicorporated	12020	6241 042				UnitedHealtheara Community Plan of Tayon	J	IA	miles mivers initialitys, IIIC.	omiorality		on tourearth droup montpolated		1
UnitedHealth Group Incorporated	0707	UnitedHealth Group Incorporated	111/1	01_2000261	1	Ì			TV	1.4	Ovations Inc	Ownership	100 000	UnitedHealth Group Incorporated		
UnitedHealthcare Consulting & Assistance Service (Beijing) Co., Ltd. UnitedHealthcare International I B.V. UnitedHealth International I B.V. UnitedH																
Service (Beijing) Co., Ltd. Double 98-1200034 DiritedHealthcare International I B.V. Double 98-1200034 DiritedHealth Group Incorporated Di	וטוע	John Leunean III Group Incorporated	9040/	30-3204032					MI	IA	Americanorde corporation	Uwilet Stifp		Join teunearth Group Theorporated		1
UnitedHealthcare Europe S.á r.l. UnitedHealthcare Global Medical (UK) Limited D0000 98-1099016 D0000 98-1099116 D0000 98-1099116 D0000 98-1099116 D0000 98-1099116 UnitedHealthcare India Private Limited D0000 98-1099116 UnitedHealthcare India Private Limited D0000 98-1099116 UnitedHealthcare India Private Limited D0000 98-1099116 UnitedHealth Group Incorporated UnitedHealth Group I			00000	00 1000024	1				CLIN	NII A	United theory International IDV	Ownership	100,000	United the Crew Incompared		
UnitedHealthcare Europe S.á.r.l. LUX NIA. UnitedHealthcare International I B.V. Ownership. 100.000 UnitedHealth Group Incorporated UnitedHealth Group Incorpor			00000	90-1200034				Service (Beljing) Co., Ltd.	Univ	NI A		_ owner sirip	100.000			·
UnitedHealthcare Global Medical (UK) Limited GBR. NIA. UnitedHealthcare International I B.V. Ownership. 100.000 UnitedHealth Group Incorporated Ownership. 99.999 UnitedHealth Group Incorporated Ownership. 99.999 UnitedHealth Group Incorporated Ownership. 0000 UnitedHealth Group Incorporated Ownership. 0000 UnitedHealth Group Incorporated Ownership. 0000 UnitedHealth Group Incorporated UnitedHealth Group Incorporated Insurance Company UnitedHealth Group Incorporated UnitedHealth Group Incorporated Insurance Company of III Inois UnitedHealth Group Incorporated Insurance Company of New UnitedHealth Group Incorporated Insurance Company of New UnitedHealth Group Incorporated Insurance Company of New UnitedHealth Group Incorporated Insurance Company of New			00000	00 4400070				U '	1.187		UnitedHealthcare International VI S.a r.i.		400 000			
			00000	198-11998/9			-			NI A		_ Uwnersnip		UnitedHearth Group Incorporated		·
UnitedHealth Group Incorporated Double Incorpo					1			UnitedHeaithcare Global Medical (UK) Limite			l		400.005			
UnitedHealth Group Incorporated																ł
																·
UnitedHealth Group Incorporated60318																·
	0707	UnitedHealth Group Incorporated	79413	36-2739571					CT	IA	UHIC Holdings, Inc	Ownership	100.000	UnitedHealth Group Incorporated		
UnitedHealthcare Insurance Company of New			1 .		1								1			
	0707	_UnitedHealth Group Incorporated	60318	36-3800349					IL	IA	UnitedHealthcare Insurance Company	Ownership	100.000	UnitedHealth Group Incorporated		
0707UnitedHealth Group Incorporated			1		1								1			
	0707	UnitedHealth Group Incorporated	60093	11-3283886				York	NY	IA	UnitedHealthcare Insurance Company	Ownership	100.000	_UnitedHealth Group Incorporated	<u> </u>	

				PA	KI 14	4 - DE I AI	L OF INSURANC		10LD	ING COMPANT	9191EM				
1	2	3	4	5	6	7	8	9	10	11	12	13	14	15	16
											Type	lf			i l
											of Control	Control			i l
											(Ownership,	is		ls an	i l
						Name of Securities			Relation-		Board,	Owner-		SCA	i l
						Exchange		Domi-	ship		Management,	ship		Filing	i l
		NAIC				if Publicly Traded	Names of	ciliary	to		Attorney-in-Fact,	Provide		Re-	i l
Group		Company	ID	Federal		(U.S. or	Parent, Subsidiaries	Loca-	Reporting	Directly Controlled by	Influence,	Percen-	Ultimate Controlling	quired?	i l
Code	Group Name	Code	Number	RSSD	CIK	International)	Or Affiliates	tion	Entity	(Name of Entity/Person)	Other)	tage	Entity(ies)/Person(s)	(Y/N)	*
							UnitedHealthcare Insurance Company of the			UnitedHealthcare Services Company of the					ı l
9707	UnitedHealth Group Incorporated	12231	20-1902768				River Valley	IL	IA	River Valley, Inc.	Ownership	100.000	UnitedHealth Group Incorporated		
		00000	98-1372065				UnitedHealthcare Insurance Designated	IRL	IA	UHCG Holdings (Ireland) Limited	Ownership	100.000	United the Crew Incompared		i l
0707	UnitedHealth Group Incorporated	00000	86-0618309				Activity Company	AZ	IA	Ovations, Inc.	Ownership	100.000	UnitedHealth Group Incorporated UnitedHealth Group Incorporated		· · · · · · · · · · · · · · · · · · ·
	on tourist the droup most portition	00000	41-1988797				UnitedHealthcare International Asia, LLC	DE	NIA	UnitedHealth Group Incorporated	Ownership	100.000	UnitedHealth Group Incorporated		1
		00000	98-1100512				UnitedHealthcare International I B.V.	NLD	NIA	UnitedHealth Group International L.P.	Ownership	100.000	UnitedHealth Group Incorporated		1
										UnitedHealthcare International VI S.à r.I.					i l
		00000	98-1079459				UnitedHealthcare International II S.á r.l	LUX	NIA		Ownership	100.000	UnitedHealth Group Incorporated		_}
		00000	. 98-1340853				UnitedHealthcare International III B.V.	NLD	NI A	UnitedHealthcare Europe S.á r.l.	Ownership	100.000	UnitedHealth Group Incorporated		_I
		00000	98-1077436				UnitedHealthcare International III S.á r.l.	LUX	NIA	Optum Services (Ireland) Limited	Ownership	100.000	UnitedHealth Group Incorporated		(<u> </u>
		00000	. 98–1372054				UnitedHealthcare International IV B.V	NLD	NI A	OptumHealth International B.V UnitedHealthcare International VIII S.à	Ownership	100.000	UnitedHealth Group Incorporated		
		00000	98-1080926				UnitedHealthcare International IV S.á r.l	LUX	NIA	r l	Ownership.	100.000	UnitedHealth Group Incorporated		,
		00000	98-1372058				UnitedHealthcare International VI S.à r.I.	LUX	NIA	UnitedHealth Group International L.P.	Ownership	100.000	UnitedHealth Group Incorporated		1
		00000	98-1372060				UnitedHealthcare International VII S.à r.I.	LUX	NI A	UHC Finance (Ireland) Unlimited Company	Ownership	100.000	UnitedHealth Group Incorporated		
							UnitedHealthcare International VIII S.à r.I.								i l
		00000	98-1372062					LUX	NI A	UnitedHealthcare International X S.à r.l	Ownership	100.000	UnitedHealth Group Incorporated		·
										UnitedHealthcare International III S.á r.l.					i l
0707		97179	00 0007001				UnitedHealthcare International X S.à r.l	LUX	NIA	Outdoor Bully Filmonial Commention	Ownership	100.000	UnitedHealth Group Incorporated		·
0707 0707	UnitedHealth Group Incorporated UnitedHealth Group Incorporated	95784	86-0207231 63-0899562				UnitedHealthcare Life Insurance Company UnitedHealthcare of Alabama, Inc.	WI	IA	Golden Rule Financial Corporation UnitedHealthcare, Inc.	Ownership	100.000	UnitedHealth Group Incorporated UnitedHealth Group Incorporated		i
	UnitedHealth Group Incorporated	96016	86-0507074				UnitedHealthcare of Arizona, Inc.	AZ	IA	UnitedHealthcare, Inc.	Ownership	100.000	UnitedHealth Group Incorporated		
	UnitedHealth Group Incorporated	95446	63-1036819				UnitedHealthcare of Arkansas, Inc.	AR	IA.	UnitedHealthcare, Inc.	Ownership	100.000	UnitedHealth Group Incorporated		i
	UnitedHealth Group Incorporated	95090	84-1004639				UnitedHealthcare of Colorado, Inc.	CO	IA	UnitedHealthcare, Inc.	Ownership	100.000	UnitedHealth Group Incorporated		
0707	UnitedHealth Group Incorporated	95264	59-1293865				UnitedHealthcare of Florida, Inc	FL	IA	UnitedHealthcare, Inc.	Ownership	100.000	UnitedHealth Group Incorporated		
	UnitedHealth Group Incorporated	95850	58-1653544				UnitedHealthcare of Georgia, Inc	GA	IA	UnitedHealthcare, Inc.	Ownership	100.000	UnitedHealth Group Incorporated		ł
	UnitedHealth Group Incorporated	95776	36-3280214				UnitedHealthcare of Illinois, Inc.	IL	IA	UnitedHealthcare, Inc.	Ownership	100.000	UnitedHealth Group Incorporated		
	UnitedHealth Group Incorporated UnitedHealth Group Incorporated	96644 96644	62-1240316				UnitedHealthcare of Kentucky, Ltd UnitedHealthcare of Kentucky, Ltd	KY	IA	United HealthCare Services, Inc UnitedHealthcare, Inc.	Ownership	94.170 5.830	UnitedHealth Group Incorporated UnitedHealth Group Incorporated		
	UnitedHealth Group Incorporated	95833	72-1074008				UnitedHealthcare of Louisiana, Inc.	LA	ΙΔ	UnitedHealthcare, Inc.	Ownership	100.000	UnitedHealth Group Incorporated		i
0707	UnitedHealth Group Incorporated	95716	63-1036817				UnitedHealthcare of Mississippi, Inc.	MS	IA.	UnitedHealthcare, Inc.	Ownership	100.000	UnitedHealth Group Incorporated		1
	UnitedHealth Group Incorporated	95149	05-0413469				UnitedHealthcare of New England, Inc.	RI	RE	United HealthCare Services, Inc.	Ownership	100.000	UnitedHealth Group Incorporated		
0707	UnitedHealth Group Incorporated	13214	26-2697886				UnitedHealthcare of New Mexico, Inc	NM	IA	UnitedHealthcare Insurance Company	Ownership	100.000	UnitedHealth Group Incorporated		ı
	UnitedHealth Group Incorporated	95085	06-1172891				UnitedHealthcare of New York, Inc.	NY	IA	AmeriChoice Corporation	Ownership	100.000	UnitedHealth Group Incorporated		
	UnitedHealth Group Incorporated	95103	56-1461010				UnitedHealthcare of North Carolina, Inc.	NC	IA	UnitedHealthcare, Inc.	Ownership	100.000	UnitedHealth Group Incorporated		_[
	UnitedHealth Group Incorporated	95186	31-1142815 33-0115166				UnitedHealthcare of Ohio, Inc.	0H	IA	United HealthCare Services, Inc.	Ownership	100.000	UnitedHealth Group Incorporated		
	UnitedHealth Group Incorporated UnitedHealth Group Incorporated	96903 95893	93-0938819				UnitedHealthcare of Oklahoma, Inc UnitedHealthcare of Oregon, Inc	0K	IAIA	United HealthCare Services, Inc United HealthCare Services, Inc.	Ownership	100.000	UnitedHealth Group Incorporated UnitedHealth Group Incorporated		,
	UnitedHealth Group Incorporated	95220	25-1756858				UnitedHealthcare of Pennsylvania, Inc.	PA	IA	Three Rivers Holdings, Inc.	Ownership	100.000	UnitedHealth Group Incorporated		ıl
	UnitedHealth Group Incorporated	95765	95-3939697				UnitedHealthcare of Texas, Inc.	TX	IA	UnitedHealthcare, Inc.	Ownership.	100.000	UnitedHealth Group Incorporated		
	UnitedHealth Group Incorporated	95025	52-1130183				UnitedHealthcare of the Mid-Atlantic, Inc	MD	IA	UnitedHealthcare, Inc.	Ownership	100.000	UnitedHealth Group Incorporated		,
0707	UnitedHealth Group Incorporated	95591	47-0676824				UnitedHealthcare of the Midlands, Inc.	NE	A	UnitedHealthcare, Inc.	Ownership	100.000	UnitedHealth Group Incorporated		,l
	UnitedHealth Group Incorporated	96385	43-1361841				UnitedHealthcare of the Midwest, Inc.	MO	IA	UnitedHealthcare, Inc.	Ownership	100.000	UnitedHealth Group Incorporated		
	UnitedHealth Group Incorporated	95501	41-1488563				UnitedHealthcare of Utah, Inc.	UT	IA	UnitedHealthcare, Inc.	Ownership	100.000	UnitedHealth Group Incorporated		
	UnitedHealth Group Incorporated UnitedHealth Group Incorporated	48038 95710	91-1312551				UnitedHealthcare of Washington, Inc UnitedHealthcare of Wisconsin, Inc	WA	IA	United HealthCare Services, Inc UnitedHealthcare, Inc.	Ownership	100.000	UnitedHealth Group Incorporated UnitedHealth Group Incorporated		
1010	oniteunealth Group incorporated	DI 10	1000000				UnitedHealthcare Plan of the River Valley,	WI	IA	UnitedHealthcare Services Company of the	Owner SITP	100.000	Jointeunearth Group Incorporated		₁
0707	UnitedHealth Group Incorporated	95378	36-3379945				Inc.	IL	I.A.	River Valley, Inc.	Ownership	100.000	UnitedHealth Group Incorporated		, l
		00000	47-0854646				UnitedHealthcare Service LLC	DE	NI A	UnitedHealthcare Insurance Company	Ownership	100.000	UnitedHealth Group Incorporated		
							UnitedHealthcare Services Company of the			,					
		00000	36-3355110				River Valley, Inc.	DE	NI A	UnitedHealthcare, Inc.	Ownership	100.000	UnitedHealth Group Incorporated		t
		00000	01-0518346				UnitedHealthcare Specialty Benefits, LLC	ME	NI A	Specialty Benefits, LLC	Ownership	100.000	UnitedHealth Group Incorporated		_i
		00000	41-1922511				UnitedHealthcare, Inc.	DE	NI A	United HealthCare Services, Inc.	Ownership	100.000	UnitedHealth Group Incorporated		

				PA	RII	A - DE I AI	L OF INSURANC	· C	JULL	ING COMPANT	3131EIVI				
1	2	3	4	5	6	7	8	9	10	11	12	13	14	15	16
							-				Type	If			
											of Control	Control			
											(Ownership,	is		Is an	
						Name of Securities			Relation-		Board,	Owner-		SCA	
						Exchange		Domi-	ship		Management,	ship		Filing	
		NAIC							- 1						
0		NAIC	I.D.	F. 4		if Publicly Traded		ciliary	to	D'and Ondallada	Attorney-in-Fact,	Provide	LINC	Re-	.
Group		Company	, ID	Federal	0114	(U.S. or		Loca-	Reporting	Directly Controlled by	Influence,	Percen-	Ultimate Controlling	quired?	
Code	Group Name	Code	Number	RSSD	CIK	International)	Or Affiliates	tion	Entity	(Name of Entity/Person)	Other)	tage	Entity(ies)/Person(s)	(Y/N)	
		00000	. 26-4219191				UpFront Insurance Agency, LLC	MN	NIA	Savvysherpa, LLC	Ownership	100.000	UnitedHealth Group Incorporated		
		00000	. 47-3564984				UPHT-SCA Holdings, LLC	DE	NI A	SCA-Davenport, LLC	Influence	49.000	UnitedHealth Group Incorporated		5
		00000	. 33-0812827				Upland Outpatient Surgical Center, L.P.	CA	NIA	NSC Upland, LLC	Ownership	72.800	UnitedHealth Group Incorporated		2
		00000	95-3222717				Upland Specialty Medical Center, a California General Partnership	CA	NIA	Upland Outpatient Surgical Center, L.P	Influence	29.060	UnitedHealth Group Incorporated		5
		00000	26-0382877				Urgent Care Holdings, Inc.	DE	NIA	Optum Clinics Intermediate Holdings, Inc	Ownership.	100.000	UnitedHealth Group Incorporated		
		00000	26-3667220				Urgent Care MSO, LLC	DE	NIA	Urgent Care Holdings, Inc.	Ownership	100.000	UnitedHealth Group Incorporated		
		00000	82-2400620				Urgent Care New York, P.C.	NY	NIA	Physician(s) owned	Influence.	0.000	UnitedHealth Group Incorporated		4
		00000	75-2613230				Urology Associates of North Texas, P.L.L.C.	TX	NI A	USMD Affiliated Services	Ownership.	100.000	UnitedHealth Group Incorporated		
		00000	20-8048861				USMD Administrative Services, L.L.C.	TX	NIA	USMD Inc.	Ownership.	_100.000	UnitedHealth Group Incorporated		
		00000	27-2956222				USMD Affiliated Services	TX	NIA	USMD Inc.	Ownership	_100.000	UnitedHealth Group Incorporated		
		00000	27-2866866				USMD Holdings, Inc.	DE	NI A	WellMed Medical Management, Inc.	Ownership.	100.000	UnitedHealth Group Incorporated		
		00000	20-8050318				USMD Inc.	TX	NIA	USMD Holdings Inc	Ownership	_100.000	UnitedHealth Group Incorporated		
		00000	73-1662757				USMD of Arlington GP, L.L.C.	TX	NI A	Mat-Rx Development, L.L.C.	Influence.	0.000	UnitedHealth Group Incorporated		4
		00000	35-2446102				USMD PPM, LLC	TX	NI A	USMD Inc.	Ownership	100.000	UnitedHealth Group Incorporated		
		00000	63-1182191				Valley Hospital, L.L.C.	WA	NI A	Surgery Center of Spokane, LLC	Ownership	50.000	UnitedHealth Group Incorporated		2
		00000	87-0757396				Valley Physicians Network, Inc.	CA	NI A	PrimeCare Medical Network, Inc.	Ownership	100.000	UnitedHealth Group Incorporated		
		00000	81-4629242				VERTA MANAGEMENT SERVICES, LLC	DE	NI A	SCA-VERTA, LLC	Ownership	50.000	UnitedHealth Group Incorporated		2
		00000	. 98–1444067				Vida Tres Internacional S.A	CHL	NI A	Banmédica S.A.	Ownership	100.000	UnitedHealth Group Incorporated		
		00000	. 98–1443076				Vidaintegra S.A.	CHL	NI A	Banmédica S.A.	Ownership	100.000	UnitedHealth Group Incorporated		
		00000					Virtual Therapeutics Corporation	DE	NI A	United HealthCare Services, Inc	Influence	33.000	UnitedHealth Group Incorporated		,
		00000	. 47-3247166				Virtua-SCA Holdings, LLC	NJ	NI A	SCA-New Jersey, LLC	Influence	49.000	UnitedHealth Group Incorporated		5
		00000	. 36-3469841				Wauwatosa Outpatient Surgery Center, LLC	DE	NI A	Surgery Centers-West Holdings, LLC	Ownership	100.000	UnitedHealth Group Incorporated		
							Wauwatosa Surgery Center, Limited Partnership					54 000			
		00000	. 36-3469839				W 1 10 0 1 1 1 1 D	WI	NI A	Wauwatosa Outpatient Surgery Center, LLC	Ownership	51.000	UnitedHealth Group Incorporated		2
		00000	20-5429310				Wayland Square Surgicare Acquisition, L.P	RI	NIA NIA	Wayland Square Surgicare GP, Inc.	Ownership	99.000 100.000	UnitedHealth Group Incorporated		2
		00000	75–2500274 46–2854394				Wayland Square Surgicare GP, Inc Waypoint Minnesota PC	KI	NIA	Surgery Center Holding, LLC Physician(s) owned	OwnershipInfluence	0.000	UnitedHealth Group Incorporated UnitedHealth Group Incorporated		4
		00000	40-2004094				WebInsure Benefits, LLC	NIV	NIA	hCentive. Inc.	Ownership.	100.000	UnitedHealth Group Incorporated		4
		00000	74-2574229				WellMed Medical Group, P.A.	TX	NIA	Physician(s) owned	Influence	0.000	UnitedHealth Group Incorporated		4
		00000	74-2797745				WellMed Medical Management of Florida, Inc.	FL	NIA	WellMed Medical Management, Inc.	Ownership.	100.000	UnitedHealth Group Incorporated		
		00000	74-2786364				WellMed Medical Management, Inc.	TX	NIA	Collaborative Care Holdings, LLC	Ownership	85.000	UnitedHealth Group Incorporated		22
		00000	35-2314192				WellMed Network of Florida, Inc.	TX	NIA	WellMed Networks. Inc.	Influence	0.000	UnitedHealth Group Incorporated		4
		00000	74–2889447				WellMed Networks, Inc.	TX	NIA	Physician(s) owned	Influence	0.000	UnitedHealth Group Incorporated		4
		00000	92-0183013				WellMed of Las Cruces, Inc.	TX	NI A	WellMed Networks, Inc.	Influence.	0.000	UnitedHealth Group Incorporated		4
		00000	27-2809113				West Coast Endoscopy Holdings, LLC	DE	NI A	SCA Surgery Holdings, LLC	Ownership	_100.000	UnitedHealth Group Incorporated		
							Western Connecticut Orthopedic Surgical								
		00000	06-1521999	.			Center, LLC	CT	NI A	SCA-Western Connecticut, LLC	Ownership	59.586	UnitedHealth Group Incorporated		2
		00000	. 45-0636596				WESTMED Practice Partners LLC	DE	NI A	Collaborative Care Holdings, LLC	Ownership	100.000	UnitedHealth Group Incorporated		
		00000	83-3608739				WillowB Labs LLC	DE	NI A	OptumRx, Inc.	Owner ship	100.000	UnitedHealth Group Incorporated		
		00000					Wilmington ASC, LLC	NC	NI A	SCA-Wilmington, LLC	Ownership	100.000	UnitedHealth Group Incorporated		
		00000	. 27-4816583	-			Wilson Creek Surgical Center, LLC	TX	NI A	THR-SCA Holdings, LLC	Influence	51.000	UnitedHealth Group Incorporated		5
		00000	. 46-5548304				Winchester Endoscopy, LLC	IL	NI A	SCA-Winchester, LLC	Ownership	51.000	UnitedHealth Group Incorporated		2
		00000	62-1525776				Winter Park Surgery Center, L.P.	TN	NI A	Winter Park, LLC	Influence	32.000	UnitedHealth Group Incorporated	·	5
		00000	. 62-1525776				Winter Park Surgery Center, L.P.	TN	NIA	SCA-Winter Park, Inc.	Influence	1.000	UnitedHealth Group Incorporated		5
		00000	62-1587564				Winter Park, LLC	TN	NI A	SCA-Winter Park, Inc.	Ownership	51.000	UnitedHealth Group Incorporated	·	2
		00000	45-2158334				WND Medical, PLLC	TX	NIA	WellMed Networks, Inc.	Influence	0.000			4
		00000	52-2102846				XLHealth Corporation	MD	NI A NI A	United HealthCare Services, Inc.	Ownership	100.000 99.998	UnitedHealth Group Incorporated	l	
		00000	98-1107695				XLHealth Corporation India Private Limited		NIA	XLHealth Corporation	Ownership	99.998	UnitedHealth Group Incorporated		
		00000	98–1107695 46–3537245	-			XLHealth Corporation India Private Limited XLHome Michigan, P.C.	IND	NIA	UnitedHealth International, Inc Physician(s) owned	Influence	0.000			4
		00000	45-5530241				XLHome Northeast, P.C.	NJ	NIA	Physician(s) owned	Influence	0.000	UnitedHealth Group Incorporated		4
		00000	46-2931689				XLHome Oklahoma, Inc.	OK	NIA	Physician(s) owned	Influence	0.000	UnitedHealth Group Incorporated		4
			27-3543997	-			XLHome, P.C.	MD	NIA	Physician(s) owned	Influence	0.000	UnitedHealth Group Incorporated		4
			1560400-1-				ALIONO, 1.0.	IND	INI /	i iiyo i o i aii(o) U wiii o u	1111 1 UO110 C		- John tour loan till ur oup illicorporated		

SCHEDULE Y

											• • • • — • • •				
1	2	3	4	5	6	7	8	9	10	11	12	13	14	15	16
											Туре	lf			
											of Control	Control			
											(Ownership,	is		Is an	
						Name of Securities			Relation-		Board,	Owner-		SCA	
						Exchange		Domi-	ship		Management,	ship		Filing	
		NAIC				if Publicly Traded	Names of	ciliary	to		Attorney-in-Fact,	Provide		Re-	
Group Code		Company	ID	Federal		(U.S. or	Parent, Subsidiaries	Loca-	Reporting	Directly Controlled by	Influence,	Percen-	Ultimate Controlling	quired?	
Code	Group Name	Code	Number	RSSD	CIK	International)	Or Affiliates	tion	Entity	(Name of Entity/Person)	Other)	tage	Entity(ies)/Person(s)	(Y/N)	*
							Your Health Options Insurance Services, Inc								
		00000	11–3764012					CA	NI A	PrimeCare Medical Network, Inc	Ownership	100.000	UnitedHealth Group Incorporated		
														1	

Explanation
TBD - Majority and/or Minority or additional shareholder information will be disclosed in a future reporting period.
The remaining percentage is owned by either: 1) non-affiliated entity(ies), 2) external shareholders, 3) outside investors or 4) multiple sources.
Currently undergoing a liquidation procedure
Represents a physician or physicians' owned entity, where the entity is deemed to be influenced by the ultimate owner.
Represents a minority-owned entity (with respect to the ultimate owner), where the ultimate owner is deemed to have influence over the entity.
(F

SUPPLEMENTAL EXHIBITS AND SCHEDULES INTERROGATORIES

The following supplemental reports are required to be filed as part of your statement filing. However, in the event that your company does not transact the type of business for which the special report must be filed, your response of NO to the specific interrogatory will be accepted in lieu of filing a "NONE" report and a bar code will be printed below. If the supplement is required of your company but is not being filed for whatever reason enter SEE EXPLANATION and provide an explanation following the interrogatory questions.

		Response
1.	Will the Medicare Part D Coverage Supplement be filed with the state of domicile and the NAIC with this statement?	NO
	Explanation:	
1.	No business written	
1.	Bar Code: Medicare Part D Coverage Supplement [Document Identifier 365]	

OVERFLOW PAGE FOR WRITE-INS

SCHEDULE A - VERIFICATION

Real Estate

		1	2
			Prior Year Ended
		Year to Date	December 31
1.	Book/adjusted carrying value, December 31 of prior year		
2.	Cost of acquired:		
	2.1 Actual cost at time of acquisition		
	2.2 Additional investment made after acquisition		
3.	Current year change in encumbrances		
4.	Total gain (loss) on disposals		
5.	Deduct amounts received on disposals		
6.	Total foreign exchange change in book/adjusted crying control		
7.	Deduct current year's other than temporary impairment recognized		
8.	Deduct current year's depreciation		
9.	Book/adjusted carrying value at the end of current period (Lines 1+2+3+4-5+6-7-8)		
10.	Deduct total nonadmitted amounts		
11.	Statement value at end of current period (Line 9 minus Line 10)		

SCHEDULE B - VERIFICATION

Mortgage Loans

	Mortgage Loans	ı	1
		1	2
			Prior Year Ended
		Year to Date	December 31
1.	Book value/recorded investment excluding accrued interest, December 31 of prior year		
2.	Cost of acquired:		
	2.1 Actual cost at time of acquisition		
	2.2 Additional investment made after acquisition		
3.	Capitalized deferred interest and other		
4.	Accrual of discount		
5.	Unrealized valuation increase (decrease)		
6.	Total gain (loss) on disposals		
7.	Deduct amounts received on disposals		
8.	Deduct amortization of premium and mortgage in lest plantage and mitmed sees		
9.	Total foreign exchange change in book value/receded investment exchange accrued interest		
10.	Deduct current year's other than temporary impairment recognized		
11.	Book value/recorded investment excluding accrued interest at end of current period (Lines 1+2+3+4+5+6-7-8+9-10)		
12.	Total valuation allowance		
13.	Subtotal (Line 11 plus Line 12)		
14.	Deduct total nonadmitted amounts		
15.	Statement value at end of current period (Line 13 minus Line 14)		

SCHEDULE BA - VERIFICATION

Other Long-Term Invested Assets

	Other Long-Term invested Assets		
		1	2
			Prior Year Ended
		Year to Date	December 31
1.	Book/adjusted carrying value, December 31 of prior year		
2.	Cost of acquired:		
	2.1 Actual cost at time of acquisition		
	2.2 Additional investment made after acquisition		
3.	Capitalized deferred interest and other		
4.	Accrual of discount		
5.	Unrealized valuation increase (decrease)		
6.	Total gain (loss) on disposals		
7.	Deduct amounts received on disposals		
8.	Deduct amortization of premium and depreciation		
9.	Total foreign exchange change in book/adjusted carrying value		
10.	Deduct current year's other than temporary impairment recognized		
11.	Book/adjusted carrying value at end of current period (Lines 1+2+3+4+5+6-7-8+9-10)		
12.	Deduct total nonadmitted amounts		
13.	Statement value at end of current period (Line 11 minus Line 12)		

SCHEDULE D - VERIFICATION

Bonds and Stocks

			_
		1	2
			Prior Year Ended
		Year to Date	December 31
1.	Book/adjusted carrying value of bonds and stocks, December 31 of prior year	226,548,291	262,839,721
2.	Cost of bonds and stocks acquired	318,993,976	1, 193, 741, 696
3.	Accrual of discount		94,503
4.	Unrealized valuation increase (decrease)	(20,672)	99,232
5.	Total gain (loss) on disposals		364
6.	Deduct consideration for bonds and stocks disposed of	310,363,017	1,229,237,776
7.	Deduct amortization of premium	233,415	988,759
8.	Total foreign exchange change in book/adjusted carrying value		
9.	Deduct current year's other than temporary impairment recognized		690
10.	Total investment income recognized as a result of prepayment penalties and/or acceleration fees		
11.	Book/adjusted carrying value at end of current period (Lines 1+2+3+4+5-6-7+8-9+10)	234,905,141	226,548,291
12.	Deduct total nonadmitted amounts		
13.	Statement value at end of current period (Line 11 minus Line 12)	234,905,141	226,548,291

SCHEDULE D - PART 1B

Showing the Acquisitions, Dispositions and Non-Trading Activity
During the Current Quarter for all Bonds and Preferred Stock by NAIC Designation

Book/Adjusted Book/Adjusted Book/Adjusted Book/Adjusted Book/Adjusted Carrying Value Acquisitions Dispositions Non-Trading Activity Carrying Value Carrying Value Carrying Value Carrying Value Beginning During During During End of End of End of December 31 NAIC Designation of Current Quarter Current Quarter Current Quarter Current Quarter First Quarter Second Quarter Third Quarter Prior Year BONDS ..209,069,331 ..9,000,397 .10,381,864 ..(224,913) ..207,462,951 .209,069,331 1. NAIC 1 (a)5.856.986 ..5,856,903 ..5,856,986 2. NAIC 2 (a) ... 4. NAIC 4 (a) ... 5. NAIC 5 (a) ... 6. NAIC 6 (a) .. 213,319,854 7. Total Bonds 214,926,317 9,000,397 10,381,864 (224,996) 0 214,926,317

	PREFERRED STOCK								
8.	NAIC 1	0				0			
9.	NAIC 2	0				0			
10.	NAIC 3	0				0			
11.	NAIC 4	0				0			
12.	NAIC 5	0				0			
	NAIC 6	0				0			
	Total Preferred Stock	0	0	0	0	0	0	0	0
	Total Bonds and Preferred Stock	214,926,317	9,000,397	10,381,864	(224,996)	213,319,854	0	0	214,926,317

(a) Book/Adjusted Carrying Value column for the end of the current reporting period includes the following amount of short-term and cash equivalent bonds by NAIC designation:

SCHEDULE DA - PART 1

Short-Term Investments														
			1		2	3	4	5						
			/Adju	Р	le	Actual Cost	Interest Collected Year-to-Date	Paid for Accrued Interest Year-to-Date						
9199999 Totals					XX									

SCHEDULE DA - VERIFICATION

Short-Term Investments

		1	2
		Year To Date	Prior Year Ended December 31
1.	Book/adjusted carrying value, December 31 of prior year	0	
2.	Cost of short-term investments acquired		259,340
3.	Accrual of discount		660
4.	Unrealized valuation increase (decrease)		
5.	Total gain (loss) on disposals		
6.	Deduct consideration received on disposals		260,000
7.	Deduct amortization of premium		
8.	Total foreign exchange change in book/adjusted carrying value		
9.	Deduct current year's other than temporary impairment recognized		
10.	Book/adjusted carrying value at end of current period (Lines 1+2+3+4+5-6-7+8-9)	0	0
11.	Deduct total nonadmitted amounts		
12.	Statement value at end of current period (Line 10 minus Line 11)	0	0

Schedule DB - Part A - Verification - Options, Caps, Floors, Collars, Swaps and Forwards NONE

Schedule DB - Part B - Verification - Futures Contracts

NONE

Schedule DB - Part C - Section 1 - Replication (Synthetic Asset) Transactions (RSATs) Open **NONE**

Schedule DB-Part C-Section 2-Reconciliation of Replication (Synthetic Asset) Transactions Open **NONE**

Schedule DB - Verification - Book/Adjusted Carrying Value, Fair Value and Potential Exposure of Derivatives

NONE

SCHEDULE E - PART 2 - VERIFICATION

(Cash Equivalents)

		1	2
		Year To Date	Prior Year Ended December 31
1.	Book/adjusted carrying value, December 31 of prior year	7,234,801	3,018,321
2.	Cost of cash equivalents acquired	14,031,361	39, 168, 791
3.	Accrual of discount	1,544	
4.	Unrealized valuation increase (decrease)		
5.	Total gain (loss) on disposals		
6.	Deduct consideration received on disposals	9,314,562	34,952,311
7.	Deduct amortization of premium		
8.	Total foreign exchange change in book/adjusted carrying value		
9.	Deduct current year's other than temporary impairment recognized		
10.	Book/adjusted carrying value at end of current period (Lines 1+2+3+4+5-6-7+8-9)	11,953,144	7,234,801
11.	Deduct total nonadmitted amounts		
12.	Statement value at end of current period (Line 10 minus Line 11)	11,953,144	7,234,801

Schedule A - Part 2 - Real Estate Acquired and Additions Made **NONE**

Schedule A - Part 3 - Real Estate Disposed **NONE**

Schedule B - Part 2 - Mortgage Loans Acquired and Additions Made NONE

Schedule B - Part 3 - Mortgage Loans Disposed, Transferred or Repaid

NONE

Schedule BA - Part 2 - Other Long-Term Invested Assets Acquired and Additions Made NONE

Schedule BA - Part 3 - Other Long-Term Invested Assets Disposed, Transferred or Repaid **NONE**

SCHEDULE D - PART 3

Show All Long-Term Bonds and Stock Acquired During the Current Quarter

			SHOW AII	Long-Term Bonds and Stock Acquired During the Current Quarter					
1	2	3	4	5	6	7	8	9	10
									NAIC
									Designation
									and
									Admini-
									strative
									Symbol/
					Number of			Paid for Accrued	Market
CUSIP			Date		Shares of			Interest and	Indicator
Identification	Description	Foreign	Acquired	Name of Vendor	Stock	Actual Cost	Par Value	Dividends	(a)
912828-6B-1 US Treasury Note 2.625% 02/15		. c.c.g	03/25/2019	Merrill Lynch	Ctoon	1.627.069	1.600.000	4.525	
0599999. Subtotal - Bonds - U.S. Govern	nments			· · ·		1,627,069	1,600,000	4.525	XXX
92778V-EB-0 VIRGINIA ST CLG Rev Bond Cont C			01/15/2019	Janney Montgomery, Scott		1,203,630	1,000,000	23,056	
3199999. Subtotal - Bonds - U.S. Specia	al Revenues		•	· / • /·		1,203,630	1,000,000	23,056	XXX
571676-AA-3 MARS INC Corp Note Call MW Prv	PIc 2.700% 04/01/25			380,000	0	1FE			
3899999. Subtotal - Bonds - Industrial ar	nd Miscellaneous (Unaffiliated)		379,749	380,000	0	XXX			
8399997. Total - Bonds - Part 3						3,210,448	2,980,000	27,581	XXX
8399998. Total - Bonds - Part 5						XXX	XXX	XXX	XXX
8399999. Total - Bonds						3,210,448	2,980,000	27,581	XXX
8999997. Total - Preferred Stocks - Part	3					0	XXX	0	XXX
8999998. Total - Preferred Stocks - Part	5					XXX	XXX	XXX	XXX
8999999. Total - Preferred Stocks						0	XXX	0	XXX
000000-00-0UHC Liquidity Pool Pro Rata Sha			03/29/2019	JP Morgan Pool	315,783,528.380	315,783,528		0	L
9099999. Subtotal - Common Stocks - In	ndustrial and Miscellaneous (Unaffiliated)					315,783,528	XXX	0	XXX
9799997. Total - Common Stocks - Part	3					315,783,528	XXX	0	XXX
9799998. Total - Common Stocks - Part	5					XXX	XXX	XXX	XXX
9799999. Total - Common Stocks						315,783,528	XXX	0	XXX
9899999. Total - Preferred and Common	Stocks					315,783,528	XXX	0	XXX
0000000 Table							\\\\\\\\\\\\\\\\\\\\\\\\\\\\\\\\\\\\\\		
9999999 - Totals						318,993,976	XXX	27,581	XXX

(a) For all common stock bearing the NAIC market indicator "U" provide: the number of such issues

SCHEDULE D - PART 4

					Show All Lo	ng-Term Bo	onds and Stoc	k Sold, Red	deemed or 0	Otherwise	Disposed o	of During tl	he Current	Quarter							
1	2	3	4	5	6	7	8	9	10				Carrying Va		16	17	18	19	20	21	22
										11	12	13	14	15							NAIC
																					Desig-
												_	Total	Total							nation
												Current	Change in	Foreign							and
									5		_	Year's	Book/	Exchange	Book/				Bond		Admini-
									Prior Year		Current	Other Than		Change in	Adjusted	Foreign	l		Interest/	Stated	strative
OLIOID.									Book/	Unrealized		Temporary	Carrying	Book	Carrying	Exchange			Stock	Con-	Symbol
CUSIP		1_ 1			Number of				Adjusted	Valuation	(Amor-	Impairment	Value	/Adjusted	Value at	Gain	Gain	Total Gain		tractual	/Market
Ident-	5	For-	Disposal	Name	Shares of	Consid-		Actual	Carrying	Increase/	tization)/	Recog-	(11 + 12 -	Carrying	Disposal	(Loss) on	(Loss) on	(Loss) on	Received	Maturity	Indicator
ification	Description	eign	Date	of Purchaser	Stock	eration	Par Value	Cost	Value	(Decrease)		nized	13)	Value	Date	Disposal	Disposal	Disposal	DuringYear	Date	(a)
36179Q-JS-1	GNMA Pool MA2073 MBS 3.500% 07/20/44		03/01/2019 . 03/01/2019 .	Paydown		49,564 35,918	49,564 35,918	51,802 38,157	51,764	0	(2,200)	0	(2,200)	0	49,564	0	0	0	287 232	07/20/2044	. 1
3622A2-Z8-8 912828-M9-8			03/26/2019	Paydown Nomura Securities		2,470,402	2,500,000	2, 492, 188	38,100 2,496,912	0	(2, 182)		(2, 182)	0	35,918 2,497,284	0	(26,882)	(26,882)		03/15/2044 11/30/2020	- 1
	Subtotal - Bonds - U.S. Governments	.]		. Nomara occurreres		2,555,884	2,585,482	2,582,147	2,586,776	0		0	(4,010)	0	2,582,766	0	(26,882)	(26,882)		XXX	XXX
	FHLMC Pool G11734 MBS 5,000% 05/01/20	1 1	_03/01/2019 _	Pavdown		3,709	3,709	3,716	3,704	0	(4,010)	0	5	0	3,709	0	(20,002)	(20,002)	31	05/01/2020	1
31283K-6J-2			03/01/2019	Paydown		1,917	1,917	1,903	1,911	0	6	0	6	0	1,917	0	0	0	16	10/01/2020	1
		.	03/01/2019 _	Paydown		8,726	8,726	8,941	8,927	0	(201)	0	(201)	0	8,726	0	0	0	51	07/01/2044	. 1
3128MM-AT-0	FHLMC Pool G18017 MBS 5.500% 10/01/19		03/01/2019	Paydown		1,343	1,343	1,388	1,344	0	(2)	Fō	(2)	0	1,343	0	Fō	ļ0	12	10/01/2019	- 1
3128MM-K2-8 312972-CL-4	FHLMC Pool G18312 MBS 4.000% 06/01/24 FHLMC Pool B19075 MBS 5.000% 04/01/20		03/01/2019 . 03/01/2019 .	Paydown		17,143 2,104	17 , 143 2 , 104	18,311	17,845 2.098	0	(702)	0	(702)	0	17 , 143 2 , 104	0	0	0	113	06/01/2024 04/01/2020	- 1
312972-NM-0	FHLMC Pool B19396 MBS 5.000% 04/01/20		03/01/2019 _	Paydown		1,991	1,991	1,995	1,989	n	2	0	2	0	1,991	0	0	0	18	05/01/2020	1
3132L8-SW-8	FHLMC Pool V83233 MBS 4.000% 06/01/47		03/01/2019	Paydown				8,392	8,387	0	(260)	0	(260)	0	8,126	0	0	0	53	06/01/2047	1
3132L9-Y8-2	FHLMC Pool V84335 MBS 4.500% 06/01/48		03/01/2019 _	Paydown		25,824	25,824	26,611	26,610	0	(786)	0	(786)	0	25,824	0	0	0	205	06/01/2048	. 1
31335A-U5-5			03/01/2019 .	Paydown		14,984	14,984	15,482	15,469	0	(485)	0	(485)	0	14,984	0	0	0	88	10/01/2045	. 1
31335A-WU-8 31335B-C9-5	FHLMC Pool G60659 MBS 3.500% 08/01/46 FHLMC Pool G60996 MBS 3.500% 05/01/47		03/01/2019 . 03/01/2019 .	Paydown		9,891 35,163	9,891	9,955	9,953		(62)	L0	(62)	0	9,891	0	0	0	60	08/01/2046	- 1
31335B-DF-0	FHLMC Pool G61002 MBS 4.000% 05/01/47		03/01/2019 .	Paydown		27,221	35, 163 27, 221				(1,302)		(1,302)		35, 163 27, 221	0			206 209	05/01/2047 05/01/2047	1
3136AC-RC-7	FNMA FNR 2013-15 QD RMBS 3.000% 12/25/38		03/01/2019	Paydown		13,214	13,214	13,891	13,456	0	(243)	0	(243)	0	13,214	0	0	0	60	12/25/2038	1
3136AD-EF-2	FNMA FNR 2013-36 AG RMBS 3.000% 12/25/36		03/01/2019 _	Paydown		15,337	15,337	16, 172	15,628	0	(291)	0	(291)	0	15,337	0	0	0	79	12/25/2036	. 1
31371L-WN-5			03/01/2019 _	Paydown		4,063	4,063	4,224	4,071	0	(9)	0	(9)	0	4,063	0	0	0	33	11/01/2019	. 1
31371M-CA-3 3138A5-ZL-9			03/01/2019 . 03/01/2019 .	Paydown		981 37,367	98137,367	968 39, 154		0	(1,063)	L	(1,063)	0	981 37,367	0	L	0	8	07/01/2020 02/01/2026	. 1
3138A6-AK-6			03/01/2019 .	Paydown		29,828	29,828	30, 161	30,001	0	(1,003)	0	(173)	0	29.828	0	0	0	167	01/01/2026	1
3138AW-NM-1	FNMA Pool AJ4895 MBS 4.000% 01/01/42		_03/01/2019	Paydown		12,423	12,423	13,150	13, 129	0	(706)	0	(706)		12,423	0	0	0	83	_01/01/2042	1
3138E0-RK-7	FNMA Pool AJ7689 MBS 4.000% 12/01/41		03/01/2019	Paydown		18,624	18,624	19,427	19,359	0	(734)	0	(734)		18,624	0	0	0	118	12/01/2041	. 1
3138EH-BN-1	FNMA Pool AL0944 MBS 3.000% 11/01/26		03/01/2019 .	Paydown		32,061	32,061		32,814	0	(754)	0	(754)	0	32,061	0	0	0	164	11/01/2026	. 1
3138EJ-XZ-6 _3138EK-2D-6	FNMA Pool AL2495 MBS		03/01/2019 . 03/01/2019 .	Paydown		9,001 20,248	9,001 20,248	9,583 21,533	9,549 21,460		(548)	0	(548)	0	9,001 20.248	0	0	0	73 140	03/01/2042 12/01/2042	. 1
3138EQ-FH-0	FNMA Pool AL7367 MBS 4.500% 12/01/42		03/01/2019 .	Paydown		12,645	12,645	13,702	13,644	0	(1,212)	0	(1,212)	0	12,645	0	0	0	77	01/01/2042	1
3138ER-2F-6	FNMA Pool AL9773 MBS 3.000% 01/01/47		03/01/2019 .	Paydown		14,713	14,713	14,794	14,791	0	(78)	0	(78)		14,713	0	0	0	78	01/01/2047	1
3138ER-R4-4	FNMA Pool AL9506 MBS 3.000% 11/01/46		03/01/2019 _	Paydown		10,048	10,048	9,945	9,947	0	101	0	101	0	10,048	0	0	0	45	11/01/2046	. 1
3138MK-4P-8			03/01/2019 _	Paydown		7,306	7,306	7,681	7,654	0	(349)	0	(349)	0	7,306	0	0	0	43	11/01/2042	. 1
3138WH-KJ-0 3138WH-LN-0	FNMA Pool AS7496 MBS 3.000% 07/01/46 FNMA Pool AS7532 MBS 3.000% 07/01/46		03/01/2019 . 03/01/2019 .	Paydown		12,578 16,325	12,57816,325	12,530	12,530		47 62	0	47 62	0	12,578 16,325	0	0	0	54 88	07/01/2046 07/01/2046	- 1
3138X0-MT-2	FNMA Pool AU1269 MBS 3.000% 07/01/48		03/01/2019 .	Paydown		35,006	35,006	35,966	35,697	0	(691)	0	(691)	0	35,006	0	0	0	165	07/01/2046	1
3138YV-6F-1	FNMA Pool AZ4469 MBS 3.500% 08/01/45		03/01/2019 _	Paydown		24,065	24,065	24,923	24,877	0	(812)	0	(812)	0	24,065	0	0	0	90	08/01/2045	1
31405K-BZ-3	FNMA Pool 791256 MBS 5.500% 09/01/19		03/01/2019	Paydown		5,006	5,006	5, 128	5,001	٥	5	0	5	0	5,006	0	0	0	46	09/01/2019	. 1
31407M-P3-3 31407N-FK-4			03/01/2019 .	Paydown		3,526 1.681	3,526 1,681	3,489	3,507	ō	19	0	19	ō	3,526	0	0	ō	33	12/01/2020	- 1
3140/N-FK-4 31408E-VN-9			03/01/2019	Paydown		1,681	1,681	1,833	1,671 1,843	<u>0</u>	11	0 n	11	0 n	1,681 1.853	0 n	0 n	0 n	14	09/01/2020	1
3140FB-EF-3			03/01/2019	Paydown		75, 114	75, 114	79,281	79,123	0	(4,009)	0	(4,009)	0	75,114	0	0	0	452	08/01/2046	1
3140J6-CK-1	FNMA Pool BM1873 MBS 3.500% 09/01/47		03/01/2019 .	Paydown		8,345	8,345	8,302	8,302	0	43	0	43	0	8,345	0	0	0	45	09/01/2047	. 1
3140J7-6D-2	FNMA Pool BM3567 MBS 4.000% 09/01/47		03/01/2019	Paydown		18,083	18,083	18,508	18,501	0	(418)	0	(418)	0	18,083	0	0	0	123	09/01/2047	. 1
3140J8-BR-3 3140Q8-WW-1	FNMA Pool BM3647 MBS		03/01/2019 _	Paydown		17,068	17,068	17,929	17,916	0	(848)	0	(848)	0	17,068 34.093	0	0	0	128 243	02/01/2047 04/01/2048	- 1
3140Q8=WW=1	FNMA Pool CA1560 MBS		03/01/2019 03/01/2019	Paydown		7.644	34,093 7.644	35,761 7,634	35,735 7,624	n	(1,642)	n	(1,642)	n		n	n	n	243	06/01/2048 06/01/2021	1
31410L-C5-9	FNMA Pool 890292 MBS 4.500% 00/01/21		03/01/2019 .	Paydown		6,666	6,666	7,219	7,174	0	(508)	0	(508)	0	6,666	0	0	0	52	01/01/2041	1
31416W-T3-6	FNMA Pool AB1469 MBS 4.500% 09/01/40		03/01/2019 _	Paydown		7,919	7,919	8,646	8,600	0	(681)	0	(681)	0	7,919	0	0	0	71	09/01/2040	. 1
31416W-ZW-5			03/01/2019 _	Paydown		11,932	11,932	12,669	12,621	0	(689)	0	(689)	0	11,932	0	0	0	57	10/01/2040	- 1
31417B-HL-4 31418P-S7-1	FNMA Pool AB4734 MBS 3.000% 03/01/27 FNMA Pool AD2341 MBS 4.500% 03/01/40		03/01/2019 . 03/01/2019 .	Paydown		38,392 7,674	38,3927,674	40,143 8,214	39,531	ō	(1, 139)	······ō	(1, 139)			0	······ō	ļō	217 57	03/01/2027 03/01/2040	- 1
31418P-S7-1	FNMA Pool AD2341 MBS		03/01/2019 _	Paydown						u	(494)	n	(494)	u			n	n	57	11/01/2040	1
31419B-PY-5	FNMA Pool AE1338 MBS 3.500% 08/01/25		_03/01/2019 _	Paydown		25,673	25,673	25,913	25,790	0	(1,033)	0	(1,093)	0	25,673	0	0	0	179	08/01/2025	1
	FNMA Pool AE2759 MBS 3.500% 08/01/26		03/01/2019	Paydown		2,551	2,551	2,618	2,591	0	(40)	0	(40)	0	2,551	0	0	0	15	08/01/2026	. 1
0.400==	NEW YORK ST DORM Rev Bond Cont Call 5.250%		00 (45 : : :							_				_		_				00/45/	455
649902-XN-8	02/15/22	1	02/15/2019	Call 100 0000	1	600 000	600 000	691 968	601 626	. 0	(1.626)	. 0	(1.626)		600 000	. 0	. 0		15 750	02/15/2022	1.1FF

SCHEDULE D - PART 4

					Show All Lo	ng-Term Bo	onds and Sto	ck Sold, Red	deemed or C	Otherwise D	isposed o	of During t	he Current	Quarter							
1	2	3	4	5	6	7	8	9								17	18	19	20	21	22
										11	12	13	14	15							NAIC
																					Desig-
													Total	Total							nation
												Current	Change in	Foreign	Doole				Dond		and
									Prior Year		0	Year's	Book/	Exchange	Book/	Eoroign			Bond Interest/	Stated	Admini- strative
									Book/	Liproplized	Current Year's	Other Than		Change in	Adjusted Carrying	Foreign Exchange	Realized		Stock	Con-	Symbol
CUSIP					Number of				Adjusted	Unrealized Valuation	(Amor-	Temporary Impairment		Book /Adjusted	Value at	Gain	Gain	Total Gain	Dividends	tractual	/Market
Ident-		For-	Disposal	Name	Shares of	Consid-		Actual	Carrying	Increase/	tization)/	Recog-	(11 + 12 -	Carrying	Disposal	(Loss) on	(Loss) on	(Loss) on	Received	Maturity	
ification	Description	eign	Date	of Purchaser	Stock	eration	Par Value	Cost	Value		Accretion	nized	13)	Value	Date	Disposal	Disposal	Disposal	DuringYear	Date	(a)
3199999. S	Subtotal - Bonds - U.S. Special Reven	ues			1	1,375,374	1,375,374	1,497,799	1,402,473	0	(27, 101)	0	(27, 101)	0	1,375,374	. 0	. 0	. 0	20,526	XXX	XXX
	AmeriCredit Auto AMCAR 2017-2 A3 ABS 1.980%																				1
03065G-AD-2	12/20/21	!	03/18/2019	Paydown		11, 114	11,114	11,112	11, 113		1	0	ļ1	0	11,114	0	0	0	55	12/20/2021 _	1FE
12531Y-AP-3	CFCRE COMMERCIAL CFCRE 2016-C4 AHR CMBS 3.121% 05/10/58	1 1	03/01/2019	Paydown		3,445	3,445	3,339	3,356	0	89	0	89	0	3,445	0	0	0	19	05/10/2058 .	1FM
	Dell Equipment F DEFT 2017-1 A3 ABS Prv Plc		20, 0 1, 20 10	T uy domi		, , , ,	,														
24703F-AC-0	2.140% 04/22/22		03/22/2019	Paydown		33,373	33,373	33,371	33,372		1	0	1	0	33,373	0	0	0	121	04/22/2022 _	1FE
30231G-AD-4	EXXON MOBIL CORP Corp Note MW 1.819% 03/15/19		03/15/2019	Maturity		1,000,000	1,000,000	1,000,000	1,000,000	n	n	n	n	n	1,000,000	n	n	n	9,095	03/15/2019 .	1FF
4	Synchrony Credit GEMNT 2012-2 A ABS 2.220%					, 500,000															
36159J-CV-1	01/18/22		01/15/2019	Paydown		550,000	550,000	549,799	549,999	0	1	0	1	0	550,000	0	0	0	1,018	01/18/2022 _	1FE
36254A-AD-6	GM Financial Sec GMCAR 2017-1A A3 ABS Prv Plc	Ι	03/16/2019	Boudown		27,360	27,360	27,356	27,358		0		,	0	27,360	0	0		00	10/18/2021 .	1FE
30234A-AD-0	1.780% 10/18/21	····	J3/ 10/ 20 19	Paydown		21,300	21,300	21,330	21,330		2				21,300				88	10/ 10/ 2021 .	. IFE
38013M-AB-2	1.720% 01/21/20		03/20/2019	Paydown			87,005		87,001	0	4	0	4	0	87,005	0	0	0	258	_01/21/2020 _	1FE
440001 45 0	HARLEY-DAVIDSON Corp Note MW Prv Plc 2.150%	l I.				200 250	040.000	200 545	202 224						202 227		(4.054)	(4.054)	0.050	00 (00 (0000	455
41283L-AF-2	02/26/20 HARLEY-DAVIDSON Corp Note MW Prv Plc 2.400%		J3/26/2019	Barclays Group Inc		208,253	210,000	209,515	209,884		24	0	24	0	209,907	0	(1,654)	(1,654)	2,659	02/26/2020 .	. 1FE
41283L-AN-5	06/15/20		03/26/2019	Mesirow Financial		691,971	700,000	699,804	699,929	0	11	0	11	0	699,940	0	(7,969)	(7,969)	4,807	_06/15/2020 _	1FE
	Honda Auto Recei HAROT 2015-4 A3 ABS 1.230%																				
43814L-AC-3	09/23/19		01/21/2019	Paydown		13,374	13,374	13,372	13,374	0	0	0	0	0	13,374	0	0	0	14	09/23/2019 .	1FE
44891Q-AB-8	Hyundai Auto Lea HALST 2017-C A2A ABS Prv Plc 1.890% 03/16/20	1 1	03/15/2019	Paydown		62, 110	62,110	62,105	62, 108	0	2	0	2	0	62,110	0	0	0	202	03/16/2020 _	1FE
	JPMBB COMMERCIAL JPMBB 2013-C12 A4 CMBS		207 107 20 10																		
46639N-AP-6	3.363% 07/15/45		03/01/2019	Paydown					90 , 195	0	(340)	0	(340)	0		0	0	0	698	07/15/2045 .	1FM
46643A-BB-8	JPMBB COMMERCIAL JPMBB 2014-C23 A2 CMBS 3.181% 09/15/47	l .	03/01/2019	Paydown		52,742	52,742	54,324	52,830	0	(88)		(88)	0	52,742	0	0		281	09/15/2047 .	1EM
	JOHNSON&JOHNSON Corp Note Call 2.250%		00/01/2010	i ayuomi		JE, 142	JZ,172	54,024	,22,000		(00)		(00)		52,142				201	90/ 10/ 204/ .	
478160-CD-4	03/03/22		03/26/2019	Pershing		697,039	700,000	698,096	698,768	0	89	0	89	0	698,857	0	(1,818)	(1,818)		03/03/2022 .	1FE
470400 014	JOHNSON&JOHNSON Corp Note Call MW 2.625%	l I.	00 /00 /0040	HO David		000 070	000 000	700.004	700 010		•			0	700 040		157	457	14 750	04 /45 /0005	100
478160-CJ-1	01/15/25		03/26/2019	US Bank		800,072	800,000	799,864	799,912			0	s	0	799,916	0	157	157	14,758	01/15/2025 .	. IFE
532457-BQ-0			03/26/2019	Goldman Sachs		109,900	110,000	109,834	109,886		8	0	8	0	109,894	0	6	6	955	05/15/2022 .	1FE
	Public Service N PSNH 2018-1 A1 ABS 3.094%	l I.								_			_	_		_	_	_			
69363P-AA-8	02/01/26SAN DIEGO G & E Corp Note MW Pro-Rata Sink		02/01/2019	Paydown		19,538	19,538	19,538	19,538	0	0	0	0	0	19,538	0	0	0	442	02/01/2026 _	1FE
797440-BT-0	1.914% 02/01/22		02/01/2019	Paydown		17,856	17,856	17,856	17,856	0	0	0	0	0	17,856	0	0	0	171	02/01/2022 .	1FE
	Santander Retail SRT 2017-A A2A ABS Prv Plc																				
	2.020% 03/20/20		03/20/2019	Paydown		134,696	134,696	134,681	134,690 859,553	0	6 24	0	6	0	134,696	0	0	0	476	03/20/2020 .	
88579Y-AX-9	3M CO Corp Note Call MW 2.250% 03/15/23 Toyota Auto Rece TAOT 2017-A A3 ABS 1.730%		03/26/2019	Wachovia Bank		850, 170	860,000	859,432	553	}	24	0	24	0	859,577	0	(9,407)	(9,407)	10,374	03/15/2023 .	1FE
89238M-AD-0	02/16/21		03/15/2019	Paydown		38,794	38,794	38,790			2	0	2	0	38,794	0	0	0	110	02/16/2021 .	1FE
004704 45 5	UNILEVER CAPITAL Corp Note MW 2.200%			l.,		405.055				_				_	405.555	_					
904764-AQ-0	03/06/19WF-RBS COMMERCIA WFRBS 2013-C14 ASB CMBS		03/06/2019	Maturity		125,000	125,000	123,566	124,951		49	0	49	0	125,000	0	0	l0	1,375	03/06/2019 _	. IFE
92890P-AF-1	2.977% 06/15/46	l	03/01/2019	Paydown		26,486	26,486	27,503	26,949	0	(463)	0	(463)	0	26,486	0	0	0	136	06/15/2046 .	1FM
	World Omni Auto WOART 2015-B A3 ABS 1.490%																				
98160Y-AD-7	12/15/20		03/15/2019	Paydown		105,748	105,748	105,729	105,747	0	1	0	1	0	105,748	0	0	0	261	12/15/2020 _	1FE
04014W-AJ-4	Ares Ltd ARES 2014-1A A1R CLO Prv Plc 3.963% 04/17/26	n (01/17/2019	Paydown		57 , 138	57 , 138	57 , 138	57, 138	0	n	n	n	n	57 , 138	n	n	n	531	04/17/2026 .	1FE
	Octagon Inv Prtners OCT21 2014-1A A1AR CLO		, 11, 2010	,			, 100	, 100	, 130						, 100						4
	PRV PLC 4.043% 11/14/26		02/14/2019	Paydown		590,000	590,000	590,000	590,000	0	0	0	0	0	590,000	0	0	0	5,977	11/14/2026 _	
	Subtotal - Bonds - Industrial and Misce	llaneou	s (Unaffili	ated)		6,403,039	6,425,634	6,423,873	6,424,300	0	(574)	0	(574)	0	6,423,725	0	(20,685)	(20,685)	63,850	XXX	XXX
	otal - Bonds - Part 4					10,334,297	10,386,490	10,503,819	10,413,549	0	(31,685)	0	(**,,,	0	10,381,865	0	(,,	(47,567)	97,953	XXX	XXX
8399998. T	otal - Bonds - Part 5					XXX	XXX	XXX	XXX	XXX	XXX	XXX	XXX	XXX	XXX	XXX	XXX	XXX	XXX	XXX	XXX

SCHEDULE D - PART 4

Show All Long-Term Bonds and Stock Sold, Redeemed or Otherwise Disposed of During the Current Quarter

	1 2 3 4 5 6 7 8 9 10 Change In Book/Adjusted Carrying Value 16 17 18 19 20 21 22																				
1	2	3	4	5	6	7	8	9	10	Cł	nange In Bo	ok/Adjusted	Carrying Va	lue	16	17	18	19	20	21	22
										11	12	13	14	15							NAIC
																					Desig-
													Total	Total							nation
												Current	Change in								and
												Year's	Book/	Exchange	Book/				Bond		Admini-
									Prior Year		0				Adjusted	Foreign			Interest/	Stated	-
												Other Than	,	Change in	,	Foreign	D				strative
011010										Unrealized		Temporary	, ,	Book	Carrying	Exchange		-	Stock	Con-	Symbol
CUSIP		_			Number of				Adjusted	Valuation	(Amor-	Impairment		/Adjusted	Value at	Gain	Gain	Total Gain	Dividends	tractual	/Market
ldent-		For-	Disposal	Name	Shares of	Consid-		Actual	Carrying	Increase/	tization)/	Recog-	(11 + 12 -	Carrying	Disposal	(Loss) on	(Loss) on	(Loss) on	Received	Maturity	Indicator
ification	Description	eign	Date	of Purchaser	Stock	eration	Par Value	Cost	Value	(Decrease)	Accretion	nized	13)	Value	Date	Disposal	Disposal	Disposal	DuringYear	Date	(a)
8399999.	Гotal - Bonds					10,334,297	10,386,490	10,503,819	10,413,549	0	(31,685)	0	(31,685)	0	10,381,865	0	(47,567)	(47,567)	97,953	XXX	XXX
8999997.	Total - Preferred Stocks - Part 4					0	XXX	0	0	0	0	0	0	0	0	0	0	0	0	XXX	XXX
8999998.	Total - Preferred Stocks - Part 5					XXX	XXX	XXX	XXX	XXX	XXX	XXX	XXX	XXX	XXX	XXX	XXX	XXX	XXX	XXX	XXX
8999999.	Total - Preferred Stocks					0	XXX	0	0	0	0	0	0	0	0	0	0	0	0	XXX	XXX
000000-00-0	UHC Liquidity Pool Pro Rata Share Portion		03/29/2019	JP Morgan Pool	300,028,722.000	300,028,722		300,028,722	11,621,975	0	0	0	0	0	300,028,722	0	0	0	148,473		L
9099999.	Subtotal - Common Stocks - Industria	I and I	Miscellaneou	us (Unaffiliated)		300,028,722	XXX	300,028,722	11,621,975	0	0	0	0	0	300,028,722	0	0	0	148,473	XXX	XXX
9799997.	Total - Common Stocks - Part 4					300,028,722	XXX	300,028,722	11,621,975	0	0	0	0	0	300,028,722	0	0	0	148,473	XXX	XXX
9799998.	Total - Common Stocks - Part 5					XXX	XXX	XXX	XXX	XXX	XXX	XXX	XXX	XXX	XXX	XXX	XXX	XXX	XXX	XXX	XXX
9799999.	Total - Common Stocks					300,028,722	XXX	300,028,722	11,621,975	0	0	0	0	0	300,028,722	0	0	0	148,473	XXX	XXX
9899999.	Total - Preferred and Common Stocks	s				300,028,722	XXX	300,028,722	11,621,975	0	0	0	0	0	300,028,722	0	0	0	148,473	XXX	XXX
9999999 -	Totals					310,363,019	XXX	310,532,541	22,035,524	0	(31,685)	0	(31,685)	0	310,410,587	0	(47,567)	(47,567)	246,426	XXX	XXX

⁽a) For all common stock bearing the NAIC market indicator "U" provide: the number of such issues.....

Schedule DB - Part A - Section 1 - Options, Caps, Floors, Collars, Swaps and Forwards Open NONE

Schedule DB - Part B - Section 1 - Futures Contracts Open NONE

Schedule DB - Part B - Section 1B - Brokers with whom cash deposits have been made **NONE**

Schedule DB - Part D - Section 1 - Counterparty Exposure for Derivative Instruments Open NONE

Schedule DB - Part D-Section 2 - Collateral for Derivative Instruments Open - Pledged By **NONE**

Schedule DB - Part D-Section 2 - Collateral for Derivative Instruments Open - Pledged To **NONE**

Schedule DL - Part 1 - Reinvested Collateral Assets Owned **NONE**

Schedule DL - Part 2 - Reinvested Collateral Assets Owned NONE

SCHEDULE E - PART 1 - CASH

1	2	3	4	5	Book Balance at End of Each Month During Current Quarter			9
			Amount of	Amount of	6	7	8	1
			Interest Received					
		Rate of	During Current	at Current				
Depository	Code	Interest	Quarter	Statement Date	First Month	Second Month	Third Month	*
JP Morgan Chase New York, NY					10 , 404	9,862	9,599	XXX
Bank of America Charlotte, NC					(1, 139, 472)	(1,202,471)	(2, 130, 887)	XXX
Bank of NY Mellon New York, NY							1 , 143	XXX
0199998. Deposits in depositories that do not								
exceed the allowable limit in any one depository (See								
instructions) - Open Depositories	XXX	XXX						XXX
0199999. Totals - Open Depositories	XXX	XXX	0	0	(1,127,630)	(1, 191, 664)	(2, 120, 145)	XXX
0299998. Deposits in depositories that do not								
exceed the allowable limit in any one depository (See								
instructions) - Suspended Depositories	XXX	XXX						XXX
0299999. Totals - Suspended Depositories	XXX	XXX	0	0	0	0	0	XXX
0399999. Total Cash on Deposit	XXX	XXX	0	0	(1, 127, 630)	(1, 191, 664)	(2,120,145)	XXX
0499999. Cash in Company's Office	XXX	XXX	XXX	XXX				XXX
	·							
	}	 						
	·							
					(4.407.000)	(4.404.604)	(0.400.445)	
0599999. Total - Cash	XXX	XXX	0	0	(1,127,630)	(1, 191, 664)	(2,120,145)	XXX

SCHEDULE E - PART 2 - CASH EQUIVALENTS

Show Investments Owned End of Current Quarter

Show Investments Owned End of Current Quarter											
1	2	3	4	5	6	7	8	9			
						Book/Adjusted	Amount of Interest	Amount Received			
CUSIP	Description	Code	Date Acquired	Rate of Interest	Maturity Date	Carrying Value	Due and Accrued	During Year			
US Treasury Bill	·		03/26/2019	2.400	04/23/2019	5,791,493	0	1,544			
0199999. Subtotal - Bonds - U.S. Government	ts - Issuer Obligations					5,791,493	0	1,544			
0599999. Total - U.S. Government Bonds						5,791,493	0	1,544			
1099999. Total - All Other Government Bonds						0	0	0			
1799999. Total - U.S. States, Territories and P						0	0	0			
2499999. Total - U.S. Political Subdivisions Bo	0	0	0								
3199999. Total - U.S. Special Revenues Bond						0	0	0			
	389999. Total - Industrial and Miscellaneous (Unaffiliated) Bonds										
4899999. Total - Hybrid Securities						0	0	0			
5599999. Total - Parent, Subsidiaries and Affil	0	0	0								
6099999. Subtotal - SVO Identified Funds						0	0	0			
6599999. Subtotal - Bank Loans						0	0	0			
7799999. Total - Issuer Obligations						5,791,493	0	1,544			
7899999. Total - Residential Mortgage-Backet						0	0	0			
7999999. Total - Commercial Mortgage-Backe	ed Securities					0	0	0			
8099999. Total - Other Loan-Backed and Struc	ctured Securities					0	0	0			
8199999. Total - SVO Identified Funds						0	0	0			
8299999. Total - Bank Loans						0	0	0			
8399999. Total Bonds						5,791,493	0	1,544			
31607A-70-3 Fidelity FIDELITY GOVT MMKT FRGXX			03/01/2019	0.000		2, 156	0	12			
31846V-56-7 First American Government Obligations	Fund Z		03/01/2019	0.000		119,086	0	671			
665278-70-1 Northern Inst Govt Select Port			03/27/2019	0.000		6,040,410	0	14,788			
8699999. Subtotal - All Other Money Market M	futual Funds					6,161,652	0	15,471			
8899999 - Total Cash Equivalents						11,953,145	0	17,015			