

HEALTH QUARTERLY STATEMENT

AS OF MARCH 31, 2018 OF THE CONDITION AND AFFAIRS OF THE

UnitedHealthcare of New England, Inc.

NAIO Organized under the Laws of		Prior)		0 Number05-0413469
-	Rilode		_ , State of Domicile or Port of E	illy Ri
Country of Domicile			es of America	
Licensed as business type: _		Health Maintena	nce Organization	
Is HMO Federally Qualified? \	/es[] No[X]			
Incorporated/Organized	11/14/1984		Commenced Business	12/27/1984
Statutory Home Office	475 Kilvert Street,			/arwick , RI, US 02886-1392
	(Street and Nu	,	` ,	Fown, State, Country and Zip Code)
Main Administrative Office			rive, 5th Floor d Number)	
(0)	Shelton , CT, US 06484	·	·	203-447-4444
(City or	Fown, State, Country and Zip C	,	(Are	ea Code) (Telephone Number)
Mail Address	4 Research Drive, 5th I (Street and Number or P.		,(City or]	Shelton , CT, US 06484 Fown, State, Country and Zip Code)
Driver and a setting of Deeler and	•	,	. ,	iomi, ciate, country and zip coucy
Primary Location of Books and			Orive, 5th Floor ad Number)	
(City or	Shelton , CT, US 06484 Town, State, Country and Zip C	ode)	,(Are	203-447-4444 ea Code) (Telephone Number)
, ,	rown, ciato, country and zip c	•	,	ac edde) (Talephone Nambol)
Internet Website Address		www.unitean	ealthcare.com	
Statutory Statement Contact		James Dewey Name)	·	203-447-4444 (Area Code) (Telephone Number)
	joseph_j_dewey@uhc.com		, <u> </u>	203-447-4451
	(E-mail Address)			(FAX Number)
Donni do est	Ctanhan Jah		CERS	Debort Worth Oberrander
President Secretary	Stephen Johr Christina Regina F		 Chief Financial Officer	
Steven Marc Burstein Heather Anastasia Lang Jac	, Assistant Secretary obsen, Assistant Secretary	Patrice Evelyn Cooper, Ope	HER Vice President, Medicaid rations 1, Chief Executive Officer	Nyle Brent Cottington, Vice President Jessica Leigh Zuba, Assistant Secretary
Patrice Eve	lyn Cooper		OR TRUSTEES John Farrell	Dennis Patrick O'Brien
State of County of	Rhode Island Kent	SS:		
all of the herein described ass statement, together with related condition and affairs of the said in accordance with the NAIC A rules or regulations require d respectively. Furthermore, the	ets were the absolute property d exhibits, schedules and expla I reporting entity as of the repor innual Statement Instructions a differences in reporting not rel scope of this attestation by the	of the said reporting entit nations therein contained, a ting period stated above, a nd Accounting Practices a ated to accounting practic e described officers also in	y, free and clear from any liens of annexed or referred to, is a full an nd of its income and deductions to derocedures manual except to ses and procedures, according cludes the related corresponding	rting entity, and that on the reporting period stated above or claims thereon, except as herein stated, and that this d true statement of all the assets and liabilities and of the herefrom for the period ended, and have been completed the extent that: (1) state law may differ; or, (2) that state to the best of their information, knowledge and belief electronic filing with the NAIC, when required, that is an per requested by various regulators in lieu of or in addition
Stephen John F President	arrell	_	na Palme-Krizak retary	
Subscribed and sworn to before 30 day of		2018	a. Is this an original filing? b. If no, 1. State the amendmen 2. Date filed	nt number

Claudette I. Levesque Notary Public - State of Rhode Island May 14, 2019

ASSETS

	_		Current Statement Date		4
		1 Assets	2 Nonadmitted Assets	3 Net Admitted Assets (Cols. 1 - 2)	December 31 Prior Year Net Admitted Assets
1	Dondo	212,491,031		212,491,031	
1.	Bonds	212,491,031		212,491,031	210,203,003
2.	Stocks:				•
	2.1 Preferred stocks				
	2.2 Common stocks	116,642,094		116,642,094	52,576,719
3.	Mortgage loans on real estate:				
	3.1 First liens			0	0
	3.2 Other than first liens.			0	0
4.	Real estate:				
	4.1 Properties occupied by the company (less \$				
	encumbrances)			0	0
	4.2 Properties held for the production of income (less			-	
	·			0	0
	,				0
	4.3 Properties held for sale (less \$				
	encumbrances)			0	0
5.	Cash (\$(849,867)), cash equivalents				
	(\$4,450,152) and short-term				
	investments (\$0)	3.600.285		3.600.285	1.527.465
6.	Contract loans (including \$ premium notes)				
7.	Derivatives				0
8.	Other invested assets				0
9.	Receivables for securities				0
10.	Securities lending reinvested collateral assets				
11.	Aggregate write-ins for invested assets				
12.	Subtotals, cash and invested assets (Lines 1 to 11)	332,733,410	0	332,733,410	264 , 367 , 189
13.	Title plants less \$ charged off (for Title insurers				
	only)			0	0
14.	Investment income due and accrued	1,137,646		1,137,646	1,174,329
15.	Premiums and considerations:	, ,		, ,	, ,
10.	15.1 Uncollected premiums and agents' balances in the course of collection.	8 011 540	335 366	7 676 183	7 206 714
			000,000	7 ,070, 100	7,200,714
	15.2 Deferred premiums, agents' balances and installments booked but				
	deferred and not yet due (including \$				•
	earned but unbilled premiums)			0	0
	15.3 Accrued retrospective premiums (\$				
	contracts subject to redetermination (\$34,055,024)	34,055,024		34,055,024	23,560,854
16.	Reinsurance:				
	16.1 Amounts recoverable from reinsurers	375,404		375,404	917,439
	16.2 Funds held by or deposited with reinsured companies			0	0
	16.3 Other amounts receivable under reinsurance contracts	47.999		47,999	0
17.	Amounts receivable relating to uninsured plans		61,202	653,785	1,351,442
18.1	Current federal and foreign income tax recoverable and interest thereon		0	0	4.107.209
	Net deferred tax asset				3,657,760
19.	Guaranty funds receivable or on deposit				0
20.	Electronic data processing equipment and software			0	0
21.	Furniture and equipment, including health care delivery assets				
	(\$				0
22.	Net adjustment in assets and liabilities due to foreign exchange rates			0	0
23.	Receivables from parent, subsidiaries and affiliates			0	0
24.	Health care (\$26,203,406) and other amounts receivable	32,321,232	6, 117,826	26,203,406	20,050,971
25.	Aggregate write-ins for other than invested assets	640	640	0	0
26.	Total assets excluding Separate Accounts, Segregated Accounts and				
	Protected Cell Accounts (Lines 12 to 25)	413, 160, 132	6,515,034	406,645,098	326,393,907
27.	From Separate Accounts, Segregated Accounts and Protected Cell				
	Accounts			0	0
28.	Total (Lines 26 and 27)	413, 160, 132	6,515,034	406,645,098	326,393,907
	DETAILS OF WRITE-INS				
1101.					
1102.					
1103.					
1198.	Summary of remaining write-ins for Line 11 from overflow page		0	0	0
1199.	Totals (Lines 1101 through 1103 plus 1198)(Line 11 above)	0	0	0	0
	i i i ii ii ii		640	2	
2501.	Prepaid Receivables				0
2502.					
2503.					
2598.	Summary of remaining write-ins for Line 25 from overflow page	0	0	0	0
2599.	Totals (Lines 2501 through 2503 plus 2598)(Line 25 above)	640	640	0	0

LIABILITIES, CAPITAL AND SURPLUS

			Current Period		Prior Year
		1 Covered	2 Uncovered	3 Total	4 Total
1 1	Claims unpaid (less \$920,337 reinsurance ceded)		Uncovered		98.791.096
	Claims unpaid (less \$920,337 reinsurance ceded)			, ,	3,912,050
	Unpaid claims adjustment expenses			1, 122, 911	, ,
	Aggregate health policy reserves, including the liability of	1, 122,011		1, 122,011	
7. /	\$				
	Health Service Act	20 083 046		20 083 046	18,277,441
5. /	Aggregate life policy reserves			0	0
	Property/casualty unearned premium reserve			0	0
	Aggregate health claim reserves			695,992	738,039
	Premiums received in advance				59, 194, 373
	General expenses due or accrued				6,338,586
	Current federal and foreign income tax payable and interest thereon	20,701,031		20,701,001	0,000,000
	(including \$0 on realized gains (losses))	2 520 106		2,539,196	0
	Net deferred tax liability			0	0
	Ceded reinsurance premiums payable				1.068.238
	Amounts withheld or retained for the account of others				162,925
	Remittances and items not allocated				14,880
		10,072		13,072	14,000
	Borrowed money (including \$ current) and				
'	interest thereon \$ (including			0	0
45	\$ current)			0 000 463	6,042,024
	Amounts due to parent, subsidiaries and affiliates				
	Derivatives				0
	Payable for securities				0
	Payable for securities lending			0	0
19. F	Funds held under reinsurance treaties (with \$				
	authorized reinsurers, \$ unauthorized			0	
	reinsurers and \$ certified reinsurers)			0	0
20. F	Reinsurance in unauthorized and certified (\$				
	companies				0
	Net adjustments in assets and liabilities due to foreign exchange rates				0
	Liability for amounts held under uninsured plans	27,188,766		27, 188, 766	17,018,808
	Aggregate write-ins for other liabilities (including \$16,860				
	current)	,		16,860	
	Total liabilities (Lines 1 to 23)		0		
	Aggregate write-ins for special surplus funds			0	21,259,771
	Common capital stock				
	Preferred capital stock				
	Gross paid in and contributed surplus				
	Surplus notes				
	Aggregate write-ins for other than special surplus funds				
	Unassigned funds (surplus)	XXX	XXX	84,163,695	74,743,334
	Less treasury stock, at cost:				
3	32.1 shares common (value included in Line 26				
	\$	XXX	XXX		
3	32.2 shares preferred (value included in Line 27				
	\$				
	Total capital and surplus (Lines 25 to 31 minus Line 32)	XXX	XXX		113,865,940
34.	Total liabilities, capital and surplus (Lines 24 and 33)	XXX	XXX	406,645,098	326,393,907
ı	DETAILS OF WRITE-INS				
2301. l	Unclaimed Property	16,860		16,860	3,561
2302					
2398.	Summary of remaining write-ins for Line 23 from overflow page	0	0	0	0
2399.	Totals (Lines 2301 through 2303 plus 2398)(Line 23 above)	16,860	0	16,860	3,561
	Section 9010 ACA Subsequent Fee Year Assessment		XXX		21,259,771
2502		XXX	XXX		
2503		xxx	XXX		
2598.	Summary of remaining write-ins for Line 25 from overflow page	xxx	xxx	0	0
	Totals (Lines 2501 through 2503 plus 2598)(Line 25 above)	XXX	XXX	0	21,259,771
3001		xxx	xxx		
3098.	Summary of remaining write-ins for Line 30 from overflow page				

STATEMENT OF REVENUE AND EXPENSES

	STATEMENT OF KEY	То	ent Year Date	Prior Year To Date	Prior Year Ended December 31
		1 Uncovered	2 Total	3 Total	4 Total
1.	Member Months	XXX		413,001	1,708,301
2.	Net premium income (including \$ non-health				
	premium income)	xxx	289,423,223	242,140,351	994,568,917
3.	Change in unearned premium reserves and reserve for rate credits	XXX	(3,790,629)	(5,402,479)	(20,112,315)
4.	Fee-for-service (net of \$ medical expenses)				
5.	Risk revenue				
6.	Aggregate write-ins for other health care related revenues				0
7.	Aggregate write-ins for other non-health revenues			0	
8.	Total revenues (Lines 2 to 7)	XXX	285,632,594	236,737,872	974,456,602
	Hospital and Medical:		005 004 704	107 711 005	744 400 000
9.	Hospital/medical benefits				
10.	Other professional services			210,918	ŕ
11.	Outside referrals				
12.	Emergency room and out-of-area				127,482,727
13.	Aggregate write-ins for other hospital and medical				0
14. 15.	Incentive pool, withhold adjustments and bonus amounts			(148,223)	
16.	Subtotal (Lines 9 to 15)			199,772,070	
10.	Less:	0	240,000,104		940,070,407
17.	Net reinsurance recoveries		913 615	3 674 251	12 215 438
18.	Total hospital and medical (Lines 16 minus 17)				834,360,059
19.	Non-health claims (net)				
20.	Claims adjustment expenses, including \$				
	containment expenses		11,738,537	10,245,596	41,030,276
21.	General administrative expenses				65,809,703
22.	Increase in reserves for life and accident and health contracts				
	(including \$ increase in reserves for life only)				0
23.	Total underwriting deductions (Lines 18 through 22)	0	296,008,495	221,580,051	941,200,038
24.	Net underwriting gain or (loss) (Lines 8 minus 23)	XXX	(10,375,901)	15, 157,821	33,256,564
25.	Net investment income earned		1,409,043	1,065,937	4,746,325
26.	Net realized capital gains (losses) less capital gains tax of				
	\$(3,146)				(213,664)
27.	Net investment gains (losses) (Lines 25 plus 26)	0	1,405,897	1,100,306	4,532,661
28.	Net gain or (loss) from agents' or premium balances charged off [(amount				
	recovered \$31,830)				
	(amount charged off \$114,702)]				
29.	Aggregate write-ins for other income or expenses	0	0	(10,092)	(9,768)
30.	Net income or (loss) after capital gains tax and before all other federal income taxes (Lines 24 plus 27 plus 28 plus 29)	xxx	(9 052 876)	16 145 384	37,385,204
31.	Federal and foreign income taxes incurred				13,757,765
32.	Net income (loss) (Lines 30 minus 31)	XXX	(11,588,928)	10,351,088	23,627,439
	DETAILS OF WRITE-INS				
0601.		XXX			
0602.		XXX			
0603.					
0698.	Summary of remaining write-ins for Line 6 from overflow page			0	0
0699.	Totals (Lines 0601 through 0603 plus 0698)(Line 6 above)	XXX	0	0	0
0701.		XXX			
0702.					
0703.					
0798.	Summary of remaining write-ins for Line 7 from overflow page			0	0
0799.	Totals (Lines 0701 through 0703 plus 0798)(Line 7 above)	XXX	0	0	0
1401.	,				
1402.					
1403					
1498.	Summary of remaining write-ins for Line 14 from overflow page			0	n
1490.	Totals (Lines 1401 through 1403 plus 1498)(Line 14 above)	0		0	n .
2901.			 	(10,092)	(0.769)
2902.					(3,100)
2903					
2903 2998.	Summary of remaining write-ins for Line 29 from overflow page			0	0
2998. 2999.	Totals (Lines 2901 through 2903 plus 2998)(Line 29 above)	0		(10,092)	(9,768)
∠೨೨೮.	rotais (Lines 2301 tinough 2303 plus 2330)(Line 23 above)	U		(10,092)	(9,708)

STATEMENT OF REVENUE AND EXPENSES (Continued)

	STATEMENT OF REVENUE AND EX	PENSES (C	ontinued	
		1 Current Year to Date	2 Prior Year to Date	3 Prior Year Ended December 31
	CAPITAL AND SURPLUS ACCOUNT			
33.	Capital and surplus prior reporting year	113,865,940	119,023,095	119,023,095
34.	Net income or (loss) from Line 32	(11,588,928)	10,351,088	23,627,439
35.	Change in valuation basis of aggregate policy and claim reserves			
36.	Change in net unrealized capital gains (losses) less capital gains tax of \$	99		(715)
37.	Change in net unrealized foreign exchange capital gain or (loss)			
38.	Change in net deferred income tax	104,481	527,369	(1,236,755)
39.	Change in nonadmitted assets	(355,062)	(757,859)	(747, 124)
40	Change in unauthorized and certified reinsurance	0	0	0
41.	Change in treasury stock	0	0	0
42.	Change in surplus notes	0	0	0
43.	Cumulative effect of changes in accounting principles.			
44.	Capital Changes:			
	44.1 Paid in	0	0	0
	44.2 Transferred from surplus (Stock Dividend)	0	0	0
	44.3 Transferred to surplus			
45.	Surplus adjustments:			
	45.1 Paid in	0	0	0
	45.2 Transferred to capital (Stock Dividend)	-		
	45.3 Transferred from capital	-		
46.	Dividends to stockholders	0		(26,800,000)
47.	Aggregate write-ins for gains or (losses) in surplus	0	0	0
48.	Net change in capital & surplus (Lines 34 to 47)	(11,839,410)	10,120,598	(5, 157, 155)
49.	Capital and surplus end of reporting period (Line 33 plus 48)	102,026,530	129,143,693	113,865,940
	DETAILS OF WRITE-INS			
4701.				
4702.				
4703.				
4798.	Summary of remaining write-ins for Line 47 from overflow page	0	0	0
4799.	Totals (Lines 4701 through 4703 plus 4798)(Line 47 above)	0	0	0

CASH FLOW

			_	
		1 Current Year	2 Prior Year	3 Prior Year Ended
	Cash from Operations	To Date	To Date	December 31
1	Premiums collected net of reinsurance	222 045 542	265 700 077	1 021 200 077
1.		1,643,782		
2. 3.		1,043,762		00
	Miscellaneous income	324,689,324	267,368,688	
4.	Benefit and loss related payments			
5. e				
6.	Net transfers to Separate Accounts, Segregated Accounts and Protected Cell Accounts Commissions, expenses paid and aggregate write-ins for deductions			
7. 8.				
9.	Dividends paid to policyholders			
9.		(4,107,207)	0	9,418,941
40	gains (losses)			
10.	Total (Lines 5 through 9)	261,416,263	205,799,374	937,585,303
11.	Net cash from operations (Line 4 minus Line 10)	63,273,061	61,569,314	89,757,833
	Cash from Investments			
12.	Proceeds from investments sold, matured or repaid:			
	12.1 Bonds	6.952.101	8.167.610	57.472.140
	12.2 Stocks			
	12.3 Mortgage loans			
	12.4 Real estate			
		0		0
	12.6 Net gains or (losses) on cash, cash equivalents and short-term investments			
	12.7 Miscellaneous proceeds	2,482,021	0	0
	12.8 Total investment proceeds (Lines 12.1 to 12.7)	281,067,696	261,379,266	1,097,465,684
13.	Cost of investments acquired (long-term only):	, ,	, ,	, , ,
	13.1 Bonds	9.406.106	7.071.056	69.251.480
	13.2 Stocks			
	13.3 Mortgage loans			
	13.4 Real estate	_		0
		0	0	0
	13.6 Miscellaneous applications	0	92,714	592,714
	13.7 Total investments acquired (Lines 13.1 to 13.6)	345,105,055	298,972,882	1,149,787,666
14.	Net increase (or decrease) in contract loans and premium notes	0	0	0
15.	Net cash from investments (Line 12.8 minus Line 13.7 and Line 14)	(64,037,359)	(37,593,616)	(52,321,982)
	, , , , , , , , , , , , , , , , , , ,			
	Cash from Financing and Miscellaneous Sources			
16.	Cash provided (applied):			
	16.1 Surplus notes, capital notes	0	0	0
	16.2 Capital and paid in surplus, less treasury stock	0	0	0
	16.3 Borrowed funds	0	0	0
	16.4 Net deposits on deposit-type contracts and other insurance liabilities	0	0	0
	16.5 Dividends to stockholders	0	0	26,800,000
	16.6 Other cash provided (applied)	2,837,118	(21,353,550)	(17,906,482)
17.	Net cash from financing and miscellaneous sources (Line 16.1 through Line 16.4 minus Line 16.5 plus Line 16.6)	2,837,118	(21,353,550)	(44,706,482)
	RECONCILIATION OF CASH, CASH EQUIVALENTS AND SHORT-TERM INVESTMENTS			
18.	·	2,072,820	2,622,148	(7,270,631)
19.	Cash, cash equivalents and short-term investments:	, ,	, , -	. , , , , ,
	•	1,527,465	8,798.096	8,798,096
	19.2 End of period (Line 18 plus Line 19.1)	3,600,285	11,420,244	1,527,465

Note: Supplemental disclosures of cash flow information for non-cash transactions:		

EXHIBIT OF PREMIUMS, ENROLLMENT AND UTILIZATION

	1	Comprehe (Hospital & I	ensive Medical)	4	5	6	7	8	9	10
	Total	2 Individual	3 Group	Medicare Supplement	Vision Only	Dental Only	Federal Employees Health Benefit Plan	Title XVIII Medicare	Title XIX Medicaid	Other
	Total	murriduai	Gloup	Supplement	Offity	Offity	Fiaii	Wedicare	iviedicaid	Other
Total Members at end of:										
1. Prior Year	144,096	40	1,949	0	0	0	0	47 , 175	94,932	
2. First Quarter	154,073	38	1,826					57,001	95,208	
3. Second Quarter	0									
4. Third Quarter	0									
5. Current Year	0									
Current Year Member Months	461,788	118	5,589					169,846	286,235	
Total Member Ambulatory Encounters for Period:										
7 Physician	525,068	83	5,333					287,940	231,712	
8. Non-Physician	303,440		100					130,577	172,763	
9. Total	828,508	83	5,433	0	0	0	0	418,517	404,475	
10. Hospital Patient Days Incurred	35,789	6	30					8,600	27,153	
11. Number of Inpatient Admissions	9,543	1	9					1,831	7,702	
12. Health Premiums Written (a)	291,245,901	44,530	2,207,505					155,812,421	133, 181, 445	
13. Life Premiums Direct	0									
14. Property/Casualty Premiums Written	0									
15. Health Premiums Earned	287,455,271	44,530	2,207,505					155,521,255	129,681,981	
16. Property/Casualty Premiums Earned	0									
17. Amount Paid for Provision of Health Care Services	247,608,744	33,650	1,486,960					121,024,260	125,063,874	
18. Amount Incurred for Provision of Health Care Services	245,568,153	38,005	1,418,255					127,519,307	116,592,586	

CLAIMS UNPAID AND INCENTIVE POOL, WITHHOLD AND BONUS (Reported and Unreported)

Agi	ng Analysis of Unpaid Claims					
1	2	3	4	5	6	7
Account	1 - 30 Days	31 - 60 Days	61 - 90 Days	91 - 120 Days	Over 120 Days	Total
Claims Unpaid (Reported)						
0299999 Aggregate accounts not individually listed-uncovered						0
0399999 Aggregate accounts not individually listed-covered	36, 181, 463		652,028		208,723	40,308,779
0499999 Subtotals	36, 181, 463	3,078,979	652,028	187,586	208,723	40,308,779
0599999 Unreported claims and other claim reserves						62,868,483
0699999 Total amounts withheld						964,075
0799999 Total claims unpaid						104,141,337
0899999 Accrued medical incentive pool and bonus amounts						4,625,024

UNDERWRITING AND INVESTMENT EXHIBIT

ANALYSIS OF CLAIMS UNPAID - PRIOR YEAR - NET OF REINSURANCE

ANALYSIS OF CLAIMS UNPAID -						
	Claims		Liab		5	6
	Year to		End of Curre	ent Quarter		
	1	2	3	4		
						Estimated Claim
	On		On			Reserve and
	Claims Incurred Prior	On	Claims Unpaid	On	Claims Incurred in	Claim Liability
	to January 1 of	Claims Incurred	Dec. 31	Claims Incurred	Prior Years	December 31 of
Line of Business	Current Year	During the Year	of Prior Year	During the Year	(Columns 1 + 3)	Prior Year
Comprehensive (hospital and medical)	173,660	458.927	61.204	329,416	234,864	493,451
1. Completiensive (nospital and medical)	173,000	430,321			204,004	
2. Medicare Supplement					0	0
0 Postel Oak					0	٥
3. Dental Only					0	0
4. Vision Only					0	0
5. Federal Employees Health Benefits Plan					0	0
6. Title XVIII - Medicare	42,335,831	77,622,842	11,904,369	58,839,769	54,240,200	60,245,252
0. Title Aviii - Wedicale			11,504,005		54,240,200	
7 Title XIX - Medicaid	35,143,212	89,920,662	794,216	31,988,019	35,937,428	38,790,432
0. 000-1-000					0	٥
8. Other health					0	U
9. Health subtotal (Lines 1 to 8)	77,652,703	168,002,431	12,759,789	91, 157, 204	90,412,492	99,529,135
10. Healthcare receivables (a)	20, 159, 541	8,337,511		3,824,077	20, 159, 541	25,802,187
11. Other non-health					n	n
11. Other normality						u
12. Medical incentive pools and bonus amounts	417,513		3,370,790	1,254,234	3,788,303	3,912,050
·	, i				. ,	
	F7 040 07F	450 004 000	10 100 570	00 507 004	74 044 054	77 000 000
13. Totals (Lines 9-10+11+12)	57,910,675	159,664,920	16, 130, 579	88,587,361	74,041,254	77,638,998

⁽a) Excludes \$104 loans or advances to providers not yet expensed.

NOTES TO FINANCIAL STATEMENTS

1. SUMMARY OF SIGNIFICANT ACCOUNTING POLICIES AND GOING CONCERN

A. Accounting Practices

The statutory basis financial statements of the Company are presented on the basis of accounting practices prescribed and permitted by the Rhode Island Department of Business Regulation ("the Department").

The Department recognizes only statutory accounting practices, prescribed and permitted by the State of Rhode Island, for determining and reporting the financial condition and results of operations of an HMO, for determining its solvency under Rhode Island Insurance Law. The State prescribes the use of the National Association of Insurance Commissioners' ("NAIC") Accounting Practices and Procedures manual ("NAIC SAP") in effect for the accounting periods covered in the statutory basis financial statements.

No significant differences exist between the practices prescribed and permitted by the State of Rhode Island and those prescribed and permitted by the NAIC SAP which materially affect the statutory basis net (loss) income and capital and surplus, as illustrated in the table below:

Net (Loss) Income	SSAP#	F/S Page #	F/S Line #	March 31, 2018	December 31, 2017
 (1) Company state basis (Page 4, Line 32, Columns 2 & 4) (2) State prescribed practices that are an increase/(decrease) from NAIC SAP: None 	XXX	xxx	XXX	\$ (11,588,928) -	\$ 23,627,439
(3) State permitted practices that are an increase/(decrease) from NAIC SAP: None					
(4) NAIC SAP (1 - 2 - 3 = 4)	XXX	XXX	XXX	\$ (11,588,928)	\$ 23,627,439
Capital and Surplus					
 (5) Company state basis (Page 3, Line 33, Columns 3 & 4) (6) State prescribed practices that are an increase/(decrease) from NAIC SAP: None 	XXX	xxx	xxx	\$ 102,026,530 -	\$ 113,865,940 -
(7) State permitted practices that are an increase/(decrease) from NAIC SAP: None					
(8) NAIC SAP (5 - 6 - 7 = 8)	XXX	XXX	XXX	\$ 102,026,530	<u>\$ 113,865,940</u>

B. Use of Estimates in the Preparation of the Statutory Basis Financial Statements

No significant change.

C. Accounting Policy

(1-5) No significant change.

(6) U.S. government and agency securities and corporate debt securities include loan-backed securities (mortgage-backed securities and asset-backed securities), which are valued using the retrospective adjustment methodology. Prepayment assumptions for the determination of the book/adjusted carrying value, commonly referred to as amortized cost, of loan-backed securities are based on a three-month constant prepayment rate history obtained from external data source vendors. The Company's investment policy limits investments in nonagency residential mortgage-backed securities, including home equity and sub-prime mortgages, to 10% of total cash and invested assets. Total combined investments in mortgage-backed securities and asset-backed securities cannot exceed more than 30% of total cash and invested assets.

(7-13) No significant change.

D. Going Concern

The Company has the ability and will continue to operate for a period of time sufficient to carry out its commitments, obligations and business objectives.

2. ACCOUNTING CHANGES AND CORRECTION OF ERRORS

No significant change.

3. BUSINESS COMBINATIONS AND GOODWILL

A-D. No significant change.

4. DISCONTINUED OPERATIONS

A. Discontinued Operation Disposed of or Classified as Held for Sale

(1-4) No significant change.

- B. Change in Plan of Sale of Discontinued Operations Not applicable.
- C. Nature of any Significant Continuing Involvement with Discontinued Operations after Disposal Not applicable.
- D. Equity Interest Retained in the Discontinued Operation after Disposal Not applicable.

5. INVESTMENTS AND OTHER INVESTED ASSETS

A. Mortgage Loans, including Mezzanine Real Estate Loans

No significant change.

B. Debt Restructuring

No significant change.

C. Reverse Mortgages

No significant change.

D. Loan-Backed Securities

- U.S. government and agency securities and corporate debt securities include loan-backed securities, which are valued using the retrospective adjustment methodology. Prepayment assumptions for the determination of the amortized cost of loan-backed securities are based on a three-month constant prepayment rate history obtained from external data source vendors.
- (2) The Company did not recognize any other-than-temporary impairments ("OTTIs") on loan-backed securities as of March 31, 2018.
- (3) As of March 31, 2018, the Company did not have any loan-backed securities with an OTTI to report by CUSIP.

(4) The following table illustrates the fair value, gross unrealized losses, and length of time that the loan-backed securities have been in a continuous unrealized loss position as of March 31, 2018 and December 31, 2017:

	Ma	rch 31, 2018
The aggregate amount of unrealized losses: 1. Less than 12 months 2. 12 Months or longer	\$	748,756 173,493
The aggregate related fair value of securities with unrealized losses: 1. Less than 12 months 2. 12 Months or longer		42,007,240 6,804,596
The aggregate amount of unrealized losses:	Dece	mber 31, 2017
The aggregate amount of unrealized losses: 1. Less than 12 months 2. 12 Months or longer	Dece \$	206,388 87,210

- (5) The Company believes that it will collect all principal and interest due on all investments that have an amortized cost in excess of fair value. The unrealized losses as of March 31, 2018 were primarily caused by interest rate increases and not by unfavorable changes in the credit ratings associated with these securities.
- E. Dollar Repurchase Agreements and/or Securities Lending Transactions Not applicable.
- F. Repurchase Agreements Transactions Accounted for as Secured Borrowing Not applicable.
- **G.** Reverse Repurchase Agreements Transactions Accounted for as Secured Borrowing Not applicable.
- H. Repurchase Agreements Transactions Accounted for as a Sale Not applicable.
- I. Reverse Repurchase Agreements Transactions Accounted for as a Sale Not applicable.
- **J.** Real Estate Not applicable.
- K. Low-Income Housing Tax Credits Not applicable.
- L. Restricted Assets Not applicable.
- M. Working Capital Finance Investments Not applicable.
- N. Offsetting and Netting of Assets and Liabilities

The Company does not have any offsetting or netting of assets and liabilities as it relates to derivatives, repurchase and reverse repurchase agreements, and securities borrowing and securities lending activities.

O. Structured Notes

The details of structured notes by CUSIP as of March 31, 2018 and December 31, 2017 are presented below:

March 31, 2018											
CUSIP Identification	Actual Cost	Fair Value	Book/ Adjusted Carrying Value	Mortgage Referenced Security (Yes/No)							
912828Q60 912828SA9	\$ 2,066,820 2,163,898	\$ 2,063,805 2,156,510	\$ 2,067,682 2,164,705	No No							
Total	\$ 4,230,718	\$ 4,220,315	\$ 4,232,387								
	Decembe	er 31, 2017									
CUSIP Identification	Actual Cost	Fair Value	Book/ Adjusted Carrying Value	Mortgage Referenced Security (Yes/No)							
912828Q60 912828SA9	\$ 2,066,820 2,163,898	\$ 2,072,904 2,170,856	\$ 2,066,501 2,163,704	No No							
Total	\$ 4,230,718	\$ 4,243,760	\$ 4,230,205								

P. 5* Securities

The Company does not have any investments with an NAIC designation of 5* as of March 31, 2018 and December 31, 2017.

- Q. Short Sales Not applicable.
- R. Prepayment Penalty and Acceleration Fees Not applicable.
- 6. JOINT VENTURES, PARTNERSHIPS, AND LIMITED LIABILITY COMPANIES
 - **A–B.** No significant change.
- 7. INVESTMENT INCOME
 - **A–B.** No significant change.
- 8. DERIVATIVE INSTRUMENTS
 - A-H. No significant change.
- 9. INCOME TAXES
 - A-C. No significant change.
 - D. The Tax Cut and Jobs Act ("Tax Reform") enacted by the U.S. federal government in December 2017 changed the existing United States tax law including reducing the U.S. corporate income tax rate to 21% beginning in 2018. The ratio between the provision for federal income taxes incurred and net loss before federal income taxes, and net realized capital gains (losses) has changed from the prior year primarily due to the Tax Reform, partially offset by the annual health insurer fee ("HIF") under Section 9010 of the Patient Protection and Affordable Care Act ("ACA") which is included in the statutory basis statement of operations, but is non-deductible for income tax purposes in 2018. The Company is required to expense 100% of the estimated annual fee on January 1, 2018. The Company's health insurer fee impact is \$21,257,313 in 2018, which will be paid in September 2018. Due to the moratorium in 2017, there was no HIF included in the 2017 statutory basis statements of operations.
 - **E-G.** No significant change.

10. INFORMATION CONCERNING PARENT, SUBSIDIARIES, AND AFFILIATES

A-N. Material Related Party Transactions

No significant change.

11. **DEBT**

A–B. The Company had no outstanding debt with third-parties or outstanding Federal Home Loan Bank agreements during 2018 and 2017.

12. RETIREMENT PLANS, DEFERRED COMPENSATION, POSTEMPLOYMENT BENEFITS AND COMPENSATED ABSENCES, AND OTHER POSTRETIREMENT BENEFIT PLANS

A–I. The Company has no defined benefit plans, defined contribution plans, multiemployer plans, consolidated/holding company plans, postemployment benefits, and compensated absences plans and is not impacted by the Medicare Modernization Act on postretirement benefits, since all personnel are employees of United HealthCare Services, Inc. ("UHS"), which provides services to the Company under the terms of a management agreement.

13. CAPITAL AND SURPLUS, SHAREHOLDERS' DIVIDEND RESTRICTIONS, AND QUASI-REORGANIZATIONS

(1-13) No significant change.

14. LIABILITIES, CONTINGENCIES AND ASSESSMENTS

A-E. No significant change.

F. All Other Contingencies

The Company has been, or is currently involved, in various governmental investigations, audits and reviews. These include routine, regular and special investigations, audits and reviews by the Center for Medicare and Medicaid Services ("CMS"), state insurance and health and welfare departments and other governmental authorities. Certain aspects of the Company's businesses have been reviewed or are currently under review, for reasons including compliance with coding and other requirements under the Medicare risk-adjustment model.

On February 14, 2017, the Department of Justice ("DOJ") announced its decision to pursue certain claims within a lawsuit initially asserted against the Company and filed under seal by a whistleblower in 2011. The whistleblower's complaint, which was unsealed on February 15, 2017, alleges that the Company, along with a number of other Medicare Advantage plans, made improper risk adjustment submissions and violated the False Claims Act. On March 24, 2017, the DOJ intervened in a separate lawsuit initially asserted against the Company and filed by a whistleblower in 2009 concerning risk adjustment submissions by Medicare Advantage plans. On October 5, 2017, in one of the cases, the district court dismissed certain of the DOJ's claims with prejudice, and dismissed all of the DOJ's remaining claims with leave to file a further amended complaint. On October 12, 2017, the DOJ filed a notice of dismissal without prejudice of the case. In the remaining case, on February 12, 2018, the court granted in part and denied in part the Company's motion to dismiss. The Company cannot reasonably estimate the outcome that may result from these matters given their current posture.

Risk Adjustment Data Validation Audit – No significant change.

There are no assets that the Company considers to be impaired at March 31, 2018.

15. LEASES

A–B. No significant change.

16. INFORMATION ABOUT FINANCIAL INSTRUMENTS WITH OFF-BALANCE-SHEET RISK AND FINANCIAL INSTRUMENTS WITH CONCENTRATIONS OF CREDIT RISK

(1-4) No significant change.

17. SALE, TRANSFER, AND SERVICING OF FINANCIAL ASSETS AND EXTINGUISHMENTS OF LIABILITIES

A–C. The Company did not have any transfers of receivables, financial assets, or wash sales as of March 31, 2018 or December 31, 2017.

18. GAIN OR LOSS TO THE REPORTING ENTITY FROM UNINSURED PLANS AND THE UNINSURED PORTION OF PARTIALLY INSURED PLANS

A–B. No significant change.

C. Medicare or Other Similarly Structured Cost Based Reimbursement Contract

The Medicare Part D program is a partially insured plan. The Company recorded a liability for amounts held under uninsured plans in the statutory basis statements of admitted assets, liabilities, and capital and surplus of \$23,453,681 and \$13,747,269 as of March 31, 2018 and December 31, 2017, respectively, for cost reimbursement under the Medicare Part D program for the catastrophic reinsurance and low-income member cost-sharing subsidies as described in Note 1, *Amounts Receivable Relating to Uninsured Plans* and *Liability for Amounts Held Under Uninsured Plans*. The Company also recorded a receivable of \$650,030 and \$1,347,690 and also a payable of \$3,735,085 and \$3,271,539 as of March 31, 2018 and December 31, 2017, respectively, for the Medicare Part D CGDP as described in Note 1, *Amounts Receivable Relating to Uninsured Plans* and *Liability for Amounts Held Under Uninsured Plans*.

The Company receives payments from CMS under the ACA Cost Sharing Reduction ("CSR") program designed to reduce copayments, deductibles, and coinsurance for lower-income members. There is no insurance risk to the Company as a result of the CSR program. Overpayments from CMS are reported in liability for amounts held under uninsured plans and underpayments are reported in amounts receivable relating to uninsured plans in the statutory basis statements of admitted assets, liabilities, and capital and surplus. The Company has recorded a receivable of \$3,755 and \$3,752 for the CSR program as of March 31, 2018 and December 31, 2017, respectively.

19. DIRECT PREMIUM WRITTEN/PRODUCED BY MANAGING GENERAL AGENTS/THIRD-PARTY ADMINISTRATORS

No significant change.

20. FAIR VALUE MEASUREMENT

The NAIC SAP defines fair value, establishes a framework for measuring fair value, and outlines the disclosure requirements related to fair value measurements. The fair value hierarchy is as follows:

Level 1 — Quoted (unadjusted) prices for identical assets in active markets.

Level 2 — Other observable inputs, either directly or indirectly, including:

- · Quoted prices for similar assets in active markets;
- Quoted prices for identical or similar assets in nonactive markets (few transactions, limited information, noncurrent prices, high variability over time, etc.);
- Inputs other than quoted prices that are observable for the asset (interest rates, yield curves, volatilities, default rates, etc.);
- Inputs that are derived principally from or corroborated by other observable market data.

Level 3 — Unobservable inputs that cannot be corroborated by observable market data.

The estimated fair values of bonds, short-term investments and common stocks are based on quoted market prices, where available. The Company obtains one price for each security primarily from a thirdparty pricing service ("pricing service"), which generally uses quoted prices or other observable inputs for the determination of fair value. The pricing service normally derives the security prices through recently reported trades for identical or similar securities, making adjustments through the reporting date based upon available observable market information. For securities not actively traded, the pricing service may use quoted market prices of comparable instruments or discounted cash flow analyses, incorporating inputs that are currently observable in the markets for similar securities. Inputs that are often used in the valuation methodologies include, but are not limited to, non-binding broker quotes, benchmark yields, credit spreads, default rates and prepayment speeds. As the Company is responsible for the determination of fair value, it performs quarterly analyses on the prices received from the pricing service to determine whether the prices are reasonable estimates of fair value. Specifically, the Company compares the prices received from the pricing service to a secondary pricing source; prices reported by its custodian, its investment consultant and third-party investment advisors. Additionally, the Company compares changes in the reported market values and returns to relevant market indices to test the reasonableness of the reported prices. The Company's internal price verification procedures and review of fair value methodology documentation provided by independent pricing services have not historically resulted in an adjustment in the prices obtained from the pricing service.

In instances in which the inputs used to measure fair value fall into different levels of the fair value hierarchy, the fair value measurement has been determined based on the lowest-level input that is significant to the fair value measurement in its entirety. The Company's assessment of the significance of a particular item to the fair value measurement in its entirety requires judgment, including the consideration of inputs specific to the asset or liability.

A. Fair Value

(1) Fair Value Measurements at Reporting Date

The following tables present information about the Company's financial assets that are measured and reported at fair value at March 31, 2018 and December 31, 2017, in the statutory basis statements of admitted assets, liabilities, and capital and surplus according to the valuation techniques the Company used to determine their fair values:

Description for Each Class of Asset or Liability	(Level 1)		31, 2018 (Level 3)	Total
a. Assets at fair value:				
Perpetual preferred stock:				
Industrial and misc Parent, subsidiaries, and affiliates	\$ -	\$ -	\$ -	\$ -
Total perpetual preferred stocks				-
Bonds: U.S. governments				
Industrial and misc	-	-	-	-
Hybrid securities	-	-	-	-
Parent, subsidiaries, and affiliates				
Total bonds				
Common stock: Industrial and misc Parent, subsidiaries, and affiliates	116,642,094	_	<u>-</u>	116,642,094
Total common stock	_116,642,094			116,642,094
Derivative assets: Interest rate contracts Foreign exchange contracts	-	-	-	-
Credit contracts	-	-	-	-
Commodity futures contracts Commodity forward contracts		<u>-</u>	<u>-</u>	<u>-</u>
Total derivatives	-	-	-	-
Total assets at fair value	\$ 116,642,094	<u>\$</u>	<u>\$ -</u>	\$ 116,642,094
b. Liabilities at fair value:	Φ.	œ.	Φ.	•
Derivative liabilities	<u>\$ -</u>	<u>\$ -</u>	\$ -	<u>\$ - </u>
Total liabilities at fair value	<u> </u>	\$ -	\$ -	<u> - </u>
Assets at fair value: Perpetual preferred stock: Industrial and misc	e	\$ -	¢	¢
Parent, subsidiaries, and affiliates	\$ - 	φ - 	\$ - 	\$ -
Total perpetual preferred stocks	-			
Bonds:				
U.S. governments Industrial and misc	-	-	-	-
Hybrid securities	- -	-	-	-
Parent, subsidiaries, and affiliates				
Total bonds				
Common stock:				
Industrial and misc				
Parent, subsidiaries, and affiliates	52,576,719) - 	<u>-</u>	52,576,719
Parent, subsidiaries, and affiliates Total common stock			<u>-</u>	
Total common stock Derivative assets:			<u>-</u> <u>-</u>	
Total common stock Derivative assets: Interest rate contracts			- - -	
Total common stock Derivative assets: Interest rate contracts Foreign exchange contracts			- <u>-</u>	
Total common stock Derivative assets: Interest rate contracts				
Total common stock Derivative assets: Interest rate contracts Foreign exchange contracts Credit contracts Commodity futures contracts				
Total common stock Derivative assets: Interest rate contracts Foreign exchange contracts Credit contracts Commodity futures contracts Commodity forward contracts			- - - - - - - - -	
Total common stock Derivative assets: Interest rate contracts Foreign exchange contracts Credit contracts Commodity futures contracts Commodity forward contracts Total derivatives		- - - - - - - -	- - - - - - - - - - - - - - - - - - -	
Total common stock Derivative assets: Interest rate contracts Foreign exchange contracts Credit contracts Commodity futures contracts Commodity forward contracts Total derivatives Separate account assets	- 52,576,719 - - - - -	- - - - - - - -	- - - - - - - - - - - - - - -	52,576,719
Total common stock Derivative assets: Interest rate contracts Foreign exchange contracts Credit contracts Commodity futures contracts Commodity forward contracts Total derivatives Separate account assets Total assets at fair value	- 52,576,719 - - - - -	- - - - - - - -	- - - - - - - - - - - - - - - - - - -	52,576,719
Total common stock Derivative assets: Interest rate contracts Foreign exchange contracts Credit contracts Commodity futures contracts Commodity forward contracts Total derivatives Separate account assets Total assets at fair value b. Liabilities at fair value:	52,576,719	- - - - - - - - - - - - - - - - -		52,576,719

There were no transfers between Levels 1 and 2 during the three months ended March 31, 2018 and the year ended December 31, 2017.

- (2) The Company does not have any financial assets with a fair value hierarchy of Level 3 that were measured and reported at fair value for the three months ended March 31, 2018 and the year ended December 31, 2017.
- (3) Transfers between fair value hierarchy levels, if any, are recorded as of the beginning of the reporting period in which the transfer occurs. There were no transfers between Levels 1, 2 or 3 of any financial assets or liabilities during the three months ended March 31, 2018 and the year ended December 31, 2017.
- (4) The Company has no investments reported with a fair value hierarchy of Level 2 or Level 3 as of March 31, 2018 and the year ended December 31, 2017 and therefore have no valuation technique to disclose.
- (5) The Company has no derivative assets and liabilities to disclose.
- **B.** Fair Value Combination Not applicable.

C. Aggregate Fair Value Hierarchy

The aggregate fair value by hierarchy of all financial instruments as of March 31, 2018 and December 31, 2017, is presented in the table below:

			March 31, 20)18		
Types of Financial Investment	Aggregate Fair Value	Admitted Assets	(Level 1)	(Level 2)	(Level 3)	Not Practicable (Carrying Value)
U.S. government and agency securities State and agency municipal securities City and county municipal securities Corporate debt securities Equity (including marketable common stock) Total bonds, short-term investments, and	\$ 76,069,753 22,299,836 15,888,384 95,695,784 116,642,094	\$ 77,284,804 22,287,360 15,921,279 96,997,587 116,642,094	\$ 45,986,972 - - - 116,642,094	\$ 30,082,781 22,299,836 15,888,384 95,695,784	\$ - - - - -	\$ - - - - -
equity (including marketable common stocks)	\$ 326,595,851	\$ 329,133,124	\$ 162,629,066 December 31.	\$ 163,966,785 2017	<u>\$ -</u>	<u> </u>
Types of Financial Investment	Aggregate Fair Value	Admitted Assets	(Level 1)	(Level 2)	(Level 3)	Not Practicable (Carrying Value)
U.S. government and agency securities State and agency municipal securities City and county municipal securities Corporate debt securities (includes	\$ 73,600,126 22,861,724 16,379,291 97,746,336	\$ 73,999,608 22,394,152 15,989,446 97,879,799	\$ 42,700,397 - - - -	\$ 30,899,729 22,861,724 16,379,291 97,746,336	\$ - - -	\$ - - -
Equity (including marketable common stock) Total bonds, short-term investments, and equity (including marketable common stocks)	\$ 263,164,196	\$ 262,839,724	\$ 95,277,116	\$ 167,887,080	<u> </u>	<u> </u>

Included as Level 1 in U.S. government and agency securities in the fair value hierarchy tables above are U.S. Treasury securities of \$45,986,972 and \$42,700,397 as of March 31, 2018 and December 31, 2017, respectively.

There are no commercial paper investments included in corporate debt securities in the fair value hierarchy tables as of March 31, 2018 and December 31, 2017.

D. Not Practicable to Estimate Fair Value — Not applicable.

21. OTHER ITEMS

A-H. No significant change.

22. EVENTS SUBSEQUENT

No significant change.

23. REINSURANCE

The Company is subject to the reinsurance provisions pursuant to the ACA for compliant individual policies (see Note 24).

A-D. No significant change.

24. RETROSPECTIVELY RATED CONTRACTS AND CONTRACTS SUBJECT TO REDETERMINATION

- A-B. No significant change.
- C. Pursuant to the ACA, the Company's commercial business is subject to retrospectively rated features based on the actual medical loss ratios experienced on the commercial lines of business. The formula is calculated pursuant to the ACA guidance. The total amount of direct premiums written for the commercial lines of business subject to the retrospectively rated feature was \$2,252,035 and \$11,465,240, representing 1% and 1% of total direct premiums written as of March 31, 2018 and December 31, 2017, respectively.

Pursuant to the ACA, the Company's Medicare business is subject to retrospectively rated features based on the actual medical loss ratios experienced on the Medicare line of business. The formula is calculated pursuant to the ACA guidance. The total amount of direct premiums written for the Medicare line of business subject to the retrospectively rated feature was \$155,812,421 and \$464,509,207, representing 53% and 46% of total direct premiums written as of March 31, 2018 and December 31, 2017, respectively.

The Company has Medicare Part D risk-corridor amounts from CMS which are subject to a retrospectively rated feature related to Part D premiums. The Company has estimated accrued retrospective premiums related to certain Part D premiums based on guidelines determined by CMS. The formula is tiered and based on the bid medical loss ratio. The total amount of Medicare Part D direct premiums written subject to the retrospectively rated features was \$6,404,581 and \$23,507,555 representing 2% and 2% of total direct premiums written for March 31, 2018 and December 31, 2017, respectively.

The Medicaid business contract with the state of Rhode Island includes experience rebates. The rebate period is over the contract period, which is a June 30 year-end. The Company estimates accrued retrospective premium adjustments for its Medicaid business based on the tiered rebate formula provided in the contract. The formula is based on net income before taxes. The amount of net premium income that is subject to the state Medicaid contract retrospective rating feature was \$133,181,445 and \$532,419,053 representing 46% and 53% of total net premium income as of March 31, 2018 and December 31, 2017, respectively.

D. The Company is required to maintain a specific minimum loss ratio on the comprehensive commercial and Medicare lines of business. The following table discloses the minimum medical loss ratio rebate liability which is included in aggregate health policy reserves in the statutory basis statements of admitted assets, liabilities, and capital and surplus for the three months ended March 31, 2018 and the year ended December 31, 2017:

	1	2 Small Group	3 Large Group	4 Other Categories	5
	Individual	Employer	Employer	with Rebates	Total
Prior reporting year					
(1) Medical loss ratio rebates incurred	\$ -	\$ -	\$ -	\$ 5,814,017	\$ 5,814,017
(2) Medical loss ratio rebates paid	-	-	-	-	-
(3) Medical loss rebates unpaid	-	-	-	7,829,622	7,829,622
(4) Plus reinsurance assumed amounts	XXX	XXX	XXX	XXX	-
(5) Less reinsurance ceded amounts	XXX	XXX	XXX	XXX	-
(6) Rebates unpaid net of reinsurance	XXX	XXX	XXX	XXX	7,829,622
Current reporting year-to-date					
(7) Medical loss ratio rebates incurred	-	-	-	-	-
(8) Medical loss ratio rebates paid	-	-	-	-	-
(9) Medical loss rebates unpaid	-	-	-	7,829,622	7,829,622
(10) Plus reinsurance assumed amounts	XXX	XXX	XXX	XXX	-
(11) Less reinsurance ceded amounts	XXX	XXX	XXX	XXX	-
(12) Rebates unpaid net of reinsurance	XXX	XXX	XXX	XXX	7,829,622

E. Risk-Sharing Provisions of the Affordable Care Act

(1) The Company has accident and health insurance premiums in 2018 and 2017 subject to the risk-sharing provisions of the ACA.

The ACA imposed fees and premium stabilization provisions on health insurance issuers offering comprehensive commercial health insurance. The three premium stabilization programs are commonly referred to as the 3Rs – risk adjustment, reinsurance, and risk corridors.

Risk Adjustment – The permanent risk adjustment program, designed to mitigate the potential impact of adverse selection and provide stability for health insurance issuers, applies to all nongrandfathered not subject to transitional relief in the individual and small group markets both inside and outside of the insurance exchanges. Premium adjustments pursuant to the risk adjustment program are accounted for as premium subject to redetermination and user fees are accounted for as assessments.

Reinsurance – The transitional reinsurance program was designed to protect issuers in the individual market from an expected increase in large claims due to the elimination of preexisting condition limitations. The transitional reinsurance program was effective from 2014 through 2016 and applied to all issuers of major medical commercial products and third party administrators. Contributions attributable to enrollees in ACA compliant individual plans, including program administrative costs, were accounted for as ceded premium and payments received were accounted for as ceded benefit recoveries. The portion of the individual contributions earmarked for the U.S. Treasury was accounted for as an assessment. Contributions made for enrollees in fully insured plans other than ACA compliant individual plans, including program administrative costs and payments to the U.S. Treasury, were treated as assessments.

Risk Corridors – The temporary risk corridors program, designed to provide some aggregate protection against variability for issuers in the individual and small group markets during the period 2014 through 2016, applied to Qualified Health Plans in the individual and small group markets both inside and outside of the insurance exchanges. Premium adjustments pursuant to the risk corridors program were accounted for as premium adjustments for retrospectively rated contracts.

(2) The following table presents the current year impact of risk-sharing provisions of the ACA on assets, liabilities and operations.

Permanent ACA Risk Adjustment Program	Mar	ch 31, 2018
<u>Assets</u>		
Premium adjustments receivable due to ACA Risk Adjustment	\$	-
<u>Liabilities</u>		
Risk adjustment user fees payable for ACA Risk Adjustment Respective adjustment republished to ACA Risk Adjustment		4,123
Premium adjustments payable due to ACA Risk Adjustment Operations (Revenue & Expense)		1,964,029
4. Reported as revenue in premium for accident and health		
contracts (written/collected) due to ACA Risk Adjustment		(351,474)
5. Reported in expenses as ACA risk adjustment user fees		(, ,
(incurred/paid)		711
Transitional ACA Reinsurance Program		
<u>Assets</u>		
1. Amounts recoverable for claims paid due to ACA Reinsurance	\$	1,235
2. Amounts recoverable for claims unpaid due to ACA Reinsurance (Contra Liability)		-
Amounts receivable relating to uninsured plans for contributions for ACA Reinsurance		-
<u>Liabilities</u>		
Liabilities for contributions payable due to ACA Reinsurance		
- not reported as ceded premium5. Ceded reinsurance premiums payable due to ACA Reinsurance		-
Cedeb remsurance premiums payable due to ACA Remsurance Liability for amounts held under uninsured plans contributions		-
for ACA Reinsurance		-
Operations (Revenue & Expense)		
7. Ceded reinsurance premiums due to ACA Reinsurance		-
Reinsurance recoveries (income statement) due to ACA		
reinsurance payments or expected payments 9. ACA Reinsurance contributions - not reported as ceded premium		-
		-
Temporary ACA Risk Corridors Program		
<u>Assets</u>		
Accrued retrospective premium due to ACA Risk Corridors	\$	-
<u>Liabilities</u>		
Reserve for rate credits or policy experience rating refunds due to ACA Risk Corridors		_
Operations (Revenue & Expense)		_
Effect of ACA Risk Corridors on net premium income (paid/received)		6
4. Effect of ACA Risk Corridors on change in reserves for rate credits		-

The following table is a rollforward of prior year ACA risk-sharing provisions for asset and liability balances, along with reasons for adjustments to prior year balances.

								-	Diff	eren	ces		Ad	ljustr	nents			ances as of the ing Date
	O	n Busines	s Wr	he Prior Year itten Before he Prior Year	C	eceived or current Yea tten Before the Pr	ar on l	Business ember 31 of	Prior Year Accrued Less Payments (Col 1-3)	,	Prior Year Accrued Less Payments (Col 2-4)		or Year		Prior Year Balances		Cumulative Balance from Prior Years (Col 1-3+7)	Cumulative Balance from Prior Years (Col 2-4+8)
		1		2		3		4	5		6		7		8		9	10
	Re	eceivable		(Payable)	Re	eceivable	(1	Payable)	Receivable		(Payable)	Rece	eivable	((Payable)	Ref	Receivable	(Payable)
a. Permanent ACA Risk Adjustment																		
Program									_								_	
Premium adjustments receivable	\$	-	\$		\$	-	\$	-	\$ -	\$		\$	-	\$	-	<u>A</u>	\$ -	\$ -
Premium adjustments (payable)		-		(1,612,555)		-		-	-		(1,612,555)		-		(43,450)	<u>B</u>	-	(1,656,005)
3. Subtotal ACA Permanent Risk																		
Adjustment Program		-		(1,612,555)		-		-	-		(1,612,555)		-		(43,450))	-	(1,656,005)
b. Transitional ACA Reinsurance Program		40.004				44 700			4.005							_	4.005	
Amounts recoverable for daims paid		43,004		-		41,769		-	1,235	1	-		-		-	<u>C</u>	1,235	-
2. Amounts recoverable for daims																_		
unpaid (contra liability)		-		-		-		-	-		-		-		-	D	-	-
Amounts receivable relating to																Е		
uninsured plans 4. Liabilities for contributions payable		-		-		-		-	-		-		-		-	⊑	-	-
due to ACA Reinsurance - not																		
reported as ceded premium																_		
Ceded reinsurance premiums payable		_				_		_	_		_		_		_	<u>F</u> G	_	_
Liability for amounts held under																<u> </u>		
uninsured plans		_		_		_		_	_		_		_		_	Н	_	_
7. Subtotal ACA Transitional Reinsurance																		
Program		43,004		_		41.769		_	1.235		_		_		_		1.235	_
c. Temporary ACA Risk Corridors Program		,				,			-,								-,	
Accrued retrospective premium		-		_		6		_	(6)	-		6		_	1	_	-
Reserve for rate credits or policy									`	,						-		
experience rating refunds		-		_		_		_	_		-		-		_	<u>J</u>	-	_
3. Subtotal ACA Risk Corridors Program		-		-		6		-	(6)	-		6		-	_	-	_
d. Total for ACA Risk Sharing Provisions	\$	43,004	\$	(1,612,555)	\$	41,775	\$	-	\$ 1,229	\$	(1,612,555)	\$	6	\$	(43,450))	\$ 1,235	\$ (1,656,005)
Explanation of Adjustments																		
A N/A																		

(4) The following table discloses risk corridor receivables and payables by risk corridor program year.

B. The risk adjustment payable as of March 31, 2018 was adjusted based on estimated state risk transfer factors by risk pool utilizing paid claims through December 31, 2017. The risk adjustment payable as of December 31, 2017 utilized paid claims through October 31, 2017. The adjustment to the December payable balance reflects the impact of the additional two months of paid claim information on the expected payable at the legal entity, state and market level.

		Accrued During the Prior Year				Received or Paid as of the				Differences		Adjustments			Unsettled Balances as of the Reporting Date					
	on B	usiness \	Vritten		Writte	Current Year on Business Written Before December 31 of the Prior Year		Prior Ye Accrued L Payments 1–3)	ess	Prior Year Accrued Less Payments (Col 2-4)		ior Year ances		or Year nces		Cumul Balance Prior \ (Col 1-	from ears	Balan Prior	ulative ce from Years 2–4+8)	
		1		2		3		1	5		6		7		8		9			10
Risk Corridors Program Year:	Rec	eivable	(P	ayable)	Red	eivable	(Pay	able)	Receival	ole	(Payable)	Rec	eivable	(Pay	able)	Ref	Receiv	/able	(Pay	yable)
a. 2014																				
1. Accrued retrospective premium	\$	-	\$	-	\$	6	\$	-	\$	(6)	\$ -	\$	6	\$	-	Α	\$	-	\$	-
Reserve for rate credits or policy experience rating refunds		-		-		-		-		-	-		-		-	В		-		-
b. 2015																				
 Accrued retrospective premium 		-		-		-		-		-	-		-		-	С		-		-
Reserve for rate credits or policy experience rating refunds		-		-		-		-		-	-		-		-	D		-		-
c. 2016																				
 Accrued retrospective premium 		-		-		-		-		-	-		-		-	Ε		-		-
Reserve for rate credits or policy experience rating refunds		-		-		-		-		-	-		-		-	F		-		-
d. Total for Risk Corridors	\$	-	\$	-	\$	6	\$	-	\$	(6)	\$ -	\$	6	\$	-		\$	-	\$	

C. NA D. WA E. N/A F. N/A G. NA H. N/A

J. N/A

In November 2017, CMS released the Risk Corridors Payment and Charge Amounts for the 2015 Benefit Year report which shows risk corridor payment and charges calculated for the 2016 year, by state and issuer, and the additional amount based on anticipated 2016 risk corridor collections that HHS expects to pay towards the calculated 2014 benefit A. year payments. This adjustment reflects the additional amount received and recorded as of March 2018.

B. N/A

I. The adjustment to accrued retrospective premium reflects a true up to actual cash receipts.

C. N/A

D. N/A E. N/A

(5) The following table discloses ACA risk corridor receivable balances by risk corridor program year.

	1	2	3	4	5	6
Risk Corridors Program Year:	Estimated Amount to be Filed or Final Amount Filed with CMS		Amounts received from CMS	Asset Balance (Gross of Non- admissions) (1-2-3)	Non-admitted Amount	Net Admitted Asset (4-5)
a. 2014	\$ 763	\$ 637	\$ 127	\$ (1)	\$ -	\$ (1)
b. 2015	-	-	-	-	-	-
c. 2016	-	-	-	-	-	-
d. Total (a+b+c)	\$ 763	\$ 637	\$ 127	\$ (1)	\$ -	\$ (1)

25. CHANGE IN INCURRED CLAIMS AND CLAIMS ADJUSTMENT EXPENSES

Changes in estimates related to the prior year incurred claims are included in total hospital and medical expenses in the current year in the statutory basis statements of operations. The following tables disclose paid claims, incurred claims, and the balance in the claims unpaid, accrued medical incentive pool and bonus amounts, aggregate health claim reserves, health care and other amounts receivable and reinsurance recoverables at March 31, 2018 and December 31, 2017:

			N	larch 31, 2018	
	-	Current Year Incurred Claims		Prior Years Incurred Claims	Total
Beginning of year claim reserve Paid claims—net of health care receivables*	\$	-	\$	(103,441,185)	\$ (103,441,185)
and reinsurance recoveries collected		168,392,225		77,138,387	245,530,612
End of year claim reserve		92,411,438		16,130,579	 108,542,017
Incurred claims excluding the change in health care receivables and reinsurance recoverables as presented below		260,803,663		(10,172,219)	250,631,444
Beginning of year health care receivables* and reinsurance recoverables End of year health care receivables*		-		26,719,626	26,719,626
and reinsurance recoverables		(12,551,382)		(20,145,150)	 (32,696,532)
Total incurred claims	\$	248,252,281	\$	(3,597,743)	\$ 244,654,538

^{*}Health care receivables excludes provider loans and advances not yet expensed of \$104 and \$123 for 2018 and 2017, respectively.

		December 31, 2017	
	Current Year Incurred Claims	Prior Years Incurred Claims	Total
Beginning of year claim reserve Paid claims—net of health care receivables	\$ -	\$ (101,692,162)	\$ (101,692,162)
and reinsurance recoveries collected	777,385,550	60,516,527	837,902,077
End of year claim reserve	101,227,752	2,213,433	103,441,185
Incurred claims excluding the change in health care receivables and reinsurance recoverables as presented below	878,613,302	(38,962,202)	839,651,100
Beginning of year health care receivables and reinsurance recoverables End of year health care receivables	- (00,000,550)	21,428,587	21,428,587
and reinsurance recoverables	(23,693,553)	(3,026,073)	(26,719,626)
Total incurred claims	\$ 854,919,749	\$ (20,559,688)	<u>\$ 834,360,061</u>

^{*}Health care receivables exclude provider loans and advances not yet expensed of \$123 and \$0 for 2017 and 2016, respectively.

The liabilities for claims unpaid, accrued medical incentive pool and bonus amounts, aggregate health claim reserves, net of health care receivable and reinsurance recoverables as of December 31, 2017 was \$76,721,559. As of March 31, 2018, \$77,138,387 has been paid for incurred claims attributable to insured events of prior years. Reserves remaining for prior years, net of healthcare receivable and reinsurance recoverables are now (\$4,014,571) as a result of re-estimation of unpaid claims. Therefore, there has been \$3,597,743 favorable prior year development since December 31, 2017 to March 31, 2018. The primary drivers consist of favorable development as a result of a change in the provision for adverse deviations in experience of \$3,449,463 and favorable development in retroactivity for inpatient, outpatient, physician, and pharmacy claims of \$163,772. At December 31, 2017, the Company recorded \$20,559,688 favorable prior year development related to favorable development as a result of a change in the provision for adverse deviations in experience of \$14,867,612 and favorable development of \$4,456,293 in retroactivity for inpatient, outpatient, physician, and pharmacy claims. Original estimates are increased or decreased, as additional information becomes known regarding individual claims, including the medical loss ratio rebate accruals. Included in this favorable development is the impact related to retrospectively rated policies, which also has a corresponding impact on medical loss ratio rebates. As a result of the prior year effects, on a regular basis, the Company adjusts revenue and the corresponding liability and/or receivable related to retrospectively rated policies and the impact of the change is included as a component of change in unearned premium reserves and reserve for rate credits in the statutory basis statements of operations.

The Company incurred claims adjustment expenses of \$11,738,537 and \$41,030,276 for the three months ended March 31, 2018 and the year ended December 31, 2017, respectively. These costs are included in the management service fees paid by the Company to UHS as a part of its management agreement. The following tables disclose paid claims adjustment expense ("CAE"), incurred CAE, and the balance in the unpaid claim adjustment expenses reserve for the three months ended March 31, 2018 and the year ended December 31, 2017:

	N	larch 31, 2018	De	cember 31, 2017
Total claims adjustment expenses incurred Less current year unpaid claims adjustment expenses Add prior year unpaid claims adjustment expenses	\$	11,738,537 (1,122,911) 965,946	\$	41,030,276 (965,946) 1,083,143
Total claims adjustment expenses paid	\$	11,581,572	\$	41,147,473

26. INTERCOMPANY POOLING ARRANGEMENTS

A-G. No significant change.

27. STRUCTURED SETTLEMENTS

A-B. No significant change.

28. HEALTH CARE AND OTHER AMOUNTS RECEIVABLE

A. Pharmacy rebates receivable are recorded when reasonably estimated or billed by the affiliated pharmaceutical benefit manager in accordance with pharmaceutical rebate contract provisions. Information used to support rebates billed to the manufacturer is based on utilization information gathered by the pharmaceutical benefit manager and adjusted for significant changes in pharmaceutical contract provisions.

The Company evaluates admissibility of all pharmacy rebates receivable based on the administration of each underlying pharmaceutical benefit management agreement. The Company has non-admitted and excluded all pharmacy rebates receivable that do not meet the admissibility criteria of Statements of Statutory Accounting Principles ("SSAP") No. 84, *Certain Health Care Receivables and Receivables under Government Insured Plans* ("SSAP No. 84") from the statutory basis statements of admitted assets, liabilities, and capital and surplus.

For each pharmaceutical management agreement for which a portion of the total pharmacy rebates receivable can be admitted based on the admissibility criteria of SSAP No. 84, the pharmacy rebate transaction history is summarized as follows:

Quarter	Estimated Pharmacy Rebates as Reported on Financial Statements	Pharmacy Rebates as Billed or Otherwise Confirmed	Actual Rebates Received within 90 Days of Billing	Actual Rebates Received within 91 to 180 Days of Billing	Actual Rebates Received More than 180 Days After Billing
3/31/2018	\$ 11,057,806				
12/31/2017	9,510,207	9,208,107	5,674,691		
9/30/2017	9,449,099	8,923,080	6,846,393	1,475,666	
6/30/2017	9,311,994	9,331,038	6,227,205	2,391,964	568,062
3/31/2017	8,519,272	8,460,380	3,746,452	3,098,535	1,481,226
12/31/2016	7,136,929	7,110,002	4,489,856	1,742,228	821,434
9/30/2016	7,313,263	7,247,970	4,712,704	1,669,956	824,018
6/30/2016	7,054,354	7,033,932	5,098,654	1,656,313	247,549
3/31/2016	6,173,989	6,377,305	4,115,438	1,903,400	199,945
12/31/2015	5,089,774	5,120,898	3,790,016	1,245,072	42,500
9/30/2015	5,088,666	5,049,869	3,927,766	617,928	489,867
6/30/2015	5,368,266	5,773,144	3,650,050	1,055,516	715,547

Of the amount reported as health care and other amounts receivable, \$14,626,986 and \$13,074,139 relates to pharmacy rebates receivable as of March 31, 2018 and December 31, 2017, respectively. This increase is primarily due to increased membership along with the change in generic/name brand mix.

In addition, the Company also admitted \$6,546,159 and \$5,035,840 for receivables from the State of Rhode Island for the stop loss program as of March 31, 2018 and December 31, 2017, respectively, which are included in health care and other amounts receivable in the statutory basis statements of admitted assets, liabilities, and capital and surplus. This increase is primarily related to Rhode Island Hepatitis C payments.

The Company also admitted \$5,030,262 and \$1,940,992 for provider overpayments receivables as of as of March 31, 2018 and December 31, 2017, respectively.

B. No significant change.

29. PARTICIPATING POLICIES

No significant change.

30. PREMIUM DEFICIENCY RESERVES

The Company has not recorded any premium deficiency reserves as of March 31, 2018 or December 31, 2017. The analysis of premium deficiency reserves was completed as of March 31, 2018 and December 31, 2017. The Company did consider anticipated investment income when calculating the premium deficiency reserves.

The following table summarizes the Company's premium deficiency reserves as of March 31, 2018 and December 31, 2017:

	Marc	h 31, 2018
Liability carried for premium deficiency reserves	\$	-
2. Date of the most recent evaluation of this liability	3/3	31/2018
3. Was anticipated investment income utilized in this calculation?	Yes X	No
	Decem	ber 31, 2017
Liability carried for premium deficiency reserves	\$	-
2. Date of the most recent evaluation of this liability	12	2/31/2017
3. Was anticipated investment income utilized in this calculation?	Yes X	No 🗔

31. ANTICIPATED SALVAGE AND SUBROGATION

No significant change.

GENERAL INTERROGATORIES

PART 1 - COMMON INTERROGATORIES

GENERAL

	Affiliate Name Location (City, State) FRB OCC FDIC Optum Bank, Inc. Salt Lake City, UT	NO					
	1 2 3 4 5 Affiliate Name Location (City, State) FRB OCC FDIC	6 SEC					
8.4	If response to 8.3 is yes, please provide below the names and location (city and state of the main office) of any affiliates regulated by a federal regulatory services agency [i.e. the Federal Reserve Board (FRB), the Office of the Comptroller of the Currency (OCC), the Federal Deposit Insurance Corporation (FDIC) and the Securities Exchange Commission (SEC)] and identify the affiliate's primary federal regulator.						
8.3	Is the company affiliated with one or more banks, thrifts or securities firms?	Yes [X] No []					
8.2	2 If response to 8.1 is yes, please identify the name of the bank holding company.						
8.1 Is the company a subsidiary of a bank holding company regulated by the Federal Reserve Board?							
7.2	2 If yes, give full information:						
7.1	Has this reporting entity had any Certificates of Authority, licenses or registrations (including corporate registration, if applicable) suspended or revoked by any governmental entity during the reporting period?						
6.6	Have all of the recommendations within the latest financial examination report been complied with?						
6.4 6.5	By what department or departments? Rhode Island Department of Business Regulation Have all financial statement adjustments within the latest financial examination report been accounted for in a subsequent financial statement filed with Departments? Yes [] No [] N/A [X					
6.3	State as of what date the latest financial examination report became available to other states or the public from either the state of domicile or the reporting entity. This is the release date or completion date of the examination report and not the date of the examination (balance sheet date)						
6.2	State the as of date that the latest financial examination report became available from either the state of domicile or the reporting entity. This date should be the date of the examined balance sheet and not the date the report was completed or released						
6.1	State as of what date the latest financial examination of the reporting entity was made or is being made.	12/31/2014					
5.	If the reporting entity is subject to a management agreement, including third-party administrator(s), managing general agent(s), attorney-in-fact, or similar agreement, have there been any significant changes regarding the terms of the agreement or principals involved? Yes [] No [X] N/A If yes, attach an explanation.						
	1 2 3 Name of Entity NAIC Company Code State of Domicile						
4.2 If yes, provide the name of the entity, NAIC Company Code, and state of domicile (use two letter state abbreviation) for any entity that has ceased to exist as a result of the merger or consolidation.							
4.1	4.1 Has the reporting entity been a party to a merger or consolidation during the period covered by this statement?						
3.5	If the response to 3.4 is yes, provide the CIK (Central Index Key) code issued by the SEC for the entity/group.	0000731766					
3.4	Is the reporting entity publicly traded or a member of a publicly traded group?	Yes [X] No []					
	March 31, 2018: IRX Financing I LLC a Delaware limited liability company, merged with and into OptumRx Administrative Services, LLC.						
	March 31, 2018: Collaborative Care Holdings, LLC, a Delaware limited liability company, acquired 100% of the ownership interests in the following entities: Reliant MSO LLC, a Delaware limited liability company and Massachusetts Assurance Co., Ltd., a Cayman Islands company.						
	existence into the Cayman Islands as Health Net Services (Cayman) PIC, a Cayman Islands Exempted Company. March 30, 2018: Specialty Benefits, LLC, a Delaware limited liability company, acquired 100% of the ownership interest in Ear Professionals International Corporation, a Delaware corporation.						
	February 9, 2018: UnitedHealth Group International Finance (Ireland) Unlimited Company, an Irish company was incorporated. March 29, 2018: Health Net Services (Bermuda) Ltd, a Bermuda corporation, discontinued its existence in Bermuda and continued its						
3.3	January 31, 2018: Bordeaux Holding SpA, a Chile company, acquired 95.9% of Banmédica S.A., a Chile company. See Schedule Y Part 1 and 1A for subsidiary information.						
	Have there been any substantial changes in the organizational chart since the prior quarter end?	Yes [X] No []					
	is an insurer?	Yes [X] No []					
3.1	Is the reporting entity a member of an Insurance Holding Company System consisting of two or more affiliated persons, one or more of which						
2.2	reporting entity?Ye						
	Domicile, as required by the Model Act?						
11	Did the reporting entity experience any material transactions requiring the filing of Disclosure of Material Transactions with the State of						

GENERAL INTERROGATORIES

9.1	Are the senior officers (principal executive officer, principal financial officer, principal accounting officer or controller similar functions) of the reporting entity subject to a code of ethics, which includes the following standards?	sonal and professional	Yes [X] No []
9.11	If the response to 9.1 is No, please explain:		
9.2 9.21	Has the code of ethics for senior managers been amended?		Yes [] No [X]
9.3 9.31	Have any provisions of the code of ethics been waived for any of the specified officers?		Yes [] No [X]
	FINANCIAL		
10.1 10.2	Does the reporting entity report any amounts due from parent, subsidiaries or affiliates on Page 2 of this statement If yes, indicate any amounts receivable from parent included in the Page 2 amount:		
	INVESTMENT		
	Were any of the stocks, bonds, or other assets of the reporting entity loaned, placed under option agreement, or ot use by another person? (Exclude securities under securities lending agreements.) If yes, give full and complete information relating thereto:		Yes [] No [X]
12.	Amount of real estate and mortgages held in other invested assets in Schedule BA:		
13.	Amount of real estate and mortgages held in short-term investments:		
14.1	Does the reporting entity have any investments in parent, subsidiaries and affiliates?		Yes [] No [X]
14.2	If yes, please complete the following:	1	2
		Prior Year-End Book/Adjusted Carrying Value	Current Quarter Book/Adjusted Carrying Value
	Bonds		\$0
	Preferred Stock		\$0
	Common Stock Short-Term Investments		\$0 \$0
	Mortgage Loans on Real Estate		\$0
	All Other		\$0
	Total Investment in Parent, Subsidiaries and Affiliates (Subtotal Lines 14.21 to 14.26)		\$0
14.28	Total Investment in Parent included in Lines 14.21 to 14.26 above	\$0	\$0
	Has the reporting entity entered into any hedging transactions reported on Schedule DB?		

GENERAL INTERROGATORIES

16.	For the reporting entity's security lending program, state the amount of the following as of the current statement date:							
		 16.1 Total fair value of reinvested collateral assets reported on Schedule DL, Parts 1 and 2. 16.2 Total book adjusted/carrying value of reinvested collateral assets reported on Schedule DL, Parts 1 and 2 						
		5.2 Total payable for securities lending reported on the liability page.						
17. 17.1	7. Excluding items in Schedule E - Part 3 - Special Deposits, real estate, mortgage loans and investments held physically in the reporting entity's offices, vaults or safety deposit boxes, were all stocks, bonds and other securities, owned throughout the current year held pursuant to a custodial agreement with a qualified bank or trust company in accordance with Section 1, III - General Examination Considerations, F. Outsourcing of Critical Functions, Custodial or Safekeeping Agreements of the NAIC Financial Condition Examiners Handbook? ———————Yes [X							
	Na	1 me of Custodian(s)			Custodi	2		
	Bank of New York Mellon		Glob	Custodian Address Global Liquidity Services, 1 Wall St, 14th Floor, New York NY 1026 50 S. LaSalle, Chicago, IL 60675				
17.2	For all agreements that do no location and a complete exp		ts of the NAIC Finar	ncial Condition E	xaminers Hand	lbook, provide the name,		
	1 Name(s)		2 tion(s)	3 Complete Explanation		3 te Explanation(s)		
17.3 17.4	Have there been any changes If yes, give full information rel		the custodian(s) ide	entified in 17.1 d	uring the currer	nt quarter?	Yes	[] No [X]
	1 Old Custodian		2 ustodian	3 Date of Cha	nge	4 Reason		
17.5	make investment decisions such. ["that have access Na Internally Managed JPMorgan Investment Manager		ty. For assets that a	re managed inte "] 2 Affiliation . I		dividuals that have the authority yees of the reporting entity, note		
	17.5097 For those firms/indiv designated with a "U	iduals listed in the table for Q ") manage more than 10% of unaffiliated with the reporting	uestion 17.5, do any the reporting entity'	y firms/individual s assets?ed with a "U") lis	ted in the table			[X] No []
17.6		000				ated), provide the information fo		
	1 Central Registration	2			3	4		5 Investment Management Agreement
	Depository Number	Name of Firm or JPMorgan Investment Manage	ement Inc			Registered With		(IMA) Filed
		Deutsche Investment Manage		CZ83K4EEEX8QVCT3B128		SEC		
18.1 18.2	Have all the filing requirement f no, list exceptions:	ts of the Purposes and Proce	dures Manual of the	NAIC Investme	nt Analysis Offi	ce been followed?	Yes	[X] No []
19.	b. Issuer or obligor is curc. The insurer has an act	sary to permit a full credit anal rent on all contracted interest ual expectation of ultimate pa	lysis of the security and principal payme yment of all contrac	does not exist. ents. ted interest and	principal.	ated 5*GI security:	Yes	[] No [X]

GENERAL INTERROGATORIES

PART 2 - HEALTH

1. Operating Percentages:

	1.1 A&H loss percent		88.1 %
	1.2 A&H cost containment percent		2.5 %
	1.3 A&H expense percent excluding cost containment expenses		15.5 %
2.1	Do you act as a custodian for health savings accounts?		Yes [] No [X]
2.2	If yes, please provide the amount of custodial funds held as of the reporting date	\$	
2.3	Do you act as an administrator for health savings accounts?		Yes [] No [X]
2.4	If yes, please provide the balance of the funds administered as of the reporting date	_\$	
3.	Is the reporting entity licensed or chartered, registered, qualified, eligible or writing business in at least two states?		Yes [X] No []
3.1	If no, does the reporting entity assume reinsurance business that covers risks residing in at least one state other than the state of domicile of the reporting entity?		Yes [] No []

Showing All New Reinsurance Treaties - Current Year to Date							
1	2	3 4	5	6	7	8	9
NAIC Company Code	ID Number	Effective Date Name of Reinsurer		Type of Reinsurance Ceded	Type of Reinsurer	Certified Reinsurer Rating (1 through 6)	Effective Date of Certified Reinsurer
						}	-
							-
							-
						}	-
							-
							-
							-
							-
							-
							-
							-
							-
							-
						}	-
						}	†
							-
							-

SCHEDULE T - PREMIUMS AND OTHER CONSIDERATIONS Current Year to Date - Allocated by States and Territories Direct Business Only Federal Employees Life and Health Annuity Active Accident and **Benefits** Premiums & Property/ Total Status Other Casualty Medicaid Columns 2 Deposit-Type Health Program Premiums States, etc (a) Title XVIII Title XIX Premiums Consideration Premiums Through 7 Contracts 1. Alabama ALN. Alaska 2. ΑK N 0 3. Arizona ΑZ .N. 0 4. Arkansas AR N 0 5. California CA N 0 6. Colorado . CO N 0 7. Connecticut ... CT N 0 8. Delaware 0 DE N District of Columbia DC 9. N 0 10. Florida. 0 FL N. Georgia .. 11. GΑ N 0 12. Hawaii .. ΗΙ .N. 0 13. Idaho .. ID N 0 Illinois 14. Ш N 0 15. Indiana .. IN N 0 16. lowa .. IΑ N 0 17. Kansas KS N 0 18. Kentucky. ΚY N 0 19. Louisiana LA N. 0 20. Maine. MF N 0 21. Maryland . MD .N. 0 43.537.929 22. Massachusetts ... 43.537.929 MA 23. Michigan . М N 0 24. Minnesota 0 MN N Mississippi 25. MS N 0 26. Missouri . 0 MO N. 27. Montana MT N 0 28. Nebraska. NE .N. 0 29. Nevada .. NV N 0 18 730 807 18 730 807 30. New Hampshire NH 1 31. New Jersey .. . N.I N 0 32. New Mexico NM N 0 33. New York . NY N 0 North Carolina ... 34. NC N 0 35. North Dakota ... - ND N. 0 36. Ohio. ОН N 0 37. Oklahoma ... OK .N. 0 38. Oregon .. OR N 0 28 041 644 39. 28 041 644 Pennsylvania PA 1 40. Rhode Island 2.252.035 .59,083,193 133.181.445 194.516.673 RI L South Carolina ... 41. SC N 0 42. South Dakota ... 0 SD N 43. Tennessee ... TN N 0 44. Texas TX N. 0 45. Utah .. UT N 0 6.418.848 6.418.848 46. Vermont. VT L 47. Virginia .. VA N 0 48. Washington . WA N 0 West Virginia .. 49. . WV N 0 50. Wisconsin ... WI N 0 51. Wyoming. WY N. 0 American Samoa AS 52. N 0 53. Guam . GU .N. 0 Puerto Rico .. 54. PR N 0 55. U.S. Virgin Islands ... VI N 0 Northern Mariana 56. N 0 Islands MP 57. Canada CAN N 0 Aggregate Other 58. 0 0 OT XXX 0 0 0 0 0 59. 155.812.421 133.181.445 291.245.901 Subtotal XXX 2.252.035 0 0 0 0 Reporting Entity 60. Contributions for Employee Benefit Plans XXX 61. Totals (Direct Business) 155,812,421 0 0 291,245,901 0 2,252,035 133, 181, 445 XXX DETAILS OF WRITE-INS 58001. XXX 58002. XXX 58003 58998. Summary of remaining write-ins for Line 58 from

) Active Status Counts:	
L - Licensed or Chartered - Licensed Insurance carrier or domiciled RRG	R - Registered - Non-domiciled RRGs0
E - Eligible - Reporting entities eligible or approved to write surplus lines in the state0	Q - Qualified - Qualified or accredited reinsurer0
N - None of the above - Not allowed to write business in the state	

.0

0

..0

0

XXX

XXX

overflow page Totals (Lines 58001 through

58003 plus 58998)(Line 58

Premiums are allocated by state based on geographic market.

58999.

above)

..0

0

.0

0

0.

0

0.

0

..0

0

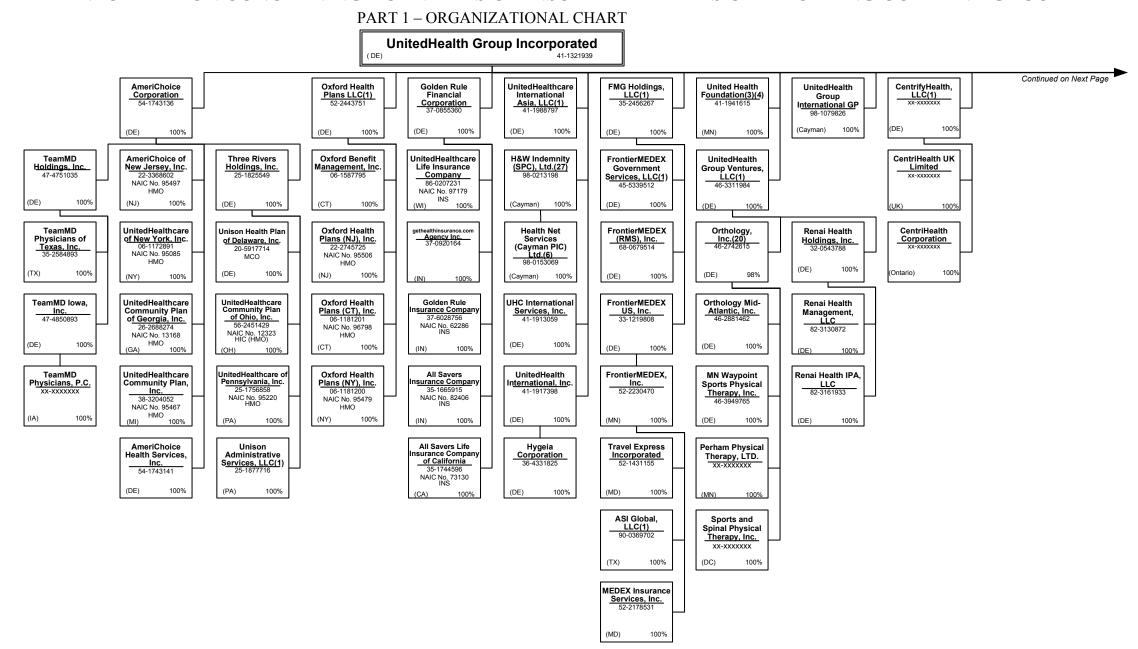
.0

0

5

STATEMENT AS OF MARCH 31, 2018 OF THE UnitedHealthcare of New England, Inc.

SCHEDULE Y – INFORMATION CONCERNING ACTIVITIES OF INSURER MEMBERS OF A HOLDING COMPANY GROUP



SCHEDULE Y – INFORMATION CONCERNING ACTIVITIES OF INSURER MEMBERS OF A HOLDING COMPANY GROUP

PART 1 – ORGANIZATIONAL CHART **UnitedHealth Group Incorporated** (DE) Continued from Previous Page Continued on Next Page UnitedHealth Group International L.P.(1)(37) 98-1080118 (Cayman) 73.88% UnitedHealthcare Bordeaux Hygeia UnitedHealthcare UnitedHealthcare International VI nternational I B.V (Barbados) Corporation International VII S.à r.l.(51) (Ontario) 98-1106075 S.à r.l. 98-1372060 Holdings I, SRL 98-1396690 (Netherlands) 100% Luxembourg) (Barbados) (Canada-ON) 100% (Luxembourg) 100% UnitedHealthcare UnitedHealthcare Bordeaux UnitedHealthcare UnitedHealthcare UnitedHealthcare Consulting & Global Canada (Barbados) International I International II International VIII Assistance Limited(54) Holdings II, S.á r.l.(51) S.à r.l.(51) S.á r.l. Service (Beijing) Co., Ltd. 98-1200034 SRL 98-1372062 98-1396559 (Luxembourg) 100% (Luxembourg) 100% (Luxembourg) 100% Beiiina) 100% (Canada-AB) 100% 100% UnitedHealthcare **UHC Global Health** Bordeaux UnitedHealthcare Global Medical Services BC Ltd. (Barbados) Europe S.á r.l. (UK) Limited(35) Holdings III, SRL 98-1403634 100% (Canada-BC) 100% (Luxembourg) 100% (Barbados) UnitedHealth Group International Finance (Ireland) Unlimited UHCG - FZE(67) OptumHealth UnitedHealthcare Exploration for Mine Clearance International International III B.V.(34) LLC B.V.(25) Company UnitedHealthcare 98-1106868 98-1259260 98-1340853 International III (Dubai, UAE) 100% **S.á r.l.(51)** 98-1077436 (Netherlands) 100% Netherlands) 100% (Luxembourg)69.995% Frontier MEDEX Optum Health & FrontierMEDEX UnitedHealthcare **Optum Services** UnitedHealthcare Technology (India) Private Limited(12) International IX __Limited_ Tanzania International II (Puerto Rico) 98-1101521 S.à r.l. 98-1387355 Limited(9) LLC UnitedHealthcare 98-1172769 XX-XXXXXXX nternational V S.á r.l. 98-1257473 (India) 99.996% (Kurdistan) 1009 (Netherlands) 100% (Tanzania) (Luxembourg) 100% Optum Health & Technology (Singapore) Pte. Ltd. FrontierMEDEX UnitedHealthcare Optum Services Kenya Limited(13) India Private (Ireland) Limited Limited(5) UnitedHealthcare 98-1099116 XX-XXXXXXX International IV B.V. 98-1372054 (Ireland) 99.9% (India) 99.9935% 100% (Singapore) 100% (Netherlands) 100% Optum Health & Optum Finance Technology (Hong Kong) Limited (Ireland) Unlimited XX-XXXXXXX Company xx-xxxxxxx

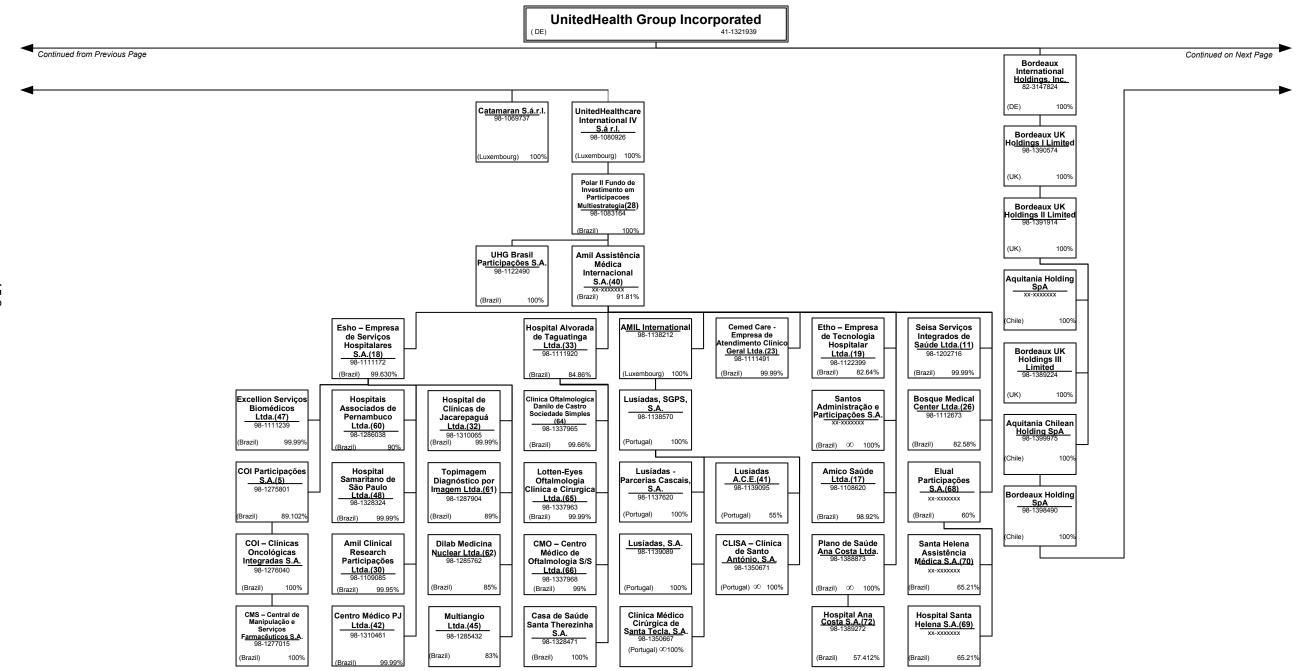
(Ireland)

(Hong Kong) 100%

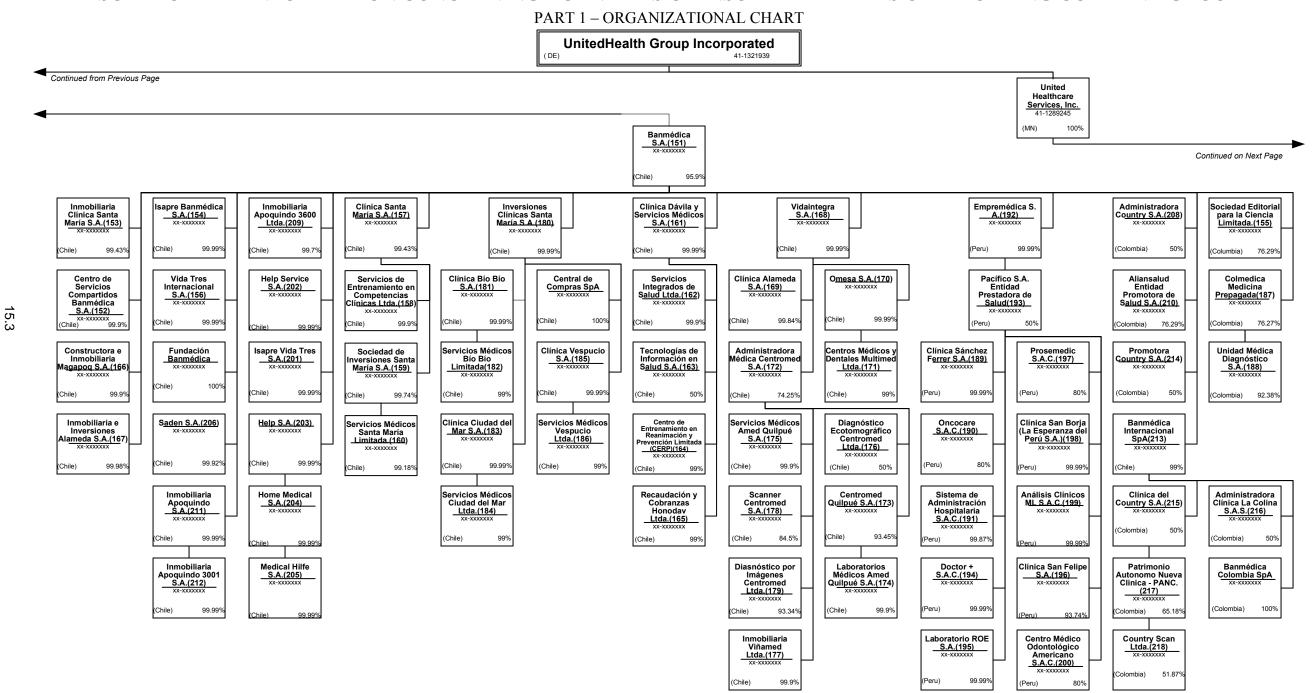
5.1

SCHEDULE Y - INFORMATION CONCERNING ACTIVITIES OF INSURER MEMBERS OF A HOLDING COMPANY GROUP

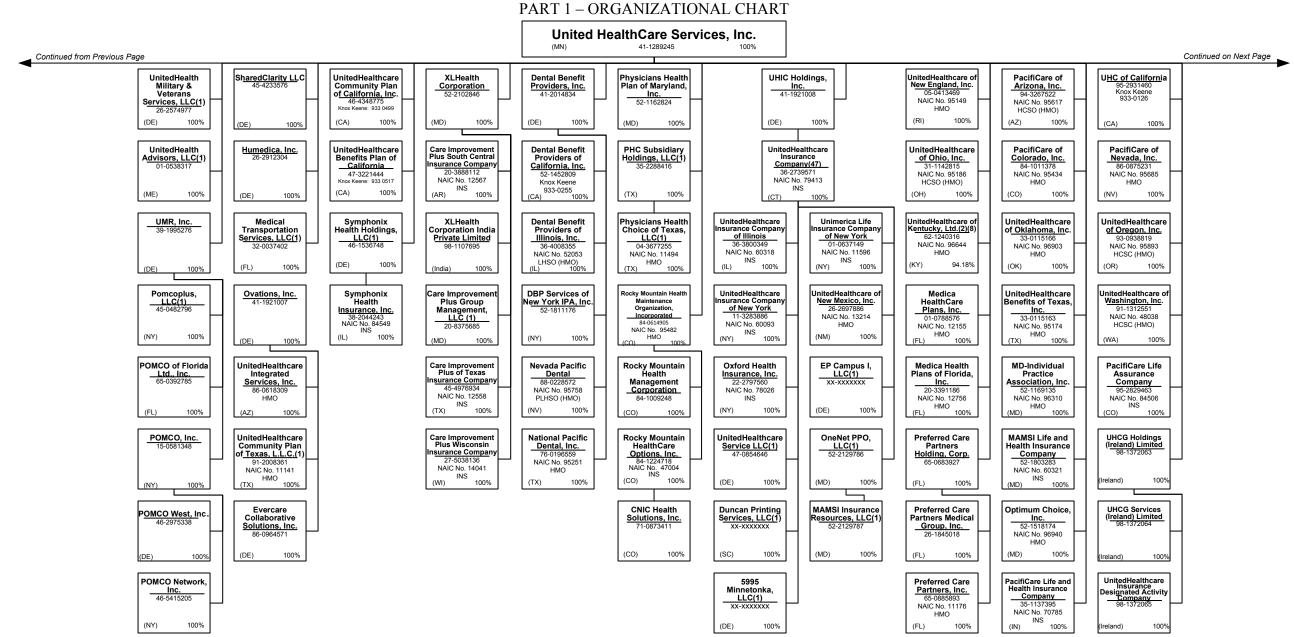
PART 1 – ORGANIZATIONAL CHART

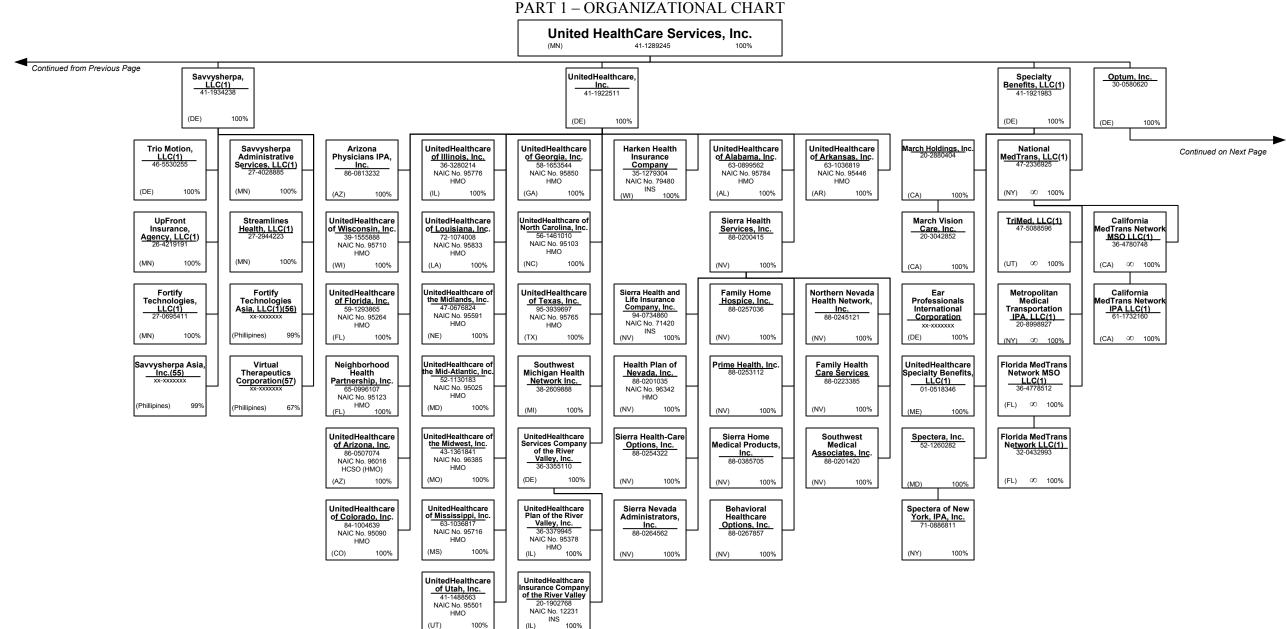


SCHEDULE Y – INFORMATION CONCERNING ACTIVITIES OF INSURER MEMBERS OF A HOLDING COMPANY GROUP

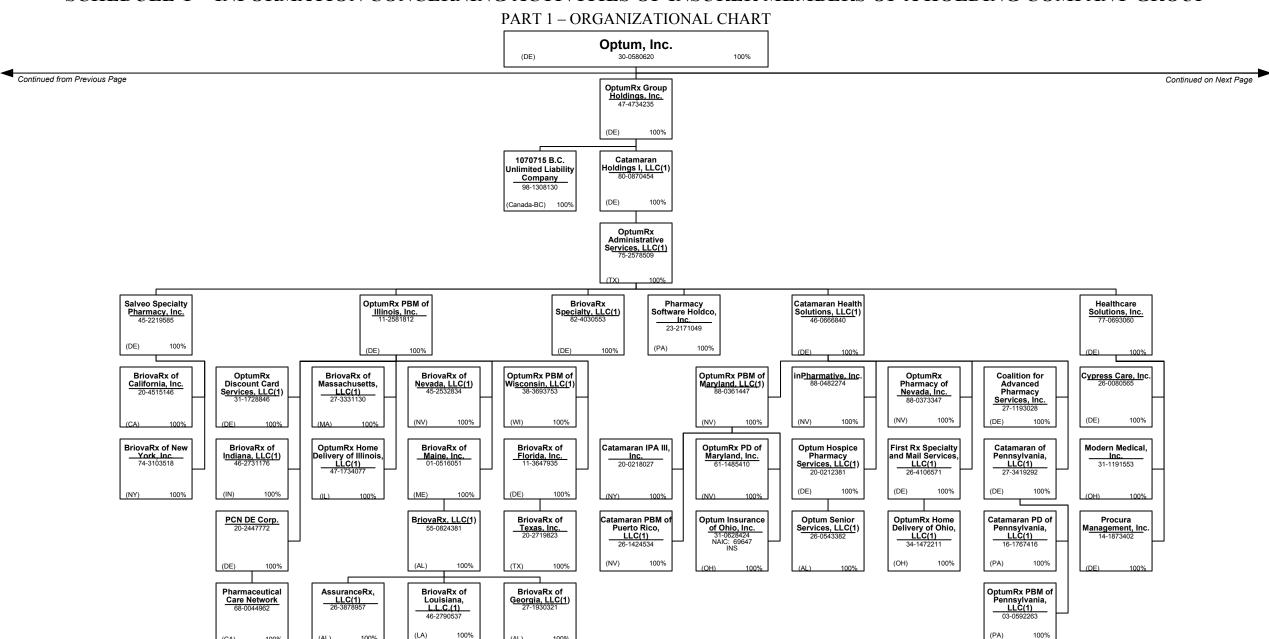


SCHEDULE Y – INFORMATION CONCERNING ACTIVITIES OF INSURER MEMBERS OF A HOLDING COMPANY GROUP





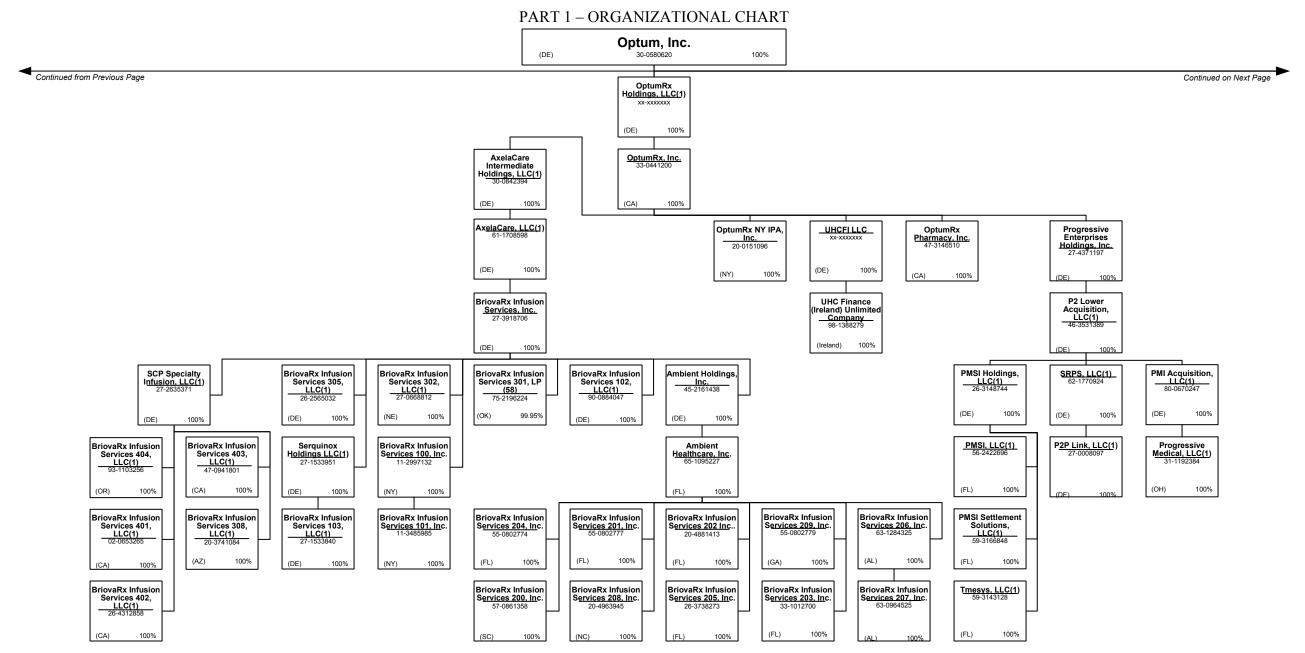
15.5



100%

(AL)

100%



PART 1 – ORGANIZATIONAL CHART Optum, Inc. 30-0580620 100% (DE) Continued from Previous Page Continued on Next Page OptumInsight Holdings, LLC(1) xx-xxxxxxx (DE) 100% Op<u>tumInsight, In</u>c. 41-1858498 (DE) 100% Sawbill Holdings, OptumHealth Care Optum Rocket, OptumInsight Life Electronic Optum Solutions, LLC(1) Sciences, Inc. Network Systems Government LLC Solutions, Inc. (DE) 100% (DE) (DE) 100% 100% 100% 100% (DE) 100% Managed Physical Optum360 Optum Life **Quality Software** Optum Public Optum Biometrics, OrthoNet My Wellness **Executive Health** Network, Inc. Solutions, LLC (1) Holdings, Inc. Services, Inc.(36) ciences (Canada) Services, Inc. Sector Solutions. Resources, Inc. Inc. Inc. 14-1782475 26-2564744 46-3983926 98-1209730 20-4581265 (DE) 100% Canada-ON) 100% (IL) (NY) 100% (DE) 100% (DE) 69% (PA) 100% (MD) 100% (DE) 100% ACN Group IPA of OrthoNet LLC(1) OrthoNet Optum360, LLC(1)(24) **United Resource** The Advisory Optum360 The Lewin Group, Pronounced Mustang Services, Inc. Networks IPA of New York, Inc. Health Solutions Razorback Board Company S<u>olutions, LLC(</u>1 Holdings, Inc. 47-1935798 New York, Inc. 56-1970224 XX-XXXXXXX XX-XXXXXXX 22-3493126 (NY) 100% (NY) 100% (DE) 100% 69% 100% (NY) (DE) 100% (DE) (DE) (NC) 100% 100% (DE) 100% 100% (DE) MedSynergies, LLC(1) 75-2515691 ACN Group of OrthoNet of the OrthoNet of the The Advisory Board (Chile) SpA Plus One Optum Women's Payment Ingram & Mid-Atlantic, Inc. Associates. Resolution Holdings, Inc. California, Inc. South, Inc. and Children's Health, LLC (1) 30-0029448 LLC(1) Services, LLC (1) 27-0015861 XX-XXXXXXX NAIC: 11068 62-1641102 Knox Keene 58-2205984 62-1451147 933-0407 (DE) 100% (DE) (CA) (DE) 100% 100% 100% (DE) 100% (DE) 100% (TN) 100% Chile) 100% 100% Plus One Health **OrthoNet New** Cardio ABCO Netwerkes, LLC(1) Optum of New Management Puerto Rico, Inc. International York IPA, Inc. Management, Inc. York, Inc. Holdings, LLC(1 XX-XXXXXXX (DE) 100% (PR) 100% (NY) 100% 100% (DE) 100% (TN) 100% OrthoNet West, Optum Healthcare **ABCO India** of Illinois, Inc. rivate Limited(50) Inc. 20-0221966

(GA)

(DE)

100%

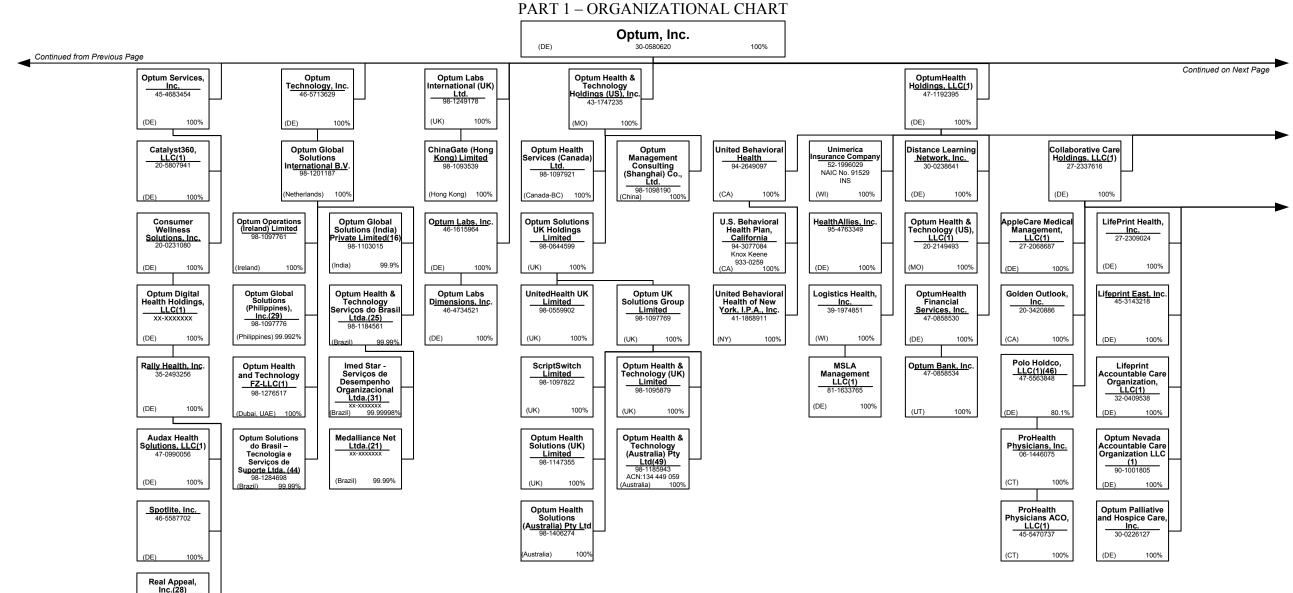
100%

(India)

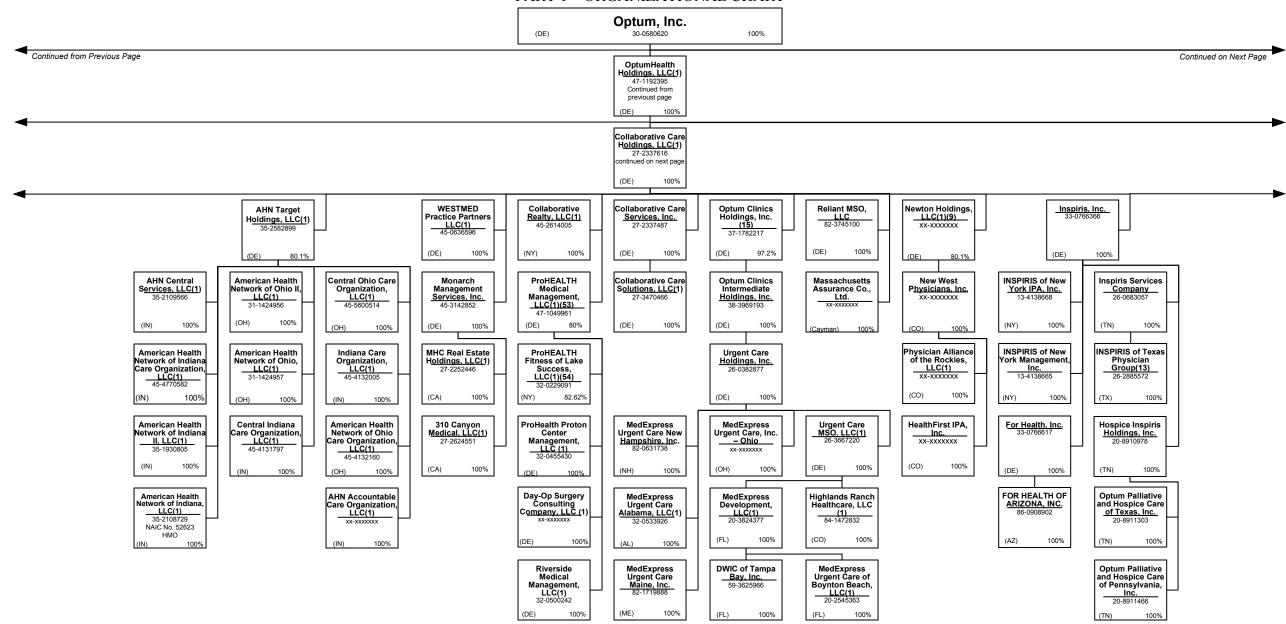
100%

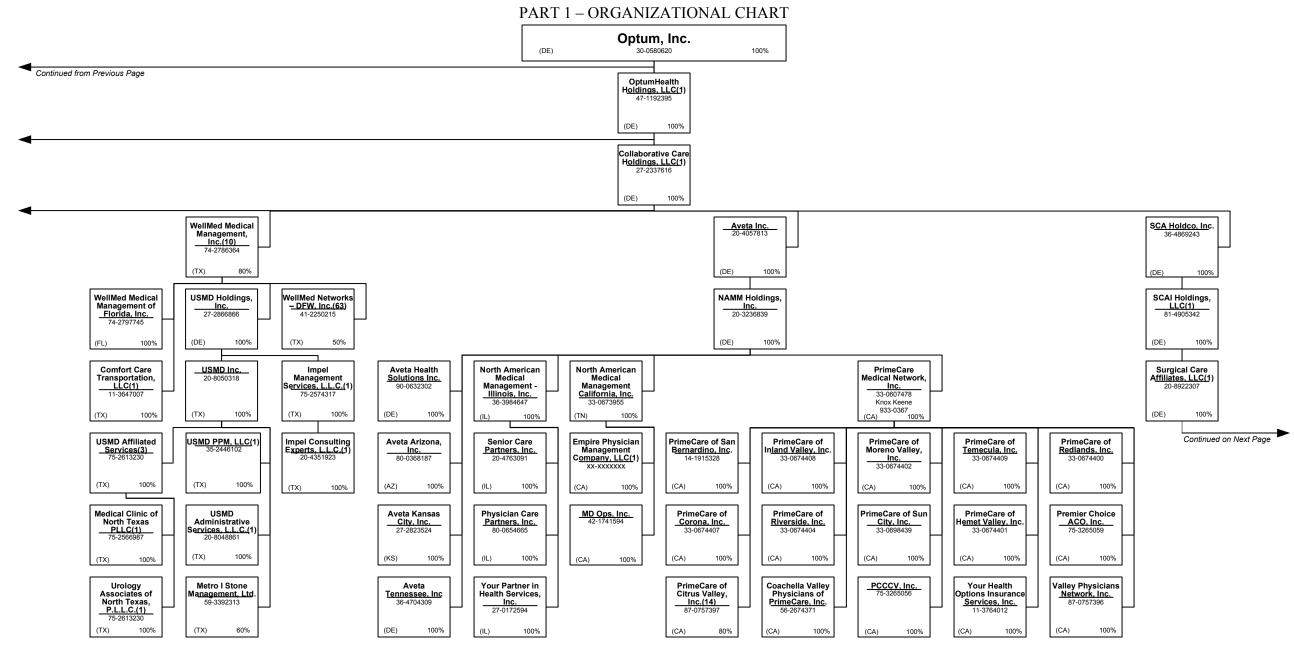
(DE)

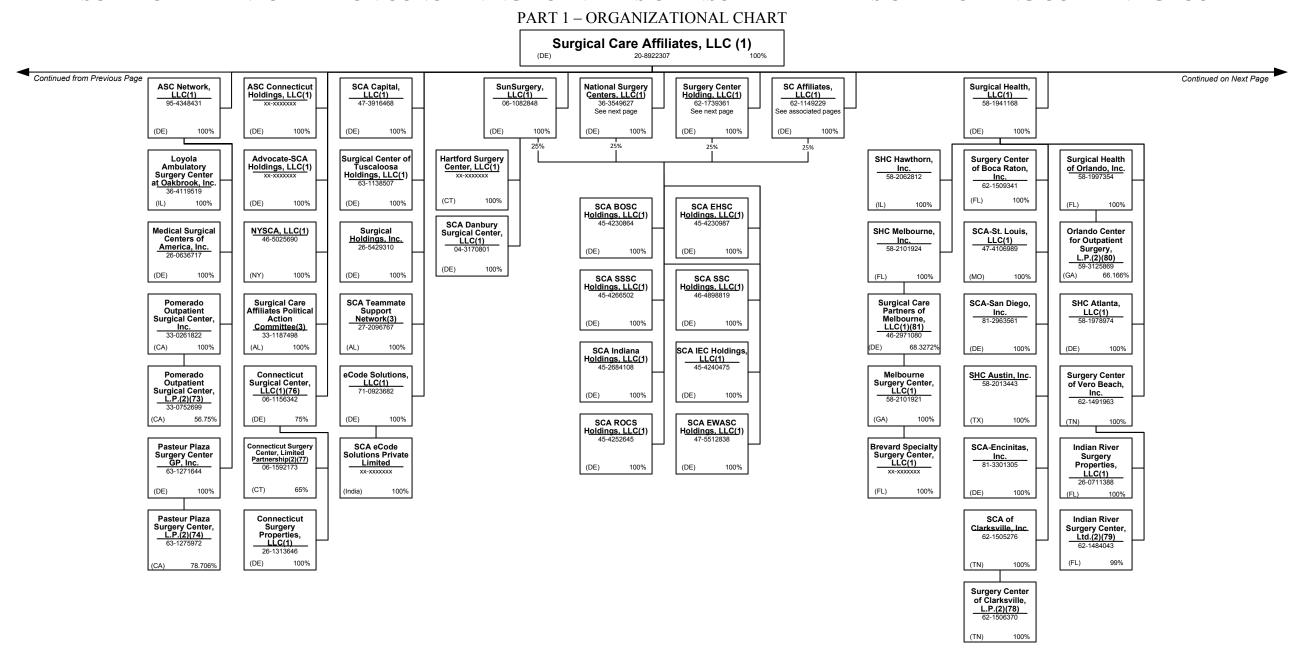
98%

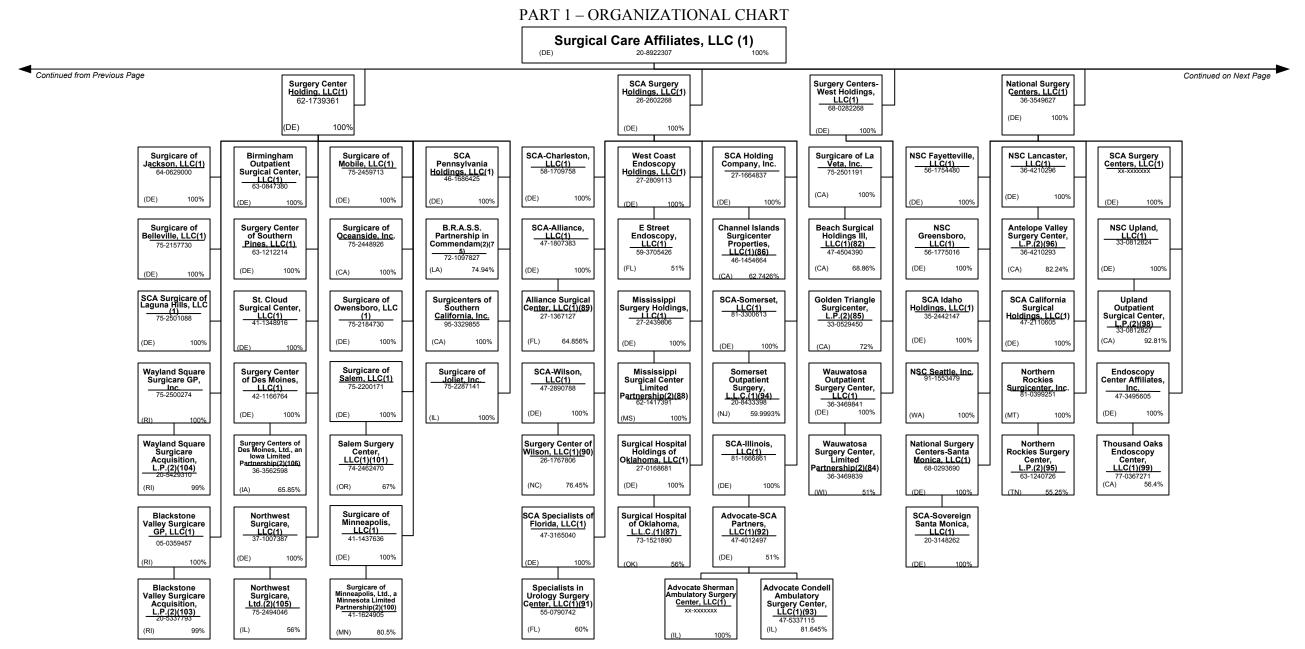


PART 1 – ORGANIZATIONAL CHART









(KY)

63.077%

65.4%

(GA)

100%

SCHEDULE Y – INFORMATION CONCERNING ACTIVITIES OF INSURER MEMBERS OF A HOLDING COMPANY GROUP

PART 1 – ORGANIZATIONAL CHART Surgical Care Affiliates, LLC (1) 20-8922307 Continued from Previous Page Continued on Next Page SC Affiliates. LLC(1) 62-1149229 see page 12 (DE) 100% Camp Hill-SCA Marin Surgery **SCA Premier SCA Austin** SCA-SCA-SCA-Phoenix, **Surgery Center** Charlotte-SC, SCA-Santa SCA-Sand Surgery Center of Louisville, Centers, LLC(1) LLC(1) Holdings, Inc. 26-2601943 Holdings, LLC(1) LLC(1) Mecklenbura Lake, LLC(1) 47-1685878 Davenport. Rosa, Inc. LLC(1) 47-2785908 62-1262567 LLC(1) Development LLC(1) 72-1386840 63-1184216 47-4028383 Corp. (DE) 100% 62-1184188 (DE) 100% (DE) 100% (DE) 100% (FL) 100% (NV) 100% 100% (DE) 100% 100% (NC) SCA Hays Holdings, LLC(1) **SCA Stonegate** SCA-South SCA-Main Street, SCA-Fort SCA-Naperville, SCA-Sparta, Surgery Center of SCA-Honolulu, Pueblo-SCA SCA-Colorado SCA-San Luis Surgery Center LLC(1) Springs, LLC(1) 93-1047471 Jersey, LLC(1) LLC(1) Holdings, LLC(1) LLC(1) Muskogee, LLC(1 LLĊ(1) LLC(1) Collins, Inc. Obispo, LLC(1) 81-4292506 81-2850365 62-1506650 (DE) 100% (DE) 100% (DE) 100% (DE) 100% (CO) 100% (DE) 100% (DE) 100% (DE) 100% (DE) 100% 100% 100% 100% SCA Muskogee Surgical Center of SCA-Fort SCA Austin Stonegate Surgery SCA-Hamden, Specialty SCA-Mobile, Louisville-SC SCA-Mt. Colorado Springs Development, <u>LLC(1)</u> 62-1535981 South Jersey, Center. Surgery Center, Ltd.(2)(127) Medical Center Properties, Inc. LLC(1) urgical Investors Walton, Inc. LLC(1) Surgical Pleasant. Limited Holdings, LLC(1) L.P.(2)(148) LLC(1)(145) 62-1179538 Center. 80-0070617 LLC(1) Partnership(126) 47-5051685 20-4209261 LLC(1)(114) 62-1506655 20-3412545 (KY) (DE) 100% (DE) 100% (NJ) 70.95% (TN) 100% (DE) 100% 57.449% (DE) 100% SCA-Merritt, LLC(1) SCA-River Arise Healthcare SCA Cedar Park Bakersfield-SC, SCA-ND VBP, Inc. Three Rivers **Surgery Center** SCA-Paoli, SCA-Shelby Mt. Pleasant Maryland-SCA Valley, LLC(1) System, LLC(1)(147) Holdings, LLC(1) LLC(1) Surgical Care, L.P.(2)(146) Centers, LLC(1) of Easton. LLC(1) Development Surgery Center, 62-1538850 L.P.(2)(117) 62-1506649 Corp. 62-1179532 (DE) 100% (DE) 100% (DE) 100% (DE) 100% (TN) 100% (TN) 95.41% 100% 100% 100% 100% SPINETRACK 20/ SCA Athens, Cedar Park Bakersfield Redlands-SCA Memphis-SC, Space Coast The Surgery Paoli SCA-Mokena, Maryland Surgery Center, LLC(1)(139) Physicians Plaza Surgery Centers 20 Inc. 81-1387232 LLC(1) Ambulatory <u>LLC(1)</u> LLC(1) Ambulatory Surgical Center of 47-5537316 Surgical Center, 62-1590322 Centers(112) Center. Easton. Surgery L.P.(2)(142) 52-1456812 Ltd.(2)(124) L.P.(2)(110) Center(107) 75-2516426 72-1349755 62-1595402 (DE) 100% (TN) 100% (DE) 100% (MD) (TN) 57% 51% 50% 50.08% (PA) Physicians Plaza SCA-Franklin, Redlands **Shelby Surgery** SCA-**Surgery Center** Athens ASC Nashville-SCA SCA-Mokena SCA-LLC(1) 47-3641516 of Louisville, Holdings, LLC(1) Ambulatory Properties, Winchester. Hagerstown, Holdings, Surgery Properties, Inc. Surgery LLC(1) 81-1320467 LLC(1) LLC(1) LLC(1)(109) Centers, Inc. LLC(1) 81-1159878 Center(140) 47-3466283 45-4014891 62-1468431 94-3115625 (DE) (DE) 100% (DE) 100% (TN) 100% (TN) 100% (DE) 100% 100% (GA) 53% 100% Franklin Surgical Southwest **Inland Surgery** Louisville S.C., **Surgery Center** SCA Nashville Memphis-SP, Southwest Winchester Parkway Surgical Center of Center. Center. Ltd.(2)(108) of Athens. LLC(1) Surgery Center. ASC. Endoscopy. Surgery Center, Bakersfield, LLC(1)(144) L.P.(2)(141) LLC(1)(113) 62-1590324 LLC(1)(116) 62-1179566 LLC(1) LLC(1)(115) LLC(1)(111) L.P.(2)(143) 20-3412606 45-0581955 20-4127100 77-0458353

(TN)

100%

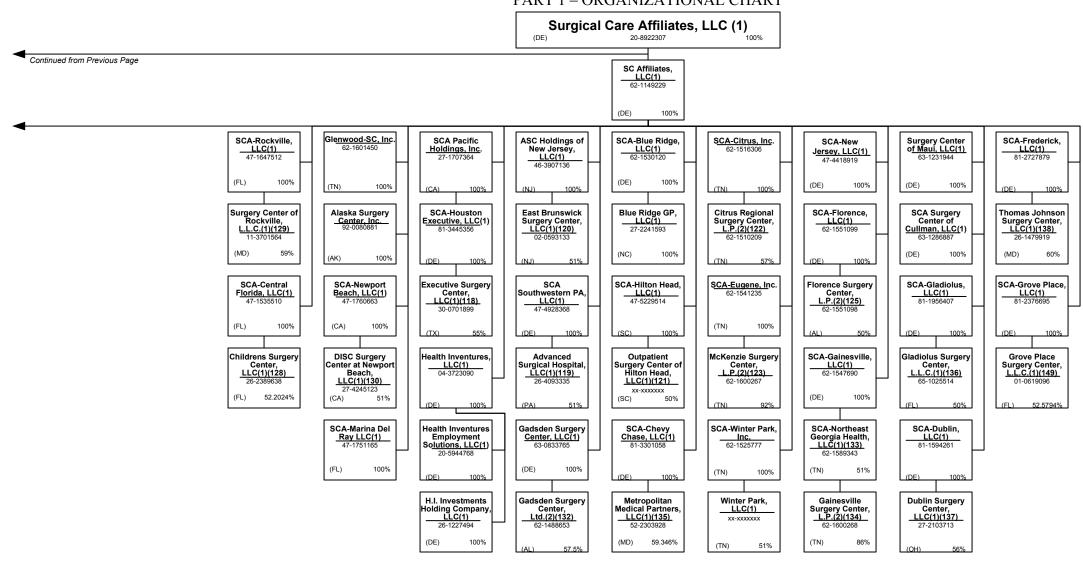
60%

(IL)

51%

(TN)

100%



5.15

PART 1 – ORGANIZATIONAL CHART

Notes

All legal entities on the Organization Chart are Corporations unless otherwise indicated

- (1) Entity is a Limited Liability Company
- (2) Entity is a Partnership
- (3) Entity is a Non-Profit Corporation
- (4) Control of the Foundation is based on sole membership, not the ownership of voting securities
- (5) COI Participações S.A. is 89.10289% owned by Esho Empresa de Serviços Hospitalares S.A. and 10.8971% owned by COIPAR Participações S.A.
- (6) Health Net Services (Cayman PIC) Ltd. is a Cayman exempted company registered by way of Continuation in the Cayman Islands.
- (7) UnitedHealthcare India Private Limited is 99.999385% owned by UnitedHealthcare International II B.V. and 0.00065% owned by UnitedHealth International, Inc.
- (8) General partnership interests are held by United HealthCare Services, Inc. (89.77%) and by UnitedHealthcare, Inc. (10.23%). United HealthCare Services, Inc. also holds 100% of the limited partnership interests. When combining general and limited partner interests, United HealthCare Services, Inc. owns 94.18% and UnitedHealthcare, Inc. owns 5.83%.
- (9) Newton Holdings, LLC, is 80.1% owned by Collaborative Care Holdings, LLC and the remaining 19.9% is owned by outside shareholders.
- (10) WellMed Medical Management, Inc. is 80% owned by Collaborative Care Holdings, LLC and 20% owned by WMG Healthcare Partners, L.P.
- (11) Seisa Serviços Integrados de Saúde Ltda is 99.99% owned by Amil Assistência Médica Internacional S.A. and 0.000007% owned by Cemed Care – Empresa de Atendimento Clinico Geral Ltda.
- (12) Optum Health & Technology (India) Private Limited is 99.996% owned by OptumHealth International B.V. and 0.004 % owned by United Behavioral Health.
- (13) INSPIRIS of Texas Physician Group is a Texas non-profit (taxable) whose sole member is Inspiris Services Company.
- (14) PrimeCare of Citrus Valley, Inc. is 80% owned by PrimeCare Medical Network, Inc. and 20% owned by Citrus Valley Medical Associates, Inc.
- (15) Optum Clinics Holdings, Inc. is 97.2% owned by Collaborative Care Holdings, LLC and 2.8% is owned by external shareholders.
- (16) Optum Global Solutions (India) Private Limited is 99.999466 % owned by Optum Global Solutions International BV and 0.000534% UnitedHealth International, Inc. as nominee of Optum Global Solutions International BV per India requirement to have two shareholders.
- (17) Amico Saúde Ltda. is 98.927933% owned by Amil Assistência Médica Internacional S.A. and 1.072067% owned by Cemed Care – Empresa de Atendimento Clinico Geral Ltda.
- (18) Esho Empresa de Serviços Hospitalares S.A. is 99.630% owned by Amil Assistência Médica Internacional S.A.and .016254% owned by Treasury Shares and .353520% owned by external shareholders.
- (19) Etho Empresa de Technologia Hospitalar Ltda. 82.642% owned by Amil Assistência Médica Internacional S.A.and 17.358% owned by an external shareholder.
- (20) Orthology, Inc. is 98% owned by UnitedHealth Group Ventures, LLC and 2% owned by external shareholders.
- (21) Medalliance Net Ltda. is owned 99.999985% by Optum Health & Technology Serviços do Brasil Ltda. and 0.000015% by UHG Brasil Participações S.A.
- (22) Branch offices in Iraq and Uganda.
- (23) Cemed Care Empressa de Atendimento Clínico Geral Ltda. Is 99.9999996% owned by Amil Assistência Médica Internacional S.A. and 0.000004% owned by Amico Sáude Ltda.
- (24) Optum 360, LLC is 69% owned by Optum Rocket, Inc; the remaining 31% is owned by external holders.

- (25) Optum Health & Technology Serviços do Brasil Ltda. is 99.9964% owned by Optum Global Solutions International B.V. and .0036% owned by OptumInsight. Inc.
- (26) Bosque Medical Center Ltda. is 82.58% owned by Amil Assistência Médica Internacional S.A.and 17.41949% owned by Esho – Empresa de Servicos Hospitalares S.A.
- (27) H&W Indemnity (SPC), Ltd. is an exempted segregated portfolio company organized under the laws of the Cayman Islands and holds a Cayman insurance license.
- (28) Real Appeal, Inc. is 98% owned by Rally Health, and the remaining 2% is owned by external shareholders
- (29) Optum Global Solutions (Philippines), Inc. is 99.992% owned by Optum Global Solutions International B.V., and the remaining 0.008% is held by individual shareholders.
- (30) Amil Clinical Research Participações Ltda. is 99.95% owned by Esho Empresa de Serviços Hospitalares S.A. and 0.05% owned by Cemed Care – Empresa de Atendimento Clinico Geral Ltda.
- (31) Imed Star Serviços de Desempenho Organizacional Ltda. is 99.99998% owned by Optum Health & Technology Serviços do Brasil Ltda and 0.00002% owned by UHG Brasil Participações S.A.
- (32) Hospital de Clínicas de Jacarepaguá Ltda. is 99.99998% owned by Esho Empresa de Serviços Hospitalares S.A. and 0.000002% is owned by Cemed Care – Empresa de Atendimento Clínico Geral Ltda.
- (33) Hospital Alvorada Taguatinga Ltda.is 84.86% owned by Amil Assistência Médica Internacional S.A, 10.02% by Bosque Medical Center Ltda.
- (34) Registered as foreign shareholder in Brazil. Optum Global Solutions International B.V. is held 97.48% by Optum Technology, Inc. and 2.52% by OptumHealth International B.V.
- (35) FrontierMEDEX Kenya Limited is 99.9% owned by UnitedHealthcare Global Medical (UK) Limited and 0.1% owned by UnitedHealthcare International I B.V.
- (36) TBD
- (37) The limited partners of UnitedHealth Group International, L.P. include FMG Holdings, LLC (25.7714%), Hygeia Corporation (DE) (0.3523%) and UnitedHealth Group Incorporated (73.88%). UnitedHealth Group International GP is the general partner of UnitedHealth Group International, L.P.
- (38) Polar II Fundo de Investimento em Participações is a Brazilian private equity investment fund incorporated in the form of a closed-end condominium.
- (39) UnitedHealthcare International III S.á r.I. is 69.995% owned by UnitedHealthcare Europe S.á r.I. and 30.005% owned by UnitedHealthcare International II S.á r.I.
- (40) Amil Assistência Médica Internacional S.A. is 91.81% owned by Polar II Fundo de Investimento em Participações and the remaining 8.19% is owned by the former controlling shareholders of Amil Assistência Médica Internacional S.A.
- (41) Lusíadas A.C.E. is 55% owned by Lusíadas, SGPS, S.A., 10% owned by Lusíadas – Parcerias Cascais, S.A., 20% owned by Lusiadas, S.A., 5% owned by Clínica Médico Cirúrgica de Santa Tecla, S.A. and 10% owned by CLISA – Clínica de Santo António. S.A.
- (42) Centro Médico PJ Ltda. is 99.999948% owned by Esho Empresa de Serviços Hospitalares S.A. and 0.0000052% is owned by Cemed Care – Empresa de Atendimento Clínico Geral Ltda.
- (43) Frontier Medex Tanzania Limited is 99% owned by UnitedHealthcare Global Medical (UK) Limited. The remaining 1% is owned by a former officer of Frontier MEDEX Limited and is being transferred to UnitedHealthcare International I BV.
- (44) Optum Solutions do Brasil Tecnologia e Serviços de Suporte Ltda., is 99.999998% owned by Optum Global Solutions International B.V.and 0.00002% owned by OptumInsight, Inc.
- (45) Multiangio Ltda. is 83% owned by Esho Empresa de Serviços Hospitalares S.A. and the remaining 17% is owned by external shareholders.

- (46) Polo Holdco, LLC is 80.1% owned by Collaborative Care Holdings, LLC and the remaining 19.9% being owned by an outside third party.
- (47) Excellion Serviços Biomédicos Ltda is 99.999997% owned by Esho Empresa de Serviços Hospitalares S.A. and 0.000003% is owned by Cemed Care - Empresa de Atendimento Clínico Geral Ltda.
- (48) Hospital Samaritano de São Paulo Ltda. is 99.999998% owned by Esho Empresa de Serviços Hospitalares S.A.and the remaining 0.0000002% is owned by Hospital Alvorada Taquatinga Ltda.
- (49) Branch office located in Hong Kong.
- (50) ABCO India Private Limited is 99% owned by ABCO International Holdings, LLC and 1% owned by The Advisory Board Company.
- (51) Branch office located in the United States.
- (52) TBD
- (53) ProHEALTH Medical Management, LLC is 80% owned by Collaborative Care Holdings, LLC and 20% owned by an external shareholder.
- (54) ProHEALTH Fitness of Lake Success, LLC is 82.62% owned by ProHEALTH Medical Management. LLC and 17.38% by an external shareholder.
- (55) Savvysherpa Asia, Inc. is 99% owned by Savvysherpa, LLC and the remaining 1% is owned by a number of individual shareholders.
- (56) Fortify Technologies Asia, LLC is 99% owned by Savvysherpa, LLC and the remaining 1% is owned by a number of individual shareholders.
- (57) Virtual Therapeutics Corporation is 67% owned by Savvysherpa, LLC and the remaining 33.4% is owned by an outside third party.
- (58) BriovaRx Infusion Services 301, LP is 99.95% owned by AxelaCare Holdings, Inc. with the remaining 0.05% interest as a limited partner being held by BriovaRx Infusion Services 305, LLC.
- (59) TBD
- (60) Hospitais Associados de Pernambuco Ltda. is 90% owned by Esho Empresa de Serviços Hospitalares S.A. and 10% is owned by an external shareholder.
- (61) Topimagem Diagnóstico por Imagem Ltda.is 89% owned by Esho Empresa de Serviços Hospitalares S.A., and the remaining 11% interest is owned by external shareholders.
- (62) Dilab Medicina Nuclear Ltda is 85% owned by Esho Empresa de Serviços Hospitalares S.A. and the remaining 15% is owned by external shareholders.
- (63) WellMed Networks DFW, Inc. is 50% owned by WellMed Networks, Inc. and 50% owned by USMD Inc. WellMed Medical Management, Inc. controls 100% of WellMed Networks DFW.
- (64) Clinica Oftalmologica Danilo de Castro Sociedade Simples is 99.66% owned by Hospital Alvorada de Taguatinga Ltda. and the remaining 0.333333% is owned by Lotten-Eyes Oftalmologia Clinica e Cirurgica Ltda.
- (65) Lotten-Eyes Oftalmologia Clinica e Cirurgica Ltda. is 99.99% owned by Hospital Alvorada de Taguatinga Ltda.and the remaining 0.000012% is owned by Esho – Empresa de Servicos Hospitalares S.A.
- (66) CMO Centro Médico de Oftalmologia S/S Ltda. is 99% owned by Hospital Alvorada de Taguatinga Ltda. and the remaining 1% is owned by Lotten-Eyes Oftalmologia Clinica e Cirurgica Ltda.
- (67) UHCZ FZE is registered in the Dubai Silicon oasis free zone.
- (68) Elual Participações S.A. is 60% owned by Amil Assistência Médica Internacional S.A. and 40% by Esho Empresa de Serviços Hospitalares S.A.
- (69) Hospital Santa Helena S.A. is 65.21% owned by Elual Participações S.A. and 33.60% owned by Esho – Empresa de Serviços Hospitalares S.A. and 1.19% is owned by external shareholder
- (70) Santa Helena Assistência Médica S.A. is 65.21% owned by Elual Participações S.A. and the remaining 33.60% is owned by Amil Assistência Médica Internacional S.A. and 1.19% is owned by external shareholder

PART 1 – ORGANIZATIONAL CHART

Notes

All legal entities on the Organization Chart are Corporations unless otherwise indicated.

- (71) N/A
- (72) Hospital Ana Costa S.A. is 57.41% owned by Plano de Saúde Ana Costa Ltda., 13.012% by Hospital Alvorada Taguatinga Ltda. and the remaining 29.576% is owned by external shareholders.
- (73) Pomerado Outpatient Surgical Center, Inc. holds a 50.75% general partnership interest and 6% limited partnership interest in Pomerado Outpatient Surgical Center, I. P.
- (74) Pasteur Plaza Surgery Center GP, Inc. holds a 51% general partnership interest and a
- 27.706% limited partnership interest in Pasteur Plaza Surgery Center, L.P.
- (75) Surgery Center Holding, LLC holds a 51% general partnership interest and a 23.94% limited partnership interest in B.R.A.S.S. Partnership in Commendam
- (76) The remaining 25% membership interest is owned by Trinity Health-New England,
- (77) Connecticut Surgical Center, LLC holds a 51% general partnership interest and a 14% limited partnership interest in Connecticut Surgery Center, Limited Partnership.
- (78) SCA of Clarksville, Inc. holds a 51% general partnership interest and a 49% limited partnership interest in Surgery Center of Clarksville, L.P.
- (79) Surgery Center of Vero Beach, Inc. holds a 40% general partnership interest and a 59% limited partnership interest in Indian River Surgery Center, Ltd.
- (80) TBD
- (81) TBD
- (82) TBD
- (83) SCA Salt Lake Surgical Center, Inc. holds a 71.25% limited partnership interest and a 20% general partnership interest in Salt Lake Surgical Center, L.P.
- (84) Wauwatosa Outpatient Surgery Center, LLC holds a 51% limited partnership interest in Wauwatosa Surgery Center, Limited Partnership.
- (85) Surgery Centers-West Holdings, LLC holds a 71% limited partnership interest and a 1% general partnership interest in Golden Triangle Surgicenter, L.P.
- (86) TBD
- (87) TBD
- (88) Mississippi Surgery Holdings, LLC holds a 41% general partnership interest and a 59% limited partnership interest in Mississippi Surgical Center Limited Partnership.
- (89) TBD
- (90) TBD
- (91) TBD
- (92) TBD
- (93) TBD
- (94) TBD
- (95) Northern Rockies Surgicenter, Inc. holds a 51% general partnership interest and a 4.25% limited partnership interest in Northern Rockies Surgery Center, L.P.
- (96) NSC Lancaster, LLC holds a 81.24% limited partnership interest and a 1% general partnership interest in Antelope Valley Surgery Center, L.P.
- (97) NSC Sarasota, Inc. holds a 81.1% limited partnership interest and a 1.02% general partnership interest in Sarasota Endoscopy Center, L.P.
- (98) NSC Upland, LLC holds an 80% general partnership interest and a 12.81% limited partnership interest in Upland Outpatient Surgical Center, L.P.
- (99) TBI
- (100) Surgicare of Minneapolis, LLC holds a 50% general partnership interest and a 30.5% limited partnership interest in Surgicare of Minneapolis, Ltd., a MN Limited Partnership
- (101) TBD

- (102) Waco Outpatient Surgical Center, Inc. holds a 51% general partnership interest and a 48% limited partnership interest in Waco Surgical Center, Ltd.
- (103) Blackstone Valley Surgicare GP, LLC holds a 40% general partnership interest and a 59% limited partnership interest in Blackstone Valley Surgicare Acquisition, L.P.
- (104) Wayland Square Surgicare GP, Inc. holds a 40% general partnership interest and a 59% limited partnership interest in Wayland Square Surgicare Acquisition, L.P.
- (105) Northwest Surgicare, LLC holds a 51% general partnership interest and a 5% limited partnership interest in Northwest Surgicare, Ltd., an IL Limited Partnership
- (106) Surgery Center of Des Moines, LLC holds a 51% general partnership interest and a 14.85% limited partnership interest in Surgery Centers of Des Moines, Ltd., an IA Limited Partnership
- (107) TBD
- (108) Surgery Center of Louisville, LLC holds a 51% general partnership interest and a 14.4% limited partnership interest in Louisville S.C., Ltd.
- (109) TBC
- (110) Surgery Center of Easton, LLC holds a 57% general partnership interest in The Surgery Center of Easton, L.P.
- (111) TBD
- (112) TBD
- (113) The remaining 1% membership interest is owned by SCA Affiliates, LLC
- (114) TBD
- (115) TBD
- (116) TBD
- (117) SCA-Mt. Pleasant, LLC holds a 51% general partnership interest and a 44.41% limited partnership interest in Mt. Pleasant Surgery Center, L.P.
- (118) TBD
- (119) TBD
- (120) TBD
- (121) TBD
- (122) SCA-Citrus, Inc. holds a 52% general partnership interest and a 5% limited partnership interest in Citrus Regional Surgery Center, L.P.
- (123) SCA-Eugene, Inc. holds a 51% general partnership interest and a 41% limited partnership interest in McKenzie Surgery Center, L.P.
- (124) SCA-Merritt, LLC holds a 50.08% general partnership interest in Space Coast Surgery Center, Ltd.
- (125) SCA-Florence, LLC holds a 50% general partnership interest in Florence Surgery Center, L.P.
- (126) SCA-South Jersey, LLC holds a 51% general partnership interest and a 19.95% limited partnership interest in Surgical Center of South Jersey, Limited Partnership. SC Affiliates, LLC also holds a 0.73% limited partnership interest in Surgical Center of South Jersey, Limited Partnership.
- (127) SCA-Colorado Springs, LLC holds a 51% general partnership interest and a 44% limited partnership interest in Colorado Springs Surgery Center, Ltd.
- (128) TBD
- (129) TBD
- (130) TBD
- (131) TBD
- (132) TBD
- (133) Gadsden Surgery Center, LLC holds a 51% general partnership interest and a 6.5% limited partnership interest in Gadsden Surgery Center, Ltd.
- (134) TBD
- (135) SCA-Northeast Georgia Health, LLC holds a 51% general partnership interest and a 35% limited partnership interest in Gainesville Surgery Center, L.P.

- (136) TBD
- (137) TBD (138) TBD
- (139) TBD
- (140) TBD
- (141) SCA Stonegate Holdings, LLC holds a 52% general partnership interest in Stonegate Surgery Center, L.P.
- (142) TBD
- (143) TBD
- (144) Redlands Ambulatory Surgery Center holds a 51% general partnership interest and a 7.22% limited partnership interest in Inland Surgery Center, L.P. SC Affiliates also holds a 13.03% limited partnership interest in Inland Surgery Center, L.P.
- (145) Bakersfield-SC, LLC holds a 25% general partnership interest and a 71% limited partnership interest in Bakersfield Physicians Plaza Surgical Center, L.P.
- (146) Bakersfield Physicians Plaza Surgical Center, L.P. holds a 99% general partnership interest and Physicians Plaza Holdings, LLC holds a 1% limited partnership interest in Southwest Surgical Center of Bakersfield, L.P.
- (147) TBD
- (148) TBD
- (149) Muskogee Surgical Investors, LLC holds a 51% general partnership interest and a 17.5% limited partnership interest in Three Rivers Surgical Care, L.P.

PART 1 – ORGANIZATIONAL CHART

Notes

All legal entities on the Organization Chart are Corporations unless otherwise indicated

- (151) The remaining 4.1% is owned by external shareholders.
- (152) The remaining 0.1% is owned by Inversiones Clínicas Santa María S.A.
- (153) Minority ownership is held by thid party shareholders. Corporate name is Inmobiliaria Santa María S.A.
- (154) The remaining 0.0001% is owned by Clínica Dávila y Servicios Médicos S.A.
- (155) Constructora Inmobiliaria Megapoq S.A owns 1 share
- (156) The remaining 0.0001% is owned by Clínica Dávila y Servicios Médicos S.A.
- (157) Minority ownership is held by several third party shareholders.
- (158) In acordance to a capital increase executed on 2018, Clínica Santa María S.A. owns 99,9% of the shares. Minority ownership is held by Sociedad de Inversiones Santa María S.A.
- (159) The remaining 0.2569% is owned by Clínica Dávila y Servicios Médicos S.A.
- (160) The remaining 0.8238% is owned by Clínica Santa María S.A.
- (161) The remaining 0.009% is owned by Clínica Santa María S.A.
- (162) The remaining 0.10% is owned by Clínica Santa María S.A.
- (163) The remaining 50% is owned by Clínica Santa María S.A.
- (164) The remaining 1% is owned by Servicios Integrados de Salud Ltda.
- (165) The remaining 1% is owned by Servicios Integrados de Salud Ltda.
- (166) The remaining 0.1% is owned by Inmobiliaria Apoquindo 3600 Ltda.
- (167) The remaining 0.02% is owned by Saden S.A.
- (168) The remaining 0.0001% is owned by Saden S.A.
- (169) The remaining 0.159% is owned by Saden S.A.
- (170) The remaining 0.01% is owned by Saden S.A.
- (171) The remaining 0.01% is owned by Clínica Dávila y Servicios Médicos S.A.
- (172) The remaining 25.75% is owned by several third pary shareholders.
- (173) The remaining 6.55% is owned by third pary shareholders.
- (174) The remaining 0.1% is owned by Servicios Amed Quilpué S.A.
- (175) The remaining 0.1% is owned by Laboratorios Médicos Amed Quilpué S.A.
- (176) The remaining 50% is owned by Gorki Osorio Vargas (25%) and Danilo Valderrama Torrealba (25%).
- (177) The remaining 0,1% is owned by Simón Sacks Link.
- (178) The remaining 15.5% is owned by third pary shareholders.
- (179) The remaining 6,66% is owned by Centromed Quilpué S.A.
- (180) The remaining 0.000065% is owned by Clínica Dávila y Servicios Médicos S.A.
- (181) The remaining 0.0001% is owned by Banmédica S.A.
- (182) The remaining 1% is owned by Saden S.A.
- (183) The remaining 0.0001% is owned by Banmédica S.A.
- (184) The remaining 1% is owned by Saden S.A.

All legal entities on the Organization Chart are Corporations unless otherwise indicated.

- (185) The remaining 0.0001% is owned by Banmédica S.A.
- (186) The remaining 1% is owned by Saden S.A.
- (187) Inmobiliaria Megapog S.A owns 1 share (0,0000%)
- (188) The remaining 7.62% is owned by Banmedica Colombia S.A. (7.619%), Juan Guillermo Ruiz (0.000142%) and Servicios Legales Corporativos Ltda. (0.000142%).
- (189) No information of the minority shareholder(s) has been provided
- (190) No information of the minority shareholder(s) has been provided
- (191) No information of the minority shareholder(s) has been provided
- (192) No information of the minority shareholder(s) has been provided
- (193) The other shareholder, with the other 50% is El Pacífico-Peruano Suiza Compañía de Seguros y Reaseguros S.A., part of the Credicorp Group
- (194) No information of the minority shareholder(s) has been provided
- (195) No information of the minority shareholder(s) has been provided
- (196) No information of the minority shareholder(s) has been provided
- (197) No information of the minority shareholder(s) has been provided
- (198) No information of the minority shareholder(s) has been provided
- (199) No information of the minority shareholder(s) has been provided
- (200) No information of the minority shareholder(s) has been provided
- (201) The remaining 0.0001% is owned by Clínica Dávila y Servicios Médicos
- (202) The remaining 0.00004% is owned by Saden S.A.
- (203) The remaining 0.00004% is owned by Saden S.A.
- (204) The remaining 0.0017% is owned by Saden S.A.
- (205) The remaining 0.0001% is owned by Saden S.A.
- (206) The remaining 0.08% is owned by Clínica Dávila y Servicios Médicos S.A.
- (207) TBD
- (208) No information of the other shareholder(s) has been provided
- (209) The remaining 0.3% is owned by Inmobiliaria Apoquindo 3001 S.A.
- (210) Inmobiliaria Megapoq S.A owns 1 share (0,0000%)
- (211) The remaining 0.0001% is owned by Saden S.A.
- (212) The remaining 0.0008% is owned by Vida Tres Internacional S.A.
- (213) The remaining 0.01% is owned by Saden S.A.
- (214) Currently undergoing a liquidation procedure
- (215) No information of the other shareholder(s) has been provided
- (216) No information of the other shareholder(s) has been provided
- (217) Banmédica S.A. owns 9.67% and Promotora del Country S.A. (Colombia) owns 0.23%. This Patrimony has two business units (Conuntry and Hill).
- (218) The remaining 49.2% is owned by third party shareholders.

				PA		A - DE I AI	L OF INSURANC	, –	JOLD	ING COMPANT	SISIEIVI				
1	2	3	4	5	6	7	8	9	10	11	12	13	14	15	16
	_	_			-						Type	lf			' '
											of Control	Control			1
											(Ownership,	is		ls an	,
						Name of Constition			Dolotion						,
						Name of Securities		D	Relation-		Board,	Owner-		SCA	,
						Exchange		Domi-	ship		Management,	ship		Filing	,
_		NAIC				if Publicly Traded	Names of	ciliary	to		Attorney-in-Fact,	Provide		Re-	,
Group		Company	ID	Federal		(U.S. or	Parent, Subsidiaries	Loca-	Reporting	Directly Controlled by	Influence,	Percen-	Ultimate Controlling	quired?	,
Code	Group Name	Code	Number	RSSD	CIK	International)	Or Affiliates	tion	Entity	(Name of Entity/Person)	Other)	tage	Entity(ies)/Person(s)	(Y/N)	*
		00000	98-1308130		0001363851		1070715 B.C. Unlimited Liability Company	CAN	NI A	OptumRx Group Holdings, Inc.	Ownership	100.000	UnitedHealth Group Incorporated		!
		00000	27-2624551				310 Canyon Medical, LLC	CA	NI A	Monarch Management Services, Inc	Ownership	100.000	UnitedHealth Group Incorporated		, l
		00000	35-2607738				5995 Minnetonka, LLC	DE	NI A	UnitedHealthcare Insurance Company	Ownership	100.000	UnitedHealth Group Incorporated		. !
		00000	98-1401978				ABCO India Private Limited	IND	NI A	ABCO International Holdings, LLC	Ownership	99.000	UnitedHealth Group Incorporated		.
		00000	98-1401978				ABCO India Private Limited	IND	NI A	The Advisory Board Company	Ownership	1.000	.UnitedHealth Group Incorporated		. !
		00000					ABCO International Holdings, LLC	DE	NI A	The Advisory Board Company	Ownership	100.000	UnitedHealth Group Incorporated		
		00000	41-1913523				ACN Group IPA of New York, Inc.	NY	NIA	OptumHealth Care Solutions, LLC	Ownership	100.000	UnitedHealth Group Incorporated		!
		00000	27-0015861				ACN Group of California, Inc.	CA	IA	OptumHealth Care Solutions, LLC	Ownership	100.000	UnitedHealth Group Incorporated		l
		00000	t				Administradora Clínica La Colina S.A.S.	COL	NIA	Banmédica Internacional SpA	Ownership	50.000	UnitedHealth Group Incorporated		ļ <u>1</u>
		00000	+				Administradora Country S.A.	COL	NI A	Banmédica S.A.	Ownership	50.000	UnitedHealth Group Incorporated		1
		00000	06 4000005				Administradora Médica Centromed S.A.	CHL	NI A	Vidaintegra S.A.	Ownership	74.250	UnitedHealth Group Incorporated		2
		00000	26-4093335				Advanced Surgical Hospital, LLC		NI A	SCA Southwestern PA, LLC	Ownership	51.000	UnitedHealth Group Incorporated		1
		00000	47-5337115				Advocate Condell Ambulatory Surgery Center, LLC	IL	NI A	Advocate-SCA Partners, LLC	Ownership.	81.645	UnitedHealth Group Incorporated		11
		00000	.47-555/115					L	NIA	Advocate-Sca Partners, LLC	Owner Strip	640.1040	. Unitednearth Group incorporated		·
		00000					Advocate Sherman Ambulatory Surgery Center, LLC	IL	NIA	Advocate-SCA Partners, LLC	Ownership.	100.000	UnitedHealth Group Incorporated		,
		00000					Advocate-SCA Holdings, LLC	DE	NIA	Surgical Care Affiliates, LLC	Ownership	100.000	UnitedHealth Group Incorporated		
		00000	47-4012497				Advocate-SCA Partners, LLC	DE	NIA	SCA-III inois. LLC	Ownership	51.000	UnitedHealth Group Incorporated		1
		00000	45-4171713				AHN Accountable Care Organization, LLC	IN	NI A	AHN Target Holdings, LLC	Ownership	100.000	UnitedHealth Group Incorporated		
		00000	35-2109566				AHN Central Services, LLC	IN	NIA	AHN Target Holdings, LLC	Ownership.	100.000	UnitedHealth Group Incorporated		
		00000	35-2582899				AHN Target Holdings, LLC	DE	NIA	Collaborative Care Holdings, LLC	Ownership	80.100	UnitedHealth Group Incorporated		1
		00000	92-0080881				Alaska Surgery Center, Inc.	AK	NI A	SC Affiliates, LLC	Ownership	100.000	UnitedHealth Group Incorporated		
		0000Q					Aliansalud Entidad Promotora de Salud S.A	COL	NI A	Banmédica S.A.	Ownership	76.290	UnitedHealth Group Incorporated		2
0707	UnitedHealth Group Incorporated	82406	35-1665915				All Savers Insurance Company	IN	IA	Golden Rule Financial Corporation	Ownership	100.000	UnitedHealth Group Incorporated		[
							All Savers Life Insurance Company of			·					,
0707	UnitedHealth Group Incorporated	73130	35-1744596				California	CA	IA	Golden Rule Financial Corporation	Ownership	100.000	UnitedHealth Group Incorporated		!
		00000	27-1367127				Alliance Surgical Center, LLC	FL	NI A	SCA-Alliance, LLC	Ownership	64.856	UnitedHealth Group Incorporated		
		00000	65-1095227				Ambient Healthcare, Inc.	FL	NIA	Ambient Holdings, Inc.	Ownership	100.000	UnitedHealth Group Incorporated		. '
		00000	45-2161438				Ambient Holdings, Inc.	DE	NI A	BriovaRx Infusion Services, Inc.	Ownership	100.000	UnitedHealth Group Incorporated		.
							American Health Network of Indiana Care								,
		00000	45-4770582				Organization, LLC	IN	NI A	AHN Target Holdings, LLC	Ownership	100.000	UnitedHealth Group Incorporated		, l
		00000	35-1930805				American Health Network of Indiana II, LLC	IN	NI A	AHN Target Holdings, LLC	Ownership	100.000	UnitedHealth Group Incorporated		. !
0707	UnitedHealth Group Incorporated	52623	35–2108729				American Health Network of Indiana, LLC	IN	IA	AHN Target Holdings, LLC	Ownership	100.000	UnitedHealth Group Incorporated		ļl
		00000	45 4400100				American Health Network of Ohio Care	011	NII *	MALT. AULIE CO	l	400 000			'
		00000	45-4132160				Organization, LLC	OH	NI A	AHN Target Holdings, LLC	Ownership	100.000	UnitedHealth Group Incorporated		
		00000	31-1424956				American Health Network of Ohio II, LLC	H	NI A	AHN Target Holdings, LLC	Ownership	100.000	UnitedHealth Group Incorporated		
		00000	31-1424957		0001100060		American Health Network of Ohio, LLC	0H	NI A	AHN Target Holdings, LLC	Ownership	100.000	UnitedHealth Group Incorporated		
		00000	. 54-1743136 54-1743141		0001122263		AmeriChoice CorporationAmeriChoice Health Services, Inc	DE	NI A NI A	UnitedHealth Group Incorporated AmeriChoice Corporation	Ownership	100.000	UnitedHealth Group Incorporated UnitedHealth Group Incorporated		
0707	UnitedHealth Group Incorporated	95497	22-3368602				AmeriChoice of New Jersey, Inc.	NJ	NIA	AmeriChoice Corporation	Ownership	100.000	UnitedHealth Group Incorporated		
וטוע	om teunearth droup incorporated	30481					Americalorice of New Jersey, Inc.	IVJ	I A	Amil Assistência Médica Internacional S.A.	OMITGE 2111 h		on teunearth droup incorporated		
		00000	98-1108620				Amico Saúde Ltda.	BRA	NIA	Amili Assistencia medica internacional S.A.	Ownership	98.928	UnitedHealth Group Incorporated		1
		00000	. 30-1100020				Aillico Saude Liua.			Cemed Care - Empresa de Atendimento Clínico	Owner Sirrp		John teurearth droup moorporated		
		00000	98-1108620				Amico Saúde Ltda.	BRA	NIA	Geral Ltda.	Ownership	1.072	UnitedHealth Group Incorporated		1
							rantoo ouddo Ltua.	In		Polar II Fundo de Investimento em	oo		Sin tourout in droup moorporated		
		00000			0001447698		Amil Assistência Médica Internacional S.A	BRA	NIA	Participações Multiestrategia	Ownership	91.810	UnitedHealth Group Incorporated		4
			I							Esho — Empresa de Serviços Hospitalares			The state of the s		[
		00000	98-1109085	l			Amil Clinical Research Participações Ltda	BRA	NI A	S.A	Ownership	99.950	UnitedHealth Group Incorporated		'
			1							Cemed Care - Empresa de Atendimento Clínico					
		0000Q	98-1109085				Amil Clinical Research Participações Ltda	BRA	NI A	Geral Ltda.	Ownership	0.050	UnitedHealth Group Incorporated		!
			1							Amil Assistência Médica Internacional S.A.					
		0000Q	98-1138212				AMIL International	LUX	NI A		Ownership	100.000	UnitedHealth Group Incorporated		.l ^J
		00000					Análisis Clínicos ML S.A.C.	PER	NI A	Pacífico S.A. Entidad Prestadora de Salud .	Ownership	99.990	UnitedHealth Group Incorporated		1 [[]
		00000	36-4210293				Antelope Valley Surgery Center, L.P.	CA	NI A	NSC Lancaster, LLC	Ownership	81.240	UnitedHealth Group Incorporated		5

				PA		A - DE I AI	L OF INSURANC	/C [JOLD	ING COMPANT	3131EW				
1	2	3	4	5	6	7	8	9	10	11	12	13	14	15	16
	_				-			_			Type	If			
											of Control	Control			
											(Ownership,	is		Is an	
						Name of Securities			Relation-		Board,	Owner-		SCA	
						Exchange		Domi-	ship		Management,	ship		Filina	
		NAIC					Names of	-	- 1					5	
		NAIC	ın	F		if Publicly Traded	Names of	ciliary	to	Discoul Controlled	Attorney-in-Fact,	Provide	LHC t O t H'	Re-	
Group		Company	, ID	Federal	0114	(U.S. or	Parent, Subsidiaries	Loca-	Reporting	Directly Controlled by	Influence,	Percen-	Ultimate Controlling	quired?	
Code	Group Name	Code	Number	RSSD	CIK	International)	Or Affiliates	tion	Entity	(Name of Entity/Person)	Other)	tage	Entity(ies)/Person(s)	(Y/N)	*
		00000	27-2068687				AppleCare Medical Management, LLC	DE	NI A	Collaborative Care Holdings, LLC	Ownership	100.000	UnitedHealth Group Incorporated		
		00000	98-1399975				Aquitania Chilean Holding SpA	CHL	NI A	Bordeaux UK Holdings II Limited	Ownership	100.000	UnitedHealth Group Incorporated		
		00000	40.0700004				Aquitania Holding SpA	CHL	NIA	Bordeaux UK Holdings II Limited	Ownership	100.000	UnitedHealth Group Incorporated		
		00000	46-2728964				Arise Healthcare System, LLC	DE	NIA	SCA Austin Medical Center Holdings, LLC	Ownership	52.800	UnitedHealth Group Incorporated		1
		00000	86-0813232				ASC Connecticut Holdings, LLC	DE	NIA	UnitedHealthcare, Inc Surgical Care Affiliates, LLC	Ownership	100.000	UnitedHealth Group Incorporated		
		00000	46-3907136				ASC Holdings of New Jersey, LLC	DE	NIA	SC Affiliates, LLC	Ownership	100.000	UnitedHealth Group Incorporated UnitedHealth Group Incorporated		
		00000	95-4348431				ASC Network, LLC	DE	NIA	Surgical Care Affiliates, LLC	Ownership	100.000	UnitedHealth Group Incorporated		
		00000	90-0369702				ASI Global, LLC	TX	NIA	FrontierMEDEX, Inc.	Ownership	100.000	UnitedHealth Group Incorporated		
		00000	26-3878957				AssuranceRx, LLC	AL	NIA	BriovaRx. LLC	Ownership.	100.000	UnitedHealth Group Incorporated		
		00000	45-4014891				Athens ASC Holdings, LLC	GA	NIA	SCA Athens. LLC	Ownership	53.000	UnitedHealth Group Incorporated		1
		00000	47-0990056		0001529111		Audax Health Solutions, LLC	DE	NIA	Rally Health, Inc.	Ownership	100.000	UnitedHealth Group Incorporated		
		00000	80-0368187		3301020111		Aveta Arizona, Inc.	AZ	NIA	NAMM Holdings. Inc.	Ownership	100.000	UnitedHealth Group Incorporated		
		00000	90-0632302				Aveta Health Solutions Inc.	DE	NI A	NAMM Holdings, Inc.	Ownership.	100.000	UnitedHealth Group Incorporated		
		00000	20-4057813		0001355487		Aveta Inc.	DE	NIA	Collaborative Care Holdings, LLC	Ownership	100.000	UnitedHealth Group Incorporated		
		00000	27-2823524				Aveta Kansas City, Inc.	KS	NI A	NAMM Holdings, Inc.	Ownership.	100.000	UnitedHealth Group Incorporated		
		00000	36-4704309				Aveta Tennessee, Inc	DE	NI A	NAMM Holdings, Inc.	Ownership	100.000	UnitedHealth Group Incorporated		
		00000	30-0842394				AxelaCare Intermediate Holdings, LLC	DE	NIA	OptumRx, Inc.	Ownership	100.000	UnitedHealth Group Incorporated		
		00000	61-1708598				AxelaCare, LLC	DE	NI A	AxelaCare Intermediate Holdings, LLC	Ownership	100.000	UnitedHealth Group Incorporated		
		00000	72-1097827				B.R.A.S.S. Partnership in Commendam	LA	NIA	Surgery Center Holding, LLC	Ownership	74.940	UnitedHealth Group Incorporated		6
							Bakersfield Physicians Plaza Surgical Center,						·		
		00000	62-1601443				L.P	TN	NI A	Bakersfield-SC, LLC	Ownership	96.000	UnitedHealth Group Incorporated		7
		00000	62-1601445				Bakersfield-SC, LLC	DE	NI A	SC Affiliates, LLC	Ownership	100.000	UnitedHealth Group Incorporated		
		00000					Banmédica Colombia SpA	COL	NIA	Banmédica Internacional SpA	Ownership	100.000	UnitedHealth Group Incorporated		
		00000					Banmédica Internacional SpA	CHL	NI A	Banmédica S.A.	Ownership	99.000	UnitedHealth Group Incorporated		
		00000					Banmédica Internacional SpA	CHL	NIA	Saden S.A.	Ownership	1.000	UnitedHealth Group Incorporated		
		00000					Banmédica S.A.	CHL	NI A	Bordeaux Holding SpA	Ownership	95.900	UnitedHealth Group Incorporated		2
		00000	47-4504390				Beach Surgical Holdings III, LLC	CA	NI A	Surgicare of La Veta, Inc.	Ownership	68.860	UnitedHealth Group Incorporated		1
		00000	88-0267857				Behavioral Healthcare Options, Inc.	NV	NI A	Sierra Health Services, Inc.	Ownership	100.000	UnitedHealth Group Incorporated		
		00000	63-0847380				Birmingham Outpatient Surgical Center, LLC	DE	NI A	Surgery Center Holding, LLC	Ownership	100.000	UnitedHealth Group Incorporated		
		00000	00 5007700				Blackstone Valley Surgicare Acquisition, L.P.			D		00.000			
		00000	20-5337793				DI I I I I I I I I I I I I I I I I I I	RI	NIA	Blackstone Valley Surgicare GP, LLC	Ownership	99.000	UnitedHealth Group Incorporated		8
		00000	05-0359457				Blackstone Valley Surgicare GP, LLC	RI	NI A	Surgery Center Holding, LLC	Ownership	100.000	UnitedHealth Group Incorporated		
		00000	27-2241593 98-1396690				Blue Ridge GP, LLC	NC BRB	NIA NIA	SCA-Blue Ridge, LLC	Ownership	100.000	UnitedHealth Group Incorporated UnitedHealth Group Incorporated		
		00000	98-1396559				Bordeaux (Barbados) Holdings I, SRL	BRB	NIA	Bordeaux (Barbados) Holdings I, SRL	Ownership	100.000	UnitedHealth Group Incorporated		
		00000	98-1403634				Bordeaux (Barbados) Holdings III, SRL	BRB	NIA	Bordeaux (Barbados) Holdings I, SRL	Owner Ship	100.000	UnitedHealth Group Incorporated		
		00000	98-1398490				Bordeaux (Barbados) Hordrings III, SAL	CHL	NIA	Aguitania Chilean Holding SpA	Ownership	100.000	UnitedHealth Group Incorporated		
		00000	82-3147824				Bordeaux International Holdings, Inc.	DE	NIA	UnitedHealth Group Incorporated	Owner Strip	100.000	UnitedHealth Group Incorporated		
		00000	98-1390574			***************************************	Bordeaux UK Holdings Limited	GBR	NIA	Bordeaux International Holdings, Inc.	Ownership	100.000	UnitedHealth Group Incorporated		
		00000	98-1391914				Bordeaux UK Holdings II Limited	GBR	NIA	Bordeaux UK Holdings Limited	Ownership.	100.000	UnitedHealth Group Incorporated		
		00000	98-1389224				Bordeaux UK Holdings III Limited	GBR	NIA	Bordeaux UK Holdings II Limited	Ownership	100.000	UnitedHealth Group Incorporated		
										Amil Assistência Médica Internacional S.A.			The state of the s		
		00000	98-1112673				Bosque Medical Center Ltda.	BRA	NI A		Ownership		UnitedHealth Group Incorporated		
										Esho — Empresa de Serviços Hospitalares			The state of the s		
		00000	98-1112673				Bosque Medical Center Ltda.	BRA	NI A	S.A	Ownership	17.419	UnitedHealth Group Incorporated		
		00000	l				Brevard Specialty Surgery Center, LLC	FL	NI A	Melbourne Surgery Center, LLC	Ownership	100.000	UnitedHealth Group Incorporated		
		00000	11-2997132				BriovaRx Infusion Services 100, Inc.	NY	NI A	BriovaRx Infusion Services, Inc.	Ownership	100.000	UnitedHealth Group Incorporated		
		00000	11-3485985				BriovaRx Infusion Services 101, Inc.	NY	NI A	BriovaRx Infusion Services 100, Inc	Ownership	100.000	UnitedHealth Group Incorporated		
		00000	90-0884047				BriovaRx Infusion Services 102, LLC	DE	NI A	BriovaRx Infusion Services, Inc.	Ownership	100.000	UnitedHealth Group Incorporated		
		00000	27-1533840				BriovaRx Infusion Services 103, LLC	DE	NI A	Serquinox Holdings LLC	Ownership	100.000	UnitedHealth Group Incorporated		
		00000	57-0861358				BriovaRx Infusion Services 200, Inc.	SC	NI A	Ambient Healthcare, Inc.	Ownership	100.000	UnitedHealth Group Incorporated		
		00000	55-0802777				BriovaRx Infusion Services 201, Inc.	FL	NI A	Ambient Healthcare, Inc.	Ownership	100.000	UnitedHealth Group Incorporated		
		00000	20-4881413				BriovaRx Infusion Services 202, Inc	FL	NI A	Ambient Healthcare, Inc.	Ownership	100.000	UnitedHealth Group Incorporated		

				PA	KI I	A - DE I AI	L OF INSURANCE	J⊑ [JOLL	ING COMPANT	2121EIN				
1	2	3	4	5	6	7	8	9	10	11	12	13	14	15	16
											Туре	lf			
											of Control	Control			
											(Ownership,	is		Is an	
						Name of Securities			Relation-		Board,	Owner-		SCA	
						Exchange		Domi-	ship		Management,	ship		Filing	
		NAIC				if Publicly Traded	Names of	ciliary	to		Attorney-in-Fact,	Provide		Re-	
Group		Company	ID	Federal		(U.S. or	Parent, Subsidiaries	Loca-	Reporting	Directly Controlled by	Influence,	Percen-	Ultimate Controlling	quired?	
Code	Group Name	Code	Number	RSSD	CIK	International)	Or Affiliates	tion	Entity	(Name of Entity/Person)	Other)	tage	Entity(ies)/Person(s)	(Y/N)	*
		00000	33-1012700				BriovaRx Infusion Services 203, Inc.	FL	NIA	Ambient Healthcare, Inc.	Ownership	100.000	UnitedHealth Group Incorporated		
		00000	55-0802774				BriovaRx Infusion Services 204, Inc.	FL	NI A	Ambient Healthcare, Inc.	Ownership	100.000	UnitedHealth Group Incorporated		
		00000	26-3738273 63-1284325				BriovaRx Infusion Services 205, Inc.	FL	NIA	Ambient Healthcare, Inc.	Ownership	100.000 100.000	UnitedHealth Group Incorporated		
		00000	63-0964525				BriovaRx Infusion Services 206, Inc BriovaRx Infusion Services 207, Inc	AL AL	NIA	Ambient Healthcare, Inc	Ownership	100.000	UnitedHealth Group Incorporated UnitedHealth Group Incorporated		
		00000	20-4963945				BriovaRx Infusion Services 207, Inc.	NC	NIA	Ambient Healthcare. Inc.	Ownership	100.000	UnitedHealth Group Incorporated		
		00000	55-0802779				BriovaRx Infusion Services 209, Inc.	GA	NIA	Ambient Healthcare, Inc.	Ownership	100.000	UnitedHealth Group Incorporated		
		00000	75-2196224				BriovaRx Infusion Services 301, LP	OK	NI A	BriovaRx Infusion Services, Inc.	Ownership		UnitedHealth Group Incorporated		
		00000	75-2196224				BriovaRx Infusion Services 301, LP	OK	NIA	BriovaRx Infusion Services 305, LLC	Ownership	0.050	UnitedHealth Group Incorporated		
		00000	27-0668812				BriovaRx Infusion Services 302, LLC	NE	NI A	BriovaRx Infusion Services, Inc.	Ownership	100.000	UnitedHealth Group Incorporated		
		00000	26-2565032				BriovaRx Infusion Services 305, LLC	DE	NI A	BriovaRx Infusion Services, Inc.	Ownership	100.000	UnitedHealth Group Incorporated		·'
		00000	20-3741084				BriovaRx Infusion Services 308, LLC	AZ	NI A	SCP Specialty Infusion, LLC	Ownership	100.000	UnitedHealth Group Incorporated		
		00000					BriovaRx Infusion Services 401, LLC BriovaRx Infusion Services 402, LLC	CA	NI A NI A	SCP Specialty Infusion, LLCSCP Specialty Infusion, LLC	Ownership	100.000	UnitedHealth Group Incorporated UnitedHealth Group Incorporated		
		00000	47-0941801				BriovaRx Infusion Services 402, LLC		NIA	SCP Specialty Infusion, LLC	Ownership	100.000	UnitedHealth Group Incorporated		
		00000	93-1103256				BriovaRx Infusion Services 404, LLC	OR	NIA	SCP Specialty Infusion, LLC	Ownership.	100.000	UnitedHealth Group Incorporated		
		00000	27-3918706		0001507772		BriovaRx Infusion Services, Inc.	DE	NIA	AxelaCare, LLC	Ownership.		UnitedHealth Group Incorporated		
		00000	20-4515146				BriovaRx of California, Inc.	CA	NIA	Salveo Specialty Pharmacy, Inc.	Ownership	100.000	UnitedHealth Group Incorporated		
		00000	11-3647935				BriovaRx of Florida, Inc.	DE	NI A	OptumRx PBM of Illinois, Inc.	Ownership	100.000	UnitedHealth Group Incorporated		
		00000	27-1930321				BriovaRx of Georgia, LLC	AL	NI A	BriovaRx, LLC	Ownership	100.000	UnitedHealth Group Incorporated		
		00000	46-2731176				BriovaRx of Indiana, LLC	IN	NI A	OptumRx PBM of Illinois, Inc	Ownership	100.000	UnitedHealth Group Incorporated		
		00000	. 46-2790537				BriovaRx of Louisiana, L.L.C.	LA	NIA	BriovaRx, LLC	Ownership	100.000	UnitedHealth Group Incorporated		
		00000	01-0516051 27-3331130		0001601630		BriovaRx of Maine, Inc	ME	NI A NI A	OptumRx PBM of Illinois, Inc OptumRx PBM of Illinois, Inc.	Ownership	100.000	UnitedHealth Group Incorporated		
		00000	45-2532834				BriovaRx of Nevada, LLC	NV	NIA	OptumRx PBM of Illinois, Inc.	Ownership	100.000	UnitedHealth Group Incorporated UnitedHealth Group Incorporated		
		00000	74-3103518				BriovaRx of New York, Inc.	. NY	NIA	Salveo Specialty Pharmacy. Inc.	Ownership	100.000	UnitedHealth Group Incorporated		
		00000	20-2719823				BriovaRx of Texas, Inc.	TX	NIA	BriovaRx of Florida, Inc.	Ownership.	_100.000	UnitedHealth Group Incorporated		
		00000	82-4030553				BriovaRx Specialty, LLC	DE	NIA	OptumRx Administrative Services, LLC	Ownership	100.000	UnitedHealth Group Incorporated		
		00000	55-0824381		0001601629		BriovaRx, LLC	AL	NI A	BriovaRx of Maine, Inc.	Ownership	100.000	UnitedHealth Group Incorporated		
		00000	61-1732160				California MedTrans Network IPA LLC	CA	NIA	California MedTrans Network MSO LLC	Ownership	100.000	UnitedHealth Group Incorporated		
		00000	36-4780748				California MedTrans Network MSO LLC	CA	NI A	National MedTrans, LLC	. Ownership	100.000	UnitedHealth Group Incorporated		
		00000	52-1597484				Camp Hill-SCA Centers, LLC	DE	NIA NIA	SC Affiliates, LLC	Ownership.	100.000	UnitedHealth Group Incorporated		
		00000	46-1981651 20-8375685				Cardio Management, Inc	DE	NIA	OrthoNet Holdings, IncXLHealth Corporation	Ownership	100.000	UnitedHealth Group Incorporated UnitedHealth Group Incorporated		
		00000					Care Improvement Plus of Texas Insurance	WD	INIW	ALINATES COSPOSACION	omici sitip		John touriearth Group Hicorporated		
0707	UnitedHealth Group Incorporated	12558	45-4976934		l		Company	TX	IA	XLHealth Corporation	Ownership_	100.000	UnitedHealth Group Incorporated		l'
							Care Improvement Plus South Central Insurance								
0707	UnitedHealth Group Incorporated	12567	20-3888112				Company	AR	IA	XLHealth Corporation	Ownership	100.000	UnitedHealth Group Incorporated		ļ'
	•	1			1		Care Improvement Plus Wisconsin Insurance						·]
0707	UnitedHealth Group Incorporated	14041	27-5038136				Company	WI	IA	XLHealth Corporation	Ownership	100.000	UnitedHealth Group Incorporated		ļ'
		00000	98-1328471				Casa de Saúde Santa Therezinha S.A.	BRA	NI A	Hospital Alvorada de Taguatinga Ltda	Ownership	100.000	UnitedHealth Group Incorporated		
		00000	. 20-5807941 46-0666840		0001600768		Catalyst360, LLCCatamaran Health Solutions, LLC	DE	NI A NI A	Optum Services, Inc OptumRx Administrative Services, LLC	Ownership	100.000	UnitedHealth Group Incorporated UnitedHealth Group Incorporated	l	
		00000	80-0870454		0001600637		Catamaran Health Solutions, LLC	. DE	NIA NIA	OptumRx Group Holdings, Inc.	Ownership	100.000	UnitedHealth Group Incorporated UnitedHealth Group Incorporated		
		00000	20-0218027		0001000007		Catamaran IPA III. Inc.	NY	NIA	OptumRx PBM of Maryland, LLC	Ownership	100.000	UnitedHealth Group Incorporated		
		00000	27-3419292				Catamaran of Pennsylvania, LLC	DE	NIA	Catamaran Health Solutions, LLC	Ownership	100.000	UnitedHealth Group Incorporated		
		00000	26-1424534				Catamaran PBM of Puerto Rico, LLC	NV	NIA	OptumRx PBM of Maryland, LLC	Ownership	100.000	UnitedHealth Group Incorporated		
		00000	16-1767416				Catamaran PD of Pennsylvania, LLC	PA	NI A	Catamaran of Pennsylvania, LLC	Ownership	100.000	UnitedHealth Group Incorporated		
		00000	98-1069737		0001600973		Catamaran S.á.r.I.	LUX	NIA	UnitedHealthcare International IV B.V	Ownership	100.000	UnitedHealth Group Incorporated		ļ
		00000	27-2533497				Cedar Park Surgery Center, LLC	TX	NI A	SCA Cedar Park Holdings, LLC	Ownership	55.550	UnitedHealth Group Incorporated		1
		00000	00 4440.		1		Cemed Care - Empresa de Atendimento Clínico	DD.	N// *	Amil Assistência Médica Internacional S.A.		400 000	l]
		00000	98-1111491				Geral Ltda.	BRA	NI A		Ownership	100.000	UnitedHealth Group Incorporated		
		00000	98-1111491		1		Cemed Care - Empresa de Atendimento Clínico Geral Ltda.	BRA	NI A	Amico Saúde Ltda.	Ownership	0.000	United Health Group Incorporated		
		טטטטע	841111-06				UCIAI LIUA.	DNA	NI A	MILLO Saude Liud.	Owner Stilb		UnitedHealth Group Incorporated		A

				PA		A - DE I AI	L OF INSURANC	, C I	TULL	HING COMPANT	SISIEIVI				
1	2	3	4	5	6	7	8	9	10	11	12	13	14	15	16
		_									Type	If			-
											of Control	Control			
											(Ownership,	is		Is an	
						Name of Securities			Relation-		Board,	Owner-		SCA	
						Exchange		Domi-	ship		Management,	ship		Filina	
		NIAIO					Name of		- 1			- 1		5	
		NAIC				if Publicly Traded	Names of	ciliary	to	5: " 6 : " 11	Attorney-in-Fact,	Provide		Re-	
Group		Company	ID.	Federal		(U.S. or	Parent, Subsidiaries	Loca-	Reporting	Directly Controlled by	Influence,	Percen-	Ultimate Controlling	quired?	
Code	Group Name	Code	Number	RSSD	CIK	International)	Or Affiliates	tion	Entity	(Name of Entity/Person)	Other)	tage	Entity(ies)/Person(s)	(Y/N)	*
		00000					Central de Compras SpA	CHL	NI A	Inversiones Clínicas Santa María S.A	Ownership	100.000	UnitedHealth Group Incorporated		
		00000	45-4131797				Central Indiana Care Organization, LLC	IN	NI A	AHN Target Holdings, LLC	Ownership	100.000	UnitedHealth Group Incorporated		
		00000	45-5600514				Central Ohio Care Organization, LLC	H	NI A	AHN Target Holdings, LLC	Ownership	100.000	UnitedHealth Group Incorporated		
		00000					CentrifyHealth, LLC	DE	NI A	UnitedHealth Group Incorporated	Ownership	100.000	UnitedHealth Group Incorporated		
		00000					CentriHealth Corporation	CAN	NI A	CentrifyHealth, LLC	Ownership	100.000	UnitedHealth Group Incorporated		
		00000					CentriHealth UK Limited	GBR	NI A	CentrifyHealth, LLC	Ownership	100.000	UnitedHealth Group Incorporated		
							Centro de Entrenamiento en Reanimación y					20.000			
		00000	+				Prevención Limitada (CERP)	CHL	NI A	Clínica Dávila y Servicios Médicos S.A	Ownership	99.000	UnitedHealth Group Incorporated		
		00000					Centro de Entrenamiento en Reanimación y	OL#	NII A	Carriadas Internadas de Colont I da	Ownership	4 000	United the Cray Income		
		00000					Prevención Limitada (CERP) Centro de Servicios Compartidos Banmédica	CHL	NI A	Servicios Integrados de Salud Ltda	Ownership	1.000	UnitedHealth Group Incorporated		
		00000					S A	<u>C</u> HL	NIA	Banmédica S.A.	Ownership.	99.900	United Health Group Image and tod		
		00000					Centro de Servicios Compartidos Banmédica	nL	NI A	Darmeurca S.A.	owner strip	006.86	UnitedHealth Group Incorporated		
		00000					S.A.	CHL	NIA	Clínica Santa María S.A.	Ownership.	0.100	UnitedHealth Group Incorporated		
		00000					Centro Médico Odontológico Americano S.A.C.	PER	NIA	Pacífico S.A. Entidad Prestadora de Salud .	Owner ship		UnitedHealth Group Incorporated		4
		00000					Centro Medico Odontologico Americano S.A.C	ren	NI A	Esho — Empresa de Serviços Hospitalares	owner srrp	00.000	Unitednearth Group incorporated		1
		00000	98-1310461				Centro Médico PJ Ltda.	_BRA	NIA	e v	Ownership	100.000	UnitedHealth Group Incorporated		
		00000	. 30-1310401				Centro medico FJ Ltda	DNA	NI /L	Cemed Care - Empresa de Atendimento Clínico		100.000	. Officeunearth droup incorporated		
		00000	98-1310461				Centro Médico PJ Ltda.	BRA	NIA	Geral Ltda.	Ownership	0.000	UnitedHealth Group Incorporated		
		00000	. 30-1310401				Centro Medico 13 Etda:	CHL	NIA	Administradora Médica Centromed S.A.	Ownership	93.450	UnitedHealth Group Incorporated		2
		00000					Centros Médicos y Dentales Multimed Ltda	CHL	NIA	Omesa S.A.	Ownership	99.990	UnitedHealth Group Incorporated		
		00000					Centros Médicos y Dentales Multimed Ltda	CHL	NI A	Clínica Dávila y Servicios Médicos S.A.	Ownership	0.010	UnitedHealth Group Incorporated		
		00000	46-1454664				Channel Islands Surgicenter Properties, LLC	CA	NIA	SCA Holding Company, Inc.	Ownership	62.743	UnitedHealth Group Incorporated		1
		00000	62-1262567				Charlotte-SC, LLC	DE	NIA	SC Affiliates. LLC	Ownership	100.000	UnitedHealth Group Incorporated		
		00000	26-2389638				Childrens Surgery Center, LLC	FL	NI A	SCA-Central Florida, LLC	Ownership		UnitedHealth Group Incorporated		1
		00000	98-1093539				ChinaGate (Hong Kong) Limited	HKG	NIA	Optum, Inc.	Ownership	100.000	UnitedHealth Group Incorporated		
		00000	62-1510209				Citrus Regional Surgery Center, L.P.	TN	NI A	SCA-Citrus, Inc.	Ownership	57.000	UnitedHealth Group Incorporated		9
		00000					Clínica Alameda S.A.	CHL	NI A	Vidaintegra S.A.	Ownership	99.841	UnitedHealth Group Incorporated		
		00000					Clínica Alameda S.A.	CHL	NI A	Saden S.A.	Ownership	0.159	UnitedHealth Group Incorporated		
		00000					Clínica Bío Bío S.A.	CHL	NI A	Inversiones Clínicas Santa María S.A	Ownership	100.000	UnitedHealth Group Incorporated		
		00000					Clínica Bío Bío S.A.	CHL	NI A	Banmédica S.A.	Ownership	0.000	UnitedHealth Group Incorporated		
		00000					Clínica Ciudad del Mar S.A.	<u>C</u> HL	NI A	Inversiones Clínicas Santa María S.A	Ownership	100.000	UnitedHealth Group Incorporated		
		00000					Clínica Ciudad del Mar S.A.	CHL	NI A	Banmédica S.A.	Ownership	0.000	UnitedHealth Group Incorporated		
		00000	ļ				Clínica Dávila y Servicios Médicos S.A	CHL	NI A	Banmédica S.A.	Ownership	99.991	UnitedHealth Group Incorporated		
		00000	ł				Clínica Dávila y Servicios Médicos S.A	CHL	NI A	Clínica Santa María S.A.	Ownership	0.009	UnitedHealth Group Incorporated		
		00000	ł				Clínica del Country S.A.	COL	NIA	Banmédica Internacional SpA	Ownership	50.000	UnitedHealth Group Incorporated		1
			00 105				Clínica Médico Cirúrgica de Santa Tecla, S.A.	DE-		. , , , , , , , , , , , , , , , , , , ,			l		
		00000	98-1350667					PRT	NI A	Lusíadas, SGPS, S.A.	Ownership	100.000	UnitedHealth Group Incorporated		
		00000	00 4007005				Clinica Oftalmologica Danilo de Castro	DD4	NII A			00.007			
		00000	98-1337965				Sociedade Simples	BRA	NI A	Hospital Alvorada de Taguatinga Ltda	Ownership	99.667	UnitedHealth Group Incorporated		
		00000	98-1337965				Clinica Oftalmologica Danilo de Castro Sociedade Simples	BRA	NIA	Lotten-Eyes Oftalmologia Clinica e Cirurgica Ltda.	0	0.333	Heider Heeldhofen Connection Control		
		00000	. 98-1337965				Clínica San Borja (La Esperanza del Perú	BHA	NI A	Cirurgica Ltda.	Ownership	U.333	UnitedHealth Group Incorporated		
		00000					S.A.)	PER	NI A	Pacífico S.A. Entidad Prestadora de Salud .	Ownership	99.990	United Health Group Image and tod		
		00000	1				Clínica San Felipe S.A.	PER	NIA	Pacífico S.A. Entidad Prestadora de Salud . Pacífico S.A. Entidad Prestadora de Salud .	Ownership	93.740	UnitedHealth Group Incorporated UnitedHealth Group Incorporated		1
		00000	1				Clínica Sánchez Ferrer S.A.	PER	NIA	Pacífico S.A. Entidad Prestadora de Salud . Pacífico S.A. Entidad Prestadora de Salud .	Ownership	99.990	UnitedHealth Group Incorporated		1
		00000	1				Clínica Santa María S.A.	PEK	NIA	Banmédica S.A. Entroad Prestadora de Sarud .	Ownership	99.433	UnitedHealth Group Incorporated		2
		00000					Clínica Vespucio S.A.		NIA	Inversiones Clínicas Santa María S.A.	Ownership	99.433	UnitedHealth Group Incorporated		4
		00000	1				Clínica Vespucio S.A.	CHL	NIA	Banmédica S.A.	Ownership	0.000	UnitedHealth Group Incorporated		
		00000	98-1350671				CLISA — Clínica de Santo António, S.A	PRT	NIA	Lusíadas, SGPS, S.A.	Ownership	100.000	UnitedHealth Group Incorporated		
		00000	10000/1				CMO — Centro Médico de Oftalmologia S/S Ltda.	(11		Luoi audo, oui o, o.n.	omiol silip		Sin tourious til di dup illious pos a teu		
		00000	98-1337968				Since Scritto modico de ortaniologia 5/5 Etda.	BRA	NIA	Hospital Alvorada de Taguatinga Ltda	Ownership	99.000	UnitedHealth Group Incorporated		
							CMO — Centro Médico de Oftalmologia S/S Ltda.			Lotten-Eyes Oftalmologia Clinica e			Sin tou out the droup moorporatou		
		00000	98-1337968				S SS Would do of talliologia 0/0 Etda.	BRA	NI A	Cirurgica Ltda.	Ownership	1.000	UnitedHealth Group Incorporated		
								1							

										ING COMPANY					
1	2	3	4	5	6	7	8	9	10	11	12	13	14	15	16
											Type	If			Ĭ
											of Control	Control			Ĭ
											(Ownership,	is		ls an	
						Name of Securities			Relation-		Board,	Owner-		SCA	
						Exchange		Domi-	ship		Management,	ship		Filing	
		NAIC				if Publicly Traded	Names of	ciliary	to		Attorney-in-Fact,	Provide		Re-	
Group		Company	ID	Federal		(U.S. or	Parent, Subsidiaries	Loca-	Reporting	Directly Controlled by	Influence,	Percen-	Ultimate Controlling	quired?	Ĭ
Code	Group Name	Code	Number	RSSD	CIK	International)	Or Affiliates	tion	Entity	(Name of Entity/Person)	Other)	tage	Entity(ies)/Person(s)	(Y/N)	*
							CMS — Central de Manipulação e Serviços			COI — Clínicas Oncológicas Integradas S.A.					
		00000	98-1277015				Farmacêuticos S.A.	BRA	NI A	B	Ownership	100.000	UnitedHealth Group Incorporated		
		00000	71-0873411				CNIC Health Solutions, Inc.	CO	NIA	Rocky Mountain HealthCare Options, Inc	Ownership	100.000	UnitedHealth Group Incorporated		
		00000	56-2674371				Coachella Valley Physicians of PrimeCare,	CA	NIA	PrimeCare Medical Network, Inc.	Ownership	100.000	UnitedHealth Group Incorporated		Ĭ
		00000	30-20/43/1				Coalition for Advanced Pharmacy Services,	UA	NI A	Filmedate medical Network, Inc.	owner strip				
		00000	27-1193028		0001600967		Inc.	DE	NIA	Catamaran Health Solutions, LLC	Ownership	100.000	UnitedHealth Group Incorporated		Ĭ
		00000	98-1276040		0001000001		COI — Clínicas Oncológicas Integradas S.A	BRA	NI A	COI Participações S.A.	Ownership.	100.000	UnitedHealth Group Incorporated		
										Esho — Empresa de Serviços Hospitalares					
		00000	98-1275801				COI Participações S.A.	BRA	NI A	S.A	Ownership		UnitedHealth Group Incorporated		2
			27-2337616				Collaborative Care Holdings, LLC	DE	NI A	OptumHealth Holdings, LLC	Ownership	100.000	UnitedHealth Group Incorporated		ļ
			27-2337487				Collaborative Care Services, Inc.	DE	NI A	Collaborative Care Holdings, LLC	Ownership	100.000	UnitedHealth Group Incorporated		
		00000	27-3470466				Collaborative Care Solutions, LLC	DE	NI A	Collaborative Care Services, Inc.	Ownership	100.000	UnitedHealth Group Incorporated	[ļ
		00000	45-2614005				Collaborative Realty, LLC	NY	NI A	Collaborative Care Holdings, LLC	Ownership	100.000	UnitedHealth Group Incorporated		ļ
		00000					Colmedica Medicina Prepagada	COL	NI A	Banmédica S.A.	Ownership	76.270	UnitedHealth Group Incorporated		2
		00000	84-1160450				Colorado Springs Surgery Center, Ltd.	CO	NI A	SCA-Colorado Springs, LLC	Ownership	51.000	UnitedHealth Group Incorporated		10
		00000	11-3647007				Comfort Care Transportation, LLC	TX	NI A	WellMed Medical Management, Inc	Ownership	100.000	UnitedHealth Group Incorporated		·
		00000	06-1592173				Connecticut Surgery Center, Limited	CT	NI A	Commentiant Surgical Conton IIIC	Ownership	51.000	United the Crew Incompared		1 44
		00000	26-1313646				Partnership	CT DE	NIA	Connecticut Surgical Center, LLC Connecticut Surgical Center, LLC	Ownership		UnitedHealth Group Incorporated UnitedHealth Group Incorporated		11
		00000	06-1156342				Connecticut Surgical Center, LLC	DE	NIA	Surgical Care Affiliates, LLC	Ownership	75.000	UnitedHealth Group Incorporated		2
		00000	.00-1130342				Constructora e Inmobiliaria Magapoq S.A	CHL	NIA	Banmédica S.A.	Ownership	99.900	UnitedHealth Group Incorporated		
		00000					Constructora e Inmobiliaria Magapoq S.A	CHL	NIA	Inmobiliaria Apoquindo 3600 Ltda.	Ownership	0.100	UnitedHealth Group Incorporated		
		00000	20-0231080				Consumer Wellness Solutions, Inc.	DE	NI A	Optum Services, Inc.	Ownership	100.000	UnitedHealth Group Incorporated		
		00000					Country Scan Ltda.	LOQ	NI A	Patrimonio Autónomo Nueva Clinica - PANC.	Ownership	0.000	.UnitedHealth Group Incorporated		2
		00000	26-0080565				Cypress Care, Inc.	DE	NI A	Healthcare Solutions, Inc.	Ownership	100.000	UnitedHealth Group Incorporated		
		00000					Day-Op Surgery Consulting Company, LLC	DE	NI A	ProHEALTH Medical Management, LLC	Ownership	100.000	UnitedHealth Group Incorporated		
		00000	52-1811176				DBP Services of New York IPA, Inc.	NY	NI A	Dental Benefit Providers, Inc.	Ownership	100.000	UnitedHealth Group Incorporated		
							Dental Benefit Providers of California, Inc.								
		00000	52-1452809					CA	IA	Dental Benefit Providers, Inc.	Ownership	100.000	UnitedHealth Group Incorporated		ļ
0707 l	UnitedHealth Group Incorporated	52053	36-4008355				Dental Benefit Providers of Illinois, Inc	IL	IA	Dental Benefit Providers, Inc.	Ownership	100.000	UnitedHealth Group Incorporated		·
		00000	41-2014834				Dental Benefit Providers, Inc.	DE	NIA NIA	United HealthCare Services, Inc	Ownership	100.000	UnitedHealth Group Incorporated UnitedHealth Group Incorporated		2
		00000					Diagnóstico Ecotomográfico Centromed Ltda Diasnóstico por Imágenes Centromed Ltda	CHL	NIA	Administradora Médica Centromed S.A	Ownership	93.340	UnitedHealth Group Incorporated _UnitedHealth Group Incorporated		2
		00000					Diasnostico por Imagenes Centromed Ltda	CHL	NIA	Centromed Quilpué S.A.	Ownership	6.660			
		00000					Practice per imageries certifolieu Etua	IL		Esho — Empresa de Serviços Hospitalares	omioi 3111 p		John tourcartin Group Intorporated		1
		00000	98-1285762				Dilab Medicina Nuclear Ltda.	BRA	NI A	S.A.	Ownership		UnitedHealth Group Incorporated		2
		00000	27-4245123				DISC Surgery Center at Newport Beach, LLC	CA	NI A	SCA-Newport Beach, LLC	Ownership	51.000	UnitedHealth Group Incorporated		1
		00000	30-0238641				Distance Learning Network, Inc.	DE	NIA	OptumHealth Holdings, LLC	Ownership	100.000	UnitedHealth Group Incorporated		
		00000					Doctor + S.A.C.	PER	NI A	Pacífico S.A. Entidad Prestadora de Salud .	Ownership	99.990	UnitedHealth Group Incorporated		1
		00000	27-2103713				Dublin Surgery Center, LLC	0H	NIA	SCA-Dublin, LLC	Ownership	56.000	UnitedHealth Group Incorporated		1
		00000					Duncan Printing Services, LLC	SC	NI A	UnitedHealthcare Insurance Company	Ownership	100.000	UnitedHealth Group Incorporated	[ļ
		00000	59-3625966				DWIC of Tampa Bay, Inc.	FL	NIA	MedExpress Development, LLC	Ownership	100.000	UnitedHealth Group Incorporated		·
		00000	59-3705426				E Street Endoscopy, LLC	FL	NIA	West Coast Endoscopy Holdings, LLC	Ownership	51.000	UnitedHealth Group Incorporated		1
		00000	02-0593133				Ear Professionals International Corporation	DE	NIA	Specialty Benefits, LLC	Ownership	100.000	UnitedHealth Group Incorporated		
		00000	71-0923682				East Brunswick Surgery Center, LLCeCode Solutions, LLC	NJ DE	NIA NIA	ASC Holdings of New Jersey, LLC Surgical Care Affiliates, LLC	Ownership	51.000	UnitedHealth Group Incorporated UnitedHealth Group Incorporated		1
		00000	84-1162764				Electronic Network Systems, Inc.	DE	NIA	OptumInsight, Inc.	Ownership	100.000	UnitedHealth Group Incorporated		f
		00000	04-1102/04				LIGHT OHIO NETWORK SYSTEMS, THE.	UE	NI #	Amil Assistência Médica Internacional S.A.	omici sirip		on tourearth droup mourporated		1
		00000	98-1339173				Elual Participações S.A.	BRA	NIA	Tamir Additional modica internacional G.A.	Ownership	60.000	UnitedHealth Group Incorporated		1
			1000110				Z.a a. crorpayooo o.m.			Esho — Empresa de Serviços Hospitalares	5		Sint Constant in Group Theorporated		
		00000	98-1339173				Elual Participações S.A.	BRA	NI A	S.A	Ownership	40.000	UnitedHealth Group Incorporated		1
										North American Medical Management					1
		00000	1	1	1	1	Empire Physician Management Company, LLC	CA	NI A	California, Inc.	Ownership.	100.000	UnitedHealth Group Incorporated	1	1

						~ <i>D</i> _ / /	L OF INSURANC	<i>-</i> -							
1	2	3	4	5	6	7	8	9	10	11	12	13	14	15	16
								-			Type	If		-	
											of Control	Control			
											(Ownership,	is		ls an	
						Name of Constition			Dalatian			-			
						Name of Securities		D	Relation-		Board,	Owner-		SCA	
						Exchange		Domi-	ship		Management,	ship		Filing	
		NAIC				if Publicly Traded	Names of	ciliary	to		Attorney-in-Fact,	Provide		Re-	
Group		Company	ID	Federal		(U.S. or	Parent, Subsidiaries	Loca-	Reporting	Directly Controlled by	Influence,	Percen-	Ultimate Controlling	quired?	
Code	Group Name	Code	Number	RSSD	CIK	International)	Or Affiliates	tion	Entity	(Name of Entity/Person)	Other)	tage	Entity(ies)/Person(s)	(Y/N)	*
		00000					Empremédica S. A.	PER	NI A	Banmédica S.A.	Ownership	100.000	UnitedHealth Group Incorporated		1
		00000	47-3495605				Endoscopy Center Affiliates, Inc.	DE	NI A	National Surgery Centers, LLC	Ownership	100.000	UnitedHealth Group Incorporated		
		00000					EP Campus I, LLC	DE	NI A	UnitedHealthcare Insurance Company	Ownership	100.000	UnitedHealth Group Incorporated		
							Esho — Empresa de Serviços Hospitalares S.A.			Amil Assistência Médica Internacional S.A.					
		00000	98-1111172					BRA	NI A		Ownership	99.630	_UnitedHealth Group Incorporated		12
							Etho - Empresa de Tecnologia Hospitalar Ltda.			Amil Assistência Médica Internacional S.A.					
		00000	98-1122399					BRA	NI A		Ownership	90.061	UnitedHealth Group Incorporated		2
		00000	86-0964571				Evercare Collaborative Solutions, Inc	DE	NI A	Ovations, Inc.	Ownership	100.000	UnitedHealth Group Incorporated		
										Esho — Empresa de Serviços Hospitalares					
		00000	98-1111239				Excellion Serviços Biomédicos Ltda	BRA	NI A	S.A	Ownership	100.000	UnitedHealth Group Incorporated		
1									1	Cemed Care - Empresa de Atendimento Clínico			·		
		00000	98-1111239				Excellion Serviços Biomédicos Ltda.	BRA	NI A	Geral Ltda.	Ownership	0.000	UnitedHealth Group Incorporated		
		00000	11-3669765				Executive Health Resources, Inc.	PA	NI A	OptumInsight, Inc.	Ownership	100.000	UnitedHealth Group Incorporated		
		00000	30-0701899				Executive Surgery Center, LLC	TX	NI A	SCA-Houston Executive, LLC	Ownership	55.000	UnitedHealth Group Incorporated		1
										UnitedHealthcare Global Medical (UK)					
		00000	98-1259260				Exploration for Mine Clearance LLC	IRQ	NI A	Limited	Ownership	100.000	UnitedHealth Group Incorporated		
		00000	88-0223385				Family Health Care Services	NV	NI A	Sierra Health Services, Inc.	Ownership	100.000	UnitedHealth Group Incorporated		
		00000	88-0257036				Family Home Hospice, Inc.	NV	NI A	Sierra Health Services, Inc.	Ownership	100.000	UnitedHealth Group Incorporated		
		00000	26-4106571				First Rx Specialty and Mail Services, LLC	DE	NI A	Catamaran Health Solutions, LLC	Ownership	100.000	UnitedHealth Group Incorporated		
		00000	62-1551098				Florence Surgery Center, L.P.	AL	NI A	SCA-Florence, LLC	Ownership	50.000	.UnitedHealth Group Incorporated		13
		00000	32-0432993				Florida MedTrans Network LLC	FL	NI A	Florida MedTrans Network MSO LLC	Ownership	100.000	UnitedHealth Group Incorporated		
		00000	36-4778512				Florida MedTrans Network MSO LLC	FL	NI A	National MedTrans, LLC	Ownership	100.000	UnitedHealth Group Incorporated		
		00000	35-2456267				FMG Holdings, LLC	DE	NI A	UnitedHealth Group Incorporated	Ownership	100.000	UnitedHealth Group Incorporated		
		00000	86-0908902				For Health of Arizona, Inc.	AZ	NI A	For Health, Inc.	Ownership	100.000	UnitedHealth Group Incorporated		
		00000	33-0766617				For Health, Inc.	DE	NI A	Inspiris, Inc.	Ownership	100.000	UnitedHealth Group Incorporated		
		00000					Fortify Technologies Asia, LLC	PHL	NI A	Savvysherpa, LLC	Ownership	99.000	UnitedHealth Group Incorporated		1
		00000	27-0695411				Fortify Technologies, LLC	MN	NI A	Savvysherpa, LLC	Ownership	100.000	UnitedHealth Group Incorporated		
		00000	20-3412606				Franklin Surgical Center, LLC	NJ	NI A	SCA-Franklin, LLC	Ownership	55.000	_UnitedHealth Group Incorporated		1
										UnitedHealthcare Global Medical (UK)					
		00000	98-1172769				Frontier Medex Tanzania Limited	TZA	NI A	Limited	Ownership	99.000	UnitedHealth Group Incorporated		3
		00000	68-0679514				FrontierMEDEX (RMS), Inc.	DE	NI A	FMG Holdings, LLC	Ownership	100.000	UnitedHealth Group Incorporated		
		00000	45-5339512				FrontierMEDEX Government Services, LLC	DE	NI A	FMG Holdings, LLC	Ownership	100.000	UnitedHealth Group Incorporated		
										UnitedHealthcare Global Medical (UK)					
		00000	98-1147103				FrontierMEDEX Kenya Limited	KEN	NI A	Limited	Ownership	99.900	UnitedHealth Group Incorporated		
		00000	98-1147103				FrontierMEDEX Kenya Limited	KEN	NI A	UnitedHealthcare International I B.V	Ownership	0.100	UnitedHealth Group Incorporated		
1									1	UnitedHealthcare Global Medical (UK)	1				
		00000	98-1101521				FrontierMEDEX Limited	IRQ	NI A	Limited	Ownership	100.000	UnitedHealth Group Incorporated		
		00000	33-1219808				FrontierMEDEX US, Inc.	DE	NI A	FMG Holdings, LLC	Ownership	100.000	UnitedHealth Group Incorporated		
		00000	52-2230470				FrontierMEDEX, Inc.	MN	NI A	FrontierMEDEX US, Inc.	Ownership	100.000	UnitedHealth Group Incorporated		
		00000					Fundación Banmédica	CHL	NI A	Banmédica S.A.	Ownership	100.000	UnitedHealth Group Incorporated		
		00000	63-0833765				Gadsden Surgery Center, LLC	DE	NI A	SC Affiliates, LLC	Ownership	100.000	UnitedHealth Group Incorporated		
		00000	62-1488653				Gadsden Surgery Center, Ltd	AL	NI A	Gadsden Surgery Center, LLC	Ownership	51.000	UnitedHealth Group Incorporated		14
		00000	62-1600268				Gainesville Surgery Center, L.P.	TN	NIA	SCA-Northeast Georgia Health, LLC	Ownership	51.000	_UnitedHealth Group Incorporated		15
		00000	37-0920164				gethealthinsurance.com Agency Inc.	IN	NI A	Golden Rule Financial Corporation	Ownership	100.000	UnitedHealth Group Incorporated		
		00000	65-1025514				Gladiolus Surgery Center, L.L.C.	FL	NIA	SCA-Gladiolus, LLC	Ownership	50.000	_UnitedHealth Group Incorporated		1
		00000	62-1601450				Glenwood-SC, Inc.	TN	NI A	SC Affiliates, LLC	Ownership	100.000	UnitedHealth Group Incorporated		
		00000	20-3420886				Golden Outlook, Inc.	CA	NIA	Collaborative Care Holdings, LLC	Ownership	100.000	UnitedHealth Group Incorporated		
		00000	37-0855360				Golden Rule Financial Corporation	DE	NI A	UnitedHealth Group Incorporated	Ownership	100.000	UnitedHealth Group Incorporated		
0707	UnitedHealth Group Incorporated	62286	37-6028756	3057283			Golden Rule Insurance Company	IN	IA	Golden Rule Financial Corporation	Ownership	100.000	UnitedHealth Group Incorporated		
		00000	33-0529450				Golden Triangle Surgicenter, L.P.	CA	NI A	Surgery Centers-West Holdings, LLC	Ownership	71.000	UnitedHealth Group Incorporated		16
		00000	01-0619096				Grove Place Surgery Center, L.L.C.	FL	NI A	SCA-Grove Place, LLC	Ownership	52.580	UnitedHealth Group Incorporated		1
		00000	98-0213198				H&W Indemnity (SPC), Ltd.	CYM	NI A	UnitedHealth Group Incorporated	Ownership	100.000	UnitedHealth Group Incorporated		
		00000	26-1227494				H.I. Investments Holding Company, LLC	DE	NI A	Health Inventures, LLC	Ownership	100.000	UnitedHealth Group Incorporated		ļ
0707	UnitedHealth Group Incorporated	79480	35-1279304	l			Harken Health Insurance Company	WI	IA	UnitedHealthcare, Inc.	Ownership	100.000	UnitedHealth Group Incorporated	l	1

						~ - DL A	L OF INSURANC	<i>'</i> ∟ '	IOLD		O I O I EIVI				
1	2	3	4	5	6	7	8	9	10	11	12	13	14	15	16
											Type	If			
											of Control	Control			
											(Ownership,	is		ls an	
						Name of Securities			Relation-		Board,	Owner-		SCA	
						Exchange		Domi-	ship		Management,	ship		Filina	
		NAIC				if Publicly Traded	Names of	ciliary	to		Attorney-in-Fact,	Provide		Re-	
Group		Company	ID	Federal		(U.S. or	Parent, Subsidiaries	Loca-	Reporting	Directly Controlled by	Influence,	Percen-	Ultimate Controlling	quired?	
Code	Group Name	Code	Number	RSSD	CIK	International)	Or Affiliates	tion	Entity	(Name of Entity/Person)	Other)	tage	Entity(ies)/Person(s)	(Y/N)	*
Code	Group Marrie	00000	Nullibei	NOOD	CIR	international)	Hartford Surgery Center, LLC	CT	NIA	SunSurgery, LLC	Ownership	100.000	UnitedHealth Group Incorporated	(1/14)	
		00000	20-5944768				Health Inventures Employment Solutions, LLC	DE	NIA	Health Inventures, LLC	Ownership	100.000	UnitedHealth Group Incorporated		
		00000	04-3723090				Health Inventures LLC	DE	NIA	SC Affiliates. LLC	Ownership	100.000	UnitedHealth Group Incorporated		
		00000	98-0153069				Health Net Services (Bermuda) Ltd.	BMU	NIA	Oxford Health Plans LLC	Ownership	100.000	UnitedHealth Group Incorporated		
0707	UnitedHealth Group Incorporated	96342	88-0201035				Health Plan of Nevada. Inc.	NV	IA	Sierra Health Services, Inc.	Ownership	100.000	UnitedHealth Group Incorporated		
		00000	95-4763349				HealthAllies, Inc.	DE	NI A	OptumHealth Holdings, LLC	Ownership	100.000	UnitedHealth Group Incorporated		
		00000	77-0693060				Healthcare Solutions, Inc.	DE	NI A	OptumRx Administrative Services, LLC	Ownership	100.000	UnitedHealth Group Incorporated		
		00000					HealthFirst IPA, Inc.	CO	NI A	New West Physicians, Inc.	Ownership	100.000	UnitedHealth Group Incorporated		
		00000					Help S.A.	CHL	NIA	Banmédica S.A.	Ownership	100.000	UnitedHealth Group Incorporated		
		00000	ł				Help S.A.	CHL	NI A	Saden S.A.	Ownership	0.000	UnitedHealth Group Incorporated		
		00000					Help Service S.A.	CHL	NI A	Banmédica S.A.	Ownership	100.000	UnitedHealth Group Incorporated		
		00000	04 1470000				Help Service S.A.	CHL	NI A	Saden S.A.	Ownership	0.000	UnitedHealth Group Incorporated		
		00000	84-1472832				Highlands Ranch Healthcare, LLC Home Medical S.A.	CO	NI A NI A	Urgent Care MSO, LLCHelp S.A.	Ownership	100.000	UnitedHealth Group Incorporated UnitedHealth Group Incorporated		
		00000					Home Medical S.A.		NIA	Saden S.A.	Ownership	99.996	UnitedHealth Group Incorporated		
		00000	20-8910978				Hospice Inspiris Holdings, Inc.	TN	NIA	Inspiris. Inc.	Ownership	100.000	UnitedHealth Group Incorporated		
		00000	20-0310370				nospice mapriris norumgs, mc.			Esho — Empresa de Serviços Hospitalares	Owner Sirrp	100.000	on tealearth aroup moorporated		
		00000	98-1286038				Hospitais Associados de Pernambuco Ltda.	BRA	NIA	S.A.	Ownership	90.000	UnitedHealth Group Incorporated		2
										Amil Assistência Médica Internacional S.A.					
		00000	98-1111920				Hospital Alvorada de Taguatinga Ltda.	BRA	NI A		Ownership	89.060	UnitedHealth Group Incorporated		
		00000	98-1111920				Hospital Alvorada de Taguatinga Ltda	BRA	NI A	Bosque Medical Center Ltda	Ownership	10.940	UnitedHealth Group Incorporated		
		00000	98-1389272				Hospital Ana Costa S.A.	BRA	NIA	Plano de Saúde Ana Costa Ltda	Ownership	57.412	UnitedHealth Group Incorporated		2
		00000	98-1389272				Hospital Ana Costa S.A	BRA	NI A	Hospital Alvorada de Taguatinga Ltda	Ownership		UnitedHealth Group Incorporated		2
										Esho — Empresa de Serviços Hospitalares					
		00000	98-1310065				Hospital de Clínicas de Jacarepaguá Ltda	BRA	NI A	S.A	Ownership	100.000	UnitedHealth Group Incorporated		
		00000	98-1310065				Hospital de Clínicas de Jacarepaguá Ltda	DD4	NIA	Cemed Care - Empresa de Atendimento Clínico Geral Ltda.)	0.000			
		00000	98-1310065				Hospital de Clinicas de Jacarepagua Lida	BRA	NI A	Esho — Empresa de Serviços Hospitalares	Ownership	0.000	UnitedHealth Group Incorporated		
		00000	98-1328324				Hospital Samaritano de São Paulo Ltda.	BRA	NIA	S.A.	Ownership	100.000	UnitedHealth Group Incorporated		
		00000	98-1328324				Hospital Samaritano de São Paulo Ltda.	BRA	NIA	Hospital Alvorada de Taguatinga Ltda.	Ownership	0.000	UnitedHealth Group Incorporated		
		00000	98-1332673				Hospital Santa Helena S.A.	BRA	NIA	Elual Participações S.A.	Ownership	65.210	UnitedHealth Group Incorporated		2
										Esho — Empresa de Serviços Hospitalares					
		00000	98-1332673				Hospital Santa Helena S.A.	BRA	NI A	S.A	Ownership	33.600	UnitedHealth Group Incorporated		2
		00000	26-2912304		0001441730		Humedica, Inc.	DE	NIA	United HealthCare Services, Inc.	Ownership	100.000	UnitedHealth Group Incorporated		
		00000	36-4331825				Hygeia Corporation	DE	NI A	UnitedHealth International, Inc.	Ownership	100.000	UnitedHealth Group Incorporated		
		00000	98-1106075				Hygeia Corporation	CAN	NIA	UnitedHealth Group International L.P.	Ownership	100.000	UnitedHealth Group Incorporated		
		00000					Imed Star — Serviços de Desempenho	DD.		Optum Health & Technology Serviços do		400 000			
ļ		00000					Organizacional Ltda	BRA	NI A	Brasil Ltda.	Ownership	100.000	UnitedHealth Group Incorporated		
		00000					Organizacional Ltda.	BRA	NIA	UHG Brasil Participações S.A	Ownership	0.000	UnitedHealth Group Incorporated		
[00000	20-4351923				Impel Consulting Experts, L.L.C.	TX	NIA	Impel Management Services, L.L.C.	Ownership	100.000	UnitedHealth Group Incorporated		
		00000	75-2574317				Impel Management Services, L.L.C.	TX	NIA	USMD Holdings. Inc.	Ownership	100.000	UnitedHealth Group Incorporated		
		00000	62-1484043				Indian River Surgery Center, Ltd.	FL	NIA	Surgery Center of Vero Beach, Inc.	Ownership	59.000	UnitedHealth Group Incorporated		17
		00000	26-0711388				Indian River Surgery Properties, LLC	FL	NI A	Surgery Center of Vero Beach, Inc.	Ownership	100.000	UnitedHealth Group Incorporated		
		00000	45-4132005				Indiana Care Organization, LLC	IN	NIA	AHN Target Holdings, LLC	Ownership	100.000	UnitedHealth Group Incorporated		
		00000	62-1641102				Ingram & Associates, LLC	TN	NI A	Optum360, LLC	Ownership	100.000	UnitedHealth Group Incorporated		
		00000	33-0018673				Inland Surgery Center, L.P.	CA	NIA	Redlands Ambulatory Surgery Center	Ownership	51.000	UnitedHealth Group Incorporated		18
		00000					Inmobiliaria Apoquindo 3001 S.A.	CHL	NI A	Inmobiliaria Apoquindo S.A.	Ownership	99.999	UnitedHealth Group Incorporated		
		00000					Inmobiliaria Apoquindo 3001 S.A.	CHL	NI A	Vida Tres Internacional S.A.	Ownership	0.001	UnitedHealth Group Incorporated		
		00000	ł				Inmobiliaria Apoquindo 3600 Ltda.	CHL	NIA	Banmédica S.A. Inmobiliaria Apoquindo 3001 S.A.	Ownership	99.700 0.300	UnitedHealth Group Incorporated		
		00000					Inmobiliaria Apoquindo 3600 LtdaInmobiliaria Apoquindo S.A	CHL	NIA NIA	Inmobiliaria Apoquindo 3001 S.A.	Ownership		UnitedHealth Group Incorporated UnitedHealth Group Incorporated		
		00000					Inmobiliaria Apoquindo S.A.	CHL	NIA	Saden S.A.	Ownership	0.000	UnitedHealth Group Incorporated		
		00000	†				Inmobiliaria Clínica Santa María S.A.		NIA	Banmédica S.A.	Owner Ship	99.433	UnitedHealth Group Incorporated		2
		טטטטע					THEODITIALIA CITHICA SAITTA MATTA S.A	L	N1A	Daimeulua O.M.	Owner 2011 h	೨೨.4ನಿರಿ	on teamearth aroup incorporated		4

							L OF INSURANC					- 10			
1	2	3	4	5	6	7	8	9	10	11	_12	13	14	15	16
											Туре	If			1
											of Control	Control			i
											(Ownership,	is		Is an	i
						Name of Securities			Relation-		Board,	Owner-		SCA	1
						Exchange		Domi-	ship		Management,	ship		Filina	1
		NAIC				if Publicly Traded	Names of	ciliary	to		Attorney-in-Fact,	Provide		Re-	i
Group		Company	ID	Federal		(U.S. or	Parent. Subsidiaries	Loca-	Reporting	Directly Controlled by	Influence.	Percen-	Ultimate Controlling	auired?	i
Code	Group Name	Code	Number	RSSD	CIK	International)	Or Affiliates	tion	Entity	(Name of Entity/Person)	Other)	tage	Entity(ies)/Person(s)	(Y/N)	*
Code	Group Name	00000	Nullibel	NOOD	CIR	international)	Inmobiliaria e Inversiones Alameda S.A.	CHL	NIA	Banmédica S.A.	Ownership.	99.980	UnitedHealth Group Incorporated	(1/14)	
		00000					Inmobiliaria e Inversiones Alameda S.A	CHL	NIA	Saden S.A.	Ownership	99.960			l
		00000					Inmobiliaria Viñamed Ltda.	CHL	NI A	Administradora Médica Centromed S.A.	Ownership	99.900	UnitedHealth Group Incorporated		2
		00000	88-0482274				inPharmative, Inc.	NV	NIA	Catamaran Health Solutions, LLC	Ownership	100.000	UnitedHealth Group Incorporated		ع
		00000	13-4138668				INSPIRIS of New York IPA, Inc.	NY	NI A	Inspiris. Inc.	Ownership	100.000	UnitedHealth Group Incorporated		1
		00000	13-4138665				INSPIRIS of New York Management, Inc.	NY	NIA	Inspiris, Inc.	Ownership.	100.000	UnitedHealth Group Incorporated		í
		00000	26-2885572				INSPIRIS of Texas Physician Group	TX	NIA	Inspiris Services Company	Ownership	100.000	UnitedHealth Group Incorporated		
		00000	26-0683057				Inspiris Services Company	TN	NIA	Inspiris Inc.	Ownership	100.000	UnitedHealth Group Incorporated		í
		00000	33-0766366				Inspiris, Inc.	DE	NIA	Collaborative Care Holdings, LLC	Ownership	100.000	UnitedHealth Group Incorporated		
		00000					Inversiones Clínicas Santa María S.A.	CHL	NIA	Banmédica S.A.	Ownership	100.000	UnitedHealth Group Incorporated		i
		00000	1				Inversiones Clínicas Santa María S.A.	CHL	NIA	Clínica Dávila v Servicios Médicos S.A.	Ownership	0.000	UnitedHealth Group Incorporated		1
		00000					Isapre Banmédica S.A.	CHL	NIA	Banmédica S.A.	Ownership	100.000	UnitedHealth Group Incorporated		i
		00000	1				Isapre Banmédica S.A.	CHL	NIA	Clínica Dávila y Servicios Médicos S.A	Ownership	0.000	UnitedHealth Group Incorporated		1
		00000					Isapre Vida Tres S.A.	CHL	NIA	Banmédica S.A.	Ownership.	100.000	UnitedHealth Group Incorporated		1
		00000					Isapre Vida Tres S.A.	CHL	NIA	Clínica Dávila y Servicios Médicos S.A	Ownership	0.000	UnitedHealth Group Incorporated		
		00000					Laboratorio ROE S.A.	PER	NIA	Pacífico S.A. Entidad Prestadora de Salud	Ownership	99.990	.UnitedHealth Group Incorporated		1
		00000					Laboratorios Médicos Amed Quilpué S.A.	CHL	NIA	Centromed Quilpué S.A.	Ownership	99.900	UnitedHealth Group Incorporated		
		00000					Laboratorios Médicos Amed Quilpué S.A.	CHL	NI A	Servicios Médicos Amed Quilpué S.A.	Ownership.	0.100	.UnitedHealth Group Incorporated		1
							Lifeprint Accountable Care Organization, LLC			der transa marrado randa darripad dirir			on tour our or our moor por a tou		
		00000	32-0409538				2110pt me modelitable date organization, 220	DE	NI A	Collaborative Care Holdings, LLC	Ownership.	100.000	UnitedHealth Group Incorporated		1
		00000	45-3143218				Lifeprint East, Inc.	DE	NI A	Collaborative Care Holdings, LLC	Ownership	100.000	UnitedHealth Group Incorporated		1
		00000	27-2309024				LifePrint Health, Inc.	DE	NI A	Collaborative Care Holdings, LLC	Ownership	100.000	UnitedHealth Group Incorporated		1
		00000	39-1974851				Logistics Health, Inc.	WI	NI A	OptumHealth Holdings, LLC	Ownership.	100.000	UnitedHealth Group Incorporated		1
							Lotten-Eyes Oftalmologia Clinica e Cirurgica			γ, τσε, <u></u>					1
		00000	98-1337963				Ltda.	BRA	NI A	Hospital Alvorada de Taguatinga Ltda	Ownership	100.000	UnitedHealth Group Incorporated		l
							Lotten-Eyes Oftalmologia Clinica e Cirurgica			Esho — Empresa de Serviços Hospitalares	, , , , , , , , , , , , , , , , , , , ,				1
		00000	98-1337963				Ltda.	BRA	NI A	S.A	Ownership	0.000	UnitedHealth Group Incorporated		l
		00000	62-1179566				Louisville S.C., Ltd.	KY	NI A	Surgery Center of Louisville, LLC	Ownership	51.000	UnitedHealth Group Incorporated		19
		00000	62-1179538				Louisville-SC Properties, Inc.	KY	NI A	SC Affiliates, LLC	Ownership.	100.000	UnitedHealth Group Incorporated		l
							Loyola Ambulatory Surgery Center at Oakbrook,				·				i
		00000	36-4119519				Inc	IL	NI A	ASC Network, LLC	Ownership	100.000	UnitedHealth Group Incorporated		l
		00000	98-1137620				Lusíadas - Parcerias Cascais, S.A.	PRT	NI A	Lusíadas, SGPS, S.A.	Ownership	100.000	UnitedHealth Group Incorporated		l
		00000	98-1139095				Lusíadas A.C.E.	PRT	NI A	Lusíadas, SGPS, S.A.	Ownership.	55.000	UnitedHealth Group Incorporated		l
		00000	98-1139095				Lusíadas A.C.E.	PRT	NI A	Lusíadas, S.A.	Ownership	20.000	UnitedHealth Group Incorporated		ļ
		00000	98-1139095				Lusíadas A.C.E.	PRT	NI A	CLISA - Clínica de Santo António, S.A	Ownership	10.000	.UnitedHealth Group Incorporated		
		00000	98-1139095				Lusíadas A.C.E.	PRT	NI A	Lusíadas - Parcerias Cascais, S.A	Ownership	10.000	UnitedHealth Group Incorporated		ļ
										Clínica Médico Cirúrgica de Santa Tecla,					ı
		00000	98-1139095				Lusíadas A.C.E.	PRT	NI A	S.A	Ownership	5.000	UnitedHealth Group Incorporated		ļ
		00000	98–1139089				Lusíadas, S.A.	PRT	NI A	Lusíadas, SGPS, S.A.	Ownership	100.000	UnitedHealth Group Incorporated		·
		00000	98-1138570				Lusíadas, SGPS, S.A	PRT	NI A	Amil International	Ownership	100.000	UnitedHealth Group Incorporated		ļ
		00000	52-2129787				MAMSI Insurance Resources, LLC	MD	NI A	OneNet PPO, LLC	Ownership	100.000	UnitedHealth Group Incorporated		
0707	UnitedHealth Group Incorporated	60321	52-1803283				MAMSI Life and Health Insurance Company	MD	IA	United HealthCare Services, Inc.	Ownership	100.000	UnitedHealth Group Incorporated		ļ
		00000	14–1782475				Managed Physical Network, Inc.	NY	NI A	OptumHealth Care Solutions, LLC	Ownership	100.000	UnitedHealth Group Incorporated		
		00000	20-2880404				March Holdings, Inc.	CA	NI A	Specialty Benefits, LLC	Ownership	100.000	UnitedHealth Group Incorporated		·
		00000	20-3042852				March Vision Care, Inc.	CA	NI A	March Holdings, Inc.	Ownership	100.000	UnitedHealth Group Incorporated		·
		00000	26-2601943				Marin Surgery Holdings, Inc.	DE	NI A	SC Affiliates, LLC	Ownership	100.000	UnitedHealth Group Incorporated		ł
		00000	52-1456812				Maryland Ambulatory Centers	MD	NI A	Maryland-SCA Centers, LLC	Ownership	50.000	_UnitedHealth Group Incorporated		1
		00000	52–1401791				Maryland-SCA Centers, LLC	DE	NI A	SC Affiliates, LLC	Ownership	100.000	UnitedHealth Group Incorporated		·
		00000					Massachusetts Assurance Co., Ltd	CYM	NI A	Collaborative Care Holdings, LLC	Ownership	100.000	UnitedHealth Group Incorporated		
		00000	62–1600267				McKenzie Surgery Center, L.P	TN	NI A	SCA-Eugene, Inc.	Ownership	51.000	UnitedHealth Group Incorporated		20
							I			North American Medical Management	L				i
		00000	42-1741594				MD Ops, Inc.	CA	NI A	California, Inc.	Ownership		UnitedHealth Group Incorporated		t
0707 ١	UnitedHealth Group Incorporated	96310	52-1169135				MD-Individual Practice Association, Inc	MD	IA	United HealthCare Services, Inc.	Ownership	100.000	_UnitedHealth Group Incorporated		ļ

					11 1 1 1 1	7 2517	L OF INSURANC		IOLD	IIIO OOMI AII	OIOILIII				
1	2	3	4	5	6	7	8	9	10	11	_12	13	14	15	16
											Туре	If			
											of Control	Control			
											(Ownership,	is		Is an	
						Name of Securities			Relation-		Board,	Owner-		SCA	
						Exchange		Domi-	ship		Management,	ship		Filing	
		NAIC				if Publicly Traded	Names of	ciliary	to		Attorney-in-Fact,	Provide		Re-	
Group		Company	ID	Federal		(U.Ś. or	Parent, Subsidiaries	Loca-	Reporting	Directly Controlled by	Influence.	Percen-	Ultimate Controlling	auired?	
Code	Group Name	Code	Number	RSSD	CIK	International)	Or Affiliates	tion	Entity	(Name of Entity/Person)	Other)	tage	Entity(ies)/Person(s)	(Y/N)	*
	•					,				Optum Health & Technology Servicos do	<u> </u>		, , ,		
		00000	98-1286220				Medalliance Net Ltda.	BRA	NI A	Brasil Ltda.	Ownership	100.000	UnitedHealth Group Incorporated		
		00000	98-1286220				Medalliance Net Ltda	BRA	NI A	UHG Brasil Participações S.A	Ownership	0.000	UnitedHealth Group Incorporated		
		00000	52-2178531				MEDEX Insurance Services, Inc.	MD	NI A	FrontierMEDEX, Inc.	Ownership	100.000	. UnitedHealth Group Incorporated		
		00000	20-3824377				MedExpress Development, LLC	FL	NI A	Urgent Care MSO, LLC	Ownership	100.000	UnitedHealth Group Incorporated		
		00000	32-0533926				MedExpress Urgent Care Alabama, LLC	AL	NI A	Urgent Care Holdings, Inc.	Ownership	100.000	UnitedHealth Group Incorporated		
		00000	82-1719888				MedExpress Urgent Care Maine, Inc.	ME	NI A	Urgent Care Holdings, Inc.	Ownership	100.000	UnitedHealth Group Incorporated		
		00000	82-0631738				MedExpress Urgent Care New Hampshire, Inc	NH	NI A	Urgent Care Holdings, Inc.	Ownership	100.000	UnitedHealth Group Incorporated		
		00000	20-2545363				MedExpress Urgent Care of Boynton Beach, LLC	п	NI A	MadEvarage Development 11.0	Ownership	100.000	United lands he Cray - Incorporated		1
		00000					MedExpress Urgent Care, Inc Ohio	FL	NIA	MedExpress Development, LLC	Ownership	100.000	. UnitedHealth Group Incorporated UnitedHealth Group Incorporated		
0707	UnitedHealth Group Incorporated	12756	20-3391186				Medica Health Plans of Florida, Inc.	FL	NIA	United HealthCare Services, Inc.	Ownership	100.000	UnitedHealth Group Incorporated		·
	UnitedHealth Group Incorporated	12155	01-0788576				Medica HealthCare Plans, Inc.	FL	IA	United HealthCare Services, Inc.	Ownership	100.000	UnitedHealth Group Incorporated		
וטוע	on tourearth droup mourpurated	00000	75-2566987				Medical Clinic of North Texas PLLC	TX	NI A	USMD Affiliated Services	Ownership	100.000	UnitedHealth Group Incorporated		1
		00000	. 75 2500507				Medical Hilfe S.A.	CHL	NIA	Home Medical S.A.	Ownership.	100.000	UnitedHealth Group Incorporated		
		00000					Medical Hilfe S.A.	CHL	NIA	Saden S.A.	Ownership	0.000	UnitedHealth Group Incorporated		
		00000	26-0636717				Medical Surgical Centers of America, Inc.	DE	NIA	ASC Network. LLC	Ownership	100.000	UnitedHealth Group Incorporated		
		00000	32-0037402				Medical Transportation Services, LLC	FL	NI A	United HealthCare Services, Inc.	Ownership.	100.000	UnitedHealth Group Incorporated		
		00000	75-2515691		0001012564		MedSynergies, LLC	DE	NI A	Mustang Razorback Holdings, Inc.	Ownership	100.000	UnitedHealth Group Incorporated		
		00000	58-2101921				Melbourne Surgery Center, LLC	GA	NI A	Surgical Care Partners of Melbourne, LLC	Ownership	100.000	_ UnitedHealth Group Incorporated		
		00000	62-1590322				Memphis-SC, LLC	TN	NI A	SCA-Shelby Development Corp	Ownership	100.000	UnitedHealth Group Incorporated		
		00000	62-1590324				Memphis-SP, LLC	TN	NI A	Shelby Surgery Properties, Inc.	Ownership	100.000	UnitedHealth Group Incorporated		
		00000	59-3392313				Metro I Stone Management, Ltd	TX	NI A	USMD Inc.	Ownership	60.000	UnitedHealth Group Incorporated		2
		00000	52-2303928				Metropolitan Medical Partners, LLC	MD	NI A	SCA-Chevy Chase, LLC	Ownership	59.350	UnitedHealth Group Incorporated		1
							Metropolitan Medical Transportation IPA, LLC								
		00000	20-8998927					NY	NIA	National MedTrans, LLC	_ Ownership	100.000	UnitedHealth Group Incorporated		
		00000 00000	27-2252446				MHC Real Estate Holdings, LLC	CA DE	NI A NI A	Monarch Management Services, IncSCA Surgery Holdings, LLC	Ownership	100.000	UnitedHealth Group Incorporated UnitedHealth Group Incorporated		
		00000	21-2439000				Mississippi Surgery Holdings, LLC Mississippi Surgical Center Limited	VE	NI A	SCA Surgery Hordings, LLC	ownership				
		00000	62-1417391				Partnership	MS	NIA	Mississippi Surgery Holdings, LLC	Ownership	59.000	UnitedHealth Group Incorporated		21
		00000	46-3949765				MN Waypoint Sports Physical Therapy, Inc	DE	NIA	Orthology, Inc.	Ownership	100.000	UnitedHealth Group Incorporated		
		00000	31-1191553				Modern Medical. Inc.	OH	NIA	Healthcare Solutions. Inc.	Ownership	100.000	UnitedHealth Group Incorporated		
		00000	45-3142852				Monarch Management Services, Inc.	DE	NI A	Collaborative Care Holdings, LLC	Ownership	100.000	UnitedHealth Group Incorporated		
		00000	81-1633765				MSLA Management LLC	DE	NI A	Logistics Health, Inc.	Ownership.	100.000	UnitedHealth Group Incorporated		
		00000	62-1506649				Mt. Pleasant Surgery Center, L.P.	TN	NI A	SCA-Mt. Pleasant, LLC	Ownership	51.000	UnitedHealth Group Incorporated		22
-										Esho — Empresa de Serviços Hospitalares			·		
		00000	98-1285432				Multiangio Ltda.	BRA	NI A	S.A	Ownership	68.000	UnitedHealth Group Incorporated		2
		00000	20-4209261				Muskogee Surgical Investors, LLC	DE	NI A	Surgery Center of Muskogee, LLC	Ownership	51.000	UnitedHealth Group Incorporated		1
		00000	47-1935798				Mustang Razorback Holdings, Inc.	DE	NI A	OptumInsight, Inc.	Ownership	100.000	UnitedHealth Group Incorporated		
		00000	26-2564744				My Wellness Solutions, LLC	DE	NI A	OptumHealth Care Solutions, LLC	Ownership	100.000	UnitedHealth Group Incorporated		
		00000	20-3236839				NAMM Holdings, Inc.	DE	NIA	Aveta Inc.	Ownership	100.000	UnitedHealth Group Incorporated		
		00000 00000	62-1468431 47-2336925				Nashville-SCA Surgery Centers, Inc National MedTrans, LLC	TN	NI A NI A	SC Affiliates, LLC Specialty Benefits, LLC	Ownership	100.000	UnitedHealth Group Incorporated		
.0707	UnitedHealth Group Incorporated	95251	76-0196559				National Medirans, LLC	NY	NIA	Dental Benefit Providers, Inc.	Ownership	100.000	UnitedHealth Group Incorporated UnitedHealth Group Incorporated		
וטוע.	on teunearth droup incorporated	95251	36-3549627				National Surgery Centers, LLC	DE	NIA	Surgical Care Affiliates, LLC	Ownership	100.000	UnitedHealth Group Incorporated _UnitedHealth Group Incorporated		
		00000	68-0293690				National Surgery Centers, ELC	DE	NIA	National Surgery Centers, LLC	Ownership	100.000	UnitedHealth Group Incorporated		
0707	UnitedHealth Group Incorporated	95123	65-0996107				Neighborhood Health Partnership, Inc.	FL	IA	UnitedHealthcare, Inc.	Ownership	100.000	UnitedHealth Group Incorporated		[
	and the discoupliness por a tou	00000	20-4755277				Netwerkes, LLC	TN	NI A	Payment Resolution Services, LLC	Ownership.	100.000	UnitedHealth Group Incorporated		
.0707	UnitedHealth Group Incorporated	95758	88-0228572				Nevada Pacific Dental	NV	IA	Dental Benefit Providers, Inc.	Ownership	100.000	UnitedHealth Group Incorporated		
		00000	84-1250135				New West Physicians, Inc.	CO	NI A	Newton Holdings, LLC	Ownership.	100.000	UnitedHealth Group Incorporated		1
		00000					Newton Holdings, LLC	DE	NI A	Collaborative Care Holdings, LLC	Ownership	80.100	UnitedHealth Group Incorporated		2
			1				North American Medical Management - Illinois,								1
		00000	36-3984647	1		1	Inc.	Ш	NI A	NAMM Holdings, Inc.	Ownership.	100.000	UnitedHealth Group Incorporated	1	1

16.9

SCHEDULE Y

				P/		A - DE I A	IL OF INSURANC		JOLL	ING COMPANT	SISIEIVI				
1	2	3	4	5	6	7	8	9	10	11	12	13	14	15	16
											Type	If			
											of Control	Control			
											(Ownership,	is		ls an	
						Name of Securities			Relation-		Board,	Owner-		SCA	
						Exchange		Domi-	ship		Management,	ship		Filing	
		NAIC				if Publicly Traded	Names of	ciliary	to		Attorney-in-Fact,	Provide		Re-	
Group		Company	ID	Federal		(U.S. or	Parent, Subsidiaries	Loca-	Reporting	Directly Controlled by	Influence,	Percen-	Ultimate Controlling	quired?	
Code	Group Name	Code	Number	RSSD	CIK	International)	Or Affiliates	tion	Entity	(Name of Entity/Person)	Other)	tage	Entity(ies)/Person(s)	(Y/N)	*
Code	Group Name	Code	Number	ROOD	OIIX	international)	North American Medical Management California,	tion	Littly	(Name of Entity/1 erson)	Other)	lage	Littly(les)/i elsoli(s)	(1/11)	
		00000	33-0673955				Inc.	TN	NIA	NAMM Holdings, Inc	Ownership	100.000	UnitedHealth Group Incorporated		
		00000	88-0245121				Northern Nevada Health Network, Inc.	NV	NIA	Sierra Health Services, Inc.	Ownership	100.000	UnitedHealth Group Incorporated		
		00000	63-1240726				Northern Rockies Surgery Center, L.P.	TN	NIA	Northern Rockies Surgicenter, Inc.	Ownership	51.000	UnitedHealth Group Incorporated		23
		00000	81-0399251				Northern Rockies Surgicenter, Inc.	MT	NIA	National Surgery Centers, LLC	Ownership	100.000	UnitedHealth Group Incorporated		
		00000	37-1007387				Northwest Surgicare, LLC	DE	NI A	Surgery Center Holding, LLC	Ownership	100.000	UnitedHealth Group Incorporated		
		00000	75-2494046				Northwest Surgicare, Ltd.	IL	NI A	Northwest Surgicare, LLC	Ownership	51.000	UnitedHealth Group Incorporated		24
		00000	56-1754480				NSC Fayetteville, LLC	DE	NI A	National Surgery Centers, LLC	Ownership	100.000	UnitedHealth Group Incorporated		
		00000	56-1775016	.			NSC Greensboro, LLC	DE	NI A	National Surgery Centers, LLC	Ownership	100.000	UnitedHealth Group Incorporated		
		00000	36-4210296				NSC Lancaster, LLC	DE	NI A	National Surgery Centers, LLC	Ownership	100.000	UnitedHealth Group Incorporated		
		00000	91-1553479	.			NSC Seattle, Inc.	WA	NI A	National Surgery Centers, LLC	Ownership	100.000	UnitedHealth Group Incorporated		
		00000	. 33-0812824				NSC Upland, LLC	DE	NI A	National Surgery Centers, LLC	Ownership	100.000	UnitedHealth Group Incorporated		
		00000	46-5025690	-			NYSCA, LLC	NY	NI A	Surgical Care Affiliates, LLC	Ownership	100.000	UnitedHealth Group Incorporated		
		00000					Omesa S.A.	CHL	NI A	Vidaintegra S.A.	Ownership	99.990	UnitedHealth Group Incorporated		
		00000					Omesa S.A.	CHL	NI A	Saden S.A.	Ownership	D.010	UnitedHealth Group Incorporated		
		00000	FO 0400700				Oncocare S.A.C. OneNet PPO. LLC	PER	NIA	Pacífico S.A. Entidad Prestadora de Salud	Ownership	80.000	UnitedHealth Group Incorporated		1
0707	UnitedHealth Group Incorporated	00000 96940	. 52-2129786 52-1518174				Optimum Choice. Inc.	MD	NIA IA	UnitedHealthcare Insurance Company United HealthCare Services, Inc	Ownership	100.000	UnitedHealth Group Incorporated UnitedHealth Group Incorporated		
10101	Unitednearth Group Incorporated	90940	47-0858534	3202702			Optum Bank, Inc.	UT	NIA	OptumHealth Financial Services, Inc.	Ownership	100.000	UnitedHealth Group Incorporated		
		00000	36-3437660	3202702			Optum Biometrics, Inc.	IL	NIA	OptumHealth Care Solutions, LLC	Owner ship	100.000	UnitedHealth Group Incorporated		
		00000	37-1782217		0001641013		Optum Clinics Holdings, Inc.	DE	NIA	Collaborative Care Holdings, LLC	Ownership	97.200	UnitedHealth Group Incorporated		2
		00000	38-3969193		000 104 10 10		Optum Clinics Intermediate Holdings, Inc	DE	NIA	Optum Clinics Holdings, Inc.	Ownership.	100.000	UnitedHealth Group Incorporated		4
		00000	000 0000 100				Optum Digital Health Holdings, LLC	DE	NIA	Consumer Wellness Solutions, Inc.	Ownership	100.000	UnitedHealth Group Incorporated		
		00000	98-1325466				Optum Finance (Ireland) Unlimited Company	IRL	NIA	Optum Services (Ireland) Limited	Ownership	100.000	UnitedHealth Group Incorporated		
							Optum Global Solutions (India) Private								
		00000	98-1103015				Limited	IND	NI A	Optum Global Solutions International B.V.	Ownership	99.900	UnitedHealth Group Incorporated		
							Optum Global Solutions (India) Private			•	•				
		00000	98-1103015				Limited	IND	NI A	UnitedHealth International, Inc.	Ownership	0.100	UnitedHealth Group Incorporated		
		00000	. 98-1097776				Optum Global Solutions (Philippines), Inc	PHL	NI A	Optum Global Solutions International B.V	Ownership	99.992	UnitedHealth Group Incorporated		3
		00000	98-1201187				Optum Global Solutions International B.V	NLD	NI A	Optum Technology, Inc.	Ownership	100.000	_UnitedHealth Group Incorporated		
		00000	. 04-3574101				Optum Government Solutions, Inc.	DE	NI A	OptumInsight, Inc.	Ownership	100.000	UnitedHealth Group Incorporated		
							Optum Health & Technology (Australia) Pty Ltd	d							
		00000	. 98–1185943				0 A II III 0 T I I I III II II II II II II II II II	AUS	NI A	Optum UK Solutions Group Limited	Ownership	100.000	UnitedHealth Group Incorporated		
		00000					Optum Health & Technology (Hong Kong) Limited			0.1.11.11.1.1.1.1.1.1.1.1.1.1.1.1.1.1.1	0 1:	400 000			
		00000					Ortim Health & Tashmalami (India) Drivata	HKG	NI A	OptumHealth International B.V	Ownership	100.000	UnitedHealth Group Incorporated		
		00000	98-1095799		1		Optum Health & Technology (India) Private	IND	NIA	OptumHealth International B.V.	Ownership	99.996	UnitedHealth Group Incorporated		
		00000	20-1093/99				Optum Health & Technology (India) Private	IND	INI A	optumieattii iiiteinationai D.V.	owner strip	088.85	UnitedHealth Group Incorporated		
		00000	98-1095799		1		Limited	IND	NIA	United Behavioral Health	Ownership.	0.004	UnitedHealth Group Incorporated		
							Optum Health & Technology (Singapore) Pte.			on too bonavioral hourth	- Ιοπιοι σιτρ	y.007	contoursattii droup moorporated		
		00000	98-1097886	1	I		Ltd.	SGP	NIA	OptumHealth International B.V.	Ownership	100.000	UnitedHealth Group Incorporated		
		00000	98-1095879				Optum Health & Technology (UK) Limited	GBR	NIA	Optum UK Solutions Group Limited	Ownership	100.000	UnitedHealth Group Incorporated		
		00000	20-2149493				Optum Health & Technology (US), Inc.	MO	NIA	OptumHealth Holdings, LLC	Ownership.	100.000	UnitedHealth Group Incorporated		
				1			Optum Health & Technology Holdings (US), Inc.					1	·		
		00000	43-1747235	.				MO	NI A	Optum, Inc.	Ownership	100.000	UnitedHealth Group Incorporated		
1			1	1	I		Optum Health & Technology Serviços do Brasil								
		00000	98-1184561				Ltda.	BRA	NI A	Optum Global Solutions International B.V	Ownership	99.996	UnitedHealth Group Incorporated		
					1		Optum Health & Technology Serviços do Brasil								
		00000	98-1184561	-			Ltda.	BRA	NIA	OptumInsight, Inc.	Ownership	0.004	UnitedHealth Group Incorporated		
		00000	. 98–1276517	-			Optum Health and Technology FZ-LLC	ARE	NI A	Optum Global Solutions International B.V	Ownership	100.000	UnitedHealth Group Incorporated		
		05	00 400====		1					Optum Health & Technology Holdings (US),		40			
		00000	. 98-1097921	-			Optum Health Services (Canada) Ltd.	CAN	NI A	Inc.	Ownership	100.000	UnitedHealth Group Incorporated		
		00000	98-1406274	-			Optum Health Solutions (Australia) Pty Ltd	AUS	NI A	Optum UK Solutions Group Limited	Ownership	100.000	UnitedHealth Group Incorporated		
		00000	98-1147355				Optum Health Solutions (UK) Limited	GBR	NI A	Optum UK Solutions Group Limited	Ownership	100.000	UnitedHealth Group Incorporated		

					~	, .,	L OF INSURANCE				O 1 O 1 E 111				
1	2	3	4	5	6	7	8	9	10	11	12	13	14	15	16
											Type	lf			
											of Control	Control			
											(Ownership,	is		ls an	
						Name of Securities			Relation-		Board,	Owner-		SCA	
						Exchange		Domi-	ship		Management,	ship		Filing	
		NAIC				if Publicly Traded	Names of	ciliary	to		Attorney-in-Fact,	Provide		Re-	
Group		Company	ID	Federal		(U.S. or	Parent, Subsidiaries	Loca-	Reporting	Directly Controlled by	Influence,	Percen-	Ultimate Controlling	auired?	,
Code	Group Name	Code	Number	RSSD	CIK	International)	Or Affiliates	tion	Entity	(Name of Entity/Person)	Other)	tage	Entity(ies)/Person(s)	(Y/N)	*
Oouc	Group Hame	00000	58-2068880		001460656	international)	Optum Healthcare of Illinois, Inc.	GA	NIA	Optum Women's and Children's Health, LLC	Ownership	100.000	UnitedHealth Group Incorporated	(1/14)	+
		00000	20-0212381				Optum Hospice Pharmacy Services, LLC	DE	NIA	Catamaran Health Solutions, LLC	Ownership	100.000	UnitedHealth Group Incorporated		
0707	UnitedHealth Group Incorporated	69647	31-0628424				Optum Insurance of Ohio, Inc.	OH	IA	OptumRx PBM of Maryland, LLC	Ownership.	100.000	UnitedHealth Group Incorporated		
		00000	46-4734521				Optum Labs Dimensions, Inc.	DE	NI A	Optum Labs, Inc.	Ownership	100.000	UnitedHealth Group Incorporated		
		00000	98-1249178				Optum Labs International (UK) Ltd.	GBR	NI A	Optum, Inc.	Ownership	100.000	UnitedHealth Group Incorporated		
		00000	46-1615964				Optum Labs, Inc.	DE	NI A	Optum, Inc.	Ownership	100.000	UnitedHealth Group Incorporated		
		00000	98-1209730				Optum Life Sciences (Canada) Inc.	CAN	NI A	OptumInsight Life Sciences, Inc.	Ownership	100.000	UnitedHealth Group Incorporated		
							Optum Management Consulting (Shanghai) Co.,			Optum Health & Technology Holdings (US),					
		00000	98-1098190	-			Ltd.	CHN	NI A	Inc	Ownership	100.000	UnitedHealth Group Incorporated		
							Optum Nevada Accountable Care Organization			L	l	100 005			1
l		00000	90-1001805				LLC	DE	NI A	Collaborative Care Holdings, LLC	Ownership	100.000	UnitedHealth Group Incorporated		
		00000	58-1873062		001156286		Optum of New York, Inc.	NY	NI A	Optum Women's and Children's Health, LLC	Ownership	100.000	UnitedHealth Group Incorporated		
		00000	98-1097761	-			Optum Operations (Ireland) Limited Optum Palliative and Hospice Care of	IRL	NI A	Optum Global Solutions International B.V	Ownership	100.000	UnitedHealth Group Incorporated		
		00000	20-8911466				Pennsylvania, Inc	TN	NIA	Hospice Inspiris Holdings, Inc.	Ownership	100,000	UnitedHealth Group Incorporated		
		00000	20-0911400				Optum Palliative and Hospice Care of Texas,	INL	NI A	nospice inspiris notatings, inc.	owner snrp		Onitednearth Group Incorporated		
		00000	20-8911303				Inc.	TN	NIA	Hospice Inspiris Holdings, Inc.	Ownership	100.000	UnitedHealth Group Incorporated		
		00000	30-0226127				Optum Palliative and Hospice Care, Inc.	DE	NIA	Collaborative Care Holdings, LLC	Ownership.	100.000	UnitedHealth Group Incorporated		
		00000	20-4581265				Optum Public Sector Solutions, Inc.	DE	NIA	OptumInsight, Inc.	Ownership	100.000	UnitedHealth Group Incorporated		
		00000	46-3328009				Optum Rocket, Inc.	DE	NI A	OptumInsight, Inc.	Ownership.	100.000	UnitedHealth Group Incorporated		1
		00000	26-0543382				Optum Senior Services, LLC	AL	NI A	Optum Hospice Pharmacy Services, LLC	Ownership	100.000	UnitedHealth Group Incorporated		
										UnitedHealthcare International IX S.à r.l.					
		00000	98-1307821				Optum Services (Ireland) Limited	IRL	NI A		Ownership	100.000	UnitedHealth Group Incorporated		
		00000	66-0870003				Optum Services (Puerto Rico) LLC		NI A	UnitedHealthcare International III B.V	Ownership	100.000	UnitedHealth Group Incorporated		
		00000	45-4683454				Optum Services, Inc.	DE	NI A	Optum, Inc	Ownership	100.000	UnitedHealth Group Incorporated		
							Optum Solutions do Brasil — Tecnologia e								
		00000	98-1284698				Serviços de Suporte Ltda.	BRA	NI A	Optum Global Solutions International B.V	Ownership	100.000	UnitedHealth Group Incorporated		
							Optum Solutions do Brasil — Tecnologia e	201							
		00000	. 98-1284698				Serviços de Suporte Ltda.	BRA	NI A	OptumHealth International B.V.	Ownership	0.000	UnitedHealth Group Incorporated		
		00000	98-0644599				Optum Solutions UK Holdings Limited	GBR	NIA	Optum Health & Technology Holdings (US),	Ownership	100.000	UnitedHealth Group Incorporated		
		00000	46-5713629				Optum Technology, Inc.	DE	NI A	Optum. Inc.	Ownership	100.000	UnitedHealth Group Incorporated		
		00000	98-1097769				Optum UK Solutions Group Limited	GBR	NIA	Optum Solutions UK Holdings Limited	Ownership.	100.000	UnitedHealth Group Incorporated		·
		00000	58-2205984	00	001460641		Optum Women's and Children's Health, LLC	DE	NIA	My Wellness Solutions, LLC	Ownership	100.000	UnitedHealth Group Incorporated		
		00000	30-0580620	3119994			Optum, Inc.	DE	NIA	United HealthCare Services, Inc.	Ownership	100.000	UnitedHealth Group Incorporated		1
		00000	46-3983926				Optum360 Services, Inc.	DE	NIA	Optum Rocket, Inc.	Ownership	69.000	UnitedHealth Group Incorporated		2
		00000	82-3446942				Optum360 Solutions, LLC	DE	NI A	OptumInsight, Inc.	Ownership	100.000	UnitedHealth Group Incorporated		
		00000	46-3328307	-			Optum360, LLC	DE	NI A	Optum Rocket, Inc.	Ownership	75.000	UnitedHealth Group Incorporated		2
		00000	41-1591944				OptumHealth Care Solutions, LLC	DE	NI A	OptumInsight, Inc.	Ownership	100.000	UnitedHealth Group Incorporated		
		00000	47-0858530				OptumHealth Financial Services, Inc	DE	NI A	OptumHealth Holdings, LLC	Ownership	100.000	UnitedHealth Group Incorporated		
		00000	47-1192395				OptumHealth Holdings, LLC	DE	NI A	Optum, Inc.	Ownership	100.000	UnitedHealth Group Incorporated		
		00000	98-1106868				OptumHealth International B.V.	NLD	NI A	UnitedHealthcare Europe S.á r.l.	Ownership	100.000	UnitedHealth Group Incorporated		·
		00000	04.0000745				OptumInsight Holdings, LLC	DE	NI A	Optum, Inc.	Ownership	100.000	UnitedHealth Group Incorporated		
		00000	04-3383745				OptumInsight Life Sciences, Inc.	DE	NI A	OptumInsight, Inc.	Ownership	100.000	UnitedHealth Group Incorporated		·
		00000	41-1858498 75-2578509		001600762		OptumInsight, Inc.	DE	NIA NIA	OptumInsight Holdings, LLC	Ownership	100.000	UnitedHealth Group Incorporated		
l		00000	31-1728846	00	IUU 10UU/02		OptumRx Administrative Services, LLC	TX DE	NI A NI A	OptumRx PBM of Illinois, Inc.	Ownership	100.000	UnitedHealth Group Incorporated UnitedHealth Group Incorporated		1
		00000	47-4734235				OptumRx Group Holdings, Inc.	DE	NIA	Optum. Inc.	Ownership	100.000	UnitedHealth Group Incorporated		1
		00000	VO24200				OptumRx Holdings, LLC	DE	NIA	Optum, Inc.	Ownership	100.000	UnitedHealth Group Incorporated		1
		00000	47-1734077				OptumRx Home Delivery of Illinois, LLC	IL	NIA	OptumRx PBM of Illinois, Inc.	Ownership	100.000	UnitedHealth Group Incorporated		1
		00000	34-1472211				OptumRx Home Delivery of Ohio, LLC	0H	NIA	First Rx Specialty and Mail Services. LLC	Ownership	100.000	UnitedHealth Group Incorporated		1
		00000	20-0151096				OptumRx NY IPA, Inc.	NY	NI A	OptumRx, Inc.	Ownership	100.000	UnitedHealth Group Incorporated		
		00000	11-2581812	00	001600760		OptumRx PBM of Illinois, Inc.	DE	NIA	OptumRx Administrative Services, LLC	Ownership.	100.000	UnitedHealth Group Incorporated		
		00000	88-0361447		001600759		OptumRx PBM of Maryland, LLC	NV	NI A	Catamaran Health Solutions, LLC	Ownership	100.000	UnitedHealth Group Incorporated		

				r A		A - DE I AI	L OF INSURANCE		JOLL	ING COMPANT	SISIEIVI				
1	2	3	4	5	6	7	8	9	10	11	12	13	14	15	16
											Type	If			
											of Control	Control			
											(Ownership,	is		ls an	
						Name of Securities			Relation-		Board,	Owner-		SCA	
						Exchange		Domi-	ship		Management,	ship		Filing	
		NAIC				if Publicly Traded	Names of	ciliary	to		Attorney-in-Fact,	Provide		Re-	
Group		Company	ID	Federal		(U.S. or	Parent, Subsidiaries	Loca-	Reporting	Directly Controlled by	Influence,	Percen-	Ultimate Controlling	quired?	
Code	Group Name	Code	Number	RSSD	CIK	International)	Or Affiliates	tion	Entity	(Name of Entity/Person)	Other)	tage	Entity(ies)/Person(s)	(Y/N)	*
Oodo	Croup Hamo	00000	03-0592263	TROOP	0001601641	internationary	OptumRx PBM of Pennsylvania, LLC	PA	NIA	Catamaran of Pennsylvania. LLC	Ownership	100.000	UnitedHealth Group Incorporated	(1/14)	+
		00000	38-3693753				OptumRx PBM of Wisconsin, LLC	WI	NIA	OptumRx PBM of Illinois, Inc.	Ownership	100.000	UnitedHealth Group Incorporated		
		00000	61-1485410				OptumRx PD of Maryland, Inc.	NV	NI A	OptumRx PBM of Maryland, LLC	Ownership	100.000	UnitedHealth Group Incorporated		
		00000	88-0373347				OptumRx Pharmacy of Nevada, Inc.	NV	NI A	Catamaran Health Solutions, LLC	Ownership	100.000	UnitedHealth Group Incorporated		
		00000	47-3146510				OptumRx Pharmacy, Inc.	DE	NI A	OptumRx, Inc.	Ownership	100.000	UnitedHealth Group Incorporated		
		00000	33-0441200				OptumRx, Inc.	CA	NI A	OptumRx Holdings, LLC	Ownership	100.000	UnitedHealth Group Incorporated		
		00000	59-3125869				Orlando Center for Outpatient Surgery, L.P.	GA	NIA	Surgical Health of Orlando, Inc.	Ownership	66.166	UnitedHealth Group Incorporated		1
		00000	46-2881462				Orthology Mid-Atlantic, Inc.	DE	NI A	Orthology, Inc.	Ownership	100.000	UnitedHealth Group Incorporated		
		00000	46-2742615				Orthology, Inc.	DE	NIA	UnitedHealth Group Ventures, LLC	Ownership	98.000	UnitedHealth Group Incorporated		25
		00000	. 13-3960641 13-3818652		0001342696		OrthoNet Holdings, Inc.	DE	NI A	OptumHealth Care Solutions, LLC	Ownership	100.000	UnitedHealth Group Incorporated		
	·	00000	13-3818652				OrthoNet LLCOrthoNet New York IPA, Inc.	NY	NIA	OrthoNet Holdings, Inc.	Ownership	100.000	UnitedHealth Group Incorporated		·
		00000	30-0029448				OrthoNet of the Mid-Atlantic, Inc.	NY	NIA	OrthoNet Holdings, Inc.	Ownership	100.000	UnitedHealth Group Incorporated UnitedHealth Group Incorporated		4
		0000	26-2884306				OrthoNet of the South, Inc.	DE	NIA	OrthoNet Holdings, Inc.	Ownership.	100.000	UnitedHealth Group Incorporated		1
		00000	46-1581769				OrthoNet Services, Inc.	DE	NIA	OrthoNet Holdings, Inc.	Ownership	100.000	UnitedHealth Group Incorporated		
		00000	20-0221966				OrthoNet West, Inc.	DE	NIA	OrthoNet Holdings, Inc.	Ownership	100.000	UnitedHealth Group Incorporated		
			0 0 0				Outpatient Surgery Center of Hilton Head, LLC	:		or thouse horanigo, mar			on tourself aloup most portion		
		00000						SC	NIA	SCA-Hilton Head, LLC	Ownership	50.000	UnitedHealth Group Incorporated		1!
		00000	41-1921007				Ovations, Inc.	DE	NI A	United HealthCare Services, Inc.	Ownership	100.000	UnitedHealth Group Incorporated		
		00000	06-1587795				Oxford Benefit Management, Inc.	CT	NI A	Oxford Health Plans LLC	Ownership	100.000	UnitedHealth Group Incorporated		
0707	. UnitedHealth Group Incorporated	78026	22-2797560				Oxford Health Insurance, Inc.	NY	IA	UnitedHealthcare Insurance Company	Ownership	100.000	UnitedHealth Group Incorporated		!
0707	_UnitedHealth Group Incorporated	96798	06-1181201				Oxford Health Plans (CT), Inc.	CT	IA	Oxford Health Plans LLC	Ownership	100.000	UnitedHealth Group Incorporated		
0707	UnitedHealth Group Incorporated	95506	22-2745725				Oxford Health Plans (NJ), Inc.	NJ	IA	Oxford Health Plans LLC	Ownership	100.000	UnitedHealth Group Incorporated		
0707	_UnitedHealth Group Incorporated	95479	06-1181200				Oxford Health Plans (NY), Inc.	NY	IA	Oxford Health Plans LLC	Ownership	100.000	UnitedHealth Group Incorporated		
		00000 00000	52-2443751				Oxford Health Plans LLCP2 Lower Acquisition, LLC	DE	NI A NI A	UnitedHealth Group Incorporated Progressive Enterprises Holdings, Inc	Ownership	100.000	UnitedHealth Group Incorporated UnitedHealth Group Incorporated		
		00000	46-3531389 27-0008097				P2P Link, LLC	DE	NIA	SRPS. LLC	Ownership	100.000	UnitedHealth Group Incorporated		
		00000	27-0006097				PacifiCare Life and Health Insurance Company	VE	NI A	onro, LLC	owner snrp		Oniteumearth Group Incorporated		
9707	UnitedHealth Group Incorporated	70785	35-1137395				Taciffoare Life and hearth insurance company	IN	14	United HealthCare Services, Inc.	Ownership	100.000	UnitedHealth Group Incorporated		
0707	UnitedHealth Group Incorporated	84506	95-2829463				PacifiCare Life Assurance Company	CO	IA	United HealthCare Services, Inc.	Ownership	100.000	UnitedHealth Group Incorporated		
0707	UnitedHealth Group Incorporated	95617	94-3267522		0001225819		PacifiCare of Arizona, Inc.	AZ	IA	United HealthCare Services, Inc.	Ownership.	100.000	UnitedHealth Group Incorporated		
0707	UnitedHealth Group Incorporated	95434	84-1011378		0001225822		PacifiCare of Colorado, Inc.	CO	IA	United HealthCare Services, Inc.	Ownership	100.000	UnitedHealth Group Incorporated		
0707	UnitedHealth Group Incorporated	95685	86-0875231		0001225835		PacifiCare of Nevada, Inc.	NV	IA	United HealthCare Services, Inc.	Ownership	100.000	UnitedHealth Group Incorporated		
		00000					Pacífico S.A. Entidad Prestadora de Salud	PER	NI A	Empremédica S. A	Ownership	50.000	UnitedHealth Group Incorporated		2
		00000	62-1595402	.			Paoli Ambulatory Surgery Center		NI A	SCA-Paoli, LLC	Ownership	51.000	UnitedHealth Group Incorporated		1
		00000	20-4127100	-			Parkway Surgery Center, LLC	DE	NI A	SCA-Hagerstown, LLC	Ownership	63.077	UnitedHealth Group Incorporated		1
		00000	63-1271644	-			Pasteur Plaza Surgery Center GP, Inc.	DE	NI A	ASC Network, LLC	Ownership	100.000	UnitedHealth Group Incorporated		
		00000	63-1275972	-			Pasteur Plaza Surgery Center, L.P.	CA	NI A	Pasteur Plaza Surgery Center GP, Inc.	Ownership	51.000	UnitedHealth Group Incorporated		26
		00000	+				Patrimonio Autónomo Nueva Clinica - PANC	COL	NIA	Clínica del Country S.A	Ownership	65.180 9.590	UnitedHealth Group Incorporated		2
		0000	62-1451147				Patrimonio Autónomo Nueva Clinica - PANC Payment Resolution Services, LLC	TN	NIA	OptumInsight, Inc.	Ownership	9.590	UnitedHealth Group Incorporated UnitedHealth Group Incorporated		2
		00000	75-3265056				PCCCV. Inc.	CA	NIA	PrimeCare Medical Network, Inc.	Ownership	100.000	UnitedHealth Group Incorporated		
	1	00000	20-2447772				PCN DE Corp.	DE	NIA	OptumRx PBM of Illinois. Inc.	Ownership	100.000	UnitedHealth Group Incorporated		1
		00000					Perham Physical Therapy, LTD.	MN	NIA	Orthology. Inc.	Ownership	100.000	UnitedHealth Group Incorporated		
		00000	68-0044962				Pharmaceutical Care Network	CA	NI A	PCN DE Corp.	Ownership.	100.000	UnitedHealth Group Incorporated		
		00000	23-2171049				Pharmacy Software Holdco, Inc.	PA	NI A	OptumRx Administrative Services, LLC	Ownership	100.000	UnitedHealth Group Incorporated		J
		00000	35-2288416				PHC Subsidiary Holdings, LLC	TX	NIA	United HealthCare Services, Inc.	Ownership	100.000	UnitedHealth Group Incorporated		
		00000	81-2902954				Physician Alliance of the Rockies, LLC	CO	NI A	New West Physicians, Inc.	Ownership	100.000	UnitedHealth Group Incorporated		
1			1		1					North American Medical Management -					
		00000	80-0654665				Physician Care Partners, Inc.	IL	NI A	Illinois, Inc.	Ownership	100.000	UnitedHealth Group Incorporated		
9707	_UnitedHealth Group Incorporated	11494	04-3677255				Physicians Health Choice of Texas, LLC	XT	IA	PHC Subsidiary Holdings, LLC	Ownership	100.000	UnitedHealth Group Incorporated		
		00000	. 52-1162824		l		Physicians Health Plan of Maryland, Inc	MD	NI A	United HealthCare Services, Inc.	Ownership	100.000	UnitedHealth Group Incorporated		
l		00000	45-4916946		1		Dhysisiana Diama Haldi 110	DE	NU.A	Bakersfield Physicians Plaza Surgical Center, L.P.	O-marahi-	100 000	United Health Course James and		
		00000	40-49 10946				Physicians Plaza Holdings, LLC	UE	NI A	Ceriter, L.P.	Ownership		UnitedHealth Group Incorporated		4

Color					FA		A - DE I AI	L OF INSURANC	- □ □	JOLD	ING COMPANT	SISIEIVI				
NACC Company	1	2	3	4	5	6	7	8	9	10	11	12	13	14	15	16
Companies Comp												Type				
Composition													Control] ,
State Part															ls an] ,
Code							Name of Securities			Relation-] ,
Column									Domi-] ,
Cropp Corpose Corpos			NAIC					Names of	-	- 1			- 1] ,
Code	0			ID.							Discording Constrained by			Lilting at a Compton library] ,
Part 2 May 10 May 1		O No				Olle										. !
Page	Code	Group Name	Code	Number	K99D	CIK	international)	Or Amiliates	tion	Entity		Otner)	tage	Entity(les)/Person(s)	(Y/N)	لــــّـــــــــــــــــــــــــــــــــ
Place Plac				00 4000070					201		Amil Assistência Médica Internacional S.A.		400.000	l] ,
			00000	. 98-1388873					BHA	NI A		Ownership	100.000	UnitedHealth Group Incorporated		·
1000 1000			00000	00 0740044				Plus Une Health Management Puerto Hico, Inc.	DD		DI 0 11.11: 1		400.000] ,
March 1900								Dive One Heldings Inc								·
Second S												- · · · · · · · · · · · · · · · · · · ·				·
March Marc																
March 15 15 15 15 15 15 15 1														UnitedHealth Group Incorporated		
Part Fords & Freedrick Part																
March Marc				00-2422030						INI W		omioi airip	100.000	om tourisartii uruup Ilicurpurateu		
1.000 47-555848 Poli helds L.D. E			00000	98-1083164					RRΔ	NΙΔ	on tourearthoare international iv 3.8 f.f.	Ownership	100 000	UnitedHealth Group Incorporated		1
PROD Network No. N											Collaborative Care Holdings IIC					2
March Marc																
March Marc																
March Marc																
Company Comp																
March Marc												Ownership				27
25-18576 Printered Care Partners Medical Group, Inc. P. N. Printered Care Partners Medical Group, Inc. P. N. Printered Care Partners, Inc. P. N. Printered Care Partners, Inc. P. N. Printered Earle Partners, Inc. D. D. D. D. D. D. D.									FL							
			00000							NI A		Ownership	100.000]
Description Principate Micro No. 000 Section Principate Micro No. 000 No. 000 No. 000 No. 0000 No. 00	0707	UnitedHealth Group Incorporated	11176	65-0885893				Preferred Care Partners, Inc.	FL	IA	Preferred Care Partners Holding, Corp	Ownership	100.000	UnitedHealth Group Incorporated		
			0000Ω					Premier Choice ACO, Inc.		NI A	PrimeCare Medical Network, Inc.	Ownership	100.000	UnitedHealth Group Incorporated		
			00000	88-0253112				Prime Health, Inc.	NV	NIA		Ownership	100.000	UnitedHealth Group Incorporated		
			00000					PrimeCare Medical Network, Inc		IA	NAMM Holdings, Inc	Ownership	100.000	UnitedHealth Group Incorporated		
December										NIA						2
0,0000 33-0674408 PrincGare of Inland Valley, Inc. CA, MIA, PrincGare Medical Network, Inc. 0,0000				33-0674407												
20000 33-0674404 Prinsfare of Rediands, Inc. CA NIA Prinsfare (ledical Network, Inc. 0 0 0 0 0 0 0 0 0																
												F		UnitedHealth Group Incorporated		
														UnitedHealth Group Incorporated		
									CA							-
Progressive Enterprises Poldings, Inc. DE NIA Healthcare Solutions, Inc. Ownership 100,000 Unitedhealth Group Incorporated Description Des												**************************************				·
Progressive Enterprises Holdings, Inc. Deturble, Inc.																
Progressive Medical, LLC OH NIA PMI Acquisition, LLC Ounership, 100,000 Unitedealth Group Incorporated 2 2 2 2 2 2 2 2 2																·
ProfEALTH Fitness of Lake Success, LC M NIA ProfEALTH Hedical Management, LLC Ownership 82,620 UnitedHealth Group Incorporated 2 ProfEALTH Hedical Management, LLC Ownership 80,000 UnitedHealth Group Incorporated 2 ProfEALTH Hedical Management, LLC Ownership 80,000 UnitedHealth Group Incorporated 2 ProfEALTH Hedical Management, LLC Ownership 80,000 UnitedHealth Group Incorporated 2 ProfEALTH Hedical Management, LLC Ownership 80,000 UnitedHealth Group Incorporated 2 ProfEALTH Hedical Management, LLC Ownership 100,000 UnitedHealth Group Incorporated 2 ProfEALTH Hedical Management, LLC Ownership 100,000 UnitedHealth Group Incorporated 1 ProfEALTH Hedical Management, LLC Ownership 100,000 UnitedHealth Group Incorporated 1 ProfEALTH Hedical Management, LLC Ownership 100,000 UnitedHealth Group Incorporated 1 ProfEALTH Hedical Management, LLC Ownership 100,000 UnitedHealth Group Incorporated 1 ProfEALTH Hedical Management, LLC Ownership 100,000 UnitedHealth Group Incorporated 1 ProfEALTH Hedical Management, LLC Ownership 100,000 UnitedHealth Group Incorporated 1 ProfEALTH Hedical Management, LLC Ownership 100,000 UnitedHealth Group Incorporated 1 ProfEALTH Hedical Management, LLC Ownership 100,000 UnitedHealth Group Incorporated 1 ProfEALTH Hedical Management, LLC Ownership 100,000 UnitedHealth Group Incorporated 1 ProfEALTH Hedical Management, LLC Ownership 100,000 UnitedHealth Group Incorporated 1 ProfEALTH Hedical Management, LLC Ownership 100,000 UnitedHealth Group Incorporated 1 ProfEALTH Hedical Management, LLC Ownership 100,000 UnitedHealth Group Incorporated 1 ProfEALTH Hedical Management, LLC Ownership 100,000 UnitedHealth Group Incorporated 1 ProfEALTH Hedical Management, LLC Dwership 1 1 ProfEALTH Hedical Management, LLC Dwership 1 1 ProfEALTH Hedical Management, LLC Dwership 1 1 ProfEALTH																·····
ProFEALTH Medical Management, LLC DE NIA Collaborative Care Holdings, LLC Ownership 80.000 UnitedHealth Group Incorporated 2															[2
Profealth Physicians ÁÖ, LLC																
Description																
ProHealth Proton Center Management, LLC DE NIA ProHealth Medical Management, LLC Ownership 100.000 UnitedHealth Group Incorporated 1.00000																
Promotora Country S.A. COL NIA Bamédica S.A. Ownership. 50.000 UnitedHealth Group Incorporated 1																
Pronounced Health Solutions, Inc. DE NIA My Wellness Solutions, LLC Ownership. 100.000 UnitedHealth Group Incorporated 1 90000 93-1068319 Pueblo-SCA Surgery Center, LLC DE NIA Scrifico S.A. Entidad Prestadora de Salud Ownership. 980.000 UnitedHealth Group Incorporated 1 90000 52-2016292 DivitedHealth Group Incorporated 1 90000 35-2493256 Recaudación y Cobranzas Honodav Ltda. CHL NIA Scricios Médicos S.A. Ownership. 100.000 UnitedHealth Group Incorporated 1 90000 80-0947972 DivitedHealth Group Incorporated DE NIA Rally Health, Inc. Ownership. 100.000 UnitedHealth Group Incorporated DE NIA Rally Health, Inc. Ownership. 100.000 UnitedHealth Group Incorporated DE NIA Rally Health, Inc. Ownership. 100.000 UnitedHealth Group Incorporated DE NIA Rally Health, Inc. Ownership. 100.000 UnitedHealth Group Incorporated DE NIA Rally Health, Inc. Ownership. 100.000 UnitedHealth Group Incorporated DE NIA Rally Health, Inc. Ownership. 100.000 UnitedHealth Group Incorporated DE NIA Rally Health, Inc. Ownership. 100.000 UnitedHealth Group Incorporated DE NIA Recaudación y Cobranzas Honodav Ltda. CHL NIA Clínica Dávila y Servicios Médicos S.A. Ownership. 100.000 UnitedHealth Group Incorporated Description of the servicios Integrados de Salud Ltda. Ownership. 100.000 UnitedHealth Group Incorporated NIA Redlands-SCA Surgery Centers, Inc. Ownership. 100.000 UnitedHealth Group Incorporated 100.000 UnitedHealth				0100100												1
Prosemedic S.A.C. PER NIA Pacífico S.A. Entidad Prestadora de Salud Ownership. 80.000 UnitedHeal th Group Incorporated 1				22-3493126												
Pueblo-SCA Surgery Center, LLC DE NIA SC Affiliates, LLC Ownership. 100.000 UnitedHealth Group Incorporated Ownerprise Ownership. 100.000 UnitedHealth Group Incorporated 100.000 UnitedHealth Group				1 -2 0.30120										UnitedHealth Group Incorporated		1
Quality Software Services, Inc. MD. NIA OptumInsight, Inc. Ownership. 100.000 UnitedHealth Group Incorporated Ownership. 100.000 UnitedHealth Group Incorporate				93-1068319												[
Rally Health, Inc. DE NIA Optum Digital Health Holdings, LLC Ownership. 100.000 UnitedHealth Group Incorporated																[
Real Appeal, Inc. DE NIA Rally Health, Inc. Ownership. 100.000 UnitedHealth Group Incorporated Recaudación y Cobranzas Honodav Ltda. CHL NIA Clínica Dávila y Servicios Médicos S.A. Ownership. 99.000 UnitedHealth Group Incorporated 99.000 UnitedHealth Group Incorporated NIA Servicios NIA Clínica Dávila y Servicios Médicos S.A. Ownership. 99.000 UnitedHealth Group Incorporated 99.000 UnitedHealth Group Inco																
Recaudación y Cobranzas Honodav Ltda. CHL NIA Clínica Dávila y Servicios Médicos S.A. Ownership. 99.000 UnitedHealth Group Incorporated												- · · · · · · · · · · · · · · · · · · ·				
				l												
			00000	l						NI A		Ownership	1.000			
								Redlands Ambulatory Surgery Center	CA	NI A		Ownership	54.000			J1
			00000						CA	NI A		Ownership	100.000			ļl

							L OF INSURANC										
1	2	3	4	5	6	7	8	9	10	11	12	13		14	ļ.	15	16
											Type	lf					
											of Control	Control					
											(Ownership,	is				ls an	
						No			D. L. C.								
						Name of Securities			Relation-		Board,	Owner-				SCA	
						Exchange		Domi-	ship		Management,	ship				Filing	
		NAIC				if Publicly Traded	Names of	ciliary	to		Attorney-in-Fact,	Provide				Re-	
Group		Company	ID	Federal		(U.S. or	Parent, Subsidiaries	Loca-	Reporting	Directly Controlled by	Influence,	Percen-	Ul	timate C	ontrolling	quired?	2
Code	Group Name	Code	Number	RSSD	CIK	International)	Or Affiliates	tion	Entity	(Name of Entity/Person)	Other)	tage			Person(s)	(Y/N)	
Code	Group Name			KSSD	CIK	international)						5				(1/11)	
		00000	82-3745100				Reliant MSO, LLC	DE	NI A	Collaborative Care Holdings, LLC	Ownership	100.000			ncorporated		
		00000	32-0543788				Renai Health Holdings, Inc.	DE	NI A	UnitedHealth Group Ventures, LLC	Ownership	100.000			ncorporated		
		00000	82-3161933				Renai Health IPA, LLC	DE	NI A	Renai Health Holdings, Inc.	Ownership	100.000			ncorporated		
		00000	82-3130872				Renai Health Management, LLC	DE	NI A	Renai Health Holdings, Inc.	Ownership	100.000	UnitedHealt	th Group II	ncorporated		
		00000	32-0500242				Riverside Medical Management, LLC	DE	NI A	ProHEALTH Medical Management, LLC	Ownership	100.000			ncorporated		
							Rocky Mountain Health Maintenance				·				•		
0707 UnitedH	lealth Group Incorporated	95482	84-0614905				Organization, Incorporated	CO	IA	United HealthCare Services, Inc.	Ownership	100.000	UnitedHealt	th Group Li	ncorporated		
011110011	icartii droup meorporated	90402	04 00 14300				Rocky Mountain Health Management Corporation	00		Rocky Mountain Health Maintenance	Owner strip	100.000	offi (Curica)	in droup n	icorporateu		
		00000	84-1009248				nocky wouldann nearth management corporation	CO	ALL A		0h:	100 000	11-14-20-12	N- 0 1-			
		00000	04-1009248						NI A	Organization, Incorporated	Ownership	100.000	unitedHeal1	ın uroup li	ncorporated		
						1				Rocky Mountain Health Maintenance	L						
0707 UnitedH	lealth Group Incorporated	47004	84-1224718				Rocky Mountain HealthCare Options, Inc	CO	IA	Organization, Incorporated	Ownership				ncorporated		
		00000					Saden S.A.	CHL	NI A	Banmédica S.A.	Ownership	99.920	UnitedHealt	th Group Ii	ncorporated		
		00000					Saden S.A.	CHL	NI A	Clínica Dávila y Servicios Médicos S.A	Ownership.	0.080	UnitedHeal1	th Group II	ncorporated		
		00000	74-2462470				Salem Surgery Center, LLC	OR	NIA	Surgicare of Salem, LLC	Ownership				ncorporated		1
		00000	45-2219585		0001522802		Salveo Specialty Pharmacy, Inc.	DE	NIA	OptumRx Administrative Services, LLC	Ownership				ncorporated		
		00000	40-22 13000		0001322002		Santa Helena Assistência Médica S.A.	BRA	NIA	Elual Participações S.A.	Ownership				ncorporated		2
							Santa Herena Assistencia Medica S.A.	DHA	NI A		owner srrp	05.210	unitednear	in Group ii	icorporateu		
										Amil Assistência Médica Internacional S.A.							_
		00000					Santa Helena Assistência Médica S.A	BRA	NI A		Ownership	33.600	UnitedHeali	th Group Ti	ncorporated		2
										Amil Assistência Médica Internacional S.A.							
		00000					Santos Administração e Participações S.A	BRA	NI A		Ownership	100.000	UnitedHealt	th Group I	ncorporated		
		00000	27-4028885				Savvysherpa Administrative Services, LLC	MN	NI A	Savvvsherpa, LLC	Ownership	100.000			ncorporated		
		00000					Savvysherpa Asia, Inc.	PHL	NI A	Savvysherpa, LLC	Ownership				ncorporated		1
		00000	41-1934238				Savvysherpa, LLC	DE	NIA	United HealthCare Services, Inc.	Ownership				ncorporated		
		00000	41-1904200				Sawbill Holdings, LLC				Ownership						
								DE	NIA	OptumInsight, Inc.					ncorporated		
		00000	62-1149229				SC Affiliates, LLC	DE	NI A	Surgical Care Affiliates, LLC	Ownership				ncorporated		
		00000	47-5537316				SCA Athens, LLC	DE	NI A	SC Affiliates, LLC	Ownership	100.000			ncorporated		
		00000	47-5014406				SCA Austin Holdings, LLC	DE	NI A	SC Affiliates, LLC	Ownership	100.000	UnitedHealt	th Group Ii	ncorporated		
		00000	47-5051685				SCA Austin Medical Center Holdings, LLC	DE	NI A	SCA Austin Holdings, LLC	Ownership	100.000	UnitedHealt	th Group I	ncorporated		
		00000	45-4230864				SCA BOSC Holdings, LLC	DE	NI A	National Surgery Centers, LLC	Ownership	25.000	UnitedHeal1	th Group II	ncorporated		
		00000	45-4230864				SCA BOSC Holdings, LLC	DE	NIA	SC Affiliates, LLC	Ownership	25.000			ncorporated		
		00000	45-4230864				SCA BOSC Holdings, LLC	DE	NI A	SunSurgery, LLC	Ownership.				ncorporated		
		00000	45-4230864				SCA BOSC Holdings, LLC	DE	NIA	Surgery Center Holding, LLC	Ownership				ncorporated		
		00000	47-2110605				SCA California Surgical Holdings, LLC	DE	NIA		Ownership	100.000					
										National Surgery Centers, LLC					ncorporated		
		00000	47-3916468				SCA Capital, LLC	DE	NI A	Surgical Care Affiliates, LLC	Ownership	100.000			ncorporated		
		00000	47–5030792				SCA Cedar Park Holdings, LLC	DE	NI A	SCA Austin Holdings, LLC	Ownership	100.000			ncorporated		
		00000	04-3170801				SCA Danbury Surgical Center, LLC	DE	NI A	SunSurgery, LLC	Ownership				ncorporated		
		00000	62-1535981				SCA Development, LLC	DE	NI A	SC Affiliates, LLC	Ownership	100.000	UnitedHealt	th Group I	ncorporated		
		00000	98-1372069	l	l	l	SCA eCode Solutions Private Limited	IND	NI A	eCode Solutions, LLC	Ownership				ncorporated		
		00000	45-4230987				SCA EHSC Holdings, LLC	DE	NIA	National Surgery Centers, LLC	Ownership	25.000			ncorporated		1
		00000	45-4230987				SCA EHSC Holdings, LLC	DE	NIA	SC Affiliates. LLC	Ownership				ncorporated		
		00000	45-4230987				SCA EHSC Holdings, LLC	DE	NIA	SunSurgery, LLC	Ownership	25.000			ncorporated		
		00000	45-4230987				SCA EHSC Holdings, LLC	DE	NI A	Surgery Center Holding, LLC	Ownership	25.000			ncorporated		
		00000	47-5512838				SCA EWASC Holdings, LLC	DE	NI A	National Surgery Centers, LLC	Ownership	25.000			ncorporated		
		00000	47-5512838				SCA EWASC Holdings, LLC	DE	NI A	SC Affiliates, LLC	Ownership	25.000			ncorporated		
		00000	47-5512838				SCA EWASC Holdings, LLC	DE	NI A	SunSurgery, LLC	Ownership	25.000	UnitedHealt	th Group II	ncorporated		
		00000	47-5512838				SCA EWASC Holdings, LLC	DE	NI A	Surgery Center Holding, LLC	Ownership.				ncorporated		
		00000	47-5064834				SCA Hays Holdings, LLC	DE	NIA	SCA Austin Holdings, LLC	Ownership.				ncorporated		1
		00000	36-4869243				SCA HoldCo, Inc.	DE	NIA	Collaborative Care Holdings, LLC	Ownership						
															ncorporated		
		00000	27-1664837				SCA Holding Company, Inc.	DE	NI A	SCA Surgery Holdings, LLC	Ownership	100.000			ncorporated		
		00000	35–2442147				SCA Idaho Holdings, LLC	DE	NI A	National Surgery Centers, LLC	Ownership	100.000			ncorporated		
		00000	45-4240475				SCA IEC Holdings, LLC	DE	NI A	National Surgery Centers, LLC	Ownership	25.000	UnitedHealt	th Group I	ncorporated		
		00000	45-4240475	l	l	l	SCA IEC Holdings, LLC	DE	NI A	SC Affiliates, LLC	Ownership	25.000			ncorporated		
		00000	45-4240475				SCA IEC Holdings, LLC	DE	NIA	SunSurgery, LLC	Ownership				ncorporated		
		00000	45-4240475				SCA IEC Holdings, LLC	DF	NIA	Surgery Center Holding, LLC	Ownership				ncorporated		
		00000	40-4240470				JOUR IEU HUIGINGS, LLU	VE	NIA	ourgery center nording, LLC	. UWINGLOUID	∠∂.∪∪∪	Unitedheal	ın uroup H	icorporated		

						·			10	ING COMPANT	OIOILIII				
1	2	3	4	5	6	7	8	9	10	11	12	13	14	15	16
											Type	If			
											of Control	Control			
											(Ownership,	is		ls an	
									- · ·						
						Name of Securities			Relation-		Board,	Owner-		SCA	
						Exchange		Domi-	ship		Management,	ship		Filing	
		NAIC				if Publicly Traded	Names of	ciliary	to		Attorney-in-Fact,	Provide		Re-	
Group		Company	ID	Federal		(U.S. or	Parent, Subsidiaries	Loca-	Reporting	Directly Controlled by	Influence,	Percen-	Ultimate Controlling	quired?	,
Code	Group Name	Code	Number	RSSD	CIK	International)	Or Affiliates	tion	Entity	(Name of Entity/Person)	Other)	tage	Entity(ies)/Person(s)	(Y/N)	*
Code	Gloup Name			NOOD	CIN	international)			NIA					(1/11)	+'
		00000	45-2684108				SCA Indiana Holdings, LLC	DE		National Surgery Centers, LLC	Ownership	25.000	UnitedHealth Group Incorporated		
		00000	45-2684108				SCA Indiana Holdings, LLC	DE	NI A	SC Affiliates, LLC	Ownership	25.000	UnitedHealth Group Incorporated		
		00000	45-2684108				SCA Indiana Holdings, LLC	DE	NI A	SunSurgery, LLC	Ownership	25.000	_UnitedHealth Group Incorporated		
		00000	45–2684108				SCA Indiana Holdings, LLC	DE	NI A	Surgery Center Holding, LLC	Ownership	25.000	.UnitedHealth Group Incorporated		
		00000					SCA Nashville ASC, LLC	TN	NIA	Nashville-SCA Surgery Centers, Inc	Ownership	99.000	UnitedHealth Group Incorporated		
		00000					SCA Nashville ASC, LLC	TN	NI A	SC Affiliates, LLC	Ownership	1.000	UnitedHealth Group Incorporated		
		00000	62-1505276				SCA of Clarksville, Inc.	TN	NI A	Surgical Health, LLC	Ownership	100.000	UnitedHealth Group Incorporated		
		00000	27-1707364				SCA Pacific Holdings, Inc.	CA	NI A	SC Affiliates, LLC	Ownership	100.000	UnitedHealth Group Incorporated		
		00000	46-1686425				SCA Pennsylvania Holdings, LLC	DE	NIA	Surgery Center Holding, LLC	Ownership	100.000	UnitedHealth Group Incorporated		
							SCA Premier Surgery Center of Louisville, LL			, , , , , , , , , , , , , , , , , , ,					1
		00000	72-1386840				Control of Louisville, LL	DE	NIA	SC Affiliates, LLC	Ownership	100.000	UnitedHealth Group Incorporated		1
		00000	45-4252645				SCA ROCS Holdings, LLC	. DE	NIA	National Surgery Centers, LLC	Ownership.	25.000	UnitedHealth Group Incorporated		1
		00000	45-4252645					DE	NIA	SC Affiliates, LLC	Ownership	25.000			
			45-4252645				SCA ROCS Holdings, LLC	DE					UnitedHealth Group Incorporated		
		00000					SCA ROCS Holdings, LLC		NI A	SunSurgery, LLC	Ownership	25.000	UnitedHealth Group Incorporated		
		00000	45-4252645				SCA ROCS Holdings, LLC	DE	NI A	Surgery Center Holding, LLC	Ownership	25.000	UnitedHealth Group Incorporated		
		00000	47-4928368				SCA Southwestern PA, LLC	DE	NI A	SC Affiliates, LLC	Ownership	100.000	. UnitedHealth Group Incorporated		
		00000	47-3165040				SCA Specialists of Florida, LLC	DE	NI A	SCA Surgery Holdings, LLC	Ownership	100.000	UnitedHealth Group Incorporated		'
		00000	46-4898819				SCA SSC Holdings, LLC	. DE	NIA	National Surgery Centers, LLC	Ownership	25.000	UnitedHealth Group Incorporated		
		00000	46-4898819				SCA SSC Holdings, LLC	DE	NI A	SC Affiliates, LLC	Ownership	25.000	UnitedHealth Group Incorporated		'
		00000	46-4898819				SCA SSC Holdings, LLC	DE	NIA	SunSurgery, LLC	Ownership	25.000	UnitedHealth Group Incorporated		'
		00000	46-4898819				SCA SSC Holdings, LLC	DE	NI A	Surgery Center Holding, LLC	Ownership	25.000	UnitedHealth Group Incorporated		'
		00000	45-4266502				SCA SSSC Holdings, LLC	DE	NIA	National Surgery Centers, LLC	Ownership	25.000	UnitedHealth Group Incorporated		1
		00000	45-4266502				SCA SSSC Holdings, LLC	DE	NIA	SC Affiliates. LLC	Ownership.	25.000	UnitedHealth Group Incorporated		1
		00000	45-4266502				SCA SSSC Holdings, LLC	DE	NIA	SunSurgery, LLC	Ownership	25.000	UnitedHealth Group Incorporated		
		00000	45-4266502				SCA SSSC Holdings, LLC	DE	NIA	Surgery Center Holding, LLC	Ownership.	25.000	UnitedHealth Group Incorporated		
		00000	47-5038680				SCA Stonegate Holdings, LLC	DE	NIA	SCA Austin Holdings, LLC	Ownership	100.000	UnitedHealth Group Incorporated		
		00000	63-1286887						NIA		Ownership	100.000			
			63-1286887				SCA Surgery Center of Cullman, LLC	DE		SC Affiliates, LLC			UnitedHealth Group Incorporated		
		00000					SCA Surgery Centers, LLC	DE	NI A	National Surgery Centers, LLC	Ownership	100.000	UnitedHealth Group Incorporated		
		00000	26-2602268				SCA Surgery Holdings, LLC	DE	NI A	Surgical Care Affiliates, LLC	Ownership	100.000	UnitedHealth Group Incorporated		
		00000	75-2501088				SCA Surgicare of Laguna Hills, LLC	DE	NI A	Surgery Center Holding, LLC	Ownership	100.000	UnitedHealth Group Incorporated		'
		00000	27-2096767				SCA Teammate Support Network	AL	NI A	Surgical Care Affiliates, LLC	Ownership	100.000	UnitedHealth Group Incorporated		
		00000	47-1807383				SCA-Alliance, LLC	DE	NIA	SCA Surgery Holdings, LLC	Ownership	100.000	UnitedHealth Group Incorporated		
		00000	62-1530120				SCA-Blue Ridge, LLC	. DE	NI A	SC Affiliates, LLC	Ownership	100.000	UnitedHealth Group Incorporated		
		00000	47-1535510				SCA-Central Florida, LLC	FL	NI A	SC Affiliates, LLC	Ownership	100.000	UnitedHealth Group Incorporated		
		00000	58-1709758				SCA-Charleston, LLC	DE	NI A	SCA Surgery Holdings, LLC	Ownership	100.000	UnitedHealth Group Incorporated		
		00000	81-3301058				SCA-Chevy Chase, LLC	DE	NIA	SC Affiliates, LLC	Ownership	100.000	UnitedHealth Group Incorporated		1
		00000	62-1516306				SCA-Citrus, Inc.	TN	NIA	SC Affiliates, LLC	Ownership.	100.000	UnitedHealth Group Incorporated		
		00000	93-1047471				SCA-Colorado Springs, LLC	DE	NIA	SC Affiliates, LLC	Ownership	100.000	UnitedHealth Group Incorporated		1
		00000	47-4028383				SCA-Davenport, LLC	. DE	NIA	SC Affiliates, LLC	Ownership.	100.000	UnitedHealth Group Incorporated		-
		00000	81-1594261				SCA-Dublin, LLC	DE	NI A	SC Affiliates, LLC	Ownership	100.000			
		00000	81-3301305					DE			Ownership		UnitedHealth Group Incorporated		
							SCA-Encinitas, Inc.		NI A	Surgical Health, LLC		100.000	UnitedHealth Group Incorporated		
		00000	62-1541235				SCA-Eugene, Inc.	TN	NI A	SC Affiliates, LLC	Ownership	100.000	UnitedHealth Group Incorporated		,- ¹
		00000	62-1551099				SCA-Florence, LLC	DE	NI A	SC Affiliates, LLC	Ownership	100.000	UnitedHealth Group Incorporated		'
		00000	93-1067967				SCA-Fort Collins, Inc.	CO	NI A	SC Affiliates, LLC	Ownership	100.000	UnitedHealth Group Incorporated		'
		00000	62-1502719				SCA-Fort Walton, Inc.	TN	NI A	SC Affiliates, LLC	Ownership	100.000	. UnitedHealth Group Incorporated		
		00000	47-3641516				SCA-Franklin, LLC	DE	NI A	SC Affiliates, LLC	Ownership	100.000	UnitedHealth Group Incorporated		'
		00000	81-2727879				SCA-Frederick, LLC	DE	NI A	SC Affiliates, LLC	Ownership	100.000	UnitedHealth Group Incorporated		
		00000	62-1547690				SCA-Gainesville, LLC	DE	NI A	SC Affiliates, LLC	Ownership	100.000	UnitedHealth Group Incorporated		
		00000	81-1956407				SCA-Gladiolus, LLC	DE	NIA	SC Affiliates, LLC	Ownership	100.000	UnitedHealth Group Incorporated		
		00000	81-2376695				SCA-Grove Place, LLC	DE	NIA	SC Affiliates, LLC	Ownership	100.000	UnitedHealth Group Incorporated		1
		00000	47-3466283				SCA-Hagerstown, LLC	DE	NIA	SC Affiliates, LLC	Ownership	100.000	UnitedHealth Group Incorporated		
		00000	81-4605501				SCA-Hamden, LLC	DE	NIA	SC Affiliates, LLC	Ownership	100.000	UnitedHealth Group Incorporated		-
		00000	47-5229514				CON Hilton Hood IIC	SC	NIA	SC Affiliates, LLC	Ownership	100.000			
							SCA-Hilton Head, LLC						UnitedHealth Group Incorporated		
		00000	62-1506650				SCA-Honolulu, LLC	DE	NIA	SC Affiliates, LLC	Ownership	100.000	UnitedHealth Group Incorporated		'

				PA		A - DE I AI	L OF INSURANCE	J⊑ I	JOLL	ING COMPANT	SISIEIVI				
1	2	3	4	5	6	7	8	9	10	11	12	13	14	15	16
	_	-	-		-						Type	If			
											of Control	Control			
											(Ownership,	is		Is an	
						Name of Securities			Relation-		Board,	Owner-		SCA	
						Exchange		Domi-	ship		Management,	ship		Filina	
		NAIC					Names of	-				- 1			
0		NAIC	ID	Carlana!		if Publicly Traded	Names of	ciliary	to	Discretic Constrained by	Attorney-in-Fact,	Provide	Lille and a Company line of	Re-	
Group	O No	Company	ID Normalis a re	Federal RSSD	Olle	(U.S. or	Parent, Subsidiaries Or Affiliates	Loca-	Reporting	Directly Controlled by	Influence,	Percen-	Ultimate Controlling	quired?	
Code	Group Name	Code	Number	RSSD	CIK	International)		tion	Entity	(Name of Entity/Person)	Other)	tage	Entity(ies)/Person(s)	(Y/N)	-
		00000	81-3445356 81-4905342				SCA-Houston Executive, LLC	DE	NIA	SCA Pacific Holdings, Inc.	Ownership Ownership	100.000	UnitedHealth Group Incorporated		
		00000	81-4905342				SCAI Holdings, LLCSCA-IIIinois, LLC	DE	NI A NI A	SCA HoldCo, IncSCA Surgery Holdings, LLC	Ownership	100.000	UnitedHealth Group Incorporated		
		00000	81-4292506				SCA-Main Street, LLC	DE	NIA	SCA Surgery Hordings, LLC	Ownership	100.000	UnitedHealth Group Incorporated UnitedHealth Group Incorporated		
		00000	47-1751165				SCA-Marina Del Ray LLC	FL	NI A	SC Affiliates, LLC	Owner ship	100.000	UnitedHealth Group Incorporated		
		00000	62-1184188				SCA-Mecklenburg Development Corp.	NC	NIA	SC Affiliates, LLC	Ownership.	100.000	UnitedHealth Group Incorporated		
		00000	81-1771410				SCA-Merritt, LLC	DE	NIA	SC Affiliates, LLC	Ownership	100.000	UnitedHealth Group Incorporated		
		00000	80-0070617				SCA-Mobile, LLC	DE	NIA	SC Affiliates, LLC	Ownership.	100.000	UnitedHealth Group Incorporated		1
		00000	81-1320467				SCA-Mokena Properties, LLC	DE	NI A	SCA-Mokena, LLC	Ownership	_100.000	UnitedHealth Group Incorporated		
		00000	81-1065674				SCA-Mokena, LLC	DE	NI A	SC Affiliates, LLC	Ownership	100.000	UnitedHealth Group Incorporated		
		00000	62-1506655	.			SCA-Mt. Pleasant, LLC	DE	NI A	SC Affiliates, LLC	Ownership	100.000	UnitedHealth Group Incorporated		ļ
		00000	81-2850365	.			SCA-Naperville, LLC	DE	NI A	SC Affiliates, LLC	Ownership	100.000	UnitedHealth Group Incorporated		
		00000	81-1347328				SCA-ND VBP, Inc.	DE	NI A	SC Affiliates, LLC	Ownership	100.000	UnitedHealth Group Incorporated		
		00000	47-4418919				SCA-New Jersey, LLC	DE	NI A	SC Affiliates, LLC	Ownership	100.000	UnitedHealth Group Incorporated		
		00000	47-1760663				SCA-Newport Beach, LLC	CA	NI A	SC Affiliates, LLC	Ownership	100.000	UnitedHealth Group Incorporated		-
		00000					Scanner Centromed S.A.	CHL	NI A	Administradora Médica Centromed S.A	Ownership	84.500	UnitedHealth Group Incorporated		2
		00000	62-1589343				SCA-Northeast Georgia Health, LLC	TN	NI A	SCA-Gainesville, LLC	Ownership	51.000	UnitedHealth Group Incorporated		1
		00000	62-1538850				SCA-Paoli, LLC	DE	NI A	SC Affiliates, LLC	Ownership	100.000	UnitedHealth Group Incorporated		
		00000	47-2785908				SCA-Phoenix, LLC	DE	NI A	SC Affiliates, LLC	Ownership	100.000	UnitedHealth Group Incorporated		
		00000	81-4304317				SCA-River Valley, LLC	DE	NIA NIA	SC Affiliates, LLC	Ownership	100.000	UnitedHealth Group Incorporated		
		00000	47-1647512 81-2963561				SCA-Rockville, LLC	FL DE	NIA	SC Affiliates, LLC	Ownership.	100.000	UnitedHealth Group Incorporated		
		00000	94-3138088				SCA-San Diego, Inc SCA-San Luis Obispo, LLC	DE	NIA	SC Affiliates, LLC	Ownership	100.000	UnitedHealth Group Incorporated UnitedHealth Group Incorporated		
		00000	47-1685878				SCA-Sand Lake, LLC	FL	NIA	SC Affiliates, LLC	Ownership.	100.000	UnitedHealth Group Incorporated		
		00000	88-0185362				SCA-Santa Rosa, Inc.	NV	NI A	SC Affiliates, LLC	Ownership	100.000	UnitedHealth Group Incorporated		
		00000	62-1179532				SCA-Shelby Development Corp.	TN	NI A	SC Affiliates, LLC	Ownership	100.000	UnitedHealth Group Incorporated		
		00000	81-3300613				SCA-Somerset, LLC	DE	NIA	SCA Surgery Holdings, LLC	Ownership	100.000	UnitedHealth Group Incorporated		1
		00000	22-3117714				SCA-South Jersey, LLC	DE	NI A	SC Affiliates, LLC	Ownership	100.000	UnitedHealth Group Incorporated		
							,,,			National Surgery Centers-Santa Monica, LLC					
		00000	20-3148262				SCA-Sovereign Santa Monica, LLC	DE	NI A	, , , , , , , , , , , , , , , , , , ,	Ownership	100.000	UnitedHealth Group Incorporated		
		00000	47-2676325				SCA-Sparta, LLC	DE	NI A	SC Affiliates, LLC	Ownership	100.000	UnitedHealth Group Incorporated		
		00000	47-4106989				SCA-St. Louis, LLC	MO	NI A	Surgical Health, LLC	Ownership	100.000	UnitedHealth Group Incorporated		
		00000	47-2890788				SCA-Wilson IIC	DE	NI A	SCA Surgery Holdings, LLC	Ownership	100.000	UnitedHealth Group Incorporated		
		00000	81-1159878				SCA-Winchester, LLC	DE	NI A	SC Affiliates, LLC	Ownership	100.000	UnitedHealth Group Incorporated		
		00000	62-1525777				SCA-Winter Park, Inc.	TN	NI A	SC Affiliates, LLC	Ownership	100.000	UnitedHealth Group Incorporated		
		00000	27-2635371	-			SCP Specialty Infusion, LLC	DE	NI A	BriovaRx Infusion Services, Inc.	Ownership	100.000	UnitedHealth Group Incorporated		
		00000	98-1097822				ScriptSwitch Limited	GBR	NI A	Optum UK Solutions Group Limited	Ownership	100.000	UnitedHealth Group Incorporated		
		00000	00 1000710				Ories Ormitae Internal II Co. (1.14)	DD4	NI A	Amil Assistência Médica Internacional S.A.	0	100 000	I la de alle a lei Constante de la constante d		
		00000	98-1202716				Seisa Serviços Integrados de Saúde Ltda	BRA	NI A	Comed Cove - Empress de Alematinante CIV	Ownership	100.000	UnitedHealth Group Incorporated		
		00000	98-1202716	1			Seisa Serviços Integrados de Saúde Ltda	BRA	NIA	Cemed Care - Empresa de Atendimento Clínico Geral Ltda.	Ownership.	0.000	UnitedHealth Group Incorporated		
		טטטטע	30-1202/10				ocisa serviços integrados de saude L(da	And	NI A	North American Medical Management -	Owner Strip	v.vv	on techearth droup incorporated		1
		00000	20-4763091				Senior Care Partners, Inc.	IL	NIA	Illinois. Inc.	Ownership.	100.000	UnitedHealth Group Incorporated		
		00000	27-1533951		0001487203		Serguinox Holdings LLC	DE	NI A	BriovaRx Infusion Services, Inc.	Ownership	100.000	UnitedHealth Group Incorporated		1
			1000001	1			Servicios de Entrenamiento en Competencias			S		130.000			1
		00000		1			Clínicas Ltda.	CHL	NIA	Clínica Santa María S.A.	Ownership	99.900	UnitedHealth Group Incorporated		
			1				Servicios de Entrenamiento en Competencias		I						
		00000	l	1			Clínicas Ltda.	CHL	NI A	Sociedad de Inversiones Santa María S.A	Ownership	0.100	UnitedHealth Group Incorporated		1
		00000					Servicios Integrados de Salud Ltda.	CHL	NI A	Clínica Dávila y Servicios Médicos S.A	Ownership	99.900	UnitedHealth Group Incorporated		
		00000	l				Servicios Integrados de Salud Ltda	CHL	NI A	Clínica Santa María S.A	Ownership	0.100	UnitedHealth Group Incorporated		ļ
		00000					Servicios Médicos Amed Quilpué S.A	CHL	NI A	Centromed Quilpué S.A.	Ownership	99.900	UnitedHealth Group Incorporated		
		00000					Servicios Médicos Amed Quilpué S.A		NI A	Laboratorios Médicos Amed Quilpué S.A	Ownership	0.100	UnitedHealth Group Incorporated		
		00000	ļ				Servicios Médicos Bío Bío Limitada	CHL	NI A	Clínica Bío Bío S.A.	Ownership	99.000	UnitedHealth Group Incorporated		
		00000					Servicios Médicos Bío Bío Limitada	CHL	NI A	Saden S.A.	Ownership	1.000	UnitedHealth Group Incorporated		

				1 71	V 1 1 1 1 1 1 1 1 1 1 1 1 1 1 1 1 1 1 1	~ - DL I AI	L OF INSURANC	<i>,</i>	IOLL	IIIO COMI ANI	SISILIVI				
1	2	3	4	5	6	7	8	9	10	11	12	13	14	15	16
								_			Type	If			
											of Control	Control			
											(Ownership,	is		Is an	
						Name of Constition			Deletion						
						Name of Securities		D	Relation-		Board,	Owner-		SCA	
						Exchange		Domi-	ship		Management,	ship		Filing	
		NAIC				if Publicly Traded	Names of	ciliary	to		Attorney-in-Fact,	Provide		Re-	
Group		Company	ID	Federal		(U.S. or	Parent, Subsidiaries	Loca-	Reporting	Directly Controlled by	Influence,	Percen-	Ultimate Controlling	quired?	
Code	Group Name	Code	Number	RSSD	CIK	International)	Or Affiliates	tion	Entity	(Name of Entity/Person)	Other)	tage	Entity(ies)/Person(s)	(Y/N)	*
		00000					Servicios Médicos Ciudad del Mar Ltda	CHL	NI A	Clínica Ciudad del Mar S.A.	Ownership	99.000	UnitedHealth Group Incorporated		
		00000					Servicios Médicos Ciudad del Mar Ltda	CHL	NI A	Saden S.A.	Ownership	1.000	UnitedHealth Group Incorporated		
		00000					Servicios Médicos Santa María Limitada	CHL	NI A	Sociedad de Inversiones Santa María S.A	Ownership	99.176	UnitedHealth Group Incorporated		
		00000					Servicios Médicos Santa María Limitada	CHL	NI A	Clínica Santa María S.A	Ownership	0.824	UnitedHealth Group Incorporated		
		00000					Servicios Médicos Vespucio Ltda	<u>.</u> CHL	NI A	Clínica Vespucio S.A	Ownership	99.000	UnitedHealth Group Incorporated		
		00000					Servicios Médicos Vespucio Ltda	CHL	NI A	Saden S.A.	Ownership	1.000	UnitedHealth Group Incorporated		
		00000	45-4233576				SharedClarity LLC	DE	NI A	United HealthCare Services, Inc.	Ownership	100.000	UnitedHealth Group Incorporated		
		00000	58-1978974				SHC Atlanta, LLC	DE	NI A	Surgical Health, LLC	Ownership	100.000	UnitedHealth Group Incorporated		
		00000	58-2013443				SHC Austin, Inc.	TX	NI A	Surgical Health, LLC	Ownership	100.000	UnitedHealth Group Incorporated		
		00000	58-2062812				SHC Hawthorn, Inc.	<u>I</u> L	NIA	Surgical Health, LLC	Ownership	100.000	UnitedHealth Group Incorporated		
		00000	58-2101924				SHC Melbourne, Inc.	FL	NIA	Surgical Health, LLC	Ownership	100.000	UnitedHealth Group Incorporated		
		00000	62-1223273				Shelby Surgery Properties, Inc.	TN	NI A	SC Affiliates, LLC	Ownership	100.000	UnitedHealth Group Incorporated		
0707	Heidelle Ide Occur Income to 1	71400	94-0734860				Sierra Health and Life Insurance Company,	NV	IA	Sierra Health Services. Inc.	Ownership	100.000	Heidelle Ide Const. Incom. and I		
0/0/	UnitedHealth Group Incorporated	71420			000754009			NV					UnitedHealth Group Incorporated		
		00000	88-0200415	00	J00754009		Sierra Health Services, Inc.		NIA	UnitedHealthcare, Inc.	Ownership	100.000	UnitedHealth Group Incorporated		
		00000	88-0254322 88-0385705				Sierra Health-Care Options, Inc.	NV	NIA	Sierra Health Services, Inc	Ownership	100.000	UnitedHealth Group Incorporated		
		0000	88-0264562				Sierra Nevada Administrators, Inc.	NV	NIA	Sierra Health Services, Inc.	Ownership	100.000	UnitedHealth Group Incorporated UnitedHealth Group Incorporated		
		00000	00-0204302				Sistema de Administración Hospitalaria S.A.C.	INV	NI A	Sterra Hearth Services, Inc.	Owner Sirrp	100.000	on teunearth droup incorporated		
		00000					Sistema de Administración hospitataria S.A.C.	PER	NIA	Pacífico S.A. Entidad Prestadora de Salud	Ownership.	99.870	UnitedHealth Group Incorporated		4
		00000					Sociedad de Inversiones Santa María S.A	ren	NIA	Clínica Santa María S.A.	Ownership	99.743	UnitedHealth Group Incorporated		
		00000					Sociedad de Inversiones Santa María S.A.	CHL	NIA	Clínica Dávila y Servicios Médicos S.A.	Ownership	0.257	UnitedHealth Group Incorporated		
		00000					Sociedad Editorial para la Ciencia Limitada	COL	NIA	Banmédica S.A.	Ownership	76.290	UnitedHealth Group Incorporated		2
		00000	20-8433398				Somerset Outpatient Surgery, L.L.C.	NJ	NIA	SCA-Somerset. LLC	Ownership	59.999	UnitedHealth Group Incorporated		1
		00000	88-0201420				Southwest Medical Associates, Inc.	NV	NIA	Sierra Health Services, Inc.	Ownership	100.000	UnitedHealth Group Incorporated		
		00000	38-2609888				Southwest Michigan Health Network Inc.	MI	NIA	UnitedHealthcare, Inc.	Ownership	100.000	UnitedHealth Group Incorporated		
		00000	36-4369359				Southwest Surgery Center, LLC	IL	NI A	SCA-Mokena, LLC	Ownership	60.000	UnitedHealth Group Incorporated		1
							Southwest Surgical Center of Bakersfield,			Bakersfield Physicians Plaza Surgical					
		00000	77-0458353				L.P		NI A	Center, L.P.	Ownership	99.000	UnitedHealth Group Incorporated		28
		00000	75-2516426				Space Coast Surgical Center, Ltd.	FL	NI A	SCA-Merritt, LLC	Ownership	50.080	UnitedHealth Group Incorporated		29
		00000	55-0790742				Specialists in Urology Surgery Center, LLC	FL	NI A	SCA Specialists of Florida, LLC	Ownership	60.000	UnitedHealth Group Incorporated		1
		00000	41-1921983				Specialty Benefits, LLC	DE	NI A	United HealthCare Services, Inc.	Ownership	100.000	UnitedHealth Group Incorporated		
		00000	20-3412545				Specialty Surgical Center, LLC	NJ	NI A	SCA-Sparta, LLC	Ownership	57.449	UnitedHealth Group Incorporated		1
		00000	71-0886811				Spectera of New York, IPA, Inc	NY	NI A	Spectera, Inc.	Ownership	100.000	UnitedHealth Group Incorporated		
		00000	52-1260282				Spectera, Inc.	MD	NI A	Specialty Benefits, LLC	Ownership	100.000	UnitedHealth Group Incorporated		
		00000	81-1387232				SPINETRACK 20/20 Inc.	CA	NI A	SCA-ND VBP, Inc.	Ownership	100.000	UnitedHealth Group Incorporated		
		00000					Sports and Spinal Physical Therapy, Inc	DC	NI A	Orthology, Inc.	Ownership	100.000	UnitedHealth Group Incorporated		
		00000	46-5587702				Spotlite, Inc.	DE	NI A	Rally Health, Inc.	Ownership	100.000	UnitedHealth Group Incorporated		
		00000	62-1770924				SRPS, LLC	DE	NI A	P2 Lower Acquisition, LLC	Ownership	100.000	UnitedHealth Group Incorporated	ļ	
		00000	41-1348916				St. Cloud Surgical Center, LLC	DE	NI A	Surgery Center Holding, LLC	Ownership	100.000	UnitedHealth Group Incorporated		
		00000	20-1211544				Stonegate Surgery Center, L.P.	TX	NIA	SCA Stonegate Holdings, LLC	Ownership	52.440	UnitedHealth Group Incorporated		30
		00000	27-2944223				Streamlines Health, LLC	MN	NIA	Savvysherpa, LLC	Ownership	100.000	UnitedHealth Group Incorporated		
		00000	06-1082848				SunSurgery, LLC	DE	NIA	Surgical Care Affiliates, LLC	Ownership	100.000	UnitedHealth Group Incorporated		
		00000	62-1739361				Surgery Center Holding, LLC	DE	NI A	Surgical Care Affiliates, LLC	Ownership	100.000	UnitedHealth Group Incorporated	1	-
		00000	45-0581955 62-1509341				Surgery Center of Athens, LLC	GA	NIA NIA	Athens ASC Holdings, LLC	Ownership	100.000	UnitedHealth Group Incorporated		-
		00000	62-1509341				Surgery Center of Boca Raton, Inc.	FL TN	NIA	SCA of Clarksville, Inc.	Ownership	51.000	UnitedHealth Group Incorporated		31
		00000	63-1214140				Surgery Center of Clarksville, L.P.	DE	NIA	SC Affiliates, LLC	Ownership	100.000	UnitedHealth Group Incorporated UnitedHealth Group Incorporated		1
		00000	42-1166764				Surgery Center of Colorado Springs, LLC Surgery Center of Des Moines, LLC	DE	NIA	Surgery Center Holding, LLC	Ownership	100.000	UnitedHealth Group Incorporated	1	1
		00000	72-1349752				Surgery Center of Easton, LLC	DE	NIA	SC Affiliates, LLC	Ownership	100.000	UnitedHealth Group Incorporated		
		00000	62-1179537				Surgery Center of Easton, LLC	DE	NIA	SC Affiliates, LLC	Ownership	100.000	UnitedHealth Group Incorporated	l	-
		00000	63-1231944				Surgery Center of Maui, LLC	DE	NIA	SC Affiliates, LLC	Ownership	100.000	UnitedHealth Group Incorporated		1
		00000	63-1194204				Surgery Center of Muskogee, LLC	DE	NIA	SC Affiliates, LLC	Ownership	100.000	UnitedHealth Group Incorporated		-
		00000	11-3701564				Surgery Center of Rockville, L.L.C.	MD	NIA	SCA-Rockville, LLC	Ownership	59.000	UnitedHealth Group Incorporated		1
			1 1 1 -01 0 100 4				TOUT GOT Y COULT UT THOUSEN THE TENT OF TH		L INI /L	OUR HOURY HIE, LLU	I OMITOLOGITY		IOIII LOUIDAILII UIUUD IIIOUIDUIALEU		

				FA		A - DE I AI	L OF INSURANC	, C T	TOLL	HING COMPAIN I	SISIEIVI				
1	2	3	4	5	6	7	8	9	10	11	12	13	14	15	16
											Type	If		'	
											of Control	Control		'	
											(Ownership,	is		ls an	
						Name of Securities			Relation-		Board,	Owner-		SCA	
						Exchange		Domi-	ship		Management,	ship		Filina	
		NAIC				if Publicly Traded	Names of	ciliary	to		Attorney-in-Fact,	Provide		Re-	
Group		Company	ID	Federal		(U.S. or	Parent, Subsidiaries	Loca-	Reporting	Directly Controlled by	Influence,	Percen-	Ultimate Controlling	quired?	
Code	Group Name	Code	Number	RSSD	CIK	International)	Or Affiliates	tion	Entity	(Name of Entity/Person)	Other)	tage	Entity(ies)/Person(s)	(Y/N)	*
Code	Gloup Name	00000	63-1212214	NOOD	CIR	international)	Surgery Center of Southern Pines, LLC	DE	NIA	Surgery Center Holding, LLC	Ownership	100.000	UnitedHealth Group Incorporated	(1/11)	+
		00000	63-1184216				Surgery Center of Summerlin, LLC	DE	NIA	SC Affiliates, LLC	Ownership	100.000	UnitedHealth Group Incorporated		
		00000	62-1491963				Surgery Center of Vero Beach, Inc.	TN	NIA	Surgical Health, LLC	Ownership	100.000	UnitedHealth Group Incorporated		
		00000	26-1767806				Surgery Center of Wilson, LLC	NC	NIA	SCA-Wilson, LLC	Ownership	76.450	UnitedHealth Group Incorporated		1
							Surgery Centers of Des Moines, Ltd., an Iowa						direction of the control of the cont		
		00000	36-3562598				Limited Partnership	IA	NI A	Surgery Center of Des Moines, LLC	Ownership	51.000	UnitedHealth Group Incorporated		32
		00000	68-0282268				Surgery Centers-West Holdings, LLC	DE	NI A	Surgical Care Affiliates, LLC	Ownership	100.000	UnitedHealth Group Incorporated		
							Surgical Care Affiliates Political Action							'	
		00000	33-1187498	.			Committee	AL	NI A	Surgical Care Affiliates, LLC	Ownership	100.000	UnitedHealth Group Incorporated		ļ ¹
		00000	20-8922307				Surgical Care Affiliates, LLC	DE	NI A	SCAI Holdings, LLC	Ownership	100.000	UnitedHealth Group Incorporated		
		00000	46-2971080	-			Surgical Care Partners of Melbourne, LLC	DE	NI A	SHC Melbourne, Inc.	Ownership	68.327	UnitedHealth Group Incorporated		1
				1			Surgical Center of South Jersey, Limited				L			1 '	1
		00000	22-2709324	-			Partnership	NJ	NI A	SCA-South Jersey, LLC	Ownership	51.000	UnitedHealth Group Incorporated		32
		00000	63-1138507 58-1997354				Surgical Center of Tuscaloosa Holdings, LLC.	AL	NI A	Surgical Care Affiliates, LLC	Ownership	100.000	UnitedHealth Group Incorporated		
		00000	58-1997354 58-1941168				Surgical Health of Orlando, Inc.	FL	NI A	Surgical Health, LLC	Ownership	100.000	UnitedHealth Group Incorporated		
		00000	26-5429310				Surgical Holdings, Inc.	DE	NI A NI A	Surgical Care Affiliates, LLC Surgical Care Affiliates, LLC	Ownership	100.000	UnitedHealth Group Incorporated UnitedHealth Group Incorporated		
		00000	27-0168681				Surgical Hospital Holdings of Oklahoma, LLC	DE	NIA	SCA Surgery Holdings, LLC	Ownership	100.000	UnitedHealth Group Incorporated		
		90000	21-0100001				Surgical hospital horumgs of oktaholia, LEC .	UL		Surgical Hospital Holdings of Oklahoma, LL		100.000	on tealeatti aroup moorporateu		
		00000	73-1521890				Surgical Hospital of Oklahoma, L.L.C.	0K	NIA	ourgreat hospital horarings of oktanoma, LL	Ownership	56.000	UnitedHealth Group Incorporated	'	1
		00000	75-2157730				Surgicare of Belleville, LLC	DE	NIA	Surgery Center Holding, LLC	Ownership	100.000	UnitedHealth Group Incorporated		
		00000	64-0629000				Surgicare of Jackson, LLC	DE	NIA	Surgery Center Holding, LLC	Ownership	100.000	UnitedHealth Group Incorporated		
		00000	75-2287141				Surgicare of Joliet, Inc.	IL	NI A	Surgery Center Holding, LLC	Ownership	100.000	UnitedHealth Group Incorporated		
		00000	75-2501191				Surgicare of La Veta, Inc.	CA	NI A	Surgery Centers-West Holdings, LLC	Ownership	100.000	UnitedHealth Group Incorporated		
		00000	41-1437636				Surgicare of Minneapolis, LLC	DE	NI A	Surgery Center Holding, LLC	Ownership	100.000	UnitedHealth Group Incorporated		
							Surgicare of Minneapolis, Ltd., a Minnesota							'	
		00000	41-1624905				Limited Partnership	MN	NI A	Surgicare of Minneapolis, LLC	Ownership	50.000	UnitedHealth Group Incorporated		33
		00000	75-2459713				Surgicare of Mobile, LLC	DE	NI A	Surgery Center Holding, LLC	Ownership	100.000	UnitedHealth Group Incorporated		
		00000	75-2448926				Surgicare of Oceanside, Inc.	CA	NI A	Surgery Center Holding, LLC	Ownership	100.000	UnitedHealth Group Incorporated		
		00000	75-2184730				Surgicare of Owensboro, LLC	DE	NI A	Surgery Center Holding, LLC	Ownership	100.000	UnitedHealth Group Incorporated		
		00000	75-2200171 95-3329855				Surgicare of Salem, LLC Surgicenters of Southern California, Inc	CA	NIA NIA	Surgery Center Holding, LLC	Ownership	100.000 100.000	UnitedHealth Group Incorporated UnitedHealth Group Incorporated		
		00000	46-1536748				Symphonix Health Holdings, LLC	DE	NIA	United HealthCare Services, Inc.	Ownership	100.000	UnitedHealth Group Incorporated		-
0707	UnitedHealth Group Incorporated	84549	38-2044243				Symphonix Health Insurance, Inc.	IL	IA	Symphonix Health Holdings, LLC	Ownership	100.000	UnitedHealth Group Incorporated		
	on tealearth aroup meorperatea	00000	47-4751035				TeamWD Holdings. Inc.	DE	NIA	AmeriChoice Corporation	Ownership.	100.000	UnitedHealth Group Incorporated		
		00000	47-4850893				TeamWD lowa, Inc.	DE	NIA	TeamMD Holdings, Inc.	Ownership	100.000	UnitedHealth Group Incorporated		
		00000	35-2584893				TeamMD Physicians of Texas, Inc.	TX	NI A	TeamMD Holdings, Inc.	Ownership.	100.000	UnitedHealth Group Incorporated		
		00000	30-0445773	.			TeamMD Physicians, P.C.	IA	NI A	TeamMD lowa, Inc.	Ownership	100.000	UnitedHealth Group Incorporated		
		00000					Tecnologías de Información en Salud S.A	CHL	NI A	Clínica Dávila y Servicios Médicos S.A	Ownership	50.000	UnitedHealth Group Incorporated		
		00000	ļ				Tecnologías de Información en Salud S.A	CHL	NI A	Clínica Santa María S.A.	Ownership	50.000	UnitedHealth Group Incorporated		!
		00000					The Advisory Board (Chile) SpA	<u>C</u> HL	NI A	The Advisory Board Company	Ownership	100.000	UnitedHealth Group Incorporated		
		00000	52-1468699	-			The Advisory Board Company	DE	NI A	OptumInsight, Inc.	Ownership	100.000	UnitedHealth Group Incorporated		
		00000	56-1970224		0001284028		The Lewin Group, Inc.	NC	NI A	Optum Public Sector Solutions, Inc.	Ownership	100.000	UnitedHealth Group Incorporated		
		00000	72-1349755	-			The Surgery Center of Easton, L.P.	TN	NI A	Surgery Center of Easton, LLC	. Ownership	57.000	UnitedHealth Group Incorporated		34
		00000	26-1479919				Thomas Johnson Surgery Center, LLC	MD	NI A	SCA-Frederick, LLC	Ownership	60.000	UnitedHealth Group Incorporated		1
		00000	77-0367271	-			Thousand Oaks Endoscopy Center, LLC	CA DE	NI A NI A	Endoscopy Center Affiliates, Inc.	Ownership	56.400	UnitedHealth Group Incorporated		1
		00000	25-1825549 63-1194203				Three Rivers Holdings, Inc.	UE	NI A NI A	AmeriChoice Corporation	Ownership	100.000	UnitedHealth Group Incorporated UnitedHealth Group Incorporated		35
		00000	59-3143128	1			Three Rivers Surgical Care, L.P Tmesys, LLC	FL	NI A NI A	PMSI Holdings, LLC	Ownership	100.000	UnitedHealth Group Incorporated		cc
		0000	00 0170120				imoojo, LEV			Esho — Empresa de Serviços Hospitalares	omioi oni p		om touriour til Group Illourpulateu		
		00000	98-1287904	1			Topimagem Diagnóstico por Imagem Ltda.	BRA	NIA	S.A.	Ownership	89.000	UnitedHealth Group Incorporated	1 '	2
		00000	52-1431155				Travel Express Incorporated	MD	NIA	FrontierMEDEX. Inc.	Ownership	100.000	UnitedHealth Group Incorporated		
		00000	47-5088596				TriMed, LLC	UT	NI A	National MedTrans, LLC	Ownership	100.000	UnitedHealth Group Incorporated		
		00000	46-5530255				Trio Motion, LLC	DE	NI A	Savvysherpa, LLC	Ownership		UnitedHealth Group Incorporated		

				PA	KI 1	A - DE I AI	L OF INSURANCE		JOLL	ING COMPANT	9191EIVI				
1	2	3	4	5	6	7	8	9	10	11	12	13	14	15	16
											Type	If			
											of Control	Control] ,
											(Ownership,	is		ls an] ,
						Name of Securities			Relation-		Board,	Owner-		SCA] ,
						Exchange		Domi-	ship		Management,	ship		Filing] ,
		NAIC				if Publicly Traded	Names of	ciliary	to		Attorney-in-Fact,	Provide		Re-] ,
Group		Company	ID	Federal		(U.Ś. or	Parent, Subsidiaries	Loca-	Reporting	Directly Controlled by	Influence,	Percen-	Ultimate Controlling	quired?] ,
Code	Group Name	Code	Number	RSSD	CIK	International)	Or Affiliates	tion	Entity	(Name of Entity/Person)	Other)	tage	Entity(ies)/Person(s)	(Y/N)	*
		00000	94-3077084				U.S. Behavioral Health Plan, California	CA	IA	United Behavioral Health	Ownership	100.000	UnitedHealth Group Incorporated		
		00000	98-1388279				UHC Finance (Ireland) Unlimited Company	IRL	NI A	UHCFI LLC	Ownership	100.000	UnitedHealth Group Incorporated		
		00000	98-1113428				UHC Global Health Services BC Ltd.	CAN	NI A	UnitedHealthcare Global Canada Limited	Ownership	100.000	UnitedHealth Group Incorporated		.
		00000	41-1913059				UHC International Services, Inc.	DE	NI A	UnitedHealth Group Incorporated	Ownership	100.000	UnitedHealth Group Incorporated		
		00000	95-2931460		0001225831		UHC of California	CA	IA	United HealthCare Services, Inc.	Ownership	100.000	UnitedHealth Group Incorporated		
		00000	82-3143073				UHCFI LLC	DE	NI A	OptumRx, Inc	Ownership	100.000	UnitedHealth Group Incorporated		
		00000	98-1103713				UHCG - FZE	ARE	NIA	Limited	Ownership	100.000	UnitedHealth Group Incorporated		
		00000	98-1372063				UHCG Holdings (Ireland) Limited	IRL	NIA	United HealthCare Services, Inc.	Ownership	100.000	UnitedHealth Group Incorporated		
		00000	98-1372064				UHCG Services (Ireland) Limited	IRL	NIA	UHCG Holdings (Ireland) Limited	Ownership.	100.000	UnitedHealth Group Incorporated		<u> </u>
							(1.1.1.1.1.1.1.1.1.1.1.1.1.1.1.1.1.1.1.			Polar II Fundo de Investimento em			The state of the s		
		00000	98-1122490				UHG Brasil Participações S.A.	BRA	NI A	Participações Multiestrategia	Ownership	100.000	UnitedHealth Group Incorporated		ļl
		00000	41-1921008	.	.		UHIC Holdings, Inc.	DE	NI A	United HealthCare Services, Inc.	Ownership	100.000	UnitedHealth Group Incorporated		ļl
		00000	39-1995276				UMR, Inc.	DE	NI A	United HealthCare Services, Inc	Ownership	100.000	UnitedHealth Group Incorporated		
		00000					Unidad Médica Diagnóstico S.A		NI A	Colmedica Medicina Prepagada	Ownership		UnitedHealth Group Incorporated		2
0707	UnitedHealth Group Incorporated	91529	52-1996029				Unimerica Insurance Company	WI	IA	OptumHealth Holdings, LLC	Ownership	100.000	UnitedHealth Group Incorporated		
0707		44500	04 0007440				Unimerica Life Insurance Company of New York	NY			0 1:	400.000] ,
0707	UnitedHealth Group Incorporated	11596	01-0637149					NY PA	IA NIA	UnitedHealthcare Insurance Company Three Rivers Holdings, Inc	Ownership	100.000	UnitedHealth Group Incorporated		
		00000	. 25-1877716 20-5917714				Unison Administrative Services, LLCUnison Health Plan of Delaware, Inc.	DE	NIA	Three Rivers Holdings, Inc.	Ownership	100.000	UnitedHealth Group Incorporated UnitedHealth Group Incorporated		·
		00000	94-2649097				United Behavioral Health	CA	NIA	OptumHealth Holdings, LLC	Ownership	100.000	UnitedHealth Group Incorporated		
			2043037				United Behavioral Health of New York, I.P.A.,	Un		optumicartir norumgs, LLo	owner arrip		on tourearth droup moorporated		
		00000	41-1868911				Inc.	NY	NI A	United Behavioral Health	Ownership	100.000	UnitedHealth Group Incorporated		<u> </u>
		00000	41-1941615				United Health Foundation	MN	NI A	UnitedHealth Group Incorporated	Ownership.	100.000	UnitedHealth Group Incorporated		
		00000	41-1289245	. 3410132	0001310133		United HealthCare Services, Inc.	MN	UDP	UnitedHealth Group Incorporated	Ownership	100.000	UnitedHealth Group Incorporated		
							United Resource Networks IPA of New York,] ,
		00000	30-0318238				Inc.	NY	NI A	OptumHealth Care Solutions, LLC	Ownership	100.000	UnitedHealth Group Incorporated		
		00000	01-0538317	4005044	0000704700	N V I OI I E I	UnitedHealth Advisors, LLC	ME	NIA	United HealthCare Services, Inc.	Ownership	100.000	UnitedHealth Group Incorporated		
		00000	41-1321939	4665014	0000731766	New York Stock Exchange	UnitedHealth Group Incorporated	DE	UIP		-	-			
		00000					UnitedHealth Group International Finance (Ireland) Unlimited Company	IRL	NIA	UnitedHealthcare Europe S.á r.I.	Ownership	100.000	UnitedHealth Group Incorporated] ,
		00000	98-1079826				UnitedHealth Group International GP	CYM	NIA	UnitedHealth Group Incorporated	Ownership	100.000	UnitedHealth Group Incorporated		
		00000	98-1080118				UnitedHealth Group International L.P.	CYM	NIA	UnitedHealth Group Incorporated	Ownership.	100.000	UnitedHealth Group Incorporated		
		00000	46-3311984				UnitedHealth Group Ventures, LLC	DE	NIA	UnitedHealth Group Incorporated	Ownership	100.000	UnitedHealth Group Incorporated		
		00000	41-1917398				UnitedHealth International, Inc.	DE	NI A	UnitedHealth Group Incorporated	Ownership	100.000	UnitedHealth Group Incorporated		
						1	UnitedHealth Military & Veterans Services,		1				1		
		00000	26-2574977				LLC	DE	NI A	United HealthCare Services, Inc.	Ownership	100.000	UnitedHealth Group Incorporated		l
ļ		00000	98-0559902	·			UnitedHealth UK Limited	GBR	NI A	Optum Solutions UK Holdings Limited	Ownership	100.000	UnitedHealth Group Incorporated		l
0707	UnitedHealth Group Incorporated	95174	33-0115163		0001225840		UnitedHealthcare Benefits of Texas, Inc.	TX	IA	United HealthCare Services, Inc.	Ownership	100.000	UnitedHealth Group Incorporated		·
		00000	47-3221444	1			UnitedHealthcare Benefits Plan of California	CA		United HealthCare Services, Inc.	Ownership	100.000	United to Cross Incorporated		
		00000	47-3221444				UnitedHealthcare Community Plan of	UA	IA	United Healthcare Services, Inc.	Uwnership		UnitedHealth Group Incorporated		
		00000	46-4348775				California. Inc.	CA	14	United HealthCare Services, Inc	Ownership.	100.000	UnitedHealth Group Incorporated] ,
			140 4040770				UnitedHealthcare Community Plan of Georgia,	Un		on tea hearthoare dervices, me.	Owner strip		on tourearth droup moorporated		
0707	UnitedHealth Group Incorporated	13168	26-2688274				Inc.	GA	IA	AmeriChoice Corporation	Ownership.	100.000	UnitedHealth Group Incorporated		J
							UnitedHealthcare Community Plan of Ohio, Inc.			,	,				
0707	UnitedHealth Group Incorporated	12323	56-2451429	.				H	IA	Three Rivers Holdings, Inc.	Ownership	100.000	UnitedHealth Group Incorporated		ļl
				1			UnitedHealthcare Community Plan of Texas,								
	UnitedHealth Group Incorporated	11141	91-2008361				L.L.C	TX	IA	Ovations, Inc.	Ownership	100.000	UnitedHealth Group Incorporated		
9707	UnitedHealth Group Incorporated	95467	38-3204052				UnitedHealthcare Community Plan, Inc.	MI	IA	AmeriChoice Corporation	Ownership	100.000	UnitedHealth Group Incorporated		·
1		00000	00 1000001			1	UnitedHealthcare Consulting & Assistance	OLBI	NI A	Indianally Iabres, Ind. 12 1 1 5 2	0	100 000	Heiden Heiden Connection		1
		00000	98-1200034 98-1199879	-			Service (Beijing) Co., Ltd.	CHN LUX	NIA	UnitedHealthcare International B.V UnitedHealthcare International S.á r.l.	Ownership	100.000	UnitedHealth Group Incorporated UnitedHealth Group Incorporated		
		00000	98-1199879				UnitedHealthcare Europe S.á r.l UnitedHealthcare Global Canada Limited	LUX	NIA	UnitedHealthcare International I S.a r.i.	Ownership	100.000	UnitedHealth Group Incorporated		
		טטטעע	30-1104429				join teuneartheare Ground Canada Limited	VAIV		jointeumeartheare miternational i D.V	- Lowingt 2011h				4

	PARI 1A - DEIAIL OF INSURANCE HOLDING COMPANY SYSTEM 1														
1	2	3	4	5	6	7	8	9	10	11	12	13	14	15	16
											Type	If			
											of Control	Control			
											(Ownership,	is		Is an	
						Name of Securities			Relation-		Board,	Owner-		SCA	
						Exchange		Domi-	ship		Management,	ship		Filing	
		NAIC				if Publicly Traded	Names of	ciliary	to		Attorney-in-Fact,	Provide		Re-	
Group		Company	ID	Federal		(U.S. or	Parent, Subsidiaries	Loca-	Reporting	Directly Controlled by	Influence,	Percen-	Ultimate Controlling	quired?	
Code	Group Name	Code	Number	RSSD	CIK	International)	Or Affiliates	tion	Entity	(Name of Entity/Person)	Other)	tage	Entity(ies)/Person(s)	(Y/N)	*
							UnitedHealthcare Global Medical (UK) Limited					400 000			
		00000 00000	98-1029201 98-1099116				UnitedHealthcare India Private Limited	GBR	NI A NI A	UnitedHealthcare International I B.V UnitedHealthcare International II B.V	Ownership	100.000 99.994	UnitedHealth Group Incorporated UnitedHealth Group Incorporated		
		00000	98-1099116				UnitedHealthcare India Private Limited	IND		UnitedHealth International, Inc.	Ownership	0.007	UnitedHealth Group Incorporated		
0707	UnitedHealth Group Incorporated	79413	36-2739571				UnitedHealthcare Insurance Company	CT	IA	UHIC Holdings, Inc.	Ownership	100.000	UnitedHealth Group Incorporated		
			1				UnitedHealthcare Insurance Company of								
0707	UnitedHealth Group Incorporated	60318	36-3800349				Illinois	IL	IA	UnitedHealthcare Insurance Company	Ownership	100.000	_UnitedHealth Group Incorporated		
							UnitedHealthcare Insurance Company of New								
0707	UnitedHealth Group Incorporated	60093	11-3283886				York	NY	IA	UnitedHealthcare Insurance Company	Ownership	100.000	UnitedHealth Group Incorporated		
0707	UnitedHealth Group Incorporated	12231	20-1902768				UnitedHealthcare Insurance Company of the River Vallev	ш	1.4	UnitedHealthcare Services Company of the River Valley. Inc.	Ownership	100.000	UnitedHealth Group Incorporated		
10101	oniteumearth Group incorporated	12231	20-1902/00				UnitedHealthcare Insurance Designated	L	IA	Hiver variey, Inc.	Owner Ship				
		00000	98-1372065				Activity Company	IRL	NIA	UHCG Holdings (Ireland) Limited	Ownership	100.000	UnitedHealth Group Incorporated		
		00000	86-0618309				UnitedHealthcare Integrated Services, Inc	AZ	IA	Ovations, Inc.	Ownership	100.000	UnitedHealth Group Incorporated		
		00000	41-1988797				UnitedHealthcare International Asia, LLC	DE	NI A	UnitedHealth Group Incorporated	Ownership	100.000	UnitedHealth Group Incorporated		
		00000	98-1100512				UnitedHealthcare International I B.V	NLD	NI A	UnitedHealth Group International L.P	Ownership	100.000	_UnitedHealth Group Incorporated		
										UnitedHealthcare International VI S.à r.l.					
		00000	98-1079595				UnitedHealthcare International I S.á r.l	LUX	NI A		Ownership	100.000	UnitedHealth Group Incorporated		
		00000	98-1100980				UnitedHealthcare International II B.V	NLD	NI A	OptumHealth International B.V UnitedHealthcare International VI S.à r.l.	Ownership	100.000	UnitedHealth Group Incorporated		
		00000	98-1079459				UnitedHealthcare International II S.á r.l	LUX	NIA	oniteunearthcare international vi 3.a i.i.	Ownership	100.000	UnitedHealth Group Incorporated		
		00000	98-1340853				UnitedHealthcare International III B.V.	NLD	NIA	UnitedHealthcare Europe S.á r.I.	Ownership	100.000	UnitedHealth Group Incorporated	-	
		00000	98-1077436				UnitedHealthcare International III S.á r.l.	_LUX	NI A	Optum Services (Ireland) Limited	Ownership	69.999	UnitedHealth Group Incorporated		
										UnitedHealthcare International II S.á r.l.					
		00000	98-1077436				UnitedHealthcare International III S.á r.l	LUX	NI A		Ownership	30.001	UnitedHealth Group Incorporated		
		00000	98-1372054				UnitedHealthcare International IV B.V.	NLD	NI A	UnitedHealthcare International V S.á r.l.	Ownership	100.000	UnitedHealth Group Incorporated		
		00000	98-1080926				UnitedHealthcare International IV S.á r.l	LUX	NI A	UnitedHealthcare International IV B.V UnitedHealth Group International Finance	Ownership	100.000	UnitedHealth Group Incorporated		
		00000	98-1387355				UnitedHealthcare International IX S.à r.l	LUX	NI A	(Ireland) Unlimited Company	Ownership	100.000	UnitedHealth Group Incorporated		
			100 100/000				officerioare filedia fix o.a f.f.			UnitedHealthcare International III S.á r.l.	omici di i p		on toursal the droup most portatou	-	
		00000	98-1257473				UnitedHealthcare International V S.á r.l	LUX	NI A		Ownership	100.000	_ UnitedHealth Group Incorporated		
		00000	98-1372058				UnitedHealthcare International VI S.à r.I	LUX	NI A	UnitedHealth Group International L.P	Ownership	100.000	_UnitedHealth Group Incorporated		
		00000	98-1372060				UnitedHealthcare International VII S.à r.l.	LUX	NI A	UnitedHealth Group International L.P.	Ownership	100.000	UnitedHealth Group Incorporated		
		00000	98-1372062				UnitedHealthcare International VIII S.à r.I.	LUX	NI A	UnitedHealthcare International VII S.à r.I.	O-manahi-	100.000	United the Cray Incorporated		
0707	UnitedHealth Group Incorporated	97179	86-0207231				UnitedHealthcare Life Insurance Company	LUX	ΙΔ ΙΔ	Golden Rule Financial Corporation	Ownership	100.000	UnitedHealth Group Incorporated UnitedHealth Group Incorporated	-	
	UnitedHealth Group Incorporated	95784	63-0899562				UnitedHealthcare of Alabama, Inc.	AL	IA	UnitedHealthcare, Inc.	Ownership.	100.000	UnitedHealth Group Incorporated		
	UnitedHealth Group Incorporated	96016	86-0507074				UnitedHealthcare of Arizona, Inc.	AZ	IA	UnitedHealthcare, Inc.	Ownership	100.000	UnitedHealth Group Incorporated	.	
0707	UnitedHealth Group Incorporated	95446	63-1036819				UnitedHealthcare of Arkansas, Inc	AR	IA	UnitedHealthcare, Inc.	Ownership	100.000	UnitedHealth Group Incorporated		
	UnitedHealth Group Incorporated	95090	84-1004639				UnitedHealthcare of Colorado, Inc	CO	IA	UnitedHealthcare, Inc.	Ownership	100.000	UnitedHealth Group Incorporated	.	l
	UnitedHealth Group Incorporated	95264	59-1293865				UnitedHealthcare of Florida, Inc.	FL	IA	UnitedHealthcare, Inc.	Ownership	100.000	UnitedHealth Group Incorporated		
	UnitedHealth Group Incorporated	95850 95776	58-1653544				UnitedHealthcare of Georgia, Inc.	GA	IA	UnitedHealthcare, Inc.	Ownership	100.000	UnitedHealth Group Incorporated		·
	UnitedHealth Group Incorporated UnitedHealth Group Incorporated	95776	36-3280214 62-1240316				UnitedHealthcare of Illinois, Inc UnitedHealthcare of Kentucky, Ltd	IL	ΙΑΙΑ	UnitedHealthcare, Inc United HealthCare Services, Inc	Ownership	94.180	UnitedHealth Group Incorporated UnitedHealth Group Incorporated	-	36
	UnitedHealth Group Incorporated	96644	62-1240316				UnitedHealthcare of Kentucky, Ltd	KY	IA	United Healthcare, Inc.	Owner Ship	5.820	UnitedHealth Group Incorporated	-	36
	UnitedHealth Group Incorporated	95833	72-1074008				UnitedHealthcare of Louisiana, Inc.	LA	IA	UnitedHealthcare, Inc.	Ownership	100.000	UnitedHealth Group Incorporated		
	UnitedHealth Group Incorporated	95716	63-1036817				UnitedHealthcare of Mississippi, Inc.	MS	IA	UnitedHealthcare, Inc.	Ownership	100.000	UnitedHealth Group Incorporated		
	UnitedHealth Group Incorporated	95149	05-0413469				UnitedHealthcare of New England, Inc	RI	RE	United HealthCare Services, Inc	Ownership	100.000	UnitedHealth Group Incorporated	.	l
	UnitedHealth Group Incorporated	13214	26-2697886				UnitedHealthcare of New Mexico, Inc.	NM	IA	UnitedHealthcare Insurance Company	Ownership	100.000	UnitedHealth Group Incorporated	-	ļ
	UnitedHealth Group Incorporated	95085 95103	06-1172891				UnitedHealthcare of New York, Inc UnitedHealthcare of North Carolina. Inc.	NY NC	IA	AmeriChoice Corporation UnitedHealthcare, Inc.	Ownership	100.000	UnitedHealth Group Incorporated	-	·
	UnitedHealth Group Incorporated UnitedHealth Group Incorporated	95103	56-1461010 31-1142815				UnitedHealthcare of North Carolina, Inc	NC	IIA	UnitedHealthCare, Inc	Ownership	100.000	UnitedHealth Group Incorporated UnitedHealth Group Incorporated		
	UnitedHealth Group Incorporated	96903	33-0115166		0001225824		UnitedHealthcare of Oklahoma, Inc.	0K	IA	United HealthCare Services, Inc.	Ownership	100.000	UnitedHealth Group Incorporated	-	
	UnitedHealth Group Incorporated	95893	93-0938819		0001225824		UnitedHealthcare of Oregon, Inc.	OR	IA	United HealthCare Services, Inc.	Ownership	100.000	UnitedHealth Group Incorporated		
			,								4				

						7 - DE I AI	L OF INSURANC	<i>'</i> ∟ '	IOLD		CICILIN				
1	2	3	4	5	6	7	8	9	10	11	12	13	14	15	16
	_			Ŭ		•	· ·		10		Type	If	'''	10	
											of Control	Control			
											(Ownership,	is		ls an	.
						Name of Securities			Relation-		Board,	Owner-		SCA	.
						Exchange		Domi-	ship		Management,	ship		Filing	.
		NAIC				if Publicly Traded	Names of	ciliary	to		Attorney-in-Fact,	Provide		Re-	.
Group		Company	ID	Federal		(U.S. or	Parent, Subsidiaries	Loca-	Reporting	Directly Controlled by	Influence.	Percen-	Ultimate Controlling	auired?	.
Code	Group Name	Code	Number	RSSD	CIK	International)	Or Affiliates	tion	Entity	(Name of Entity/Person)	Other)	tage	Entity(ies)/Person(s)	(Y/N)	*
0707	UnitedHealth Group Incorporated	95220	25-1756858	TROOD	Oiix	international)	UnitedHealthcare of Pennsylvania, Inc.	PA	IA	Three Rivers Holdings, Inc.	Ownership	100.000	UnitedHealth Group Incorporated	(1/11)	
0707	UnitedHealth Group Incorporated	95765	95-3939697				UnitedHealthcare of Texas. Inc.	TX	ΙΛ	UnitedHealthcare, Inc.	Ownership.	100.000	UnitedHealth Group Incorporated		
0707	UnitedHealth Group Incorporated	95025	52-1130183				UnitedHealthcare of the Mid-Atlantic, Inc.	MD	IA	UnitedHealthcare, Inc.	Ownership	100.000	UnitedHealth Group Incorporated		
0707	UnitedHealth Group Incorporated	95591	47-0676824				UnitedHealthcare of the Midlands, Inc.	NE		UnitedHealthcare, Inc.	Ownership	100.000	UnitedHealth Group Incorporated		
0707	UnitedHealth Group Incorporated	96385	43-1361841				UnitedHealthcare of the Midwest, Inc.	MO		UnitedHealthcare, Inc.	Ownership	100.000	UnitedHealth Group Incorporated		
0707	UnitedHealth Group Incorporated	95501	41-1488563		0001225843		UnitedHealthcare of Utah. Inc.	UT		UnitedHealthcare, Inc.	Ownership.	100.000	UnitedHealth Group Incorporated		
0707	UnitedHealth Group Incorporated	48038	91-1312551		0001225843		UnitedHealthcare of Washington, Inc.	WA		United HealthCare Services, Inc.	Ownership	100.000	UnitedHealth Group Incorporated		
	UnitedHealth Group Incorporated	95710	39-1555888		0001223040		UnitedHealthcare of Wisconsin, Inc.	WI		UnitedHealthcare, Inc.	Ownership	100.000	UnitedHealth Group Incorporated		
1010	office learth droup fileorporated	337 10	. 33-1333000				UnitedHealthcare Plan of the River Valley.	#1		UnitedHealthcare Services Company of the	owner strip	100.000	offiteurearth droup fricorporated		
0707	UnitedHealth Group Incorporated	95378	36-3379945				Inc.	IL	IA	River Valley, Inc.	Ownership.	100.000	UnitedHealth Group Incorporated		.
1010	oniteulearth droup incorporated	00000	47-0854646				UnitedHealthcare Service LLC	DE	NIA	UnitedHealthcare Insurance Company	Ownership	100.000	UnitedHealth Group Incorporated		
		00000	0404040				UnitedHealthcare Services Company of the	UL		on tealeartheare mourance company	Owner Sirrp	100.000	on teurearth droup moorporated		
		00000	36-3355110				River Valley, Inc.	DE	NI A	UnitedHealthcare, Inc	Ownership	100.000	UnitedHealth Group Incorporated		.
		00000	01-0518346				UnitedHealthcare Specialty Benefits, LLC	ME		Specialty Benefits, LLC	Ownership	100.000	UnitedHealth Group Incorporated		
		00000	41-1922511				UnitedHealthcare, Inc	NE		United HealthCare Services, Inc.	Ownership	100.000	UnitedHealth Group Incorporated		
		00000	26-4219191				UpFront Insurance, Agency, LLC	MN		Savvvsherpa, LLC	Owner ship	100.000	UnitedHealth Group Incorporated		27
		00000	33-0812827		0001453198			CA		NSC Upland, LLC	Ownership		UnitedHealth Group Incorporated		37 37
		00000	26-0382877		0001453198		Upland Outpatient Surgical Center, L.P Urgent Care Holdings, Inc	DE		Optum Clinics Intermediate Holdings, Inc	Ownership	100.000	UnitedHealth Group Incorporated		3/
		00000	26-3667220		000 1433 196			DE			Owner ship	100.000			
		00000	75-2613230				Urgent Care MSO, LLCUrology Associates of North Texas, P.L.L.C.	TX		Urgent Care Holdings, Inc USMD Affiliated Services	Ownership	100.000	UnitedHealth Group Incorporated UnitedHealth Group Incorporated		
		00000	20-8048861				USMD Administrative Services, L.L.C.	TX	NIA	USMD Inc.	Ownership	100.000	UnitedHealth Group Incorporated		
		00000	27-2956222		0001507881		USMD Affiliated Services	TX	NIA	USMD Inc.	Ownership	100.000	UnitedHealth Group Incorporated		
		00000	27-2866866		0001507881		USMD Holdings, Inc.	DE	NIA	WellMed Medical Management, Inc.	Ownership	100.000	UnitedHealth Group Incorporated		
		00000	20-8050318		0001507881		USMD Inc.	UE	NIA	USMD Holdings. Inc.	Ownership	100.000	UnitedHealth Group Incorporated		
		00000	35-2446102		0001404693		USMD Inc.	TX	NIA	USMD Inc.	Owner ship	100.000	UnitedHealth Group Incorporated		
		00000	87-0757396				Valley Physicians Network, Inc.	CA		PrimeCare Medical Network. Inc.	Ownership	100.000	UnitedHealth Group Incorporated		
		00000	01-0131390				Vida Tres Internacional S.A.	CHL	NIA	Banmédica S.A.	Ownership	100.000	UnitedHealth Group Incorporated		
		00000					Vida Tres Internacional S.A.	CHL	NIA	Saden S.A.	Ownership	0.000	UnitedHealth Group Incorporated		
		00000					Vidaintegra S.A.		NIA	Banmédica S.A.	Owner ship	100.000	UnitedHealth Group Incorporated		
		00000					Vidaintegra S.A.	CHL	NIA	Saden S.A.	Ownership	0.000	UnitedHealth Group Incorporated		2
		00000	36-3469841				Virtual Therapeutics Corporation					66.600			
		00000	36-3469841					DE	NIA	Savvysherpa, LLC	Ownership	100.000	UnitedHealth Group Incorporated		2
		00000	30-3409041				Wauwatosa Outpatient Surgery Center, LLC	VE	INI A	Surgery Centers-West Holdings, LLC	Ownership	100.000	UnitedHealth Group Incorporated		38
		00000	36-3469839				Wauwatosa Surgery Center, Limited Partnership	WI	NI A	Wauwatosa Outpatient Surgery Center, LLC	Ownership	51.000	UnitedHealth Group Incorporated		38
		00000	20-5429310				Wayland Square Surgicare Acquisition, L.P	RI	NIA	Wayland Square Surgicare GP, Inc.	Ownership	51.000	UnitedHealth Group Incorporated		38
		00000	75-2500274				Wayland Square Surgicare Acquisition, L.P Wayland Square Surgicare GP, Inc	RI	NIA	Surgery Center Holding, LLC	Ownership	100.000	UnitedHealth Group Incorporated		9
		00000	74-2797745				WellMed Medical Management of Florida, Inc.	FL		WellMed Medical Management, Inc.	Ownership	100.000	UnitedHealth Group Incorporated		2
		00000	74-2797745				WellMed Medical Management of Florida, Inc	FL		Collaborative Care Holdings, LLC	Ownership		UnitedHealth Group Incorporated		2
		00000	41-2250215				WellMed Networks - DFW, Inc.	TX		WellMed Medical Management, Inc.	Ownership		UnitedHealth Group Incorporated		2
		00000	27-2809113					DE		SCA Surgery Holdings, LLC	Ownership	100.000	UnitedHealth Group Incorporated		4
		00000	45-0636596				West Coast Endoscopy Holdings, LLC WESTMED Practice Partners LLC	DE		Collaborative Care Holdings, LLC	Ownership	100.000	UnitedHealth Group Incorporated		1
		00000	45-0636596				Winchester Endoscopy, LLC	IL		SCA-Winchester. LLC	Ownership	51.000	UnitedHealth Group Incorporated		
		00000	62-1587564		0001314524		Winter Park, LLC	TN		SCA-Winter Park. Inc.	Ownership	51.000	UnitedHealth Group Incorporated		1
		00000	52-2102846		0001314524		XLHealth Corporation	MD		United HealthCare Services, Inc.	Ownership	100.000	UnitedHealth Group Incorporated		
		00000	98-1107695		000 13 14324		XLHealth Corporation India Private Limited	IND	NIA	XLHealth Corporation	Ownership	100.000	UnitedHealth Group Incorporated		
		00000	30-110/033				Your Health Options Insurance Services, Inc.	IND	NI A	ALTEGICIT COTPOTATION	Owner Strip	100.000	om teumearth Group incorporated		
		00000	11-3764012				rous nearth options insurance services, Inc.	CA	NIA	PrimeCare Medical Network, Inc.	Ownership.	100.000	UnitedHealth Group Incorporated		. 1
		00000	11-3/04012					UA	NI A	North American Medical Management -	Owner Strip	100.000	om teumearth Group incorporated		
		00000	27-0172594				Your Partner in Health Services. Inc.	Ш	NIA	North American Medical Management -	Ownership.	100,000	UnitedHealth Group Incorporated		
		00000	21-0112004				Tour raither in hearth betvices, inc.	16	NI A	TITINOIS, INC.	owner strip		om teurearth droup moorporated		
				1	<u> </u>										

STATEMENT AS OF MARCH 31, 2018 OF THE UnitedHealthcare of New England, Inc.

Asterisk	Explanation
1	TBD - Minority owned information will be disclosed in a future reporting period.
2	The remaining percentage is owned by either: 1) non-affiliated entity(ies), 2) external shareholders, or 3) outside investors.
3	The remaining percentage is owned by Company Officers and/or Directors
4	The remaining percentage is owned by the former controlling shareholders.
5	NSC Lancaster, LLC holds a 81.24% limited partnership interest and a 1% general partnership interest in Antelope Valley Surgery Center, L.P.
6	Surgery Center Holding, LLC holds a 51% general partnership interest and a 23.94% limited partnership interest in B.R.A.S.S. Partnership in Commendam
/	Bakersfield-SC, LLC holds a 25% general partnership interest and a 71% limited partnership interest in Bakersfield Physicians Plaza Surgical Center, L.P.
8	Blackstone Valley Surgicare GP, LLC holds a 40% general partnership interest and a 59% limited partnership interest in Blackstone Valley Surgicare Acquisition, L.P.
9	SCA-Citrus, Inc. holds a 52% general partnership interest and a 5% limited partnership interest in Citrus Regional Surgery Center, L.P. SCA-Colorado Springs, LLC holds a 51% general partnership interest and a 44% limited partnership interest in Colorado Springs Surgery Center, Ltd.
11	SCA-Colorado Springs, LLC holds a 51% general partnership interest and a 44% limited partnership interest in Colorado Springs Surgery Center, Ltd. Connecticut Surgical Center, LLC holds a 51% general partnership interest and a 14% limited partnership interest in Connecticut Surgery Center, Limited Partnership.
12	The remaining percentage is owned by: External Shareholders (0.535520%) and Treasury Shares (0.016254%).
13	SCA-Florence, LLC holds a 50% general partnership interest in Florence Surgery Center, L.P.
14	Gadsden Surgery Center, LLC holds a 51% general partnership interest and a 6.5% limited partnership interest in Gadsden Surgery Center, Ltd.
15	SCA-Northeast Georgia Health, LLC holds a 51% general partnership interest and a 35% limited partnership interest in Gainesville Surgery Center, L.P.
16	Surgery Centers-West Holdings, LLC holds a 71% limited partnership interest and a 1% general partnership interest in Golden Triangle Surgicenter, L.P.
17	Surgery Center of Vero Beach, Inc. holds a 40% general partnership interest and a 59% limited partnership interest in Indian River Surgery Center, Ltd.
18	Redlands Ambulatory Surgery Center holds a 51% general partnership interest and a 7.22% limited partnership interest in Inland Surgery Center, L.P. SC Affiliates also holds a 13.03% limited partnership interest in Inland Surgery Center, L.P.
19	Surgery Center of Louisville, LLC holds a 51% general partnership interest and a 14.4% limited partnership interest in Louisville S.C., Ltd.
20	SCA-Eugene, Inc. holds a 51% general partnership interest and a 41% limited partnership interest in McKenzie Surgery Center, L.P.
21	Mississippi Surgery Holdings, LLC holds a 41% general partnership interest and a 59% limited partnership interest in Mississippi Surgical Center Limited Partnership.
22	SCA-Mt. Pleasant, LLC holds a 51% general partnership interest and a 44.41% limited partnership interest in Mt. Pleasant Surgery Center, L.P.
23	Northern Rockies Surgicenter, Inc. holds a 51% general partnership interest and a 4.25% limited partnership interest in Northern Rockies Surgery Center, L.P.
24	Northwest Surgicare, LLC holds a 51% general partnership interest and a 5% limited partnership interest in Northwest Surgicare, Ltd., an IL Limited Partnership
25	The remaining 2% is owned by external shareholders. Corporate secretarial services for this entity are the responsibility of the portfolio company.
26	Pasteur Plaza Surgery Center GP, Inc. holds a 51% general partnership interest and a 27.706% limited partnership interest in Pasteur Plaza Surgery Center, L.P.
2/	Pomerado Outpatient Surgical Center, Inc. holds a 50.75% general partnership interest and 6% limited partnership interest in Pomerado Outpatient Surgical Center, L.P.
28	Bakersfield Physicians Plaza Surgical Center, L.P. holds a 99% general partnership interest and Physicians Plaza Holdings, LLC holds a 1% limited partnership interest in Southwest Surgical Center of Bakersfield, L.P.
30	SCA-Merritt, LLC holds a 50.08% general partnership interest in Space Coast Surgery Center, Ltd. SCA Stonegate Holdings, LLC holds a 52% general partnership interest in Stonegate Surgery Center, L.P.
31	SCA of Clarksville, Inc. holds a 51% general partnership interest and a 49% limited partnership interest in Surgery Center of Clarksville, L.P.
32	Surgery Center of Des Moines, LLC holds a 51% general partnership interest and a 14.85% limited partnership interest in Surgery Center of Des Moines, Ltd. an IA Limited Partnership
33	Surgicare of Minneapolis, LLC holds a 50% general partnership interest and a 30.5% limited partnership interest in Guigery Venters of Minneapolis, LLC holds a 50% general partnership interest and a 30.5% limited partnership interest in Guigery Venters of Minneapolis, LLC holds a 50% general partnership interest and a 30.5% limited partnership interest in Guigery Venters of Minneapolis, LLC holds a 50% general partnership interest and a 30.5% limited partnership interest in Guigery Venters of Minneapolis, LLC holds a 50% general partnership interest and a 30.5% limited partnership interest in Guigery Venters of Minneapolis, LLC holds a 50% general partnership interest and a 30.5% limited partnership interest in Guigery Venters of Minneapolis, LLC holds a 50% general partnership interest and a 30.5% limited partnership interest in Guigery Venters of Minneapolis, LLC holds a 50% general partnership interest and a 30.5% limited partnership interest in Guigery Venters of Minneapolis, LLC holds a 50% general partnership interest and a 30.5% limited partnership interest in Guigery Venters of Minneapolis, LLC holds a 50% general partnership interest and a 30.5% limited partnership interest in Guigery Venters of Minneapolis, LLC holds a 50% general partnership interest in Guigery Venters of Minneapolis, LLC holds a 50% general partnership interest and a 30.5% limited partnership interest in Guigery Ventership in
34	Surgery Center of Easton, LLC holds a 57% general partnership interest in The Surgery Center of Easton, L.P.
35	Muskogee Surgical Investors, LLC holds a 51% general partnership interest and a 17.5% limited partnership interest in Three Rivers Surgical Care, L.P.
36	The general partnership interest of 89.77% is held by United HealthCare Services, Inc. (UHS) and UHC owns 5.82%.
37	NSC Upland, LLC holds an 80% general partnership interest and a 12.81% limited partnership interest in Upland Outpatient Surgical Center, L.P.
38	Wauwatosa Outpatient Surgery Center, LLC holds a 51% limited partnership interest in Wauwatosa Surgery Center, Limited Partnership.
39	Wayland Square Surgicare GP, Inc. holds a 40% general partnership interest and a 59% limited partnership interest in Wayland Square Surgicare Acquisition, L.P.
	,

STATEMENT AS OF MARCH 31, 2018 OF THE UnitedHealthcare of New England, Inc.

SUPPLEMENTAL EXHIBITS AND SCHEDULES INTERROGATORIES

The following supplemental reports are required to be filed as part of your statement filing. However, in the event that your company does not transact the type of business for which the special report must be filed, your response of NO to the specific interrogatory will be accepted in lieu of filing a "NONE" report and a bar code will be printed below. If the supplement is required of your company but is not being filed for whatever reason enter SEE EXPLANATION and provide an explanation following the interrogatory questions.

			Response
1.	Will the Medicare Part D Coverage Supplement be filed with the state of domicile and the NAI	2 with this statement?	NO
	Explanation:		
1.	No business written		
1.	Bar Code: Medicare Part D Coverage Supplement [Document Identifier 365]		

OVERFLOW PAGE FOR WRITE-INS

SCHEDULE A - VERIFICATION

Real Estate

		1	2
			Prior Year Ended
		Year to Date	December 31
1.	Book/adjusted carrying value, December 31 of prior year		
2.	Cost of acquired:		
	2.1 Actual cost at time of acquisition		
	2.2 Additional investment made after acquisition		
3.	Current year change in encumbrances		
4.	Total gain (loss) on disposals		
5.	Deduct amounts received on disposals		
6.	Total foreign exchange change in book/adjusted rying		
7.	Deduct current year's other than temporary impairment recognized		
8.	Deduct current year's depreciation		
9.	Book/adjusted carrying value at the end of current period (Lines 1+2+3+4-5+6-7-8)		
10.	Deduct total nonadmitted amounts		
11.	Statement value at end of current period (Line 9 minus Line 10)		

SCHEDULE B - VERIFICATION

Mortgage Loans

	Mortgage Loans	ı	1
		1	2
			Prior Year Ended
		Year to Date	December 31
1.	Book value/recorded investment excluding accrued interest, December 31 of prior year		
2.	Cost of acquired:		
	2.1 Actual cost at time of acquisition		
	2.2 Additional investment made after acquisition		
3.	Capitalized deferred interest and other		
4.	Accrual of discount		
5.	Unrealized valuation increase (decrease)		
6.	Total gain (loss) on disposals		
7.	Deduct amounts received on disposals		
8.	Deduct amortization of premium and mortgage in lest plantage and mitmed sees		
9.	Total foreign exchange change in book value/receded investment exchange accrued interest		
10.	Deduct current year's other than temporary impairment recognized		
11.	Book value/recorded investment excluding accrued interest at end of current period (Lines 1+2+3+4+5+6-7-8+9-10)		
12.	Total valuation allowance		
13.	Subtotal (Line 11 plus Line 12)		
14.	Deduct total nonadmitted amounts		
15.	Statement value at end of current period (Line 13 minus Line 14)		

SCHEDULE BA - VERIFICATION

Other Long-Term Invested Assets

	Other Long-Term invested Assets		
		1	2
			Prior Year Ended
		Year to Date	December 31
1.	Book/adjusted carrying value, December 31 of prior year		
2.	Cost of acquired:		
	2.1 Actual cost at time of acquisition		
	2.2 Additional investment made after acquisition		
3.	Capitalized deferred interest and other		
4.	Accrual of discount		
5.	Unrealized valuation increase (decrease)		
6.	Total gain (loss) on disposals		
7.	Deduct amounts received on disposals		
8.	Deduct amortization of premium and depreciation		
9.	Total foreign exchange change in book/adjusted carrying value		
10.	Deduct current year's other than temporary impairment recognized		
11.	Book/adjusted carrying value at end of current period (Lines 1+2+3+4+5+6-7-8+9-10)		
12.	Deduct total nonadmitted amounts		
13.	Statement value at end of current period (Line 11 minus Line 12)		

SCHEDULE D - VERIFICATION

Bonds and Stocks

		1	2
		·	Prior Year Ended
		Year to Date	December 31
1.	Book/adjusted carrying value of bonds and stocks, December 31 of prior year	262,839,721	212,454,482
2.	Cost of bonds and stocks acquired	345, 105, 055	1, 149, 194, 952
3.	Accrual of discount	19,702	
4.	Unrealized valuation increase (decrease)	99	(715)
5.	Total gain (loss) on disposals		(301,639)
6.	Deduct consideration for bonds and stocks disposed of	278,585,675	1,097,465,684
7.	Deduct amortization of premium		
8.	Total foreign exchange change in book/adjusted carrying value		
9.	Deduct current year's other than temporary impairment recognized		
10.	Total investment income recognized as a result of prepayment penalties and/or acceleration fees		
11.	Book/adjusted carrying value at end of current period (Lines 1+2+3+4+5-6-7+8-9+10)	329, 133, 121	262,839,721
12.	Deduct total nonadmitted amounts		
13.	Statement value at end of current period (Line 11 minus Line 12)	329, 133, 121	262,839,721

SCHEDULE D - PART 1B

Showing the Acquisitions, Dispositions and Non-Trading Activity
During the Current Quarter for all Bonds and Preferred Stock by NAIC Designation

Duning ar	1	r all Bonds and Prefe	3	Designation 4	5	6	7	8
	Book/Adjusted	2	3	7	Book/Adjusted	Book/Adjusted	Book/Adjusted	Book/Adjusted
	Carrying Value	Acquisitions	Dispositions	Non-Trading Activity	Carrying Value	Carrying Value	Carrying Value	Carrying Value
NAIC Designation	Beginning of Current Quarter	During Current Quarter	During Current Quarter	During Current Quarter	End of First Quarter	End of Second Quarter	End of Third Quarter	December 31 Prior Year
NAIC Designation	or current Quarter	Current Quarter	Current Quarter	Current Quarter	riisi Quartei	Second Quarter	mira Quarter	Piloi feai
BONDS								
4 NAIO 4 (-)	207,913,973	9,406,106	6,952,101	(485,806)	209,882,172	0	0	207,913,973
1. NAIC 1 (a)	, ,	9,400,100	, ,	, , ,	, ,	0		
2. NAIC 2 (a)	2,349,032	0	0	259,826	2,608,858	0	0	2,349,032
3. NAIC 3 (a)	0				0			
4. NAIC 4 (a)	0				0			
5. NAIC 5 (a)	0				0			
6. NAIC 6 (a)	0				0			
7. Total Bonds	210,263,005	9,406,106	6,952,101	(225,980)	212,491,030	0	0	210,263,005
PREFERRED STOCK								
THE LINED STOCK								
8. NAIC 1	0				0			
9. NAIC 2	0				0			
10. NAIC 3	0				0			
11. NAIC 4	0				0			
12. NAIC 5	0				0			
13. NAIC 6	0				0			
14. Total Preferred Stock	0	0	0	0	0	0	0	0
15. Total Bonds and Preferred Stock	210,263,005	9,406,106	6,952,101	(225,980)	212,491,030	0	0	210,263,005

a	Book/Ad	usted C	Carrying	Value o	olumn fo	or the ϵ	end of the	ne curren	t reportin	a perio	d includ	les the	following	g amount	of shor	rt-term	and ca	ash ed	uivalen	t bonds	bv b	NAIC	desia	ination

SCHEDULE DA - PART 1

Short-Term Investments

1 2 3 4 5
Paid for
Actual Cost Year-to-Date

9199999 Totals

Short-Term Investments

4 5
Paid for
Accrued Interest Year-to-Date

Year-to-Date

SCHEDULE DA - VERIFICATION

Short-Term Investments

		1	2
		Year To Date	Prior Year Ended December 31
1.	Book/adjusted carrying value, December 31 of prior year	0	6,961,423
2.	Cost of short-term investments acquired	0	55,322,280
3.	Accrual of discount		
4.	Unrealized valuation increase (decrease)		
5.	Total gain (loss) on disposals		
6.	Deduct consideration received on disposals	0	62,283,703
7.	Deduct amortization of premium		
8.	Total foreign exchange change in book/adjusted carrying value		
9.	Deduct current year's other than temporary impairment recognized		
10.	Book/adjusted carrying value at end of current period (Lines 1+2+3+4+5-6-7+8-9)	0	0
11.	Deduct total nonadmitted amounts		
12.	Statement value at end of current period (Line 10 minus Line 11)	0	0

Schedule DB - Part A - Verification - Options, Caps, Floors, Collars, Swaps and Forwards NONE

Schedule DB - Part B - Verification - Futures Contracts

NONE

Schedule DB - Part C - Section 1 - Replication (Synthetic Asset) Transactions (RSATs) Open **NONE**

Schedule DB-Part C-Section 2-Reconciliation of Replication (Synthetic Asset) Transactions Open **NONE**

Schedule DB - Verification - Book/Adjusted Carrying Value, Fair Value and Potential Exposure of Derivatives

NONE

SCHEDULE E - PART 2 - VERIFICATION

(Cash Equivalents)

	(Oddii Equivalenta)	1 4	
		1	2
			Prior Year Ended
		Year To Date	December 31
_	Deal felt and the state of a December Office in the	0.040.004	0.000.005
1.	Book/adjusted carrying value, December 31 of prior year	3,018,321	2,990,895
2.	Cost of cash equivalents acquired	6,954,386	9,513,779
3.	Accrual of discount	0	7,647
0.	Also del Grando de Grando		
4.	Unrealized valuation increase (decrease)		
5.	Total gain (loss) on disposals		
6.	Deduct consideration received on disposals	5,522,554	9,500,000
7.	Deduct amortization of premium		
8.	Total foreign exchange change in book/adjusted carrying value		
9.	Deduct current year's other than temporary impairment recognized		
10.	Book/adjusted carrying value at end of current period (Lines 1+2+3+4+5-6-7+8-9)	4,450,153	3,018,321
11.	Deduct total nonadmitted amounts		
12.	Statement value at end of current period (Line 10 minus Line 11)	4,450,153	3,018,321

Schedule A - Part 2 - Real Estate Acquired and Additions Made **NONE**

Schedule A - Part 3 - Real Estate Disposed **NONE**

Schedule B - Part 2 - Mortgage Loans Acquired and Additions Made **NONE**

Schedule B - Part 3 - Mortgage Loans Disposed, Transferred or Repaid

NONE

Schedule BA - Part 2 - Other Long-Term Invested Assets Acquired and Additions Made NONE

Schedule BA - Part 3 - Other Long-Term Invested Assets Disposed, Transferred or Repaid **NONE**

SCHEDULE D - PART 3

Show All Long-Term Bonds and Stock Acquired During the Current Quarter

_	2		4	Long-Term Bonds and Stock Acquired During the Current Quarter	6	7	0	0	10
1	2	3	4	5	6 Number of	7	8	Paid for Accrued	NAIC Desig- nation or Market
CUSIP			Date		Shares of			Interest and	Indicator
Identification	Description	Foreign	Acquired	Name of Vendor	Stock	Actual Cost	Par Value	Dividends	(a)
912828-3U-2	US Treasury Note 2.375% 01/31/23		02/05/2018	UBS Financial Services		2,477,254	2,500,000	984	1
912828-3Z-1	US Treasury Note 2.750% 02/28/25		03/05/2018	RBC Capital Markets		1,096,954	1,100,000	493	1
0599999. Subt	otal - Bonds - U.S. Governments					3,574,208	3,600,000	1,477	XXX
3132L8-SW-8	FHLMC Pool V83233 MBS 4.000% 06/01/47		03/29/2018	Pershing		390 , 105	377,768	42	1
31335A-WU-8	FHLMC Pool G60659 MBS 3.500% 08/01/46		03/29/2018	Barclays Capital Inc		432,690	429,936	42	1
3199999. Subt	otal - Bonds - U.S. Special Revenues					822,795	807,704	84	XXX
08161C-AB-7	BENCHMARK MORTGA BMARK 2018-B2 A2 CMBS 3.662% 02/15/51		02/09/2018	JP Morgan Chase		720,999	700,000	1,852	1FE
20030N-CH-2	COMCAST CORP Corp Note Call MW 3.550% 05/01/28		02/01/2018	Barclays Group Inc.		373,676	375,000	0	1FE
36255P-AD-2	GM Financial Sec GMCAR 2018-1 A3 ABS 2.320% 07/18/22		01/09/2018	Barclays Group Inc.		349,921	350,000	0	1FE
	GOLDMAN SACHS GP Corp Note Call 3.814% 04/23/29		01/18/2018	Goldman Sachs Asset Managment		545,000	545,000	0	1FE
46647P-AM-8797440-BT-0	JPMORGAN CHASE Corp Note Call MW 3.509% 01/23/29		01/16/2018			700,000	700,000	0	1FE
797440-B1-0 09628J-AL-5	SAN DIEGO G & E Corp Note MW Pro-Rata Sink 1.914% 02/01/22	D.	02/01/2018 03/27/2018			160,715	160,715		1FE
	COOP RAB UA/NY Corp Note Non Call 2.750% 01/10/23	D	03/2//2018	Goldman Sachs Asset Managment		499,650	500,000		1FE
	KFW Corp Note 2.625% 04/12/21	D	03/27/2018	BBC Capital Markets		659.142	660.000	0	1FE
	otal - Bonds - Industrial and Miscellaneous (Unaffiliated)			THE OUT THAT THAT TO U.S.		5,009,103	4.990.715	1.852	XXX
	I - Bonds - Part 3					9,406,106	9,398,419	3.413	XXX
8399998. Tota	I - Bonds - Part 5					XXX	XXX	XXX	XXX
8399999. Tota	I - Bonds					9,406,106	9,398,419	3,413	XXX
8999997. Tota	I - Preferred Stocks - Part 3					0	XXX	0	XXX
8999998. Tota	I - Preferred Stocks - Part 5					XXX	XXX	XXX	XXX
8999999. Tota	I - Preferred Stocks					0	XXX	0	XXX
	UHC Liquidity Pool Pro Rata Share Portion		03/30/2018	JP Morgan Pool	335,698,949.160	335,698,949		0	L
9099999. Subt	otal - Common Stocks - Industrial and Miscellaneous (Unaffiliated)					335,698,949	XXX	0	XXX
9799997. Tota	I - Common Stocks - Part 3					335,698,949	XXX	0	XXX
	I - Common Stocks - Part 5					XXX	XXX	XXX	XXX
	I - Common Stocks					335,698,949	XXX	0	XXX
	I - Preferred and Common Stocks					335,698,949	XXX	0	XXX
9999999 - Tota	als					345, 105, 055	XXX	3,413	XXX

⁽a) For all common stock bearing the NAIC market indicator "U" provide: the number of such issues

SCHEDULE D - PART 4

					Show All Lo	ng-Term Bo	nds and Stoc	k Sold, Red	leemed or C	Otherwise I	Disposed of	of During th	he Current	Quarter							
1	2	3	4	5	6	7	8	9	10	Cł	nange In Boo	ok/Adjusted	Carrying Va	lue	16	17	18	19	20	21	22
										11	12	13	14	15							1
													Total	Total							NAIC
												Current	Change in	Foreign							Desig-
									5: 1/			Year's	Book/	Exchange	Book/				Bond		nation
									Prior Year		Current	Other Than	Adjusted	Change in	Adjusted	Foreign	D. III . I		Interest/	Stated	or
OLIOID					N				Book/	Unrealized	Year's	Temporary	Carrying	Book	Carrying	Exchange		T. 1.1.0	Stock	Con-	Market
CUSIP			Diamaga	Mana a	Number of	0		A -41	Adjusted	Valuation	(Amor-	Impairment	Value	/Adjusted	Value at	Gain	Gain	Total Gain	Dividends	tractual	ln-
Ident-	Description	For-		Name of Durahasar	Shares of	Consid-	Dor Value	Actual	Carrying	Increase/	tization)/	Recog-	(11 + 12 -	Carrying	Disposal	(Loss) on	(Loss) on	(Loss) on		Maturity	dicator
ification 361790-JS-1	Description GNMA Pool MA2073 MBS 3.500% 07/20/44	eign	Date03/01/2018	of Purchaser	Stock	eration 77,317	Par Value77,317	Cost	Value 80,795	(Decrease)	Accretion (3,478)	nized	13)	Value	Date77,317	Disposal	Disposal	Disposal	DuringYear 434	Date 07/20/2044	(a)
	GNMA Pool 784367 MBS 4.000% 03/15/44		03/01/2018 .							0	(5, 169)	0	(5, 169)	0		0	0			03/15/2044	 1
	Subtotal - Bonds - U.S. Governments					160,563	160,563	169,244	169,210	0		0		0	160,563	0	0	0	922	XXX	XXX
	FHLMC Pool G11734 MBS 5.000% 05/01/20		03/01/2018 _	Paydown		5,605	5,605	5,615	5,601	0	4	0	4	0	5,605	0	0	0		05/01/2020	1
31283K-6J-2 3128MJ-UX-6			03/01/2018 _ 03/01/2018 _	Paydown		2,800 17,418	2,800 17,418	2,780 17,848	2,789 17,831	0	11	0	11	0	2,800 17,418	0	0	0		10/01/2020 07/01/2044	1
3128MM-AT-0			03/01/2018 .	Paydown Paydown		2,243	2,243	2,319			(413)	0	(413)		2,243		0			10/01/2044	 1
3128MM-K2-8			03/01/2018	Paydown		24,004	24,004	25,639	25, 161	0	(1,157)	0	(1, 157)		24,004	0	0	0		06/01/2024	1
312972-CL-4			03/01/2018 _	Paydown	ļ	3,418	3,418	3,392	3,405	0	13	0	13	0	3,418	0	0	0		04/01/2020	1
312972-NM-0 31335A-U5-5			03/01/2018 .	Paydown	·	3,531 16,697	3,53116,697	3,538 17,252	3,529	0	2	ļ0	2	0	3,531 16,697	0	0			05/01/2020	1
31335A-05-5	FHLMC Pool G60604 MBS 3.500% 10/01/45 FHLMC Pool G60996 MBS 3.500% 05/01/47		03/01/2018 .	Paydown Paydown			43,679	45,334	45,321		(548)	n	(1,642)	 N		 N	n	o		05/01/2045 05/01/2047	 1
31335B-DF-0	FHLMC Pool G61002 MBS 4.000% 05/01/47		03/01/2018 _	Paydown		55,203	55,203	58,667	58,649	0	(3,446)	0	(3,446)	0	55,203	0	0	0		05/01/2047	1
	FNMA FNA 2013-M4 ASQ2 CMBS 1.451% 02/25/18																				1.
3136AC-3C-3 3136AC-RC-7	FNMA 2013-15 QD CMO 3.000% 12/25/38		02/01/2018 .	Paydown Paydown		40,929 12,946	40,929 12,946	41,338 13,609	40,902	0	27	0	27	0	40,929 12,946	0	0	0		02/25/2018 12/25/2038	1
3136AD-EF-2	FNMA 2013-36 AG CMO 3.000% 12/25/36		03/01/2018 .	Pavdown		17,627	17.627	18.588	17,991	0	(363)	0	(363)	0	17.627	0	0	0		12/25/2036	1
31371L-WN-5	FNMA Pool 255453 MBS 5.000% 11/01/19		03/01/2018 .	Paydown		5,252	5,252	5,460	5,302	0	(50)	0	(50)	0	5, 252	0	0	0	44	11/01/2019	1
31371M-CA-3	FNMA Pool 255765 MBS 5.000% 07/01/20		03/01/2018 .	Paydown		1,695	1,695	1,672	1,682	0	12	0	12	0	1,695	0	0			07/01/2020	1
31376K-A5-5 31385X-BN-6	FNMA Pool 357428 MBS		03/01/2018 .	Paydown Paydown		2,961 21,161	2,961 21,161	3,163 22,586	2,983	0	(23)	0	(23)		2,961 21,161	0	0	0		09/01/2018 05/01/2018	1
3138A5-ZL-9	FNMA Pool AH4346 MBS 3.500% 02/01/26		03/01/2018 .	Paydown		38,486		40,326	39,737	0	(1,252)	0	(1,252)	0	38,486	0	0	0		02/01/2026	1
3138A6-AK-6	FNMA Pool AH4509 MBS 3.500% 01/01/26		03/01/2018 .	Paydown		23,954	23,954	24,222	24,119	0	(165)	0	(165)	0	23,954	0	0	0	130	01/01/2026	1
3138AW-NM-1	FNMA Pool AJ4895 MBS 4.000% 01/01/42		03/01/2018 .	Paydown		96,282	96,282	101,916	101,873	0	(5,591)	0	(5,591)	0	96,282	0	0	0		01/01/2042	1
3138E0-RK-7 3138EH-BN-1	FNMA Pool AJ7689 MBS		03/01/2018 .	Paydown Paydown		30,548 38,426	30,548 38,426	31,864 39,870	31,792 39,447	0	(1,244)	0	(1,244)	0	30,548 38,426	0	0	0		12/01/2041 11/01/2026	1
3138EJ-XZ-6			03/01/2018	Paydown		23,580	23,580	25, 105	25,051	0	(1,471)	0	(1,471)	0	23,580	0	0	0		03/01/2042	1
3138EK-2D-6			03/01/2018 .	Paydown		25,513	25,513	27 , 132	27,076	0	(1,563)	0	(1,563)	0	25,513	0	0	0		12/01/2042	1
3138EQ-FH-0			03/01/2018 _	Paydown		26,141	26,141	28,326	28,252	0	(2, 111)	0	(2, 111)	0	26,141	0	0	0		01/01/2042	1
3138ER-2F-6 3138ER-R4-4	FNMA Pool AL9773 MBS 3.000% 01/01/47 FNMA Pool AL9506 MBS 3.000% 11/01/46		03/01/2018 _ 03/01/2018 _	Paydown Paydown Paydown		15,512 8,294	15,512 8,294	15,598 8,209	15,597 8,210	0	(85)		(85)		15,512 8,294	0	0			01/01/2047 11/01/2046	 1
3138MK-4P-8	FNMA Pool AQ4429 MBS 3.500% 11/01/42		03/01/2018 .	Paydown		16,390	16,390	17,233	17, 197	0	(807)	0	(807)	0	16,390	0	0			11/01/2042	1
3138WH-KJ-0	FNMA Pool AS7496 MBS 3.000% 07/01/46		03/01/2018 _	Paydown		13,099	13,099	13,049	13,049	0	50	0	50	0	13,099	0	0	0		07/01/2046	1
3138WH-LN-0	FNMA Pool AS7532 MBS 3.000% 07/01/46		03/01/2018 _	Paydown		13,504	13,504 29,592	13,452 30,403	13,453	0	51 (643)	0	51	0	13,504 29,592	0	0	0		07/01/2046	1
3138X0-MT-2 3138YV-6F-1	FNMA Pool AU1269 MBS 3.000% 07/01/28 FNMA Pool AZ4469 MBS 3.500% 08/01/45		03/01/2018 .	Paydown Paydown Paydown		29,592 19,158	29,592	19.840	19.819	0	(643)	0	(643)	0	29, 592	0	0	0		07/01/2028 08/01/2045	 1
31405K-BZ-3	FNMA Pool 791256 MBS 5.500% 09/01/19		03/01/2018	Paydown		5, 180	5, 180	5,306	5, 197	0	(17)	0	(17)	0	5, 180	0	0	0		09/01/2019	1
31407M-P3-3			03/01/2018 _	Paydown		6,880	6,880	6,808	6,837	0	44	0	44	0	6,880	0	0	0		12/01/2020	1
31407N-FK-4 31408E-VN-9	FNMA Pool 835470 MBS 5.000% 09/01/20 FNMA Pool 849421 MBS 5.000% 11/01/20		03/01/2018 .	Paydown		2,569 1,953	2,569 1,953	2,532 1,932	2,549 1,941	0	20	0	20	0	2,569 1,953	0	0			09/01/2020 11/01/2020	1
31406E-VN-9	FNMA Pool 849421 MBS 5.000% 11/01/20 FNMA Pool BD3733 MBS 3.500% 08/01/46		03/01/2018 .	Paydown Paydown		30,325		32,007	31,973	0	12	0	12	0		0	0			08/01/2046	1
31410K-N6-7	FNMA Pool 889713 MBS 5.000% 06/01/21		03/01/2018 _	Paydown		10, 188	10,188	10,175	10, 164	0	24	0	24	0	10 , 188	0	0	0		06/01/2021	1
31410L-C5-9	FNMA Pool 890292 MBS 4.500% 01/01/41		03/01/2018	Paydown		12,646	12,646	13,695	13,638	0	(992)	0	(992)	0	12,646	0	0			01/01/2041	1
31416W-T3-6	FNMA Pool AB1469 MBS 4.500% 09/01/40		03/01/2018 .	Paydown		6,742	6,742	7,360	7,339	0	(597)	0	(597)	0	6,742	0	0	0		09/01/2040	1
31416W-ZW-5 31417B-HL-4			03/01/2018	Paydown Paydown Paydown		25,270 55,189	25,270 55.189	26,830 57.707	26,769 57,027	 N	(1,499)	0	(1,499)	0	25,270 55,189	0 N	0	o		10/01/2040 03/01/2027	 1
31418P-S7-1	FNMA Pool AD2341 MBS 4.500% 03/01/40		03/01/2018	Paydown		7,620	7,620		8, 126	0	(506)	0	(506)	0	7,620	0	0	0	55	03/01/2040	1
			03/01/2018 .	Paydown		40 , 194	40, 194	42,782	42,681	0	(2,487)	0	(2,487)	0	40 , 194	0	0	0		11/01/2040	1
31419B-PY-5	FNMA Pool AE1338 MBS 3.500% 08/01/25 FNMA Pool AE2759 MBS 3.500% 08/01/26		03/01/2018 .	Paydown Paydown		6,376 2,688	6,376 2,688	6,436 2,759	6,411 2,737	0	(35)	0	(35)		6,376 2,688	0	0	0		08/01/2025 08/01/2026	1
	Subtotal - Bonds - U.S. Special Reven	11166	_ 00/01/2018 _	_[909.468	909.468	949,830	943,369	0	(33, 902)	0	(33,902)		909.468	0	0	0	5.195	XXX	XXX
0100000.	ALLY AUTO RECEIV ALLYA 2015-1 A3 ABS 1.390%	1003				JUJ, 400	303,400	343,030	540,309	0	(30,302)	0	(50,302)	U	505,400	U	1	U	5, 130	///\	////
02006Y-AC-9	09/16/19		03/15/2018 .	Paydown		43,085	43,085	43,080	43,084	0	1	0	1	0	43,085	0	0	0	98	09/16/2019	1FE
0000511 12 -	AMERICREDIT AUTO AMCAR 2015-3 A3 ABS 1.540%		00 (00 (00 1			410 100	440 400	440 000		_	_	_		_	110 155	_	_		20.4	00 (00 (0000	455
03065N-AD-7	03/09/20 COCA-COLA CO/THE Corp Note MW 10BP 1.650%		03/08/2018 _	Paydown		110,409	110,409	110,393	110,407	0	2	0	2	0	110,409	0	0	0	284	03/09/2020	IFE
191216-AY-6			03/14/2018	Maturity		70.000	70.000	69.837	69.994	n	6	۱ ،	I 6	0	70.000	0	0	0	578	03/14/2018	I 1FF

SCHEDULE D - PART 4

Show All Long-Term Bonds and Stock Sold. Redeemed or Otherwise Disposed of During the Current Quarter

					Snow All Lo	ng-Term Bo	nds and Sto	ck Sola, Rec	leemed or C												
1	2	3	4	5	6	7	8	9	10	Ch	nange In Boo	ok/Adjusted	Carrying Va	lue	16	17	18	19	20	21	22
										11	12	13	14	15							
													Total	Total							NAIC
												Current	Change in	Foreign							Desig-
												Year's	Book/	Exchange	Book/				Bond		nation
									Prior Year		Current	Other Than		Change in	Adjusted	Foreign			Interest/	Stated	or
									Book/	Unrealized				Book	Carrying	Exchange	Realized		Stock	Con-	Market
CUSIP					Number of				Adjusted			Temporary			Value at	Gain	Gain	Total Gain	Dividends	tractual	In-
		For	Dianagal	Nama		Canaid		Astual	•	Valuation	(Amor-	Impairment		/Adjusted							
Ident-	B d. P		Disposal	Name	Shares of	Consid-	De Mal	Actual	Carrying	Increase/	tization)/	Recog-	(11 + 12 -	Carrying	Disposal	(Loss) on	(Loss) on	(Loss) on	Received	Maturity	dicator
ification	Description	eign	Date	of Purchaser	Stock	eration	Par Value	Cost	Value	(Decrease)	Accretion	nized	13)	Value	Date	Disposal	Disposal	Disposal	DuringYear	Date	(a)
	GM Financial Aut GMALT 2017-2 A2A ABS		00 (00 (0040	n .		44 004	44 004	44 047	44 040						44 004				440	04 (04 (0000	455
	1.720% 01/21/20		03/20/2018	Paydown		41,221	41,221	41,217	41,218		3	0	3	0	41,221	0	0	0	116	01/21/2020 .	1FE
43814L-AC-3			03/21/2018	Paydown		102,707	102,707	102,693	102,703	n	1	0	1	0	102,707	0	0	0	208	_09/23/2019 _	1FE
	IBM CORP Corp Note MW 10BP 1.250% 02/08/18		y0/21/2010	Tayuumi			102,707	102,030					⁷							95/25/2015 _	
459200-HK-0	15m 30m 30m 10m 10m 10m 11200 02, 00, 10	l	02/08/2018	Maturity		370,000	370,000	368,305	369,964	0	36	0	36	0	370,000	0	0	0	2,313	02/08/2018 .	1FE
	JPMORGAN CHASE Corp Note Non Call 1.800%																		,,,,,,	,,	
46625H-JG-6			01/25/2018	Maturity		850,000	850,000	849,431	849,992	0	8	0	8	0	850,000	0	0	0	7,650	01/25/2018 _	1FE
	JPMBB COMMERCIAL JPMBB 2013-C17 A2 CMBS																				
	3.003% 01/15/47		03/01/2018	Paydown		36,556	36,556	37,653	36,635	0	(79)	0	(79)	0	36,556	0	0	0	191	01/15/2047 .	1FM
	MERCK & CO INC Corp Note MW 10BP 1.100%									_				_		_	_	_			
58933Y-AC-9			01/31/2018	Maturity		690,000	690,000	688,599	689,978	0	22	0	22	0	690,000	0	0	0	3,795	01/31/2018 _	1FE
	MET LIFE GLOB Corp Note Non Call Prv Plc 1.500% 01/10/18		04/40/0040	Made and dec		595.000	E0E 000	591,894	F04 004		10		16		F0F 000				4 400	04 /40 /0040	1FE
	SAN DIEGO G & E Corp Note MW 1.914%		01/10/2018	maturity			595,000		594,984		10	0	10		595,000	0			4,463	01/10/2018 .	IFE
	02/01/22		02/01/2018	Non-Broker		160.715	160.715	160,715	160,715	n	0	0	0	0	160.715	0	n	0	0	_02/01/2022 _	1EE
	SAN DIEGO G & E Corp Note MW Pro-Rata Sink		02/01/2010	Holl Broker			100,710														
	1.914% 02/01/22		02/02/2018	Pavdown		17,857	17,857	17,857	0	0	0	0	0	0	17,857	0	0	0	171	02/01/2022 .	1FE
	World Omni Auto WOART 2015-B A3 ABS 1.490%			,			,,,,,,,,,,,,,,,,,,,,,,,,,,,,,,,,,,,,,,,	,							,						
98160Y-AD-7	12/15/20		03/15/2018	Paydown		154,519	154,519	154,492	154,512	0	7	0	7	0	154,519	0	0	0	376	12/15/2020	1FE
	TORONTO DOM BANK Corp Note Non Call 1.625%																				
	03/13/18	A	03/13/2018	Maturity		425,000	425,000	424,987	424,999	0	1	0	1	0	425,000	0	0	0	3,453	03/13/2018 .	1FE
	TOTAL CAP CANADA Corp Note MW 12.5BP 1.450%	1.								_	_		_	_		_	_	_			
	01/15/18	A	01/15/2018	Maturity		400,000	400,000	399,616	399,997	00	3	0	3	0	400,000	0	0	0	2,900	01/15/2018 _	1FE
	Kommunalbanken Corp Note Non Call Prv Plc 1.000% 03/15/18	n	00/15/0010	Made and dec		E4E 000	E4E 000	E44 007	E44 0E0		150		150		E4E 000				0.705	00/45/0040	455
	RABOBANK NED NY Corp Note Non Call 1.700%	U	03/15/2018	maturity		545,000	545,000	541,267	544,850		150		150		545,000				2,725	03/15/2018 .	IFE
	03/19/18	n	03/19/2018	Maturity		300.000	300.000	299,343	299,971	0	29	0	29	0	300,000	0	0	0	2,550	_03/19/2018 _	1FF
	SUMITOMO MITSUI Corp Note Non CallI 1.500%	D	907 107 20 10	matarity																1.90/ 10/ 2010 1	
865622-AY-0		D	01/18/2018	Maturity		970.000	970.000	967.206	969.973	0	27	0	27	0	970.000	0	0	0	7 . 275	.01/18/2018 .	1FE
3899999 S	ubtotal - Bonds - Industrial and Misce	ellaneou	ıs (Unaffili	ated)		5.882.069	5.882.069	5,868,585	5.863.976	0	236	0	236	0	5.882.069	0	0	0	39.146	XXX	XXX
	otal - Bonds - Part 4		(011011111			6.952.100	6,952,100	6.987.659	6.976.555	0		0	(42.313)	0	6.952.100	0	0	0	45.263	XXX	XXX
	otal - Bonds - Part 5					XXX	XXX	XXX	XXX	XXX	XXX	XXX	XXX	XXX	XXX	XXX	XXX	XXX	XXX	XXX	XXX
												^^^					^^^		-		
	otal - Bonds					6,952,100	6,952,100	6,987,659	6,976,555	0	. , ,	0	(42,313)		6,952,100		0	0		XXX	XXX
	otal - Preferred Stocks - Part 4					0	XXX	0	0	0		0	0	0	0	0	0	0		XXX	XXX
	otal - Preferred Stocks - Part 5					XXX	XXX	XXX	XXX	XXX	XXX	XXX	XXX	XXX	XXX	XXX	XXX	XXX	XXX	XXX	XXX
	otal - Preferred Stocks					0	XXX	0	0	0	0	0	0	0	0	0	0	0		XXX	XXX
000000-00-0	UHC Liquidity Pool Pro Rata Share Portion		03/30/2018	JP Morgan Pool	271,633,574.000	271,633,574		271,633,574	52,576,719	0	0	0	0	0	271,633,574	0	0	0	171,451		L
9099999. S	ubtotal - Common Stocks - Industrial	and Mi	scellaneou	us (Unaffiliated)		271,633,574	XXX	271,633,574	52,576,719	0	0	0	0	0	271,633,574	0	0	0	171,451	XXX	XXX
	otal - Common Stocks - Part 4			· '		271,633,574	XXX	271,633,574	52,576,719	0	0	0	0	0	271.633.574	0	0	0		XXX	XXX
	otal - Common Stocks - Part 5					XXX	XXX	XXX	XXX	XXX	XXX	XXX	XXX	XXX	XXX	XXX	XXX	XXX	XXX	XXX	XXX
	otal - Common Stocks					271.633.574	XXX	271.633.574	52.576.719	0		,,,,,	0	1	271.633.574	7000	^~~	0	1	XXX	XXX
						,,		1	- , , , ,	-		0			,,	0	0				_
	otal - Preferred and Common Stocks	i				271,633,574	XXX	271,633,574	52,576,719	0		0	0		271,633,574	0	0	0		XXX	XXX
9999999 - T	otals					278,585,674	XXX	278,621,233	59,553,274	0	(42, 313)	0	(42,313)	0	278,585,674	0	0	0	216,714	XXX	XXX

⁽a) For all common stock bearing the NAIC market indicator "U" provide: the number of such issues.....

Schedule DB - Part A - Section 1 - Options, Caps, Floors, Collars, Swaps and Forwards Open NONE

Schedule DB - Part B - Section 1 - Futures Contracts Open NONE

Schedule DB - Part B - Section 1B - Brokers with whom cash deposits have been made **NONE**

Schedule DB - Part D - Section 1 - Counterparty Exposure for Derivative Instruments Open NONE

Schedule DB - Part D-Section 2 - Collateral for Derivative Instruments Open - Pledged By **NONE**

Schedule DB - Part D-Section 2 - Collateral for Derivative Instruments Open - Pledged To **NONE**

Schedule DL - Part 1 - Reinvested Collateral Assets Owned **NONE**

Schedule DL - Part 2 - Reinvested Collateral Assets Owned NONE

SCHEDULE E - PART 1 - CASH

Month End Depository Balances

1	2	3	4	5	Book Balance at End of Each Month During Current Quarter			
			Amount of	Amount of	6	7	8	1
			Interest Received					
		Rate of	During Current	at Current				
Depository		Interest	Quarter	Statement Date	First Month	Second Month	Third Month	*
JP Morgan Chase New York, NY					499,592	500 , 163	500 , 163	XXX
Bank of America Charlotte, NC					(1,711,238)	(1,380,463)	(1,351,081)	XXX
Bank of NY Mellon New York, NY					1,242		1,051	XXX
0199998. Deposits in depositories that do not								
exceed the allowable limit in any one depository (See								
instructions) - Open Depositories	XXX	XXX						XXX
0199999. Totals - Open Depositories	XXX	XXX	0	0	(1,210,403)	(879,702)	(849,867)	XXX
0299998. Deposits in depositories that do not								
exceed the allowable limit in any one depository (See								
instructions) - Suspended Depositories	XXX	XXX						XXX
0299999. Totals - Suspended Depositories	XXX	XXX	0	0	0	0	0	XXX
0399999. Total Cash on Deposit	XXX	XXX	0	0	(1,210,403)	(879,702)	(849,867)	XXX
0499999. Cash in Company's Office	XXX	XXX	XXX	XXX				XXX
	·							
	·							
OFFICE OF THE COURT OF THE COUR	V/V/		0	0	(1 210 402)	(879.702)	(040.067)	
0599999. Total - Cash	XXX	XXX	U	U	(1,210,403)	(8/9,702)	(849,867)	XXX

SCHEDULE E - PART 2 - CASH EQUIVALENTS

Show Investments Owned End of Current Quarter

Show Investments Owned End of Current Quarter												
1	2	3	4	5	6	7 Book/Adjusted	8 Amount of Interest	9 Amount Received				
CUSIP	Description	Code	Date Acquired	Rate of Interest	Maturity Date	Carrying Value	Due and Accrued	During Year				
0599999. Total	- U.S. Government Bonds					0	0	0				
1099999. Total	- All Other Government Bonds					0	0	0				
1799999. Total	- U.S. States, Territories and Possessions Bonds					0	0	0				
	- U.S. Political Subdivisions Bonds					0	0	0				
3199999. Total	- U.S. Special Revenues Bonds					0	0	0				
3899999. Total	- Industrial and Miscellaneous (Unaffiliated) Bonds					0	0	0				
	- Hybrid Securities					0	0	0				
5599999. Total	- Parent, Subsidiaries and Affiliates Bonds					0	0	0				
	otal - SVO Identified Funds					0	0	0				
	- Issuer Obligations					0	0	0				
	- Residential Mortgage-Backed Securities					0	0	0				
	- Commercial Mortgage-Backed Securities					0	0	0				
	- Other Loan-Backed and Structured Securities					0	0	0				
	- SVO Identified Funds					0	0	0				
8399999. Total	Bonds					0	0	0				
31607A-70-3	Fidelity FIDELITY GOVT MMKT FRGXX		12/31/2017	0.000	XXX	0	0	0				
	First American Government Obligations Fund Z		03/01/2018	0.000	XXX	116,888	0	362				
665278-70-1	Northern Inst Govt Select Port		03/26/2018	0.000	XXX	4,333,264	0	3, 171				
8599999. Subto	otal - Exempt Money Market Mutual Funds - as Identified by the SVO					4,450,152	0	3,533				
					·····	·						
						ļ						
						·		+				
						-						
8899999 - Tota	ıl Cash Equivalents					4,450,152	0	3,533				