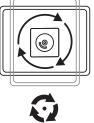


Dimensional Illustrations

WorkFit **Dual Hinge Bow** Accessory

This product is intended for use with most WorkFit Dual Workstations. It is NOT compatible with WorkFit-C, WorkFit-LX, WorkFit-SR, WorkFit-D and WorkFit-DL products. When attaching to WorkFit-T, WorkFit-TL or WorkFit-PD products, an accessory dual-monitor riser kit must be in place (pt # 97-904, 97-907, 97-933-062 or 97-934-062)

> 5 1/4" (133 mm)



Range of Motion:

168° (133 mm)

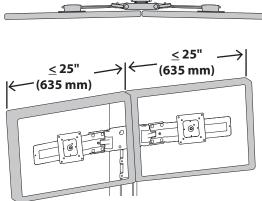
0

LВ kg

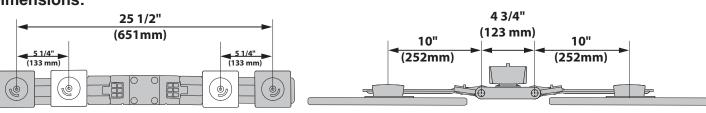
6 lbs. - 14 lbs.

(2.72 kg - 6.35 kg)

Maximum Monitor Width:



Dimensions:



© 2016 Ergotron, Inc. rev. 11/20/2017 DIM-WFDualHinge Content is subject to change without notification

APAC Sales

Corporate Headquarters St. Paul, MN USA (800) 888-8458 +1-651-681-7600 www.ergotron.com sales@ergotron.com

Americas Sales and

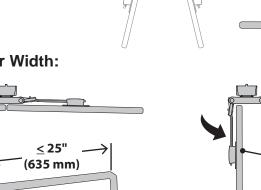
Amersfoort, The Netherlands +31 33 45 45 600 www.ergotron.com info.eu@eraotron.com

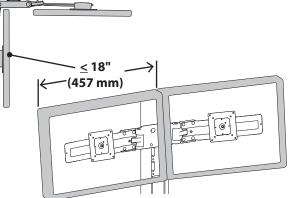
EMEA Sales

Tokyo, Japan www.ergotron.com apaccustomerservice@ergotron.com Worldwide OEM Sales

www.ergotron.com info.oem@ergotron.com







5 1/4"