OCTOBER 2021					OC	TOBE	R 2021
	RAMS		INMATE CO	MMITMENT		SES	
ADCRR assesses recidivism risk and programming needs during intake. Assessment results, along with sentence structure are used to prioritize inmate programmatic goals and placement. These figures represent a snapshot in time and do not include inmates who have already completed the programs.			US Citizens C		TOTAL	%	
		Arson	135	5	140	0.4%	
		Assault	4,509	202	4,711	13.6%	
		Auto Theft	1,734	24	1,758	5.1%	
Program Enrollment	Sub-Total	TOTAL	Burglary/Criminal Trespass	1,908	43	1,951	5.6%
ADCRR Education		4,581	Child/Adult Abuse	274	11	285	0.8%
Functional Literacy	1,786		Child Molestation	1,213	282	1,495	4.3%
High School Equivalency	1,801		Criminal Damage	126	4	130	0.4%
Special Education	63		Domestic Violence	120	1	121	0.3%
Career & Technical Education	931		Drug Possession (All)	1,872	37	1,909	5.5%
Tablet Based College		710	Marijuana Only	34	2	36	0.1%
Addiction Treatment *		685	Drug Sales/Trafficking	3,511	526	4,037	11.7%
Sex Offender Treatment		190	DUI	942	85	1,027	3.0%
Self-Improvement		1,945	Escape	115	1	116	0.3%
Work Programs		17,967	Forgery	228	1	229	0.7%
Arizona Correctional Industries		-	Fraud	185	4	189	0.5%
Labor Contracts	987		Identity Theft	283	6	289	0.8%
Owned & Operated	671		Kidnapping	1,062	175	1,237	3.6%
Intergovernmental Agreements	1,127		Manslaughter/Neg. Homicide	649	73	722	2.1%
Work Incentive Pay Program	15,182		Murder	2,886	361	3,247	9.4%
Total Program Enrollments **	,	26,078	Other	1,443	74	1,517	4.4%
			Rape/Sexual Assault	467	59	526	1.5%
*Seventy-eight percent of inmates assessed at intake have significant substance abuse histories.		Robbery	3,094	137	3,231	9.3%	
**Inmates may be enrolled in more than one program.		Sex Offense	2,646	310	2,956	8.5%	
			Theft	605	6	611	1.8%
<b>INMATE CONTRIBUTIONS / REPARATIONS</b>			Trafficking in Stolen Property	444	5	449	1.3%
AZ COMMUNITY LABOR	This Month	FY YTD	Weapons Offense	1,692	32	1,724	5.0%
Fire Crew Hours	17,535	64,253	TOTAL	32,177	2,466	34,643	100.0%
Public Sector Work Crew Hours	92,512	229,995	%	92.9%	7.1%	- ,	100.0%
ADOT Crews Hours	12,107	32,326		RIMINAL H			
	,	0_,0_0	-	US Citizens C		TOTAL	%
Court Ordered Restitution Collected	\$174,897	\$718,596	Violent Offenders *	22,548	1,742	24,290	70.1%
Victims' Compensation Collected	\$14,511	\$38,614	· Current	18,783	1,684	20,467	59.1%
Victim Notifications of Release	87	356	Historical	3,765	58	3,823	11.0%
	01	550	Non-Violent Offenders	9,629	724	10,353	29.9%
INMATE HEALTH S	SERVICES		TOTAL	32,177	2,466		
Hospital Admissions		TOTAL 32,177 2,466 34,643 100.0% * Total Violent Offenders; includes offenders of a non-violent statute who					
•		itis C5,457	have used a weapon or cause				
Inmates Requiring Ongoing Mental	•			US Citizens C	rim. Aliens	TOTAL	%
		,	Prior ADCRR Prison Term	17,097	391	17,488	50.5%
INMATE CONDUCT / INM/	ATE GRIEVAN	ICES	First ADCRR Prison Term	15,080	2,075	17,155	49.5%
Inmate / Inmate Assaults23	Inmate Grieva	nces229	TOTAL	32,177	2,466	34,643	

Inmate / Staff Assaults......48

The Arizona Department of Corrections **Rehabilitation and Reentry** 

**David Shinn, Director** 

CORRECTIONS

**ATA** GLANCE



# **OCTOBER 2021**

This report contains preliminary statistics as of the end of the month. Changes/updates will be posted on the ADCRR website Please refer to the online reports for the most current data.

#### For further information, contact:

Arizona Department of Corrections Rehabilitation and Reentry 1601 West Jefferson Street Phoenix, Arizona 85007 602-542-5497 https://corrections.az.gov/

This document is available in alternative formats by contacting Central Office Public Access at: 602-542-5886

# **CORRECTIONS AT A GLANCE**

**ARIZONA DEPARTMENT OF CORRECTIONS REHABILITATION & REENTRY** 

OCTOBER 2021

# ADCRR CENSUS

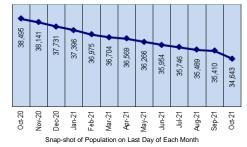
*OP CAP: Operating Capacity Beds = Rated Beds + Temporary Beds					
FACILITY	RATED	TEMP	OP CAP*	POP	
MALE - STATE					
ASPC-Douglas	1,805	343	2,148	1,424	
ASPC-Eyman	3,984	1,833	5,817	5,230	
ASPC-Florence	3,284	697	3,981	2,485	
ASPC-Phoenix	552	168	720	446	
ASPC-Lewis	5,093	870	5,963	4,392	
ASPC-Safford	1,453	416	1,869	941	
ASPC-Tucson	4,600	516	5,116	4,366	
ASPC-Winslow	1,626	216	1,842	1,437	
ASPC-Yuma	4,350	420	4,770	3,211	
STATE TOTAL	26,747	5,479	32,226	23,932	
PRIVATE TOTAL	7,900	662	8,562	7,504	
MALE - TOTAL	34,647	6,141	40,788	31,436	
FEMALE - STATE					
ASPC-Douglas	100	0	100	0	
ASPC-Lewis	11	0	11	1	
ASPC-Perryville	4,214	141	4,355	3,206	
FEMALE -TOTAL	4,325	141	4,466	3,207	
PRISON TOTAL	38,972	6,282	45,254	34,643	
COMMUNITY SUPERVISION OFFENDERS 5,428					
ADCRR TOTAL 40,071					

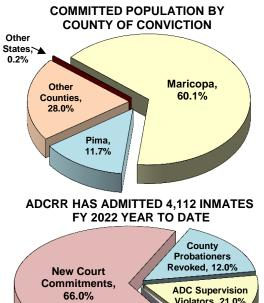
#### INMATE BED CAPACITY & POPULATION DETAIL

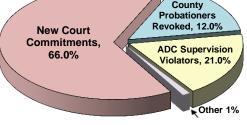
CATEGORY	MALE	FEMALE	TOTAL
Operating Capacity Beds	40,788	4,466	45,254
Inmate Population	31,436	3,207	34,643
Bed Surplus / (Deficit)	9,352	1,259	10,611
Month's Admissions	799	113	912
Month's Releases	1,454	225	1,679
Month's Growth	(655)	(112)	(767)

(°Releasees Served an Average of 35 months)

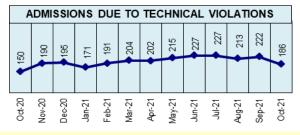
### MONTHLY POPULATION CHANGE







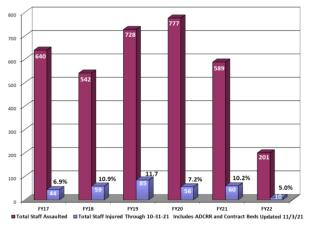
## ADCRR HAS RELEASED 5,424 INMATES FY 2022 YEAR TO DATE



SPECIAL POPULATION GROUPS					
SENTENCE TYPE		MALE	FEMALE	TOTAL	
Death Row		111	3	114	
Minors		20	1	21	
Veterans		1,830	16	1,846	
CITIZENSHIP / GENDER DISTRIBUTION					
	MALE	FEMALE	TOTAL	%	
US Citizens	29,054	3,123	32,177	92.9%	
Crim Aliens	2,382	84	2,466	7.1%	
TOTAL	31,436	3,207	34,643	100.0%	
%	90.7%	9.3%		100.0%	



#### TOTAL STAFF ASSAULTED - WITH INJURY



ADCRR CONSTITUENT CONTACTS	1,753
ADCRR PERSONNEL ON MILITARY LEAVE	86
ADCRR PERSONNEL ON MILITARY STANDBY	60