Digital Power & Thermal Monitoring Products

SPEEDFAX[™]



New! Thermal Monitoring System - SEM3T



Electrical Power Monitoring Software



Assembled Meter Enclosure



most up-to-SPEEDFAX.



contents

| Power Distributions Solutions Introduction | |
|---|-------------|
| Power Monitoring Systems Overview | 9-2 |
| Intelligent Metering and Control Devices | 9-3 |
| Power Meters | |
| PAC2200 | 9-4 |
| PAC3120 | 9-! |
| PAC3200T | 9-0 |
| PAC3220 | 9- |
| PAC4200 | 9-8 |
| 9410 | 9-9 |
| 9810 | 9-10 – 9-1 |
| Enclosed Meters | 9-12 |
| Branch Circuit Monitoring /SEM3 Embedded Metering | 9-13 - 9-20 |
| Enclosures for External Applications | 9-21 – 9-22 |
| MD Meter – BACnet MSTP/IP DIN Rail and Wall Mount Meter | 9-23 |
| Low-voltage Current Transformers | 9-24 - 9-2 |
| Thermal Monitoring Solution | |
| SEM3T | 9-26 – 9-33 |
| Energy Management Software | |
| Powermanager Software | 9-3 |
| WinPM.Net Software | 9-3! |
| Application Engineering | |
| Digitalization for Smart Infrastructure | 9-30 |
| Sarvicas | 0-3. |

Siemens recognizes that high performance facilities make for high performance business. Energy is the lifeline of your business, and better efficiency and sustainability can have a large positive impact on your bottom line.

Energy Management and Control Systems from Siemens are complete enterprise solutions that help you manage the energy costs and availability of your business. With our advanced meters and controls, you can be sure to use only the energy you need, when you need it.

Siemens Power Distribution Solutions contribute toward achieving LEED® certification and provides the needed energy metering data for federal/local government energy reductions programs.

Features and Benefits of Siemens Power Distribution Solutions:

- Power Quality Reliability & Analysis
- Utilities Cost Allocation & Billing
- Utilities Usage Aggregation
- Load Preservation
- Equipment Monitoring
- Facility Monitoring & Automation
- Sequence of Event Recording
- Preventative Maintenance
- Electrical Asset Management

- Additional Products/Services
- Branch Circuit Monitoring
- Sub-Billing and Cost Allocation
- Application Engineering
- Services Agreements
- Network/Communication Components
- Integration with Existing
- SCADA/BAS Systems
- Incorporation of Third Party Devices

For Technical Assistance Contact: 1-800-333-7421

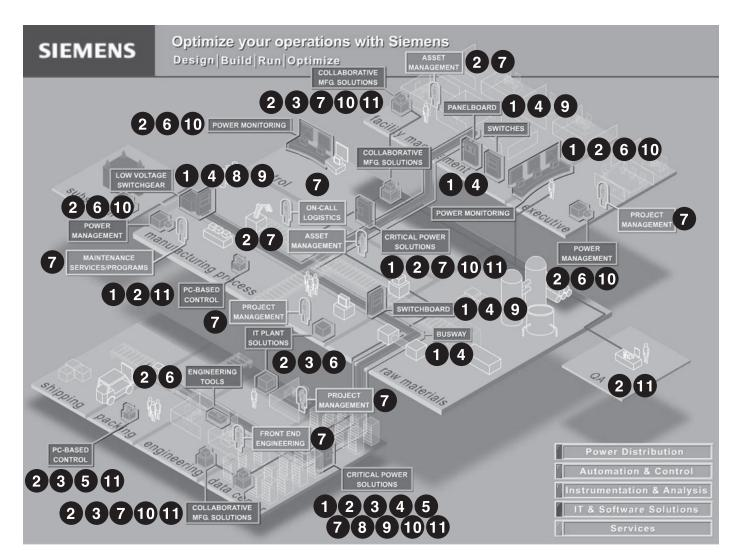
Create Support Ticket Online:

https://support.industry.siemens.com/my/WW/en/requests#createRequest

PDS Request for Information / Request for Quote:

www.usa.siemens.com/pds-request

System Overview Genera



1. Power Meters

Siemens power monitors combine the best of new technologies and proven practices. Monitor critical loads, power quality, and demand via the web directly from the meters.

2. Power Monitoring Software

WinPM.Net and Powermanager web-enabled software facilitates easy, enterprise-wide connection to power monitoring equipment, circuit breakers, and other devices from Siemens and third parties. Access information via the web with unlimited no-cost clients using built-in Web Client via your web browser.

3. Communications Networks

Utilize existing Ethernet or RS-485 communications networks to extract the information you need and get it where it needs to go.

4. Components

Current Transformers (CTs), Voltage/Potential Transformers (PTs), Power Supplies, Ethernet Switches, Protocol Converters. Siemens can provide everything required for your system.

5. Intelligent I/C

Our S7 I/O enables plug-n-play communications with Modbus devices and expands digital and analog input and output functionality of Siemens Systems.

6. Billing and Load Allocation Software

Powermanager is the simplified solution for cost allocation, billing & load/demand analysis using your web browser.

7. Engineering Services

PDS Application Engineers can help from design through commissioning of even the most demanding power quality and monitoring systems.

8. Motor Control Centers

Monitor mains and feeders for critical or power-intensive loads. Communicate with WL, VL and 3VA breakers, SIMOCODE, I/O and devices from other manufacturers. Use Siemens power meters to web-enable new as well as existing MCCs.

9. Low- & Medium-Voltage Switchgear

Web-enable switchgear by having Siemens power monitoring as well as breaker status and upload the information to a corporate Intranet or to the Internet. Use MeterMail™ directly from meters for alarm conditions or simple reporting.

10. Facility Management Systems

Tie into building automation systems to provide the required power and energy information. Many communications options are available ranging from legacy protocols to XML directly from the power monitors.

11. Distributed Control Systems, Automation, and SCADA/Human Machine Interface

Siemens power monitors and/or software can talk to all major vendors' systems.

Intelligent Metering and Control Devices

| | - 115; d F | 107. 4. Gabet 20 107. 7. 48-cm 102. 3. 48-cm 103. 3.09-cm | Torrest to | | | 317. 7.46.00 137. 3.48.00 137. 4 3.09.00 | | 51 MEAN | |
|--|--------------|--|------------|----------------|-------------|--|----------------------|-----------------------------------|--|
| | PAC2200 | PAC3120 | MD Meter | SEM3 | PAC3200T | PAC3220 | PAC4200 | 9410 | 9810 |
| Power, Energy and Demand | | | | | | | | | |
| Voltage/current: per phase, average | | | | _ | | | | | |
| Voltage/current: unbalance | | _ | | _ | | | | - | _ |
| Power: real(kW), reactive(kVAR), apparent(kVA), power factor, frequency | | | | _ | | | | | |
| Energy: bi-directional, import, export | | | | | | | | | |
| Energy kWh: total, net | | | | | | | | | |
| Demand: block, sliding window | | | | | | | | | |
| Demand: thermal predicted | | | | | | | | | |
| Power Quality Analysis | | | | | | | | | |
| Sag(Dip)/Swell disturbances monitoring | | | | | | | | | |
| Voltage disturbance direction detection | | | | | | | | | |
| High speed transient capture | | | | | | | | | 10MHz |
| Harmonics (individual, even, odd, total) up to | FOL | THD only | | 00 | THD only | THD only | 63rd | 63rd | 63rd |
| Sampling rate, maximum samples/cycle Flicker, harmonics to EN50160, IEC 6100-4-7 / 4-15 | 50k | 50k | | 60 | 50k | 50k | 204 | 256 | 1024 |
| | | | | | | | | _ | |
| Configurable for IEEE 519-2014, SEMI/ITIC | | | | | | | | | _ |
| Data and Waveform Logs | | | ı | | l | l | l | _ | _ |
| Triggered by setpoint, schedule, or external signal | | | | | | | | | _ |
| Sequence-of-event logs or alarm logs, variable log depth Minimum/maximum logs | | _ | | - | | | | | |
| Onboard Historical logging Memory | 3 | 3 | | 8GB (6 mos.) | (3) | 3 | 4 | 320MB | 2GB |
| Email data and event logs | | | | 6GB (6 IIIOS.) | | | | OZOWID | 200 |
| Waveform recording | | | | _ | | | | | |
| Waveform in COMTRADE format with FTP | | | | | | | | | |
| GPS time synchronization | NTP/SNTP | | | NTP | NTP/SNTP | NTP/SNTP | SNTP | NTP/SNTP | NTP/SNTP |
| Time-stamps, resolution in seconds | ±1 sec | | | 1 min | ±1 sec | ±1 sec | ±0.1 sec. | ±0.1 msec. | ±0.1 msec. |
| Time synchronization - IEEE1588/IEC615888/PTP | | | | | | | | | |
| Communication Ports, Protocols and I/O | | | | | | | | | |
| () = Optional | | | | | | | | | |
| USB ports | | | 1 | | | | | | 2 (not activated) |
| RS-485-only ports | (1) | 1 | 1 | 1 | | (1) | (1) | 1 | 2 |
| Ethernet ports | (1) | | (1) | 1 | 1 | 2 | 1 (1) | 2 (UTP) | 2 (UTP) |
| PROFIBUS ports PROFINET ports | | | | | | (1) | (1) | | |
| Modbus RTU Slave on serial | (■) | | | _ | | (Z) (II) | (Z) (II) | | |
| Modbus RTU Master on serial ports | _/ | | | _ | | \ — / | \ - / | | |
| Modbus/TCP on Ethernet ports | (三) | | | _ | | | | | |
| Modbus TCP Master over Ethernet | \ | | | _ | _ | _ | | | |
| BACnet MS/TP | | | | | | | | _ | _ |
| BACnet IP on Ethernet ports | | | | | | | | | |
| SNMP | | | | | | | | | |
| DNP 3 | | | | | | | | | |
| IEC 61850 | | | | | | | | | |
| DHCP | () | | | | | | | ■ (IP v4/IP v6) | ■ (IP v4/IP v6) |
| RSTP | | | | | | | | | |
| Secure protocols (HTTPS, SFTP, SSH, Secure Modbus) | | | | | | | | HTTPS | HTTPS |
| Ethernet Gateway: 31 other meters accessible via RS-485 | _ | | _ | | _ | - | (■) | | |
| Multiple masters over Ethernet | 3 | | 2 | 4 | 3 | 3 | 3 | 8 | 8 |
| On-board web server - Realtime, Trending | (■) | | | (CSV output) | | | | | |
| On-board web server - Waveform display | | | | | | /1) | /1) | _ | (16) |
| Analog inputs Analog outputs | | | | | | (1) | (1) | (16) | (16) |
| Digital status/counter inputs (standard/optional add-ons) | 1 | 2 | | 2/(44) | 1 | 2 / (8) | 2 / (8) | 3 / (24) | 8 / (24) |
| Digital relay outputs (control/pulse) | 1 | 2 | 1 | 1 | 1 | 2/(4) | 2/(4) | 1/(8) | 4 FA/2RO (8RO) ^① |
| Integrated display | B/W | B/W | B/W | Opt. Color | | B/W | B/W | Color | Color |
| | , | | · · · · | | | | | | |
| | | | | | | | | ½ cycle | ½ cycle |
| Setpoints, Alarming and Control Setpoints, minimum response time | | | | | | | | , | |
| Setpoints, Alarming and Control | | and/or, > < | _ | Grouping | and/or, > < | and/or, > < | and/or, > < | | |
| Setpoints, Alarming and Control Setpoints, minimum response time | | | - | Grouping | and/or, > < | and/or, > < | and/or, > < | | |
| Setpoints, Alarming and Control Setpoints, minimum response time Math, logic, trig, log, linearization formulas Multi-condition alarms | | | _ | Grouping | and/or, > < | and/or, > < | | _ | |
| Setpoints, Alarming and Control Setpoints, minimum response time Math, logic, trig, log, linearization formulas Multi-condition alarms Email on alarm | | | | Grouping | and/or, > < | and/or, > < | | | |
| Setpoints, Alarming and Control Setpoints, minimum response time Math, logic, trig, log, linearization formulas Multi-condition alarms Email on alarm Revenue metering | 1.0 | | | Grouping | and/or, > < | and/or, > < | | | |
| Setpoints, Alarming and Control Setpoints, minimum response time Math, logic, trig, log, linearization formulas Multi-condition alarms Email on alarm Revenue metering ANSI C12.1 accuracy compliant ANSI C12.20 | 1.0 | | 0.2 | Grouping 0.2 | and/or, > < | and/or, > < | | | : |
| Setpoints, Alarming and Control Setpoints, minimum response time Math, logic, trig, log, linearization formulas Multi-condition alarms Email on alarm Revenue metering ANSI C12.1 accuracy compliant ANSI C12.20 EN50160 Compliance Reporting | 1.0 | and/or, > < | | | • | | - | | : |
| Setpoints, Alarming and Control Setpoints, minimum response time Math, logic, trig, log, linearization formulas Multi-condition alarms Email on alarm Revenue metering ANSI C12.1 accuracy compliant ANSI C12.20 EN50180 Compliance Reporting IEC 61000-4-30 Class A/S | | and/or, > < | | | 0.5 | 0.5 | - | 0.2 ² | 0.2 |
| Setpoints, Alarming and Control Setpoints, minimum response time Math, logic, trig, log, linearization formulas Multi-condition alarms Email on alarm Revenue metering ANSI C12.1 accuracy compliant ANSI C12.20 EN50160 Compliance Reporting IEC 61000-4-30 Class A/S IEC 61577-12 accuracy compliant | 1.0 | and/or, > < | | 0.2 | • | 0.5 | 0.2 | 0.2 [©] | 0.2 ■ (Ed4) ■ (Class A Ed3) |
| Setpoints, Alarming and Control Setpoints, minimum response time Math, logic, trig, log, linearization formulas Multi-condition alarms Email on alarm Revenue metering ANSI C12.1 accuracy compliant ANSI C12.20 EN50160 Compliance Reporting IEC 61000-4-30 Class A/S IEC 61577-12 accuracy compliant IEC 62053-22 replaces IEC 60687 0.2S compliant | 1.0 | 0.5 | | | 0.5 | 0.5 | - | 0.2 [®] ■(Class S Meter) | 0.2 (Ed4) (Class A Ed3) |
| Setpoints, Alarming and Control Setpoints, minimum response time Math, logic, trig, log, linearization formulas Multi-condition alarms Email on alarm Revenue metering ANSI C12.1 accuracy compliant ANSI C12.20 EN50160 Compliance Reporting IEC 61000-4-30 Class A/S IEC 65053-22 replaces IEC 60687 0.2S compliant IEC 62053-23, 24 compliant for Reactive Energy accuracy | 1.0 | and/or, > < | | 0.2 | 0.5 | 0.5 | 0.2 | 0.2 [©] | 0.2 (Ed4) (Class A Ed3) (0.1S) (0.25) |
| Setpoints, Alarming and Control Setpoints, minimum response time Math, logic, trig, log, linearization formulas Multi-condition alarms Email on alarm Revenue metering ANSI C12.1 accuracy compliant ANSI C12.20 ENS0180 Compliance Reporting IEC 61000-4-30 Class A/S IEC 61577-12 accuracy compliant IEC 62053-22 replaces IEC 60687 0.2S compliant IEC 62053-23, 24 compliant for Reactive Energy accuracy IEC 62586-1 (new Power Quality standard) | 1.0 | and/or, > < 0.5 | | 0.2 | 0.5 | 0.5 | 0.2 | 0.2 [®] | 0.2 (Ed4) (Class A Ed3) (0.15) (0.25) |
| Setpoints, Alarming and Control Setpoints, minimum response time Math, logic, trig, log, linearization formulas Multi-condition alarms Email on alarm Revenue metering ANSI C12.1 accuracy compliant ANSI C12.20 EN50160 Compliance Reporting IEC 61000-4-30 Class A/S IEC 61577-12 accuracy compliant IEC 62053-22 replaces IEC 60687 0.2S compliant IEC 62053-22 dompliant for Reactive Energy accuracy IEC 62586-1 (new Power Quality standard) IEC 60687 accuracy class compliant | 1.0 | 0.5 | | 0.2 | 0.5 | 0.5 | 0.2 | 0.2 [©] (Class S Meter) | 0.2 (Ed4) (Class A Ed3) (0.1S) (0.25) (0.2) |
| Setpoints, Alarming and Control Setpoints, minimum response time Math, logic, trig, log, linearization formulas Multi-condition alarms Email on alarm Revenue metering ANSI C12.1 accuracy compliant ANSI C12.20 ENS0180 Compliance Reporting IEC 61000-4-30 Class A/S IEC 61577-12 accuracy compliant IEC 62053-22 replaces IEC 60687 0.2S compliant IEC 62053-23, 24 compliant for Reactive Energy accuracy IEC 62586-1 (new Power Quality standard) | 1.0 | and/or, > < 0.5 | | 0.2 | 0.5 | 0.5 | 0.2 | 0.2 [®] | 0.2 (Ed4) (Class A Ed3) (0.1S) (0.25) |

Some Features are optional, Refer to datasheets for allowable port configurations. Products meet or exceed the accuracy requirements of the standards listed; due to form factors, not all ANS/IEC compliance tests may apply. Some products certified by third party laboratory.

FA - Form A contact output, RO - Relay output.
 This meter is 0.2S compliant at 5A nominal CT, and 0.5S compliant at 1A nominal CT.

[©] Load profile kWh/day for 63 days, kWh/month for 24 months. © Load profile kWh/15min values for 40 days.

Reliable and Precise Monitoring of Electrical Power Systems

The **PAC2200** is a powerful compact din rail mounted power monitoring device that is suitable for use in industrial, government and commercial applications where basic metering and energy monitoring is required. The meter may be used as a standalone device monitoring over 50+ parameters or as part of an industrial control, building automation or global power monitoring system. Metering and monitoring applications range from simple analog volt and amp meter replacements to stand-alone

sub billing or cost allocation installations with multiple tariffs.

The PAC2200 provides open communications using Modbus RTU/TCP, and Mbus protocols for easy integration into any local or remote monitoring system. With a built-in web server viewing your data has never been easier. Simple configuration of the meter can be done from the front display or by using a PC with SENTRON powerconfig setup free software available for download from SIEMENS website.

Precision

- ANSI C12.1 Class 1
- Energy Measurement
 - Voltage +/- 0.5%
 - Current +/- 0.5%
 - Power Factor +/- .5%
 - Sampling Rate 135K/per cycle
- Revenue Accurate
 - Sub Billing
 - Cost Allocation
 - MID Certified variant for European customers
- Cost Effective

Energy Management

- Serves three masters via the TCP connection
- Energy Consumption
- Automation Integration
- Solution for LEED® credit
- Monitors Critical Equipment
- Modbus TCP/RTU
- Mbus

Reliability

- Economical Measurement
 - Commercial
 - Industrial
 - Residential
- Degree of Protection
 - Front IP40
 - Rear IP20
- 400V Connected Voltage
- Simple Retrofit Installation
- Integration with Existing Systems







Condensed LCD Display to indicate:

- Display title or designation of the displayed measurements
- Phase
- Measured value
- Uni
- Labeling of function keys

Example of operating menu:

The texts can be displayed in several languages, which can be selected directly on the device. The condensed graphic LCD display facilitates reading even from a distance. For optimum visability even in poor light conditions the PAC2200 comes with a gradually adjustable background illumination.

Order information

| Product | Catalog Number |
|---|------------------|
| PAC2220 Modbus RTU, L-L: 400 V, L-N: 230 V, 5 Amp, self-powered, screw terminals | 7KM22002EA301DA1 |
| PAC2220 Modbus TCP, L-L: 400 V, L-N: 230 V, 5 Amp, strd rail instr, self-powered, screw terminals | 7KM22002EA301EA1 |
| PAC2220 Modbus RTU, MID Certified, L-L: 400 V, L-N: 230 V, 5 Amp, self-powered, screw terminals | 7KM22002EA301HA1 |
| PAC2220 Modbus TCP, MID Certified ,L-L: 400 V, L-N: 230 V, 5 Amp, self-powered, screw terminals | 7KM22002EA301JA1 |

① Languages included as standard in the meter are English, German, French, Spanish, Italian, Portuguese, Turkish, Russian and Chinese.

PAC3120 Power Meter

Basic Monitoring of Electrical Power Systems

The **PAC3120** is a powerful compact power monitoring device that is suitable for use in industrial, government and commercial applications, where basic metering and energy monitoring is required. The meter may be used as a stand alone device monitoring over 100+ parameters or as part of an industrial control, building automation or global power monitoring system. Metering and monitoring applications range from simple analog volt and amp meter replacements to stand-alone sub-billing or cost allocation installations.

The PAC3120 has many features not usually found in this price class of meters. A large graphical display supports multiple languages and easy to use menus that can be used to set up the meter. The meter also has built in Modbus RTU communications via a RS485 interface. The meter comes standard with two digital inputs and two digital outputs. One output is suitable for pulse output for export/import real and reactive energy. The other output is controllable from an outside source by way of a Modbus register.

Precision

- ANSI C12.20 class 0.5
- Energy Measurement
 - Voltage +/- 0.2%
 - Current +/- 0.2%
 - Power Factor +/- 0.5%
 - Sampling Rate 135k/per cycle
- Revenue Accurate
 - Sub Billing
 - Cost Allocation
- Cost Effective

Energy Management

- Energy Consumption
- Demand Control
- Automation Integration
- Solution for LEED® credit
- Monitors Critical Equipment
- Sub Metering

Reliability

- Economical Measurement
 - Commercial
 - Industrial
 - Residential
- Degree of Protection
 - Front IP65
 - Rear IP20
- 480V Connected Voltage
- Simple Retrofit Installation
- Integration with Existing Systems



Full Graphic LCD Display to indicate:

- Display title or designation of the displayed measurements
- Phase
- Measured value
- Unit
- Labeling of function keys



Example of operating menu

With an easy-to-read adjustable back lit LCD display, the PAC3120 can be commissioned in only two steps. After selecting the language and setting two parameters (voltage and current inputs), the meter is ready for use. ①



Order information

| Product | Catalog Number |
|--|--------------------|
| PAC3120 Compression terminals AC/DC | 7KM31200BA011DA0 |
| PAC3120 Compression terminals DC Only | 7KM31201BA011EA0 |
| Adapter Plate for 4700/4720 meter cutout | 93-47ADAPTER |
| PAC32/4200 Meter DIN Rail adapter – Meter display will not be seen | 7KM9900-0YA00-0AA0 |
| PAC32/4200 Meter DIN Rail 2-adapter – Meter display will be seen | 7KM9900-0XA00-0AA0 |

Languages included as standard in the meter are English, German, French, Spanish, Italian, Portuguese, Turkish, Russian and Chinese.

PAC3200T Power Meter

Reliable and Precise Monitoring of Electrical Power Systems

The **PAC3200T** is a powerful compact din rail mounted power monitoring device that is suitable for use in industrial, government and commercial applications where basic metering and energy monitoring is required. The meter may be used as a standalone device monitoring over 100+ parameters or as part of an industrial control, building automation or global power monitoring system. Metering and monitoring applications range from simple analog volt and amp meter replacements to stand-alone sub billing or cost allocation installations with multiple tariffs.

The PAC3200T provides open communications using Modbus TCP protocol for easy integration into any local or remote monitoring system. With a built-in web server viewing your data has never been easier. Simple configuration of the meter can be done by using a PC with SENTRON powerconfig setup free software available for download from SIEMENS website.

Precision

- ANSI C12.20 Class 0.5s
- Energy Measurement
 - Voltage +/- 0.5%
 - Current +/- 0.5%
 - Power Factor +/- .5%
 - Sampling Rate 135K/per cycle
 - Total Harmonic Distortion (THD)
- Revenue Accurate
 - Sub Billing
 - Cost Allocation
- Cost Effective

Energy Management

- Serves three masters via the TCP connection
- Energy Consumption
- Automation Integration
- Solution for LEED® credit
- Monitors Critical Equipment
- Modbus TCP/RTU

Reliability

- Economical Measurement
 - Commercial
 - Industrial
 - Residential
- Degree of Protection
 - Front IP40
 - Rear IP20
- 400V Connected Voltage
- Simple Retrofit Installation
- Integration with Existing Systems





- DIN rail mount
- Modbus TCP/Ethernet Port available on the top right slot
- No Integrated display



Current and Voltage Input wiring screw terminals



Digital Input and Digital Output wiring screw terminals

Order information

| Product | Catalog Number |
|--|------------------|
| PAC3200T DIN Rail Mount Power Meter without DISPLAY, AC/DC, Modbus TCP, L-L: 400 V, L-N: 230 V, 5 A, wide-range pwr sup. unit AC/DC, screw terminals | 7KM32000CA011AA0 |

1 Languages included as standard in the meter are English. German, French, Spanish, Italian, Portuguese, Turkish, Russian and

PAC3220 Power Meter

Reliable and Precise Monitoring of Electrical Power Systems

The **PAC3220** is a powerful compact power monitoring device that is suitable for use in industrial, government and commercial applications where basic metering and energy monitoring is required. The meter may be used as a stand alone device monitoring over 100+ parameters or as part of an industrial control, building automation or global power monitoring system. Metering and monitoring applications range from simple analog volt and amp meter replacements to stand-alone sub billing or cost allocation installations with multiple tariffs.

The PAC3220 provides open communications using Modbus RTU/TCP, PROFIBUS-DP, and PROFINET protocols for easy integration into any local or remote monitoring system. With a built-in web server viewing your data has never been easier. Simple configuration of the meter can be done from the front display or by using a PC with SENTRON powerconfig setup free software available for download from SIEMENS website.

Precision

- ANSI C12.20 Class 0.5s
- Energy Measurement
 - Voltage +/- 0.2%
 - Current +/- .2%
 - Power Factor +/- .5%
 - Sampling Rate 135K/per cycle
 - Total Harmonic Distortion (THD)
- Revenue Accurate
 - Sub Billing
 - Cost Allocation
- Cost Effective

Energy Management

- Serves three masters via the TCP connection
- Energy Consumption
- Automation Integration
- Solution for LEED® credit
- Monitors Critical Equipment
- Modbus TCP/RTU
- Industrial Systems
 - PROFIBUS
 - PROFINET

Reliability

- Economical Measurement
 - Commercial
 - Industrial
 - Residential
- Degree of Protection
 - Front IP65
 - Rear IP20
- 600V Connected Voltage
- Simple Retrofit Installation
- Integration with Existing Systems



96 mm [3.78 in.]

Full Graphic LCD Display to indicate:
• Display title or designation of the

- Display title or designation displayed measurements
- Phase
- Measured value
- Unit
- Labeling of function keys



Example of operating menu:

The texts can be displayed in several languages, which can be selected directly on the device. The large graphic LCD display facilitates reading even from a distance. For optimum visability even in poor light conditions the PAC3220 comes with a gradually adjustable background illumination.



Example of Optional Expansion Module install

Order information

| Product | Catalog Number |
|--|------------------|
| PAC3220 compression terminals (not suitable for use with ring tongue terminals), AC/DC | 7KM32200BA011DA0 |
| PAC3220 compression terminals (not suitable for use with ring tongue terminals), DC only | 7KM32201BA011EA0 |
| Expansion Module - PAC PROFIBUS DP | 7KM93000AB010AA0 |
| Expansion Module - PAC PROFINET | 7KM93000AE020AA0 |
| Expansion Module - PAC MODBUS RTU | 7KM99000XA000AA0 |
| Expansion Module - I(N), I(Diff), Analog for PAC 3220 or 4200 | 7KM92000AD000AA0 |
| PAC3220/4200 Meter DIN Rail adapter – Display faces backwards towards standard mounting rail | 7KM99000YA000AA0 |
| PAC3220/4200 Meter DIN Rail 2-Tier adapter – Display faces forward | 7KM99000XA000AA0 |
| Power Supply. Input: 120-230V AC / 110-300V DC Output: 24 V DC 4 Amps. DIN Rail mounted. | US2:PWRSP4A |
| Adapter Plate for 4700/4720 meter cutout | 93-47ADAPTER |

 Languages included as standard in the meter are English, German, French, Spanish, Italian, Portuguese, Turkish, Russian and Chinese.

Reliable and Precise Monitoring of Electrical Power Systems

The **PAC4200** is a feature packed power monitoring device that is suitable for use in industrial, government and commercial applications where basic to advanced metering, logging, and I/O is required. The meter may be used as a stand alone device monitoring over 200 parameters or as part of an industrial control, building automation or global enterprise wide monitoring system.

Advanced power quality monitoring and logging applications range from single low-voltage breaker / building metering to sub-station main feeder monitoring, sub-billing or cost allocation installations with multiple tariffs. Whether your goal is to reduce operation cost, reduce your carbon footprint or to

maintain your power assets, the PAC4200 meter should be an important part of your power monitoring system.

The PAC4200 provides open communication using the standard built-in Ethernet Modbus TCP and has the capability of communicating through Optional Modbus RTU, PROFIBUS-DP, and PROFINET protocol modules simultaneously. This allows for easy integration into any local or remote monitoring system. With a built-in web server viewing your data has never been easier. The gateway functionality of this device reduces installation cost by replacing other gateway devices and simplifying wiring.

Precision


- ANSI C12.20 Class .2s
- Energy Measurement
 - Voltage +/- .2%
 - Current +/- .2%
 - Power Factor +/- .5%
 - Sampling Rate 204/per cycle
 - Individual Harmonics up to 63rd
- Power Quality
- Revenue Accurate
 - Sub Billing
 - Cost Allocation
- Cost Effective

Energy Management

- Serves three masters via the TCP connection
- Energy Consumption
- Min/Max and Event Logs
 - Storage Capacity 40 days at 15 min intervals
 - Event Logging 4000 events
- Demand Control
- Automation Integration
- Modbus Gateway
- Modbus TCP/RTU
- Industrial Systems
 - PROFIBUS
 PROFINET

Reliability

- Monitors Critical Equipment
- Economical Measurement
 - Commercial
 - Industrial
- Degree of Protection
 - Front IP65
 - Rear IP20
- 600V Connected Voltage
- Customizable Displays
- Simple Retrofit Installation
- Integration with Existing Systems
- Solution for LEED® credit





Order information

| Product | Catalog Number |
|--|------------------|
| PAC4200 compression terminals (not suitable for use with ring tongue terminals), AC/DC | 7KM42120BA003AA0 |
| PAC4200 compression terminals (not suitable for use with ring tongue terminals), DC only | 7KM42111BA003AA0 |
| Expansion Module - PAC PROFIBUS DP | 7KM93000AB010AA0 |
| Expansion Module - PAC PROFINET | 7KM93000AE020AA0 |
| Expansion Module - PAC MODBUS RTU | 7KM99000XA000AA0 |
| Expansion Module - PAC additional I/O | 7KM92000AB000AA0 |
| Expansion Module - I(N), I(Diff), Analog for PAC 3220 or 4200 | 7KM92000AD000AA0 |
| PAC3220/4200 Meter DIN Rail adapter – Meter display will not be seen | 7KM99000YA000AA0 |
| PAC3220/4200 Meter DIN Rail 2-Tier adapter – Meter display will be seen | 7KM99000XA000AA0 |
| Power Supply. Input: 120-230V AC / 110-300V DC Output: 24 V DC 4 Amps. DIN Rail mounted. | US2:PWRSP4A |
| Adapter Plate for 4700/4720 meter cutout | 93-47ADAPTER |

① 99mm, 3.90 in., with expansion module

9410 Web-Enabled Power Quality & Analysis Meter

Reliable and Precise Monitoring of Electrical Power Systems

The **9410** series meters are ideally suited to local and remote monitoring of lowor high-voltage electrical installations in industrial facilities, commercial buildings, utility networks or critical power environments. Facility and operations personnel will benefit in energy-related costs while avoiding power quality conditions that can reduce equipment life and productivity.

The 9410 series meter is easy to install and use, offering integrated or remote high-visibility displays. A range of expansion modules help match features to the application and support field-upgrading of meters as required. Serial and Ethernet communication enable the meter to be used within a WinPM.Net power management system or with third-party management systems.

Precision

- ANSI C12.20 Class 0.2s
 - Energy Measurement
 - Voltage +/- .1%
 - Current +/- .1%
 - Power Factor +/- .5%
 - Sampling Rate 256/ per cycle
 - Individual Harmonics up to 63rd
 - Sags / Swells Detection
 - Programmable Math / Logic Function
- Revenue Accurate
 - Sub Billing
 - Cost Allocation

Energy Management

- Energy Consumption
- 9410 Waveform Capture
- Onboard Waveform Display Webpages
- Customizable Webpages
- Min/Max and Event Logs
- Demand Control
- Automation Integration
- Solution for LEED® credit
- Monitors Critical Equipment
- Modbus Gateway
- Modbus TCP/RTU
- Modbus Master
- Industrial Systems
- IEC 61850 Protocol

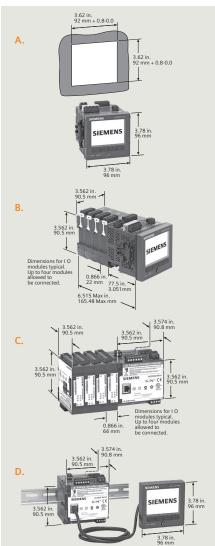
Reliability

- Economical Measurement
 - Commercial
 - Industrial
- Degree of Protection
 - Front IP54, UL type 12
 - Rear IP30
- 600V Connected Voltage
- Customizable Displays
- Email Alarms through Ethernet
- Field Addable Modules
- Simple Retrofit Installation
- Integration with Existing Systems

Order information

| Product | Catalog Number |
|--|----------------|
| 9410 AC Powered Panel meter with integrated color display, 1 DO, 3 DI, dual port Ethernet | US2:9410DC |
| 9410 AC Powered DIN transducer meter packaged with remote display (includes 3m cable) | US2:9410RC |
| 9410 AC Powered Meter without display (DIN rail mount transducer version) with 1 DO, 3 DI, dual port Ethernet | US2:9410TC |
| 9410 DC Powered Panel meter with integrated color display, 1 DO, 3 DI, dual port Ethernet, 20Vdc-60Vdc PS | US2:9410D24VDC |
| 9410 DC Powered DIN transducer meter packaged with remote display (includes 3m cable), 20Vdc-60Vdc PS | US2:9410R24VDC |
| 9410 DC Powered Meter without display (DIN rail mount transducer version) with 1 DO, 3 DI, dual port Ethernet, 20Vdc-60Vdc PS | US2:9410T24VDC |
| 9410 Panel meter with integrated color display, 1 DO, 3 DI, dual port Ethernet. Measurement Canada - Ready to be Hardware/Firmware sealable. SIEMENS Canada to work with local sealing house for actual hardware sealing | US2:9410DCAN |
| Accessories | Catalog Number |
| 9410 Remote color LCD display, 96 mm x 96 mm, with 3 m cable | US2:948DISP96 |
| 9410 I/O Module with 2 relay outputs, and 6 digital inputs (wetted) | US2:948M2DO6DI |
| 9410 I/O Module, 2 analog outputs (4 - 20 mA, 0- 10 VDC), and 4 analog inputs (4 - 20 mA, 0 - 30 VDC) | US2:948M2AO4AI |
| 9410 Voltage and Current Sealing Kit (included with base meter) | US2:9410SK |
| 9410 Remote display cable, 10 meters | US2:948DCAB10 |
| 9410 Remote Display Mounting Adapter kit for 4" round hole - requires 9410RC | US2:94PMAK |
| 9410 Replacement hardware kit for 9410 meter | US2:94PMHWK |
| 9410 Replacement hardware kit for remote display | US2:94PMRDHWK |
| 9410 24Vdc Meter replacement hardware kit for remote display | US2:94PMHWKDC |





Dimensions:

- A. Meter with integrated display panel mount into a square cutout
- B. Meter with integrated display with up to (4) I/O module
- C. Din Rail mounted meter with up to (4) I/O modules
- D. Din Rail Mounted meter with remote display

9810 High Accuracy Advanced Power Quality and Analysis Meter

Power Quality Meter with Web Server Technology

The Siemens 9810 series high accuracy and advanced power quality meter combines accurate; 3-phase energy and power measurement with data logging, power quality analysis, e-mail, alarming, Modbus mastering, Transient detection, Disturbance Direction Detection (DDD), Pre-Event/Post-Event Waveform capture and extensive I/O capabilities in a highly flexible and modular format. Analysis results are captured in the event log, along with a time-stamp and confidence level indicating level of certainty. The 9810 base meter includes 8 digital inputs capable of providing ±1 millisecond time stamping and 4 digital outputs. The 9810 meters support numerous protocols including Modbus, ION, DNP3, IEC 61850, HTTP, HTTPS, DLMS, FTP, SNMP, SMTP, DPWS, RSTP, PTP, NTP/SNTP, GPS, Syslog, and DHCP protocols.

Fast sampling rates and extensive memory make this the perfect choice for critical power systems making analysis of issues possible for correction and prevention. As a data accumulator, the 9810 meter can also save money and time by simplifying wiring and networking. Information from the meter and downstream devices can be displayed on the large capacitive 7" touch display or smaller 3.5" display, on customizable web pages in reports and screens.

Applications for the 9810 meter range from critical power applications such as data centers to industrial, commercial and government power and power quality monitoring systems. The 9810 meter is offered in a number of forms from single meter enclosures integrated into Siemens switchgear, switchboard and panelboards. Place this high end power quality meter throughout the power distribution system where critical information is desired. Know what is happening in your facility and get maximum efficiency.



- ANSI C12.20 Class .1s
- Energy Measurement
 - Voltage +/- .1%
 - Current +/- .1%
 - Power Factor +/- .5%
 - 9810 Sampling Rate 1024 samples per cycle
 - 9810 Individual Harmonics up to 63rd
 - Sags / Swells Detection
 - Programmable Math / Logic Function
- Revenue Accurate
 - Sub Billing
 - Cost Allocation

Reliability

- Economical Measurement
 - Commercial
- Industrial
- 600V Connected Voltage
- Email Alarms
- Customizable Displays
- Password Protected
- Hardware Lockable
- Supports Copper Ethernet
- Integration with Existing Systems

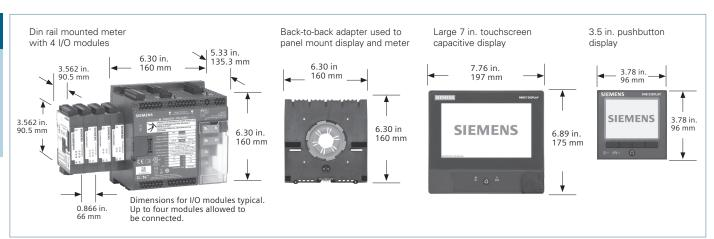


Energy Management

- Energy Consumption
- Waveform Capture
- Transient Capture 17 µs @ 60 Hz
- Disturbance Direction Detection (DDD)
- Customizable Webpages
- Extensive data logging, trending and forecasting

Non-volatile on-board logging of min/ max values, energy and demand, maintenance data, alarms, and any measured parameters. Trending and short-term forecasting of energy, demand, and measured parameters.

- Demand Control
- Automation Integration
- Monitors Critical Equipment
- Modbus Master / Gateway
- Supports Multiple Protocols
- Supports Multiple Master via Ethernet



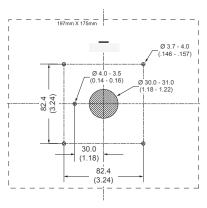
9810 High Accuracy Advanced Power Quality and Analysis Meter

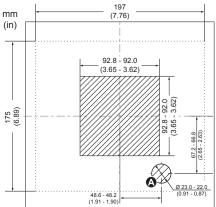
Order information

| 9810 Series Base Model | Catalog Number |
|--|-------------------|
| 9810 with 7" display (either din rail or panel mount) | US2:9810RC |
| 9810 without display | US2:9810TC |
| 9810RC 24VDC DIN transducer meter packaged with remote display, LVDC power supply (includes B2B adapter and 3m cable) | US2:9810R24V |
| 9810TC 24VDC Meter without display, LVDC power suppply | US2:9810T24V |
| 9810RC LVCS DIN transducer meter packaged with remote display, LVCS current input (includes B2B adapter and 3m cable) | US2:9810RCLVCS |
| 9810TC LVCS Meter without display, LVCS current input | US2:9810TCLVCS |
| 9810RC LVSC 24VDC DIN transducer meter packaged with remote display, LVDC power supply, LVCS current input (includes B2B adapter and 3m cable) | US2:9810RLVCS24V |
| 9810TC LVSC 24VDC Meter without display, LVDC power supply, LVCS current input | US2:9810TLVCS24V |
| Expansion Add-on Modules | Catalog Number |
| I/O Module-Digital (6IN/2OUT) | US2:948M2DO6DI |
| I/AI Module-Analog (4IN/2OUT) | US2:948M2AO4AI |
| Accessories Catalog Number | Catalog Number |
| Large 7" display | US2:9810R7DISP |
| Small 3.5" display + 3M cable | US2:948DISP96 |
| Remote display cable 10 M | US2:948DCAB10 |
| Miscellaneous | Catalog Number |
| 9810 Hardware Kit | US2:9810PMHWK |
| 9810 Remote display Hardware kit | US2:9810PMRDHWK |
| 9810 LVCS Hardware Kit | US2:9810LVCSHWK |
| 9810 Current Input Green Connectors Hardware Kit. | US2:9810CTHWK |
| 9810 Back to Back adapter | US2:9810BBADAPTER |
| 9610/9510/ADR to 9810 mounting adapter | US2:9810MADAPTER |



| Measurement | Current and vo | ltage | Class 0.1 as per IEC 61557-12 | |
|------------------|--|--|--|--|
| accuracy | Active power | | Class 0.1 as per IEC 61557-12 | |
| , | Power factor | | Class 0.5 as per IEC 61557-12 | |
| | Frequency | | Class 0.02 as per IEC 61557-12 | |
| | Active energy | | Class 0.1S IEC 62053-22 (In=5A) | |
| | Active energy | | Class 0.1 IEC 61557-12. | |
| | | | ANSI C12.20 Class 0.1 | |
| | Reactive energ | ıy | Class 0.5S IEC 62053-24 | |
| Data update rate | | | 1/2 cycle or 1 second | |
| Input-voltage | Specified accu | racy voltage | 57 VLN/100 VLL TO 400 VLN/690 VLL | |
| characteristics | Impedance | | 5MΩ per phase | |
| | Specified accu | racy frequency | 42 to 69Hz (50/60Hz nominal) | |
| | Limit range of operation -frequency | | 20 to 450Hz | |
| Input-current | Rated nominal current | | 1A (0.1S), 5A (0.1S), 20A (0.1ANSI) | |
| characteristics | Specified accuracy current range Permissible overload Impedance | | Starting Current: 1mA (No Accuracy); Accurate Range: 10mA-20A | |
| | | | 500A rms for 1s | |
| | | | 0.0003Ω per phase | |
| | Burden | | 0.01 VA max at 5A | |
| Power supply | AC | 90-480V AC ±10% (50/60Hz ± 10%), 90-120V AC ±10% (400Hz) | | |
| | DC | 110-480V DC ±15% | | |
| | Ride-through | | es at 60Hz), 120V AC | |
| | time (typical) | | eles at 60Hz), 240V AC | |
| | | 1200 ms (72 cycles at 60Hz), 480V AC | | |
| | Burden | Meter Only: 16.5W/38 VA max at 480V AC (50/60 Hz) Fully optioned meter: 40W/80 VA max at 480V AC (50/60 Hz) | | |
| Input/outputs | Meter Base Only | Meter Base Only 8 form A digital inputs (30V AC/60V DC) 4 form A (KY) solid state digital output (30V AC/60V, 75mA) 2 form C relay outputs (8 A at 250 V AC/ 5 A at 24 V DC) | | |
| | Optional | Digital - 6 form A digital inputs (30V AC/60V DC) 8 A at 250V AC or 5A at 24V DC) Analog - 4 analog inputs (4-20mA, 0-30V DC) +2 analog outputs (4-20mA 0-10V DC) | | |





Mechanical Characteristics

| Weight | DIN rail mounted Model 1.5 kg |
|--------------|--|
| | IO modules 0.140 kg |
| | 7" Touchscreen display: 0.861 kg |
| IP degree of | 3.5" Display: 0.300 kg |
| protection | IP 65, UL type 12: Panel mount and touchscreen display, front. |
| | IP 30: Panel mount rear, DIN rail mount, I/O modules. |

| Dimensions | |
|---|----------------------|
| Panel mount model: Color remote display (2 options): 197 x 175 x 27.5 mm touchscreen 96 x 96 x 27 mm pushbutton | 160 x 160 x 135.3 mm |
| DIN model | 160 x 160 x 135.3 mm |
| IO modules | 90.5 x 90.5 x 22 mm |
| Touchscreen Display(s) | 192 mm and 96 mm |

Enclosed Meters

Convenience and Reliability with Siemens Meter Enclosures

The Siemens meter enclosure offering is available to order with the SENTRON PAC series meters, the ACCESS series meters, and a combination of both power meter product offerings. The enclosed meter offering provides the required energy and basic metering information needed for a typical sub-billing / cost allocation application, as well as providing a simple retrofit solution for any project.

With Safety being paramount, Siemens has designed the meter enclosure product offering with many safety and convenience features in mind. These include a single circuit breaker for both the control voltage & voltage taps to protect internal wiring and the power meters from damage and allowing a "single source" disconnect from outside power, separate CT shorting blocks for each meter, a grounding lug, and the Modbus serial communications will be terminated to one location for ease of network installation.

The Siemens meter enclosure solutions are delivered with all the required components pre-installed prior to shipment. All components will be mounted to a back plate in the enclosure and for applications above 240 volts, a CPT will be provided for control.

For low cost and simple tenant monitoring, sub-billing or industrial cost allocation, turn to Siemens metering units. Installed in rugged NEMA 1 or NEMA 12 enclosures, these metering units are ideal for:

- Property Management Firms
- Government Applications
- Universities
- Corporate Campus Facilities
- Malls
- Food Courts
- Building Retrofits



- ① PAC3120 standard is Modbus RTU.
- ② PAC3220 and PAC4200 Standard is Modbus TCP.
- Modules not available on PAC3120.



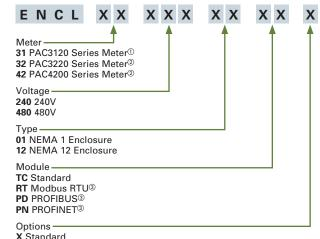
Features:

- Rugged design and small footprint for easy installation
- Bright, easy-to-read LCD display
- Multiple configurations
- Packaged by voltage and current ratings to accommodate any installation
- Utilizes 5A secondary current input for improved accuracy and increased compatibility

Benefits:

- Replace multiple utility meters with one enclosure, saves wall space
- Consolidate utility bills for sub-billing and energy management, bill tenants on actual usage
- Improve energy efficiency
- Aggregate energy purchases for reduced rates
- Improve productivity when coupled with Siemens software solutions or third party billing software

Catalog Logic:



| Meter Enclosure | | |
|--------------------|----------------------|--|
| Catalog Number | Description | |
| US2:ENCL3124001TCX | PAC3120,240V, NEMA1 | |
| US2:ENCL3148012TCX | PAC3120,480V, NEMA12 | |
| US2:ENCL3224001TCX | PAC3220,240V, NEMA 1 | |
| US2:ENCL3248012TCX | PAC3220,480V, NEMA12 | |

Branch Circuit Monitoring/ SEM3 Embedded Metering

Space Savings, Convenience, and Reliability with Siemens Branch Circuit Monitoring



In a world where tenant square footage is a premium in commercial building designs, the area for electrical metering is being drastically reduced, and critical power is being relied upon in data centers applications, Siemens Branch Circuit Monitoring provides the solution.

The Siemens Branch Circuit Monitoring Solution utilizes the metering and monitoring technology integrated into the space saving panelboards from Siemens. When compared to the typical external wall mounted metering installations, considerable savings in space, installation costs, and data collection are realized with the Siemens Branch Circuit Monitoring Solution.

In addition, contractor labor costs for installation of sub-metering systems continues to increase. Still, building owners and property management companies must face the challenges of how to cost effectively provide tenant sub-metering in the constrained spaces.

To meet the sub-metering challenges of designers, contractors and property management companies, Siemens offers a proven cost-effective solution for Branch Circuit Monitoring/Embedded Metering .This solution combines a fully integrated metering system factory installed into the Siemens Panelboards, Switchboards, Bus Plug and remote external wall mount enclosures, which along with the required local or remote sub-billing software, provides a "Total" sub-metering system.

Siemens Branch Circuit Monitoring / Embedded Metering Solution

- Saves you money A tenant billing system improves cash flow, allows immediate pass-on of electric rate increases and helps building owners control costs. Tenants are confident they are paying their fair share for energy use and are saving money through energy conservation.
- Fast, low-cost installation The embedded Siemens solution provides a faster and lower cost installation compared to other external systems.
- Lower space requirements The embedded panelboard construction design requires no additional wall space to provide tenant metering. Conventional metering requires an external metering enclosure and possibly a current transformer transition cabinet.
- Reliable and accurate Many Siemens systems are already in operation in large commercial and residential buildings around the country. Their accuracy exceeds utility industry and government standards for revenue grade meters.
- LEED certification Provides the energy monitoring and logging required to achieve additional LEED points.
- Automated billing With automated billing services the responsibility to acquire the data, store the data and bill the tenants is removed from the property management company, thus saving manpower and time.
- Responsive service With remote monitoring, continuous 24/7 monitoring can be done by the property management company or tenants. The service can also relay consumption changes to the owners for immediate investigation.

Designer and contractor benefits include:

- Much smaller footprint versus the traditional socket meter combo units
- Factory pre-wired less installation time
- Drastically less installation wiring
- No CT installation required in the field
- All equipment fits into the standard Siemens panel design
- Additional utilities like water, air and gas can be easily integrated into the system for a comprehensive monitoring system
- Hardwire and wireless communication options
- All components factory calibrated to meet revenue metering requirements
- Additional meters can be added in the field
- UL, IEC, BTL, ANSI and CSA approved
- NY & CA State Approved Meter.
- Embedded web-server for on-site configuration and real time data view.
- Monitor 1 to 45 branch circuits.

Branch Circuit Monitoring applications include:

- Mixed Tenant & Retail
- Industrial Manufacturing
- Higher Ed
- Strip Malls
- Critical Power
- Government
- LEEDS buildings
- Airports

Please Contact Your Siemens Sales Engineer for additional information regarding Branch Circuit Monitoring / Embedded Metering

Powerful embedded metering at the source of consumption!

The new Siemens Embedded Micro Metering Module (SEM3) is a modular metering solution for energy monitoring, data analysis, and sub billing applications. The flexible design allows for low, medium, and high density metering requirements to be met efficiently and economically using only a few standardized components integrated into Siemens Panelboard and Switchboard products. SEM3 is pre-engineered to integrate into new Siemens Panelboards and Switchboards but has also been designed to be implemented in OEM and retrofit applications as well.

The SEM3 provides an innovative and cost effective metering solution that can be incorporated into existing applications such as power monitoring, building automation, and sub-billing systems. SEM3 also has the flexibility to be installed as a standalone solution with real time data available from the controller's standard built-in web pages. This metering product has two levels of accuracy to meet the market's differing requirements and price points. This versatile system allows you to meter just the loads you need without the excess hardware and space requirements of traditional or competing solutions.

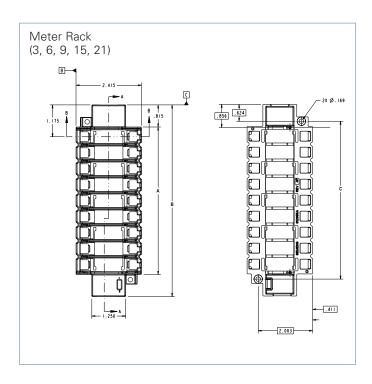


Features & Benefits:

- System designed to meter up to 45 metering points
- Easy retrofit and plug-n-play expansion features
- High metering accuracy up to 0.2%; standard 1.0%
- Installed and configured in SIEMENS engineered Panel boards, Switchboards, and Bus Plugs at SIEMENS Plants. SIEMENS ONE SOLUTION!
- Built-in HTML web pages for easy configuration & real-time data monitoring for Voltage, Current, Power, Energy, Water, and, Gas
- Modbus RTU, Modbus TCP, SNMP, NTP, BACnet IP protocols
- Utilizes milliamp CT's reducing hardware and increasing safety
- Solid core CT's for high accuracy and split core CT's for easy retrofit.
- Emailing, Alarming, Trending, Totalizing, Event Logging & Data Logging
- Offline Configuration for improving Field and Factory engineering time
- 4 Language support includes English, German, French, and Spanish

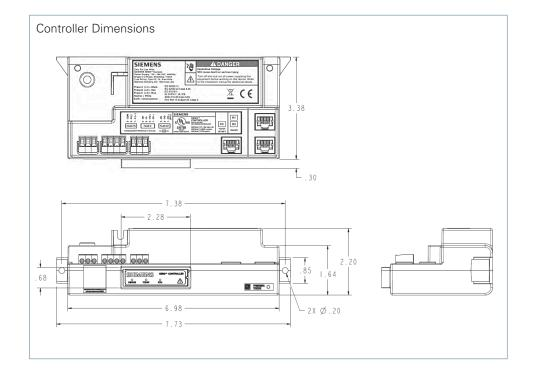
Order Information

| Order Information | | |
|---|--------------------|--|
| Controller | Catalog Number | |
| Main Controller - Directly powered from Voltage sources | US2:SEM3CONTROLLER | |
| Main Controller - External Power Supply input 120V/125VDC for powering up the controller. Leads are available for voltage measuring Sources. Pulse output feature is not available in this variant. | US2:SEM3CONT120V | |
| Meter Modules | | |
| Meter - Standard Accuracy 1% with Pulse Output | US2:SEM3PLAMETER | SIEMENS |
| Meter - High Accuracy 0.2% with Pulse Output | US2:SEM3PHAMETER | |
| Meter Modules | | |
| Meter Rack 3 Position | US2:SEM3RACK3 | |
| Meter Rack 6 Position | US2:SEM3RACK6 | AAAAAAA |
| Meter Rack 9 Position | US2:SEM3RACK9 | |
| Meter Rack 15 Position | US2:SEM3RACK15 | === |
| Meter Rack 21 Position | US2:SEM3RACK21 | |
| Cables | | |
| Controller to Rack Cable - 6 Inch | US2:SEM3CAB6INCH | |
| Controller to Rack Cable - 12 Inch | US2:SEM3CAB12INCH | 8 |
| Controller to Rack Cable - 24 Inch | US2:SEM3CAB24INCH | |
| Controller to Rack Cable - 36 Inch | US2:SEM3CAB36INCH | |
| Controller to Rack Cable - 5 Foot | US2:SEM3CAB5FT | |
| Controller to Rack Cable - 10 Foot | US2:SEM3CAB10FT | |
| Controller to Rack Cable - 20 Foot | US2:SEM3CAB20FT | |
| Solid Core CT's | | |
| Solid Core CT 50:0.1 | US2:SEM3SCCT50 | |
| Solid Core CT 125:0.1 | US2:SEM3SCCT125 | 14 |
| Solid Core CT 250:0.1 | US2:SEM3SCCT250 | |
| Solid Core CT 400:0.1 | US2:SEM3SCCT400 | The state of the s |
| Solid Core CT 600:0.1 | US2:SEM3SCCT600 | |
| Solid Core CT 800:0.1 | US2:SEM3SCCT800 | San |
| Solid Core CT 1200:0.1 | US2:SEM3SCCT1200 | |
| Solid Core CT 1600:0.1 | US2:SEM3SCCT1600 | |
| Solid Core CT 2000:0.1 | US2:SEM3SCCT2000 | |
| Split Core CT's | | |
| Split Core CT 50:0.1 | 7KT1280-5MA00 | |
| Split Core CT 125:0.1 | 7KT1280-5MA01 | |
| Split Core CT 250:0.1 | 7KT1280-5MA02 | |
| Split Core CT 400:0.1 | 7KT1280-5MA03 | |
| Split Core CT 600:0.1 | 7KT1280-5MA04 | a company |
| Split Core CT 800:0.1 | 7KT1280-5MA05 | a a |
| Split Core CT 1200:0.1 | 7KT1280-5MA06 | |
| Split Core CT 1600:0.1 | 7KT1280-5MA07 | |
| Split Core CT 2000:0.1 | 7KT1280-5MA08 | |



Meter Rack (3, 6, 9, 15, 21)

| | | Variable Dimensions (inch | | (inches) |
|----------------|------------------|---------------------------|--------|----------|
| Catalog Number | Description | Α | В | С |
| US2:SEM3RACK3 | 3 position rack | 1.900 | 3.570 | 2.282 |
| US2:SEM3RACK6 | 6 position rack | 3.670 | 5.340 | 4.050 |
| US2:SEM3RACK9 | 9 position rack | 5.440 | 7.070 | 5.822 |
| US2:SEM3RACK15 | 15 position rack | 8.980 | 10.610 | 9.362 |
| US2:SEM3RACK21 | 21 position rack | 12.520 | 14.150 | 12.902 |



Controller

Catalog Numbers

US2:SEM3CONTROLLER

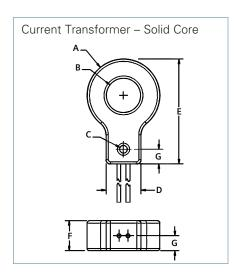
US2:SEM3CONT120V

(For 120V Variant external powered, Pulse Output feature is not available in this variant)

Embedded Micro Metering Module™

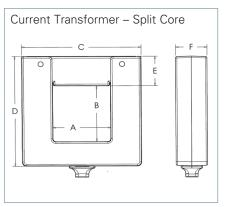
Current Transformer - Solid Core

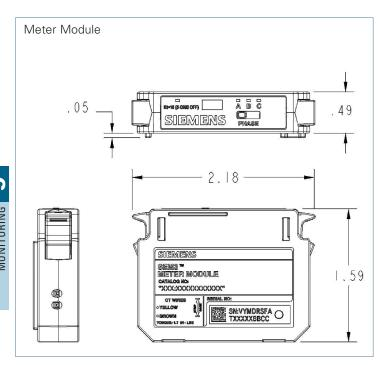
| | | Dimensions (Inches) | | | | | | |
|------------------------|------------------|---------------------|------|------|------|------|------|------|
| Description | Catalog Number | Α | В | С | D | E | F | G |
| Solid Core CT 50:0.1 | US2:SEM3SCCT50 | 1.40 | 0.38 | 0.20 | 0.92 | 2.12 | 0.74 | 0.37 |
| Solid Core CT 125:0.1 | US2:SEM3SCCT125 | 1.40 | 0.66 | 0.20 | 0.92 | 2.16 | 0.74 | 0.37 |
| Solid Core CT 250:0.1 | US2:SEM3SCCT250 | 1.90 | 0.93 | 0.20 | 0.92 | 2.75 | 0.78 | 0.39 |
| Solid Core CT 400:0.1 | US2:SEM3SCCT400 | 2.62 | 1.60 | 0.20 | 0.92 | 3.62 | 0.78 | 0.39 |
| Solid Core CT 600:0.1 | US2:SEM3SCCT600 | 3.74 | 2.30 | 0.24 | 0.92 | 4.66 | 0.78 | 0.39 |
| Solid Core CT 800:0.1 | US2:SEM3SCCT800 | 4.05 | 2.60 | 0.24 | 0.92 | 5.05 | 0.98 | 0.49 |
| Solid Core CT 1200:0.1 | US2:SEM3SCCT1200 | 4.56 | 2.80 | 0.24 | 0.92 | 5.57 | 0.98 | 0.49 |
| Solid Core CT 1600:0.1 | US2:SEM3SCCT1600 | 6.00 | 4.25 | 0.28 | 1.07 | 7.15 | 1.05 | 0.50 |
| Solid Core CT 2000:0.1 | US2:SEM3SCCT2000 | 6.00 | 4.25 | 0.28 | 1.07 | 7.15 | 1.05 | 0.50 |



Current Transformer - Split Core

| Description | Catalog Number | Α | В | С | D | E | F |
|------------------------|----------------|------|------|------|------|------|------|
| Split Core CT 50:0.1 | 7KT1280-5MA00 | 0.50 | 0.50 | 2.40 | 2.69 | 0.95 | 1.10 |
| Split Core CT 125:0.1 | 7KT1280-5MA01 | 0.75 | 0.75 | 2.40 | 2.69 | 0.83 | 0.94 |
| Split Core CT 250:0.1 | 7KT1280-5MA02 | 1.00 | 1.00 | 2.87 | 3.24 | 0.94 | 1.11 |
| Split Core CT 400:0.1 | 7KT1280-5MA03 | 1.50 | 1.50 | 3.60 | 3.75 | 1.05 | 1.15 |
| Split Core CT 600:0.1 | 7KT1280-5MA04 | 2.14 | 2.17 | 4.72 | 4.32 | 1.28 | 1.15 |
| Split Core CT 800:0.1 | 7KT1280-5MA05 | 3.00 | 3.14 | 5.56 | 5.27 | 1.21 | 1.16 |
| Split Core CT 1200:0.1 | 7KT1280-5MA06 | 3.27 | 3.02 | 6.48 | 5.69 | 1.73 | 1.48 |
| Split Core CT 1600:0.1 | 7KT1280-5MA07 | 4.50 | 4.50 | 7.68 | 7.14 | 1.59 | 1.48 |
| Split Core CT 2000:0.1 | 7KT1280-5MA08 | 4.50 | 4.50 | 7.68 | 7.14 | 1.59 | 1.48 |





Meter Module

| Description | Catalog No. |
|---|------------------|
| Meter - Standard Accuracy 1% with Pulse Output | US2:SEM3PLAMETER |
| Meter - High Accuracy 0.2% with Pulse Output | US2:SEM3PHAMETER |

SEM3 System configured in Panelboards

The Siemens SEM3 system can be configured for factory installation in branch circuit monitoring applications using the Siemens COMPAS configuration tool. This option can lower the installation time of the system for the installer while providing a factory warrantied solution.

The SEM3 system can be factory installed in unit space in type P2, P4, & P5 Siemens panel boards and SB1, SB2, & SB3 type Siemens switchboards. Please note P1 and P3 configurations are not available at this time and the amount of unit space needed varies depending upon the application. Please note that lead time adders will apply and may vary depending upon the configuration of the system.

SEM3 for use in Siemens Panelboards



Type P2: Enclosure

- Available in a NEMA 1, 3R, or 12 rated enclosure.
- Minimum width & depth: 24" width x 5.75" depth
- Height: Up to 74" depending on branch breaker selection
 - Addition of monitoring on some mains (primary and subfeed) may require additional box length. In these cases the box will be increased to the next size available as a standard design.
 - In cases where enclosure size is increased all multi-section panels will be increased to match the largest section.



Controller

SEM3 controller is mounted in unit space opposite of the feed location specified in COMPAS (i.e., bottom mount for top feed) and will require 3" of unit space. Each controller will be powered by direct tap connection to the panel section bus. Each controller can monitor up to 45 circuits. Applications that require monitoring more than 45 circuits will require additional controllers.



Current Transformers (CTs)

Five sizes of CTs are available for use in the P2 panel: 50, 125, 250, 400 & 600 amp. All CTs are pre-mounted to a support bracket that attaches to the base rail of the interior of the panel board. Each bracket supports a maximum of 3 CTs and is designed for the breaker selected (brackets are not interchangeable between breaker frames). Each CT will be attached to a data module that is placed in the meter racks.



Meter Racks

Each meter rack requires 3" of unit space. All meter racks will be installed next to the SEM3 controller in unit space. The COMPAS configuration tool will select the appropriate meter rack configuration according to the user's application and will use the 21 space meter rack as a default option where possible. Only one meter rack (regardless of number of positions) can be installed in 3" of unit space.

NOTE: Monitoring of 45 circuits will require 9" of unit space: two 21 position racks and one 3 position rack

C

ONITORING

SEM3 System configured in Distribution Panels and Switchboards

The information below pertains to panelboard types P4, P5 and switchboard types SB2, and SB3. Please note SEM3 is not available for P3 panelboards or SB1 switchboards. SEM3 is available in NEMA type 1, 3R, and 12 enclosures. SEM3 specifics to P4, P4, SB2, and SB3 are:

SEM3 for use in Siemens Switchboards



Controller

SEM3 controller is mounted in unit space. For P4 and P5 panels it will be mounted opposite of the feed location specified in COMPAS (i.e., bottom mount for top feed). The controller will require 3.75" of unit space in P4/5 and SB2/3. Each controller will be powered by direct tap connection to the section bus and can monitor up to 45 circuits. Applications that require monitoring more than 45 circuits will require additional controllers. For multi-section applications each controller will only be connected to meter racks in the same section as the controller.



Current Transformers (CTs)

Six sizes of CTs are available for use in P4/5 & SB2/3 applications: 50, 125, 250, 400, 600, 1200, 1600, and 2000 amp. All CTs are pre-mounted to a support bracket that attaches to the interior. Each bracket supports a maximum of 3 CTs and is designed for the breaker selected (brackets are not interchangeable between breaker frames). Each CT will be attached to a data module that is placed in the meter racks.



Meter Racks

Each meter rack requires 3.75" of unit space. All meter racks will be installed next to the SEM3 controller in unit space. The COMPAS configuration tool will select the appropriate meter rack configuration according to the user's application and will use the 21 space meter rack as a default option where possible. Only one meter rack (regardless of number of positions) can be installed in 3.75" of unit space. For multi-section applications each rack will only be connected to data modules from CTs in that section. Racks will not be setup to monitor CTs from adjacent sections.

NOTE: Monitoring of 45 circuits will require 9" of unit space: two 21 position racks and one 3 position rack

Other Considerations

Configuration: Data modules from CTs monitoring a circuit breaker must be mounted adjacent to one another in the meter rack. Any field changes to the factory configuration must take this into account.

Start-up & Commissioning: Siemens can provide these services. Contact your local SIEMENS PDS Power Solutions Business Developer for more details.

Billing Services for sub billing applications: Billing services are available. Contact your local SIEMENS PDS Power Solutions Business Developer for more details.

6

Embedded Micro Metering Module™

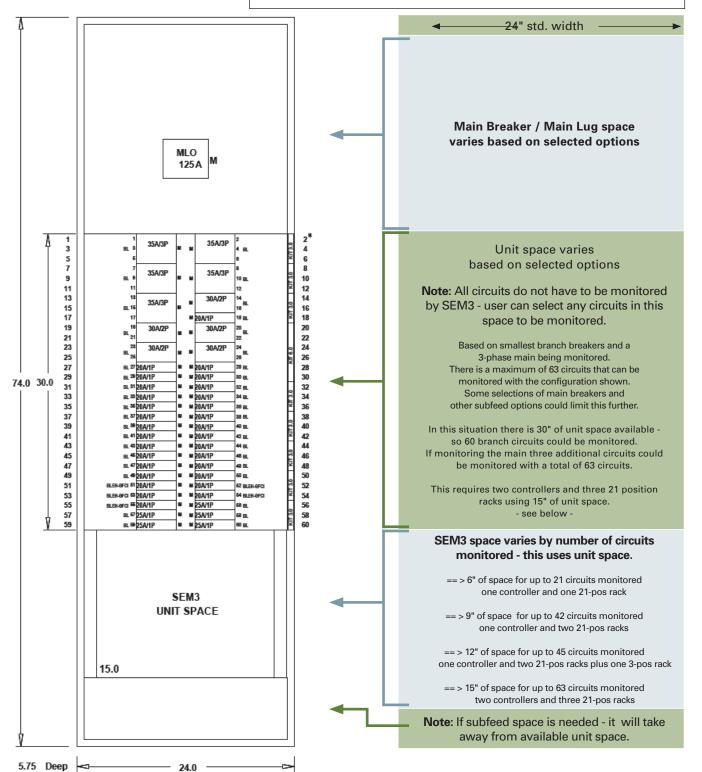
P2 Devices Enclosure sizes

Example P2 Panel with SEM3 Type 1 Enclosure (24" Wide x 5.75" Deep)

Enclosure heights are in 6" increments from 26" thru 74". Enclosure heights: 26", 32", 38", 44", 50", 56", 62", 68", 74"

The COMPAS configuration tool can provide actual dimensions based on the configuration.

Example below is largest standard P2 enclosure for factory assembled panel with all small (1") branch breakers installed.




Embedded Micro Metering Module™

P4 and P5 Devices **Enclosure sizes**

Example P4 and P5 Panel with SEM3 Type 1 Enclosure P4 = (32" Wide x 10" Deep) P5 = (38" or 46" Wide x 10" Deep)

Enclosure heights are in 15" increments from 60" thru 90". Enclosure heights: 60", 75", 90" (there are optional depths also)

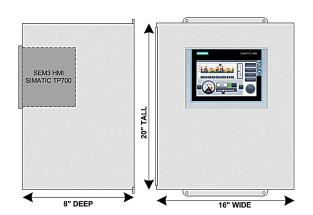
The COMPAS configuration tool can provide actual dimensions based on the configuration. Example below is largest standard P4 enclosure for factory assembled panel - unit space is in 3.75" increments - up to 6 circuits can occupy each 3.75" of unit space.



Enclosures for External Applications

Selection

Standard Enclosures for External Applications



Typical SEM3™ with display example

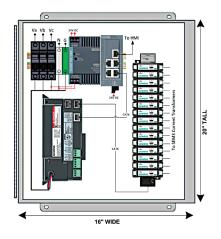
> SEM3 meter enclosure is shipped with all the required components installed. The control voltage is wired to a fusible disconnect switch to protect the system and to provide a disconnect from outside power to the meter. SEM3 Solid Core CTs are self shorting, not requiring a shorting block in the enclosure/panel. Shorting blocks are recommended for SEM3 Split Core CT's installed in an enclosure/ panel. The enclosure has a ground lug for equipment grounding. When the

No Display Standard Enclosure for External Application - HMI, SEM3 Meter Modules, and CT's are not included

US2:SEM321ENCL1

US2:SEM321ENCL12

US2:SEM345ENCL4



control voltage is greater than 480 volts, a CPT is provided between the disconnect switch and SEM3 controller. The enclosure is pre-drilled to make mounting quick and easy.

The standard enclosure comes with the controller, power supply, disconnect, meter racks, communication cables. and shorting blocks. Meter modules and CTs are added separately. As mentioned previously, the display is available as an option.

The SEM3 standalone enclosure is ideal for retrofit/external wall mount applications, as it requires minimal modification of existing systems while gaining full functionality of the SEM3 branch circuit monitoring solution. Installation of the required milliamp current transformers (CT) is minimized by utilizing the Siemens Split Core CTs ranging from 50 to 2000 Amps. See "Split Core CT" section.

SEM3 standard enclosures are available with NEMA 1, 4 and 12 ratings. The


SEM3 21M ENCL Type 1 20T x 12W x 6D

SEM3 21M ENCL Type 12W 20T x 12W x 6D


SEM3 45M ENCL Type 4 20T x 16W x 6.62D

Description Catalog Numbers US2:SEM303ENCL1 SEM3 3M ENCL Type 1 16T x 12W X 6D US2:SEM303ENCL12 SEM3 3M ENCL Type 12 16T x 12W X 6D SEM3 3M ENCL Type 4 16T x 12W X 6D US2:SEM303ENCL4 SEM3 9M ENCL Type 1 16DT x 12W X 6D US2:SEM309ENCL1 SEM3 9M ENCL Type 12W 16DT x 12W X 6D US2:SEM309ENCL12 SEM3 9M ENCL Type 4 16DT x 12W X 6D US2:SEM309ENCL4 SEM3 15M ENCL Type 1 16DT x 12W X 6D US2:SEM315ENCL1 SEM3 15M ENCL Type 12W 16DT x 12W X 6D US2:SEM315ENCL12 SEM3 15M ENCL Type 4 16DT x 12W X 6D US2:SEM315ENCL4 SEM3 Enclosure SEM3 18M ENCL Type 1 20T x 12W x 6D US2:SEM318ENCL1 SEM3 18M ENCL Type 12W 20T x 12W x 6D US2:SEM318ENCL12 SEM3 18M ENCL Type 4 20T x 12W x 6D US2:SEM318ENCL4

SEM3 21M ENCL Type 4 20T x 12W x 6D US2:SEM321ENCL4 SEM3 30M ENCL Type 1 20T x 16W x 6.62D US2:SEM330ENCL1 SEM3 30M ENCL Type 12W 20T x 16W x 6.62D US2:SEM330ENCL12 SEM3 30M ENCL Type 4 20T x 16W x 6.62D US2:SEM330ENCL4 SEM3 42M ENCL Type 1 20T x 16W x 6.62D US2:SEM342ENCL1 SEM3 42M ENCL Type 12W 20T x 16W x 6.62D US2:SEM342ENCL12 SEM3 42M ENCL Type 4 20T x 16W x 6.62D US2:SEM342ENCL4 SEM3 45M ENCL Type 1 20T \times 16W \times 6.62D US2:SEM345ENCL1 SEM3 45M ENCL Type 12W 20T x 16W x 6.62D US2:SEM345ENCL12



without display



SEM3 Enclosure without meter modules installed

| Standard Enclosure with HMI Display & Switch for Ex | cternal Application – SEM3 | Meter Modules, and CT's are not included |
|---|----------------------------|--|
| Description | Catalog Numbers | |
| SEM3 3M w/display/switch 16 x 16 x 6.5 | US2:SEM303ENCL1DS | |
| SEM3 3M w/display 16 x 16 x 6.5 | US2:SEM303ENCL1D | |
| SEM3 9M w/display/switch 16 x 16 x 6.5 | US2:SEM309ENCL1DS | |
| SEM3 9M w/display 16 x 16 x 6.5 | US2:SEM309ENCL1D | |
| SEM3 15M w/display/switch 20 x 16 x 8 | US2:SEM315ENCL1DS | |
| SEM3 15M w/display 20 x 16 x 8 | US2:SEM315ENCL1D | SEM3 HMI |
| SEM3 18M w/display/switch 20 x 16 x 8 | US2:SEM318ENCL1DS | SIMATIC TP700 |
| SEM3 18M w/display 20 x 16 x 8 | US2:SEM318ENCL1D | |
| SEM3 21M w/display/switch 20 x 16 x 8 | US2:SEM321ENCL1DS | Z0. 1ALL |
| SEM3 21M w/display 20 x 16 x 8 | US2:SEM321ENCL1D | |
| SEM3 30M w/display/switch 20 x 20 x 8 | US2:SEM330ENCL1DS | |
| SEM3 30M w/display 20 x 20 x 8 | US2:SEM3301ENCL1D | V |
| SEM3 42M w/display/switch 20 x 20 x 8 | US2:SEM342ENCL1DS | 8" DEEP 16" WIDE |
| SEM3 42M w/display 20 x 20 x 8 | US2:SEM342ENCL1D | |
| SEM3 45M w/display/switch 20 x 20 x 8 | US2:SEM345ENCL1DS | |
| SEM3 45M w/display 20 x 20 x 8 | US2:SEM345ENCL1D | |
| Remote Touch Display Enclosure Package - No SEN | 3 parts included | |
| Description | Catalog Numbers | |
| SEM3 ENCL 7" Touch Display 24 VDC/1.3 Amp Power Supply | US2:SEM3TP7SEN | |
| SEM3 ENCL 7" Touch Display 24 VDC/1.3 Amp PS UL Listed | US2:SEM3TP7SENUL | |
| SEM3 ENCL 7" Touch Display 24 VDC/1.3 Amp PS + 8 Port Switch | US2:SEM3TP7AEN | A |
| SEM3 ENCL 7" Touch Display 24 VDC/1.3 Amp PS + 8 Port Switch UL Listed | US2:SEM3TP7AENUL | 1000 |
| SEM3 ENCL 9" Touch Display 24 VDC/1.3 Amp Power Supply | US2:SEM3TP9SEN | in a file of the second |
| SEM3 ENCL 9" Touch Display 24 VDC/1.3 Amp PS UL Listed | US2:SEM3TP9SENUL | |
| SEM3 ENCL 9" Touch Display 24 VDC/1.3 Amp PS + 8 Port Switch | US2:SEM3TP9AEN | TALL |
| SEM3 ENCL 9" Touch Display 24 VDC/1.3 Amp PS + 8 Port Switch UL Listed | US2:SEM3TP9AENUL | .02 |
| SEM3 ENCL 12" Touch Display 24 VDC/1.3 Amp Power Supply | US2:SEM3TP12SEN | |
| SEM3 ENCL 12" Touch Display 24 VDC/1.3 Amp PS UL Listed | US2:SEM3TP12SENUL | V |
| SEM3 ENCL 12" Touch Display 24 VDC/1.3 Amp PS + 8 Port Switch | US2:SEM3TP12AEN | 16" WIDE |
| SEM3 ENCL 12" Touch Display 24 VDC/1.3 Amp PS + 8 Port Switch UL Listed | US2:SEM3TP12AENUL | |
| Optional Loose Remote Touch Display and Power S | upply | |
| Description | Catalog Numbers | SIEMENS SIMATIC HMI |
| SEM3 7" TD 100-240VAC [®] | US2:SEM3TOUCHP7 | Simble Committee |
| SEM3 9" TD 100-240VAC [®] | US2:SEM3TOUCHP9 | Volts 118.17 Amos 16.66 Max.kW 6.11 |
| SEM3 12" TD 100-240VAC [®] | US2:SEM3TOUCHP12 | N/M |
| SEM3 15" TD 100-240VAC [®] | US2:SEM3TOUCHP15 | |
| SEM3 19" TD 100-240VAC ^① | US2:SEM3TOUCHP19 | |

① Order 24VDC Power supply separate.

MD Series Power Meter

MD Standalone and High Density Power Meters

Siemens Industry's MD Model Power Meters are sub metering devices designed to provide real time, accurate electricity metering to enable proper control over energy costs. The meter can capture kWh/kW energy and demand data, as well as virtually all relevant energy parameters for diagnostics and monitoring on three-phase or single-phase circuit installations. The meters' flexibility, size, and ease-ofuse make them ideal tools for gathering detailed consumption information in commercial, industrial, governmental, and retail environments. The meters use direct connections to each phase of the voltage and various interchangeable current transformer (CT) options such as split-core CTs or flexible Rogowski Coils (for large loads or large cables and buss bars) to monitor current on each phase. All of Siemens' current transformers are internally shunted for intrinsically safe operation on energized conductors.

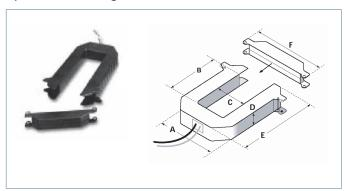
The power meters make over 75 total electrical measurements which are derived from the voltage and current inputs. Electrical load diagnostic parameters such as power factor and line frequency are captured in addition to energy and demand values. The Siemens MD Power Meters require no external power and the power supplies can accommodate service voltages ranging from 80 to 600V (phase-to-phase). The simple installation is accomplished by connecting the color-coded voltage leads and clearly labeled CTs. A three-LED indicator display confirms proper CT-to-phase installation. The meters automatically adjust for CT orientation—greatly reducing set-up time and all but eliminating installation errors.



| MD Meter Series Base Model | Catalog Number |
|---|-----------------|
| MD Meter BACnet-Modbus DIN Rail Mount with Display | US2:MD3HDRDN |
| MD Meter BACnet-Modbus Wall Mount Cabinet/Enclosure with Display | US2:MD3HDCDN |
| MD Meter BACnet-Modbus 12 Circuit Cabinet/Enclosure with Display | US2:MD12HDCDN |
| MD Meter BACnet-Modbus 24 Circuit Cabinet/Enclosure with Display | US2:MD24HDCDN |
| MD Meter BACnet-Modbus 48 Circuit Cabinet/Enclosure with Display | US2:MD48HDCDN |
| 0.333mV Output Current Transformers | Catalog Number |
| Mini SplitCore 0.4 Opening 100A | US2:SCTHMC0100U |
| Mini SplitCore 0.4 Opening 200A | US2:SCTHMC0200U |
| Small SplitCore 0.75 Opening 50A | US2:SCTSCS0050U |
| Small SplitCore 0.75 Opening 100A | US2:SCTSCS0100U |
| Medium SplitCore 1.25 Opening 100A | US2:SCTSCM0100U |
| Medium SplitCore 1.25 Opening 200A | US2:SCTSCM0200U |
| Medium SplitCore 1.25 Opening 400A | US2:SCTSCM0400U |
| Medium SplitCore 1.25 Opening 600A | US2:SCTSCM0600U |
| Large SplitCore 2.00 Opening 600A | US2:SCTSCL0600U |
| Large SplitCore 2.00 Opening 1000A | US2:SCTSCL1000U |
| 0.333mV Output Rogowski Coil Current Transformers | Catalog Number |
| Rogowski Coil Current Transformer, 16" (40 cm); 4.5" (11.5 cm) opening; 4000A | US2:SCTR161310U |
| Rogowski Coil Current Transformer, 24" (60 cm); 7.0" (18 cm) opening; 4000A | US2:SCTR241310U |
| Rogowski Coil Current Transformer, 36" (90 cm); 10.8 (28 cm) opening; 4000A | US2:SCTR361310U |

Comprehensive metering grade CT offering spilt-core, flexible and solid core designs

Split core - Rectangular Window



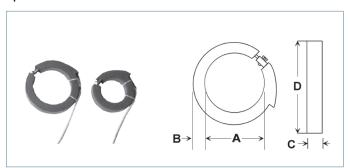
| 200A - 300A | 400A – 800A | 1000A - 1200A |
|-------------------|-------------------|--------------------|
| A = 3.75" (95mm) | A = 4.90" (124mm) | A = 4.90" (124mm) |
| B = 1.51" (38mm) | B = 2.89'' (73mm) | B = 5.50'' (140mm) |
| C = 1.25" (32mm) | C = 2.45'' (62mm) | C = 2.45'' (62mm) |
| D = 1.13" (29mm) | D = 1.13" (29mm) | D = 1.13" (29mm) |
| E = 4.20" (107mm) | E = 5.57" (141mm) | E = 8.13'' (207mm) |
| F = 4.75" (121mm) | F = 5.91" (150mm) | F = 5.92" (150mm) |

Siemens Instrument Grade Current Transformers (CT) have a split-core construction and provide a safe 5A secondary output. These split-core current transformers allow for easy installation, retrofit, and service. CT's come with 4' leads (18 gauge). Use on low-voltage applications of 600V or less.

Accuracy 1.0%.

| Amps | Window (C x B) | Catalog Number |
|-------|-------------------|----------------|
| 200A | 1.25"×1.51" | PDS-CTSC-021 |
| 300A | 1.25"×1.51" | PDS-CTSC-031 |
| 400A | 2.45"x2.89" | PDS-CTSC-042 |
| 600A | 2.45"x2.89" | PDS-CTSC-062 |
| 800A | 2.45"x2.89" | PDS-CTSC-083 |
| 1000A | 2.45"x5.50" | PDS-CTSC-013 |
| 1200A | 2.45"x5.50" | PDS-CTSC-123 |
| 1600A | 2.45"x5.50" | PDS-CTSC-163 |
| 2000A | 2.45"x5.50" | PDS-CTSC-200 |
| 3000A | 2.75"x6.625" | PDS-CTSC-03R |

Split-core - Round Window



| 200A - 1200A | 3000A - 4000A |
|--------------|---------------|
| A = 4.00" | A = 6.00" |
| B = 1.25" | B = 1.25" |
| C = 1.50" | C = 1.50" |
| D = 6.50" | D = 8.50" |

Split-core round rubber insulated flexible CT's with 12' heavy duty leads (18 AWG) and 5A secondary output for use on low-voltage applications of 600V. Accuracy is 4% for 200/300A, 3% for 400A, and

2% for 600A/800A and 1% for 1200A and above.

| Amps | Window (A) | Catalog Number |
|-------|---------------|----------------|
| 200A | 4.00" | PDS-CTHC-024 |
| 300A | 4.00" | PDS-CTHC-034 |
| 400A | 4.00" | PDS-CTHC-044 |
| 600A | 4.00" | PDS-CTHC-064 |
| 800A | 4.00" | PDS-CTHC-084 |
| 1200A | 4.00" | PDS-CTSC-123 |
| 2000A | 6.00" | PDS-CTHC-206 |
| 3000A | 6.00" | PDS-CTHC-306 |
| 4000A | 6.00" | PDS-CTHC-406 |

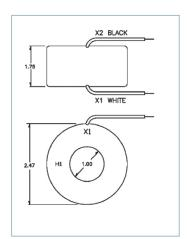
Low-voltage Current Transformers

Comprehensive metering grade CT offering spilt-core, flexible and solid core designs

Solid-core - Round with Round Window

The small size solid core Current Transformer (CT) are designed for tight locations and new installations providing a safe 5 amp secondary for use on voltage applications of 600V or less.

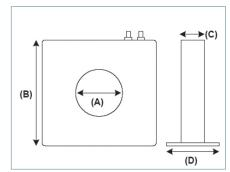
Accuracy is 1.2% for 100A, 0.3% for 200A and up.



| Solid core - Round metering grade, 600V | | | |
|---|-------|-----------------------------|--|
| Catalog Number Primary Size | | Size | |
| SMU-CT-011 | 100A | 1.75" x 2.47", 1" Window | |
| SMU-CT-021 | 200A | 1.75" x 2.47", 1" Window | |
| SMU-CT-025 | 250A | 1.75" x 2.47", 1" Window | |
| SMU-CT-031 | 300A | 1.75" x 2.47", 1" Window | |
| SMU-CT-041 | 400A | 1.1" x 3.56", 1.56" Window | |
| SMU-CT-061 | 600A | 1.1" x 3.56", 1.56" Window | |
| SMU-CT-081 | 800A | 1.1" x 3.56", 1.56" Window | |
| SMU-CT-123 | 1000A | 1.1" x 3.56", 1.56" Window | |
| SMU-CT-02R | 2000A | 1.15" x 5.73", 3.25" Window | |

Solid-core - Square with Round Window

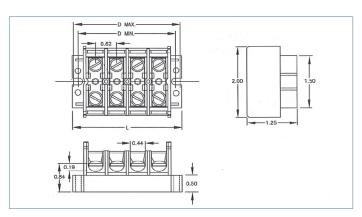
Siemens Instrument Grade Current Transformers (CT) are designed as solid-core construction and provide a safe 5A secondary output. Solid-core CT's come with terminals for attaching leads. Use on low-voltage applications of 600V or less.



| Amps | Dimension (A x B x C x D) | Accuracy | Catalog Number |
|--------|-------------------------------|----------|----------------|
| 200:5 | 1.25" x 4.88" x 2.19" x 4.68" | 0.1% | PDS-CTRC-021 |
| 300:5 | 1.25" x 4.88" x 2.19" x 4.68" | 0.1% | PDS-CTRC-031 |
| 400:5 | 1.25" x 4.88" x 2.19" x 4.68" | 0.1% | PDS-CTRC-041 |
| 500:5 | 1.25" x 5.10" x 3.00" x 5.50" | 0.1% | PDS-CTRC-051 |
| 600:5 | 1.25" x 5.10" x 3.00" x 5.50" | 0.1% | PDS-CTRC-061 |
| 800:5 | 1.25" x 5.10" x 3.00" x 5.50" | 0.1% | PDS-CTRC-081 |
| 1000:5 | 1.25" x 5.10" x 3.00" x 5.50" | 0.1% | PDS-CTRC-101 |
| 100:5 | 2.25" x 6.31" x 3.00" x 5.82" | 0.6% | PDS-CTRC-012 |
| 200:5 | 2.25" x 6.31" x 3.00" x 5.82" | 0.3% | PDS-CTRC-022 |
| 300:5 | 2.25" x 6.31" x 3.00" x 5.82" | 0.3% | PDS-CTRC-032 |
| 400:5 | 2.25" x 6.31" x 3.00" x 5.82" | 0.3% | PDS-CTRC-042 |
| 800:5 | 4.00" x 6.44" x 3.25" x 3.25" | 0.3% | PDS-CTRC-084 |
| 1000:5 | 4.00" x 6.44" x 3.25" x 3.25" | 0.3% | PDS-CTRC-104 |
| 1200:5 | 4.00" x 6.44" x 3.25" x 3.25" | 0.3% | PDS-CTRC-124 |
| 1600:5 | 4.00" x 6.44" x 3.25" x 3.25" | 0.3% | PDS-CTRC-164 |
| 2000:5 | 4.00" x 6.44" x 3.25" x 3.25" | 0.3% | PDS-CTRC-204 |
| 3200:5 | 6.50" x 9.88" x 7.00" x 7.00" | 0.3% | PDS-CTRC-326 |
| 4000:5 | 6.50" x 9.88" x 7.00" x 7.00" | 0.3% | PDS-CTRC-426 |

Shorting Block

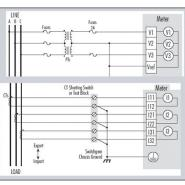
All low-voltage current transformers should be installed with a shorting block to allow for easy removal of the metering unit and to provide a safe method for disconnecting the CT signal. One shorting block is required per meter. Various size shorting blocks are available; 4, 6, and 8 pole configurations are available with four slotted shorting screws and cover. Wire size is 18-10 AWG.



| Catalog | Mounting | | | |
|---------|----------|------|--------|--------|
| Number | Ckts. | L | D min. | D max. |
| IKU4SC | 4 | 3.25 | 2.88 | 3.00 |
| IKU6SC | 6 | 4.50 | 4.12 | 4.25 |
| IKU8SC | 8 | 5.75 | 5.38 | 5.50 |
| IKU12SC | 12 | 8.25 | 7.88 | 8.00 |

Typical electrical meter CT and shorting block installation

This example shows a common three phase, three wire installation where three CT's and one shorting block are used.



Avoid downtime with 24/7 continuous monitoring via SIEMENS SEM3T Thermal Monitoring



For many years, scheduled infrared thermography (IR) inspections have been the accepted method for reducing risk of fire by identifying faulty or loose connections in electrical distribution systems. SEM3T is a system specifically designed to provide continuous thermal monitoring. It offers a safer, more effective way to detect thermal risks before they progress into a major failure.

The method also delivers up to a 10:1 return on investment due to avoided equipment damage and downtime.

Continuous Thermal Monitoring is now enabling safer, more efficient inspection of energized electrical equipment, ensuring electrical asset integrity. This becomes apparent when looking at the technology comparison of SEM3T to IR windows and thermal imaging.

To meet the thermal monitoring challenges of operations owner, design engineers, and contractors, Siemens offers a proven cost-effective solution for Thermal Monitoring. This solution combines a fully integrated thermal monitoring system factory installed into the Siemens Panelboards. Switchboards, and Switchgears, which along with the required local or remote monitoring software, provides a "Total" Power and Thermal monitoring system.

Siemens Thermal Monitoring/ Embedded Monitoring Solution

- Saves you money SIEMENS SEM3T thermal monitoring system specifically designed to provide 24x7 detection of hotspots at an early stage of development; thus, avoiding potential downtime resulting from Arc Flash / power outage incidents.
- Fast, low-cost installation The embedded Siemens solution provides a faster and lower cost installation compared to other external systems.
- Safety in mind SIEMENS thermal monitoring system is safer, more effective way to detect thermal risks before they progress into a major failure.
- Minimum space requirements The embedded switchgear, switchboard and panelboard construction design requires no additional wall space to provide thermal monitoring.
- Reliable and accurate SIEMENS thermal monitoring system is non-invasive reliable and easily installed thermal monitoring solution which can monitor numerous locations within low voltage apparatus including bus joints, lug landings, bus ducts, transformers, and circuit breakers. Thermal sensors can be positioned appropriately to detect ambient temperature, as well as overloaded or poorly conducting electrical connections.
- Automated alert notifications With automated alert notification services the responsibility to acquire the data, store the data and analyze the data is removed from the facility management company, thus saving manpower and
- **Responsive service** With remote monitoring, continuous 24/7 monitoring can be done by the facility management company or local users. The service can also relay thermal hotspot conditions changes to the owners for immediate investigation.

Designer and Contractor benefits include:

- No need to wait for inspector to scan the system to understand abnormalities
- Factory pre-wired less installation time
- Drastically less installation wiring & cost
- Thermal sensors are calibrated to meet the accuracy standards and requirements
- All equipment fits into the standard Siemens electrical equipment design
- UL, CE (Pending) approved
- Embedded web-server for on-site configuration, real time data display, data logging, event logging, trending and alarm notifications.
- Built-in industry standard Modbus TCP communication
- Dual Ethernet ports for daisy chaining over Ethernet and Wi-Fi as an option
- Monitor 1 to 45 thermal points.
- Web pages can also be set by a user to four different languages (English, German, French, or Spanish) for configurations and real-time data display

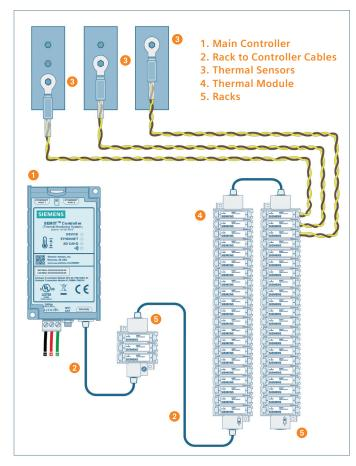
Thermal Monitoring applications include:

- Industrial Manufacturing
- Critical Power Data Centers and Hospitals
- Government
- LEEDS buildings
- Airports
- Higher Education

Please Contact Your Siemens Sales Engineer for additional information regarding Thermal Sensing:

SEM3T Overview

SEM3T System Overview



SEM3T Controller

SEM3T Controller can provide thermal monitoring for up to 45 Thermal points. SEM3T Controller acts as a Data Server and processes the data from the Thermal Modules. The controller can be configured to create several groups with multiple thermal points. This information either viewed in real-time or communicated to other systems through its communication interfaces. Some applications may require for more than 45 thermal points in one apparatus electrical equipment. If so, then simply add a second controller. Two controllers can monitor up to 90 thermal points. Using the available dual Ethernet ports in each controller, daisy chaining of multiple controllers in a serial fashion is achievable.

- SEM3T Controller has built-in web pages for real-time data, historical logging/trending, alarm notifications, KPI dash boards, and configurations
- Easy to integrate to Siemens MindSphere cloud platform MindSphere ready device
- 24vdc power supply
- Optional Wi-Fi
- Available standard communication protocol: Modbus TCP for integration with monitoring software system, SMTP for emailing, and NTP for network time synchronization
- Dual Ethernet (RJ45) ports for daisy chain over Ethernet
- Meets global certifications/ standards

SEM3T Thermal Module

The Thermal Module reads the address from the racks designated by its location and thermal signals from its respective thermal sensor. Each Thermal Module is an independent thermal module that samples thermal signals, processes these signals using the embedded algorithms and communicates these parameters to the controller. When the thermal module is powered and is communicating properly with the controller, the power LED will blink.

- One thermal module per thermal monitoring location
- No configuration required for the modules
- Connects directly to thermal sensors

SEM3T Thermal Sensors

Thermal Sensors are components used for thermal measurement. SEM3T product is UL listed. Thermal Sensor lead wires come with standard 10' can be extended up to 50', still maintaining the thermal output accuracy.

- Thermal Sensors are designed to work specifically with the SEM3T product
- Lead wire type: UL rated operating temperature to 200°C, 600V rated, UL style 1199, 18AWG, 10 x 30 stranded
- Primary rating: 600VAC
- Overvoltage category: CAT IV
- Operating temperature 0°C to 130°C
- Very reliable non-powered wired Sensors are designed to withstand harsh environments Thermal Sensors come in the following variants and sizes:
- 4 types Sensor Screw Ring terminals for monitoring thermal points at joint locations
- Sensor S-Ring sizes: 1/4", 5/16", 3/8", 1/2"
- Cylindrical sensor for monitoring ambient temperature Sensor C-Ring

SEM3 Racks

The SEM3 Racks are the holders for the thermal modules. Embedded within a rack is the internal addressing for the communication of thermal information from the module to the controller via Ethernet cables. A two-way DIP switch is available on the 9, 15, and 21 position racks for thermal monitoring addressing, whereas a rotary switch is available to set the addressing on 3 and 6 position racks.

- Five types of racks available
- DIP switch or rotary switch for controller to recognize module location and rack assignments

Rack to Controller Cables

The communications cables connect the SEM3 racks to the controller and daisy chain additional meter racks together in series (for 3 and/or 6 meter module racks only). Multiple lengths are available to suit a wide variety of panelboard and switchboard configurations. The data cables are insulated for 600V applications and are not standard Ethernet cables. **NOTE:** See ordering information page for cable sizes and catalog numbers.

- Seven cable lengths
- 600V rated Ethernet cable. Note: Regular Ethernet RJ45 cables are rated only up to 300V and are not allowed to use for this application

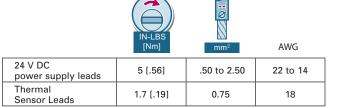
SEM3T Controller

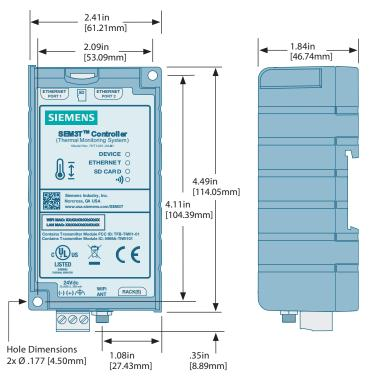
Ordering information

| Part | Catalog Number |
|--------------------------------|----------------|
| SEM3T Controller with Wi-Fi | 7KT1281-0AA10 |
| SEM3T Controller without Wi-Fi | 7KT1281-0AA00 |

Controller

| Description | Information |
|--------------------------------|---|
| Altitude / Elevation | 3000 Meters/9843 Feet |
| Humidity | Maximum relative humidity 80% for temperature up to 31°C decreasing linearly to 50% relative humidity at 40°C |
| Operating Temperature Range | -10°C to +65°C / 14°F to 149°F |
| Power Supply Requirement | UL Listed 24V DC Class II power supply. |





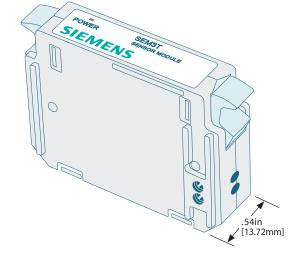
SEM3T Thermal Module

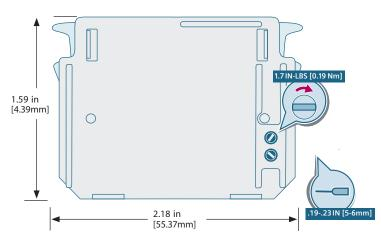
Ordering information

| Part | Catalog Number | |
|---------------------|----------------|--|
| SEM3T Sensor Module | 7KT1281-1AA00 | |

Thermal Module

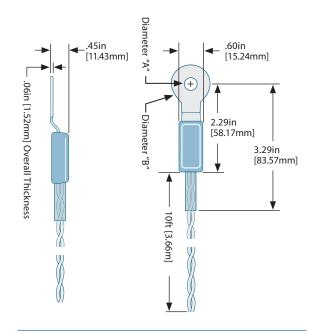
| Description | Information |
|-----------------------------|--------------------------------|
| Altitude / Elevation | 3000 Meters/9843 Feet |
| Pollution Degree | 3 (UL 61010) |
| Overvoltage Category | IV (UL 61010) |
| Operating Temperature Range | -10°C to +65°C / 14°F to 149°F |





SEM3T Ordering and technical data

SEM3T Thermal Sensors



Power Distribution Solutions

Screw Ring Terminal

| Dimensions inches [mm] | | | | Torque (lb-ft) for | |
|-------------------------------|----------------|-------------------|-------------------|-------------------------|--|
| Description | Catalog Number | АВ | | non-lubricated threads* | |
| SEM3T sensor 1/4" terminal | 7KT1281-2SA00 | 0.257 [6.527] | 0.625 [15.875] | 6 – 9 | |
| SEM3T sensor 5/16" terminal | 7KT1281-2SA01 | 0.323 [8.204] | 1.00 [25.4] | 6 – 9 | |
| SEM3T sensor 3/8" terminal | 7KT1281-2SA02 | 0.386 [9.804] | 1.125 [28.575] | 20 – 30 | |
| SEM3T sensor ½" terminal | 7KT1281-2SA03 | 0.515 [13.081] | 1.25 [31.75] | 40 – 50 | |

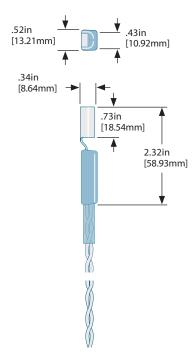
^{*} Example: The SEM3T Sensor 1/4" terminal accepts a 1/4" bolt /screw and the tightening torque is 6-9 lb-ft.

Cylindrical Ring Terminal

| Description | Catalog Number |
|--------------------------|----------------|
| SEM3T sensor cylindrical | 7KT1281-2CA00 |

Sensor Information

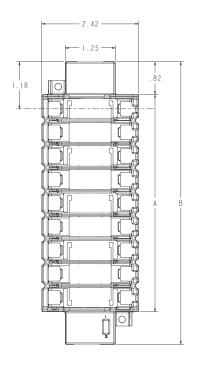
| Description | Information |
|-----------------------------|--|
| Altitude / Elevation | 3000 Meters/9843 Feet |
| Pollution Degree | 3 (UL 61010) |
| Overvoltage Category | IV (UL 61010) |
| Operating Temperature Range | 0°C to 130°C / 32°F to 266°F |
| Wire Type | UL rated operating temperature to 200°C, 600V rated, UL style 1199, 18 AWG, 10x30 stranded |

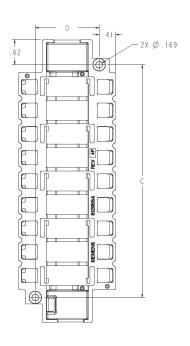


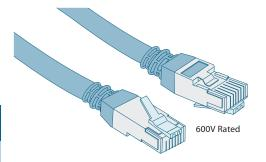
Racks and Cables

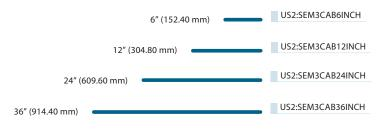
Variable Dimensions inches [mm]

| Catalog Number | Description | Α | В | С | D |
|----------------|------------------|----------------|----------------|----------------|--------------|
| US2:SEM3RACK3 | 3 position rack | 1.90 [48.26] | 3.57 [90.68] | 2.28 [57.91] | 1.79 [45.46] |
| US2:SEM3RACK6 | 6 position rack | 3.67 [93.22] | 5.34 [135.64] | 4.05 [102.87] | 1.79 [45.46] |
| US2:SEM3RACK9 | 9 position rack | 5.44 [138.18] | 7.07 [179.58] | 5.82 [147.83] | 1.59 [40.38] |
| US2:SEM3RACK15 | 15 position rack | 8.98 [228.09] | 10.61 [269.49] | 9.36 [237.74] | 1.59 [40.38] |
| US2:SEM3RACK21 | 21 position rack | 12.52 [318.01] | 14.15 [359.41] | 12.90 [327.66] | 1.59 [40.38] |









Product Connector Electrical Ratings

| Description | Information |
|---------------------------|------------------|
| Controller Rack Connector | 12VDC, 0.5A max |
| Sensor | 5VDC, 0.14mA max |
| Module | 12VDC, 12mA max |
| Rack - Ethernet Connector | 12VDC, 0.5A max |
| Rack - Module Connector | 12VDC, 12mA max |







SEM3T Ordering information

Order Information

| Controller | Catalog Number | |
|---|---|--|
| | | |
| SEM3T Controller with Wi-Fi | 7KT1281-0AA10 | A see lesses |
| SEM3T Controller wiithout Wi-Fi | 7KT1281-0AA00 | with Wi-Fi without Wi-Fi |
| Thermal Sensor Module | | |
| SEM3T Sensor Module | 7KT1281-1AA00 | CINAMA CONTROL OF THE CONTROL OF TH |
| Thermal Sensors | | |
| SEM3T Sensor Screw Ring Terminal 1/4" | 7KT1281-2SA00 | |
| SEM3T Sensor Screw Ring Terminal 5/16" | 7KT1281-2SA01 | ALC: NO. |
| SEM3T Sensor Screw Ring Terminal 3/8" | 7KT1281-2SA02 | M. C. S. |
| SEM3T Sensor Screw Ring Terminal ½" | 7KT1281-2SA03 | |
| SEM3T Sensor Cylindrical Ring Terminal | 7KT1281-2CA00 | |
| Accessories | | |
| SEM3T Wi-Fi Antenna and Cable | 7KT1281-8AN00 | |
| | | |
| Meter Racks | | |
| Meter Racks Module Rack 3 Position | US2:SEM3RACK3 | |
| | US2:SEM3RACK3 US2:SEM3RACK6 | |
| Module Rack 3 Position | | STEMBUS |
| Module Rack 3 Position Module Rack 6 Position | US2:SEM3RACK6 | STEMENS STEMENS STEMENS |
| Module Rack 3 Position Module Rack 6 Position Module Rack 9 Position Module Rack 15 Position | US2:SEM3RACK6 US2:SEM3RACK9 US2:SEM3RACK15 | SIEMENS SIEMENS |
| Module Rack 3 Position Module Rack 6 Position Module Rack 9 Position | US2:SEM3RACK6 US2:SEM3RACK9 | SIEMENS |
| Module Rack 3 Position Module Rack 6 Position Module Rack 9 Position Module Rack 15 Position Module Rack 21 Position | US2:SEM3RACK6 US2:SEM3RACK9 US2:SEM3RACK15 | SIEMENS SIEMENS SIEMENS SIEMENS SIEMENS SIEMENS SIEMENS |
| Module Rack 3 Position Module Rack 6 Position Module Rack 9 Position Module Rack 15 Position Module Rack 21 Position Cables Controller to Rack Cable – 6 inch Controller to Rack Cable – 12 inch | US2:SEM3RACK6 US2:SEM3RACK9 US2:SEM3RACK15 US2:SEM3RACK21 | STEMENS STEMEN |
| Module Rack 3 Position Module Rack 6 Position Module Rack 9 Position Module Rack 15 Position Module Rack 21 Position Cables Controller to Rack Cable – 6 inch Controller to Rack Cable – 12 inch Controller to Rack Cable – 24 inch | US2:SEM3RACK6 US2:SEM3RACK9 US2:SEM3RACK15 US2:SEM3RACK21 US2:SEM3CAB6INCH US2:SEM3CAB12INCH US2:SEM3CAB24INCH | STEMENS STEMENS STEMENS STEMENS |
| Module Rack 3 Position Module Rack 6 Position Module Rack 9 Position Module Rack 15 Position Module Rack 21 Position Cables Controller to Rack Cable – 6 inch Controller to Rack Cable – 12 inch Controller to Rack Cable – 24 inch Controller to Rack Cable – 36 inch | US2:SEM3RACK6 US2:SEM3RACK9 US2:SEM3RACK15 US2:SEM3RACK21 US2:SEM3CAB6INCH US2:SEM3CAB12INCH US2:SEM3CAB24INCH US2:SEM3CAB36INCH | SIEMENS |
| Module Rack 3 Position Module Rack 6 Position Module Rack 9 Position Module Rack 15 Position Module Rack 21 Position Cables Controller to Rack Cable – 6 inch Controller to Rack Cable – 12 inch Controller to Rack Cable – 24 inch Controller to Rack Cable – 36 inch Controller to Rack Cable – 36 inch Controller to Rack Cable – 5 Foot | US2:SEM3RACK6 US2:SEM3RACK9 US2:SEM3RACK15 US2:SEM3RACK21 US2:SEM3CAB6INCH US2:SEM3CAB12INCH US2:SEM3CAB24INCH US2:SEM3CAB36INCH US2:SEM3CAB36INCH US2:SEM3CAB36INCH | SIEMENS |
| Module Rack 3 Position Module Rack 6 Position Module Rack 9 Position Module Rack 15 Position Module Rack 21 Position Cables Controller to Rack Cable – 6 inch Controller to Rack Cable – 12 inch Controller to Rack Cable – 24 inch Controller to Rack Cable – 36 inch Controller to Rack Cable – 5 Foot Controller to Rack Cable – 10 Foot | US2:SEM3RACK6 US2:SEM3RACK9 US2:SEM3RACK15 US2:SEM3CAB6INCH US2:SEM3CAB12INCH US2:SEM3CAB24INCH US2:SEM3CAB36INCH US2:SEM3CAB36INCH US2:SEM3CAB36INCH US2:SEM3CAB36INCH | STEMENS |
| Module Rack 3 Position Module Rack 6 Position Module Rack 9 Position Module Rack 15 Position Module Rack 21 Position Cables Controller to Rack Cable – 6 inch Controller to Rack Cable – 12 inch Controller to Rack Cable – 24 inch Controller to Rack Cable – 36 inch Controller to Rack Cable – 36 inch Controller to Rack Cable – 5 Foot | US2:SEM3RACK6 US2:SEM3RACK9 US2:SEM3RACK15 US2:SEM3RACK21 US2:SEM3CAB6INCH US2:SEM3CAB12INCH US2:SEM3CAB24INCH US2:SEM3CAB36INCH US2:SEM3CAB36INCH US2:SEM3CAB36INCH | SITMENS |
| Module Rack 3 Position Module Rack 6 Position Module Rack 9 Position Module Rack 15 Position Module Rack 21 Position Cables Controller to Rack Cable – 6 inch Controller to Rack Cable – 12 inch Controller to Rack Cable – 24 inch Controller to Rack Cable – 36 inch Controller to Rack Cable – 5 Foot Controller to Rack Cable – 5 Foot Controller to Rack Cable – 10 Foot Controller to Rack Cable – 20 Foot Standard Enclosures for retrofit and external wall mount applications SEM3T 21 x Thermal Points ENCLOSURE NEMA Type 1 – SEM3T Controller, Thermal Modules, Racks, Cables, 24VDC PS, Fusing, and Wiring | US2:SEM3RACK6 US2:SEM3RACK9 US2:SEM3RACK15 US2:SEM3CAB6INCH US2:SEM3CAB12INCH US2:SEM3CAB24INCH US2:SEM3CAB36INCH US2:SEM3CAB36INCH US2:SEM3CAB36INCH US2:SEM3CAB36INCH | SIMMUS |
| Module Rack 3 Position Module Rack 6 Position Module Rack 9 Position Module Rack 15 Position Module Rack 21 Position Cables Controller to Rack Cable – 6 inch Controller to Rack Cable – 12 inch Controller to Rack Cable – 24 inch Controller to Rack Cable – 36 inch Controller to Rack Cable – 36 inch Controller to Rack Cable – 5 Foot Controller to Rack Cable – 10 Foot Controller to Rack Cable – 20 Foot Standard Enclosures for retrofit and external wall mount applications SEM3T 21 x Thermal Points ENCLOSURE NEMA Type 1 – SEM3T Controller, Thermal Modules, Racks, Cables, 24VDC PS, Fusing, and Wiring SEM3T 21 x Thermal Points ENCLOSURE NEMA Type 12 – SEM3T Controller, Thermal Modules, Racks, Cables, 24VDC PS, Fusing, and Wiring | US2:SEM3RACK6 US2:SEM3RACK9 US2:SEM3RACK15 US2:SEM3RACK21 US2:SEM3CAB6INCH US2:SEM3CAB12INCH US2:SEM3CAB24INCH US2:SEM3CAB36INCH US2:SEM3CAB5FT US2:SEM3CAB10FT US2:SEM3CAB20FT US2:SEM3CAB20FT US2:SEM3CAB20FT | SIMMUS |
| Module Rack 3 Position Module Rack 6 Position Module Rack 9 Position Module Rack 15 Position Module Rack 21 Position Cables Controller to Rack Cable – 6 inch Controller to Rack Cable – 12 inch Controller to Rack Cable – 24 inch Controller to Rack Cable – 36 inch Controller to Rack Cable – 36 inch Controller to Rack Cable – 5 Foot Controller to Rack Cable – 10 Foot Controller to Rack Cable – 20 Foot Standard Enclosures for retrofit and external wall mount applications SEM3T 21 x Thermal Points ENCLOSURE NEMA Type 1 – SEM3T Controller, Thermal Modules, Racks, Cables, 24VDC PS, Fusing, and Wiring SEM3T 21 x Thermal Points ENCLOSURE NEMA Type 12 – SEM3T Controller, | US2:SEM3RACK6 US2:SEM3RACK9 US2:SEM3RACK15 US2:SEM3RACK15 US2:SEM3CAB6INCH US2:SEM3CAB12INCH US2:SEM3CAB24INCH US2:SEM3CAB36INCH US2:SEM3CAB5FT US2:SEM3CAB5FT US2:SEM3CAB20FT US2:SEM3CAB20FT US2:SEM3T21ENCLN11 US2:SEM3T21ENCLN12 | SIEMENS |
| Module Rack 3 Position Module Rack 6 Position Module Rack 9 Position Module Rack 15 Position Module Rack 21 Position Cables Controller to Rack Cable – 6 inch Controller to Rack Cable – 12 inch Controller to Rack Cable – 24 inch Controller to Rack Cable – 36 inch Controller to Rack Cable – 36 inch Controller to Rack Cable – 5 Foot Controller to Rack Cable – 10 Foot Controller to Rack Cable – 20 Foot Standard Enclosures for retrofit and external wall mount applications SEM3T 21 x Thermal Points ENCLOSURE NEMA Type 1 – SEM3T Controller, Thermal Modules, Racks, Cables, 24VDC PS, Fusing, and Wiring SEM3T 21 x Thermal Points ENCLOSURE NEMA Type 12 – SEM3T Controller, Thermal Modules, Racks, Cables, 24VDC PS, Fusing, and Wiring SEM3T 21 x Thermal Points ENCLOSURE NEMA Type 4 – SEM3T Controller, Thermal Modules, Racks, Cables, 24VDC PS, Fusing, and Wiring SEM3T 45 x Thermal Points ENCLOSURE NEMA Type 1 – SEM3T Controller, Thermal Modules, Racks, Cables, 24VDC PS, Fusing, and Wiring SEM3T 45 x Thermal Points ENCLOSURE NEMA Type 1 – SEM3T Controller, Thermal Modules, Racks, Cables, 24VDC PS, Fusing, and Wiring | US2:SEM3RACK6 US2:SEM3RACK9 US2:SEM3RACK15 US2:SEM3RACK21 US2:SEM3CAB6INCH US2:SEM3CAB12INCH US2:SEM3CAB24INCH US2:SEM3CAB36INCH US2:SEM3CAB5FT US2:SEM3CAB10FT US2:SEM3CAB20FT US2:SEM3CAB20FT US2:SEM3CAB20FT | SIMMUS SIMMUS SIMMUS SIMMUS SIMMUS |
| Module Rack 3 Position Module Rack 6 Position Module Rack 9 Position Module Rack 15 Position Module Rack 21 Position Module Rack 21 Position Cables Controller to Rack Cable – 6 inch Controller to Rack Cable – 12 inch Controller to Rack Cable – 24 inch Controller to Rack Cable – 36 inch Controller to Rack Cable – 36 inch Controller to Rack Cable – 10 Foot Controller to Rack Cable – 10 Foot Controller to Rack Cable – 20 Foot Standard Enclosures for retrofit and external wall mount applications SEM3T 21 x Thermal Points ENCLOSURE NEMA Type 1 – SEM3T Controller, Thermal Modules, Racks, Cables, 24VDC PS, Fusing, and Wiring SEM3T 21 x Thermal Points ENCLOSURE NEMA Type 12 – SEM3T Controller, Thermal Modules, Racks, Cables, 24VDC PS, Fusing, and Wiring SEM3T 21 x Thermal Points ENCLOSURE NEMA Type 4 – SEM3T Controller, Thermal Modules, Racks, Cables, 24VDC PS, Fusing, and Wiring SEM3T 45 x Thermal Points ENCLOSURE NEMA Type 1 – SEM3T Controller, Thermal Modules, Racks, Cables, 24VDC PS, Fusing, and Wiring SEM3T 45 x Thermal Points ENCLOSURE NEMA Type 1 – SEM3T Controller, Thermal Modules, Racks, Cables, 24VDC PS, Fusing, and Wiring SEM3T 45 x Thermal Points ENCLOSURE NEMA Type 12 – SEM3T Controller, Thermal Modules, Racks, Cables, 24VDC PS, Fusing, and Wiring | US2:SEM3RACK6 US2:SEM3RACK9 US2:SEM3RACK15 US2:SEM3RACK21 US2:SEM3CAB6INCH US2:SEM3CAB12INCH US2:SEM3CAB24INCH US2:SEM3CAB36INCH US2:SEM3CAB36INCH US2:SEM3CAB10FT US2:SEM3CAB10FT US2:SEM3CAB20FT US2:SEM3CAB20FT US2:SEM3T21ENCLN11 US2:SEM3T21ENCLN12 US2:SEM3T21ENCLN11 | SIMMUS |
| Module Rack 3 Position Module Rack 9 Position Module Rack 15 Position Module Rack 21 Position Module Rack 21 Position Cables Controller to Rack Cable – 6 inch Controller to Rack Cable – 12 inch Controller to Rack Cable – 24 inch Controller to Rack Cable – 36 inch Controller to Rack Cable – 36 inch Controller to Rack Cable – 5 Foot Controller to Rack Cable – 10 Foot Controller to Rack Cable – 20 Foot Standard Enclosures for retrofit and external wall mount applications SEM3T 21 x Thermal Points ENCLOSURE NEMA Type 1 – SEM3T Controller, Thermal Modules, Racks, Cables, 24VDC PS, Fusing, and Wiring SEM3T 21 x Thermal Points ENCLOSURE NEMA Type 12 – SEM3T Controller, Thermal Modules, Racks, Cables, 24VDC PS, Fusing, and Wiring SEM3T 21 x Thermal Points ENCLOSURE NEMA Type 4 – SEM3T Controller, Thermal Modules, Racks, Cables, 24VDC PS, Fusing, and Wiring SEM3T 45 x Thermal Points ENCLOSURE NEMA Type 1 – SEM3T Controller, Thermal Modules, Racks, Cables, 24VDC PS, Fusing, and Wiring SEM3T 45 x Thermal Points ENCLOSURE NEMA Type 1 – SEM3T Controller, Thermal Modules, Racks, Cables, 24VDC PS, Fusing, and Wiring SEM3T 45 x Thermal Points ENCLOSURE NEMA Type 12 – SEM3T Controller, Thermal Modules, Racks, Cables, 24VDC PS, Fusing, and Wiring SEM3T 45 x Thermal Points ENCLOSURE NEMA Type 12 – SEM3T Controller, Thermal Modules, Racks, Cables, 24VDC PS, Fusing, and Wiring | US2:SEM3RACK6 US2:SEM3RACK9 US2:SEM3RACK15 US2:SEM3RACK21 US2:SEM3CAB6INCH US2:SEM3CAB12INCH US2:SEM3CAB24INCH US2:SEM3CAB5FT US2:SEM3CAB5FT US2:SEM3CAB10FT US2:SEM3CAB20FT US2:SEM3T21ENCLN1 US2:SEM3T21ENCLN12 US2:SEM3T21ENCLN14 | SIEMENS |
| Module Rack 3 Position Module Rack 9 Position Module Rack 15 Position Module Rack 21 Position Module Rack 21 Position Cables Controller to Rack Cable – 6 inch Controller to Rack Cable – 12 inch Controller to Rack Cable – 24 inch Controller to Rack Cable – 36 inch Controller to Rack Cable – 36 inch Controller to Rack Cable – 10 Foot Controller to Rack Cable – 10 Foot Controller to Rack Cable – 20 Foot Standard Enclosures for retrofit and external wall mount applications SEM3T 21 x Thermal Points ENCLOSURE NEMA Type 1 – SEM3T Controller, Thermal Modules, Racks, Cables, 24VDC PS, Fusing, and Wiring SEM3T 21 x Thermal Points ENCLOSURE NEMA Type 12 – SEM3T Controller, Thermal Modules, Racks, Cables, 24VDC PS, Fusing, and Wiring SEM3T 21 x Thermal Points ENCLOSURE NEMA Type 4 – SEM3T Controller, Thermal Modules, Racks, Cables, 24VDC PS, Fusing, and Wiring SEM3T 45 x Thermal Points ENCLOSURE NEMA Type 1 – SEM3T Controller, Thermal Modules, Racks, Cables, 24VDC PS, Fusing, and Wiring SEM3T 45 x Thermal Points ENCLOSURE NEMA Type 1 – SEM3T Controller, Thermal Modules, Racks, Cables, 24VDC PS, Fusing, and Wiring SEM3T 45 x Thermal Points ENCLOSURE NEMA Type 12 – SEM3T Controller, Thermal Modules, Racks, Cables, 24VDC PS, Fusing, and Wiring SEM3T 45 x Thermal Points ENCLOSURE NEMA Type 12 – SEM3T Controller, Thermal Modules, Racks, Cables, 24VDC PS, Fusing, and Wiring SEM3T 45 x Thermal Points ENCLOSURE NEMA Type 12 – SEM3T Controller, Thermal Modules, Racks, Cables, 24VDC PS, Fusing, and Wiring | US2:SEM3RACK6 US2:SEM3RACK9 US2:SEM3RACK15 US2:SEM3RACK21 US2:SEM3CAB6INCH US2:SEM3CAB12INCH US2:SEM3CAB24INCH US2:SEM3CAB36INCH US2:SEM3CAB36INCH US2:SEM3CAB10FT US2:SEM3CAB10FT US2:SEM3CAB20FT US2:SEM3CAB20FT US2:SEM3T21ENCLN11 US2:SEM3T21ENCLN12 US2:SEM3T21ENCLN11 | SIMMENS |

SEM3T Typical configuration

SEM3T System Configuration in Switchboards

Typical SEM3T Thermal Sensor locations in Low Voltage Switchgear.

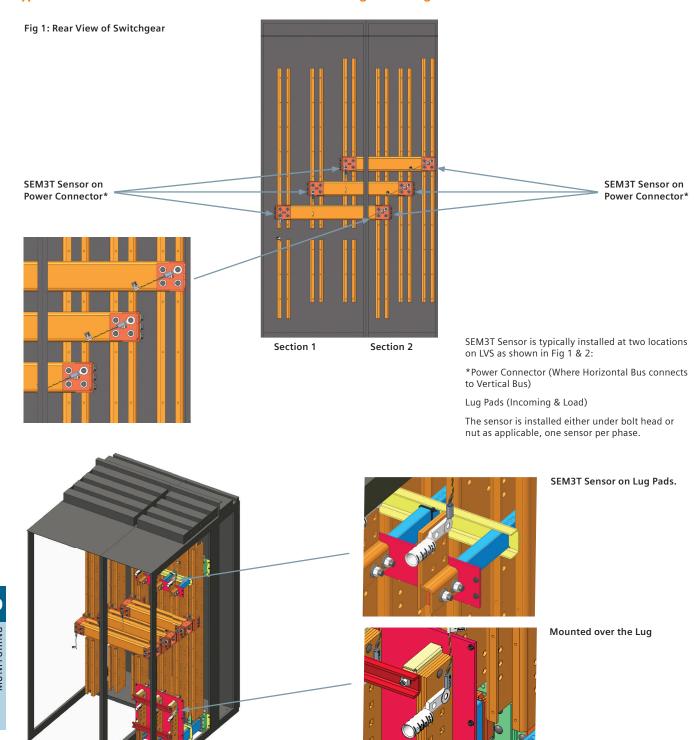


Fig 2: Rear Iso View of Switchgear

SEM3T Typical configuration

SEM3T System Configuration in Switchboards

Typical SEM3T Thermal Sensor locations in Low Voltage Switchgear.

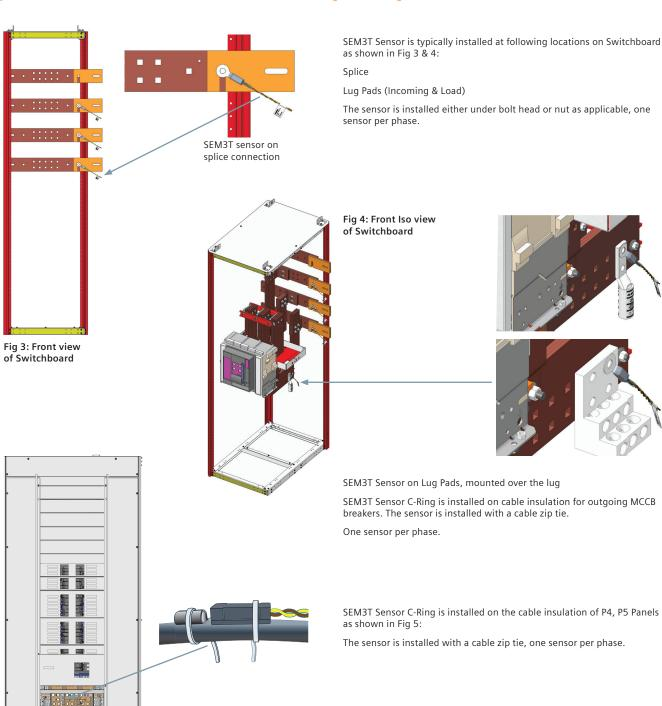




Fig 5: Front View of Panel

Powermanager

A power management system that can be customized to your needs. View and control your facilities' infrastructure condition from anywhere.







SENTRON Powermanager software, combined with Siemens power meters and low-voltage protective devices, provides a complete energy management solution for your business. It allows you to measure, process, analyze, store and share energy usage and status information across your entire enterprise. It offers control capabilities, comprehensive energy usage and reliability, and detailed reporting that will help you reduce energy related costs.

Cost allocation and Sub-billing Reports

Cost allocation and sub-billing functionality in the Powermanager software allows the user to track energy related costs by building, floor, tenant, feeder or location. Match virtually any fixed rate billing structure and use comprehensive multi-year scheduling and time-of-use features to manage the energy costs.

Load Studies and Asset Management

Trend power usage data to take full advantage of your electrical distribution system capacity and avoid over-design. Create usage profiles that will allow you to distribute loads and avoid demand peak which helps to identify energy leaks such as equipment running during down time.

Equipment Monitoring and Control

Powermanager allows you to meter all your utilities including gas, steam, air and water and set up general condition alarming and pre-event alarms for impending or imminent conditions. Interface with other energy management and SCADA systems through multiple communication channels and protocols like OPC.

Reports

Standard reports provide models of daily electricity usage so you can distribute loads and avoid demand peaks. This enables you to allocate energy consumption and/or costs to individual areas and identify expensive processes that need attention. The historic trending report compiles data from load circuits over a users predefined period. This enables the user to fully utilize the power distribution system and run at near rated tolerances.

Benefits

- Visibility and control of power flows
- Exact knowledge of the consumption profile
- Increase of energy efficiency
- Optimization of power supply contracts
- Compliance with contractual terms or regulations
- Allocation of costs to individual cost centers
- Optimization of plant maintenance
- Identification of critical systems conditions

The Powermanager software:

- Is available in a stand-alone or LAN/WAN based configuration that can also exchange information with other supervisory systems like building automation software
- Can utilize any Ethernet or serial based connections
- Is expandable from the basic monitoring application to a fully customized enterprise management system
- Is fully scalable with regard to the connected devices and to the software's function to meet current and future needs
- Ensures the seamless integration of power monitoring devices from the Siemens SENTRON PAC Series Meter, SEM3, and SENTRON WL/VL/3VA circuit breakers as well as other Modbus communicating devices
- Is designed to collect, archive, monitor, display and evaluate any kind of energy related device data
- Provides web based reporting and detailed graphics construction utilities as standard

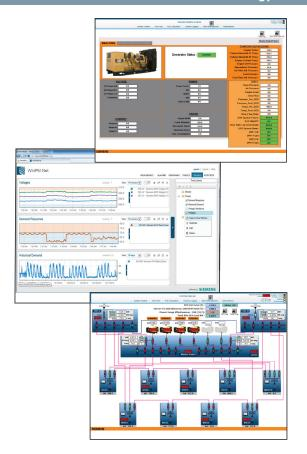
Ordering information

O.

| Powermanager Software V4.x and greater versions - Device Licenses | Catalog Number |
|--|------------------|
| POWERMANAGER BASIC 10 DEVICES | 7KN27102CE400YC0 |
| POWERMANAGER 20 ADTNL.DEVICES | 7KN27111CE400YC0 |
| POWERMANAGER 50 ADTNL.DEVICES | 7KN27112CE400YC0 |
| POWERMANAGER 100 ADTNL.DEVICES | 7KN27113CE400YC0 |
| POWERMANAGER 200 ADTNL.DEVICES | 7KN27114CE400YC0 |
| POWERMANAGER 500 ADTNL.DEVICES | 7KN27115CE400YC0 |
| POWERMANAGER 1000 ADTNL.DEVICES | 7KN27116CE400YC0 |
| Powermanager Software V4.x and greater versions - Add Ons and Upgrades | Catalog Number |
| POWERMANAGER OPT PACKAGE EXPERT | 7KN27120CE400YC0 |
| POWERMANAGER OPT PACKAGE CLIENT (2) | 7KN27121CE400YC0 |
| POWERMANAGER OPT PACKAGE CLIENT (5) | 7KN27122CE400YC0 |
| POWERMANAGER OPT PACKAGE 1 x DISTR SYS | 7KN27124CE400YC0 |

Contact Siemens for upgrade information

WinPM.Net Enhanced Web-Enabled Energy Management Software



Cost allocation and sub-billing

Track energy-related costs by building, feeder, or tool. Match virtually any billing structure and use comprehensive multi-year scheduling and time-of-use activity profiles.

Load studies and asset management

Trend power usage data to take full advantage of your electrical distribution system capacity and avoid over-design. Create usage profiles so you can distribute loads and avoid demand peak.

Demand and power factor control

Eliminate penalties through automated power factor correction, load shedding, or peak shaving.

Equipment monitoring and control

Meter all your utilities including gas, steam, air and water. Set up alarms for pending problems, prealarm on impending or imminent conditions. Interface with other energy management and SCADA systems through multiple communication channels and protocols.

WinPM.Net is a complete energy information management solution for your business allowing you to process, analyze, store and share energy usage and power quality data across your entire enterprise. It offers control capabilities, comprehensive power quality and reliability analysis and can help you reduce energy-related costs. WinPM.net allows you to manage intelligent metering and protective devices, analyze data, and decide on new courses of action to help you save money and keep your business up and running.

Its cutting-edge flexibility and compatibility means you can add one piece at a time, at your own pace, while still maintaining your original investments. Interface to your existing systems through industry-standard protocols and choose newer components as they become available.

The WinPM.Net software:

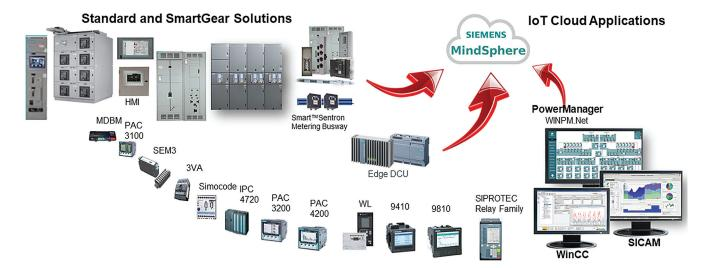
- Provides detailed analysis of the power quality and overlays waveforms to correlate phase-to-phase relationships between voltages and currents and cascading failures
- Pinpoints the sources of transients, harmonics, or sags, whether external or internal to your facility, allowing you to decide on the right corrective actions. By monitoring circuits 24 hours a day, you can develop strategies to avoid interruptions
- Provides a comprehensive graphics utility as standard to build and edit any graphical screen whether it is a standard screen or a customized one. These custom screens can display real-time and historical data, alarms, status indications, meter, relay and third party equipment information
- Supports Modbus RTU, Modbus TCP, ION, XML, OPC, FTP, and PQDIF compliant systems, so you can unify your diverse operations into one system. Interface to other energy management software, or include transducers, PLCs, and RTUs in a WinPM.net network. OPC can extract values from other software databases then combine these values with up-to-date readings from WinPM.net to perform real time calculations
- Offers easy, cost effective and fast system expansion. The system grows as your needs grow. Add one piece at a time, at your own pace, within your own budget

Ordering information

| Software | Catalog Number |
|---|------------------|
| WinPM.NET V10.0 DVD New (Includes 5 meter device licenses, 1 Eng Client, 2 Web Clients, New! Dashboards & PQDIF) | 3ZS67100CC100BA0 |
| WinPM.NET V10.0 DVD Replacement | 3ZS67100CC100BC0 |
| Device License | |
| WinPM.Net V10.0 9xxx Meter Device License Limit 6 to 50 | 3ZS68120CC100BA2 |
| WinPM.Net V10.0 9xxx Meter Device License Limit 51 to 100 | 3ZS68130CC100BA2 |
| WinPM.Net V10.0 9xxx Meter Device License Limit 101 to 1000 | 3ZS68140CC100BA2 |
| WinPM.Net V10.0 3rd Party device/Modbus/SeaBus Dev. Lic. Limit 1 to 50 | 3ZS68220CC100BA2 |
| WinPM.Net V10.0 3rd Party device/Modbus/SeaBus Dev. Lic. Limit 51 to 100 | 3ZS68230CC100BA2 |
| WinPM.Net V10.0 3rd Party device/Modbus/SeaBus Dev. Lic. Limit 101 to 1000 | 3ZS68240CC100BA2 |
| Options | |
| WinPM.Net V10.0 Engineering Client License Limit 2 to 50 | 3ZS67220CC100BA2 |
| WinPM.Net V10.0 Engineering Client License Limit 51 to 100 | 3ZS67230CC100BA2 |
| WinPM.Net V10.0 Web Client License | 3ZS67420CC100BA2 |
| WinPM.Net V10.0 OPC Server License | 3ZS67520CC100BA2 |
| WinPM.Net SQL Server 2019 - 2 CORE License increment (*** Minimum of 4 cores per server is required (2 x 3ZS67317CC100BA0 minimum)) | 3ZS67317CC100BA0 |
| Software upgrade | |
| | |

Contact your local SIEMENS D&CES Business Developer for ordering information & updgrade Allows remote configuration of base WinPM.Net software. Excel is required for excel base reports using Reporter. Outlook is required for e-mailing reports.

Digitalization for Smart Infrastructure



Cloud & IIoT Solution Offerings

The Siemens Digital Solutions & Services team offers a complete portfolio of digitally enabled products that provide access to data for customers to manage and monitor their assets, as well as analytical insights into their electrical infrastructure.

Provides:

- Edge Connectivity for Cloud Applications
- Plug & Play for Siemens LP Products
- Simplified Dashboarding of Connected Assets
- Mobile, Tablet, & Desktop Compatible
- Multiple Data Export Options
- MindSphere Enabled

Edge Data Collection Unit (DCU)

- Collects field-level device data and stores locally at the edge
- Predefined asset model for automatic configuration of MindSphere assets
- Custom Dashboarding of live data
- Dual Ethernet ports for local and external networks
- Easily connect and monitor standard modbus devices
- Standard device drivers for LP equipment::
 - PAC Power Meters
 - ACCESS Power Meters
 - SEM3
 - 3WL, 3VA, 3VL
- Energy usage and cost breakdown for sub-billing
- One-time or scheduled data export via FTP, USB, and Email
- On-board storage options with or without local display

Cloud Connectivity and Applications

Data aggregated in the Edge DCU can be pushed to an external server or cloud platform for long-term storage. The Edge DCU also offers greater flexibility in configuring and creating a hierarchy of your assets. By doing configuration at the local level and pushing this structure to cloud platforms, such as MindSphere, it removes the need of programming the traditional MindConnect devices in the cloud, transferring the configuration files to USB, before loading directly onto hardware. Cloud connectivity empowers customers to realize value from their data by giving them access to their data outside of their facility. This allows customer to interact with





their data using applications built by Siemens experts, or develop new applications for specific requirements. Using the Siemens cloud applications, users have the ability to choose and change displays to the specific metrics of interest, view and compare time-series data of similar devices, and configure and export reports.

Services



Advantages to You...

- Technical experts
- Single source supplier
- Available 24/7, 365 days a year
- Reduced total cost of ownership (TCO)
- Avoid unscheduled downtime with preventive maintenance

Service Products

Modular service products enable you to customize a technical service agreement to meet your organization's maintenance needs over the entire life cycle of your installation. Including Service products in your TSA will provide the following benefits:

- Substantial savings versus "on demand" purchases
- Optimized scaling of your maintenance organization
- Assurance that your installation is operating at maximum performance and availability

Telephone and Internet

Priority support When you need help right now, choose the support coverage that fits your business:

24 hours x 7 days a week 8 hours x 5 days a week

Extended support

With extended support, you can request blocks of support hours for specific projects and tasks. We can customize this support service to meet your individual needs.

Remote service

Remote service provides support and diagnostics via data line to save you time and money. Technical support specialists directly access your system for real-time troubleshooting to provide maximum uptime.

Technical account liaison

A technical account liaison provides consulting and guidance on all aspects of support through familiarity with the application, your business goals and processes, and your maintenance and engineering staff.

In addition to a site visit to assess your installation and support requirements, the technical account liaison will conduct monthly reviews with your staff to ensure you are receiving maximum payback on your investment.

Field services

Block of hours

Purchase field service hours in 40 hour increments for preventative, predictive or emergency services.

Maintenance programs

Packaged maintenance programs available for:

- System performance checks
- · Run diagnostics
- Analyze power quality
- Visual inspections of key system components
- Database trim and backup

Training

Operation and maintenance Siemens training offers a broad range of educational services, providing quality and excellence to the automation industry. Targeted product and system training provides the student with practical, hands-on experience.

Customized on-site training

On-site training is excellent for large groups or when individual, one-on-one instruction is needed. When the trainer visits your facility, product training will be conducted on your specific installation. Classroom lectures, and trouble-shooting techniques specific to your installation are covered in detail during the training session.

Software update service

The software update service enables you to take advantage of enhancements to the most current software versions. A site evaluation is conducted to determine necessary upgrade requirements prior to the Software Update Service.