# LIEBERT® GXT4™ UPS, 500VA-3000VA

Intelligent, Reliable UPS Protection



# **BENEFITS**

The Liebert® GXT4™ UPS package includes everything you need for a fast and easy installation:

- UPS
- Tower stands
- Rackmount rails
- Hardware
- CD with software and manuals
- Convenient lifting straps
- Cables and ties

Liebert GXT4 is a true on-line UPS that delivers continuous, high-quality AC power to connected equipment with no interruption when transferring to battery. It provides protection from blackouts, brownouts, sags, surges or noise interference.

For robust UPS protection up to 3kVA, the Liebert GXT4 UPS provides industry leading features in a compact design:

- On-line design means zero transfer time. When utility power fails, your critical load remains supported by a seamless flow of power.
- Highest level of protection available in this capacity range.
- Selectable Eco-Mode allows improved energy efficiency.
- Easy serviceability with replaceable, hot-swappable batteries.
- Controllable power to multiple devices via two independently programmable pairs of outlets.
- ENERGY STAR® qualified models available.

- Intelligent-ready networking.
- Optional Unity card offers compatibility with environmental sensors (temperature, humidity, door open status and more).

# Ideally suited for:

- Mission critical applications and systems
- Network workstations
- Servers
- IDF/Network closets
- Large network peripherals
- VoIP
- Workstations





**ENERGY STAR®** qualified UPS models

# The Proven Reliability Of True On-Line Operation With The Features You Need Most

The Liebert® GXT4™ UPS requires just a slim 2U of rack space, but provides the capabilities often found only in larger systems. Get up to 3kVA of capacity and battery backup. External battery cabinets may be added for extended run time.

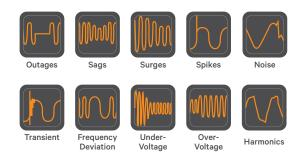
Liebert GXT4 UPS is a true on-line power source, which means power is always being conditioned and supplied to the connected device(s), whatever the quality of power coming in, a pure sinewave output results to ensure equipment is protected.

#### **Liebert GXT4 UPS includes:**

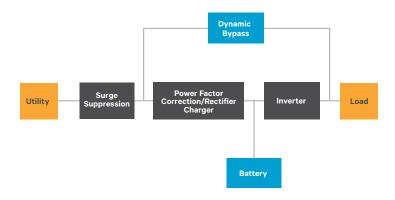
- Power factor correction
- Internal batteries
- Frequency conversion
- Internal automatic bypass to protect against adverse conditions
- Manual bypass capability
- Support for up to six external battery cabinets



# **Full Protection from Damaging Power Problems.**



### **On-Line, Double Conversion UPS Protection for Critical Applications**



# Liebert GXT4 UPS Flexible, Reliable And Low Total Cost Features

#### Flexibility:

#### Two controllable outlet groups

can be programmed for load shedding and sequential restart if the ups is in overload or when selected backup time remains.

#### Rotatable display panel

The color LCD display panel rotates 90° to make the readout easy to see in rack or tower installations.

#### Automatic frequency sensing

The UPS automatically adjusts to the input frequency, 50hz or 60hz, and can also be programmed to convert from one to the other.

#### Mounting flexibility

Rack rails and tower supports included.

# Intelligent communications

DCIM and BMS ready.

# Power Assurance Package Provides Comprehensive On-Site Services

- Five-year protection plan with 100% parts coverage and 7x24 emergency service.
- On-Site installation and start-up to provide pain-free multi-site rollout management and free you from hazardous material disposal in your existing UPS, when applicable.
- On-site service support to free up time-strapped IT resources.
- Preventative Maintenance to reduce the worry of downtime and ensure rapid recovery.



#### **High Availability:**

Advance Early Warning of UPS System Status Multiple audible and visual alarms immediately alert you to critical issues.

**3-17 minutes of Battery Backup Time at Full load** Provides ample time for an orderly shutdown. Optional matching external battery cabinets offer additional backup time.

**Overload Capability** Designed to handle output overload conditions.

**Periodic Battery Testing** Provides automatic and manual self-diagnostic battery testing for peace of mind to indicate if the battery is healthy.

#### **Replaceable Hot Swappable Batteries**

Easy to replace batteries to protect your investment by extending the product life.

**Power-Factor Correction** Prevents noise, harmonics and distortion from being passed on to connected loads or from being fed back to the utility.

**Internal Automatic and Manual Bypass Capability** Assures continuity of power to critical loads at all times. Convenient for times of battery maintenance.

#### **Intelligent Battery Management**

Includes efficient three-stage charging technique and comprehensive discharging protection that extends battery life.

**Input Circuit Breaker** Provides increased protection to ease recovery from overloads.

#### **Lightning and Surge Protection**

The transient voltage surge suppression (TVSS) circuitry inside Liebert® GXT4™ UPS provides additional protection for the connected equipment.

### **Low Total Cost Of Ownership:**

### **High Output Power Factor**

Liebert GXT4 UPS rated output power factor up to 0.9 better matches switch-mode power supplies used in today's IT equipment, providing more efficient utilization of the UPS.

**Selectable ECO-Mode** Connected equipment can be powered through the bypass while the inverter remains idle, reducing electricity consumption.

**Wide Input Voltage Window** Prolongs battery life by allowing the UPS to maximize the use of utility power before transferring to battery when input voltage exceeds specified limits.

**Intelligent Fan Operation** Automatically changes rotation speed depending on system requirements to decrease power consumption and noise.

Warranty Protection The industry's best warranty – No-hassle two-year warranty with advanced UPS replacement in the event of problems. Shipping is free for both original UPS return and the replacement unit. Optional one-year and three-year extensions also available.

# Multiple Choices For Communication, Shutdown And Reporting:

The optional Unity communications card has been enhanced with direct sensor support.

 Up to 10 Liebert sensors can be wired in series and can report a discrete SNMP trap when their status changes.

- Any SNMP monitoring and notification software, such as Liebert Nform can be used to monitor a change in state of these sensors.
- Monitor temperature, humidity, door open status, leak detection and more.

The Liebert GXT4 UPS is also fully compatible with:

- Liebert MultiLink™ shutdown software
   -included with the Liebert GXT4 UPS
- Liebert Nform<sup>™</sup> monitoring software
- Liebert Multiport multiplexing unit
- Liebert Intellislot Relay Interface Card
- Liebert SiteScan
- *Trellis™* Platform
- USB Communications

# Optional Liebert MicroPOD™ Output Distribution And Maintenance Bypass Module

When your computer system can't be without power, even for scheduled UPS maintenance, the Liebert MicroPOD Maintenance Bypass and Output Distribution Unit ensures continuous uptime. It allows you to manually transfer connected equipment to utility power via a maintenance bypass switch, permitting scheduled service or UPS replacement without the need to shut down connected equipment. Features include:

- 2U height minimizes rack space requirements
- Installs with plug-and-play ease
- Two-year, no-hassle replacement warranty







# **Specifications**

PARAMETERS	GXT4-500RT120 (500VA/450W)	GXT4-700RT120 (700VA/630W)	GXT4-1000RT120 (1000VA/900W)	GXT4-1500RT120 (1500VA/1350W)	GXT4-2000RT120 (2000VA/1800W)	GXT4-3000RT120 (3000VA/2700W)	GXT4-3000RT208 (3000VA/2700W)			
Dimensions, D × W × H, in. (mm)	16.2 :	x 16.9 x 3.4 (408 x 430 x	x 85)	19.7 x 16.9 x 3.4	(497 × 430 × 85)	23.7 x 16.9 x 3.4	(602 × 430 × 85)			
Weight, lb (kg)		40 (18.2)		54.6 (24.8)	56.1 (25.5)	71.4 (	71.4 (32.4)			
Input AC										
Voltage Range (typical)	120VAC non	ninal; variable based on	output load	120VAC nor	ninal; variable based on	output load	ad 115-280VAC			
Frequency	40	DHz ~ 70Hz; Auto Sensi	ng		40 - 70Hz; A	Auto Sensing				
Input Power Cord	10 ft. attached w/ NEMA 5-15P plug			10 ft. attached w/ NEMA 5-15P plug	10 ft. attached w/ NEMA L5-20P *NEMA L5-20P to NEMA 5-20P adapter Included	10 ft. attached w/ NEMA L5-30P plug	10 ft. attached w/ NEMA L6-20P plug			
Output AC										
NEMA Output Receptacles		5-15R × 6		5-15R × 6	5-15/20R x 6	L5-30R×1 +5-20R×6	L6-20R×1+L6-15R×2			
Voltage	110/115/1:	20VAC (user-configural	ble); ±3%	110/115/1	20VAC (user-configural	ble); ±3%	208/220/230/240 VAC (user- configurable); ±3%			
Waveform		Sine wave			Sine	wave				
Battery										
Туре	Valve-r	egulated, nonspillable, l	ead acid		Valve-regulated, no	onspillable, lead acid				
Qty × V× Rating		4 × 12V × 5.0Ah		4×12V	×9.0Ah	6×12V×9.0Ah				
Battery Part #		GXT4-5A48BATKIT		GXT4-9A	48BATKIT	GXT4-9A	72BATKIT			
Agency										
Safety		UL 1778, cUL Listed			UL 1778, c	-UL Listed				
RFI/EMI		FCC Class A			FCC (	Class A				
Surge Immunity		IEC 62040-2 2nd Ed			IEC 6204	0-2 2nd Ed				
Transportation		ISTA Procedure 1A			ISTA Pro	cedure 1A				
ENERGY STAR® qualifed	No	Yes	Yes	Yes	Yes	Yes	Yes			

# $\textbf{VertivCo.com} \hspace{0.2cm} \textbf{I} \hspace{0.2cm} \textbf{Vertiv Headquarters, } 1050 \hspace{0.2cm} \textbf{Dearborn Drive, Columbus, OH, } 43085, \textbf{USA} \\$

© 2017 Vertiv Co. All rights reserved. Vertiv and the Vertiv logo are trademarks or registered trademarks of Vertiv Co. All other names and logos referred to are trade names, trademarks or registered trademarks of their respective owners. While every precaution has been taken to ensure accuracy and completeness herein, Vertiv Co. assumes no responsibility, and disclaims all liability, for damages resulting from use of this information or for any errors or omissions. Specifications are subject to change without notice.

SL-23186 (R10/17)



# Liebert<sup>®</sup>

GXT4™ UPS

5kVA-10kVA

Intelligent, Reliable UPS Protection



# **Best Protection for Critical Network Applications**

Today's converged networks require increased availability and reliability. IT professionals require higher density power protection systems that adapt to mixed load voltages and plug types, while remaining easy to install and maintain.

#### The Vertiv™ Solution

The Liebert® GXT4 UPS meets the need for higher power capacities in small spaces. This true on-line double conversion UPS system is available in larger capacity models of 5kVA – 10kVA, and features integrated maintenance bypass, as well as optional extended battery runtime. Plus, Liebert Services provides an optional Power Assurance Package for life-cycle support for your UPS, including installation, start-up, and on-site service.

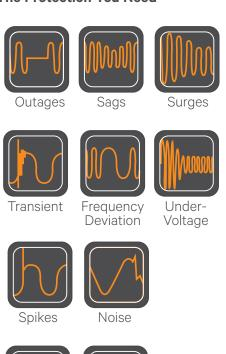
The Liebert GXT4 UPS is designed for use in either rack or tower configurations.

220V, 230V and 240V 50/60 Hz models are offered with CE and C-tick markings.

# **Dual Voltages For Multiple Applications**

Output voltages of 240/120, 208/120, 230/115, 220/110, or 200/100 VAC provide the flexibility to adapt to multiple load requirements without the need to add additional transformers that take up extra space and add weight. Input power factor correction to 0.99 reduces current harmonics and their heating effects.

### The Protection You Need

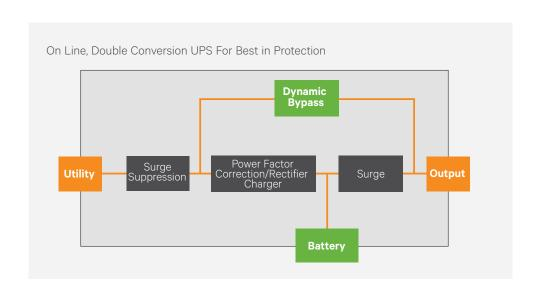


Harmonics

Over-

Voltage







# **Liebert® GXT4™ UPS includes these outstanding features:**

#### Flexibility:

- Rack/tower configuration. The versatile unit installs in either configuration, and includes a rotating color LCD display.
- Automatic frequency detection.
   Detects and matches line input frequencies of either 60 or 50 Hz and can also be programmed to convert from one to the other.
- Replaceable hot-swappable internal batteries. Provide 5-8 minutes of runtime at full load depending on the model.
- Additional runtime with additional battery cabinets. UPS cabinet includes rear panel plug-and-play connections for optional battery cabinets. Cabinet sizes: 5/6 kVA 208/120V - 2U, 6 kVA 208V and 8-10 kVA 208/120V - 4U.
- Optional Unity communications card with environmental sensors (Options for temperature, humidity, leak detection, door open status and more).
- Liebert IntelliSlot™ communications port. Provide SNMP and web-based monitoring and control of your UPS.
- Includes Windows-based configuration program. Allows various operating parameters to be adjusted and tests to be scheduled.
- Built-in USB communications for use with Liebert MultiLink™ Automated Shutdown Software. Allows you to monitor communication between the UPS and a server, and ensures a graceful unattended shutdown.
- Built-in closure signals. Provides notification to monitoring systems of operating conditions.
- Emergency Power Off (EPO). Terminal connections to integrate into your Emergency Power Off (EPO) system.

### **Higher Availability:**

- Wider input voltage window minimizes battery use. Features a wide input voltage window that allows the UPS to support the critical load without having to transfer to battery, extending battery life for when it is truly needed.
- Internal automatic and manual bypass.
   Assures continuity of power to critical loads during system maintenance or in case of internal fault.
- Self-diagnostics. Automatically tests unit electronics and batteries. Designed to simplify maintenance and troubleshooting.

#### **Lowest Total Cost Of Ownership:**

- Selectable Eco-Mode. Connected equipment can be powered through the bypass while the inverter remains at idle, reducing electricity consumption.
- Standard two-year advanced replacement warranty. No-hassle warranty provides paid shipping both ways. Optional one-year and three year extensions available.
- Battery cutoff voltage.
   Automatically adjusts based on load, extending battery life by preventing over-discharge of batteries.
- ENERGY STAR® qualified UPS models
   UPS products meeting the EPA's
   requirements use an average of 35% less
   energy than their standard counterparts.



# Communications For Power Monitoring And Control

The Unity communications card has been enhanced with direct sensor support.

 Up to 10 Liebert sensors can be wired in series and can report a discrete SNMP trap when their status changes.



- Any SNMP monitoring and notification software, such as Liebert Nform can be used to monitor a change in state of these sensors.
- Monitor temperature, humidity, door open status, leak detection and more

The Liebert GXT4 UPS is also fully compatible with:

- Liebert MultiLink™ Automated
   System Shutdown Software
- Liebert Nform™
   Monitoring Software
- Liebert Universal Monitor And Remote Power Monitor Panels
- Liebert SiteScan®
- *Trellis*™ Platform
- Third-Party Monitoring Systems



Optional Unity communications card provides SNMP and web based management as well as connection for optional environmental sensors

# 5 and 6kVA Models Offer True On-Line Power In A Convenient Rack Configuration

Liebert® GXT4™ UPS 5 and 6kVA models are true on-line UPS systems that provide internal batteries and dual output voltage.

They are an ideal fit for applications where the power requirements are demanding such as network closets or small equipment racks.

# **Adaptable Design**

For installation flexibility, the Liebert GXT4 UPS 5 and 6kVA models allow you to choose from several different wiring configurations made possible by the use of removable power distribution boxes (PODs) that simply plug into the rear of the UPS. The standard box provides terminal blocks for hardwired input and output connections. An optional hardwire version that includes a maintenance bypass is also available.

When the ease of plug-and-play power connections is desired, optional versions of the power distribution box convert Liebert GXT4 UPS 5 and 6kVA units to a cord-type input with receptacles for output distribution, and also offers maintenance bypass capability that allows hot-swapping of the entire UPS without interruption of power to the connected load.

The UPS has as adaptable dual inverter design, capable of providing output voltages of 240/120, 208/120, 230/115, 220/110, or 200/100 and an output power factor of 0.8.



5 and 6 kVA Model shown in rack mount position



6 kVA Model shown in tower orientation

#### 8kVA and 10kVA Models Provide Even More Power

The Liebert GXT4 UPS 8 and 10kVA units offer a flexible solution for protecting rack-mount equipment, including VoIP and PoE.

Specifically designed for use with the new generation of high power switches, these compact UPS systems pack 8kVA (7.2kW) or 10kVA (9kW) of power into a 6U rack/tower package with flexible output voltage and optional output distribution. The UPS includes built-in, replaceable batteries for up to 5-8 minutes of runtime at full load depending on model.

# **Adaptable Design**

The UPS has a dual inverter design, capable of providing 5 output voltages of 240/120, 208/120, 230/115, 220/110, or 200/100 and an output power factor of 0.9. The 6U size is the smallest for 208/120 selectable voltage in the 8-10kVA model range.

The unit features integrated internal automatic and manual maintenance bypass, power module, battery modules, and optional plug-and-play distribution plates.

The standard 8 and 10kVA models include terminal blocks for hardwired connections of both input and output. Optional power distribution modules (PODs) are available to add output receptacles to the rear panel of the unit.

# **Hot-Swappable Operation**

Liebert GXT4 UPS 8 and 10kVA units feature three bays for one power module and two battery modules. The chassis contains a bypass switch that allows all modules to be removed without powering down the connected load.



UPS is hardwire input/output with maintenance bypass and includes no POD standard.



Optional PODs available



8-10 kVA Models



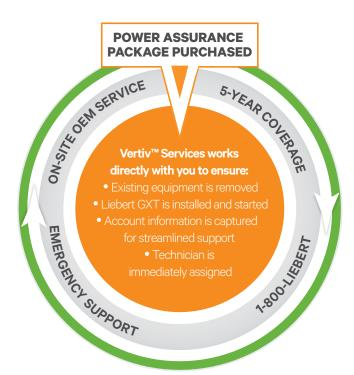
# **Total Care and Support for Critical Systems**

# Power Assurance Package: Comprehensive On-site Services – A Partner To Assure Uptime

- Five-year protection plan: with 100% parts coverage and 7x24 emergency service.
- On-site installation and start-up: Installation and start-up of UPS and internal batteries (excludes hard-wired applications), configuration of new UPS and accesories, and, if purchased, safe removal and disposal of old UPS and batteries.
- **On-Site service support:** 7x24 support (within 150 miles of regional service center) and 100 percent labor and travel coverage.
- 100% parts coverage: For internal batteries, POD (Power Output Distribution) and web card.
- 7x24 Access to customer resolution center and on-line access to Customer Services Network.
- **Preventative Maintenance** in third to fifth year for 5-10kVA models only.

# **Key Benefits:**

- Pain-free multi-site rollout management
- Frees up time-strapped IT staff by managing and tracking UPS health, maintenance and service.
- Reduces the worry of critical equipment downtime.
- Ensures rapid recovery in the event of failure within 24-48 hours.
- Frees you from the responsibility of handling and documenting the disposal of hazardous materials, like batteries.





# **Product Specifications**

LIEBERT® GXT4 UPS SPECIFICATIONS-	-5, <del>6</del> , 8 AND 10 KVA MOD	ELS			_
Model Number	GXT4-5000RT208	GXT4-6000RT208	GXT4-8000RT208	GXT4-10000RT208	GXT4-6000RTL630
Model Rating	4000W/5000VA	4800W/6000VA	7200W/8000VA	9000W/10000VA	4200W/6000VA
Dimensions, Rack Mount, W x D x H Unit in. (mm)		26.1 x 6.8 662 x 173)	16.9 x 26.5 x 10.3 (430 x 672 x 261)		16.9 x 22.6 x 8.5 (430 x 574 x 217)
Weight Unit, lb (kg)	131.8	3 (69.9)	212.	7 (96.7)	132.2 (60)
Input AC Parameters					
Nominal Operating Frequency		50 or 60Hz (Fa	ctory Default is 60Hz)		50 or 60Hz (Factory Default, 60
Factory Default VAC		120/208V	AC at 120 degrees		208VAC
Factory Default L1-N, L2-N VAC		120 '	/AC nominal		-
Input Frequency w/o Battery Operation		4	0 - 70 Hz		40 - 70Hz
nput Power Connection		Hardwire Termina	l Block 3W + G (L-L-N-G)		L6-30P Plug (on PD-L630 power distribution box)
L1-N, L2-N Maximum Allowable VAC			150VAC		-
Output AC Parameters					
Factory Default VAC		120/208V	AC @ 120 degrees		208
Factory Default L1-N, L2-N VAC		120\	/AC nominal		-
Jser Configurable L1-N, L2-N VAC		100/110/1	15/120/VAC, ±2%		-
Overload Rating					
105% to 130%			1 Minute		
131% to 150%			10 seconds	S	
151% to 200%			1 second		
>200% (impact load)			At least 5 cyc	cles	
Environmental					
Operating Temp, °F (°C)		32 to	104 (0 to 40)		32 to 104 (0 to 40)
Storage Temp, °F (°C)			5 to 122 (-15 to	50)	
Audible Noise		Less than 55dBA	at 3.2ft. (1m) rear; less than	50dBA at 3.2ft. (1m) fron	t and sides
Operating Elevation		Up to	10,000 ft. (3000m) at 77°F	(25°C) without derating	
Relative Humidity			0% to 95%, non-co	ndensing	
Agency					
Safety			UL 1778, c-UL L	isted	
RFI/EMI			FCC Class	A	
Surge Immunity		IEEE/ANSI CO	62.41 Category A & B		EN61000-4-5
Transportation			ISTA Procedu	e 1E	
ENERGY STAR® qualified			YES		
REPLACEMENT INTERNAL BATTERY PA	ART NUMBERS				
Model Number	GXT4-144VBATKI	г	GXT4-240VBATKIT	GX	T4-288VBATKIT
Used with UPS Model	GXT4-5000RT208 GXT4-6000RT208		GXT4-6000RTL630		T4-8000RT208 T4-10000RT208

REPLACEMENT INTERNAL BATTERY PA	ART NUMBERS		
Model Number	GXT4-144VBATKIT	GXT4-240VBATKIT	GXT4-288VBATKIT
Used with UPS Model	GXT4-5000RT208 GXT4-6000RT208	GXT4-6000RTL630	GXT4-8000RT208 GXT4-10000RT208
Dimensions, W x D x H, Unit in (mm)	8.1 x 19.3 x 2.8 (206 x 490 x 70)	7.2 x 15.4 x 4.4 (184 x 390 x 113)	8.1 x 19.7 x 5.3 (207 x 500 x 135)
Weight, Unit lb (kg)	75.8 (34.4)	45.4 (20.6)	71.1 (32.3)

#### **Battery Parameters**

Туре		Valve-regulated, non-spillable, flame retardant, lead acid			
Kit Quantity x Battery Quantity x V x Rating	2 x 6 x 12V x 9.0 AH	2 x 10 x 12V x 5.0AH	2 x 12 x 12V x 9.0 AH		
Recharge Time		3 hours to 90% capacity after full discharge	ge into 100% load		



EXTERNAL BATTERY CA		CYT/-1//VPATT		OVT/ O	OVPATT		CVT	200\/DATT	
Model Number Used w/UPS Model		GXT4-144VBATT	2000DT200		40VBATT			-288VBATT	
Used W/UPS Model		GXT4-5000 & GXT4-6	6000R1208	GX 14-60	000RTL630			-8000 & -10000RT208	3
Dimensions, W x D x H, Unit (with bezel) in. (mm)		16.9 x 26.1 x 3.3 (430 x 662 x 85)		16.9 x 22 (430 x 5				26.5 x 6.8 672 x 173)	
Weight, Unit lb (kg)		99.9 (45.3)		143.3 (65	5)		167.6 (	76.2)	
Battery Parameters									
Туре				Valve-r	egulated, non-	spillable, lead a	cid		
Kit Quantity x Battery Qua	antity x Rating	2 x 6 x 12V x 9.0 AH		2 x 10 x 1	12V x 9.0 AH		2 x 12 :	x 12V x 9.0 AH	1
Environmental		Operating Temp, Storage Temp, Operating Elevation, and Relative Humidity: Same as UPS							
POWER DISTRIBUTION E	BOX SPECIFICATION	NS: GXT4-5000RT208	, GXT4-6000R	T208 AND GXT	4-6000RTL63	30*			
Power Distribution Box Model Number	PD2-HDWR -MBS	PD2-001	PD2-002	PD2-003	PD2-004	PD2-005	PD2-006	PD2-007	PD2-L630*
Dimensions, W x D x H, Unit in (mm)			5.23	<15.5x3.5 (132x39	3x88)				4.7x13.2x4.1 (119x335x105
Weight, lb (kg)	8.2 (3.7)	11 (5)	10.8 (4.9)	10.8 (4.9)	12.1 (5.5)	12.8 (5.8)	11.7 (5.3)	11.7 (5.3)	8.8 (4)
Electrical Specifications									
Amp Rating			30,	A 2-pole input br	eaker for UPS	input power			
Input Power Connections	Hardwired				L14-30P				(1) L6-30P or a 10.5 foot (3.2m) cord
Output Power Connection	Hardwired	(1)L6-30R, (1)L14-30R, (4) 5-15/20R	(2)L6-20R (2)5-15/20R T-slot	(2)L6-30R (4)5-15/20R T-slot	(4) L5-20R (2) L5-30R	(4) L5-20R (2) L6-30R	(4) L6-20R	(2) L6-20R (2) L5-20R	(2) L6-20R (2) L6-30R
PD2-L630 is only compatible with	the GXT4-6000RTL630 UF	T-slot PS model							
POWER DISTRIBUTION E	BOX SPECIFICATION		208 AND GXT	4-10000RT208	-	-	-	-	-
Power Distribution Box	BOX SPECIFICATION PD2-101			4-10000RT208 PD2-103	PD2-10	04	PD2-105		PD2-106
Power Distribution Box Model Number Dimensions, W x H,		NS FOR GXT4-8000RT		PD2-103			PD2-105		PD2-106
Power Distribution Box Model Number Dimensions, W x H, Unit in. (mm)		NS FOR GXT4-8000RT	F	PD2-103	PD2-10		PD2-105		<b>PD2-106</b> 6.6 (3)
Power Distribution Box Model Number Dimensions, W x H, Unit in. (mm) Weight, Unit lb (kg)	PD2-101	NS FOR GXT4-8000RT PD2-102	F	<b>PD2-103</b> 7.4	<b>PD2-10</b> × 5.7 (188 × 145				
Power Distribution Box Model Number Dimensions, W x H, Unit in. (mm) Weight, Unit lb (kg)	PD2-101	NS FOR GXT4-8000RT PD2-102	F	<b>PD2-103</b> 7.4	<b>PD2-10</b> × 5.7 (188 × 145				
Power Distribution Box Model Number Dimensions, W x H, Unit in. (mm) Weight, Unit lb (kg) Electrical Specifications Amp Rating	PD2-101	NS FOR GXT4-8000RT PD2-102	F	<b>PD2-103</b> 7.4	PD2-10 x 5.7 (188 x 145 6.6 (3) 63 Amps	5)			
POWER DISTRIBUTION E Power Distribution Box Model Number Dimensions, W x H, Unit in. (mm) Weight, Unit lb (kg)  Electrical Specifications Amp Rating Input Power Connections Output Power Connection	PD2-101	NS FOR GXT4-8000RT PD2-102 6.6 (3) (4) L6-20R	6	7.4 7.6 (3)	PD2-10 x 5.7 (188 x 145 6.6 (3) 63 Amps ttor 3W + G(L-I	5) N-G) to UPS 5/20R T-slot 30R	4.4 (2)	R T-slot (2)	
Power Distribution Box Model Number Dimensions, W x H, Unit in. (mm) Weight, Unit lb (kg)  Electrical Specifications Amp Rating Input Power Connections Output Power Connection	PD2-101  4.4 (2)  (2) L6-30R (8) 5-15/20R	PD2-102  6.6 (3)  (4) L6-20R T-slot (4) 5-15/20	F 6 R T-slot (	7.4 5.6 (3) Custom Connec 4) 5-15/20R T-slo 4) L6-30R	PD2-10 x 5.7 (188 x 148 6.6 (3) 63 Amps stor 3W + G(L-l ot (4) 5-18 (2) L6- (2) L6-	5) N-G) to UPS 5/20R T-slot 30R	4.4 (2) (4) 5-15/20 L5-30R		6.6 (3) (4) L6-20R
Power Distribution Box Model Number  Dimensions, W x H, Unit in. (mm)  Weight, Unit lb (kg)  Electrical Specifications  Amp Rating  Input Power  Connections  Output Power  Connection  POWER DISTRIBUTION E	PD2-101  4.4 (2)  (2) L6-30R (8) 5-15/20R	PD2-102  6.6 (3)  (4) L6-20R T-slot (4) 5-15/20	F 6 R T-slot (	7.4 5.6 (3) Custom Connec 4) 5-15/20R T-slo 4) L6-30R	PD2-16 x 5.7 (188 x 145 6.6 (3) 63 Amps stor 3W + G(L-L t (4) 5-1 (2) L6- (2) L6-	5) N-G) to UPS 5/20R T-slot 30R	4.4 (2) (4) 5-15/20 L5-30R		6.6 (3) (4) L6-20R
Power Distribution Box Model Number Dimensions, W x H, Unit in. (mm) Weight, Unit lb (kg)  Electrical Specifications Amp Rating Input Power Connections Output Power Connection  POWER DISTRIBUTION E Power Distribution Box Model Number Dimensions, W x H,	PD2-101  4.4 (2)  (2) L6-30R (8) 5-15/20R	NS FOR GXT4-8000RT PD2-102 6.6 (3) (4) L6-20R T-slot (4) 5-15/20 NS FOR GXT4-8000RT	R T-slot ( 208 AND GXT	7.4 7.6 (3)  Custom Connect 4) 5-15/20R T-slc 4) L6-30R  4-10000RT208	PD2-16 x 5.7 (188 x 145 6.6 (3) 63 Amps etter 3W + G(L-1 20 L6-(2) L6-	5) -N-G) to UPS 5/20R T-slot 30R 20R	4.4 (2) (4) 5-15/20 L5-30R (2) L5-20R		6.6 (3) (4) L6-20R (4) L5-20R
Power Distribution Box Model Number Dimensions, W x H, Unit in. (mm) Weight, Unit lb (kg) Electrical Specifications Amp Rating Input Power Connections Output Power Connection  POWER DISTRIBUTION E Power Distribution Box Model Number Dimensions, W x H, Unit in. (mm)	PD2-101  4.4 (2)  (2) L6-30R (8) 5-15/20R	NS FOR GXT4-8000RT PD2-102 6.6 (3) (4) L6-20R T-slot (4) 5-15/20 NS FOR GXT4-8000RT	R T-slot ( 208 AND GXT	7.4 6.6 (3)  Custom Connect 4) 5-15/20R T-slc 4) L6-30R  4-10000RT208	PD2-16 x 5.7 (188 x 145 6.6 (3) 63 Amps etter 3W + G(L-1 20 L6-(2) L6-	5) -N-G) to UPS 5/20R T-slot 30R 20R	4.4 (2) (4) 5-15/20 L5-30R (2) L5-20R		6.6 (3) (4) L6-20R (4) L5-20R
Power Distribution Box Model Number Dimensions, W x H, Unit in. (mm) Weight, Unit lb (kg) Electrical Specifications Amp Rating Input Power Connections Dutput Power Connection POWER DISTRIBUTION E Power Distribution Box Model Number Dimensions, W x H, Unit in. (mm) Weight, Unit lb (kg)	PD2-101  4.4 (2)  (2) L6-30R (8) 5-15/20R	PD2-102  6.6 (3)  (4) L6-20R T-slot (4) 5-15/20  NS FOR GXT4-8000RT PD2-108	R T-slot ( 208 AND GXT	7.4 6.6 (3)  Custom Connect 4) 5-15/20R T-slc 4) L6-30R  4-10000RT208	PD2-16 x 5.7 (188 x 145 6.6 (3) 63 Amps etter 3W + G(L-1 20 L6-(2) L6-	5) -N-G) to UPS 5/20R T-slot 30R 20R PD2-201	4.4 (2) (4) 5-15/20 L5-30R (2) L5-20R		6.6 (3) (4) L6-20R (4) L5-20R
Power Distribution Box Model Number Dimensions, W x H, Unit in. (mm) Weight, Unit lb (kg)  Electrical Specifications Amp Rating Input Power Connections Output Power Connection  POWER DISTRIBUTION E Power Distribution Box Model Number Dimensions, W x H, Unit in. (mm) Weight, Unit lb (kg)  Electrical Specifications	PD2-101  4.4 (2)  (2) L6-30R (8) 5-15/20R	PD2-102  6.6 (3)  (4) L6-20R T-slot (4) 5-15/20  NS FOR GXT4-8000RT PD2-108	R T-slot ( 208 AND GXT	7.4 6.6 (3)  Custom Connect 4) 5-15/20R T-slc 4) L6-30R  4-10000RT208	PD2-16 x 5.7 (188 x 145 6.6 (3) 63 Amps etter 3W + G(L-1 20 L6-(2) L6-	5) -N-G) to UPS 5/20R T-slot 30R 20R PD2-201	4.4 (2) (4) 5-15/20 L5-30R (2) L5-20R		6.6 (3) (4) L6-20R (4) L5-20R
Power Distribution Box Model Number  Dimensions, W x H, Unit in. (mm)  Weight, Unit lb (kg)  Electrical Specifications  Amp Rating  Input Power  Connections  Output Power	PD2-101  4.4 (2)  (2) L6-30R (8) 5-15/20R	PD2-102  6.6 (3)  (4) L6-20R T-slot (4) 5-15/20  NS FOR GXT4-8000RT PD2-108	R T-slot ( 208 AND GXT PD2-109	7.4  7.6 (3)  Custom Connect  4) 5-15/20R T-slc  4) 16-30R  4-10000RT208  PD2-2  7.4 x 5.7 (188 x 14	PD2-16 x 5.7 (188 x 145 6.6 (3) 63 Amps stor 3W + G(L-1 (2) L6-(2) L6- (20) L6-	5) -N-G) to UPS 5/20R T-slot 30R 20R  PD2-201	4.4 (2) (4) 5-15/20 L5-30R (2) L5-20R		6.6 (3) (4) L6-20R (4) L5-20R



VertivCo.com | Vertiv Headquarters, 1050 Dearborn Drive, Columbus, OH, 43085, USA

© 2016 Vertiv Co. All rights reserved. Vertiv and the Vertiv logo are trademarks or registered trademarks of Vertiv Co. All other names and logos referred to are trade names, trademarks or registered trademarks of their respective owners. While every precaution has been taken to ensure accuracy and completeness herein, Vertiv Co. assumes no responsibility, and disclaims all liability, for damages resulting from use of this information or for any errors or omissions. Specifications are subject to change without notice.