

Your Caravan Store with MORE !!

FIAMMA PRIVACY ROOMS



QUICK FIT BIKE RACKS



CONTENTS

AIR CONDITIONERS (Product Group - 100)	
Dometic Truma	004 - 005 005 - 006
Heating	007 - 008
PRIVACY ROOMS (Product Group - 150)	
Fiamma Coast Awaina Wall Kita	009 - 01
Coast Awning Wall Kits Orbit Annexes	012 - 01: 014 - 01
AWNINGS & ACCESSORIES (Product Group - 200	
Fiamma Awnings	017 - 02
Fiamma Adapter Brackets	021-02
Awning Accessories Floor Matting	021 - 02 029 - 03
Sunscreens	032 - 03
Carefree Awnings and Accessories	037 - 04
BUILDING MATERIALS (Product Group - 250) Stabilus Gas Struts	04
Caravan Bed Frames	04
Canopy Lift Mechanisms	05
Pop Top & Camper Parts Aluminium Extrusion & Mould Infills	051 - 05 052 - 05
Aluminium Cladding	052 05
Tape Foam	05
Lippert Slide Out Rooms	055 - 05
CAMPING EQUIPMENT (Product Group - 300)	
Camping Accessories Coast Fire Pits	060 - 06 06
Collapsible Homeware	06
Palm Drinkware and Kitchen Accessories	066 - 07
CAR ACCESSORIES (Product Group - 350)	
Towing Accessories	070 - 07
Towing Mirrors Brake Controllers	074 - 07 077 - 07
CURT Towing Accessories	079 - 08
Tyre Pressure Monitoring	083 - 08
Lippert Swap Command Kit Quick Fit Bike Racks	08 086 - 080
Carry Bikes and Accessories	088 - 09
Hayman Reese Hitches	092 - 09
Eaz Lift WDH and Accessories Tips For Safer Towing	094 - 09 098 - 09
Throttle Controllers	10
CARAVAN ACCESSORIES (Product Group - 400)	
Dinnerware	104 - 10
Caravan Accessories	106 - 11
First Aid Table Legs and Components	11 111 - 11
Picnic Tables	114 - 11
Roof Racks and Accessories Security Handles	117 - 11 118 - 11
Bed Ends and Storage Pockets	119 - 12
ADCO RV Covers and Tyre Guards	121 - 12
Cleaning Products	123 - 12
CHASSIS EQUIPMENT (Product Group - 450) Trail-A-Mate	124 - 12
Jacks and Levels	124 12
Jockey Wheels and Accessories	129 - 13
Trailer Locks Steps	132 - 13 133 - 13
Wheel Spats	135 13
Hub Kits and Accessories	137 - 13
Bearings and Seals Level Indicators	138 - 14 14
Heavy Duty Couplings	14
Shackles and Couplings	143 - 14
Corner Steadies Shackle Pins and Nuts	144 - 14 145 - 14
Tow Ball Scales and Weight Controls	14
Purpleline Levellers and Security	147 - 14
Milenco Levellers Stone Shields	15 151 - 15
ELECTRICAL EQUIPMENT (Product Group - 500) Fans and Smoke Alarms	15
Battery & Accessories	157 - 15
Narva Electrical Fittings	171 - 17
Power Inlets and Outlets Power Points & Switches	175 - 177, 181 - 18 176 - 18
Electrical Leads	179 - 18
CMS Equipment	180 - 18
15amp-10amp Adaptors NARVA Accessory Sockets	182 - 18 183 - 18
Solar Panels	185 - 18
Tyre Inflators (Air Compressors)	186 - 18
Trailer Plugs and Sockets Cable Ties	187 - 18 18
Caframo Fans	190 - 1
Briggs and Stratton Generators	19

LIGHTING FOURPMENT (Broduct Crown - 500)	
LIGHTING EQUIPMENT (Product Group - 500) Lights and Lenses	160 - 162
Truck and Trailer Lighting	163 - 165
Led Bulbs Reflectors	166 - 167 168
Sphere™ Wireless Lighting	169 - 170
GAS EQUIPMENT (Product Group - 550) Gas Regulators and Hoses	193 - 196
Gas Unions, Nuts and Valves	195 - 198
Gas Cylinders and Cradles Gas Detector	198 198
	170
CARAVAN HARDWARE (Product Group - 600) Coast Access Doors	202 - 204
Grab Handles and Cabin Hooks	205 - 206
Thetford Service Doors Rosettes. Nickels and Door Locks	206 - 207 207 - 209
Valterra Access Hatches	209
Window Parts DGN Hinges	209 - 210 210
Caravan Cleaners, Touch Up Paint and Sealers	211 - 215
HATCHES & VENTS (Product Group - 650)	
Elixir Mini Vent Ventline Vents and Spares	216 216 - 217
Unimaxx Replacement Vent Lids	210 217 216
Four Seasons Hatch and Spares	217 - 218 218
Fantastic Vents and Spares Dust Reduction System	218
Fiamma Hatches, Vents and Hatch Spares MaxxAir Ventilation	219 - 220
Skymaxx Ventilation	221 222 - 223
Exterior, Rotary and Scupper Vents	223 - 224
MAJOR APPLIANCES (Product Group - 700)	
Rangehoods Washing Machines and Spare Parts	228 229 - 231
Fridge Fans	232
Waeco Refrigeration Dometic Refrigeration and Accessories	233 - 234 234 - 236
Thetford Refrigeration	237 - 240
Thetford Cooking Appliances Dometic Cooking Appliances	240 - 245 246
Lido Stoves	246
Barbeques Sphere Microwave	247 - 248 248
My Coolman Fridges	249 - 250
Sphere RVX Fridge Freezers	251 - 252
PLUMBING (Product Group - 800)	255 240
Shurflo Pumps and Parts Lockable Water Fillers	255 - 260 261 - 262
Waste Hose and Drinking Hose	263 - 264
Water Tanks JG Plumbing Fittings	265 - 267 267 - 272
Plastic Plumbing Fittings	272 - 275
Fuel Safe Cans Accumulator Tanks	276 276
Tank Monitors and Cleaners	276 - 277
Thetford Sinks, Smev Sinks and Ceramic Sinks Shower Hoses, Mixers and Hand Pumps	277 - 280 280 - 281
Faucets	282 - 283
Coast Bathroom Accessories	284
TOILETS (Product Group - 850) Fiamma Bipots and Thetford Porta Pottis	285 - 286
Thetford Additives Cleaners	287 - 290
Toilet Tissue Thetford Cassette Toilets	290 291 - 292
Thetford Toilet Accessories and Spares	293 - 294
Valterra Hoses, Valves and Fittings Camco Sewer Fittings and Hoses	294 - 295 296 - 297
Fiamma Tanks	290 297
Caravan Loo Treatment Toilet Deodorisers	298 299 - 300
	277 300
TV EQUIPMENT (Product Group - 900)	204 207
Winegard Antenna and Spares Antennatek Spare Parts	304 - 307 308 - 309
Foldaway Antenna and Accessories	309
Happy Wanderer Antenna and Spares Signal Boosters	309 - 310 310
Furrion Visions	311
Reversing Cameras Sphere™ Entertainment	311 - 314 315 - 317
Sphere™ Cables and TV Fittings	318 - 319
Sphere™ Satellite Sphere Wifi Routers	321 - 322 323
Fusion Entertainment	324
Furrion Audio/Visual Entertainment	325 - 328
WATER HEATERS (Product Group - 950) Suburban HWS Range	329 - 332
HWS Maintenance Accessories	333 - 335
Suburban Nautilus HWS and Accessories	336 - 339



coastrv.com.au

LIPPERT BOTTLE CHECK

Easily check gas bottle levels using BottleCheck Bluetooth sensor and smartphone application. BottleCheck gives you peace of mind, measuring the LPG level and alerting you before you run out. BottleCheck can be used on tanks in RVs, caravans, heaters, BBQ grills.

Available in single or double sensor kits.



See More on Page 193

550-00020

COAST BLUE CAMPING FURNITURE

Coast's new range of camping furniture folds down to a compact size for easy storage and carrying. Featuring locking mechanisms for safety and stability, the range comes with high quality storage bags with carry handles and zips.



SPHERE HOT POT ELECTRIC BBQ

Enjoy delicious, impressive and healthy food with the two in 1 Sphere Hot Pot Electric BBQ.

Bring the best out of your ingredients with this truly versatile BBQ, it's great for meat, fish, vegetarian and vegan dishes.

The compact and sturdy design makes it a great choice to take caravanning and camping.



700-05950

section 1

AIR CONDITIONERS

Dometic	004 - 0
Truma	005 - 0
Heating	007 - 0

PRIVACY ROOMS

(Product Group - 150)

Fiamma	009 - 011
Coast Awning Wall Kits	012 - 013
Orbit Annexes	014 - 016

AWNINGS & ACCESSORIES

(Product Group - 200)

Fiamma Awnings	017 - 021
Fiamma Adapter Brackets	021 - 024
Awning Accessories	021 - 028
Floor Matting	029 - 031
Sunscreens	032 - 036
Carefree Awnings and Accessories	037 - 047

BUILDING MATERIALS

(Product Group - 250)

Stabilus Gas Struts	048
Caravan Bed Frames	049
Canopy Lift Mechanisms	050
Pop Top & Camper Parts	051 - 052
Aluminium Extrusion & Mould Infills	052 - 053
Aluminium Cladding	054
Tape Foam	054
Lippert Slide Out Rooms	055 - 056





100-00007 COAST H40 -AIRCONDITIONER ALUMINIUM ROOF MOUNT H FRAME



Specifications 400 x 405mm Fit

100-00008 COAST H36 -AIRCONDITIONER ALUMINIUM ROOF MOUNT H FRAME - 361 X 365MM FITD



Specifications 361 x 365mm Fit

100-00082 UNIVERSAL AIR CONDITIONER GASKET KIT

Acts as a seal between your air conditioner and your roof to limit rain from entering where the air conditioner has been installed. The kit includes a self adhesive square gasket [356L x 356W (mm)] and x2 self adhesive levelling pads.



100-00400

DOMETIC IBIS 4 LOW PROFILE ROOF TOP AIR CONDITIONER (INC. PLENUM 2 PART PICK)

The Dometic IBIS 4 sets a new standard for air conditioning in the mobile living market thanks to

several refinements made from the acclaimed IBIS 3. The Dometic IBIS 4 features a powerful dual-cylinder horizontal compressor, a first for the RV industry, which creates a more balanced roof top unit and reduces the level of vibration.

- > Excellent cooling capacity of 2.6kW
- > Dimensions: 758 x 230 x 1112mm
- > Extremely quiet cooling, even at maximum speed
- > Adjustable vents for even air distribution
- > Lightweight rooftop unit at only 40kg
- > Four fan speeds, including a turbo speed
- > Suitable for both 400 x 400mm and 360 x 360mm roof openings

Specifications

Rooftop Dimensions (W x H x D): 758 x 230 x 1112mmADB Dimensions (W x H x D): 518 x 48 x 579mmInstalled Weight: 40kgCompressor Type: New Generation Variable SpeedCooling Capacity: 2625WCurrent Draw (Cooling): 6.9AStart-up Current: 7.5A MaximumMaximum Current Draw: 8A MaximumFan Speeds 4: (including Turbo speed)Roof Opening Fitment: 400 x 400mm or 360 x 360mm



100-00450 DOMETIC HARRIER LITE ROOF TOP AIR CONDITIONER (INCL PLENUM 2PART PICK)



The Dometic Harrier Lite is Dometic's latest innovation in air conditioning

and has been specially designed to fit small to medium-sized caravans, pop-tops, and campers. Dometic has struck a balance between utilising a lightweight, compact design, and an impressive heating and cooling performance. It comes featured with cool, white LED lights, and the dualcylinder inverter compressor that the market has come to know through the highly sought-after IBIS 4.

Duel-Cylinder Inverter Compressor

The Dometic Harrier Lite features an innovative dual-cylinder inverter compressor and its patented design minimises vibration and provides improved performance over conventional compressors. It's this kind of smart design that puts the Harrier Lite in a league of its own and allows RV goers to enjoy cool and fresh air at the touch of a button.

Features

- > Easy Control
- > LED Lights
- > Lightweight
- > Dual-cylinder inverter compressor reduces vibration and is highly efficient
- > Low fan noise with three standard speeds
- > Cool white LED lights in the ADB which can be activated via the remote control
- > Adjustable outlet vents with individual vertically adjustable airflow
- > Connectivity with CI-BUS compatible control panels
- > Lightweight for a low centre of gravity
- > Low profile rooftop unit

Specifications

Dimensions Product Depth: 997mm Dimensions Product Height: 240mm Dimensions Product Width: 665mm Net Weight: 37kg Input Voltage (AC): 220-240V Cooling Capacity (ISO 5151): 2413W Heating Capacity (ISO 5151): 2421W

100-02090

TRUMA SAPHIR REVERSE CYCLE AIR CON. SAPHIR R/C-KIT

Had enough of balmy days and chilly nights camping out in the van, well it might be the right time to get reverse



SECTION

cycle air-conditioner to make your stay comfortable no matter where or when you camp in this great country and if you don't want any more weight or height on your roof but still want the powerful cooling or the cosy ambient warmth that a roof top A/C offers then the Truma Saphir may be your best friend with a big 2400 watts of cool air & toasty 1700 watts of warmth all effortlessly supplied from a self-contained unit that is even small enough to fit under your bed or the cupboard, all you'll need to do is connect up some ducting to any of the three included outlets and you'll be able to send enough air anywhere you want it in your van for maximum coverage and comfort.

Being a small unit the Saphir air-conditioner it isn't exactly small on features thou as Truma have packed it with everything you need and nothing you don't such as

Features

- > Remote Controlled Operation
- > Automatic Heating & Cooling Function
- > 3 Speed Blower with Sleep Mode
- > 3 Outlets Included for Maximum Coverage
- > Will Run off a 2 kVA Generator*
- > Handles Vans up to 6.5m
- > Ultra-Light Weight at 23.5 Kg & Smallest Sized in its Class
- > Low Mount Installation Provides Lower Centre of Gravity for Your Van Aiding Stability
- > Smart Timer Function Will Allow a Generous Cooling Time of Up to 15 Hours That Can be Programmed in Advance
- > Pollen Filter to Provide Relief for Allergy Sufferers
- > Closed Refrigeration Circuit Design Provide Maintenance-Free Operation
- * Premium brand generators use only that have genuine 2Kva & above specifications.

Specifications

Cooling Capacity: 2.4 kW Heating Capacity: 1.7 kW Power: 240V Max Airflow: 380 m³/h or 105 L/s Dimensions: 628 mm x 400 mm 290 mm Weight: 23.5kg Ducting Required: 60mm ID Operating Temperature Range: 4°C to 43°C Warranty: 12 Months





100-02100

TRUMA AVENTA COMFORT REVERSE CYCLE AIR CONDITIONER

The new Truma Aventa is quite powerful with a surprisingly slim and attractive plenum. It offers 1700W of heating power and a powerful 2400W of cooling capability. Its energy saving heat pump ensures a comfortable temperature inside your RV (provided the outside



temperature is greater than 40°C), and it provides dehumidified, cleaned air thanks to its air filter system.

The Truma Aventa cools the inside of your RV quickly and quietly. Its flexible air distribution system allows you to direct the air where it is mostly needed, thus cooling efficiently. It even has a sleep mode function; if this is selected, the evaporator and condenser fans will run

slower, resulting in even quieter operation for a restful sleep. The plenum has LED lighting which can be dimmed if ambience is required. It is suitable for RVs up to 7.5m in external length and comes with a remote control with a programmable timer function. Dometic offers a 2 year warranty on the Truma Aventa Comfort.

Specifications

Electrical Rating (single phase): 240V, 50Hz Nominal Cooling Capacity: 2.4kW Nominal Heating Capacity: 1.7kW Max Rated Current - Cooling: 4.2A Max Rated Current - Heating: 3.7A Max Air Delivery: 400m³/hour Installed Weight: 33kg Dimensions: 248H x 523W x 1008L (mm) Air Dimensions: 46H x 670W x 523L (mm) Operating Temperature Range: +4°C to +40°C

100-02170

TRUMA AVENTA COMPACT PLUS A/C. (INCL PLENUM 2 PART PICK). AVENTA COMPACT PLUS KIT

Compact, lightweight cooling power for van conversions to large motorhomes!

- > Fits even on roofs with little space
- > Extremely quiet operation
- > Very light roof-mounted air conditioning system
- > Control intuitively with the easy-to-use remote control

Truma's Aventa Compact Plus roof-mounted air conditioning system is built for maximum power in a minimum amount of space. Its housing unit is compact yet boasts 2,200 watts of cooling power - an upgrade of 500 watts of power compared to the original Aventa Compact.

The Aventa Compact Plus is as small as it is light, so it fits on almost any leisure vehicle roof. This applies even if the roof-mounted air conditioning system shares the space with a top-box, solar panel and satellite dish. With its considerable cooling capacity, it's not just ideal for smaller vans, but also for larger motorhomes if you want to powerfully cool several areas at once. It extracts moisture from the air at the same time as it cools, which contributes to a pleasant room climate. The compressor noise has been minimised, making the Aventa Compact Plus one of the quietest roof-mounted air conditioning systems on the market.

In addition, the Air Distributor Small's individual adjustment options ensure that the cool air is distributed exactly where you want it. All you need to do is adjust the air outlets according to your personal preferences. The Air Distributor Small is designed to be so flat that the passage height is barely affected.

Specifications

External Housing Dimensions (mm): 560 W x 265 H x 785 D Internal Distributor Dimensions (mm): 523 W x 46 H x 670 D Internal Distributor Small Dimensions (mm): 496 W x 46 H x 556 D Power Supply: 230V - 240 V~, 50Hz Power Consumption: Cooling 4.4A Starting Current: 28A (150ms) Cooling Power: 2.2kW Air Volume Flow: Max. 400m3/h Usage Limits: +16oC to 40oC Weight: 29.5kg (with installation materials)





100-00461 **DOMETIC HARRIER PLUS ROOF-TOP AIR CONDITIONER. (INCL PLENUM 2 PART PICK)**

The Dometic Harrier Plus is a rooftop RV air conditioner that is efficient, powerful and quiet. It uses the advanced technology of a dual-cylinder inverter compressor that is smoother and quieter when operating and has a powerful cooling capacity. Featuring a lightweight design and low profile, the Harrier Plus will impress with its functionality, output, cooling and heating.



The innovative dual-cylinder inverter compressor has a patented design that helps reduce vibration and provides improved performance over conventional compressors. It's the kind of smart design that puts Dometic air-conditioners in a league of their own and allows RV owners to enjoy cool and refreshing air at the touch of a button.

- > Cooling capacity of 3.0 kW
- > Dual cylinder inverter compressor means lower energy consumption, noise and vibration
- > 4-speed fan including Turbo mode for rapid cooling or heating
- > Low profile ADB with optimised airflow
- Lightweight at 44 kg
- Wide operating temperature range of 2°C to + 52°C
- > Fitment to both 360 and 400 mm roof opening sizes possible

Dimensions

Depth: 1070 mm Height: 280 mm Width: 750 mm Net weight 44 kg Electrical Input voltage (AC): 220-240 V Input frequency: 50 Hz Performance Cooling capacity (ISO 5151): 3028 W Heating capacity (ISO 5151): 3017 W Power consumption - Cooling mode (ISO 5151): 1587 W Power consumption - Heat pump (ISO 5151) - Display: 1357 W

TRUMA AIR HEATING SYSTEM

The new compact Truma heater for motorhomes, caravans and vans.

The Truma VarioHeat eco is an extremely compact and lightweight heater of the latest generation. It is very powerful and heats your vehicle to the required temperature very quickly. Thanks to the various functions, you can always set the heater to your precise requirements.

- > Powerful caravan heater with two outputs levels
- > Automatic regulation of the heating output depending on the set temperature
- > Lightweight, requires little space
- > Even heat distribution in the vehicle via air outlets
- > Exact setting of the requires room temperature
- > High air throughput for very guick heating

100-02130 **TRUMA VARIOHEAT GAS AIR HEATING SYSTEM**

- VARIOHEAT - KIT

Includes a basis air kit and is a complete single outlet unit. **Includes Black Cowl**



100-02140

TRUMA VARIOHEAT GAS AIR HEATING SYSTEM VARIOHEAT - KIT - BLK Includes Black Cowl



100-02136

TRUMA VARIOHEAT ADDITIONAL SET WARM AIR



If a second outlet is required an additional ducting set can purchased. A Truma VarioHeat with two outlets will consist of 100-02130 + 100-02136



100-02062

DOMETIC DUCTING T/S SAPHIR AND CLIMASTER - 15M

100-02063 **TRUMA DUCTING T/S SAPHIR & CLIMASTER 5M LENGTH**

100-02064 **DOMETIC DIESEL HEATER DUCTING 60MM** T/S D2 - HEATER SOLD PER METRE







HEATING

100-02400

DOMETIC DH AS2 D2L SINGLE OUTLET 12V D2 DIESEL HEATER

Offering automatic room temperature control, the energy efficient Airtronic Diesel Heaters allow you to set and forget. You simply need to program in a desired temperature and the heater will deliver hot blown air until the desired



temperature has been reached. Thanks to their low fuel consumption, they're a great option for those of us who need to run them for long periods of time. Available in both single and twin outlet models, they're a great companion for life on the road.

- > Fully electronic microprocessor control
- > Continuous monitoring
- > Power stage to cut heating times
- > Smooth automatic room temperature control with a temperature pre-set facility
- > Low fuel and power consumption, suitable for longer periods of operation
- > More comfort thanks to wide control range and quiet night-time operation
- > Diagnostic system

Dimensions

Depth: 310 mm Height: 122 mm Width: 115 mm Net weight 2.7 kg Electrical Input voltage (AC): 12 V Performance Fuel type: Diesel Fuel consumption peak: 0.28 l/h

100-02058 DOMETIC BLACK FUEL TANK FOR DIESEL HEATER

A slimline storage canister that holds up to 10L of diesel to run your Dometic heater. It has three bolting points to avoid spillage.



AUTOTERM AIR HEATERS

Autoterm air heaters are designed to provide warm air to living areas of vehicles and buses, as well as to cars, motorhomes, campers, in housing and cabins of yachts and ships in the cold seasons.

> Silent pump. The Autoterm manufactured fuel dosing pump



- reduces noise output by 95% perfect for the lightest sleepers.
- > Brushless fan motor. No one else is using this technology that provides much more torque and longer lifetime of the motor.
- > Stepless fan speed. All other heaters use fixed fans speed steps, but Autoterm computer algorithm can precisely choose the fan speed required to achieve the best heater temperature response, which maintains room temperature more accurately and allows more efficiency from the heater.
- Balanced fan. Each heater fan assembly is run on a balancing machine, the balancing prevents noise and vibration from the heater even at its max speed of 4500rpm. Prevents premature wear of the heater.
- > Air intake silencer included. This is a genuine silencer that helps make Autoterm heaters the guietest heaters in the market.
- > Operation at -40 degrees. These heaters are built not to fail. They are relied on all over the world to provide heat in extreme weather conditions.

100-02502 **AUTOTERM DIESEL AIR HEATER 12VOLT 2KW KIT WITH ROTARY** CONTROLLER



The PU-5 Rotary Controller is very easy to operate and install. Simply turn the heater on and adjust the fan speed/heat output with the rotary knob.

100-02504 AUTOTERM DIESEL AIR **HEATER 12VOLT 2KW KIT** WITH DIGITAL CONTROLLER

The PU-27 Digital Controller is the recommended controller for most people as once you have it set up, you



simply press one button and adjust the temperature up or down. It also has other functions the Rotary Controller does not such as multi day timers.

Specifications

Fuel: Diesel Fuel Consumption: 0.1-0.24 L/h Hot Air Flow: 34-75 m3/h Set Weight: 6.5kg Power Consumption: Min 10W to max 29W Stepless DC Induction Motor Made in Europe

100-02510 **DIESEL HEATER LOCKABLE FUEL TANK - BLACK - 10L** (390X390MM)

Your Caravan Store with MORE !!

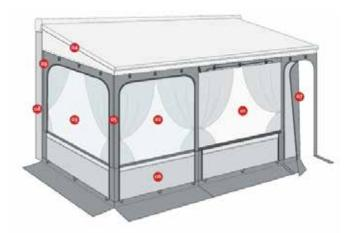
FIAMMA PRIVACY ROOMS



Classic enclosure suitable for all seasons, the best solution for medium and long term stays.

Benefits at a glance

- > Quick installation in 15 minutes with Fast Clip poles
- > Ideal for all seasons
- > Composed of one front panel and two side panels
- > All Crystal full light windows that can be rolled up, with
- > Mosquito net and curtains as standard
- > 3 heights are available: Van [S], Medium [M], Large [L]
- > Standard pegs for safe anchoring
- > Complete with Mega Bag to store Privacy Room and poles.



1. Panels With roll-up Crystal full light window, fitted with mosquito net and curtains as standard

2. Additional front panels With fixed Crystal full light window and curtains as standard equipment

3. Windows Equipped with a thick velcro strip for a safe closing of the window

4. Fast Clip For quick and safe hooking to the awning fabric with internal lever hooks

5. Zippers Join the front and side Panels

6. Fabric

Waterproof and UV resistant, rot-proof and washable vinyl

7. Door

It can be positioned on the left side of the front panel and easily moved to the right side of the same

8. Protective sponge

Positioned vertically at the rear of the side panels

9. Vertical Rafter

Telescopic aluminium as standard (2 pieces) to lock the protective sponge



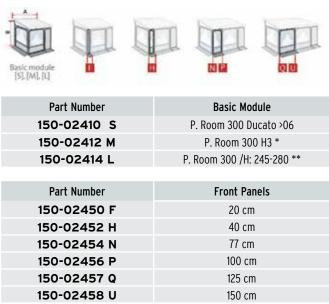
PRIVACY ROOM F45



Part Number	Basic Module	
150-02400 S	P. Room Van 260 Van	
150-02402 M	P. Room 300 - Medium	
150-02406 L	P. Room 300 - Large	
Part Number	Front Panels	
150-02451 G	Van 40 cm	
150-02453 I	50 cm	
150-02455 0	75 cm	
150-02456 P	100 cm	
150-02457 Q	125 cm	
150-02458 U	150 cm	
150-02459 W	200 cm	

Description	Awning length A	Basic module B	Composition	
Privacy Room Van 260	260 cm	Van [S]	[S]	
Privacy Room Van 300	300 cm	180-220 cm	[S] + G	
P. Room 300 Medium	300 cm		[M]	
P. Room 350 Medium	350 cm		[M] + I	
P. Room 375 Medium	375 cm	Medium [M]	[M] + 0	
P. Room 400 Medium	400 cm	225-250 cm	[M] + P	
P. Room 425 Medium	425 cm		[M] + Q	
P. Room 450 Medium	450 cm		[M] + U	
P. Room 300 Large	300 cm		[L]	
P. Room 350 Large	350 cm		[L] +	
P. Room 375 Large	375 cm		[L] + 0	
P. Room 400 Large	400 cm	Large [L]	[L] + P	
P. Room 425 Large	425 cm 251-280 cm		[L] + Q	
P. Room 450 Large	450 cm		[L] + U	
P. Room 500 Large	500 cm		[L] + W	
P. Room 550 Large	550 cm		[L] + I + W	

PRIVACY ROOM F65 / F80



* Designed for Mercedes Sprinter, VW Crafter, Fiat Ducato, Citroën Jumper and Peugeot Boxer - H3, Fast Clip Light aluminium poles delivered as standard.

** This model is suitable for vehicles with straight wall, height from ground 245-280cm.

Description	Awning length A	Basic module B	Composition
P. Room 300 Ducato >06/06	300 cm		[\$]
P. Room 320 Ducato >06/06	330 cm		[S] + F
P. Room 340 Ducato >06/06	340 cm	Mar [0]	[S] + H
P. Room 370 Ducato >06/06	370 cm	Van [S] 245 cm	[S] + N
P. Room 400 Ducato >06/06	400 cm	245 CIII	[S] + P
P. Room 425 Ducato >06/06	425 cm		[S] + Q
P. Room 450 Ducato >06/06	450 cm		[S] + U
P. Room 300 H3	300 cm		[M]
P. Room 320 H3	330 cm		[M] + F
P. Room 340 H3	340 cm	Medium [M] 245-280 cm	[M] + H
P. Room 370 H3	370 cm		[M] + N
P. Room 400 H3	400 cm	245 200 CIII	[M] + P
P. Room 425 H3	425 cm		[M] + Q
P. Room 450 H3	450 cm		[M] + U
P. Room 300 / H: 245-280	300 cm		[L]
P. Room 320 / H: 245-280	330 cm		[L] + F
P. Room 340 / H: 245-280	340 cm		[L] + H
P. Room 370 / H: 245-280	370 cm	Large [L] 280 cm	[L] + N
P. Room 400 / H: 245-280	400 cm	200 011	[L] + P
P. Room 425 / H: 245-280	425 cm		[L] + Q
P. Room 450 / H: 245-280	450 cm		[L] + U

150-01200 FIAMMA VEHICLE DRAUGHT SKIRT

Great for protection against wind or rain. The Draught Skirt comes with an installation kit which includes snap fasteners and even has skirting protection for your wheels. It can be shortened if required.

Specifications

Dimensions: 550L x 60H cm

150-02200N

FIAMMA SIDE W PRO Fiamma's side panels can be installed on either side of a Fiamma awning. Suitable for use on F45 awnings from 3m long with 2.5m extension.





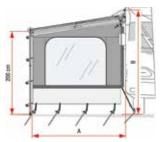
200-08096 FIAMMA SIDE W PRO CARAVAN STORE

Side panel with a large full light Crystal window and vinyl extension to the floor. Made of rot-proof vinyl, washable fabric with UV protection. Simple to install. Delivered as standard with telescopic tension rafter and elastic hooks and pegs. Suits 2.25m and 2.55m awnings.



200-08099 FIAMMA SIDE W PRO CARAVAN STORE XL

Suits 2.8m, 3.1m and 3.6m awnings





SECTION



COAST AWNING WALL KITS



An inexpensive alternative for Pop Top and Caravan owners to extend your living space whilst on holiday. Innovative design has ensured that each Coast Awning Wall Kit is supplied with three doors (one on each wall),giving you flexibility on which side to open up for access. Suitable for rollout awnings (from 11ft - 18ft) these Awning Wall Kits are made from polyester; not only is polyester easy to wash and dry but it is known for its strength and durability.

Benefits at a glance

- > Each window comprises three components: an outer polyester flap, Clear PVC and a flyscreen allowing for permanent airflow minus the insects!
- Installation is flexible (i.e. it can be fitted using telescopic poles or sail track)
- > A draught skirt and wheel kit is provided with each kit, these are made from a light weight grey PVC
- > Adaptable to suit awnings with its guide track at up to 9ft (2.7m) in height and projections of up to 8ft (2.4m)

Specifications

The walls are constructed of weaved Polyester yarns (0.46mm thick).

The windows are made from clear PVC with a 0.27mm thickness.

The side wall and front wall mudflaps are manufactured from a non-fraying, grey PVC with webbing.

The draft and wheel covers are made from a light weight grey PVC with webbing.

Part Number Description 150-03070 To Suit 11' Rollout Awning 150-03000 To Suit 12' Rollout Awning 150-03010 To Suit 12' Rollout Awning 150-03020 To Suit 13' Rollout Awning 150-03030 To Suit 14' Rollout Awning 150-03040 To Suit 15' Rollout Awning 150-03050 To Suit 17' Rollout Awning 150-03060 To Suit 18' Rollout Awning		
150-03000 To Suit 12' Rollout Awning 150-03010 To Suit 13' Rollout Awning 150-03020 To Suit 14' Rollout Awning 150-03030 To Suit 15' Rollout Awning 150-03040 To Suit 16' Rollout Awning 150-03050 To Suit 17' Rollout Awning	Part Number	Description
150-03010 To Suit 13' Rollout Awning 150-03020 To Suit 14' Rollout Awning 150-03030 To Suit 15' Rollout Awning 150-03040 To Suit 16' Rollout Awning 150-03050 To Suit 17' Rollout Awning	150-03070	To Suit 11' Rollout Awning
150-03020 To Suit 14' Rollout Awning 150-03030 To Suit 15' Rollout Awning 150-03040 To Suit 16' Rollout Awning 150-03050 To Suit 17' Rollout Awning	150-03000	To Suit 12' Rollout Awning
150-03030 To Suit 15' Rollout Awning 150-03040 To Suit 16' Rollout Awning 150-03050 To Suit 17' Rollout Awning	150-03010	To Suit 13' Rollout Awning
150-03040 To Suit 16' Rollout Awning 150-03050 To Suit 17' Rollout Awning	150-03020	To Suit 14' Rollout Awning
150-03050To Suit 17' Rollout Awning	150-03030	To Suit 15' Rollout Awning
	150-03040	To Suit 16' Rollout Awning
150-03060To Suit 18' Rollout Awning	150-03050	To Suit 17' Rollout Awning
	150-03060	To Suit 18' Rollout Awning



Awning Wall Kit shown has been installed on a Caravan

Your Caravan Store with MORE !!

KIRRA ANNEX AWNING

COAST KIRRA ANNEX AWNING AND INNER TENT KIT SET



The Coast Kirra Annex is a must for all motorhomes, vans and caravans that want the convenience of an additional living area but still have the use of the vehicle while camping. This unique drive-away annex can be pitched and left free standing and is easily attached to most vehicles. This has been designed with Australia in mind and comes with a list of true features which will make any camper smile.

150-05014 COAST KIRRA ANNEX AWNING AND INNER TENT KIT SET

- > Ideal for VW Kombis, Fiat Ducato, Ford Transit vans, Hi-ace, VW transporter range etc.
- Removable Velcro spline which makes separating the vehicle and tent easy when using rope track
- > Colour coded floor tabs make it quick and easy to attach the floor
- > Connects easily to vehicles when using rope track
- > Multi fit elastic side when attached to vehicle
- > Large Flyscreen Windows
- > Open Air-flow design
- > Awnings over access areas
- > Sealed Zip-In tubed flooring
- > 8ft (240cm) High Ceiling
- > Dual access on either side
- > Double sided front door
- > Two clear windows with roll up blinds
- > Hi-Vis guide ropes
 > Complete with inner tent creating two rooms
- Sleeps up to 4
- > Vehicle Height Attachment 180-225cm and 235-280cm

Specifications

External foot print: 240 x 340cm Inner foot print: 210 x 340cm Internal Height: 210cm Pack Size: 50cm x 80cm Weight: 25.9kg

150-05010 COAST KIRRA ANNEX AWNING ONLY





SECTION



ORBIT ASTRO ANNEXE

ORBIT ASTRO ANNEXE



The Orbit Air Astro Annexe is an inflatable annexe suitable for various caravans and camper trailers.

It is manufactured using high-strength waterproof 300D micro weave poly cotton canvas. Its lightweight structure and modern curved design make it very robust for optimal performance in high winds. The Orbit Air Astro Annexe provides an additional living or storing area while camping or caravanning.

It protects you, your family, your friends and your gear from weather, dirt and insects. It is spacious and filled with light, while offering superior UV protection. Setting-up the Orbit Air Astro Annexe is simple and easy for anyone! You won't believe how soon your annexe will be set up leaving you to kick back and enjoy your caravanning adventures.

The Orbit Air Astro Annexe comes in 2 different heights to suit a multitude of caravan or camper trailer sizes: there is a "low" version for touring caravans and campers, and a "high" version for off-road variants.

Features

- > Inflatable for easy set-up
- > Roof beam structure for simplistic rigidity
- > Waterproof 300D micro weave poly cotton canvas
- > Superior UV protection: UPF50+
- > Excellent ventilation
- > 3-layered window system (mesh, plastic & canvas)
- > Super quick to set up and take down
- > Wind skirt, ground sheet and dirt skirt included
- > Plastic LED sleeve for fitting an optional LED light strip
- > Pre-attached storm buckles and webbing straps
- Sail track included
- > Hand pump with pressure gauge included
- > Adjustable ladder bands and steel pegs included
- > All packed in a practical carry bag

150-06000 ORBIT AIR ASTRO ANNEXE 325 LOW

150-06002 ORBIT AIR ASTRO ANNEXE 325 HIGH



ORBIT AIR ANNEXE



The Orbit Air Comet Annexe is a perfect choice for any camper, who wants a robust annexe that provides extra space, style and convenience without having to pay high price or carry a lot of extra weight.

The Orbit Air Comet is a comprehensive, single-inflation point caravan annexe, manufactured using waterproof 300D micro weave poly cotton canvas.

It is lightweight with a modern curved design, which provides robustness for optimal performance in high winds. The Orbit Air Comet Annexe provides extra living space for family, friends or your gear and protection from weather, dirt and other social undesirables. It is spacious and light-filled, offers superior UV protection and is very simple to set up and take down, which makes it both convenient and also family-friendly. An optional detachable extension room is available for the Orbit Air Comet Annexe, to create even more useful living or storage space. The Orbit Air Comet Annexe comes in 2 different heights to better suit camper trailers: there is a "low" version for touring campers, and "high" version for off-road variants.

Features

- > Single inflation point for easy set-up
- > Roof air beam structure for simplistic rigidity
- > Waterproof 300D micro weave poly cotton canvas
- > Superior UV protection: UPF50+
- > Excellent ventilation
- > 3-layered window system (mesh, plastic & canvas)
- > Super quick to set up and take down
- > Wind skirt, ground sheet and dirt skirt for extra protection included
- > Plastic LED sleeve for fitting an optional LED light strip
- > Pre-attached storm buckles and webbing straps
- > Removable side door panels

- > Secondary canvas on side doors
- > Sail track included
- > Hand pump with pressure gauge included
- > Adjustable ladder bands and steel pegs included
- > All packed in a practical carry bag
- > Optional Orbit Air Capsule Extension Room available

150-06006 ORBIT AIR COMET ANNEXE 325 HIGH



SECTION



ORBIT AIR ANNEXE

150-06008

ORBIT COMET CAPSULE

The Orbit Air Capsule is an inflatable extension room for the Orbit Air Comet Annexe. Add even more living or storage space to your Orbit Air Comet Annexe. The Capsule can be fitted at either, or both ends. Use it as a bedroom or for extra storage!

Features

- > Single inflation point for easy set-up
- > Waterproof 300D Micro weave poly cotton canvas
- > Superior UV protection: UPF50+
- > Excellent ventilation
- > Super quick to set up and take down
- Inner tent included
- > Pre-attached storm buckles and webbing straps
- > Adjustable ladder bands and steel pegs included
- > All packed in a practical carry bag



FIAMMA CARAVANSTORE AWNINGS

A lightweight bag awning with a manual rollout operation. Specifically made for caravans and minivans, the Caravanstore Awning has an extra wide roller tube which can be rewound without the fabric wrinkling. It takes seconds to roll it out and since the legs are inside the roller tube, they too are quick and easy to position. The legs are hinged and telescopic so they can't fall out and get lost. The design of the Caravanstore Awning has been improved recently and it now comes with a Central Rafter fixing kit to ensure a centre rafter is installed safely (from Caravanstore 255). The lead bar now also features a second





track so that a sunscreen or LED lights can be utilised.

Easy Installation

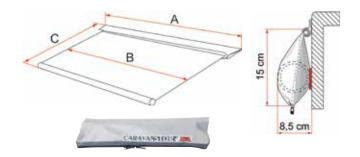
Slides easily into existing sail track. Once unrolled, simply pull out the legs and position accordingly. When it's time to pack up, the roller tube can be rolled up either way.

Colours and Materials

Housed in a soft bag with a self-lubricating zipper that won't get stuck. The canopy is available in Royal Grey and is waterproof, rot proof and UV resistant.

Use the table below to choose the right Caravanstore Awning for your RV.

Part Number	Description	Awning Length (A)	Canopy Length (B)	Extension (C)	Shade Surface	Weight
200-20000	Caravanstore 190	196cm	162cm	180cm	2.9m ²	6.1kg
200-20002	Caravanstore 225	236cm	202cm	225cm	4.5m ²	7.6kg
200-20004	Caravanstore 255	266cm	232cm	225cm	5.2m ²	8.4kg
200-20056	Caravanstore 280	288cm	254cm	225cm	5.7m ²	9.0kg
200-20058	Caravanstore 310	318cm	284cm	225cm	6.4m ²	10.2kg
200-20060	Caravanstore 360	369cm	334cm	225cm	7.5m ²	11.3kg



Your Caravan Store with MORE !!

FIAMMA AWNINGS



FIAMMA F35 PRO AWNINGS

Perfect for your minivan, 4x4 or even a station wagon. Housed in a light anodized aluminium case, the Fiamma F35 Pro has a manual mechanism-press the red button on the side of the casing to open and then walk backwards while unrolling the awning. The drop down legs are housed inside the roller tube.



Adapters are available to help with installation onto the roof racks of your vehicle. The fabric is printed on both sides on a UV-resistant and waterproof vinyl. The F35 Pro extends up to 225. Also comes with ropes and hooks for securing to the ground. Available in royal grey colour only.

200-20100 FIAMMA F35 PRO 180

Specifications Length: 180cm Extension: 180cm Weight: 6.0kg

200-20102 FIAMMA F35 PRO 220

Specifications

Length: 220cm Extension: 225cm Weight: 8.5kg

200-20104 FIAMMA F35 PR0 250

Specifications Length: 250cm Extension: 225cm Weight: 9.0kg

200-20108 FIAMMA F35 PRO 300

Specifications Length: 300cm Extension: 225cm Weight: 10.5kg

FIAMMA F45 S AWNINGS

Fiamma's best selling awning has had a few cosmetic changes, with the result being a more compact and functional box awning. The lead bar now has two tracks allowing for use of a sunscreen and/ or LED lights. The F45 S range of awnings are simple to use and easy to install on the wall of your RV or horse trailer. Whennot in use, the F45 S takes



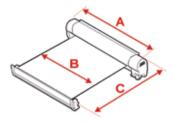
up little space while snugly enclosed in its polar white aluminium case. It is sturdy and safe to operate, with an easy-to-hook winch loop. The canopy is available in five colours and is UV resistant, waterproof and washable. The colour is printed on both sides of the canopy.

Use the table below to help decide which F45 S awning is right for you.

Description	Awning Length (A)	Width (B)	Extension (C)	Shade Surface	Weight
F45 S 190*	185cm	169cm	100cm	1.7m ²	11.5kg
F45 S 260	263cm	247cm	200cm	4.9m ²	19.5kg
F45 S 300	308cm	292cm	250cm	7.3m ²	23kg
F45 S 350	348cm	331cm	250cm	8.3m ²	24kg
F45 S 400	398cm	381cm	250cm	9.5m ²	27kg

* Awning comes without vertical support legs

Aluminium Case Dimension:



200-20200 FIAMMA F45 S 190 Royal Grey Awning

200-20220 FIAMMA F45 S 230 Royal Grey Awning

200-20240 FIAMMA F45 S 260 Royal Grey Awning

200-20260 FIAMMA F45 S 300 Royal Grey Awning

200-20280 FIAMMA F45 S 350 Royal Grey Awning

200-20300 FIAMMA F45 S 400 Royal Grey Awning







coastrv.com.au



FIAMMA AWNINGS

200-20246

FIAMMA F45 S 260 Deep Black Royal Grey Awning

200-20264 FIAMMA F45 S 300 Deep Black Royal Grey Awning

200-20284 FIAMMA F45 S 350 Deep Black Royal Grey Awning

200-20202

FIAMMA F45 S 190 Royal Blue Awning

200-20222 FIAMMA F45 S 230 Royal Blue Awning

200-20242 FIAMMA F45 S 260 Royal Blue Awning

200-20262 FIAMMA F45 S 300 Royal Blue Awning

200-20282 FIAMMA F45 S 350 Royal Blue Awning

200-20302 FIAMMA F45 S 400 Royal Blue Awning



FIAMMA F45 AWNINGS

Perfect for larger RVs the popular F45 TiL has been improved to create the F45 L awnings, featuring an increased box size and extra large roller tube. The F45L awning provides a large shaded area for your family to enjoy on your next holiday. Suitable for mounting onto the wall of your RV, F45 L awnings

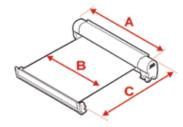


open and close by means of a crank handle and have a beautiful polar white aluminium case to compliment any RVs exterior. Silent when opening, closing and even during travel, the F45 L range is sturdy and easy to operate. Best of all, the F45 L case features two guide tracks enabling you to have a sunscreen and a front wall installed at the same time if you so choose!

Available in two colours, the vinyls are printed on both sides and are UV-resistant, waterproof and washable to ensure you get quality for your money. Supplied with one Straight Centre Rafter as standard (200-04602).

Description	Awning Length (A)	Width (B)	Extension (C)	Shade Surface	Weight
F45 L 450	452cm	435cm	250cm	10.9m ²	35kg
F45 L 500	502cm	485cm	250cm	12.0m ²	39kg

Aluminium Case Dimension:



200-20307 FIAMMA F45 S 450 Royal Grey Awning 200-20420

FIAMMA F45 L 500 Royal Grey Awning

200-20308 FIAMMA F45 S 450 Royal Blue Awning

200-20422 FIAMMA F45 L 500 Royal Blue Awning







Your Caravan Store with MORE !!

FIAMMA F80 AWNINGS



The new Fiamma F80s Awning range is the new, modern, and compact awning for roof installation. These awnings have an extremely small cross-section that allows it to integrate better with your vehicle's roof line curvature, and feature a number of improvements on its predecessor, the F65s.

NEW Triple Guide Feature

Three guides on the lead bar for fitting two front panels, awning shades or walls, and other accessories.

NEW LED Predefined Position in Lead Bar + Case

Housing for optional LED strips are built inside the case as well as the lead bar.

Features

- > Aluminum End Caps: Newly designed aluminum end caps for maximum strength.
- Extra-Strong Arms: Wider, reinforced and articulated arms with double steel cables for optimal canopy tension.

Canopy Finish Available in two colours









> Royal Grey

> Royal Blue

Three Case Colour options available





PANNA (CIOS

SECTION

Description	Awning Length (A)	Canopy Length (B)	Extension Length (C)
Fiamma F80s 290	290cm	278cm	20 0cm
Fiamma F80s 320	320cm	308cm	250cm
Fiamma F80s 340	340cm	328cm	250cm
Fiamma F80s 370	370cm	358cm	250cm
Fiamma F80s 400	400cm	388cm	250cm
Fiamma F80s 425	425cm	412cm	250cm
Fiamma F80s 450	450cm	431cm	250cm





FIAMMA F80 AWNINGS

F80 POLAR WHITE CASE - ROYAL GREY CANOPY FINISH

F80 POLAR DEEP BLACK CASE - ROYAL GREY CANOPY FINISH



200-20700 FIAMMA F80S 290 POLAR WHITE AWNING 200-20704 FIAMMA F80S 320 POLAR WHITE AWNING 200-20708 FIAMMA F80S 340 POLAR WHITE AWNING 200-20712 FIAMMA F80S 370 POLAR WHITE AWNING 200-20716 FIAMMA F80S 400 POLAR WHITE AWNING 200-20720 FIAMMA F80S 425 POLAR WHITE AWNING 200-20724

FIAMMA F80S 450 POLAR WHITE AWNING

FIAMMA F80S 290 TITANIUM AWNING

FIAMMA F80S 320 TITANIUM AWNING

FIAMMA F80S 340 TITANIUM AWNING

FIAMMA F80S 370 TITANIUM AWNING

FIAMMA F80S 400 TITANIUM AWNING

FIAMMA F80S 425 TITANIUM AWNING

FIAMMA F80S 450 TITANIUM AWNING

80 POLAR TITANIUM CASE - ROYAL GREY CANOPY FINISH





200-20756 FIAMMA F80S 290 DEEP BLACK AWNING 200-20760 FIAMMA F80S 320 DEEP BLACK AWNING 200-20764 FIAMMA F80S 340 DEEP BLACK AWNING 200-20768 FIAMMA F80S 370 DEEP BLACK AWNING 200-20772 FIAMMA F80S 400 DEEP BLACK AWNING 200-20776 FIAMMA F80S 425 DEEP BLACK AWNING 200-20780 FIAMMA F80S 450 DEEP BLACK AWNING

F80 POLAR WHITE CASE - ROYAL BLUE CANOPY FINISH





200-20702

FIAMMA F80S 290 POLAR WHITE AWNING 200-20706 FIAMMA F80S 320 POLAR WHITE AWNING 200-20710 FIAMMA F80S 340 POLAR WHITE AWNING 200-20714 FIAMMA F80S 370 POLAR WHITE AWNING 200-20718 FIAMMA F80S 400 POLAR WHITE AWNING 200-20722 FIAMMA F80S 425 POLAR WHITE AWNING 200-20726 FIAMMA F80S 450 POLAR WHITE AWNING



Your Caravan Store with MORE !!

200-20728

200-20732

200-20736

200-20740

200-20744

200-20748

200-20752

FIAMMA ADAPTOR BRACKETS

F80 POLAR TITANIUM CASE - ROYAL BLUE CANOPY FINISH

200-04612 FIAMMA CARAVANSTORE CENTRE RAFTER XL



SECTION

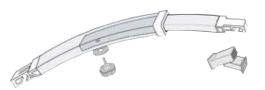


200-20730 FIAMMA F80S 290 TITANIUM AWNING 200-20734 FIAMMA F80S 320 TITANIUM AWNING 200-20738 FIAMMA F80S 340 TITANIUM AWNING 200-20742 FIAMMA F80S 370 TITANIUM AWNING 200-20746 FIAMMA F80S 400 TITANIUM AWNING 200-20750 FIAMMA F80S 425 TITANIUM AWNING 200-20754 FIAMMA F80S 450 TITANIUM AWNING



FIAMMA CURVED CENTRE RAFTER PRO

A curved rafter which helps to eliminate water pooling and the canopy from flapping in the wind. It is easy to install, keeps the fabric taut and also provides more under-canopy clearance. Made from two anodized aluminium telescopic bars, the Rafter Pro is best suited to awnings that have an extension of up to 250cm. Its minimum length is 144cm but can extract to 265cm.



200-04602 FIAMMA STRAIGHT CENTRE RAFTER

Made from anodised aluminium, the Straight Rafter helps to keep the awning taut. It comes with wall clips allowing you to mount it, for storage, inside your vehicle. Best suited to awnings that extend up to 250cm, the Straight Rafter's extension ranges from 142cm - 265cm.



FIAMMA ADAPTOR BRACKETS

If you like the look of Fiamma's F45 range of awning but your RV does not have a flat-walled surface to mount it on, do not worry! Fiamma have a range of adapter brackets allowing you to fit an F45 awning to your RV, some of which don't require any drilling!

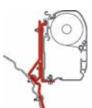
200-04630 FIAMMA AWNING VW T2/T3 FITTING BRACKETS FOR F45 Suitable for VW T2 and VW T2

Suitable for VW T2 and VW T3 vehicles manufactured after 1980. No drilling required. Kit comprised of x2, 8cm brackets.



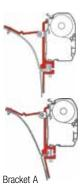
200-04632 FIAMMA AWNING VW T4 FITTING BRACKETS FOR F45

Suitable for VW T4 and VW T4 with a Lift Roof. Drilling required. Kit comprised of x2, 8cm brackets.



200-04634 FIAMMA AWNING VAN FITTING BRACKETS FOR F45

Suitable for vans such as Fiat Ducato (manufactured before 1994), Ford Transit, Mercedes Sprinter 208D KB. Drilling required. Kit comes with x2 types of brackets (x2 of each supplied), one suits Fiat Ducato (manufactured before 1994); the other suits Ford Transit, Mercedes Sprinter 208D KB. Brackets are 8cm in length.









FIAMMA AWNING ACCESSORIES

200-04635

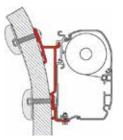
FIAMMA AWNING FIX INSTALL BRACKET "S" (1PCE)

Suitable for RV's with a flat outer wall. An optional extra bracket for those who wish to strengthen their current mounting. Drilling required. Kit comprises of x1, 12cm "S" bracket.



200-04653 FIAMMA AWNING MOUNTING BRACKET FOR F45 15 DEGREE

Suitable for RV's with a slight curve towards the rooftop and for those wanting to mount the awning closer towards the curve of the roof. Drilling required. Kit comprised of x1, 11cm bracket.



200-04681 FIAMMA F65S AWNING FIXING KIT

Suitable for Fiat Ducato, Citroen Jumper and Peugeot Boxers with high roofs built after June 2006. Comprised of x2 20cm brackets and x1 12cm bracket.



200-04682 FIAMMA F65S AWNING FIXING KIT

Suitable for VW Crafter and Mercedes Sprinters with high roofs built after June 2006. Comprised of x1 12cm bracket, x1 53cm bracket and x1 60cm bracket.

200-04714 FIAMMA F35 AND CARAVANSTORE PLASTIC RIVET

Snap on rivets for the awning leg end on the following models: F35, Caravanstore, F45 and F65. Sold in pairs.



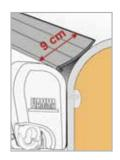
FIAMMA AWNING RAIN GUARDS

Awning rain guards are a great solution to prevent water from dripping behind the space where your Fiamma awning has been mounted. Made of rubber, the rain guard is installed onto the awning case (no need to remove the awning). Comes in three widths and in 550cm lengths.

200-04802


FIAMMA AWNING RAIN GUARD L 550CM

Suited to awnings that have been fitted using one of the adapter brackets that resulted in a gap of up to 9cm between the awning case and the RV wall. Can also be used on curved walls.



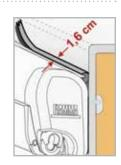
200-04806 FIAMMA AWNING RAIN GUARD M 550CM

For awnings, mounted with adapter spaced out from the wall (up to 4cm) or on curved walls.



200-04811 FIAMMA AWNING RAIN GUARD S 550CM

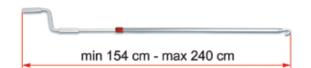
For awnings installed with the standard AS120 bracket on flat walls. Fits the 1.6cm gap between the flat wall of the RV and the back of the awning case.



200-04896

FIAMMA WINDING HANDLE TELESCOPIC

This telescopic handle is standard delivered with the F45L awning. Made from light aluminium, it is ideal for high motor homes or caravans, allowing users to easily unwind their awning without stretching. Weighs only 1.32kg. Min length is 154cm but can extend up to 240cm.



Your Caravan Store with MORE !!

FIAMMA ACCESSORIES

SECTION

200-04898

FIAMMA WINDING HANDLE STANDARD 123CM

This 123cm crank handle is standard delivered with F45S awnings up to 400cm. It has a folding handle and is made of ultra light aluminium. It can be cut down if required and weighs only 0.4kg.



200-04900

FIAMMA WINDING HANDLE SHORT 51CM

The shortest of Fiamma's crank handles the 51cm version is also made of light aluminium, meaning it only weighs 0.24kg. Ideal for smaller/ lower RVs.



200-04901 FIAMMA ALU WALL BRACKETS FOR AWNING LEGS

Made of aluminium, these are installed on the outside wall of your RV, allowing you to mount the legs of awning on the side of your RV (instead of vertically dropping to the ground). Suitable for Fiamma F45S, F45L, F65, Caravanstore and F35 awnings. Comes in a set of 2.



200-04902 FIAMMA LEG WALL BRACKET KIT FOR F45 AWNINGS

These wall brackets are made of a sturdy, white plastic to complement the colour of your RV. Suitable for F45S and F45L awnings. Comes in a set of 2.



200-04910 FIAMMA LEG WALL BRACKET KIT FOR F45 AWN DEEP BLACK

200-05316 FIAMMA F45 TI SUPPORT LEG REGULATION HAND WHEEL KIT

This hand wheel secures the extendable legs on Fiamma awnings at the chosen height.



200-08002 FIAMMA FAST CLIP

Used to attach the walls of a Fiamma Privacy Room to an awning canopy, the improved Fast Clip system is suitable for use on awnings with a 250cm extension only. Its upper bar is now divided into 4 pieces allowing for precise closing at each section. Each section is now stronger with strengthened joints to minimise central bending. The levers have been made





stationary (they can't come out of their position) and larger. This allows for easier unhooking. By turning the levers, the grip on the awning canopy can be increased/decreased. The plastic end caps have been shaped to limit damage to the side walls when threading them into the track on the Fast Clip System.

200-08004 FIAMMA TIEDOWNS (BLACK)

A Fiamma tie-down that allows for solid anchoring. It fits into the awning rails or the side clip of the privacy room. Comes with two 300cm adjustable bands and the necessary stakes and tension springs.

> 2x Tie Downs

- > 2x Front Hooks
- > 2x Springs
- > 2x Stakes



FIAMMA ADAPTORS

200-08007 FIAMMA ADAPTER KIT Fiamma Adaptor kit to suit side w pro 4m and under.



200-08008 ADAPTER KIT FOR CLIP SYSTEM TO FIT FIAMMA F65 AWNINGS

200-08009 ADAPTER KIT FOR CLIP SYSTEM TO FIT FIAMMA F45 TIL AWNINGS



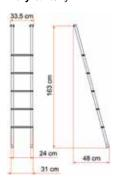


FIAMMA ACCESSORIES

250-02037

FIAMMA DELUXE 5B LADDER

A quality aluminium ladder for sleeping berths in RVs. It has a 15° inclination and handy nylon hooks to hold it in position. The 5B Ladder has five steps. **Weighs:** 2.6kg



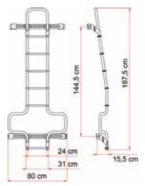


250-02039

FIAMMA DELUXE 6 DJ

A sturdy and lightweight external ladder with non-skid steps. Made from anodised aluminium, it is supplied with fixing bars for quick and easy installation on the rear door. It can also be combined with the Carry Bike 200 DJ (part number 350-02096). The Deluxe 6 DJ is suitable for installation on the following vehicles: Fiat Ducato, Citroen Jumper, Peugot Boxer and Ford Transit (with double rear doors built after 2006). It has six steps. **Weighs**: 6.5kg





250-02040

FIAMMA DELUXE 8 EXTERNAL LADDER

A quality aluminium ladder that is sturdy enough for external use. It has a comfortable 24cm step width with nonskid rungs for added safety. The 8 External Ladder can be folded up during travel and can be installed on the following vehicles: Fiat Ducato, Citroen Jumper, Peugeot Boxer and the Ford Transit (with double rear doors built after 2006). It has eight steps. **Weighs:** 5.5kg





AUSSIE TRAVELLER ANTI-FLAP KITS

Aussie Traveller's new standard AFK with provision for LED lighting (not available yet but coming soon). Contains an additional external sail-track for the easy addition of a patio awning extension. Aussie Traveller's patented Anti Flap Kit offers a wind and waterproof method to attach walls to your awning.

Aussie Traveller has designed the Anti-Flap Kit (AFK) to help overcome two of the major problems faced by owners of all brands of roll-out awnings.

- 1. It Helps to Prevent Wind Flap and
- 2. It has the Ability to Successfully Add Walls.

The Anti-Flap Kit (AFK) breaks down to 4 individual sections (2 pieces per end) which when joined together, form a full-length clamp. This full-length clamp holds to the awning fabrics' outside edge and helps prevent wind flap. It also includes a sail track to accept walls.

200-12300 AUSSIE TRAVELLER SHORT ANTI FLAP KIT - WITHOUT LED WHITE

Suited to rollout awnings that extend from 210cm up to 220cm



200-12301

AUSSIE TRAVELLER BLACK SHORT ANTI FLAP KIT -WITHOUT LED

Suited to rollout awnings that extend from 210cm up to 220cm



200-12310 AUSSIE TRAVELLER MEDIUM ANTI FLAP KIT -WITHOUT LED WHITE

Suited to rollout awnings that extend from 220cm up to 230cm

200-12311

AUSSIE TRAVELLER BLACK MEDIUM ANTI FLAP KIT - WITHOUT LED

Suited to rollout awnings that extend from 220cm up to 230cm

200-12320

AUSSIE TRAVELLER LONG ANTI FLAP KIT - WITHOUT LED WHITE

Suited to rollout awnings that extend from 230cm up to 240cm

200-12321

AUSSIE TRAVELLER BLACK LONG ANTI FLAP KIT - WITHOUT LED

Suited to rollout awnings that extend from 230cm up to 240cm

Your Caravan Store with MORE !!

AWNING ACCESSORIES





Replacement knob and T-nut that suits Aussie Traveller anti-flap kits and curved roof rafters.

200-12183 **AUSSIE TRAVELLER AFK** BRACKET

Replacement stainless steel mounting brackets that suit Aussie Traveller anti-flap kits and curved roof rafters.



200-12186 **AUSSIE TRAVELLER AFK** POLE HOLDER BRACKET

Steel bracket to support a pole along an Aussie Traveller anti-flap kit.

200-12216 **AUSSIE TRAVELLER AFK CAM HANDLES**

Replacement Aussie Traveller anti-flap kit cam handle with spring and nut.



AWNING DE-FLAPPER KITS

Helps to protect awnings from costly rips and tears while reducing wind flapping. The de-flapper securely holds the awning fabric by means of hook and loop velcro straps. Made of durable nylon with UV stabilizers.

200-08170

CARAVAN DE-FLAPPER KIT WITH VELCRO STRAPS (set of 2)

Specifications Clamp Width: 50mm Strap Length: 130mm



MAX DE-FLAPPER KITS

A larger version of the original de-flapper with wider grippers to keep the awning vinyl even more stable.

200-08180 **MAX CARAVAN DEFLAPPER KIT** (set of 2)

Specifications Clamp Width: 200mm Strap Length: 140mm



SECTION

200-08190 **MAX POP-TOP DEFLAPPER KIT** (set of 2)

Specifications Clamp Width: 200mm Strap Length: 320mm



The ultimate tie down kit to keep your awning safe and secure! It can help prevent damage to your awning caused by high winds.



AWNING TIE DOWN KIT



200-08020 HAPPY HOOK AWNING TIE DOWN **KIT**

Designed to pull the roller tube down to tighten the awning vinyl and reduce flapping caused by wind.



200-08172 **POP-TOP DE-FLAPPER KIT** WITH VELCRO STRAPS (set of 2)

Specifications Clamp Width: 50mm Strap Length: 300mm



Coast to Coast





AWNING ACCESSORIES

200-08150

RV AWNING STABILISER KIT

Secure your awning economically. Extra holding power of spiral stakes works well in all kinds of soil.Tension units keep ropes securely taut. Easy-to-use kit stores compactly and fits all roll out awnings. Great for use on the beach, it attaches to the ends of the roller bar on your awning. Fits all awnings





200-08160

AWNING HOLD DOWN STRAP KIT

Secures your roll out awning by distributing the tension evenly across the canopy. It is a wrinkle resistant strip that fits awnings up to 25'. Kit includes strap, stakes, springs and brackets.



200-08034 RV TWINTRAK FOR HANGING LIGHTS

Suitable for awnings up to 18' (5.5m), the Twintrak conveniently turns a single track into a twin track. It allows you to hang sunscreens, lights or other RV accessories all at the same time. Made from strong plastic the Twintrak is supplied in x6, 3' (x6, 91.4cm) pieces.



200-08144 RV AWNING PARTY LIGHT HOOKS

Sturdy sewn fabric tabs with grommets that slide into the roller bar channel of your awning. It enables you to hang lights, wind chimes and other lightweight items from the edge of your canopy. Each pack contains x7 tabs.



200-08142

AWNING HARDWARE STRAPS

These Velcro straps allow you to replace old or lost awning straps belonging to your rollout awning. They measure 12" (30.5cm) and can also be used to secure other items such as leads or hoses around your RV. Comes in a pack of two.



200-08080 VLP VINYL REPAIR TUBE

Great for mending pinholes, rips or tears on awnings and canvas. VLP is a clear, high strength and flexible adhesive that is suitable for use on most types of flexible vinyl surfaces. It has an air dry formula that dries clear, thus blending with coloured fabric. Typical use is on vinyl furniture, awnings, tarps, vinyl sheeting, luggage, rain gear, covers, tent floors and boots. All surfaces to be glued must be free of oil and dust: to achieve this, simply wipe the surface with alcohol and let it dry before applying VLP.



Specifications

Temperature Use Range: -10°F to 200°F (-23.3°C to 93.3°C) Tensile: (ASTM D-882) 2900Psi

200-08086 CAMCO RV AWNING REPAIR TAPE - 3''' WIDE X 15' LONG

Camco's RV Awning Repair Tape is a permanent repair for rips and punctures on your RV awning. Use it for RV, boat sails, canvas, tents, rain wear, backpacks, popup campers and more. It has an aggressive adhesive and resists tearing in any direction. The roll is 7.6cm wide x 4.57m long.



200-08270 COAST CURVED ROOF RAFTER (WHITE)

Designed to give your awning canopy a gentle curve enabling rain to run off with ease. Keeping your awning canopy taut it also minimises flapping caused by wind. The Coast Curved Rafter is suitable for awnings that extend up to 8ft (243cm).



Your Caravan Store with MORE !!

AWNING ACCESSORIES

COAST PREMIUM RAFTERS

Featuring a curved top which is gentle against awning fabric, these rafters are designed to give your awning a curve and avoid water pooling. This clever rafter also keeps awning fabric taut and to minimise flapping, this is especially helpful during the rainy season, or in windy areas where your awning is more likely to get damaged.

200-08272

GENTLE-CURVED AWNING RAFTER

- Extends to 274cm



200-08273 HIGH-CURVED AWNING RAFTER

- Extends to 273cm

1



- Extends to 274cm



COAST PREMIUM - BLACK HIGH-CURVED AWNING RAFTER - Extends to 273cm

150-00110 SPIGOT MOUNT BRACKET Suitable for use with steel extension poles and curved roof rafters.



AUSSIE TRAVELLER CURVED ROOF RAFTERS

Curved Roof Rafters have a dual purpose - to prevent the awning canopy from sagging, ensuring water run-off, and for keeping the awning fabric taught, reducing wind flap. Awnings that flap can cause your RV to shake or even cause damage to the awning itself. Aussie Traveller has produced two types of telescopic Curved Roof Rafters - suiting most brands of rollout awnings.

Please see the guide below to see how many rafters are recommended per awning:

Awning Size	Recommendation
11' and under	1
12' - 16'	2
17' - 20'	3
21' and over	4

200-08280 AUSSIE TRAVELLER CURVED ROOF RAFTER MAXI INCLUDING BRACKET

Specifications Curve: 90mm Extension: 1400 - 2580 (mm)



200-08282 AUSSIE TRAVELLER MINI CURVED ROOF RAFTER INCLUDING BRACKET

Specifications Curve: 60mm Extension: 1400 - 2580 (mm)

200-12184 AUSSIE TRAVELLER SPIGOT T/S ROOF RAFTER

Replacement Spigot that suits Aussie Traveller curved roof rafters.



200-12185 AUSSIE TRAVELLER END HOOK T/S ROOF RAFTER

Replacement End Hook that suits Aussie Traveller anti-flap kits and curved roof rafters.

200-34180 CAREFREE AWNING DOOR ROLLER N' DISC











CAMPER BAG AWNING POLES

JAYCO CAMPER BAG AWNING POLES



Designed for Jayco Camper Bag Awnings, these handy poles can be used to replace those that have been lost or damaged.

Spring Loaded Front Poles

Available in the range there are 4 sizes of spring loaded Front poles that range from 8 to 12 ft. These support the front length of the awning and can be broken down into smaller sizes for easier storage.



Upright Pole

The Upright pole feautres a rubber foot for grip and stability and are made to clip into a Front pole. The Upright pole can be extended and feature a convenient locking mechanism. Lift the handle and

the pole can extend or retract, close the handle and the pole is securely locked in place.

Top Pole

The Top pole has a hooked end that slots into the mounting point on a Jayco Camper and are also made to clip into the Front pole. The Top pole can be extended and feature a convenient locking mechanism. Lift the handle and the pole can extend or retract, close the handle and the pole is securely locked in place.

Part Number	Description
200-01002	Upright Pole No 2. UP-2-SM
200-01003	Top Pole No 3. UP-1-SM
200-01008	Front Pole for 8ft Awning. FP-3-8FT
200-01010	Front Pole for 10ft Awning. FP-3-10FT
200-01011	Front Pole for 11ft Awning. FP-3-11FT
200-01012	Front Pole for 12ft Awning. FP-3-12FT



Your Caravan Store with MORE !!

FLOOR MATTING

COAST TRAVELITE FLOOR MATTING



Great for any outdoor activity (or even around the home), this floor matting is made from ultra lightweight foamed PVC making it a soft, breathable mat that won't kill the grass! It has a non slip feature so items you place on it will stay where you left them. This is a hard wearing, durable mat that has endless uses. Available in three trendy colours.

200-08600

GREEN - 250CM X 300CM (comes with carry bag)

200-08602

GREEN - 250CM X 400CM (comes with carry bag)

200-08604 GREEN - 250CM X 500CM (comes with carry bag)

200-08606

GREEN - 250CM X 600CM (comes with carry bag) 200-08610 GREY - 250CM X 300CM (comes with carry bag)

200-08612 GREY - 250CM X 400CM (comes with carry bag)

200-08614 GREY - 250CM X 500CM (comes with carry bag)

200-08616 GREY - 250CM X 600CM (comes with carry bag)







coastrv.com.au



FLOOR MATTING

PREMIUM MULTI-PURPOSE FLOOR MATTING



Enhance your outdoor living with Coast's Premium Multi-Purpose Floor Matting, available in 2 colours and 4 sizes options to suit your needs. Made from foamed PVC that is soft, comfortable and breathable the new range is ideal for use in caravan parks, free camping and more.

- Porous and Breathable Foamed PVC with Polymer Fibres
- Extra durable and resistant to wear
- Comfortable under foot

• High grip in wet and dry conditions

- Easy to sweep and keep clean
- Space saving storage bag with carry handle

200-08630

GREEN – 250CM X 300CM – 5KG (comes with carry bag)

200-08632 GREEN - 250CM X 400CM - 6KG (comes with carry bag)

200-08634 GREEN - 250CM X 500CM - 8KG (comes with carry bag)

200-08636 GREEN - 250CM X 600CM - 10KG





200-08640 GREY - 250CM X 300CM - 5KG (comes with carry bag)

200-08642 GREY - 250CM X 400CM - 6KG (comes with carry bag)

200–08644 GREY – 250CM X 500CM – 8KG (comes with carry bag)

200-08646 GREY - 250CM X 600CM - 10KG (comes with carry bag)



Your Caravan Store with MORE !!

FLOOR MATTING

ENDUROMATS

Perfect for camping, these Australian made mats help to keep your RV cleaner. Small dirt particles, such as sand, fall through the mesh, leaving larger stones on top for easy removal. Made of a PVC welded fibre, Enduromats are strong, durable and tough but not on the grass underneath! The mesh style fabric allows air to move beneath its surface allowing grass to breath. Non-slip and mildew resistant, the lightweight mat is easy to carry and store. Because nothing sticks to the Enduromat, minimal maintenance is required. To clean, simply shake the mat and then fold as per normal to put back into the bag. It is even UV resistant so it will maintain its colour for years.



200-08400 ENDUROMAT FOREST GREEN (2M X 2.45M)

200-08402 ENDUROMAT FOREST GREEN (3M X 2.45M)

200-08404 ENDUROMAT FOREST GREEN (4M X 2.45M)

200-08406 ENDUROMAT FOREST GREEN (5M X 2.45M)

200-08408 ENDUROMAT FOREST GREEN (6M X 2.45M)

200-08410 ENDUROMAT FOREST GREEN (7M X 2.45M) 200-08450 ENDUROMAT BLACK (2M X 2.45M)

200-08452 ENDUROMAT BLACK (3M X 2.45M)

200-08454 ENDUROMAT BLACK (4M X 2.45M)

200-08456 ENDUROMAT BLACK (5M X 2.45M)

200-08458 ENDUROMAT BLACK (6M X 2.45M)

200-08460 ENDUROMAT BLACK (7M X 2.45M)





TRAVELITE FRONT SUNSCREENS

TRAVELITE FRONT SUNSCREENS



Coast to Coast have a brand-new range of Travelite Sunscreens that offer plenty of shade and privacy around the RV at an unbeatable price. The new Travelite range is designed to suit most popular awning styles and van types including roll out awnings, box awnings, campers and features end walls to suit both caravans and pop tops. Travelite Sunscreens are a great value solution for additional shade and privacy for your RV's outdoor living area. Each sunscreen is backed by a huge 4-year warranty and features double stitched edges to prevent fraying. Travelite makes fitting a sunscreen as easy as ever, simply thread the spline through the track in your awnings lead bar or utilise the Velcro straps for an end wall. Travelite is the new benchmark for great value sunscreens, each one comes complete with D rings, guy ropes, heavy duty pegs and a convenient, zip-up storage bag.

TRAVELITE FRONT SUNSCREEN TO SUIT ROLLOUT AWNING

- Suitable for use with most popular brands of rollout awnings
- > D-rings, guy ropes and carry bag included



200-09400

COAST TRAVELITE SUNSCREEN - W2805MM X H1800MM - T/S 10FT ROLL-OUT AWNING

200-09402 COAST TRAVELITE SUNSCREEN - W3110MM X H1800MM - T/S 11FT ROLL-OUT AWNING

200-09404

COAST TRAVELITE SUNSCREEN - W3415MM X H1800MM - T/S 12FT ROLL-OUT AWNING

200-09406

COAST TRAVELITE SUNSCREEN - W3720MM X H1800MM - T/S 13FT ROLL-OUT AWNING

200-09408

COAST TRAVELITE SUNSCREEN - W4025MM X H1800MM - T/S 14FT ROLL-OUT AWNING

200-09410

COAST TRAVELITE SUNSCREEN - W4330MM X H1800MM - T/S 15FT ROLL-OUT AWNING

200-09412

COAST TRAVELITE SUNSCREEN - W4635MM X H1800MM - T/S 16FT ROLL-OUT AWNING

200-09414 COAST TRAVELITE SUNSCREEN - W4940MM X H1800MM

- T/S 17FT ROLL-OUT AWNING

200-09416

COAST TRAVELITE SUNSCREEN - W5245MM X H1800MM - T/S 18FT ROLL-OUT AWNING

Your Caravan Store with MORE !!

TRAVELITE FRONT SUNSCREENS



- Suitable for use with most popular brands of box awnings
- > D-rings, guy ropes and carry bag included



200-09418

COAST TRAVELITE SUNSCREEN - W2850MM X H1800MM - T/S 3.0M BOX AWNING

200-09420

COAST TRAVELITE SUNSCREEN - W3350MM X H1800MM - T/S 3.5M BOX AWNING

200-09422

COAST TRAVELITE SUNSCREEN - W3850MM X H1800MM - T/S 4.0M BOX AWNING

> TRAVELITE CAMPER PRIVACY SUNSCREENS OFFSIDE

Coast to Coast now has a new range of Camper Privacy Sunscreens, that are perfect for shading the kitchen area in most campers as well as providing privacy.



200-09424

COAST TRAVELITE CAMPERVAN OFFSIDE PRIVACY SUNSCREEN W2220MM X H2050MM

200-09426

COAST TRAVELITE CAMPERVAN OFFSIDE PRIVACY SUNSCREEN W2780MM X H2050MM

200-09428

COAST TRAVELITE CAMPERVAN OFFSIDE PRIVACY SUNSCREEN W3060MM X H2050MM

200-09430

COAST TRAVELITE CAMPERVAN OFFSIDE PRIVACY SUNSCREEN W3380MM X H2050MM

TRAVELITE SIDE SUNSCREEN FOR POP-TOPS

- One size fits most caravans and can fit the left or the right side depending on your needs
- > D-rings, guy ropes and carry bag included
- > Dimensions: 2100W x 1800H (mm)



SECTION

200-09432

COAST TRAVELITE SUNSCREEN SIDE WALL FOR POP-TOP (HEIGHT: 1.80M)

TRAVELITE SIDE SUNSCREEN FOR CARAVANS

- One size fits most caravans and can fit the left or right side depending on your needs
- > D-rings, guy ropes and carry bag included
- Dimensions: 2350mm x 2100m
 x 1900mm



200-09434

COAST TRAVELITE SUNSCREEN SIDE WALL FOR FULL VAN (HEIGHT: 1.90M/2.35M)





SUNSCREENS

PREMIUM COAST FRONT SUNSCREENS



Coast's range of sunscreens has been redesigned resulting in a stronger and more functional sunscreen. The front and side sunscreens now feature an improved spline that won't kink over time. There are also newly added reinforcing triangles (with D-rings) that enable the sunscreen to be secured to awning legs. They are still quick and easy to fit. Once you have taken it out of the packaging, shake it out like a blanket and grab the end without the eyelets. Simply thread it through the track on your awning lead bar.

Key Features

- > Improved spline
- > Added reinforced triangles with D-rings
- > Hemmed edging all around to prevent fraying
- > Comes with guy ropes and heavy duty 8mm steel pegs (for securing to the ground)
- > Offers extra privacy
- > Now with a huge 5 year warranty

ARPAN5A Test Results

- > Cover Factor: 91.0 +/- 2.5
- > UVR Block: 90.4% +/- 2.5%
- > Shade Factor: 86.6 +/- 2.9
- > Calculated Protection Factor: 11*

* The Calculated Protection Factor is for the material only and does not account for the effect of indirect UVR when situated at a distance from the persons being protected.

Now available in Black finish

FRONT SUNSCREENS FOR ROLLOUT AWNINGS

200-09002 - Grey Finish 200-09005 - Black Finish SUITS 10' ROLLOUT AWNING (W2805MM X H1800MM)

200-09012 - Grey Finish 200-09015 - Black Finish SUITS 11' ROLLOUT AWNING (W3110MM X H1800MM)

200-09022 - Grey Finish 200-09025 - Black Finish SUITS 12' ROLLOUT AWNING (W3415MM X H1800MM)

200-09032 - Grey Finish 200-09035 - Black Finish SUITS 13' ROLLOUT AWNING (W3720MM X H1800MM)

200-09042 - Grey Finish 200-09045 - Black Finish SUITS 14' ROLLOUT AWNING (W4025MM X H1800MM)

200-09052 - Grey Finish 200-09055 - Black Finish SUITS 15' ROLLOUT AWNING (W4330MM X H1800MM)

200-09062 - Grey Finish 200-09065 - Black Finish SUITS 16' ROLLOUT AWNING (W4635MM X H1800MM)

Your Caravan Store with MORE !!

SUNSCREENS



200-09072 - Grey Finish 200-09075 - Black Finish SUITS 17' ROLLOUT AWNING (W4940MM X H1800MM)

200-09082 - Grey Finish 200-09085 - Black Finish SUITS 18' ROLLOUT AWNING (W5245MM X H1800MM)

* Rollout awning sunscreens have a 6mm spline

FRONT SUNSCREENS FOR BOX AWNINGS

200-09102 - Grey Finish 200-09105 - Black Finish SUITS FIAMMA AND CAREFREE 3M BOX AWNING (W2850MM X H1800MM)

200-09112 - Grey Finish 200-09115 - Black Finish SUITS FIAMMA AND CAREFREE 3.5M BOX AWNING (W3350MM X H1800MM)

200-09122 - Grey Finish 200-09125 - Black Finish SUITS FIAMMA AND CAREFREE 4M BOX AWNING (W3850MM X H1800MM)

* Box awning sunscreens have a 3mm spline



200-09192 REPLACEMENT BAG FOR 10" - 12" SUNSCREENS 200-09194 REPLACEMENT BAG FOR 13" - 16" SUNSCREENS 200-09196 REPLACEMENT BAG FOR 17" - 18" SUNSCREENS

COAST SIDE SUNSCREENS

Available to suit Pop Tops and Caravans, the Coast Side Sunscreens are made from the same quality material as the Front Sunscreens. In the case of a Pop Top, the side sunscreen attaches to your awning arm (when extended) by means of velcro straps. If you have a Caravan, you have two installation options; 1) use the Velcro straps to attach it to your awning arm or, 2) if you already have an antiflap device installed with sail track, simply thread the side sunscreen spline through the track. Comes with guy ropes and pegs to secure to the ground. Comes with a huge 5 year warranty!

200-09202 - Grey Finish

200-09205 - Black Finish SIDE SUNSCREEN FOR POP-TOP (W2100 X H1800MM)



200-09212 - Grey Finish 200-09215 - Black Finish SIDE SUNSCREEN FOR CARAVANS

* Can also fit into the Fiamma Fast Clip System



200-09198 REPLACEMENT BAG FOR SIDE SUNSCREENS





SUNSCREENS

CAMPER OFFSIDE PRIVACY SUNSCREENS

Coast to Coast now has a NEW range of camper privacy sunscreens. These are perfect for shading the kitchen and fridge area in most campers as well as providing privacy.

- > Used on the offside of the camper for extra shade and privacy
- > No poles required with a height of 2050mm
- > Suitable for use with most popular brands of camper vans
- > Huge 5 year warranty

200-09300 - Grey Finish 200-09305 - Black Finish CAMPER OFFSIDE PRIVACY SUNSCREEN (W2220 X H2050MM)

200-09302 - Grey Finish 200-09315 - Black Finish CAMPER OFFSIDE PRIVACY SUNSCREEN (W2780 X H2050MM)

200-09304 - Grey Finish 200-09325 - Black Finish CAMPER OFFSIDE PRIVACY SUNSCREEN (W3060 X H2050MM)

200-09306 - Grey Finish 200-09335 - Black Finish CAMPER OFFSIDE PRIVACY SUNSCREEN (W3380 X H2050MM)



COAST FRIDGE VENT SUNSCREENS

200-09350 - Grey Finish 200-09355 - Black Finish COAST FRIDGE VENT SUNSCREEN

Designed to shade the fridge area of your RV. The Coast Fridge Sunscreen will lower the ambient temperature around your fridges vents allowing the fridge to perform better on hot sunny days. The Coast Fridge Sunscreen comes with almost everything you need to install the screen yourself, including 1100mm of sailtrack and eight 12mm x 6 gauge stainless steel mounting screws. To give the finishing touches, the installation kit also includes mould insert to cover the mounting screws and specially designed caps for each end of the sailtrack.

Features

- > DIY Installation Kit (includes sailtrack, mounting screws, mould insert and end caps)
- > Kink free 6mm spline
- > Tough reinforced D-rings
- > Hemmed edges all around to prevent fraying
- > Guy ropes and heavy duty 8mm steel pegs (for securing to the ground)
- > Comes with a huge 5 year warranty.



CAREFREE ALTITUDE



CAREFREE ALTITUDE

Altitude introduces a new high in awning intelligence and style. This advanced awning helps set your RV apart from the crowd with features you might find on much higher priced products.

Altitude makes the outdoors the 'coolest' part of any RV. Today's RV owners enjoy entertainment, connectivity and technology that simplify RV living. Our Altitude awnings are loaded with the latest technological features including operation through the Bluetooth™ enabled smart phone app that allows you to extend, retract your awning, turn of/on or dim the LED light, and even adjust Carefree Motion's sensitivity to wind.

Altitude[™] has been developed to provide OEMs an easy to install, contemporary patio awning that fits the lifestyles and tastes of todays younger, more tech savvy, on-the-go RV buyers. It follows Carefree's automotive styling and is designed to complement the Caravan sidewall rather than clutter it.

Features

- > Memory Pitch. Awning extends out to the same pitch it was retracted from.
- > Exclusive Pitch Adjustments. Now with easier to use buttons for adjustment and you can change the pitch when the awning is closed!
- Bluetooth Enabled. The optional wireless awning control system and mobile app allows you to control awning extension, retraction, LED lighting, and the sensitivity of the wireless motion sensor right from your mobile device.



200-37200 120INCH/10FT SILVERFADE

200-37210 132INCH/11FT SILVERFADE

200-37220 144INCH/12FT SILVERFADE

200-37230 156INCH/13FT SILVERFADE

200-37240 168INCH/14FT SILVERFADE

200-37250 180INCH/15FT SILVERFADE

200-37260 192INCH/16FT SILVERFADE

200-37270 204INCH/17FT SILVERFADE

200-37280 216INCH/18FT SILVERFADE

200-37290 228INCH/19FT SILVERFADE

200-37300

120INCH/10FT BLACK REVERSE FADE 200-37310

132INCH/11FT BLACK REVERSE FADE 200-37320

144INCH/12FT BLACK REVERSE FADE

200-37330 156INCH/13FT BLACK REVERSE FADE

200-37340

168INCH/14FT BLACK REVERSE FADE

200-37350 180INCH/15FT BLACK REVERSE FADE

200-37360 192INCH/16FT BLACK REVERSE FADE

200-37370 204INCH/17FT BLACK REVERSE FADE

200-37380 216INCH/18FT BLACK REVERSE FADE

200-37390 228INCH/19FT BLACK REVERSE FADE



CAREFREE ALTITUDE AWNING HARDWARE

Suitable for pop-tops & caravans due to their compact height. The pitch angle is adjustable with six different levels thanks to a simple but sturdy pin setup. The Altitude hardware also features inbuilt

shocks for reliability that will soak up bumps and jarring while on the road. They are strong enough to support the awning without the use of legs, but If your planning longer stays, Carefree recommend the use of their HD Support Pole Kit 200-33066 (coming soon).

200-33014 CAREFREE ALTITUDE WHITE AWNING HARDWARE SET



200-33016 CAREFREE ALTITUDE BLACK AWNING HARDWARE SET







CAREFREE ALTITUDE

Calefret RETRAC

ing Contro

200-37430

CAREFREE ALTITUDE BT-12 CARAVAN ELECTRONICS

This optional electronics kit enables Bluetooth™ operation of the Altitude through a compatible smart device. It also includes a Combination switch that allows a Master ON/OFF as well as a one touch EXTEND or RETRACT button. This kit allows you to:

- > Open & Close the awning
- > Turn the LED light bar On
- Adjust the brightness of your LED light bar
- Position the angle of the LED by bringing in or taking out the Awning
- > Adjust the optional motion switches sensitivity to complete override if this is installed
- > Get your exact extension every-time you open the awning via setting the memory in the app
- > Bluetooth module included

ALTITUDE ACCESSORIES

200-37432 CAREFREE ALTITUDE BT-12 MOTION SWITCH

This switch mounts on the awning to detect unwanted motion such as wind. If extreme wind is detected it will tell the awning to promptly get out of harm's way by automatically retracting. This is a great bit of



insurance should you be away from your van and the wind suddenly picks up.

200-37434 CAREFREE ALTITUDE BT-12 REMOTE

A great little extra as with this simple remote control so you can open and close your awning as well as turn on the LED & adjust the brightness without having open up a smart device.



200-37436 CAREFREE ALTITUDE BT-12 SWITCH KIT

This is a replacement switch which is mounted to the interior of the van which is then hardwired into the BT Module, it will control the basic operation of the awning being extend or retract as well as master power on/off switch.



200-37438 CAREFREE ALTITUDE BT-12 CONTROL MODULE

This part here is a replacement Bluetooth module on its own if required, its function is to

communicate all functions from the switch or app to the awning.



200-37440 CAREFREE ALTITUDE LED SWITCH WITH FUSE

Simply an on/off switch to operate the LED bar from the inside of the van, this switch can be installed in any inside location but will need to be hardwired in to work. simple item for a simple operation & includes a fuse for added safety.



200-37442

CAREFREE ALTITUDE EXTEND & RETRACT SWITCH WITH DYNAMIC BRAKE

If the BT-12 option is not suited to your customers, maybe due to it being too "TECH SAVY" for the end user or if the OEM wants to still have the New Motorised hardware for ease of operation but it's a cost sensitive option then this Manual operation switch will be needed at a minimum. To use simply hold



down the OUT button to extend the awning and when the awning is fully extended you let go of the button, to retract simply hold down the IN button and again let go when the awning is completely rolled up in its travel position. If your customer wishes to use their OWN switching/control system ensure it has a "DYNAMIC BRAKE" ability built into the switch or the unit will not operate correctly.

CAREFREE ALTITUDE



200-33066

CAREFREE ALTITUDE HD SUPPORT POLE KIT

The new Carefree Altitude HD Support Pole Kit is a purposed-designed support pole kit to suit Carefree's Altitude Awnings, and other rollout awnings without support legs. Staying in one place for an extended time with an Altitude awning will require them to have some kind of upright support.

The HD Support Pole Kit comes with two connecting heads so it can be used to support awnings with roll bars as well as box awnings. They are designed to fit both Carefree and other branded awnings.

Important! When using this kit with Altitude awnings, or any powered awning, ensure that the awning's power is switched OFF prior to installation! This prevents any sensors the awning has from activating and causing it to retract. If you need to adjust the awning pitch after set up, loosen the pole's straps and lower before adjusting.

Features

- > Cradle head to support awnings with roll bars
- > Stabiliz'r Grip head to allow securing to a box awning
- > Poles feature crank knobs to secure the pole to the adjusted height
- > Comes with stakes and straps to secure the poles to the ground and awning.
- > Designed for quick set up, under 5 minutes!



200-33070 CAREFREE STRAIGHT RAFTER - WHITE



200-33072 CAREFREE STRAIGHT RAFTER - BLACK

Carefree's new Straight Rafter is a straight rafter designed to add rigidity and further support to your awning.

Installing the Straight Rafter is simple and easy with two methods of connecting to the roller tube available. The rafter can be attached using the pin with a hole drilled into the roller tube or with no drilling into the roller tube required the mounting cradle fits around the roller tube and firmly holds the rafter in place.

The Straight Rafter also includes an industry first utility slot to quickly hang side blockers, side panels or other awning accessories.

The Straight Rafter is available in Black and White hardware colour options.

200-33080 CAREFREE CURVED RAFTER - WHITE





Carefree's new Curved Rafter is a curved rafter designed to add rigidity and further support to your awning.

Installing the Curved Rafter is simple and easy with two methods of connecting to the roller tube available. The rafter can be attached using the pin with a hole drilled into the roller tube or with no drilling into the roller tube required the mounting cradle fits around the roller tube and firmly holds the rafter in place.

The Curved Rafter also includes an industry first utility slot to quickly hang side blockers, side panels or other awning accessories.

The Curved rafter is available in Black and White hardware colour options .

CAREFREE ROLL OUT WINDOW AWNINGS

Window awnings offer an alternative to roll out awnings but still provide essential protection from the sun. Carefree have modified their window awnings to incorporate a more streamlined design. The vinyl has also been given an update to an opaque white, complementary to any RV exterior. Two types of Carefree Window Awnings are available, the SL and the SL XL. The SL window awning is suitable for windows less than 36" (91cm) in height. If your window is more than 36" in height, you will require the SL XL window awning.



200-31012 SL 4FT WHITE WINDOW AWNING

200-31014

SL 5FT WHITE WINDOW AWNING

200-31016 SL 6FT WHITE WINDOW AWNING

200-31512 4FT WHITE SL XL WINDOW AWNING

200-31514 5FT WHITE SL XL WINDOW AWNING





CAREFREE WINDOW AWNING HARDWARE

200-31902 **SL WHITE WINDOW AWNING HARDWARE** Capable of 18" (46cm) extension



200-31960 **SL XL WHITE WINDOW AWNING HARDWARE** Capable of 30" (76cm) extension

CAREFREE FIESTA ROLL OUT AWNINGS (NO ARMS)

Carefree's vinyl fabric features a superior construction with the top portion being called the Weatherguard - this protects the fabric from the sun, scrapes and exposure when the awning is rolled up. The Carefree Fiesta has long been a favourite amongst RVers, not only in the USA but here in Australia as well. It is



a simple to use manual, spring loaded, rollout awning featuring a vinyl weatherquard as previously mentioned. The 8' - 14' awnings project up to 7'3" (2.21m), while the awnings from 15' - 21' project up to 7'9" (2.36m).

Fiesta Features

Remote and Travel Locks

These work together to ensure the Fiesta does not come undone during travel. They eliminate the need for vou to stretch and fumble for the roller lock.

Canopy Clamps

Built onto the hardware and self storing. Canopy Clamps help to keep your awning taught and provide extra protection from the elements. Not available on arms supplied to suit poptops.

Heavy Duty Brackets

Solid and rugged, the awning hardware and castings are white to suit the trim of any RV.

Single Track Slider

Located on the inside of the hardware channels, it eliminates the rafter binding during setup and storage. You get a smooth gliding motion as soon as you slide the rafters up the hardware arms









CAREFREE ROLL OUT AWNINGS

200-36900 10FT BLACK SHALE FADE 200-36910 11FT BLACK SHALE FADE 200-36920 12FT BLACK SHALE FADE 200-36930 13FT BLACK SHALE FADE 200-36940 14FT BLACK SHALE FADE 200-36950 15FT BLACK SHALE FADE 200-36960 16FT BLACK SHALE FADE 200-36970 17FT BLACK SHALE FADE 200-36980 18FT BLACK SHALE FADE 200-36990 19FT BLACK SHALE FADE 200-36992 20FT BLACK SHALE FADE 200-36994 21FT BLACK SHALE FADE



200-36400 10FT BLUE SHALE FADE 200-36410 11FT BLUE SHALE FADE 200-36420 12FT BLUE SHALE FADE 200-36430 13FT BLUE SHALE FADE 200-36440 14FT BLUE SHALE FADE 200-36450 15FT BLUE SHALE FADE 200-36460 16FT BLUE SHALE FADE 200-36470 17FT BLUE SHALE FADE 200-36480 18FT BLUE SHALE FADE







200-36700 10FT SILVER SHALE FADE 200-36710 11FT SILVER SHALE FADE 200-36720 12FT SILVER SHALE FADE 200-36730 13FT SILVER SHALE FADE 200-36740 14FT SILVER SHALE FADE 200-36750 15FT SILVER SHALE FADE 200-36760 16FT SILVER SHALE FADE 200-36770 17FT SILVER SHALE FADE 200-36790 19FT SILVER SHALE FADE 200-36792 20FT SILVER SHALE FADE 200-36794 21FT SILVER SHALE FADE



CAREFREE LED AWNINGS

SECTION

Carefree's new LED awning option will make you the envy of the campsite with an adjustable light that is bright enough to read by. This fun, energy-saving dimmable LED's look incredible & are great for parties or just enjoying the evening outside. The 11'-15' awnings project up to 7'3" (2.21m), while the awnings from 16'-20' project up to 7'9" (2.36m).

200-37010 11FT LED SILVER SHALE FADE 200-37020 12FT LED SILVER SHALE FADE 200-37030 13FT LED SILVER SHALE FADE 200-37040 14FT LED SILVER SHALE FADE 200-37050 15FT LED SILVER SHALE FADE 200-37060 16FT LED SILVER SHALE FADE 200-37070 17FT LED SILVER SHALE FADE 200-37090 19FT LED SILVER SHALE FADE 200-37092 20FT LED SILVER SHALE FADE







CAREFREE TRIPLE BLACK AWNING

It is a simple to use manual, spring loaded, rollout awning featuring a vinyl weatherguard as previously mentioned.

Sizes vary - the 11' - 14' awnings project up to 7'3" (2.21m), while the awnings from 15' - 20' project up to 7' 6 3/4" (2.30m).

Features

- > Black Springs
- > Black Weather Guard (so they roll up black)
- > Black Shale Fade Canopy (when rolled out the canopy has a black balance)

LED

200-37110 11FT TRIPLE BLACK SHALE FADE 200-37120 12FT TRIPLE BLACK SHALE FADE 200-37130 13FT TRIPLE BLACK SHALE FADE 200-37140 14FT TRIPLE BLACK SHALE FADE 200-37150 15FT TRIPLE BLACK SHALE FADE 200-37160 16FT TRIPLE BLACK SHALE FADE 200-37170 17FT TRIPLE BLACK SHALE FADE 200-37180 18FT TRIPLE BLACK SHALE FADE 200-37190 19FT TRIPLE BLACK SHALE FADE

NO LED

200-35710 10FT FIESTA TRIPLE BLACK SHALE FADE 200-35720 11FT FIESTA TRIPLE BLACK SHALE FADE 200-35730 12FT FIESTA TRIPLE BLACK SHALE FADE 200-35740 13FT FIESTA TRIPLE BLACK SHALE FADE 200-35750 14FT FIESTA TRIPLE BLACK SHALE FADE 200-35760 15FT FIESTA TRIPLE BLACK SHALE FADE 200-35770 16FT FIESTA TRIPLE BLACK SHALE FADE 200-35780 17FT FIESTA TRIPLE BLACK SHALE FADE 200-35790 18FT FIESTA TRIPLE BLACK SHALE FADE



When replacing the Spring Assembly on your Carefree Fiesta (rollout) awning, take note of the following:

SPRING WIND CHART		
Length of Awning	Winds with Awning Closed	Winds with Awning Open
7'11" or less	6	14
8' - 12'	5	13
12′ 1″ - 18′	7	15
18′ 11″ and longer	8	16
To wind, rotate	e the end plug over the top a	nd away from the RV
To unwind, rotate the end plug over the top and toward the RV		

CAREFREE ECLIPSE AWNINGS

The Carefree Eclipse awning is yet another innovative design from these 40 year strong manufacturers. It is a 12V electric awning that extends (and retracts) at the touch of a button (usually mounted near the door of your RV). You can choose to unwind it partially or to its 2.3m full extension. As the worm-gear motor unwinds the canopy, the arms glide up the vertical track (mounted to the outside wall of vour RV). The end result is a stable canopy with truss like support. To retract the Eclipse simply hold the button and the motor will roll it up tight against your RV and that's it, eliminating the need to fumble for roller locks:



Eclipse Features Unmatched Performance

Eclipse has remarkable strength and support for an automatic awning, not to mention it's stylish good looks.



Self Levelling

No need to level the canopy before you roll it up and the genius part is that when you do unwind it again, it will unwind to its last setting.

Rain-dump Feature

When your Eclipse is on a flat pitch and rain is pooling on the canopy, the gas strut will momentarily retract and dump the water.

Adjustable Pitch

There are 6 settings on the awning arm giving you options to maximise shelter from the sun and rain.





Your Caravan Store with MORE !!

200-36800

14' ECLIPSE 12V SILVER SHALE FADE (NO ARMS, NO SPRINGS)

200-36810 15' ECLIPSE 12V SILVER SHALE FADE (NO ARMS, NO SPRINGS)

200-36820 16' ECLIPSE 12V SILVER SHALE FADE (NO ARMS, NO SPRINGS)

200-36830 17' ECLIPSE 12V SILVER SHALE FADE (NO ARMS, NO SPRINGS)

200-36840 18' ECLIPSE 12V SILVER SHALE FADE (NO ARMS, NO SPRINGS)

* All Carefree awnings are sold in two components, the vinyl and the hardware (arms). The hardware required will vary depending on size and type of RV. Please contact a Coast Team member to determine the correct hardware for your RV.

200-33000

CAREFREE WHITE SHORT HARDWARE (POP TOP)

Best suited for Pop Tops or smaller caravans with a straight outer wall i.e. walls with a height of 1.6m - 1.7m from the floor line up to the awning railing.



200-33002

CAREFREE BLACK SHORT HARDWARE (POP TOP)

Suitable for use on Pop Tops or smaller caravans with a straight outer wall i.e. walls with a height of 1.6m - 1.7m from the floor line, up to the awning railing.



200-33008

CAREFREE BLACK LONG HARDWARE (UNIVERSAL)

Suitable for use on larger caravans with a straight outer wall i.e. walls with a height of 1.7m - 2.1m from the floor line, up to the awning railing.



200-33010

CAREFREE WHITE LONG HARDWARE (UNIVERSAL)

Best suited for larger caravans with a straight outer wall i.e. walls with a height of 1.7m - 2.1m from the floor line up to the awning railing. Comes with remote lock.



Coast to Coast

200-33012

CAREFREE AWNING HARDWARE 12V ECLIPSE

12V Awning arms to suit the Eclipse awning. Must be fitted to a flat-walled caravan or motor home. It is 10.8cm wide and requires 1.8mt from the awning rail to the floor line.



200-33020 CAREFREE WHITE CURVED HARDWARE BENT TOP AND BENT LEG

Suits RV's with a curved outer wall.



200-33022 CAREFREE WHITE CURVED HARDWARE

BENT TOP AND STRAIGHT LEG

Suits most RV's with a curved roof such as Winnebagos and Renault Trafic.



200-34150 CAREFREE SP

CAREFREE SPIGOT KIT FOR CAREFREE RAFTERS

The Spigot pin fits into the end of the Carefree Centre Rafter, which is then inserted into the awning barrel when extended.



200-33030 CAREFREE RAFTER STANDARD

The standard rafter has an awning support cradle and is easy to use. The end with the awning support cradle attaches to your RV wall, allowing the rafter to swing out towards the awning roller (once extended). Simply tighten the knob on the roller and use the lever to fit to the roller. You can make the canopy as tight as you desire but take care not to stress your canopy roller. Comes in polar white and suits the Carefree Fiesta range of awnings.



coastrv.com.au



CAREFREE HARDWARE & ACCESSORIES

200-33040 - White 200-33042 - Black CAREFREE RAFTER WITH GROUND SUPPORT

Has the same benefits as the standard rafter but with an additional ground support leg. This prevents the awning roller from sagging (towards the ground) once the awning has been rolled out. The ground support and roller work together to keep the awning roller straight. Comes in polar white.



CAREFREE SUPPORT CRADLE

Fits all roller awning brands, the awning support has a pivoting head. Once you roll up your awning, the pivoting head receives the roller and supports it, eliminating weight stress and potential bowing in the centre of your awning roller. The awning supports will not damage the awning fabric. Recommended for use on flat walls of RVs and for awning widths of 16ft or greater.

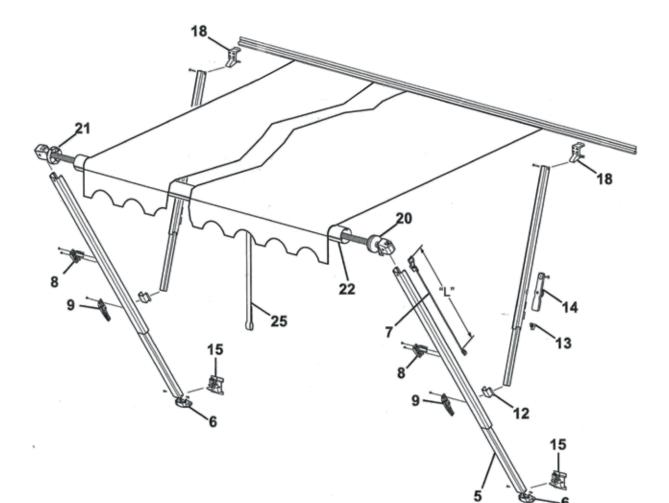
200-33050 CAREFREE AUTOMATIC AWNING SUPPORT CRADLE WHITE



200-33060 CAREFREE AUTOMATIC AWNING SUPPORT CRADLE BLACK



CAREFREE AWNING SPARE PARTS



No.	Carefree Part No.	Coast Part No.	Description
6	901020	200-34200	Carefree BLACK car port foot for main inner arm
	901020W	200-34070	Carefree WHITE car port foot for main inner arm
7	901046W	200-34040	Carefree hardware remote lock WHITE - length: 38.5" (97.8cm)
	901046	200-34214	Carefree hardware remote lock BLACK - length: 38.5″ (97.8cm)
8	901017	200-34202	Carefree BLACK travel lock
	901017W	200-34050	Carefree WHITE travel lock
9	901015W	200-34060	Carefree WHITE lift handle
	901015	200-34204	Carefree BLACK lift handle
12	R00405	200-34090	Carefree brace slider assembly
13	901022	200-34120	Carefree pair of BLACK locking knob with nut
14	902801W	200-34130	Carefree pair of WHITE canopy clamps
15	901019W	200-34080	Carefree WHITE bottom bracket
	901019	200-34206	Carefree BLACK bottom bracket
18	901018W	200-34140	Carefree WHITE top bracket
	901018	200-34208	Carefree BLACK top bracket

2 Car	200-34032	R00925WHT	20
2 Car	200-34212	R00925BLK	
5 Cá	200-34036	R00926WHT	
C D no	200-34030	R00923WHT	21
C D no	200-34210	R00923BLK	
4 Ca	200-34034	R00924WHT	
) Pu	200-34160	R022406-001	25
4 C	200-34194	030573	
5	200-34196	R030345- 007-MP	
)	200-34170	901035	

Carefree WHITE spring assembly cam end for 8'to18' awning (r/hand)
Carefree BLACK spring assembly cam end for 8'to18' awning (r/hand)
Carefree spring assembly cam end 18' to 21' awning (r/hand)
Carefree WHITE spring assembly non cam end for 8'to18' awning (I/ hand)
Carefree BLACK spring assembly non cam end for 8'to18' awning (I/ hand)
Carefree spring assembly non cam end 18'to21' awning (I/hand)
Pull down strap for Carefree Fiesta awning
Carefree Screw 1/4" 20UNC x 1/4" LG S/Steel
Carefree Semi Tube Rivet
Carefree Pull Down Wand

SECTION

Note: Awning 7'11" and shorter use only x1 R/Hand Spring i.e. there is no L/Hand Spring





TIPS FOR CAREFREE AWNINGS: CARE AND MAINTENANCE

Fabric Care

- > Do not use oil-based cleaners or any granulated/ abrasive type cleaners on your Carefree awning.
- > The easiest way to delay the need for a deep clean is to simply hose down the awning fabric once a month with clear water - this prevents dirt from becoming set in into the fabric.
- > When the time comes for a thorough cleaning, you can leave the fabric on the frame. For vinyl fabric, simply use a soft brush and warm water with a natural soap. Allow the fabric to air dry completely before rolling back up.

Mildew

- > A fungus that looks like dirt.
- Common in areas where temperature and humidity is high, mildew can become a problem.
- Rinse fabric with clean water and allow to air dry completely before rolling back up.

Leaking

- > On vinyl canopies, side hems and poly cords are stitched with a sewing machine.
- > The stitching may allow water to seep through this is normal and not a warranty defect.
- > In this instance, treat the seams with a seam sealer.

Arm Care

- > Always keep this clean to allow the arms and braces to operate smoothly.
- Periodically wash out the arm channels with a hose to keep them clean and eliminate dirt and debris.
- Once the arms have been cleaned and dried completely, you can spray the joints with a dry silicone lubricant.

CAREFREE FREEDOM 12V AWNINGS

Streamlined and easy to operate, Carefree have released the Freedom 12V box awning that mounts onto the side of your RV. By utilising the button installed inside your RV, you can open and retract the awning. Whilst opening the awning, the support arms (located in the lead bar) can be unfolded once it is at a comfortable and easy-to-reach height. The Freedom's support arms are adjustable by means of flip lock controls. To retract the awning, simply fold support arms back into the lead bar and press the button; the awning case closes and locks itself, so you are ready to continue your journey. The Freedom 12V awnings are housed in an attractive white aluminium casing and are available in two canopy colours.



Use the table below to determine which Freedom 12V awning is best for you:

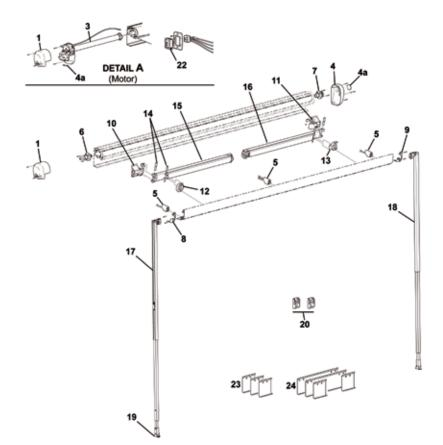
Awning Size	Canopy Width	Canopy Extension
Freedom 2.5m	2.4m	2m
Freedom 3m	2.8m	2.4m
Freedom 3.5m	3.3m	2.4m
Freedom 4m	3.8m	2.4m
Freedom 4.5m	4.3m	2.4m
Box I	Dimensions: 14.5H x 9.1D (c	m)
Pow	ver Requirements: 12V, 15	δA

200-38100 FREEDOM 2.5M SILVER SHALE FADE 200-38110 FREEDOM 3.0M SILVER SHALE FADE 200-38120 FREEDOM 3.5M SILVER SHALE FADE 200-38130 FREEDOM 4.0M SILVER SHALE FADE 200-38140 FREEDOM 4.5M SILVER SHALE FADE

Your Caravan Store with MORE !!

CAREFREE FREEDOM AWNING SPARE PARTS





No.	Carefree Part No.	Coast Part No.	Description
6	R001618WHT	200-38502	Freedom L/H End Cap Top White
3	R001637WHT	200-38500	Freedom L/H Motor Assy White
4	R001620WHT	200-38504	Freedom R/H End Cap White
4a	R040792-005	200-38506	Freedom Plug White
5	R001621	200-38508	Freedom Ramp Kit Lead Rail
6	R001622	200-38510	Freedom L/H Roller Tube End Plug
7	R001623	200-38512	Freedom R/H Roller Tube End Plug
8	R001624WHT	200-38514	Freedom L/H End Plate Lead Rail White
9	R001625WHT	200-38516	Freedom R/H End Plate Lead Rail White
10	R001626	200-38518	Freedom L/H Knuckle Assy Case
11	R001627	200-38520	Freedom R/H Knuckle Assy Case
12	R001628	200-38522	Freedom L/H Assy Pivot
13	R001629	200-38524	Freedom R/H Assy Pivot
14	R001630	200-38526	Freedom Hardware Pack Arm Attach - 1 Arm
15	R012530- TB76L	200-38528	Freedom L/H Spring Arm Assy - Used with 2.57m

	R012530- TB94L	200-38532	Freedom L/H Spring Arm Assy - Used with 3.0m & Up
16	R012530- TB76R	200-38530	Freedom R/H Spring Arm Assy - Used with 2.57m
	R012530- TB94R	200-38534	Freedom R/H Spring Arm Assy - Used with 3.0m & Up
17	R001654-001	200-38536	Freedom L/H Vertical Support Leg - Used with 2.44m & 2.57m
	R001654-002	200-38540	Freedom L/H Vertical Support Leg - Used with 3.0m & Up
18	R001654-101	200-38538	Freedom R/H Vertical Support Leg - Used with 2.44m & 2.57m
	R001654-102	200-38542	Freedom R/H Vertical Support Leg - Used with 3.0m & Up
19	R00394	200-38544	Freedom Carport Foot
20	R019283-005	200-38546	Freedom Kit Bottom Bracket White
22	R001605	200-38548	Freedom Switch Kit
23	R019311-001	200-38550	Freedom Hardware Pack 2.43m to 4.0m
24	R019311-003	200-38552	Freedom Hardware Pack 4.50m to 5.0m





STABILUS GAS STRUTS

STABILUS GAS STRUTS

LIFT-O-MAT gas springs are non-locking gas springs. They are used whenever components must be brought conveniently into a defined end position. A LIFT-O-MAT can control the extension force and damping action depending on the function, ensuring user-friendly motion sequences.

Advantages and Properties

- Optimised weight compensation during liftings, lowering, opening and closing actions
- > Broad range of sizes and force variants available as standard products.
- > Flat Spring characteristic curve; i.e., low force increase, even with high forces and large strokes
- > Choice of linear, progressive or decreasing spring characteristic curves
- > Compact form factor for installation in small spaces
- > Large variety of end fittings for efficient assembly
- > Dampened adjustment motion over defined ranges or continuously
- > Extension speed control possible



Tube end fitting

Pressure tube

Piston package

Guide and sealing package

Piston rod

Rod end fitting

Nitrogen

Part Number	Description
	STABILUS Gas Strut 315.5mm/50N/120mm Stroke (C5719/
250-00202	No Ball-Studs Inc)
250-00204	STABILUS Gas Strut 315.5mm/60N/120mm Stroke (C5719A/No Ball-Studs Inc)
250-00206	STABILUS Gas Strut 315.5mm/150N/120mm Stroke (C5720/No Ball-Studs Inc)
250-00208	STABILUS Gas Strut 315.5mm/100N/120mm Stroke (C5720B/No Ball-Studs Inc)
250-00210	STABILUS Gas Strut 315.5mm/250N/120mm Stroke
250-00210	(C5724/No Ball-Studs Inc)
250-00212	STABILUS Gas Strut 415mm/175N/150mm Stroke (C5718C/No Ball-Studs Inc)
250-00214	STABILUS Gas Strut (Eyelet) 455mm/200N/180mm Stroke (C2705D/No Ball-Studs Inc)
250-00216	STABILUS Gas Strut 485mm/250N/200mm Stroke (C5714/No Ball-Studs Inc)
250-00218	STABILUS Gas Strut 485mm/400N/200mm Stroke
	(C5714A/No Ball-Studs Inc) STABILUS Gas Strut 485mm/125N/200mm Stroke
250-00220	(C5715B/No Ball-Studs Inc)
250-00222	STABILUS Gas Strut 485mm/600N/200mm Stroke
	(C5715C/No Ball-Studs Inc) STABILUS Gas Strut 485mm/200N/200mm Stroke (C5718/No
250-00224	Ball-Studs Inc)
250-00226	STABILUS Gas Strut 485mm/280N/200mm Stroke (C5724A/ No Ball-Studs Inc)
	STABILUS Gas Strut 501mm/100N/200mm Stroke
250-00228	(C5718D/No Ball-Studs Inc)
250-00230	STABILUS Gas Strut 525mm/200N/220mm Stroke (C5718A/No Ball-Studs Inc)
250-00232	STABILUS Gas Strut 525mm/150N/220mm Stroke (C5720A/No Ball-Studs Inc)
250-00234	STABILUS Gas Strut 585mm/300N/250mm Stroke
	(C5703Z/No Ball-Studs Inc) STABILUS Gas Strut 585mm/250N/250mm Stroke
250-00236	(C5723/No Ball-Studs Inc)
250-00238	STABILUS Gas Strut 825mm/330N/354mm Stroke
	(C5702/No Ball-Studs Inc) STABILUS Gas Strut 825mm/240N/354mm Stroke
250-00240	(C5703/No Ball-Studs Inc)
250-00242	STABILUS Gas Strut 825mm/290N/354mm Stroke (C5704/No Ball-Studs Inc)
250-00244	STABILUS Gas Strut 825mm/435N/354mm Stroke (C5715/
	No Ball-Studs Inc) STABILUS Gas Strut 825mm/500N/354mm Stroke
250-00246	(C5715A/No Ball-Studs Inc)
250-00248	STABILUS Gas Strut 825mm/600N/354mm Stroke (C5728/No Ball-Studs Inc)
250-00250	STABILUS Gas Strut 825mm/630N/354mm Stroke (C5741/ No Ball-Studs Inc)
250-00252	STABILUS Gas Strut 902.5mm/525N/400mm Stroke (C5710E/No Ball-Studs Inc)
250-00254	STABILUS Gas Strut 195mm/200N/60mm Stroke (C5718B/ No Ball-Studs Inc)
250-00256	STABILUS Gas Strut 195.5mm/350N/60mm Stroke (C5722/No Ball-Studs Inc)
250-00258	STABILUS Gas Strut 375mm/50N/150mm Stroke (C5725/ No Ball-Studs Inc)
250-00260	STABILUS Gas Strut 825mm/700N/354mm Stroke (C5727/No Ball-Studs Inc).

Your Caravan Store with MORE !!

CARAVAN BED FRAMES

CARAVAN BED FRAMES



Made from lightweight aluminium (which is 30% lighter than a standard steel bed frame), the Coast Bed Frames are designed in Australia. Their frame is powder coated in a neutral colour (stone beige) to compliment any RVs interior. Slats are made of sturdy European birch timber which is not a hard wood; it therefore offers more flexibility, making it more resilient to breaks. The slats have a textured finish on the side that makes contact with an applied mattress – this reduces shifting caused by movement. The slats are attached to the frame by means of rubber boots which are more flexible than the polypropylene alternative (as harder plastics tend to crack and split over time due to movement). Comes with a 1 year manufacturer's warranty on the frame.

250-00300 CARAVAN BED FRAME ALUMINIUM PRINCE SPLIT HEAD

Specifications

Dimensions (open): 1450W x 1580L (mm) Dimensions (closed): 1450W x 1400L (mm) Weight: 13.5kg

250-00302 CARAVAN BED FRAME ALUMINIUM DOUBLE SPLIT HEAD

Specifications Dimensions (open): 1325W x 1580L (mm) Dimensions (closed): 1325W x 1400L (mm) Weight: 12.5kg





SECTION



CANOPY LIFT MECHANISMS

150-00200

POP TOP INSERT BOWS These curved bows slide into most pop top vinyl sleeves to ensure the vinyl or canvas folds in when the roof is lowered. They extend up to 255mm in length.



CANOPY LIFT MECHANISMS (FLAT)

A flat 'scissor' style canopy lifter which raises the roof on a pop-top or campervan. They are made of a steel track on the bottom and top sections, as well as two flat steel lengths that form an 'X' and pivot in the centre. Available in two lengths.

250-00500

CANOPY LIFT MECHANISM STANDARD TENSION SPRING

Specifications Width: 900mm Lift Height: 685mm Weight Rating: 40kg

250-00510 CANOPY LIFT MECHANISM STANDARD TENSION SPRING

Specifications Width: 700mm Lift Height: 560mm Weight Rating: 35kg



250-00520

CANOPY LIFT MECHANISM (TUBULAR)

A tubular 'scissor' style canopy lifter which raises the roof on a pop-top or campervan. It is made of a steel track on the bottom and top sections, as well as two tubular steel lengths that form an 'X' and pivot in the centre.

Specifications Width: 900mm Lift Height: 685mm



250-00530

CANOPY LIFT MECHANISM 1200MM

A flat 'scissor' style canopy lifter which raises the roof on a pop-top or campervan. It is made of a steel track on the bottom and top sections, as well as two steel lengths that form an 'X' and pivot in the centre.

Specifications Width: 1200mm Lift Height: 990mm Weight Rating: 35kg



CANOPY EASY LIFT ARMS

Canopy easy lift arms (pair), made from 16mm square tube steel with a wall thickness of 1.2mm.

> White powder coat finish

> Sold per pair

250-00546 CANOPY EASY LIFT ARMS - SMALL



250-00548 CANOPY EASY LIFT ARMS - LARGE



250-00544 CANOPY EASY LIFT ARMS - SILVER LATCH



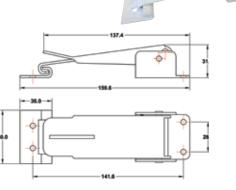
Your Caravan Store with MORE !!



POP-TOP & CAMPER PARTS

ROOF CLAMP FOR POP TOPS





250-00554 ROOF CLAMP WITH J HOOK FOR POP-TOP BLACK

Essential for all pop tops, these roof clamps secure the roof in the lowered position whilst in travel. Comes as a 2-part kit, a clamp & small J bracket.



250-00560 J HOOK FOR WHITE POP-TOP CLAMP



250-00602 ROOF CLAMP FOR POP-TOP - SILVER (2 Part kit)



250-00610 J HOOK FOR SILVER POP TOP CLAMP



250-00620 LOCKABLE ROOF CLAMP FOR POP-TOP - SILVER

Allows you to lock your pop top roof in the closed position by using a padlock. (Padlocks are not included).



200-08038

COAST POP TOP SUPPORT - WHITE

Give your pop top roof support when it is in the open position. Its telescopic mechanism makes it easy to use, and once the appropriate height is achieved, a simple twist locks it in position. Made from an aluminium tube with rubber caps on each end for a



250-03000

3 STAGE CAMPER LIFTER WITHOUT WINGS

Once you have successfully opened your Jayco camper trailer these lifters act as a support to keep your camper trailer in the 'open' position.

Specifications Compacted ext: 770mm Maximum ext: 2047mm



250-03100 COAST CAMPER ROOF SUPPORT POLE

Coast Camper Roof Support Poles are designed to provide additional support for your camper's roof.

Perfect for when your roof is up for long periods of time or if you have added additional load to your roof such as an awning. This product has the following great features:

- > Made from white powder coated lightweight aluminium
- > Rubber end caps for a non-slip fit
- > Can be trimmed down to suit a range of RVs.

Specifications Length: 1500mm Width: 22mm Length with Rubber End Caps: 1525mm Rubber End Cap Width: 35mm

250-03009 CAMPER LIFTER CHANNEL DOOR Door and surround to suit Jayco camper lifter channels.





coastrv.com.au



ALUMINIUM EXTRUSION

250-03010

PUSH RODS 66"

These strong, flexible push rods guide the roof of your camper trailer upwards as you wind the crank. They help to push the lifter arm up.

PLASTIC BED SADDLES

250-03020 PLASTIC BED SADDLE TO SUIT CAMPER



250-03022 PLASTIC BED SADDLE TO SUIT EXPANDA



TRULINE ALUMINIUM

250-02000

TRULINE ALUMINIUM WHITE 5M


Also known as Millard Series 80 Aluminium. This is a powder coated aluminium edging used to seal the joins of the exterior of your RV e.g. where the side wall meets the roof or the rear panel. (Has a 25mm lip to cover the roof or front/ rear).



250-02002 TRULINE ALUMINIUM CUSTOM MATT BLACK 5M



250-02004 TRULINE CLEAR ANODISED 5M



250-02006 TRULINE FLAT ALUMINIUM WHITE 31MM X 4.8M




250-02008 TRULINE FLAT ALUMINIUM BLACK 31MM X 4.8M



250-02010 TRULINE ALUMINIUM WHITE (J MOULD - NARROW) 22MM X 4.8M

250-02012 TRULINE ALUMINIUM BLACK (J MOULD – NARROW) 22MM X 4.8M



250-02014 TRULINE FLAT ALUMINIUM WHITE (NARROW) 22MM X 4.8M



250-02016 TRULINE FLAT ALUMINIUM BLACK (NARROW) 22MM X 4.8M



MOULD INSERT FOR 22MM TRULINE

Used mostly in the manufacturing process to cover external screw points and give an overall neater appearance. Available with an 18mm width.

250-02126 WHITE MOULD INSERT 100M ROLL

250-02136 WHITE MOULD INSERT 300M ROLL

250-02127 BLACK MOULD INSERT 100M ROLL 250-02137 BLACK MOULD INSERT 300M ROLL





Your Caravan Store with MORE !!

ALUMINIUM EXTRUSION

MOULD INSERT FOR 31MM TRULINE

Fits inside the Truline Aluminium to cover up any unsightly screws.

250-02128 WHITE MOULD INSERT 100M ROLL



250-02138 WHITE MOULD INSERT 250M ROLL



250-02130 BLACK MOULD INSERT 100M ROLL


250-02140 BLACK MOULD INSERT 250M ROLL



SAILTRACK

A solution to fixing one end of your roll out awning to the wall of your RV or the roof of your pop top. Alternatively, mount these vertically onto the walls of your RV enabling you to install an annexe room. Drilling is required to attach to the wall of the RV. Comes in two colours.

200-08100 SAILTRACK SINGLE SIDED 6M MILL FINISH



200-08102 SAILTRACK DOUBLE SIDED 6M MILL FINISH



200-08104 SAILTRACK SINGLE SIDED 6M WHITE



200-08105 SAILTRACK SINGLE SIDED 6M BLACK





SAILTRACK DOUBLE SIDED 6M WHITE

200-08106



SECTION

200-08107 SAILTRACK DOUBLE SIDED 6M BLACK



200-08110 SAILTRACK SINGLE SIDED 4.3M WHITE




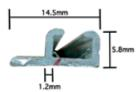
200-08112 SAILTRACK DOUBLE SIDED 4.3M WHITE



200-08129 TOP FIX CURTAIN TRACK 5M (MILL FINISH)

An anodised aluminium curtain track that comes pre drilled. Runners are not included.





coastrv.com.au



ALUMINIUM EXTRUSION

COAST ALUMINIUM CLADDING

COAST CP10 - DEEP VIOLETONE

Specifications

Sheet Thickness: 0.55mm Tolerance: 3005, H44 temper Top Finish: Polyester paint (25um thick) with and 80% applied. Bottom Finish: Grey primer paint (5-7um thick)



Part Number	Description
250-01130	ALUMINIUM SIDE CLADDING 6.1 X 0.315 Coast CP10 DEEP VIOLETONE WHITE.NO Plastic Film
250-01140	ALUMINIUM SIDE CLADDING 7.3 X 0.315 Coast CP10 DEEP VIOLETONE WHITE.NO Plastic Film
250-01150	ALUMINIUM SIDE CLADDING 8.0 X 0.315 Coast CP10 DEEP VIOLETONE WHITE.NO Plastic Film
250-01160	ALUMINIUM SIDE CLADDING 7.3 X 0.315 Coast CP10 CRYSTAL SILVER. NO Plastic Film

COAST CPSF10 - SHALLOW VIOLETONE



Part Number	Description
250-01230	ALUMINIUM SIDE CLADDING 6.1 X 0.315 Coast CPSF10 SHALLOW PROFILE V/WHITE.NO Plastic Film
250-01240	ALUMINIUM SIDE CLADDING 7.3 X 0.315 Coast CPSF10 SHALLOW PROFILE V/WHITE.NO Plastic Film
250-01250	ALUMINIUM SIDE CLADDING 7.3 X 0.315 Coast CPSF10 SHALLOW PROFILE V/WHITE.NO Plastic Film
250-01260	ALUMINIUM SIDE CLADDING 7.3 X 0.315 Coast CPSF10 CRYSTAL SILVER. NO Plastic Film

COAST NF10



Part Number	Description
250-01270	AALUMINIUM SIDE CLADDING 7.3 X 0.315 Coast NF10 WHITE. NO Plastic Film
250-01272	ALUMINIUM SIDE CLADDING 8.0 X 0.315 Coast NF10 WHITE. NO Plastic Film
250-01280	ALUMINIUM SIDE CLADDING 7.3 X 0.315 Coast NF10 SILVER GLASS. NO Plastic Film
250-01282	ALUMINIUM SIDE CLADDING 8.0 X 0.315 Coast NF10 SILVER GLASS. NO Plastic Film

COAST CP48



Part Number	Description
250-01320	ALUMINIUM ROOF SHEETING. 2.44 x 1.22 MT. Coast CP48. V/ WHITE.NO Plastic Film
250-01350	ALUMINIUM ROOF SHEETING. 2.44m x 1.22m STUCCO Coast CP48 no plastic film WHITE

COAST CPF3

Part Number

250-01330



250-01360 ALUMINIUM ROOF SHEETING. 2.44m x 1.22m STUCCO Coast CPF3 no plastic film WHITE

TAPE FOAM PVC SEALING

This general purpose foam tape is manufactured for use in applications requiring positive seals on irregular surfaces or when flex and conformability to tight radius curves are critical considerations.



- > Low density foam is easy to compress and conformable, but is still strong and resilient
- > Insulates against temperature, sound and vibration
- > Formulated from durable Poly Vinyl Chloride (PVC) for long service life.
- > Closed cell structure completely seals out air, moisture, light and dust when compressed at least 30%.

250-02500 GREY 6.4MM THICK X 12MM X 15.2M

250-02501 BLACK 6.4MM THICK X 12MM X 15.2M

250-02502 GREY 9.5MM THICK

X 12MM X 7.0M 250-02503 BLACK 9.5MM THICK

X 12MM X 7M

250-02504 GREY 12.7MM THICK X 12MM X 7.0M

250-02505 BLACK 12.7MM THICK X 12MM X 7M 250-02506 GREY 6.4MM THICK X 18MM X 15.2M

250-02507 BLACK 6.4MM THICK

X 18MM X 15.2M 250-02508

GREY 9.54MM THICK X 18MM X 7.0M

250-02509 BLACK 9.5MM THICK

X 18MM X 7M 250-02510

GREY 12.7MM THICK X 18MM X 7.0M

250-02511 BLACK 12.7MM THICK X 18MM X 7M

Your Caravan Store with MORE !!

LIPPERT SLIDE OUT ROOMS

THE LIPPERT RANGE



Exclusively available through Coast to Coast, Lippert present their ready-to-use in Wall Slide Out Systems, allowing Autralian manufacturers to provide more living space to RV consumers without compromising overall size. In order to provide greater flexibility, improved aesthetics and pricing, Lippert Slide Out Systems are no longer sold in kits. Individual components can now be ordered to suit your specific requirements and a list of parts and required quantities is now available. For your convenience it is still possible to order all the components that make up each of the superseded kits. Just let your friendly Coast to Coast sales team know the kit number and quantity required and we'll handle the rest.

Durable and Corrosion Resistant

Lightweight anodised aluminum resists rust better than systems with chains, cables and exterior mounting brackets.

More Space

Slide-Out mechanism fits inside the wall cavity leaving significantly more interior space. Other bulky systems require a slide room fascia to cover motor and pulleys.

Leak Free

The 50/50 power split ensures both slide room sides properly compress seals. Independent side

control allows different stroke lengths to compensate for bulb seals setting or wearing down unequally.

Lightweight

Lightest slide system on the market keeps overall RV weight down.

No Adjustments

The In-Wall Slide-Out System never needs complicated adjustments.

Smart Control Technology

Smart system continually monitors motors for safe operation, and stops the slide-out if an issue is detected.

Specifications

- > Each Slide Out System (per side) consists of: x1 Motor Drive, x2 Drive Gears and x1 Torque Shaft
- > Can be installed on RVs with a wall thickness of 25-38mm
- > Has a manual override function
- > Switch is mounted internally (to move room in or out)

Slide Out Room Kit 1 1478mm-610mm Slide Out Room Kit 2 1578mm-610mm Slide Out Room Kit 3 1678mm-610mm Slide Out Room Kit 4 1478mm-910mm Slide Out Room Kit 5 1578mm-910mm Slide Out Room Kit 6 1678mm-910mm Slide Out Room Kit 7 1978mm-910mm Slide Out Room Kit 8 1813mm-910mm





SECTION

LIPPERT SLIDE OUT ROOMS

CTC P/N	DESCRIPTION	QTY	UNIT	NOTE	D-SEAL METRE
	SLIDE OUT H COLUMN AND R	ACK			
250-05031	Lippert Slide Out H Column and Rack Only. 1478mm-610mm. V000293019		ea	1 per Kit	14
250-05033	Lippert Slide Out H Column and Rack Only. 1578mm-610mm. V000293020		ea		14
250-05035	Lippert Slide Out H Column and Rack Only. 1678mm-610mm. V000293021		ea		15
250-05037	Lippert Slide Out H Column and Rack Only. 1478mm-910mm. V000299431		ea		14
250-05039	Lippert Slide Out H Column and Rack Only. 1578mm-910mm. V000299432		ea		14
250-05041	Lippert Slide Out H Column and Rack Only. 1678mm-910mm. V000299433		ea		15
250-05043	Lippert Slide Out H Column and Rack Only. 1978mm-910mm. V000317788		ea		16
250-05045	Lippert Slide Out H Column and Rack Only. 1813mm-910mm. V000323782		ea		15
250-05047	Lippert Slide Out H Column and Rack Only. 911mm-889mm. V000355073	N/A			12
	CONTROLLER				
250-05100	Slide Out Room Controller. 211852		ea	1 per Kit	
	HARNESS		1		
250-05152	Lippert Slide Out 20' (6096mm) Harness for Controller to Motor. 229755		ea	2 per Kit	
	SWITCH				
250-05156	Switch (40 amp) with 4 Wire Pigtail for Slide-Out. 0187505		ea	1 per Kit	
	EXTERIOR T MOLD AND T MOLD COVERS	(BLAC	K/WHI	TE)	
250-05162	Aluminium T-Mold 1801 15' (4572mm) Black (Hole Punched). 0713833		ea	3 per Kit	
250-05164	Aluminium T-Mold 1801 15' (4572mm) Polar White (Hole Punched). 0713834		ea	3 per Kit	
250-05166	Plastic Corner Cover for Aluminium T-Mold White "700". 0713867		ea	4 per Kit	
250-05168	Plastic Corner Cover for Aluminium T-Mold Black "700". 0713866		ea	6 per Kit	
250-05170	Aluminium Angle 40mm x 25mm x 3mm x2400mm		ea	3 per Kit	
	RUBBER SEAL AND CORNER CU	JP SEA	L		
250-05172	Top Double Wiper Seal Black in 15' (4572mm) Length. 0713831		ea	1 per Kit	
250-05174	Bottom Single Wiper Seal Black in 15' (4572mm) Length. 0713836		ea	1 per Kit	
250-05180	Rubber "D" Seal Black (Sold per Metre). 0713835		Metres	Refer to "D-Seal" Column	
250-05176	Bottom Right Hand Corner Cup Seal Black. 0217506		ea	1 per Kit	
250-05178	Bottom Left Hand Corner Cup Seal Black. 0217505		ea	1 per Kit	
	FLOOR ROLLER			·	
250-05158	Slide Out Room Roller & Bracket 26mm. 217900		ea	6 per Kit	







NOTES

section 2

CAMPING EQUIPMENT (Product Group - 300)

Camping Accessories	060 - 063
Coast Fire Pits	064
Collapsible Homeware	065
Palm Drinkware and Kitchen Accessories	066 - 070

CAR ACCESSORIES

(Product Group - 350)

Towing Accessories	070 - 074
Towing Mirrors	074 - 076
Brake Controllers	077 - 079
CURT Towing Accessories	079 - 082
Tyre Pressure Monitoring	083 - 084
Lippert Swap Command Kit	085
Quick Fit Bike Racks	086 - 087
Carry Bikes and Accessories	088 - 091
Hayman Reese Hitches	092 - 093
Eaz Lift WDH and Accessories	094 - 097
Tips For Safer Towing	098 - 099
Throttle Controllers	100







CAMPING ACCESSORIES

COAST BLUE CAMP FURNITURE

300-00910

COAST BLUE CAMP CHAIR WITH SIDE BAG & TABLE - 120KG RATED

- > Folds down to a compact size for easy storage and carrving.
- > Come with high quality storage bag with carry handles and zips.
- > Features a locking mechanism for safety and stability.
- > Folding side table with cup holder and hanging storage bag.
- > Loading capacity: 120KG.

Specifications

Dimensions: 54x45x46/92 Frame: Φ 22mm, 30x15mm steel tube/powder coating Material: 600D polyester/PVC coating

300-00912 **COAST BLUE PADDED HI-BACKED CHAIR - 120KG RATED**

- > 120kgs max loading capacity.
- > Folds down to a compact size for easy storage and carrying.
- Features a comfortable foam padded seat, > headrest and backrest.
- > Fabric covers on aluminium armrest.
- > Lumbar support.
- > Invisible pocket on the top for carry bag storage.
- > Two side pockets.

Specifications

Dimensions: 65x45x50/95

Frame: Ф22mm steel tube/powder coating Armrest: 55*22mm Alu/powder coating Material: 600D polyester/PVC coating

300-00920 **COAST BLUE COLLAPSIBLE CAMP CUPBOARD - 30KG RATED**

- > Dual sided three-shelf flat folding cupboard.
- > Matt finished cupboard top can be used as a convenient table
- > Quick and easy to assemble in seconds, mesh rear to ventilation.
- > Easily folded into and packing away for carrying and storage.
- > Carry bag included.
- > Loading capacity: 30KG

Specifications

Dimensions: 84x50x80cm Frame: Φ19mm Alu. Tube/matt finish Material: 600D polyester/PVC coating





300-00922 **COAST BLUE TAILGATE CAMP**

- **TROLLEY 100KG RATED**
- > Multipurpose folding camp trolley with storage pockets
- > Carry all your gear to the camping or picnic spot with ease.
- > Rear of trolley folds down to accommodate oversized items
- > Tailgate doubles as a table with 2 cup holders.
- > Adjustable long handle to pull and direct the trolley with ease.
- > Large, lightweight wheels allow you to navigate almost any terrain.
- > Foldable to compact size for easy carrying and storage.
- > Carry bag included.
- > Loading capacity: 50KG

Specifications

Dimensions: 98.5x49x58cm Frame: Φ19mm, 25x12mm, 20x10mm steel tube/powder coating Material: 600D polyester/PVC coating

300-00930

COAST BLUE CAMP SHOE RACK - ORGANIZER BAG

- > Large hanging storage and organisation rack
- > 10 large storage compartments that are perfect for shoes and other belongings to keep them high and dry.



- > Large carry handle, reinforced eyelets and straps with fasteners for multiple hanging solutions.
- > Full storage compartment covering with dual zippers and storage clips

Specifications

Dimensions: 86x48x18 Material: 600D polyester/PVC coating

300-00932 **COAST BLUE TENT TIDY**

- VERTICAL ORGANIZER BAG

- > Vertical hanging storage bag for organising your belongings, keepings them clean and safe.
- > 8 small pockets (10w x 14h) 6 medium pockets (15w x 14h) and 2 large pockets (22w x 17h)
- > Reinforced eyelets and looped straps for multiple hanging solutions.

Specifications

Dimensions: 123x47x15 Material: 600D polyester/PVC coating



Your Caravan Store with MORE !!









CAMPING ACCESSORIES



CAMCO CAMPING ESSENTIALS

300-00100

RV COLLAPSIBLE BUCKET

Made from a rugged and watertight material, this bucket is the perfect size for RVing, camping and fishing. With an 11L capacity and opening up to 23.5cm tall, it takes up minimal storage space by folding to a compact 3.5cm when not in use. Comes with a convenient zippered storage bag.



300-01114 FOLDING SHOVEL Length: 61cm Folds to: 24cm

300-01122

300-01124

waterproof surface.

TENT PEG PULLER

VINYL TABLECLOTH

Dimensions: 132W x 213L (cm)

Has rounded edges and an easy to clean

CAMCO HAPPY HOUR FLAG This flag will let your friends know that



300-01100 LANTERN

HANGER Helps to keep bugs up and away from your campsite (lantern not included).





300-01108 12 EGG CARRIER



300-01110 LAUNDRY REEL

Has 21 feet (6.4m) of laundry line.



after a hard day at the RV park, you're ready to relax and enjoy the evening.

300-01132



300-01134 CAMCO TIPSY STIX

Holds a variety of beverages and snacks. Beverage holders lock in two ways for standard size beverages. Bonus snack holder holds bowls and plates. Great for outdoor parties and activities.









COAST TIE DOWN RANGE

COAST TIE DOWN RANGE

200-08019

COAST PREMIUM AWNING TIE DOWN KIT



The ultimate tie down kit to keep your awning safe and secure! It can help prevent damage to your awning caused by high winds and comes with

screw-in-pegs that can quickly be driven into the ground with ease thanks to the Power Drill Adaptor Socket.

Includes:

- > 2 x Large Alloy Screw In Peg 300mm
- > 2 x ABS Guy Rope Holders
- > 1 x Alloy Screw In Peg Power Drill Adaptor Socket 17mm
- > 2 x Reflective Glow Guy Rope with Spring and Runner
- > 2 x Tie Down Awning Clamps Stainless Steel

300-01200 LARGE ALLOY SCREW IN PEG WITH ABS GUYROPE HOLDER CLIP

- > The screw action grips into the soil for a safe and secure guy rope tie down point
- Comes complete with a guy rope holder clip to tie down your awning quickly and easily
- > Designed to suit the Power Drill Adaptor Socket (sold separately) that allows the screw to be quickly driven into the ground with ease

300-01209

ALLOY SCREW IN PEG POWER DRILL ADAPTOR SOCKET



- Designed to suit large alloy screw in pegs
- > Power Drill Adaptor Socket 17mm

300-01210 STD GUY ROPE SPRUNG WITH ALUM HANDLE - 2.6M

Complete with aluminium handle and heavy-duty spring, these guy ropes will keep the tension on awnings, gazebos, tent poles etc. > 6mm rope 2.6m long

> Heavy duty spring

> Aluminium runner



300-01212

REFLECTIVE GLOW GUY ROPE SPRUNG WITH ALUM HANDLE

- 3.5M

No more tripping and stumbling around the campsite at night with this reflective glow in the dark guy rope.

Complete with aluminium handle and

heavy-duty spring, these guy ropes will keep the tension on awnings, gazebos, tent poles etc.

- > 6mm Reflective glow in the dark rope 3.5m long
- > Heavy duty spring
- > Aluminium runner

300-01220 PAIR OF ROLL OUT AWNING TIE DOWN CLAMPS

Protect your roll out awning in all conditions with these stainless-steel tie downs. Simply fit over each end of the roller and locate the rear of the awning grove, add your guy ropes to the loops and secure to the ground.



GLO-X POWERLESS ILLUMINATION

Glo-X offers 'powerless illumination' and has been developed using the latest in light recycling technology. Due to its unique properties, Glo-X is ideal for use in areas where power is not readily available, but illumination is required.

300-01451

GLO-X 60MM ROUND MARKER

Glo-X Round Markers can be used for a wide range of applications including trailers, caravans, driveways, night guidance, fishing, boating, camping, post marking and safety markings. Easily attachable by a screw, rivet or bonding.



The Round Markers charge quickly with any form of powered or natural light and then illuminate for 10+ hours depending on light conditions. Applied to stairs or hidden obstacles during low light periods or in the event of a power failure. A Round Marker can add a personal touch of illumination to many products that will set you apart from others.

FULL LUMINANCE EFFECT IS BEST ACHIEVED IN TOTAL DARKNESS.

Applications

- > Trailer
- > Guy rope tent peg marker
- > Driveway / letterbox marker
- > Night guidance

Specifications Diameter: 60mm Thickness: 4mm Centre Hold Diameter: 5mm

- > Fishing, boating
- Camping
- > Post marking
- > Hazard safety marking

Your Caravan Store with MORE !!

GLO-X POWERLESS ILLUMINATION



300-01456

GLO-X 90 X 55MM SIGN TILE MARKER

Glo-X Sign Marker is easily locatable and encourages way finding and identification in low light situations. The size of a business card, this marker can be personally formatted into any symbol, wording or signage. Can be used for a wide range of applications including caravans, trailers, driveways, night guidance, fishing, boating, camping, emergency and personal identification, instructions and safety markings. The Sign Marker comes with a black marker pen to enable you to personalise the use and application of the signs.

FULL LUMINANCE EFFECT IS BEST ACHIEVED IN TOTAL DARKNESS.

Applications

- > Address and name marking
- Emergency equipment location marking



Specifications

> Personal notes

> Hazard awareness

> Preventative signage

Dimensions: 90 x 55mm Thickness: 2.5mm

300-01457

GLO-X 42MM ZIP MARKER 4PK

Glo-X Zip Marker will charge quickly with any form of powered or natural light and then illuminate for 10+ hours depending on light conditions.

Glo-X Zip Markers can easily connect to an existing zip. With a wide range of applications available including tents, backpacks, sleeping bags and clothing, this zip marker is essential for use when locating a zipper in a low level light situation as well as being a powerless long lasting personal safety indicator. The Glo-X Zip Marker will charge quickly with any form of powered or natural light and then illuminate for 10+ hours depending on light conditions.

FULL LUMINANCE EFFECT IS BEST ACHIEVED IN TOTAL DARKNESS.

Applications

- > Easily clipped onto an existing zip
- > Ideal for use when locating tent zips
- Perfect for backpacks, clothing and sleeping bag zips

Specifications

Length: 40mm Height: 10mm Thickness: 5mm



COAST CAMP N COOLER

300-06000

COAST CAMP N COOLER

The perfect way to store your cold goods when free camping, at the beach or picnicking. The 30L cooler includes dual folding wing tables to hold food and drink, two convenient mini-



camp chairs that clip under the table wings and folding carry handles and integrated wheels for easy maneuvering

Features

- > Portable 30L cooler with removable storage tray
- > Folding carry handles and wheels for ease of movement
- > Dual folding wing tables with folding support legs
- > Two folding mini-camp chairs that clip under table wings for easy storage.

Specifications

Folded Size: (L)55cm x (W)37cm x (H)41cm Extension Size: (L)100cm x (W)55cm x (H)41cm Chair Weight Rating: 89kg Chair Size: (H)26cm x (W)24cm x (D)22cm Weight: 9kg





COAST FIRE PITS

COAST FIRE PITS



Enjoy the cooler weather with the Coast to Coast Firepit. This portable steel firepit folds up for easy storage and allows you to setup a safe and cosy campfire in no time at all. Assembly requires no tools and takes just seconds, so you can enjoy the warmth of a fire without the hassle.

Made from 3mm BlueScope steel it comes standard with a 1.6mm Galvanised ember tray, optional grill and hot plate also available. The Coast Firepit is CNC Laser cut to precision for a perfect press fit assembly in seconds.

Features

- > Made from 3mm BlueScope steel
- > Perfect for the campsite and backyard
- > Laser cut carry handles
- > 1.6mm Galvanised ember tray
- > Assembly in seconds
- > Folds up for easy storage
- > Optional grill and hot plate also available
- > Australian Made

300-06001

COAST STEEL PORTABLE 400MM FIREPIT & EMBER TRAY KIT

300-06004 COAST STEEL GRILL PLATE T/S 400MM FIREPIT

300-06013 COAST STEEL PORTABLE 600MM FIREPIT & EMBER TRAY KIT

300-06014 COAST STEEL GRILL PLATE T/S 600MM FIREPIT





Your Caravan Store with MORE !!

COLLAPSIBLE HOMEWARE



TRAVELLERS TWIN PET BOWL

These travellers pet bowls feature folding legs that lock for space saving storage while on the road and height adjustment when in use.

The frame is made of ABS plastic, the bowls are removable stainless steel and the feet are silicone for grip. The top surface features a handy design that prevents food from spilling over or can be filled with water to create a moat keeping ants from reaching the bowls.

Specifications

Dimensions: (L)370mm x (W)195mm x (H)54mm (folded) Bowl diameter ea: 140mm x (H)40mm (500ml) Adjustable Height: 54 to 115mm Weight: 0.78kg

300-06100

TRAVELLERS TWIN PET BOWL - HEIGHT ADJUSTABLE -BLACK



300-06104 TRAVELLERS TWIN PET BOWL - HEIGHT ADJUSTABLE - GREY



COLLAPSIBLE HOMEWARE

300-02820 COLLAPSIBLE COAST DISH DRAINER

Folding dish rack, food grade. This dish drainer is ideal for all your kitchen straining tasks and its collapsible nature allows for easy, space saving.

Specifications Dimensions: 368 x 317 x 127 mm







RV KITCHENWARE

POLYSAFE DRINKWARE

Polysafe drinkware is guaranteed not to crack or shatter, is microwave, dishwasher and campsite safe and has a comfortable drinking lip. An economical solution in a classic design.

300-03000 VINO BLANCO GOBLET (250ML)



300-03002 CHAMPAGNE FLUTE (170ML)



300-03004 JASPER HIGHBALL TUMBLER (425ML)



300-03006 ESPRESSO CUP (250ML)



300-03008 JASPER HIGHBALL TUMBLER (285ML)



300-03010 DOUBLE JASPER TUMBLER (375ML)



300-03014 SPARKLING FLUTE (180ML)



300-03016 COLINS TUMBLER (270ML)



300-03018 COLINS TUMBLER (335ML)



300-03020 COLINS TUMBLER (425ML)



Your Caravan Store with MORE !!

PALM DRINKWARE



PALM PRODUCTS

Marc Newson Tritan Drinkware Collection

The Marc Newson Tritan Drinkware Collection is the result of a collaboration between designer Marc Newson, described as the most influential designer of his generation and the engineering and production skills of Robert Wilson and his team at Palm Products.

Their objective was to create the world's finest range of unbreakable drinkware which boasts the following features:

- > Guaranteed unbreakable and dishwasher safe for 10 years in private use and one year in commercial use.
- > Superior dishwasher stability the drinkware will not crack, break, scratch or go grey and will resist staining.
- > Non-slip base aids stability and acts as a coaster, protecting surfaces.
- > Stable, shorter shapes with well-weighted, wide bases.
- > Tumblers stack securely, saving space and preventing damage.

300-03600 WHISKY CUP WITH CLEAR BASE 285ML

300-03602 **HIGHBALL CUP WITH CLEAR BASE 425ML**

300-03604 WINE GLASS WITH CLEAR BASE 300ML

300-03606 FLUTE GLASS WITH CLEAR BASE 180ML



300-03608

WHISKY CUP WITH WHITE NONSLIP BASE 285ML

300-03610 **HIGHBALL CUP WITH WHITE NONSLIP BASE 425ML**

300-03612 WINE GLASS WITH WHITE NONSLIP BASE 300ML

300-03614

FLUTE GLASS WITH WHITE NONSLIP BASE 180ML



300-03616

WHISKY CUP WITH BLACK NONSLIP BASE 285ML

300-03618

HIGHBALL CUP WITH BLACK NONSLIP BASE 425ML 300-03620

WINE GLASS WITH BLACK NONSLIP BASE 300ML

300-03622

FLUTE GLASS WITH BLACK NONSLIP BASE 180ML



300-03624 WHISKY CUP WITH BLUE NONSLIP BASE 285ML

300-03626 **HIGHBALL CUP WITH BLUE NONSLIP BASE 425ML**

300-03628 WINE GLASS WITH BLUE NONSLIP BASE 300ML

300-03630

FLUTE GLASS WITH BLUE NONSLIP BASE 180ML



300-03632

WHISKY CUP WITH GREEN GLOW IN DARK NONSLIP BASE 285ML

300-03634 **HIGHBALL CUP WITH GREEN GLOW IN DARK NONSLIP BASE 425ML**

300-03636 WINE GLASS GREEN WITH GLOW IN DARK **NONSLIP BASE 300ML**

300-03638 FLUTE GLASS WITH GREEN GLOW IN DARK **NONSLIP BASE 180ML**





SECTION



PALM KITCHEN ACCESSORIES

300-03640

WHISKY CUP WITH VIVID BLUE NONSLIP BASE 285ML

300-03642

HIGHBALL CUP WITH VIVID BLUE NONSLIP BASE 425ML

300-03644

WINE GLASS WITH VIVID BLUE NONSLIP BASE 300ML

300-03646

FLUTE GLASS WITH VIVID BLUE NONSLIP BASE 180ML



300-03648 WHISKY CUP WITH CADMIUM ORANGE **NONSLIP BASE 285ML**

300-03650 **HIGHBALL CUP WITH CADMIUM ORANGE NONSLIP BASE 425ML**

300-03652 WINE GLASS WITH CADMIUM ORANGE **NONSLIP BASE 300ML**

300-03654

FLUTE GLASS WITH CADMIUM ORANGE **NONSLIP BASE 180ML**



SORONA PLATE AND BOWL RANGE

Sorona plates and bowls are guaranteed unbreakable in normal use. They are dishwasher and microwave safe as well as scratch and stain resistant. The collection stacks securely and efficiently for transport and storage. The sizes fit in typical galleys and RVs and are a suitable size for outdoor use.

- > The materials used are able to withstand dishwasher temperatures and chemicals.
- > Microwave Safe for Reheating
- > The tough surface is highly scratch and stain resistant.
- > High quality, safe, approved for food contact and sustainable.

300-03656

BOWL WITH BLACK NONSLIP BASE 15CM

300-03658 **MEDIUM PLATE WITH BLACK NONSLIP BASE 21CM**

300-03660

LARGE PLATE WITH BLACK NONSLIP BASE 25CM



300-03662 **BOWL WITH NAVY NONSLIP BASE 15CM**

300-03664 **MEDIUM PLATE WITH NAVY NONSLIP BASE 21CM**

300-03666 LARGE PLATE WITH NAVY NONSLIP BASE 25CM



300-03668 **BOWL WITH VIVID BLUE NONSLIP BASE 15CM**

300-03670 MEDIUM PLATE WITH VIVID BLUE NONSLIP BASE 21CM

300-03672 LARGE PLATE WITH VIVID BLUE NONSLIP BASE 25CM



Your Caravan Store with MORE !!

PALM KITCHEN ACCESSORIES



300-03674

BOWL WITH ORANGE NONSLIP BASE 15CM

300-03676 MEDIUM PLATE WITH ORANGE NONSLIP BASE 21CM 300-03678

LARGE PLATE WITH ORANGE NONSLIP BASE 25CM



THE PALM CAFFE CUP

The Palm Caffe Cup has a beautiful, tactile design and many distinctive features:

- > A leak-proof lid which clicks open and closed with a simple push.
- > The lid has a ceramic feel and both the cup and lid area are made from a non-absorbent material eliminating stains and odours.
- > A handy window showing how much is left in your cup
- > The cup and lid click apart for easy and thorough cleaning.
- > Dishwasher and microwave safe.
- > Allows a natural drinking action- the lid allows the liquid to flow as it would from a cup and has a wider opening for other contents such a soup.
- > Non-slip base and low centre of gravity for stability.

300-03680

MEDIUM CAFFE CUP BLACK WITH NONSLIP BASE 300ML

300-03682

MEDIUM CAFFE CUP VIVID BLUE WITH NONSLIP BASE 300ML

300-03684

MEDIUM CAFFE CUP ORANGE WITH NONSLIP BASE 300ML

300-03686

MEDIUM CAFFE CUP PURPLE WITH NONSLIP BASE 300ML



PALM TRITAN ALFRESCO DRINKWARE

Guaranteed unbreakable-made from super-tough BPA-free Tritan-this range of drinkware has the clarity of glass and dishwasher safe for 10 years.

300-03688

WHISKY CUP CLEAR 450ML

300-03690 HIGHBALL CUP CLEAR 550ML

300-03692 WINE GLASS CLEAR 350ML

300-03694 FLUTE GLASS CLEAR 200ML



PALM TRITAN HIKING DRINKWARE

The Tritan Hiking range from Palm is designed for easy storage and transport. Guaranteed unbreakable and dishwasher safe for 10 years (private use). This range is the perfect choice to take on bushwalks and on the road.

300-03696 WHISKY CUP 285ML

300-03698 HIGHBALL CUP 425ML

300-03700 WINE GLASS 260ML

300-03702 FLUTE GLASS 190ML









TOWING ACCESSORIES

PALM TRITAN FRIDGE JUG

The Palm Tritan Fridge Jug has many great features making it perfect for your RV, caravan and camping.

- > Drip-free spout the innovative v-shaped spout makes pouring a breeze as well as keeping ice cubes from falling into your glass.
- > The ergonomic handle is easy to hold with its large vertical grip section
- > The lid slides on easily yet locks when tipped.
- > Designed to fit standard fridge doors, the jug is not too high or wide.
- > Innovative design and production means there are no unsightly seam lines.

300-03704 FRIDGE JUG WITH CLEAR LID 1.3L

300-03706 FRIDGE JUG WITH WHITE LID 1.3L

300-03708 FRIDGE JUG WITH BLACK LID 1.3L

300-03710 FRIDGE JUG WITH BLUE LID 1.3L



PALM TRITAN SALAD BOWL

The Palm Tritan Salad Bowl with lid is a truly versatile item for your pantry. Unbreakable and dishwasher safe, this virtually airtight bowl can be used in many different ways, saving you precious storage space in your caravan or RV.

- > Salad bowl with lid keeps freshness in.
- > The lid on its own can be used as a serving tray.
- > The bowl can be used for all of your favorites such as chips, salad or fruit.
- > Flip the bowl over and it can be used with the lid as a base creating a covered cake tray.
- Once inverted the bowl can be used to cover serving plates for freshness and hygiene.

300-03712 SALAD BOWL WITH CLEAR LID 26.5CM

300-03714 SALAD BOWL WITH WHITE LID 26.5CM

300-03716 SALAD BOWL WITH BLACK LID 26.5CM

300-03718 SALAD BOWL WITH BLUE LID 26.5CM



TOW BALLS & ACCESSORIES

350-00018 ARK TOW BALL MOUNT & TOW BALL

The adjustable Ark Tow Ball Mount is designed to level your trailer and vehicle. It has five adjustable points and is suitable for 4x4s. Max Towing Capacity: 2500kg*



* The towing capacity of the Ark Tow Ball Mount may exceed the towing capacity of the tow bar or vehicle. Always refer to the manufacturers specifications regarding the towing capacity of your tow bar or vehicle.

350-00021 ARK BLACK SHIN PROTECTOR WITH TOW BALL COVER

Ensures that the tow ball cover is secured whilst towing, suitable for 50mm and 17/8" tow balls.



350-00022 3.5 TON, 50MM CHROME

PLATED TOW BALL Shank Size: 22.23mm Diameter x 51mm, Towing Capacity 3500kg



350-00024 3.5 TON, 50MM CHROME PLATED TOW BALL

Shank Size: 22.23mm Diameter x 62mm, Towing Capacity 3500kg



350-00026 2.5 TON, 50MM CHROME PLATED TOW BALL

Shank Size: 22.23mm Diameter x 80mm, Towing Capacity 2500kg



350-00028 2.0 TON, 25.4MM HI RISE 50MM CHROME PLATED TOW BALL

Shank Size: 22.23mm Diameter x 51mm, Towing Capacity 2000kg



Your Caravan Store with MORE !!

TOWING ACCESSORIES

REESE TOW VEHICLE ACCESSORIES

350-00040

RATCHETING CARGO BAR

Strong and easy to use, the Reese® Ratcheting Cargo Bar will keep your cargo secured in the ute tub, tray or boot. Fitted with rubber end pads it will also protect the vehicle from



scratches and metal contact.

The Ratcheting Cargo Bar extends from 102cm to 178cm, fitting most tub and cab chassis utes even fitting SUV or family wagon boots to keep the shopping and luggage where you need it most.

- > Helps prevent cargo from moving during travel
- > Universal fit extends from 102cm to 178cm
- > Padded ratcheting handle making comfortable tightening a breeze
- > Easy ratchet function to tighten means that installation is guick and easy > Rubber ends ensure that the vehicle is protected from scratches and
- cargo slippage

350-00042 SMALL TAILGATE PROTECTIVE PAD

> Simple installation and removal

- > Secures to tailgate with two attached straps with buckles
- > Top buckle strap secures cargo down to tailgate during transit
- > 600D weather resistant heavy duty fabric with a heavy duty foam core
- > Pad measurement 45cm x 22cm



350-00044 LARGE TAILGATE PAD

- > Universal fits most medium and larger size tailgates
- > Pad measurement 135cm x 70cm
- > Added cushioning and protection
- > Rainproof tarpaulin material
- > Three straps wrap around tailgate and secure with three buckles
- > Additional hook and loop straps secure cargo to the pad
- > Flap in centre of pad allows tailgate handle access
- 600D weather resistant heavy duty fabric with a heavy duty foam core



Coast to Coast

350-00046

TARP CLIPS 4 PC JAR Need to anchor your tarp, awning or tent but don't have any usable eyelets?

Reese® Tarp Clips are the answer, made with high impact resistant plastic; the Tarp Clips provide hook anchor points to replace torn eyelets or to add additional anchor points where needed. They are ideal for



SECTION

securing canopies, tarps, awnings, tents, covers and much more.

The vice-like gripping power keeps your tarp in place to keep your gear safe and secure from the elements. Sold in a handy-to-store container, the Tarp Clips are ready when you are.

- > Made of high impact resistant material that will not damage tarps or canopies
- > Ideal for securing tarps, canopies, awnings, tents, covers and much more
- > Heavy Duty and crack resistant
- > Vice-like gripping power
- > Easy to tighten, easy to release
- > Comes in a handy reusable container for storage; you'll never have to hunt around for them in your toolbox or bag again

350-00048 **HITCH PIN LOCK & 3.6M** CABLE

Prevent theft and lock your equipment, prefect for ute trays, trailers, caravans, roof and bike racks. Lock your cargo with ease



- > Stays on while towing
- > Braided steel for strength and flexibility
- > 3.6m vinyl coated 10mm cable
- > Corrosion resistant

350-00050

CHROME CLIP-ON TOW BALL COVER

Protect your clothing from grease, clips on securely thanks to the spring clip inside, suits 50mm & 47.63mm (17/8") tow balls.



350-00052

BLACK SOFT PVC TOW BALL COVER

Protect your clothing from grease, fits securely thanks to the moulded shape, suits 50mm & 47.63mm (17/8") tow balls.



coastrv.com.au



2

TOWING ACCESSORIES

350-00054 BLACK CLIP-ON TOW BALL

COVER Fits securely thanks to the spring inside, suits 50mm & 47.63mm (17/8") tow balls.



350-00056 TOW BALL BUDDY COVER & SHIN PROTECTOR

Enhance the look of your tow bar and keep your shins out of trouble with the ark tow ball buddy.

- > Clip on chrome cover
- > Covers ball and ball mount
- > Soft shin protector
- > Suits 50mm and 17/8" tow balls

350-00060 HAYMAN REESE HITCH STEP

Designed to stay in place whilst towing, the Hitch Step mounts over your tow ball. Three simple steps is all it takes to assemble your step onto the towbar's tow ball mount. The step features a high grade aluminium body with machine cut

non-slip tread, making it corrosion resistant and giving extra grip for those slippery situations.

- > Easy to install, 4 bolts and you're done
- > Fits virtually any towbar, with a flat sided tow ball mount
- > Aluminium construction that is light-weight, corrosion resistant and looks great on the back of your car
- > High-grip non-slip step, keeping you safe in the wet
- > Raised upper lip to prevent you sliding off
- > Ideal for boat owners, helps keep your feet dry when launching or retrieving your boat

Specifications

Weight Capacity: 120kg Length: 355mm Width: 75mm

350-00070 BLACK SHIN PROTECTOR

No more bruised shins. Made from soft rubber the shin protector fits securely over the tow bar goose neck.



SHACKLES

The current standard applying to shackles is AS 2741-2002, however this standard does not specifically cover the use of rated shackles in an application such as attaching a trailer to a tow bar. This standard covers the use of shackles for lifting purposes.

The Caravan Industry Association of Australia's recommendation is that a shackle meeting the requirements of AS 2741-2002 be used to secure rated safety chains up to 3500kg capacity.

Suitable shackles have the following specifications:

- > Meet the requirements of AS 2741-2002
- > Shackle grade is "S" or "6"
- > Working load limit (WLL) is 1000kg
- > Shackle diameter is 10mm
- > Either "bow" or "dee" shackle design is suitable, although it is noted that the "bow" design provides greater angular displacement

A significant detail to understand is that the breaking load of a shackle is generally six times the working load limit." Source: RVMAP Technical Alert – D-Shackle Confusion Resolved, 20.10.2014

450-05000

DEE SHACKLE GALVANISED 8MM (5/16")

Not to be used with safety chains as this is a general purpose shackle.



450-05002 DEE SHACKLE GALVANISED 8MM (5/16")

Rated to 0.75t

450-05010 DEE SHACKLE GALVANISED 10MM (3/8")

With a working load rating of 320kg and a proof load rating of 640kg. Not to be used with safety chains as this is a general purpose shackle.



450-05012 DEE SHACKLE GALVANISED 10MM (3/8") Rated to 1t



Your Caravan Store with MORE !!





TOWING ACCESSORIES



450-05020

DEE SHACKLE GALVANISED 12MM A working load rating of 520Kg and a proof load

rating of 1040Kg. Not to be used with safety chains as this is a general purpose shackle.



450-05022 DEE SHACKLE GALVANISED 11MM (7/16'') Rated to 1.5t



450-05024 DEE SHACKLE GALVANISED 13MM (1/2") Rated to 2.0t



HAND BRAKE SPARES

450-05050 HAND BRAKE WIRE CABLE 4mm x 10m length



450-05060 HAND BRAKE CABLE ADJUSTER (With Pulley)



450-05070 HAND BRAKE CABLE CLIPS



450-05080 BRAKE CABLE PULLEY



ALKO COUPLINGS

450-05110 2000KG 2-HOLE SNAP ON COUPLING WITH BALL ADJUSTER

Zinc plated surface, ball to first centre.



Specifications Mounting Hole: 101.6L x 13.5W (mm) Hole: 77mm

450-05120 3500KG ELECTRIC COUPLING

WITH HAND BRAKE A zinc plated coupling that is simple to attach to the tow ball.

Specifications Mounting Hole: 182.5L x 55W (mm) Diameter: 13.5mm

450-05130 2000KG MECHANICAL OVERRIDE COUPLING (NO PLATE)

A zinc plated coupling that is suited to 50mm ball types.



Specifications Mounting Hole: 184L x 54W x 13.5 Diameter (mm) Diameter: 137mm

450-05140 BRAKE PLATE FOR MECHANICAL OVERRIDE COUPLING Has a painted surface.



Specifications Mounting Hole: 184L x 54W x 13.5 Diameter (mm)

450-05146

ALKO AKS TOW BALL RETENTION PLATE AKS anti-rotation 50mm tow ball plate for lug type tow bar 75mm wide.







TOWING MIRRORS

450-05147

rise tow ball (black).

ALKO AKS HIGH RISE 50MM TOW BALL AKS anti-rotation 50mm high



450-05150 HYDRAULIC CONVERSION WITH 3/4" MASTER CYLINDER

Converts mechanical couplings to hydraulic couplings (a more reliable braking system), suited for vehicles with a hydraulic drum/ brake set up, zinc plated.



TOWING MIRRORS

350-00330 TOWING MIRROR REPLACEMENT PLASTIC BUCKLE



MILENCO TOWING MIRRORS

350-00402 MILENCO FALCON MIRRORS

Lightweight and strap free, these Falcon mirrors feature an aerodynamic head to limit vibration whilst towing. They're super easy to attach to your vehicle's existing side mirrors, simply position the rubber grips onto your side mirror and tighten the thumb wheels accordingly. The convex mirror head is adjustable to maximise your tow vision. The Falcon comes with a handy storage bag and is suitable for use on most 4WD's and vans e.g. Nissan Navara. Sold in pairs.





Specifications Mirror Head: 220W x 140H (mm) Arm: 420mm

350-00403 MILENCO GRAND FALCON CONVEX TOWING MIRROR (TWIN PACK)

The Grand Falcon Mirror offers a new design utilising a similar operation as the Milenco Grand Aero Mirror, but with using only a single thumb screw



on each clamp for quick and easy fitting with a larger head, giving maximum field of view. Typically the larger field of view will show the roof, down to the wheels on the towed caravan/trailer.

Fitting is extremely simple with a single screw that clamps both the car mirror and the arm at the same time.

350-00405 MILENCO AERO 3 XXL WIDE CONVEX MIRROR (TWIN PACK)

The Aero Extra Wide Mirrors and Grand Aero Extra Wide Mirrors are the same as the Aero 3 Mirrors



and the Grand Aero 3 Mirrors. This mirror has longer arms for wider caravans, RV's or travel trailers, the Extra Wide Mirrors are only available in convex.

This enables users to have a better field of vision, particularly in instances when they have a narrow car and a wide caravan.

Your Caravan Store with MORE !!

TOWING MIRRORS



350-00407

MILENCO GRAND AERO 3 EXTRA WIDE CONVEX TOWING MIRROR (TWIN PACK)

The Aero Extra Wide Mirrors and Grand Aero Extra Wide Mirrors are the same as the Aero 3 Mirrors and the Grand

Aero 3 Mirrors. These mirrors have longer arms for wider caravans, RV's or travel trailers, the Extra Wide Mirrors are only available in convex.

The arm is approximately 41cm, as opposed to the Aero standard arm of 31cm.

This enables you to have a better field of view particularly when you have a narrow car and a wide caravan.

350-00408 MILENCO FALCON SUPER STEADY TOWING MIRROR (TWIN PACK)

The Falcon Super Steady Mirrors are quite simply the best budget mirrors money can buy.

These Mirrors are in a completely different league of engineering quality and design to other budget Mirrors. These Mirrors are superior in every way and fit easily to all vehicles. They are completely compliant with the very latest vehicle safety regulations and are approved to the new 04 series of approvals.

350-00413

MILENCO MGI SAFETY TOWING MIRROR CONVEX SINGLES

This mirror is ideal for those who tow occasionally. The MGI - Milenco Safety Mirrors are simple to fit, but more importantly, they meet all the latest

Safety Regulations for Towing Mirrors. The tensioning straps and handles means they can be adjusted to fit most typical traditional car mirrors. Sold in singles



MILENCO TOWING MIRRORS SPARES

350-00411 MILENCO REPLACEMENT AERO PADS (2 PER PACK)



350-00412 MILENCO AERO MIRROR HEADS CONVEX



350-00414 MILENCO AERO EXTRA WIDE ARMS PAIRS



350-00415 MILENCO AERO GRAND MIRROR HEADS FLAT



350-00416 MILENCO AERO GRAND MIRROR HEADS CONVEX



350-00419 MILENCO AERO CLAMPS







TOWING MIRRORS

REICH TOWING MIRRORS



Reich made quite a name for themselves when they developed the Move Control Series of caravan movers. Now these innovative Germans have produced a range of towing mirrors designed to give you a vibration free, hassle free & obstruction free towing experience. They feature a turn knob which controls the length of the straps, ensuring maximum tightening security onto the existing car mirror.

350-00600 REICH EXCELLENT VIEW TOWING MIRROR

The pioneer in the Reich Mirror Series, adjustable clip on mirror suitable for vans, 4x4's, motor homes etc, rigid construction minimizing vibration, has rubber suckers to protect your cars mirror, has a large 20 x 13(cm) convex mirror. Sold singularly.



350-00610 REICH HANDY MIRROR

XL Features positive adjustable straps with quick release, has an adjustable mirror head, the jointed arms allow for installation

on large size vehicle mirrors, has a large 20 x 13cm convex mirror. Sold singularly.

350-00620 REICH HANDY MIRROR XL EXTENDED

Same features as the XL mirror above but has longer arms making it suitable to tow wider & longer caravans. Sold singularly.



350-00640 REICH SPEEDFIX MIRROR

The name says it all! The Speedfix is a clip-on mirror with a patented rod end. The innovative fastening system, in conjunction with a semi-flex arm, ensures suitability with most 4WD and car mirrors. The rigid design and aerodynamic head ensures a vibration-free towing experience. Comes with a carry bag and is sold in pairs.

Specifications Mirror Head: 220W x 120H (mm) Arm: 350mm





Your Caravan Store with MORE !!

BRAKE CONTROLLERS



350-01218

HAYMAN REESE COMPACT IQ PROPORTIONAL BRAKE CONTROLLER

The Compact IQ is the 'proportional' version of the 'time-activated' Compact brake controller (part number 350-01216 above). The Compact IQ encompasses minimalism, thanks to its super easy plug and play installation. Two dials are left on the dashboard facilitating easy operation, while the actual controller is installed behind or under the dashboard. Suitable for use with 1-3 axles, it includes a 'boost' function to give the driver the ability to set a minimum braking power. An LED





indicator (one of the dials on the dashboard) constantly shows the status of the braking system. The Compact IQ is fully compatible with Electronic Stability Control systems and comes with a Hayman Reese 3yr warranty.

350-01232 TEKONSHA #9030 VOYAGER 12V BRAKE CONTROL

The Voyager has recessed controls which protect the gain and level settings from accidental readjustment. Its internal sensor measures the amount of deceleration and sends the required amount of power to the trailer brakes. Its circuitry ensures minimum



interference with other electronic systems such as ABS & cruise control. The Voyager has the traditional 4-wire hook up and comes with a U-shaped bracket for permanent installation. The LED display shows a complete circuit when green and as power (whether manual or automatic) is applied, it will change colour. Suitable for single and double axle trailers.

350-01238 TEKONSHA PRODIGY P2 12V BRAKE CONTROL

Suitable for 1 - 4 axle trailers, the Prodigy P2 is a proportional style brake controller. It is designed to work in with electronic-overhydraulic brake systems and has numerous mounting options, incorporating 360 degree vertical rotation. The Prodigy P2 adjusts itself to the terrain as you drive, making it especially handy when reversing into tough spots. It works proportionally in reverse, with the ability to disable itself when it is not needed. The "boost" feature gives users the ability to apply more braking power when towing heavier trailers/ horse floats, which also gives you more control. When not being used, the Prodigy P2 can be easily disconnected allowing for storage elsewhere.



Specifications Weight: 590g Dimensions: 76H x 114W x 267L (mm)

350-01250 TEKONSHA BREAKAWAY SWITCH (2010)

For trailers over 2000kg (Gross Trailer Mass) it is a requirement that a mechanism is in place in the event



that if the trailer and tow vehicle separate accidentally, the trailer brakes are applied at full power for at least 15 minutes. One way to combat this is with a breakaway switch which sets the trailer brakes in case the trailer breaks away, however this is not to be used as a parking brake. Made from nylon with a weldable tab.

350-01260 TEKONSHA SHUR-SET III BREAKAWAY KIT

Kit includes a 5A battery with lockable case and nylon breakaway switch and only weighs 2.5kg.



Specifications Dimensions: 15.9L x 16.2W x 21.6H (cm)





BRAKE CONTROLLERS

350-01274 BREAKSAFE REMOTE BATTERY MONITOR

To be used in conjunction with the Breaksafe 6000 (part #350-01280 below), this remote monitor is fitted to the tow vehicle and checks the



charge condition of the Breaksafe battery each time the brakes are applied. If the battery is low, a red light will be visible on the front panel of the monitor and a buzzer will sound.

Specifications

Dimensions (mm): 63W x 22H x 49L

350-01276

BREAKSAFE BATTERY A maintenance free and rechargeable sealed lead acid (SLA) battery. 12V, 7AH.



350-01280 BREAKSAFE BREAKAWAY SYSTEM 6000

The Breaksafe 6000 is suitable for use in caravans, trailers & horse floats. It is compact & easy to install

&, has easy access to the battery compartment for servicing. Its lead acid battery as well as the internal circuit board case is enclosed offering better resistance to water. Suits all electric brakes & is charged using your vehicle's battery.

BREAKSAFE ACCESSORIES

350-01283 BREAKAWAY SWITCH WITH COIL CABLE

The Breaksafe Breakaway Switch now comes with a new coil cable and stainless steel quick release clip for easy connection to your towing vehicle. This also makes the connection to the tow vehicle much neater. The coil cable stretches to



1.2mts for connection to the tow vehicle and will compress to 100mm when disconnected.

350-01285 BREAKAWAY COIL CABLE

WITH PIN AND RELEASE CLIP Suitable for Breaksafe Breakaway switches

only, this option is available if you already have a Breaksafe Breakaway Switch.



TEKONSHA PRODIGY SPARE PARTS

350-01300 TEKONSHA PRODIGY MOUNTING BRACKET

350-01310 TEKONSHA PRODIGY POCKET MOUNT KIT

350-01320 TEKONSHA PRODIGY HARNESS KIT

Your Caravan Store with MORE !!

BRAKE CONTROLLERS



TOW SECURE BREAKAWAY KITS

350-01406

TOW SECURE TS2000 BREAKAWAY CONTROL + HARNESS WITH TEKONSHA SWITCH



The Tow Secure TS2000 automatically applies the trailer brakes and the trailer stop lights in the event that the

trailer separates from the tow vehicle. The TS2000 uses the battery in your RV as its source of energy storage meaning that without an internal battery it is nice and compact. It features a 5m wiring harness to connect to the RVs battery which it will not draw power from while on standby

It has a wireless receiver which is housed on the dash so that the driver can monitor the battery status via LED and audible alarms. The control module performs a 'self-test' every time the tow vehicles' engine is started to ensure everything is operable and whilst towing. The control module can be paired with multiple wireless receivers - this may be required if the same trailer is towed by different vehicles.

> Reduced size thanks to no internal battery

- > No power draw while on standby
- > 5m Wiring Harness
- > Power indicating LED

350-01500

TOW SECURE CHARGER

Input: 100/240VAC ~ 50/60Hz Output: 15VDC ~ 1A Max.



350-01502 TOW SECURE RECEIVER ONLY



CURT BRAKE CONTROLLER'S

350-01340 CURT TRIFLEX™ BRAKE CONTROLLER

The TriFlex[™] proportion-based brake controller features a compact size, a digital display and the ability to manage up to eight brakes at a time.



- > Triple-axis, motion-sensing accelerometer for highly responsive, smooth stops
- > Third axis provides dynamic power adjustments when going up or down a hill
- > Nine levels of sensitivity adjustment for varying loads or driving conditions
- > User-selectable power output and trailer brake light activation
- > Automatic levelling and calibration eliminate setup requirements
- > The digital display shows power adjustments in 0.1 increments
- > Built-in reverse-polarity and short-circuit protection
- > Compatible with low-volt, PWM, ABS, cruise control and electric over hydraulic
- > Mounts at various angles, above or below the dash, to increase usability
- > Auto sleep mode prevents battery drain after five minutes of idle time
- > Equipped with a quick plug for fast, easy installation
- > Includes mounting hardware

350-01342 CURT SPECTRUM BRAKE CONTROLLER - DASH MOUNT

Powerful, precise braking operation in an extremely simple and subtle design, dashmounted inside your vehicle.

- Controls all brake settings with a simple push-button rotary knob
- > Clean, dash-mounted, OEM-style user interface with 10 tri-colour LEDs
- > The main module can be mounted out of sight
- > Motion-sensing accelerometer for highly responsive, smooth stops
- > Easily accessible manual override with the press of a button
- > Features two installation options: drill mount or surface adhesive mount
- > User-selectable power output and trailer brake light activation
- > Automatic levelling and calibration eliminate setup requirements
- > Equipped with a guick plug for easy, plug-and-play installation
- > Operates 2-8 trailer brakes at a time (1-4 axles)
- > Built-in reverse-polarity and short-circuit protection
- > Compatible with low-volt, PWM, ABS, cruise control and electric over hydraulic
- > Tow vehicle 'low voltage' and trailer disconnect indicators
- > Includes mounting hardware
- > Knob outside diameter is 48mm







TOWING

350-05232

SECURELATCH™ PINTLE HOOK

The CURT SecureLatch pintle hook is fast and easy to adjust, featuring an auto-locking system and rated to 13,500kg. For use with the RebellionTM XD Pintle Mount Attachment.



- > Auto-locking system secures primary latch without manual coupling required
- > Cupped hook tightly holds pintle ring fore and aft to reduce chucking and noise
- > Built-in backplate helps position pintle ring for easier hookup
- > Fits SecureLatch pintle mounts with a slotted plate (sold separately)
- > Quick, easy, one-tool height adjustments no disassembly required
- > Integrated, intermediate safety chain hangers keep chains off the ground
- > Rated for 13,500kg gross trailer weight and 2720kg vertical load
- > Couples to pintle rings with a 2-1/2" or 3" inside diameter
- > Cast iron construction is austempered for superior strength and wear resistance
- > Battleship grey finish for excellent exterior durability
- > Bright zinc-plated hardware for corrosion resistance (mount bolts not included)
- Limited lifetime warranty (one-year finish, one-year parts)
- SecureLatch pintle mount and bolts required for installation (sold separately)
- Safety pin must be installed before towing

350-50000 CURT REBELLION™ XD BALL MOUNT

Dynamic, adaptive suspension ball mount featuring ShockDrop™ technology.



- > Dynamic, adaptive suspension ball mount featuring ShockDrop technology
- > Dampens jerking and jarring from bumps and potholes for smoother towing
- > Cushioned isolator reduces rattling and vibration for a more comfortable ride
- > Increases driver control by reducing the tendency for trailer sway
- > Improved trailer control during events of sudden braking
- > Virtually maintenance-free with no airbag or bearings to service
- > Minimises stress on tow vehicle's suspension and brakes for extended longevity
- > Lighter-weight design for less stress on the trailer hitch receiver
- > Adjustable, six-position head for precise levelling with different trailers
- > 152mm maximum drop (shank cannot be flipped)
- > Cast steel construction for dependable towing power
- > Textured, dark grey teridium finish for a premium look on your vehicle
- > Tested and rated to 4500kg/450kg
- > Fits 50mm Square Hitch (Class 4)

350-50002 REBELLION™ XD TONGUE ATTACHMENT (50MM TOW BALL)

7/8" hole to accept a 50mm tow ball. Mounts onto CURT Rebellion™ XD Adjustable Ball Mount.



- > Mounts onto CURT Rebellion XD Adjustable Ball Mount
- > 7/8" hole to accept a 50mm tow ball
- > Constructed from cast steel for optimum strength
- > Protected by a dark grey teridium powder coat finish
- > Weight capacity: 3500kg/350kg

350-50004

REBELLION™ XD TONGUE ATTACHMENT (70MM TOW BALL)

1-1/4" hole to accept a 70mm tow ball. Mounts onto CURT Rebellion™ XD Adjustable Ball Mount.

- > Mounts onto CURT Rebellion XD Adjustable Shank
- > 1-1/4" hole to accept a 70mm tow ball
- > Constructed from cast steel for optimum strength
- > Protected by a dark grey teridium powder coat finish
- > Weight capacity: 4500kg/450kg

350-50006 REBELLION™ XD PINTLE MOUNT ATTACHMENT

Accepts any CURT mount-style pintle hook or ball and pintle combination hitch. Mounts onto CURT Rebellion™ XD Adjustable Ball Mount.



- > Mounts onto CURT Rebellion XD Adjustable Shank
- > Accepts any CURT mount-style pintle hook or ball and pintle combination hitch
- > Integrated rubber dampener for enhanced vibration resistance
- > Constructed from cast steel for optimum strength
- > Protected by a dark grey teridium powder coat finish
- > Standard pintle plate holes spaced 84mm wide by 31mm high
- > Weight capacity limited to Rebellion XD ball mount
- > Includes four bolts to mount the pintle hitch (Rebellion XD sold separately)

350-50010 REBELLION™ XD TONGUE & HITCH LOCK SET

This lock set for the Rebellion™ XD ball mount provides enhanced security for your towing setup. The unique, integrated design fits all CURT Rebellion XD accessories.



- > Lock set secures both Rebellion XD tongue and shank
- > Locks replace standard clips and hitch pin for increased security
- > The unique, integrated design fits all CURT Rebellion XD accessories
- > Easy-to-operate, 1/4-turn lock activation
- > Locks keyed alike for convenient one-key operation
- > Cast aluminium accessory lock for superior weather resistance
- > Stainless steel hitch lock for lasting rust resistance
- > Includes two locks and two keys

350-51000 CURT 5/8" TOW HITCH PIN WITH

- CLIP SET
- > 15.8mm diameter pin fits 50 Square Hitch (Class 4)
- > Secures ball mounts and other receiver tube inserts
- > Bent handle for an easier grip





TOWING



350-51002 CURT 5/8" GROOVED TOW HITCH PIN WITH CLIP SET

- > 15.8mm diameter pin fits 50mm Square Hitch (Class 4)
- > Secures ball mounts and other receiver tube inserts
- > Grooved pin allows clip attachment at any angle
- > Protected by a durable zinc-plated finish

350-51010 CURT 5/8 IN RIGHT ANGLE LOCKING TOW HITCH PIN

> 15.8mm diameter pin fits 50mm Square



- Hitch (Class 4)
 > Right-angle design with swivel head for easier access
- > Protected by a durable chrome-plated finish
- > Easy-to-operate, 1/4-turn lock activation
- > Watertight dust cap prevents internal corrosion
- > Includes two keys for added convenience

350-51012 CURT 5/8 IN DOGBONE LOCKING SS TOW HITCH PIN



- > 5.8mm diameter pin fits 50mm Square Hitch (Class 4)
- > Stainless steel construction for lasting rust resistance
- > Easy-to-operate, 1/4-turn lock activation
- > Watertight dust cap prevents internal corrosion
- > Includes two keys for added convenience

350-51014 CURT 5/8 IN DOGBONE CHROME LOCKING TOW HITCH PIN



- > 15.8mm diameter pin fits 50mm Square Hitch (Class 4)
- > Protected by a durable chrome-plated finish
- > Easy-to-operate, 1/4-turn lock activation
- > Watertight dust cap prevents internal corrosion
- > Includes two keys for added convenience

350-52000 CURT TRUTRACK™ WEIGHT DISTRIBUTION HITCH WITH SWAY CONTROL



TruTrack™ weight distribution hitches with sway control are one of the most advanced weight distribution hitches on the market.

- > Integrated sway control actively resists sway and levels the vehicle and trailer
- > Welded head with cast pieces provides solid spring bar attachment
- > Uses spring & cam system with hardened components, instead of metal friction
- > Adjustable brackets provide fixed support unlike spring bar chain models
- > Brackets use friction to resist lateral movement, replacing a sway control

350-53000

ROCKERBALL™ 50MM CUSHION HITCH TRAILER BALL

As your trailer passes over bumps and potholes, it produces all kinds of vibrations, jolting, chucking and noise. With a traditional metal-on-metal connection, these annoyances are directly transferred to your tow vehicle,



making your ride noisy, uncomfortable and taking a toll on your towing system.

The CURT RockerBall[™] trailer ball provides improved comfort and enhanced control while towing, featuring our unique ShockDrop[™] technology. An integrated cushion isolator allows this hitch ball to turn a standard ball mount into a cushion hitch with anti-rattle capabilities.

- > Dynamic trailer ball featuring ShockDrop technology
- > Dampens jerking and jarring from bumps and potholes for smoother towing
- > Cushioned isolators reduce rattling and vibration for a more comfortable ride
- > Reduces shock loads to the vehicle during sudden braking or acceleration
- > Minimizes stress on tow vehicle's suspension and brakes for extended longevity
- > Retrofits onto most existing ball mounts to improve current towing experience

350-52500

CURT SWAY CONTROL KIT

CURT Sway Control Kit is adjustable and easy to install. It comes with a sway unit, a trailer-mounted attachment ball, and bolts, a hitchmounted attachment ball, a weld-on



tab, a mount reinforcement plate, and attachment clips.

Though a weight-distribution hitch is not an ideal solution for trailer sway on its own, CURT weight distribution hitches are made to be combined with a sway control unit and many are available with sway controls included for a complete package.

- > Features adjustment bolt to accommodate different load sizes
- > On/Off handle makes it easy to engage or disengage sway control as needed
- > Two sway control units are recommended for larger trailers
- > Compatible with most A-frame trailers (bolt-on bracket included)
- Includes sway control unit, trailer-mounted attachment ball & bolt, hitchmounted attachment ball, weld-on tab to adapt for left-hand use or for use without weight distribution hitch, mount reinforcement plate and attachment clips.





CURT CARGO BAGS

350-00030 CURT TRAILER BALLS

CURT Trailer Balls are designed for strength, ease of use, and ultimately, to get you to your destination without hassle.

These tow balls are an excellent extension of your class 3 or class 4 trailer hitch and ball mount, and are the ideal choice for most pickup trucks and SUVs (NOTE: Never exceed the lowest weight capacity of any towing component; i.e. the vehicle, hitch, trailer, etc).

To give you peace of mind while towing to that next destination, we also carefully test our trailer balls and ensure that each one meets U.S. VESC specifications.

> Fine threads for superior hold

- > Chrome-plated finish
- > Zinc-plated hardware
- > VESC tested for safety

450-00500 CURT WHEEL CHOCK SET (UP TO 17" WIDE WHEELS)



- > Perfect for adding safety during vehicle maintenance
- > Compatible with wheels up to 17" wide
- > Raised tread offers a better grip on the wheel
- > Saw-tooth edges on the base provide solid traction on the ground
- > Constructed from durable plastic
- > Always to be used with vehicle brake
- > Not for commercial use



CURT CARGO BAGS

CURT cargo bags are the ideal way to keep your belongings well protected from water, dirt, road grime and even wind damage, all while being easy to manage and perfectly fitted for a CURT cargo carrier or roof basket. Unlike other cargo bags that use a thin vinyl material, our cargo bags are made from a thick UV-resistant vinyl and have welded seams to be highly waterresistant. Thick, 1" wide polypropylene straps keep the bag firmly attached to the carrier and ensure your belongings will not jostle around.

400-04400 CURT CARGO BAG WEATHER-RESISTANT VINYL 1422 x 457 x 533mm



400-04402 CURT CARGO BAG WEATHER-RESISTANT VINYL 1422 x 558 x 533mm



400-04404 CURT CARGO BAG WEATHER-RESISTANT VINYL

WEATHER-RESISTANT VINYL 965 x 863 x 457mm




400-04406 CURT CARGO BAG WEATHER-RESISTANT VINYL 1498 x 863 x 533mm



SPHERE TPMS AND EXTERNAL SENSORS



SPHERE TYRE PRESSURE MONITORING SYSTEM AND EXTERNAL SENSORS



Sphere's new Tyre Pressure Monitoring Systems features a solar-powered LCD display wirelessly connected to four waterproof external sensors to monitor individual tyre pressure in real-time. It is the first system in Australia which can be upgraded to monitor up to 10 sensors (including 2 spare tyres) without a booster.

350-01602 SPHERE SOLAR POWERED TPMS KIT WITH 4 EXTERNAL SENSORS

The Tyre Pressure Monitoring System has visual and audible alerts when there is tyre air leakage, high tyre temperature, and too low or too high tyre pressures. The monitor also allows users to customize the high/



low pressure alarm threshold by each axle. Users can set the low-pressure alarm as low as 7Psi for especially rough terrains, or change the alarm threshold for an axle taking a heavier load. When fully charged, the solar-powered LCD display battery lasts for 60 hours.

- > BAR/PSI unit setting
- > °F/°C unit setting
- > Rechargeable solar-powered display with high temperature resistant battery
- > Automatic backlight night view
- > Automatic screen brightness for clear view under strong sunlight
- > Auto-sleep function for power-saving
- > Vibration-activated auto-wake function
- > Extra USB charging port
- > One full charge lasts for 60 hours

350-01610 SPHERE - TPMS PACK OF 2 EXTERNAL SENSORS

The IP67 waterproof external sensors can withstand harsh environments and monitor real-

time pressures with an impressive \pm 1.5Psi accuracy. Each external sensor is also powered by a replaceable CR1632 button battery and is made with anti-theft lock nuts to provide extra security, requiring our patented tool to remove it.

- > DIY installation
- > ± 1.5Psi High accuracy
- > 9g external sensors, no need for wheel rebalancing
- > IP67 protection against dust and water
- > Replaceable sensor battery CR1632 button cell.
- > 2-year sensor battery life
- > Anti-theft lock nuts included to provide extra security





LIPPERT TIRE LINC

LIPPERT TIRE LINC



ALWAYS BE READY FOR THE ROAD.

Is your RV ready for the road? The Tire Linc[®] (TPMS) by Lippert[™] is the easy-to-install, always-on tyre pressure and temperature monitoring system that makes sure you're always ready for the road. Integrated with Lippert's OneControl[®] app, you can monitor your camper trailer, caravan, motorhome, or towed vehicle's tyre pressure and temperature right from your smartphone – don't mess with additional dashboard interfaces again.

350-01624

LCI LIPPERT TIRE LINC 2.0 AU BLUETOOTH TPMS KIT

Tire Linc[®] comes complete with four sensors that easily screw on to your existing tyre valves. Additional sets of two extra sensors are sold separately. Installation is a breeze. Starting in 2021, certain RV models will be prepped for the Tire Linc system. For these models, simply place the repeater in the preinstalled docking station and you're ready to go. For those campers not prepped for Tire Linc, the repeater dock (sold separately) will need to be wired into the RV's 12V power system. The Tire Linc® repeater boosts your tyre's sensor signals to ensure that wherever you are, your system is communicating tyre pressure and temperature effectively.



Before a trip, on the road, and in any weather conditions, make sure you know the state of your tyres, with the monitoring system from a manufacturer you trust.

Specifications

- > CONSTANT PRESSURE/TEMPERATURE MONITORING Sensors update pressure and temperature several times each minute while your RV is moving and check every 15 minutes while parked. Plus, sensors notify you any time the tires inflate, deflate, or in the case of a blowout
- REPEATER TECH BOOSTS SIGNAL Repeater technology "repeats" the signal your sensors send, but stronger, so that your smartphone always has the most up-to-date information.
- > INTEGRATION WITH ONECONTROL APP Manage your sensors, set tyre pressure ranges, get notifications, and view alerts all from your smartphone with the OneControl® app from Lippert™
- > MONITOR MORE TIRES Tire Linc® Tire Sensors allow you to monitor up to 20 tyres at a time with your Tire Linc system. Our additional sensor packs (sold separately) are a perfect way to monitor all tyres on larger RVs, motorhomes, and even tow vehicles
- > SIMPLE INSTALLATION Sensors easily screw on to existing tyre valves, and the repeater plugs into a pre-installed dock (on specific 2021 and beyond models only). Use your OneControl® app to configure sensors and set acceptable tyre pressure ranges

```
Your Caravan Store with MORE !!
```

LIPPERT LCI SWAY COMMAND KIT



LIPPERT LCI SWAY COMMAND KIT



Tow with confidence. Tow with peace of mind. If you tow a travel trailer RV you know all too well how scary a sway event can be, especially when making emergency maneuvers at high speeds or in heavy crosswinds.

Lippert's new patent pending Sway Command Tow Control Technology is here to take away those fears and promote safety by applying the brakes before a sway event can get out of control!

The Sway Command utilizes both an accelerometer (measures lateral force) and gyroscope (measures angular velocity) to quickly and accurately differentiate between side-to-side and up-and-down movement to prevent false activation - very useful, especially off road!


It has an advanced, patent pending, microprocessor technology that electronically detects trailer sway to apply the brakes swiftly to suppress unwayed sway. A light pod mounts to the front of the trailer to signal to the driver when the system is functioning properly.

The Sway Command has been rigorously tested in sway-inducing towing conditions, including emergency maneuvers, so you can be confident in its abilities. Plus, the controller works independently from your existing brake control so if there is a short or disconnect in the tow vehicle connection, the Sway Command won't also be affected.

350-01700 LCI SWAY COMMAND KIT



350-01720 ROAD GUARD PREFABRICATED CHASSIS BRACKET T/S SWAY COMMAND







QUICK FIT BIKE RACKS

QUICK FIT BIKE RACKS



Coast's new Quick Fit Bike Racks are designed to make it easier than ever to take bikes with you on your next adventure. They feature a patented quick connector that makes it extremely quick and easy to fit the racks onto your tow ball!

Unlike other bulky bike racks, the Quick Fit range is made with an ingenious folding system unique to the XF series. This allows you to collapse the Bike Racks to a convenient size that make them easy to carry and store. They even have a clever tilt mechanism that gives you clear access to your boot while the Quick Fit Racks are installed.

The Quick Fit XF series are designed to suit all 50mm tow balls thanks to the adjustable quick connector and can carry nearly all bikes (including e-bikes) and wheel dimensions on their wide aluminium wheel holders. The Quick Fit Pro offers incredible value for money and allows you to mount your bikes so there is no force on the pedals and uses wide plastic wheel holders. The full range features optional Assist Ramps that allows users to maneuver bikes onto the rack effortlessly.

You won't need to worry about putting them together either - they come ready to go straight out of the box and come with everything you need including a handy storage bag.

350-20100 QUICK FIT XF3 FOLDING BIKE RACK - 60KG CAP

The Quick Fit XF3 is a safe and reliable bike carrier for the transportation of 3 bicycles.

- Suitable for almost all tow bars, all bicycles (also e-bikes) and wheel dimensions
- > An ingenious folding system makes it easy to carry and store
- > Extremely easy and quick fitting onto the tow bar with the patented quick connector
- > Boot is always accessible thanks to the easy to use tilt mechanism
- > The bicycles are held in wide, stable aluminium wheel holders
- > Flexible lockable and removable Quick Fit frame holders
- > Storage bag included
- > Lighting via a 7 plug
- > Immediate usable from the carton

- > The bike carrier can be secured with the lock on quick connector
- In combination with the ride-on ramp (350-20120) you can even more easily manoeuvrer your bicycle onto the bike carrier

Specifications
Number of bicycles: 3
Tiltable: Yes
Foldable: Yes
Mounting of bicycles by lockable and removable frame holders
Weight: approx. 21 kg
Maximum load: 60 kg
Bicycle frame diameter: Ø 22 - 75 mm*
Wheel base bicycle max:. 1250 mm
Bicycle tyre width max:. 55 mm
Wheel holder distance: approx. 220mm
Colour: Black
Material: Coated steel + aluminium

QUICK FIT BIKE RACKS



350-20102 QUICK FIT XF2 FOLDING BIKE RACK - 60KG CAP

The Quick Fit XF2 is a safe and reliable bike carrier for the transportation of 2 bicycles.

Suitable for almost all tow bars, all bicycles (also e-bikes) and wheel dimensions

> An ingenious folding system makes it easy to carry and store

- > Extremely easy and quick fitting onto the tow bar with the patented quick connector
- > Boot is always accessible thanks to the easy to use tilt mechanism
- > The bicycles are held in wide, stable aluminium wheel holders
- > Flexible lockable and removable Quick Fit frame holders
- > Storage bag included
- > Lighting via a 7 plug
- > Immediate usable from the carton.
- > The bike carrier can be secured with the lock on quick connector
- In combination with the ride-on ramp (350-20120) you can even more easily manoeuvrer your bicycle onto the bike carrier

Specifications

Number of bicycles: 2 Tiltable: Yes Foldable: Yes Mounting of bicycles by lockable and removable frame holders Weight: approx. 17 kg Maximum load: 60 kg Bicycle frame diameter: Ø 22 - 75 mm* Wheel base bicycle max:. 1400 mm Bicycle tyre width max:. 50 mm Wheel holder distance: approx. 210mm Colour: Black Material: Coated steel + aluminium

350-20106

QUICK FIT PRO BIKE RACK - 60KG CAP

The Quick Fit Pro is a safe and reliable bike carrier for the transportation of 2 bicycles.

- > Suitable for almost all tow bars, allbicycles (also e-bikes) and wheel dimensions
- > Extremely easy and quick fitting onto the tow bar with the patented quick connector
- > Boot stays always accessible by an easy to use tilt mechanism
- > The bicycles are held in wide, stable plastic wheel holders
- Mounting the bicycles with the frame, so there is no force on the pedals of the bicycle
- > Flexible and lockable frame holders
- > Lighting via a 7 plug
- > The bike carrier can be locked with lock on quick connector
- > European permission given by the RDW

In combination with the ride-on ramp (350-20124) you can even more easily manoeuvrer your bicycle onto the bike carrier

Specifications
Number of bicycles: 2
Tiltable: Yes
Foldable: No
Mounting of bicycles by lockable and removable frame holders
Weight: approx. 17 kg
Maximum load: 60 kg
Bicycle frame diameter: Ø 22 - 75 mm*
Wheel base bicycle max:. 1300 mm
Bicycle tyre width max:. 50 mm
Wheel holder distance: approx. 200mm
Colour: Silver
Material: Coated steel

* The maximum dimensions for any vehicle, including its load, are 2.5m in width and 4.3m in height. A vehicle fitted with a bicycle carrier, along with any bicycles must not exceed these limits.

Rear-mounted bicycle carriers must also comply with rear overhang limits. Any rear overhang on a vehicle must not exceed 60% of the wheelbase or 3.7m, whichever is less.

QUICK FIT ASSIST RAMPS

A ramp makes effort unnecessary and bicycles can be easily manoeuvred onto the bike carrier. These ramps are suitable for Quick Fit bike carriers and are easy to fold up and store.



By placing a pin in the bike carrier's wheel holder, you can attach the rideon ramp firmly and manoeuvre the bikes on and off easily.

350-20120 QUICK FIT XF BIKE ASSIST RAMP

350-20124 QUICK FIT PRO BIKE ASSIST RAMP



coastrv.com.au

87





CARRY BIKES

CARRY BIKES

Flexible and sturdy with a renewed design , the best-selling Fiamma bike carriers boast a new shape and colour to blend perfectly with most modern RVs.

350-02008

FIAMMA CARRY BIKE XL A PRO 200 A FRAME MOUNT 2 BIKES

Equipped with the external rail in two pieces to grant maximum possibility of installation and use. Smaller size for short drawbars.



Specifications

Weight: 7.5kg Max Load Weight: 50kg

350-02022 FIAMMA CARRY BIKE CARAVAN XL A BLACK 2 BIKES

Compact and inexpensive, fits almost all Caravan frames (including Al-Ko).



Specifications Weight: 5.3kg Max Load Weight: 35kg

350-02013 FIAMMA CARRY BIKE CARAVAN XL A PRO 200 E-BIKE

The installation does not require holes on standard.

A-frame

- > Installation brackets Supplied as standard. Bike carriers installation
- without drilling holes on standard A-frames. > Quick Lock Quick and safe locking of the wheel to the rail
- Protective bumpers To protect the bike from impacts with the bike carrier structure
- > Bike-Block Pro / Pro S Bike locking system
- > Rails The model changes according to technical characteristics
- > Security block Locks the support rail during transport
- > Tensioning strap In the Active and Active E-Bike versions it makes access to the storage compartment easy and immediate

350-02017 FIAMMA CARRY BIKE VAN 200D

An easily installed bike carrier for vans with double rear doors (no need to drill the vehicle). The wheelbase is adaptable, from 58 - 62cm, to adapt to different sized doors. Carries up to two bicycles and is suited to vehicles such as: Fiat Ducato before 1999, Ford Transit and Ford Transit (high roof).

Specifications Max Load Weight: 35kg



350-02020 FIAMMA CARRY BIKE BACKPACK 4X4

Best suited to minivans. The Backpack 4x4 is quickly installed onto the rear spare tyre by means of sturdy straps, however it will be necessary to remove the cover of the spare tyre. Has a folding rail support and can hold two bicycles. When installing, be sure not to cover the license plate or lights.



Specifications Max Load Weight: 35kg

350-02041 FIAMMA CARRY BIKE PRO M, BLACK



Your Caravan Store with MORE !!

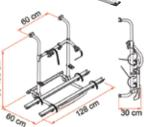
CARRY BIKES

SECTION

350-02042 FIAMMA CARRY BIKE PRO WITH BLACK AESTHETICS

This telescopic bike carrier, the longer version of the pro series, has a highly adjustable upper structure for better stability and is height adjustable from 80cm to 150cm. Able to carry up to 4 bicycles.





350-02044 FIAMMA CARRY BIKE PRO C WITH BLACK AESTHETICS

This compact and classic bike carrier is the short version of the pro series. It can be installed under the rear window while still allowing the window to open. The Pro C can be installed on most motorhomes and has been recommended as one of the strongest bike carriers on the market. Able to carry up to four bicycles.



PRO SERIES E CARRY-BIKES

Two structurally sturdy models, equipped with fixed rail support base designed specifically for electric bikes, featuring the Bike Block Pro S and Rail Premium.

350-02047 FIAMMA CARRY BIKE PRO E-BIKE WITH BLACK AESTHETICS

The telescopic bike carrier, leader of Pro line, here is the special version for E-Bikes. Has a highly adjustable upper structure for better stability. The rounded tube structure is easily adjustable from 80 to 150cm in height to fit different installation requirements.



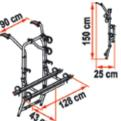
350-02063

FIAMMA CARRY BIKE VWT5

Another one of Fiamma's best sellers, the Carry Bike VWT5 is easily installed (no drilling required) on VWT5's built after July 2003. It is designed for T5's with a single rear door and has the capacity to fit up to four bicycles.

Specifications Max Load Weight: 60kg





350-02033 FIAMMA CARAVAN ACTIVE E-BIKE

Special version specifically designed for the transportation of two electric bicycles. Thanks to the system with tensioning strap, access to the storage compartment is easy and quick.



350-02087 FIAMMA CARRY BIKE 200 DJ SPRINTER

Suitable for use on vans with double rear doors, in particular, Mercedes Sprinters built after June 2006 and Volkswagen Crafters built after June 2006. This Carry Bike is installed on one of the rear doors, allowing you to gain access to the rear of your van without having to remove your bikes. It has the ability to carry up to two bikes and comes with Bike Block Pro 1 and Pro 2. No drilling is required, except for the security screws. The Carry Bike 200 DJ Sprinter weighs 9kg.



Specifications Max Load Weight: 35kg



Ę



CARRY BIKE ACCESSORIES

350-02092 FIAMMA CARRY BIKE DJ DUCATO

The new structure, thanks to the adoption of a single 35mm Ø aluminium tube, is light and modern, maintaining the solidity that has always distinguished this model. The new structure guarantees a quicker and safer installation, also thanks to the new system of attachment of the main structureto the Fixing Bars.



This version allows the mounting of the rail support base in three positions, standard, intermediate and lowered to facilitate the loading of the bikes. In the intermediate and lowered positions it is necessary to use the licence plate holder bar with lighting group Licence Plate

Specifications Weight: 11kg

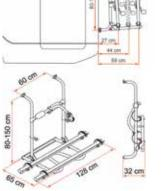
Max Load Weight: 35kg

350-02052 FIAMMA CARRY BIKE UL

Specifications

Weighs: 5.6kg

The UL is suitable for installation on motorhomes without a rear window. It is able to carry two bikes as standard, to carry a third bike (with a max load of 55Kg) an extra Bike-Block and Rail will need to be purchased. The mounting bars can be adjusted from 80-150cm, making the UL the preferred choice of many motorhome manufacturers.



FIAMMA CARRY BIKE ACCESSORIES

350-02210

E-BIKE REPLACEMENT RACK FOR PRO & PRO C

Now you can turn your Carry-Bike Pro / Pro C into a E-Bike bike carrier by purchasing the new Kit Upgrade E-Bike.

Complete rail support base with two Rail Premium, structurally designed to carry two electric bicycles.

Specifications

Description	Pro E -Bike	Pro C E-Bike	XLA Pro 200
Part Number	350-02046	350-02048	350-02014
Vehicle Type	Motorhome & Caravan	Motorhome & Caravan	Caravan
Weight	10.4kg	9.9kg	10kg
Max load	60kg	60kg	50kg
Bikes Carried standard	2	2	2
Bikes carried max	2	2	2

350-02252

FIAMMA CABLE LOCK FOR CARRY-BIKE (2.5M) Comes with 2 keys.



350-02290

FIAMMA BIKE - RACK RAIL (128CM) With Quick Strap.



350-02295

FIAMMA BIKE-RACK RAIL WITH BLACK END CAPS AND QUICK STRAP



350-02298 FIAMMA CARRY BIKE RAIL PREMIUM (128CM)



CARRY BIKE ACCESSORIES



350-02215

FIAMMA RAIL PREMIUM XL (E-BIKE)

The XL version is longer (139cm) and suited for particularly long E-Bikes and Mountain-Bikes (with wheelbase > 125cm).

350-02320 **FIAMMA BIKE BLOCK PRO - 1 RED FOR**

CARRY-BIKE (110MM)

Specifications Weighs: 0.2kg



min 12.5 cm - max 17 cm



FIAMMA BIKE BLOCK PRO-2 RED FOR CARRY-BIKE (230MM)

Specifications Weighs: 0.3kg



min 24 cm - max 28 cm

350-02324 **FIAMMA BIKE BLOCK PRO-3 RED FOR CARRY BIKE (375MM)**

Specifications Weighs: 0.4kg



350-02326 **FIAMMA BIKE BLOCK**

PRO-4 RED FOR CARRY BIKE (530MM)

Specifications Weighs: 0.5kg



350-02330 **FIAMMA BIKE BLOCK** PRO D-1

Specifications Weighs: 0.6kg



min 10 cm - max 44,5 cm

350-02332 **FIAMMA BIKE BLOCK** PRO D-2

Specifications Weighs: 0.7kg



350-02350 FIAMMA CARRY BIKE RACK HOLDER

A locking system for added security when not carrying any bikes.



350-02360 FIAMMA BIKE BLOCK PRO **1 BLACK**



350-02362 FIAMMA BIKE BLOCK PRO **2 BLACK**



350-02364 FIAMMA BIKE BLOCK PRO **3 BLACK**



350-02366 FIAMMA BIKE BLOCK PRO **4 BLACK**



350-02503 FIAMMA BIKE COVER S 2 **TO 3 BIKES** (SOLD EACH)

It adapts to any size load thanks to ts adjustable straps. Delivered as standard with transparent pocket to insert the rear signal plate.









HAYMAN REESE HITCHES

350-02521

FIAMMA BIKE COVER EXTRA STRONG "CARAVAN"

With K-Way system, special version to cover bikes on Carry-Bike CaravanXL A, XL A PRO / E-Bike and Active / E-Bike.



350-02530N FIAMMA CARRY BIKE COVER S

Made from lightweight and waterproof polyester, the Bike Cover S has the capacity to cover up to x4 bicycles, thanks to its adjustable straps (with hooks). It comes with a transparent pocket to insert a rear signal plate. Please note, the Bike Cover S is not

suitable for bike racks where the bicycles are exposed over the top of the roof.

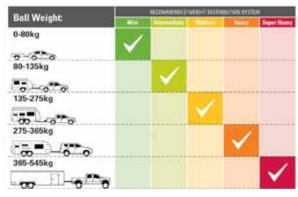
Weighs: 1kg

HAYMAN REESE WEIGHT DISTRIBUTION SYSTEMS

Hayman Reese have been Australia's number 1 towing brand for over 60 years and that is why they back their products with a Hayman Reese Lifetime Warranty. Weight Distribution Systems (WDS) restore the geometry of the tow vehicle (such as a ute) to its natural state. A WDS transfers the weight from the rear wheels of the ute to two places: the front wheels of the ute and the wheels of the trailer. To put it simply, a good WDS will level the link between trailer and ute so it is in parallel alignment to the road.

When towing a trailer, the trailer's total ball weight is applied to the rear of your vehicle. When this happens, the front suspension of your vehicle is raised because of the added rear weight. Towing in this way can cause excess swaying of your trailer, reduced steering and breaking responsiveness, less traction and headlights that beam upwards instead of down onto the road in front of you. Over time, you may also experience reduced fuel economy and increased tyre wear (especially on the rear tyres). Hayman Reese have a number of WDS's available to improve control over your vehicle while towing and reducing the amount of sway you experience.

Use the table below to find out which Hayman Reese WDS is best for you:



350-05300

HAYMAN REESE 180LB MINI

The Mini WDS is the solution for towing lighter ball weights such as a trailer. It is a two bar system (19mm diameter) which uses chains to hold the spring bars into position and can be used with any Hayman Reese towbar. It is easily setup and removed and is best suited to trailers with a ball weight up to 80kg.



350-05310 HAYMAN REESE 285LB INTERMEDIATE

The Intermediate WDS is the solution for towing intermediate ball weights such as a camper trailer. It is a four bar system (19mm diameter) which has a working range of between 80kg and 135kg ball weights. The snap up brackets make raising and lowering



the chains effortless. There are also triangular plates which allow you to adjust and equalize each pair of bars together.

350-05320 HAYMAN REESE 600LB STANDARD MEDIUM 30" SPRING BARS

The most popular towing aid in Australia which is rated for trailers that have a ball weight of between 135kg and 275kg (suitable for most popular caravans). It has a durable and light cast steel head. Its round, hook style spring bars have integrated cams which are ideal for caravans with 6" deep A-frames. It also features a Hex Cam



adjustment washer which allows for up to six head-angle adjustments.

350-05330 HAYMAN REESE 600LB CLASSIC MEDIUM 30" SPRING BARS

Similar to the 600lbs Standard WDS except that the Classic WDS is composed of the Hayman Reese

traditional welded head. The Classic WDS has straight, trunnion style, high performance spring bars with integrated cams and an updated lightweight (but extra durable) cast steel shank. Suitable to towing most popular caravans, it has a ball weight capacity of between 135kg and 275kg.

Your Caravan Store with MORE !!

HAYMAN REESE HITCHES



350-05340

HAYMAN REESE 600LB CLASSIC MEDIUM 28" SPRING BARS

This WDS has all the same features and benefits as the 600lbs Classic Medium WDS above, except that it has slightly shorter spring bars. This is to accommodate caravans or horse floats with a shorter A-frame. It is



also suitable for towing most popular caravans and also has a ball weight capacity of between 135kg and 275kg.

350-05350 HAYMAN REESE 800LB STANDARD HEAVY DUTY 30" SPRING BARS



Suitable for towing larger and heavier trailers (such as twin axle caravans), the Standard Heavy Duty WDS relies on heavier gauge spring bars to handle the heavier load. This WDS has a ball

weight capacity of between 275kg and 365kg and has 30" hook style spring bars with integrated cams. A Hex Cam adjustment washer allows for up to six head-angle adjustments, while the drop shank allows for up to six height adjustments.

350-05360 HAYMAN REESE 800LBS CLASSIC HEAVY DUTY 30" SPRING BARS

Similar to the 800lbs Standard WDS except that it is composed of the Hayman Reese traditional welded head. The 800lbs Classic WDS has

straight, trunnion style, high performance spring bars with integrated cams and an updated lightweight (but extra durable)

cast steel shank. Suitable for towing larger twin axle caravans, it has a ball weight capacity of between 275kg and 365kg.

350-05370 HAYMAN REESE 800LB CLASSIC HEAVY DUTY 28" SPRING BARS



This WDS has all the same features and benefits as the 800lbs Classic Heavy Duty WDS except that has slightly shorter spring bars. This

is to accommodate caravans or horse floats with a shorter A-frame. It is also suitable for towing most larger twin axle caravans and also has a ball weight capacity of between 275kg and 365kg.

350-05380 HAYMAN REESE 1200LB SUPER HEAVY DUTY

The Super Heavy WDS has a working ball weight range of between 365kg and 545kg. Please note however, that if you intend to carry a load in excess of 3,500kg, you will need a 70mm



tow ball. Manufactured for serious heavy duty towing, it has a fine tooth adjustment washer which allows for up to nine head-angle adjustments. The drop shank allows for six height adjustments and because of the added weight, Hayman Reese have made it compatible with the Dual Cam HP Sway Control (this is available separately).

DROP SHANKS AVAILABLE TO SUIT HAYMAN REESE WEIGHT DISTRIBUTION SYSTEMS

Hayman Reese have a range of Drop Shanks available to setup the system on 4WD's and other vehicles where the lowest/ highest setting is not low/ high enough. Please seek advice from your Coast stockist to check which Drop Shanks are compatible with your vehicle.

350-05390 HAYMAN REESE DROP SHANK

- STANDARD



О

00000

2000

350-05400 HAYMAN REESE DROP SHANK - 30MM

350-05410 HAYMAN REESE DROP SHANK - 95MM



350-05420 HAYMAN REESE DROP SHANK - 160MM







EAZ LIFT WEIGHT DISTRIBUTION HITCHES

EAZ LIFT WEIGHT DISTRIBUTION HITCHES



Over 50 years ago, Eaz Lift became the first patented weight distribution system in North America and is still the most popular WDH in the USA. Coast to Coast has recognised a product that has been tried and tested and now re-developed to suit Australian standards. It has been designed with fewer parts, making it easier to use and install. The Eaz Lift WDHs are constructed from high grade, machine tapered, round spring steel bars and are available in a 600 or 800 series. Both the 600 and 800 series include bolt-together tow ball mounts that are completely adjustable from changing tow ball heights and angles, to suit different application. The left and right sway control mounting facility is already provided should you later require a sway control kit for additional towing comfort and safety. All necessary parts come with each WDH including hook-up brackets, spring bars, chains, tow ball mount, hitch pin and a clip and bolt package for adjusting your hitch. Rated for trailer masses of up to 3.5t. Limited lifetime warranty. Please note shanks are sold separately.

350-05600

EAZ LIFT 600 SERIES

For tow ball weights of up to 272kg - for use with a standard 7/8''(22.23) tow ball mounting hole. Shank sold separately



350-05610 EAZ LIFT 800 SERIES

For tow ball weights of up to 363kg - for use with a standard 7/8" (22.23mm) tow ball mounting hole. Shank sold separately.



Your Caravan Store with MORE !!

EAZ LIFT HITCHES

350-05720

EAZLIFT SHANK SOLID ADJ HI-LOW 3 HOLES 2"X12"L

The 3 hole shank combines both the LONG and SHORT shank into one unit. Can be used in either the raised or dropped position to match the ball mount to any coupler height. Low mounted: + 45mm lift / + 135mm lift High mounted: + 135mm lift / + 225mm lift

350-05724 EAZLIFT SHANK ADJ EXTRA HI-LOW 3 HOLES 2"X12"L



995

The 3 hole shank combines both the LONG and SHORT shank into one unit. Can be used in either the raised or dropped position to match the ball mount to any coupler height. Low mounted: - 50mm lift / + 40mm lift

High mounted: + 225mm lift / + 315mm lift

350-05728 EAZLIFT SHANK ADJ EXTRA LOW ONLY 3 HOLES 2"X12"L

The 3 hole shank combines both the LONG and SHORT shank into one unit. Can be used in either the raised or dropped position to match the ball mount to any coupler height. Low mounted:

- 50mm lift / - 140mm lift



350-05730

EAZLIFT BM35KAR -ADJUSTABLE BALL-MOUNT ATTACHMENT W/ANTI-RATTLE 3500KG

The EazLift Adjustable Ball Mount is the ultimate height adjustable trailer hitch. It offers a huge range tow ball height adjustment, up to 680mm across EazLift's range of compatible shanks.



*Shank not included

SECTION

This simple and easy to use adjustable tow shank uses a pin and r-clip system rather than nuts and bolts allowing for effortless installation, adjustment and removal. Designed and tested in Australia, the Adjustable Ball Mount meets and exceeds ADR requirements and is rated up to 3,500kg.

- > Reversible shank and ball platform allow for a huge range of drop or rise heights
- > Up to 40 levels of adjustment across EazLift's range of compatible shanks.
- > 3,500kg Maximum Gross Trailer Mass to cover the biggest vehicle and trailer combinations utilising a 50mm Tow-Ball.
- > Designed, tested and certified for use in Australia.
- > Anti-Rattle Grub Screw
- > Genuine EazLift accessory, it is only recommended & warranted for use with genuine EazLift Shanks only.

Specifications

Designed and tested in Australia

Exceeds the design and testing requirements for AS4177.1-2004 and ADR61/02 MAX Rise 302mm when used with EazLift Extra Hi shank (350-05724) MAX Drop 387mm when used with EazLift Extra Low shank (350-05728) Maximum Towball Down Load: 350kg

Maximum Gross Trailer Mass: 3,500kg






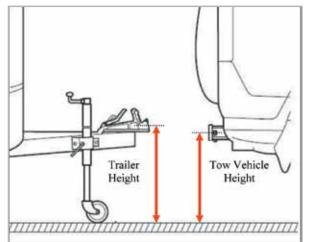
EAZ LIFT HITCHES

SHANK SELECTION GUIDE FOR EAZ LIFT WDH'S

Step 1. Ensure that both Tow vehicle and Caravan/Horse Float/Trailer are sitting on level ground.



Step 2. Level the Caravan/Horse Float/Trailer with the aid of the jockey wheel and take the below measurements.



Trailer Height = 445mm Tow Vehicle Height = 400mm A +45mm lift is required from the Shank.

Example 1	445mm - 400mm = +45mm		
	Trailer	Tow =	Required
	Height	Vehicle	Lift
Example 2	370mm	nm	
	Trailer	Tow =	Required
	Height ⁻	Vehicle	Lift

EAZ LIFT SWAY CONTROLS

Eaz Lift screw on sway controls minimise the sway caused by passing trucks and sudden gusts of wind. It works by using a double friction disc brake principle which provides constant sway reduction and therefore improves handling. They are attached with easy socket and spring clip connectors which also make them easy to remove for convenient storage. The slide bar is zinc plated which ensures consistent smooth gliding action.

Note: Trailers/ caravans over 24' may require two sway controls.

350-05800

EAZ LIFT SCREW-ON SWAY CONTROL (DRIVERS SIDE/ RIGHT HAND MOUNTED)



350-05810

EAZ LIFT SCREW-ON SWAY CONTROL (PASSENGER SIDE/LEFT HAND MOUNTED)




EAZ LIFT SPARE PARTS

350-05900 EAZ LIFT BALL MOUNT FOR 2" SQ SHANK WITH LOCK CLIPS



350-05901 EAZ LIFT BALL MOUNT WITH 1-1/4" BALL HOLE



350-05902 EAZ LIFT HITCH PIN



EAZ LIFT SPARE PARTS

350-05920

350-05922

350-05924

EAZ LIFT SET SCREW FOR 272-363 BALL MOUNT

DEVICE REPAIR KIT

EAZ LIFT SPRING BAR LOCKING

EAZ LIFT U-BOLT ONLY FOR CHAIN



350-05908 EAZ LIFT SPRING BAR 272KG RATING (600 SERIES)



350-05909 EAZ LIFT SPRING BAR 363KG RATING (800 SERIES)



350-05910 EAZ LIFT HOOK UP WIRE CLIP 2PC FOR 48029



350-05936 EAZ LIFT CHAIN PACKAGE

EAZ LIFT QUICK HOOK-UP

350-05914



350-05925 EAZ LIFT SWAY CONTROL BALL MOUNT PLATE WITH HOLE

PACKAGE SOLD PER PAIR



350-05926 SWAY CONTROL BALL, WASHER & NUT CLAMSHELLED



350-05916 EAZ LIFT SET SCREW (HOOK-UP)



350-05918 EAZ LIFT BOLT PACKAGE FOR 272-363



350-05928 EAZ LIFT LEVEL BAR

350-05930 EAZ LIFT TRAILER TONGUE BALL PLATE



Coast to Coast

coastrv.com.au

97



TIPS FOR SAFER TOWING

SOME EAZ LIFT WDH QUESTIONS

How do I work out if I require the 600 or 800 series hitch?

Use the guide below to help you determine what size hitch you need:

- > Determine the ball weight of the trailer ball weight includes the trailer ball weight with full gas, water, waste systems and a packed trailer.
- > Estimate the car boot load be sure to include all items carried in the back of the vehicle.
- Match the sum of these weights to the Correct EAZ-LIFT® Hitch For example, a ball weight of 500lbs (227kg) coupled with a car boot load of 200lbs (90kg) equates total hitch weight of 700lbs (317kg).

From the guide above, this example of vehicle-trailer combination would require an Eaz Lift 800 Series WDH - 800 Series for weights higher than 272kg and up to 363kg. Make sure the ball weight and the gross trailer weight do not exceed the tow vehicle manufacturer's recommended capacities. The hitch selected must have a maximum Gross Trailer Weight rating equal to or greater than the trailer rating. Ball weight is generally 10% of gross trailer weight.

Towing Tips

All trailers, including caravans, affect the performance of the towing vehicle. They affect fuel consumption, acceleration, braking ability, general control and maneuverability. These effects worsen as the size and weight of the trailer increase relative to that of the towing vehicle. The extra length and width can be hard to manage, with wind, road roughness and passing vehicles having a greater effect than on the vehicle alone. This puts additional responsibilities on a driver.

The following information applies to vehicles not exceeding 4.5 tons gross vehicle mass (GVM).

Rules for Towing

- > Towing more than one trailer at a time is not allowed
- > Nobody is allowed to ride in trailers or caravans
- > When towing and driving on a road without street lights, drive at least 60m behind heavy vehicles or other vehicles towing trailers, unless overtaking
- > Learner drivers and learner and provisional motorcycle riders are not allowed to tow
- P1 car license holders can tow small trailers with up to 250kg of unloaded weight.

Remember

- > Allow longer distances for braking, overtaking and joining a traffic stream
- > When reversing, it is advisable to have someone outside the vehicle giving directions
- > Look further ahead than normal so you can react to changes in traffic or road conditions
- > Use a lower gear when travelling downhill to increase vehicle control and reduce strain on brakes
- > Slow down well before entering corners and curves
- > Trailers tend to jerk the back of the vehicle around and can cause sway (snaking).If a trailer starts to sway, the vehicle's brakes should not be applied, except as an absolute last resort. If the trailer's brakes can be operated by themselves they should be applied gently, otherwise a steady speed or slight acceleration should be held if possible until the sway stops

- > Take care not to hold up traffic unnecessarily
- > Plan more rest stops and shorter travelling days as towing is more stressful and tiring than normal driving
- There is no specific speed restriction while towing a trailer.
 However, the posted speed limits must not be exceeded Always drive to the road, traffic and weather conditions.

Before each trip, check

- > Vehicle and trailer are roadworthy.
- > All tyres are properly inflated.
- > Trailer's wheel-bearings, suspension and brakes work properly.
- > All lights work and safety chains are properly connected.
- > Oil, water, brake fluid, battery and other service checks on the vehicle.

At regular intervals during the trip, check

- > Couplings, all doors, hatches, covers and any load or equipment are still properly secured.
- > If travelling to another State, check with the relevant roads authority whether there are different rules.

The Towing Vehicle

Vehicles must be suited to the trailer. Vehicle manufacturers usually indicate in the owner's manuals the maximum weight and other features of trailers appropriate for the vehicle. These limits should not be exceeded.

Registration

- > All vehicles must comply with all relevant standards for registration and be roadworthy at all times
- > Rear number plates and lights must not be obscured by the tow bar when there is no trailer connected.

Towing vehicles must be properly equipped with:

- > Tow bars and couplings of a suitable type and capacity
- > Electrical sockets for lighting
- > Brake connections if the trailer is fitted with power or electric brakes

Additionally

- > For vehicles with automatic transmission, an extra transmission oil cooler may be needed
- > Some vehicles need structural reinforcement and/or special suspension and transmission options and load-istributing devices to be able to tow heavier trailers.

Tow Bar

A properly designed and fitted tow bar is essential for towing. The rated capacity of the tow bar and coupling should not be exceeded.

The tow bar should be clearly and permanently marked with its:

- > Maximum rated capacity
- > Make and model of the vehicle it is intended for or the manufacturer's part number
- > Manufacturer's name or trade mark.

This is compulsory for vehicles built after 1 January 1992 The exception is where the tow bar is a permanent part of the vehicle.

Tow bars must not protrude dangerously when there is no trailer connected

TIPS FOR SAFER TOWING



Load Equalizers

- > Help the vehicle retain normal suspension height and effective steering control
- > Transfer some of the weight from the tow bar to the front and rear suspension of the vehicle.

As load equalizers may overload the tow bar and its components, check with the tow bar manufacturer for advice before use.

The Trailer

Trailers must be a suitable size and type for their intended tasks. They must be built to meet the standards for registration. If a trailer is required to be registered it must be fitted with a rear number plate.

Towing Ratio Requirement

The loaded mass of the trailer must not exceed the lesser of:

- > Rated capacity of the tow bar and tow coupling.
- > Maximum towing capacity of the vehicle.
- > Maximum carrying capacity of the trailer.
- > Maximum rated carrying capacity of the tyres.

If the vehicle manufacturer has not specified the maximum towing mass, the maximum towing mass is:

- > One and a half times the unladed mass of the towing vehicle, provided that the trailer is fitted with brakes which are connected and in working order, or
- > The unladed mass of the towing vehicle if the trailer does not require brakes. Vehicles with a manufacturer's gross combination mass (GCM) more than 4.5 tons may tow in accordance with the above requirements. The GCM is the gross combination mass of the car and loaded trailer.

Braking System

The minimum braking system for a trailer depends on the type of trailer, its weight and the weight of the vehicle:

- > 0 750 kg loaded weight no brakes required.
- > 751 2000 kg loaded weight braking on both wheels on at least one axle.
- > 2001- 4500 kg loaded weight braking on all wheels, and an automatic breakaway system in case the trailer becomes detached from the vehicle.

Brakes must be operable from the driver's seating position.

Towing Coupling

All couplings:

- > Must be strong enough to take the weight of a fullyloaded trailer.
- > Should be marked with the manufacturer's name or trade mark and rated capacity.
- > Must be equipped with a positive locking mechanism. The locking mechanism must be able to be released regardless of the angle of the trailer to the towing vehicle.

Safety Chains

- > Must comply with Australian Standards.
- > Trailers less than 2500kg when loaded must be fitted with at least one safety chain.
- > Trailers over 2500kg when loaded must be fitted with two safety chains.

To prevent the front end of the drawbar from hitting the ground if the coupling is disconnected, safety chains must be:

- > As short as practicable and connected to the towing vehicle.
- > Crossed over if two chains are fitted.

Loading Trailers

It is important that trailers are not overloaded and that loads are properly secured to or contained within the trailer:

- > A load must not project more than 150mm beyond the trailer's width or be more than 2.5m overall width, whichever is less.
- > Loads that project more than 1.2m behind a trailer must have a red flag attached to the end of the load. This flag must be at least 300 mm square and clearly visible. To avoid having an overhanging load, you should purchase a trailer that suitably contains the load.
- > Overall length of the vehicle and trailer combination including its load must not be more than 19m.
- > To reduce sway, heavy loads should be concentrated towards the centre of the trailer.
- > Loads should be kept as low and as close as possible to the axle or axles with about 60% of the total weight forward of the centre of the axle or axles. As a general rule, about 5-10% of the total mass of the trailer plus load should be supported by the vehicle through the coupling. The trailer drawbar should be level or slightly 'nose down'.

Source:

http://www.rms.nsw.gov.au/roads/safety-rules/road-rules/towing.html (11 June 2015).





THROTTLE CONTROLLERS

PEDALBOX ELECTRONIC THROTTLE CONTROLLER RANGE



PedalBox throttle controllers are the newest tool to help you drive smoothly and more effectively. They remove delays in the accelerator to help you manoeuvre your car easily, even when towing or on difficult terrain!

Our throttle controllers alter the acceleration curve on electronic throttle controlled vehicles. They digitally alter the shape of the curve increasing throttle response and improving your overall driving experience. There are four driving modes, Off, Sport+, Sport and Eco/City and each mode can be optimised by a further six levels of curve control. This means that the settings can be adjusted to best suit your driving style.

- > A huge range of cars, 4WDs, vans and trucks supported
- > Improved throttle response for all vehicle types
- > Simple installation and removal-leave no trace
- > Made in Germany for quality guarantee
- > Two year warranty for peace of mind

Part Number	Description
350-13701	PedalBox Throttle Controller For Toyota Hilux/ Fortuner 2.8 CRD. 3701
350-13705	PedalBox Throttle Controller For Ford Ranger-Mazda BT-50 2.5 & 3.0 CRD. 37005
350-13708	PedalBox Throttle Controller For VW Amarok 2.0CRD/Porsche Cayene(All)Ford Territory 2.7CRD

Part Number	Description
350-13735	PedalBox Throttle Controller For Mitsubishi Challenger 2.5CRD/Triton 2.5CRD/Pajero 3.2CRD.
350-13762	PedalBox Throttle Controller For Toyota LC76,78,79 D4-D No Airbag / Hilux D4-D / Prado 120 D4-D / FJ Cruiser. 3762
\mathcal{C}	Croix

Your Caravan Store with MORE !!





-			



NOTES

•	

SECTION 3

CARAVAN ACCESSORIES

Dinnerware	104 - 105
Caravan Accessories	106 - 110
First Aid	110
Table Legs and Components	111 - 112
Picnic Tables	114 - 116
Roof Racks and Accessories	117 - 118
Security Handles	118 - 119
Bed Ends and Storage Pockets	119 - 120
ADCO RV Covers and Tyre Guards	121 - 123
Cleaning Products	123 - 124

CHASSIS EQUIPMENT

(Product Group - 450)

Trail-A-Mate	124 - 125
Jacks and Levels	126 - 129
Jockey Wheels and Accessories	129 - 132
Trailer Locks	132 - 133
Steps	133 - 135
Wheel Spats	136
Hub Kits and Accessories	137 -138
Bearings and Seals	138 - 140
Level Indicators	141
Heavy Duty Couplings	142
Shackles and Couplings	143 - 144
Corner Steadies	144 - 145
Shackle Pins and Nuts	145 - 146
Tow Ball Scales and Weight Controls	146
Purpleline Levellers and Security	147 - 149
Milenco Levellers	150
Stone Shields	151 - 152







COAST MELAMINE DINNER SET

COAST 100% MELAMINE 16PCS DINNER SETS



Great for travelling, these lightweight and chip resistant melamine dinner sets are available in two modern designs. They are not suitable for use in a microwave but they are dishwasher safe (top rack only).

400-00264

COAST 100% MELAMINE 16PCS DINNER SET - DESTINATIONS

Set includes 4 of each:

- Dinner Plates
- Side Plates
- > Bowls
- > Coffee Cups

400-00262

COAST 100% MELAMINE 16PCS DINNER SET - DANDELIONS

- Set includes 4 of each:
- > Dinner Plates
- > Side Plates
- > Bowls
- > Coffee Cups





Your Caravan Store with MORE !!

CAMCO DINNERWARE



CAMCO MELAMINE RANGE

The "Life is Better at the Campsite" range is white with a multi-color RV and truck design. The durable dinnerware is great for boats, RVs, and camping. The "Life is Better at the Campsite" range is easy to clean and is top rack dishwasher safe, and BPA free. Do not use in the microwave.

> Multi-color RV and truck design

- > Melamine construction makes the pieces virtually unbreakable
- > Top rack dishwasher safe and BPA free
- > Perfect for boats, camping and RVs
- > Sold in boxes of 12

400-00300 CAMCO MELAMINE BOWL - RV PATTERN



400-00302 CAMCO MELAMINE SALAD PLATE - RV PATTERN



400-00304 CAMCO MELAMINE DINNER PLATE - RV PATTERN



The "Life is Better at the Campsite" range is white with a blue tree and truck design. The durable dinnerware is great for boats, RVs, and camping. The "Life is Better at the Campsite" range is easy to clean and is top rack dishwasher safe, and BPA free. Do not use in the microwave.

- > Blue tree and truck design
- > Melamine construction makes the pieces virtually unbreakable
- > Top rack dishwasher safe and BPA free
- > Perfect for boats, camping and RVs
- > Sold in boxes of 12

400-00306 CAMCO MELAMINE BOWL - TRAILER/TREE PATTERN



400-00308 CAMCO MELAMINE SALAD PLATE - TRAILER/TREE PATTERN



400-00310 CAMCO MELAMINE DINNER PLATE - TRAILER/TREE PATTERN







CARAVAN ACCESSORIES

400-90000N

BOATIES FRYPAN

Designed for use in RVs where stove and cooking space is limited, the Boaties Frypan has a rectangular shape and is made of heavy gauge aluminium. This, combined with a double layer of non-stick coating, creates a quality frypan with excellent heat transfer and even cooking temperatures. The handle is compact and has an ovenproof (max oven temperature: 220°C) silicone grip-remember to take care as the grip will get very hot! The front edge is conveniently sloped whilst the rounded corners make pouring liquid contents easy. Suitable to use on gas, electric and induction hobs.





Specifications

Dimensions: 25L x 20W x 4.5H (cm)

400-90010N BOATIES BAKING PAN

The Boaties Baking pan has all the same structural features as the Boaties Frypan (above) except that it is slightly larger and has a detachable silicone grip handle. With the Boaties Baking pan, you're able to roast and bake. Meals can be prepared on the stove top and then transferred to the oven for cooking.



Specifications Dimensions: 21L x 31W x 6D (cm)

400-90020N

BOATIES FRYPAN LID The Boaties Frypan Lid is made from stainless steel and is suitable for use on the Boaties Frypan only. It stops

on the Boaties Frypan only. It stops splatter and enables the Frypan to be used as a stovetop casserole dish. It also features a handy steam vent.

400-00495 FIAMMA EASY DRY

Suitable for use with any Fiamma Carry Bike, the Easy Dry is quickly installed onto the rail support base, without the need to drill anything. It can also be used on other bike carriers, provided their tube diameter is 35mm. The Easy Dry is a great option to dry towels or swimmers as they come with plasticized ropes and the width is adjustable for slightly larger items. It is made from anodized aluminium with a 22mm diameter, making it sturdy but lightweight. Has eight lines.





Specifications

Length (cm): Adjustable from 100 - 120 Closed Width (cm): 37 Open Width (cm): 60 Weight (kg): 1.2

400-00530 RV & MARINE MINI DISH DRAINER

Fits RV sinks & is sized just right for limited counter space. Its sloped drainer tray keeps counters dry. When your dishes are dry, simply snap the drain tray back onto the top



of the rack for handy storage. Made from a durable, heavy duty plastic it even has space for utensils.

400-00546

CAMCO STACK-A-PLATE

The Stack-A-Plate keeps your plates tidy and safe during travel. It features a non-slip backing thus eliminating movement whilst stowed in your RVs cupboard. Made from plastic, the Stack-A-Plate is available in bright white and is even safe for the top rack of your dishwasher. Comes as a two-piece set the larger of which fits plates up to 26cm in



diameter and the smaller one fits plates up to 18.4cm in diameter.





400-00642

POP-A-BAG HOLDER

Stores grocery bags efficiently. The plastic bag holder/ dispenser mounts easily onto walls or inside cabinets with screws or double-sided tape. Comes in white & holds up to 25 grocery bags.



400-00650 ADJUSTABLE BROOM WITH CLIP ON DUST PAN

Full size broom telescopes down to store compactly. Soft-bristled head adjusts to different angles for maximum cleaning power. The handle length is adjustable from 61 - 132(cm) & the dustpan clips onto the broom handle for storage.



400-00654 RV FOLDING IRONING BOARD

A wooden tabletop ironing board with fabric cover that is small & easy to use. It features a sturdy chrome-wire iron rest & measures 81L x 30W (cm) when set up for use.



400-00656 RV WALL MOUNT TRASH CAN

A compact trash can that can be mounted onto a wall or inside a cabinet. Features a handy swing-top lid & comes with screws for mounting.

Specifications Dimensions: 13W x 28H (cm)

CAMCO FRIDGE ACCESSORIES

400-00690

FRIDGE BRACE Keep food from sliding as you travel. The Fridge Brace helps to keep cartons upright

to reduce the risk of messy spills. Comes in a pack of 2.

Specifications Weight: 145g Dimensions: 73D x 130W x 135H (mm)



400-00692 DOUBLE FRIDGE BAR

Keep order in your RV's fridge whilst travelling. These spring-loaded bars keep items in place and extend from 406 - 711 (mm).

Specifications

Weight: 295g Dimensions: 19D x 102W x 476H (mm)



400-00694 REFRIGERATOR BARS

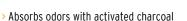
These are x3 single bars that act in the same manner as the Double Fridge Bar (above).

Specifications Weight: 349g Dimensions: 17D x 92W x 594H (mm)



400-00686 CAMCO FRIDGE AIRATOR WITH ON/OFF SWITCH

Camco RV Fridge Airator helps to cool the RV fridge evenly and keeps your food fresher. The Fridge Airator features a high-volume air circulator that absorbs odours with replaceable activated charcoal pack. Battery operated. Version with on/off switch available for easy use.



- Keeps food fresher by cooling your fridge evenly
- > On/off switch saves battery life
- > Perfect for any small sized refrigerator
- > Replaceable charcoal pack included
- > Runs on two size D batteries (not included)

400-00688 CAMCO FRIDGE AIRATOR CHARCOAL PACKS

Fridge Airator Replacement Charcoal Packs. Replace the charcoal pack monthly to stop odours and keep your Camco Fridge Airaton working efficently.









400-00696

CAMCO MINI ICE CUBE TRAY PACK OF 2

Small trays fit perfectly into RV or marine freezers. Provides small size cubes for quick freezing.



Specifications

Length: 22.86cm Width: 10.16cm Height: 2.54cm

FLAT OUT STORAGE REELS

Flat Out Storage Reels were made for the harsh Australian environment. They are the ideal storage solution for electrical leads or any of the Flat Out Hoses. Made from a grey, impact resistant plastic, they feature a turning handle (to assist with winding up) & a grip handle for comfortable carrying. Great for domestic, travelling & even the construction industry, they come with a Flat Out limited 3 year guarantee.

400-00700 FLAT OUT MULTI-REEL

Can hold one of the following: > 40m of heavy duty power lead > 18m of flat drink water hose

> 9m of flat sullage hose > 375 x 80 (mm)



400-00710 FLAT-OUT BARE COMPACT-REEL

Can hold one of the following: > 20m of heavy duty power lead > 12m of flat drink water hose > 7m of flat sullage hose > 300 x 65 (mm)



400-00800 FIAMMA OMNI STOP

An innovative yet simple accessory, ideal for keeping plates & items in place as you travel. Easy to lock & unlock, the securing bar is made from anodized aluminium & is 25cm high. The support handle is made from a sturdy plastic & is 20cm long.



400-00850

FIAMMA SOAP DISPENSER

A 200ml refillable liquid dispenser ideal for soap or shampoo. The container is transparent which helps to identify when you're running low. Its heavy duty push style pump ensures no mess with every use.

Specifications

Dimensions: 150H x 8D x 55W (mm)



400-00900 FIAMMA MOSQUITO NET FOR MOTORHOMES & CARAVANS

The mosquito net consists of two overlapping panels, each being 230 x 35 (cm). The bottom of each panel is reinforced & stays taught. It is easily installed by sliding into the wall track provided.



Your Caravan Store with MORE !!



POLE CARRIERS & ACCESSORIES

400-01100

POLE CARRIER (200CM X 15CM)

Comes with a pair of mounting brackets - great storage place for fishing rods, annexe poles or even cable for the humble tradie.



400-01102 **POLE CARRIER** (200CM X 10CM)

Comes with a pair of mounting brackets.



400-01110

SINGLE BRACKET (150MM) For pole carrier - sold separately.



400-01120 POLE CARRIER END CAP To suit 400-01100



400-01130 POLE CARRIER END PIN ASSEMBLY To suit 400-01100 (15cm diameter)



400-01132 **POLE CARRIER END PIN ASSEMBLY** To suit 400-01102 (10cm diameter)

400-01140 **SINGLE BRACKET (100MM)** To suit pole carrier (suits part number 400-01102) - sold separately.



COAST CARRIERS

If you're tired of wrapping cable or hose around your elbow to tidy up an area and then worry about where to store it, then the Coast range of Carriers is what you need. Made from a durable mesh and a vinyl front, each bag comes with a convenient handle to either hang somewhere for storage or for easy transportation. Available in 3 sizes.

400-01510 **ELECTRIC CABLE CARRIER** Holds up to 20m of cable

Specifications Dimensions: 270mm Diameter



400-01520 **DRINK WATER HOSE CARRIER** Holds up to 20m of drink hose

Specifications Dimensions: 345mm Diameter



400-01530 **GREY WATER HOSE CARRIER**

Holds up to 10m of grey water hose (with 27mm diameter)

Specifications Dimensions: 440mm Diameter









400-02210

1KG ABE FIRE EXTINGUISHER

Australian standard approved, this fire extinguisher is rechargeable & lightweight. It has a mounting bracket for convenient storage & is suitable for use in vehicles, boats, RV's, residential, garages, workshops & the like.

Specifications

Fire rating: 1A1ØBE Range of discharge: 3-4m





400-02220 **FIRE BLANKET** Suitable for cooking & clothing fires the blanket measures 1 x 1m



400-02260

MINI FIRST AID KIT Contains all the essentials: a first aid leaflet, a pair of latex gloves, a towel dressing, antiseptic wipes, non adherent dressing, a crepe bandage, gauze swabs & splinter forceps.



400-02292 **CARAVAN & RV OWNERS** HANDBOOK WALLET

- > Professional, sleek all black document wallet
- > Perfect way to store owner manuals, receipts, cards & service logs
- > Cheap, presentable way to bundle in all handover paperwork
- > Clear plastic pockets for business cards and elastic pocket for A4 documents.

400-02250

FIRE EXTINGUISHER HOLDER MAPLE Made from a 3mm ABS plastic this holder is a suitable housing for the 1kg Fire Extinguisher (part number: 400-02210). The cavity measures 135W x 345H x 95D (mm).



400-02252 FIRE EXTINGUISHER HOLDER WHITE The white version of the extinguisher holder above.



400-02254 FIRE EXTINGUISHER HOLDER BLACK 3MM ABS

PLASTIC

Your Caravan Store with MORE !!

TABLE LEGS & COMPONENTS



400-02310

WINEGLASS TABLE LEG COMPLETE WITH BASE & TOP

Popular table leg which stands 70cm tall. Comes in 4 parts - top plate, tube, bottom plate & anchor (which is bolted to the floor for extra stability). Powder coated in a neutral beige paint.



FIAMMA TABLE LEGS & PARTS

400-02362 FIAMMA TABLE LEG TRIPOD PRO

A newly reinforced and more stable tripod promoting carrying the table outside. Made from UV resistant plastic, it comes standard delivered with an anti-closing device.



400-02364 FIAMMA TABLE LEG RECESSED BASE



400-02366 FIAMMA CONIC TOP MOUNT CONNECTION

Made of aluminium & supplied with self threading fixing screws.



400-02368 FIAMMA RECESSED BASE PLUG

Covers the hole in the centre of the recessed base - part number 400-02364.



400-02370 FIAMMA TABLE LEG TUBE PRO (70CM)

This new leg is made of anodized aluminium with a 70cm max extension. It comes with 2 plastic joint caps.

Coast to Coast

TABLE LEGS

400-02400 SWING AWAY TABLE LEG

Comes complete with base & top. Has a sturdy construction with a chrome finish. Stands 73cm high.



400-02402 EAZY LIFT TABLE LEG

A height adjustable table leg with an adjustable collar for specific heights. Functioned by a single gas strut & requires 22kg to compress or increase height.

Specifications Height Range: 48 - 85.5 (cm)

400-02403

EAZY LIFT TABLE LEG WITH ROUND PLATE

All the same features as 400-02402 (above) but now comes with a round base plate.

Specifications Height Range: 48 - 85.5 (cm)



400-02409 WING NUT HANDLE FOR SWING AWAY TABLE LEG



400-02412

V-TYPE TABLE LEG Stands 705mm in height & has x4 predrilled screw holes.



400-02414 TABLE SUPPORT LEG - 305 (MM)





TABLE LEGS & COMPONENTS

400-02416

TABLE SUPPORT LEG - 355 (MM)



400-02418 TABLE SUPPORT LEG - 457 (MM)



400-02420 PLASTIC HINGE


To suit 400-02414, 400-02416 and 400-02418.



400-02422

WINE GLASS EXTENSION IN GREY HAMMER-TONE (140MM)

Suitable for use on an existing straight table leg, this extension converts a normal table top to a swivel table top. Simply remove the existing table top



(and plate), and place the extension piece into the top of the existing table leg. Tighten the wingnut to secure the extension piece into place. Refit the table top (and plate) on the extension piece. Fits all table legs with a 45mm tube diameter.

400-02424 WINE GLASS EXTENSION IN GREY HAMMER-TONE (215MM)

Suitable for use on an existing straight



table leg, this extension converts a normal table top to a swivel table top. Simply remove the existing table top (and plate) and place the extension piece into the top of the existing table leg. Tighten the wingnut to secure the extension piece into place. Refit the table top (and plate) on the extension piece. Fits all table legs with a 45mm tube diameter.



NUOVA MAPA TABLE LEG & SLIDE



NUOVA MAPA TABLE LEG AND SLIDE



The Nuova Mapa table leg is a fully adjustable telescopic table leg with turntable and slide system. This table can be easily adjusted into bed position if required. The bed position is factory set at 330mm and can be easily adjusted if another measurement is required.

400-02600

NUOVA MAPA TELESCOPIC AND ADJUSTABLE TABLE LEG (WITH TURNTABLE/SLIDING TABLETOP MECHANISM)

Encompassing ease and versatility, this revolutionary table leg is made in Italy from galvanised steel. Its spring loaded leg, can be lowered by pressing on the foot pump at the base and pushing down on the table top. Raising the table top is just as simple - press the foot pump again. The table top mechanism, made from lightweight aluminium, facilitates movement in and out of the dining area. A lift lever allows the table top to swivel up to 180°, as well as in a N, S, E or W direction.

Specifications

Diameter of leg base: 260mm Max Weight Capacity (in bed position): 100Kg Max Height (from floor to underside of table top): 710mm Min Height (from floor to underside of table top): 330mm



Coast to Coast

400-02602 NUOVA MAPA BLACK ADJ HEIGHT TABLE LEG WITH TURN TABLE & SLIDE



400-02610

NUOVA MAPA SLIDING TABLE TOP MECHANISM Suitable for use on existing Wineglass table legs, the Sliding

Mechanism retrofits in place of the standard (and immovable) table top mount.

Specifications Dimensions: 445W x 705L (mm)





COAST PICNIC TABLES

COAST PICNIC TABLES



We all know storage space is at a premium whilst you're travelling, so to taking the essentials (like tables and chairs) can sometimes be a pain. Why not install a picnic table on the outer wall of your RV? It's one less thing you have to pack and you can never leave it behind! Quick and easy to install, the Coast Picnic Tables feature powder coated, stainless steel hinges and are rated to a huge 30kg*. The table itself is made from SMC (sheet moulding compound) which is the same material used by Audi and Porsche! Available in white, the Coast Picnic Tables are suitable for installation on fibreglass and aluminium cladded RVs (note that in the case of aluminium cladded vans, the Picnic Table with Backing Plate must be installed). Comes with 2 keys so that you can lock your table in a "closed" position when not in use.

*Whilst the Coast Picnic Tables are rated to hold 30kg, you should ensure that the structure you're fitting it onto (i.e. aluminum cladding or fibreglass paneling) can hold that weight. Coast recommends that you: 1) Check with your RV's manufacturer, prior to installation, how much weight the walls will hold. 2) Ensure you do not exceed the weight that your RV manufacturer has recommended.

400-02700 PICNIC TABLE (WITH BACKING PLATE)

The backing plate creates a neat frame between the two fixed brackets on the picnic table. It Allows for extra mounting points should there not be any supporting

studs behind the spot you've chosen to install it.

Specifications Weight: 4.7Kg Dimensions: 805L x 435H x 30D (mm)



400-02720 PICNIC TABLE (WITHOUT BACKING PLATE)

Specifications Weight: 4.2Kg Dimensions: 805L x 435H x 30D (mm)



Your Caravan Store with MORE !!

COAST PICNIC TABLES



400-02730

PICNIC TABLE WHITE C/W CHROME LOCK Includes backing plate.

Specifications Dimensions: 800 x 450 (mm)



400-02732 PICNIC TABLE BACKING PLATE C/W 3M TAPE WHITE To suit 400-02730



Specifications Dimensions: 800 x 450 (mm)

400-02740 PICNIC TABLE BLACK WITH CHROME LOCK Includes backing plate.



Specifications Dimensions: 800 x 450 (mm)

400-02742 PICNIC TABLE BACKING PLATE WITH 3M TAPE BLACK To suit 400-02740

Specifications Dimensions: 800 x 450 (mm)



CARAVAN PICNIC TABLE WITH LED LIGHTING & BACKING PLATE

Now featuring bright LED lighting, Coast Picnic Tables are quick and easy to install on fibreglass or aluminium cladded vans. They feature powder coated stainless steel hinges, full size backing plate, chrome locks and have a 25Kg weight rating.

- Integrated 12V LED Lighting
- > 304 Stainless Steel Lockzs
- > Improved Drainage with 12 Drain Slots

400-02800 CARAVAN PICNIC TABLE BLACK 4RC WITH LED LIGHTING & BACKING PLATE



Specifications Dimensions: 800 x 445 (mm)

400-02802 CARAVAN PICNIC TABLE WHITE 4RC WITH LED LIGHTING & BACKING PLATE



Specifications Dimensions: 800 x 445 (mm)

400-02804 CARAVAN PICNIC TABLE RAL7037 GREY 4RC WITH LED & BACKING PLATE

Specifications Dimensions: 800 x 445 (mm)



400-02805 CARAVAN PICNIC TABLE SOJL25678 LIGHT GREY 4RC WITH LED & BACKING PLATE

Specifications Dimensions: 800 x 445 (mm)



Coast to Coast



TABBLE HINGES

CARAVAN PICNIC TABLE WITH BACKING PLATE

400-02820 CARAVAN PICNIC TABLE BLACK 4RC & BACKING

PLATE

Specifications Dimensions: 800 x 445 (mm)



400-02822

CARAVAN PICNIC TABLE WHITE 4RC & BACKING PLATE

Specifications Dimensions: 800 x 445 (mm)

400-02824

CARAVAN PICNIC TABLE RAL7037 GREY 4RC & BACKING PLATE



Specifications Dimensions: 800 x 445 (mm)

400-02826 CARAVAN PICNIC TABLE

SOJL25678 LIGHT GREY 4RC & BACKING PLATE

Specifications Dimensions: 800 x 445 (mm)



TABLE HINGE KITS

400-02900 TABLE HINGE KIT

Allows you to easily & quickly remove a table top. Kit includes: x1 metal rod (70cm), x2 plastic rod ends, x1 plastic bracket, x1 plastic bracket locator & x2 plastic removable hinges. Suitable for bi-fold tables.



400-02994 L PIECE FOR TABLE HINGE KIT



400-02995 TUBE + CENTRAL PLASTIC CLAMP FOR TABLE HINGE

400-02997 CENTRAL PLASTIC CLAMP (2 PART) FOR TABLE HINGE KIT



400-02998 CENTRAL ATTACHMENT FOR TABLE HINGE KIT



400-02999 PLASTIC END BRACKET FOR TABLE HINGE KIT



Your Caravan Store with MORE !!

COAST ADJUSTABLE ROOF RACKS



COAST ADJUSTABLE ROOF RACKS

Designed to suit most campers, Coast to Coast's Adjustable Roof Racks can be resized to fit almost any installation requirement.

Now there is room to take your surfboards, canoe or kayak on your next adventure, even if you already have a roof mounted A/C or TV antenna!

Features

- > Easy Multi-fit DIY Roof Rack Kit
- > Can be shortened in both length and width to suit your requirements.
- > Cross bars can be positioned to allow for roof top accessories.
 > Each kit comes complete with the brackets for both roof and side
- mounting options.
- > Stylish low profile design is available in Black.
- > Lightweight and durable
- > Made from tubular aluminum.
- > Weight rated to 100kg*
- > Complete with all required fitting and detailed installation instructions.

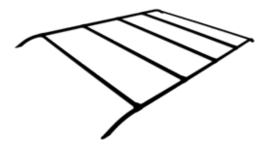
Specifications

Weight: 20kg Maximum Load: 100kg* Maximum Length: 3745mm Maximum Width: 2300mm Height: 140mm

* Please consult your camper manufacturer for roof load limit

400-04602

COAST ADJUSTABLE ROOF RACK BLACK



LUGGAGE BASKET

Suitable for Jayco and Coast roof racks, this handy luggage basket greatly expands the amount and type of cargo you can safely transport on your next RV adventure. Made from lightweight and durable tubular aluminum the basket is supplied preassembled with all required fittings for an easy installation.

Specifications

Weight: 12kg Maximum Length: 1500mm Maximum Width: 1000mm Height: 200mm

400-04610 ALUMINIUM LUGGAGE BASKET WHITE



400-04612 ALUMINIUM LUGGAGE BASKET BLACK



ROOF RACK CROSS BAR KIT

An extra cross bar with all required fixtures to add extra support to existing Jayco Roof Racks. Kit contains 4 brackets (1pair), 4 nuts and bolts and 1 cross bar. The bars are 2300mm long and can be cut to the correct length.

400-04614 ALUMINIUM CROSS BAR PACK FOR ROOF RACK WHITE



400-04616 ALUMINIUM CROSS BAR PACK FOR ROOF RACK BLACK





COAST ROOF RACK ACCESSORIES

BIKE RACKS

Coast to Coast's range of Bike Racks feature a compact and sturdy design, excellent guality, well thought-out usability and outstanding value.

Coast Bike Racks are supplied pre-assembled for easy DIY installation and are specially designed to suit both Jayco and Coast to Coast adjustable roof racks.

Coast Bike Racks are an affordable and convenient solution to take your bikes with you on your next trip.

400-04650

COAST ALU STAR BIKE RACK

- > For upright assembly
- > Can be mounted to both Jayco and Coast Roof Rack Systems
- > Fast and easy installation by means of plastic hand wheels.
 - For 1 bike up to 133cm wheelbase and 80mm frame diameter
- Supplied with extra mounting brackets that also suit car roof racks

Specifications

Load capacity: 15kg Weight: 2.15 kg

400-04652

COAST SUPER BIKE RACK

- > For upright assembly
- > Can be mounted to both Jayco and Coast Roof Rack Systems
- > Plastic hand wheels for fast and easy installation
- > Suitable for bikes frames up to a width of 80mm
- > For almost all tyre widths, from racing bikes to mountain bikes
- > Swivel catch on the lockable toggle screw
- > Adjustable wheel holder trays with protective plastic end caps
- > Supplied with extra mounting brackets that also suit car roof racks

Specifications

Load capacity: 15kg Weight: 2.9 kg



FIAMMA SECURITY HANDLES

A handle designed to lock across the main door to provide extra security & also double as a grab handle to get into your caravan comfortably. Available in two sizes.

400-03010 **FIAMMA SECURITY 31 HANDLE (WHITE)**

Made with solid painted aluminium with 30mm diameter & 2mm thickness. Takes up little space when folded against the wall. Comes complete with key lock & safety release handle, installation brackets, screws & internal counterbrackets.



400-03020 FIAMMA SECURITY 46 HANDLE (WHITE)

Has all the same features as the Security 31 Handle but with a longer handle extension.



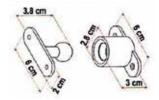


400-03090

FIAMMA DOOR HOLDER GREY

Prevents the door to your RV from swinging open/ closed when windy.





Your Caravan Store with MORE !!

SECURITY HANDLES



CAMCO RV GRAB HANDLES

The Camco RV Grab Handle is a simple, efficient way to make entering and exiting your RV safer. After the one-time, easy installation, the Camco RV Grab Handle provides a secure hand-hold on the left or right side of your RV door. When not in use, the Grab Handle easily lifts and rotates to lay flat against the side of the RV. The durable aluminum construction with UV resistant plastic brackets is built to last. Use the Camco RV Grab Handle to replace your old or broken grab handle, or to install on an RV that has never had a grab handle. All installation hardware is included.

- Provides a secure hold for entering and exiting your RV
- > Easily installs to the side of any RV
- > Ergonomic design provides solid, secure grip
- > All installation hardware included
- > Durable and weather resistant

Specifications Height: 72.9cm Width: 37.6cm Depth: 6.1cm 400-03030 CAMCO FOLD AWAY GRAB HANDLE - BLACK

400-03530

TOYLOK W/15FT CABLE + PADLOCK

Scavengers are everywhere. ToyLok's tamper-resistant design keeps your gear safe while you're away. Thanks to ToyLok, your belongings will be there when you get back.

Specifications

- > Easy, bolt-on installation
- > Built-in clutch prevents cable snap while retracting
- > 15 feet of PVC coated, anti-abrasion cable
- Internal breaking and pulley system allows users to choose their optimum length of cable
- > 8,000 pound rated cables ensures your gear stays safe
- > Keys, padlock and mounting hardware included

BED END GARAGES

Suitable for use on most brands of camper trailers, these Bed End Garages allow you to make use of otherwise wasted space. It keeps items such as the kid's toys, BBQs, canoes and even the humble porta potti hidden! No drilling, screwing or stitching is required to create this PVC enclosure. Heavy duty Velcro connects the walls to the underside of your folded out bed end. Tent pegs are provided to secure the Bed End Garage to the ground and access can then be gained using the zipper. Available in white in two models - on-road and off-road.





400-04500 CAMPER BED END GARAGE FOR ON-ROAD CAMPERS

Specifications Overall Dimensions: 4500L x 1400H (mm)

400-04510 CAMPER BED END GARAGE FOR OFF-ROAD CAMPERS

Specifications Overall Dimensions: 4500L x 1650H (mm)

400-03054 FIAMMA SECURITY SAFE DOOR WHITE

CAMCO FOLD AWAY GRAB

400-03032

HANDLE

- WHITE





coastrv.com.au



FIAMMA STORAGE POCKETS

FIAMMA STORAGE POCKETS

400-05000

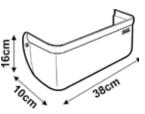
FIAMMA STOW-ALL POCKET M Made of scratch resistant plastic & is easy to install with the provided screws. Available in white only.



400-05010 FIAMMA STOW-ALL POCKET XL

A practical storage pocket that is easily installed onto doors or walls with screws provided. Made of scratch resistant ABS & is available in grey only.





400-05004 FIAMMA STOW-ALL POCKET

Made of scratch resistant plastic & is easy to install with the provided screws. Available in white only.



TRAVELLERS TWIN PET BOWLS

These travellers pet bowls feature folding legs that lock for space saving storage while on the road and height adjustment when in use.

The frame is made of ABS plastic, the bowls are removable stainless steel and the feet are silicone for grip. The top surface features a handy design that prevents food from spilling over or can be filled with water to create a moat keeping ants from reaching the bowls.

TRAVELLERS TWIN PET BOWL - HEIGHT ADJUSTABLE - BLACK

300-06100

TRAVELLERS TWIN PET BOWL - HEIGHT ADJUSTABLE - GREY

300-06104



Your Caravan Store with MORE !!

ADCO RV COVERS



ADCO RV COVERS

Australia and New Zealand has seen the new era of RV protection, thanks to the American RV cover giant ADCO making their newest Designer Series covers exclusively available from Coast to Coast. Backed by a huge 3-year



warranty, the ADCO Designer Series Olefin HD™ RV Cover is available to suit Camper Trailers, Caravans, Pop Tops and Motorhomes. They're designed for high sun exposure, high moisture, long term storage and even snow, making it the most durable cover on the market! It features superior UV stabilised and breathable fabric that blocks out 99.8% of the suns damaging UV rays. On the Caravan, Pop Top and Motorhome models, there are zippered panels along one side. These allow you access to the interior of your RV whilst the cover is on, and because of the eyelets on these panels, they can also double as an awning!

Features

- > Top panel is made of Olefin HD[™] fabric. This new proprietary fabric has outperformed other leading roof materials and beads water on contact. Some water may penetrate the cover in heavy rains.
- > Side panels are made of four layers of polypropylene with a soft lining that won't scratch your RV paintwork.
- > A cinching system with buckles prevent billowing fabric on the front and rear.
- > The lining of the cover is reinforced on all corners to protect against tears caused by sharp edges.
- > Air vents help to eliminate moisture build-up.

ADCO CAMPER COVERS

Fits Camper Trailers up to 86" (2.18m) wide and 54" (1.37m) high.



Part Number	Description
400-06500	10' - 12' (3.06 - 3.67m)
400-06502	12' - 14' (3.67 - 4.28m)
400-06504	14' - 16' (4.28 - 4.90m)

ADCO CARAVAN

COVERS Fits Caravans up to 104" (2.64m) wide and 93" (2.36m) tall.



Description
14' - 16' (4.28 - 4.90m)
16' - 18' (4.90 - 5.51m)
18' - 20' (5.51 - 6.12m)
20' - 22' (6.12 - 6.73m)
22' - 24' (6.73 - 7.34m)
24' - 26' (7.34 - 7.92m)

ADCO POP TOP COVERS

Fits Pop Tops up to 101" (2.57m) wide and 71" (1.80m) high



Part Number	Description
400-06522	12 - 14' (3.67 - 4.28m)
400-06524	14' - 16' (4.28 - 4.90m)
400-06526	16' - 18' (4.90 - 5.51m)
400-06528	18' - 20' (5.51 - 6.12m)

ADCO MOTORHOMES

COVERS Fits Motorhomes up to 104" (2.64m) wide and 93" (2.36m) tall



Part Number	Description
400-06530	20 - 23' (6.12 - 7.01m)
400-06532	23' - 26' (7.01 - 7.92m)
400-06534	26' - 29' (7.92 - 8.84m)



ALL CLIMATE DESIGNER SERIES OLEFIN HD" RV COVER

ALL CLIMATE WATER RESISTANT 4 LAYER HIGHLY BREATHABLE

1) Highly Protective 4 Layer Olefin HD™ Roof Panel

- Proprietary fabric has outperformed other leading roof materials
- Maximum protection against damaging UV rays
- Water resistant yet breathable
- Beads water on contact

2) Dual Front & Rear Cinching System

Removes slack and removes billowing

3) All Corners Reinforced

Protects against tears caused by sharp edges

4) Eyelets In Hem

• Easily convert entry doors into a sun awning (Excludes Camper Trailer)

8

5) Air Vents

• Help to eliminate

moisture build-up

(Excludes Camper Trailer)

6) Passenger-Side Zippered Entry Panels

• Easy access during storage (Excludes Camper Trailer)

8) Polypropylene Side Panels

7) Door Flaps Double

As Sun Awning

(Excludes Camper Trailer)

• Breathable & durable 4 layers



POP TOP, CAMPER TRAILER, CARAVAN, OR CLASS C MOTORHOME



Front and Rear Cinching System Removes slack and reduces billowing



Olefin HD™ Roof Panel Effectively blocks 99.8% of the

sun's damaging UV rays and beads water on contact



Four Layer Top & Sides Allows cover to breathe while resisting moisture

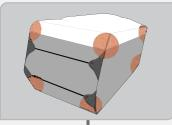


Passenger-Side Zipper Entry Doors for easy covered access, regardless of door position (Excludes Camper Trailer)



Air Vents

Help the cover to breathe and prevent mould and mildew (Excludes Camper Trailer)



Extra Reinforcements

On all four top & bottom corners help protect against sharp edges & reduces wear



Weighted Buckle Toss-Under

Allows you to easily toss the installation straps under your RV to connect to the opposite side



Storage Bag Included Easily store your cover when it is not in use



Superior UV stability effectively blocks 99.8% of the sun's damaging UV rays that can fade interior & exterior surfaces



°. A0

RAIN

SUN

SNOW

ADCO RV COVERS



ADCO ULTRA TYRE GUARDS

- > Protect your vehicle's tyres from blowouts
- > Durable heavy-duty flannel backed vinyl repels liquid and saves tyres from the sun's damaging UV rays and other environmental hazards
- > Overlapping seams, double needle stitching and reinforced grommets
- > Eliminate premature cracking of sidewalls
- > Bungee-ball fastening system eliminates loss to wind
- > Two Tyre Guards per box

400-06200 ADCO TYRE GUARD WHITE 30"- 32"

400-06202 ADCO TYRE GUARD WHITE 27"- 29"



ADCO TYRE COVER DIAMOND PLATE

- > Protects spare tyres from damage caused by UV rays and other elements
- Prevents rubber from damage and cracking which can cause popping and punctures
- > Super heavy-duty vinyl construction
- > Designed to look and feel like diamond plated steel
- > Elasticized rear seam for a snug fit
- > Bottom drainage to prevent moisture buildup
- > UV and cold crack treatment

450-06300

ADCO TYRE COVER DIAMOND PLATE 29 3/4"

450-06302 ADCO TYRE COVER DIAMOND PLATE 27"

450-06304 ADCO TYRE COVER DIAMOND PLATE 25 1/2"



PREMIER ONE CLEANING PRODUCTS

If you've ever found giving your RV a good clean bit of a mission, Premier One have come up with a great, practical idea! Telescopic, industrial strength poles that have a screwend to attach a brush head. The brush head has super soft, non-abrasive fibres on it... so you don't have to worry about scratching the paint work on your RV.

There are two types of telescopic options available:

- > A non-flow through pole, with a comfortable safety grip
- > A flow through pole, with a comfortable safety grip.

This one is particularly useful because you can attach hose to it, allowing water to flow through the pole and onto the brush head. There is also an "on/ off" switch at the end of the pole so that you're able to minimise water wastage.

These poles and brushes are great for use on your RV or around the home, cleaning those hard to reach windows is now a breeze. Also great for the marine, transport and manufacturing industries.

400-05100 PREMIER ONE QUAD BRUSH HEAD



400-05110 PREMIER ONE BI-LEVEL BRUSH HEAD

Two-sided, contoured brush head. Soft bristles that are safe to use on all vehicles and designed to get into difficult spots.



400-05200 PREMIER ONE NON FLOW POLE

Made from lightweight aluminium, the non-flow through pole extends up to 2.5m



400-05300

PREMIER ONE FLOW THROUGH POLE

Made from lightweight aluminium, the flow-through pole extends up to 2.5m It also has an on/off feature built into the handle to limit water wastage.





CLEANING PRODUCTS

400-05340

PREMIER ONE CARAVAN WASH 5L BOTTLE

Premium caravan wash, works in conjunction with the Premier One Foam Gun. This high foaming, PH neutral and environmentally formula is perfect for any dirty RV.



400-05350

CAMCO RV WASH PODS - 6 PER PACK

Camco's easy to use RV Wash Drop-Ins help wash away years of built up dirt and grime on your RV. One convenient, premeasured drop-in dissolves in 11.3 liters of water that can then be used to scrub away at your RV. The re-sealable bag of 6 drop-ins is more lightweight than most liquid or gel cleaners, making it easy to take with you on the road. Cleaner is



biodegradable, fragrance-, phosphate- and SLS-free and contains no added dyes.

OUTBACK'S RV SUPER WASH

This product has been specially formulated to dissolve iron ore and red dirt quickly and efficiently without using dangerous chemicals or damaging the sensitive surfaces on your RV or Caravan. It is made with an acid-free, environmentally sustainable solution that can be used safely on a wide range of surfaces from painted to plastic to aluminium.

RV Super Wash is a highly versatile product that can be used on any surface of your Vehicle making it the ideal solution for the keen travellers making their way across the expansive landscape.

400-05360 OUTBACK'S RV SUPER WASH - 750ML



400-05362 OUTBACK'S RV SUPER WASH - 5L



TRAIL-A-MATE

450-00060 TRAIL A MATE HYDRAULIC JOCKEY WHEEL AND JACK KIT

Specifically designed for use with a caravan chassis, the Trail A Mate provides a unique way of making the hitching and unhitching of your caravan or camper trailer very easy (no matter how low your caravan or camper trailer might be). By removing the pin, the wheel can be replaced by the base plate and an adjustable clamp, thus turning the jockey wheel into a jack. The kit includes: hydraulic jack on shaft, lifting clamp, jockey wheel, base plate with pin, lifting





handle, bracket and bars, and a comprehensive instruction guide.

450-00085 TRAIL A MATE MARK II HYDRAULIC JACK ONLY

A heavy duty jack designed for lifting large caravans, boats and trailers. It comes with a base that enables the Mark II to be used not only as a lifting device but also as a jack stand. Manufactured to Australian and New Zealand standard 2693/2007, it has a lift capacity of up to 35cm.

Specifications Working Load Limit: 1500kg Aggregated Trailer Mass: 3500kg

* Does not include A-Frame Clamp



Your Caravan Store with MORE !!

TRAIL-A-MATE



450-00087 TRAIL-A-MATE JACK COVER

Keep your Trail-A-Mate jacks in the best possible condition with the Trail-A-Mate Jack Cover. The cover ensures thorough protection all year round from the harsh Australian elements. Made from heavy duty all-weather material, the high-quality construction is made to last.



450-00089 TRAIL A MATE 60MM CLAMP FOR MARK II HYDRAULIC JACK

An optional clamp to enable you to

use the Mark II Hydraulic Jack as a

Chi

jockey wheel instead of having it permanently fixed to your RVs frame.

450-00940 TRAIL-A-MATE JOCKEY WHEEL CLAMP ANTI-THEFT LOCK

Brand new, easy to install anti-theft lock by Trail-A-Mate. Designed to secure their popular Hydraulic Trailer Jacks. This anti-theft device protects your expensive jockey wheels such as Traila-Mate or any jockey

wheel from being stolen, features:

- Converts a standard jockey wheel clamp into a lockable clamp
- > Fits in minutes
- > Comes complete with dust cap

450-00102

COAST JACK PADS (80MM)

Made with a durable plastic construction, Coast's Jack Pads are easy to attach. They have a universal fit & a unique channel that prevents ants from crawling up the stabilizer legs. Comes in a set of 4 & includes 4 anti-rattle sleeves.

Specifications Dimensions: 158L x 138W x 74H (mm)





450-00118

STABILISER JACK PADS

Prevent your jacks or awning legs from sinking into grass or sand. Interlocking for convenient storage with a handy velcro strap. Built in handle for ease of use. Solidly constructed of a durable polypropylene with UV filters & comes in a set of 4.



JACK LEVELLING BASES

450-00120 ALKO BIG FOOT CARAVAN JACK

Alko Big Foot Caravan Jack Steady "Foot" - Anti sinking bases for the bottom of jack legs, comes in a set of 4. 1.0: 80mm



450-00121

ALKO SINGLE FOOT PIECE Single Foot Piece to Suit Alko Big Foot Caravan Jack Steady.



450-00127 FIAMMA PLATES PRO (GREY)

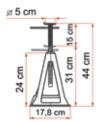
A set of four anti-sinking bases with four plastic pins to fasten to the RVs drop down legs. They can be a permanent fit if required, simply leave the pin in place.



450-00132 FIAMMA PLASTIC STAKKA JACKS (GREY)

Made from UV-resistant plastic, these grey plastic jacks have an adjustable height (from 31 - 44 cm). Comes in a set of four jacks, each weighing 0.8kg. Each jack has a max load of 750kg.









LEVELLING SYSTEMS

450-00152

RUBBER JOCKEY WHEEL RECEIVER

Acts as a chock for your jockey wheel. Has raised edges to ensure your jockey wheel does not roll once it is in the stationary position.



450-00160 ALUMINIUM STABILISING TRAILER JACK

Features a heavy duty non-corroding, cast aluminium base with steel screw assembly & a permanent handle. Each jack has a weight capacity of 2721kg. Comes in a set of 4.



CAMCO WHEEL CHOCKS

Solidly constructed of durable hard plastic with UV inhibitors, these yellow chocks are ideal for caravans & motor homes. They are sold separately & are available in two sizes.

450-00210

WHEEL CHOCK Suitable for wheel diameters of up to 26" (66cm).



450-00220 SUPER WHEEL CHOCK Suitable for wheel diameters of

up to 29" (74cm).

450-00232 CAMCO TRAILER AID PLUS

Trailer-Aid is the fast, safe and easy way to change a trailer's flat tyre. Made from lightweight super strong polymer, Trailer-Aid is easy to travel with and makes changing your trailer tyre simple, even if you're alone. Trailer-Aid Plus is designed specifically for recreational trailers and gives an additional 1 inch lift. The extra 1inch lift makes Trailer-Aid Plus handy when performing maintenance on brakes, wheels, and axles.



Dimensions: 610L x 140W x139.7H (mm) Holds up to 6,800kg.



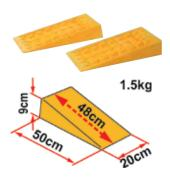




FIAMMA LEVEL SYSTEMS

450-00260 MAGNUM LEVELS

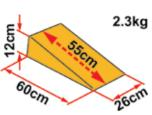
Lightweight blocks to level your RV that won't crack like wood. It has a self-locking overlapping system & has a max axle weight of 8t. Comes in a set of 2.



450-00262 JUMBO LEVELS

Ideal for RV's with twin tyres, the jumbo system also has the overlapping feature & has a max axle weight of 14t. Comes in a set of 2.





450-00273 FIAMMA LEVEL BAG



Specifications

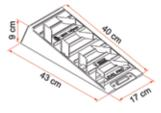
Dimensions: 185 x 245 x 650 (mm)

450-00274 LEVEL PRO

Now available in grey, the Level Pro is great for caravans or trailers with small wheels (up to 145mm tread width). Made from HDPE that is also UV-resistant, they have a max axle weight of 5t. They can also be stacked on top of each other if the need for extra height arises. Comes in a set of 2.

Specifications Weight: 0.8kg each





Your Caravan Store with MORE !!

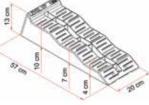
LEVELLING SYSTEMS



450-00276 LEVEL-UP RAMPS

Fiamma's bestselling ramps are now available in grey. They are still lightweight, strong and anticorrosive, making these the best levelling choice for your RV. The Level Up has 3 levels with a ridged surface to grip the tyres in place. They have a max axle weight of 5t and come in a set of 2.





Specifications Weight: 1.45kg each

450-00278 ANTI-SLIP PLATE

Now available in grey, these anti-slip plates lock onto a Fiamma ramp to provide extra grip for your RV tyres. It is especially handy on paved surfaces. Weighs just 100g and is available as a set of 2.

Specifications

Dimensions: 100W x 160L (mm)

450-00279 FIAMMA CHOCKS FOR FIAMMA LEVELS (GREY)

Sold in pairs, chocks are used with Level Ups, Level Pros or Level Magnums to secure the wheels during long stopovers. They come with steel hooks and are solidly made from UV-resistant polyethylene.



450-00280 FIAMMA LEVEL BAG S

A smaller version of the Level Bag (part number 450-00273), the Level Bag S is suitable for use with Level Pros and Level Magnums.

Specifications

Dimensions: 150H x 220W x 570L (mm)

450-00304

CURVED LEVELER AND WHEEL CHOCK > Easy drive-on leveller adds up to 4"

- (101mm) in height
- > Honeycomb design makes leveller lightweight but durable
- Included chock has non-slip rubber grippers on the bottom
- Compact length makes leveller compatible with tandem wheel spacing without modification

EXPLORE LEVELLING SYSTEM

450-00396 EXPLORE CVL2 LEVELLING RAMP (PAIR)

Made in Australia and specifically designed for tandem axle trailers, these levellers have a 5 tonne capacity. Super strong, they're able to raise a wheel up to 100mm (without the use of a jockey wheel)! They feature an extra wide tread to cater for tyre widths of up to 250mm and are lightweight at just 1.8kg each.



Specifications

Dimensions: 140H x 570L x 250W (mm)

450-00398 WHEEL CHOCKS TO SUIT CVL2 LEVELLING RAMPS



450-00399 STORAGE BAGS FOR CVL2 LEVELLING RAMPS

Designed specifically for the CVL2 range, the storage bag is made from tough polyester with a PVC backing. Each bag will fit a set of CVL2 levellers and a set of wheel chocks.









COAST RED LEVELLERS

COAST RED LEVELLERS



Essential for all Caravanners, Coast's range of RV levelling solutions, highly visible they are made from UV resistant polypropylene to withstand prolonged outdoor use.

450-00460

COAST RED STD SINGLE WHEEL LEVEL & CHOCK KIT

Each kit comes with 1 x wheel ramp with grip spikes, 1 x chock to suit and 1 x anti-slip plate. Comes with a carry bag.

- > Highly Visible
- > Rated to 2 ton
- > Includes handy storage bag
- > Level ramp has a solid base with anti-slip spikes which means that it will not sink into soft ground
- > Anti-Slip plate clips onto the leading edge of the level ramp
- > Manufactured from tough UV resistant polypropylene plastic for superior strength
- > Kit includes level, chock and anti-slip plate, with bonus storage bag
- > Two ramps can link together side by side. Ideal for Dual Axle Motorhomes

Specifications

Level ramp dimensions: 520mm (I) x 200mm (w) x 125mm (h) Chock dimension: 150mm (I) x 120mm (w) x 100mm (h)

450-00462 COAST RED SINGLE MULTI LEVEL RAMP

Each pack contains: x1 Tri-Level Wheel Ramp

- > High visibility
- > Each level has three different heights
- > Rated to 2 ton
- > Includes a handy storage bag
- > Made from UV-resistant polypropylene
- > Helps to level caravans or motorhomes on uneven ground
- > Lightweight
- > 3 height levels 4, 7 & 10 cm
- > Anti-slip surface for extra grip
- > Suitable for vehicles up to 2 ton

Specifications

Level ramp dimensions: 610mm (I) x 210mm (w) x 120mm (h)

450-00464

COAST RED STD SINGLE WHEEL CHOCK

Suitable for use with the standard wheel ramp part number 450-00460. These are sold singularly.



Specifications

Chock dimensions: 150mm (I) x 120mm (w) x 100mm (h)

128



JOCKEY WHEELS



450-00466

- COAST RED TYRE SAVERS 2-PACK
- > Prevents flat spots on your tyres
 > Suitable for tyres with diameters from 10" to 20"
- > Works with most types of security wheel clamp
- > Suitable as a "Stop" by bolting to garage floor
- > Suitable for use with caravans, trailers & any vehicle that is stationary for long periods
- > Two ramps can link together side by side. Ideal for Dual Axle Motorhomes

Specifications

Tyre Saver dimension: 440mm (I) x 200mm (w) x 40mm (h)

COAST RED TREAD AND STORE

450-00490 COAST RED TREAD AND STORE - FOLDING COMBINATION RECOVERY BOARDS & STORAGE BOX

> Set of folding vehicle recovery



- boards > Provides traction if stuck in sand, mud
- or snow > Doubles as a heavy-duty storage box
- > Hinged lid for easy access to stored

content

COAST JOCKEY WHEELS

Coast to Coast's range of quality jockey wheels is now available. Perfectly suited for most caravan, trailer and horse float applications, this new range has all of your jockey wheel needs sorted.

The range features three jockey wheel size variants from 6" to 10". The smaller wheels are ideal for use on paved and hard surfaces while the 10" wheels allow for even soft ground surfaces to be navigated safely. Each jockey wheel size is available with the choice of standard or swivel clamp. The swivel clamp allows the jockey wheel to be quickly and conveniently rotated out of the way when your hitched up and ready to hit the road.

Coast Jockey Wheels come individually packaged in shipping cartons while additional standard clamps are available in retail packaging. Don't miss out, stock up on these exceptional value Jockey Wheels today.

450-10000 COAST 6" JOCKEY WHEEL + STD CLAMP

Specifications Capacity: 340kg Lifting height(mm): 254 N.W: 4.5kg



450-10002 COAST 6" JOCKEY WHEEL + SWIVEL CLAMP

- ··· ··

Specifications Capacity: 340kg Lifting height(mm): 254 N.W: 6kg



450-10004 COAST 8" JOCKEY WHEEL + STD CLAMP

Specifications Capacity: 340kg Lifting height(mm): 254 N.W: 6.3kg



450-10006 COAST 8" JOCKEY WHEEL + SWIVEL CLAMP

Specifications Capacity: 340kg Lifting height(mm): 254 N.W: 7.5kg



450-10008 COAST 10" PNEUMATIC JOCKEY WHEEL + STD CLAMP

Specifications Capacity: 340kg Lifting height(mm): 254 N.W: 6.2kg



450-10010 COAST 10" PNEUMATIC JOCKEY WHEEL + SWIVEL CLAMP

Specifications Capacity: 340kg Lifting height(mm): 254 N.W: 7.5kg





coastrv.com.au

SECTION

JOCKEY WHEELS

450-10020 **COAST STD JOCKEY** WHEEL CLAMP (50MM/750LBS)



ALKO JOCKEY WHEELS

450-00600 ALKO 6" JOCKEY WHEEL Has a standard clamp with a solid rubber tyre (150D x 50W mm).



450-00610 ALKO 6" JOCKEY WHEEL Has a locking pin swivel bracket with a rubber tyre (150D x 50W mm).



450-00620 ALKO 8" JOCKEY WHEEL Has a standard clamp with a rubber tyre (200mm diameter) & steel rim.



450-00632 ALKO 10" JOCKEY WHEEL

Has a standard clamp with a solid tyre (250mm diameter), suitable for softer ground thanks to the larger wheel diameter.



450-00686 ALKO 8" SOLID **TYRE WHEEL**

450-00684 ALKO 6" SOLID **RUBBER WHEEL**



450-00644 **ALKO THRUST BEARING**

450-00642

ALKO 10" JOCKEY WHEEL

with a solid tyre (250mm diameter).

has a large locking pin swivel bracket

Used on 6", 8" and 10" Alko jockey wheels and power mover.




450-00646 ALKO JOCKEY WHEEL HANDLE Suitable for pin-type handles.



450-00660 **ALKO POWER MOVER** Has a ratchet mechanism for

added convenience & a solid tyre (250mm diameter).







Your Caravan Store with MORE !!

JOCKEY WHEELS



450-00698

SOLID RUBBER TWIN JOCKEY WHEEL (WITH CLAMP)

Perfect for using in combination with your caravan or trailer mover and is suitable for use with single axle and dual axle trailers. The benefit of using the Twin Jockey Wheel is that it does not dig in or jam up on surfaces like some single jockey wheels. It greatly improves the operation on a single and dual axle caravan/ trailer mover regardless of the caravan/ trailer weight. The Twin Jockey Wheel has a heavy



duty clamp and the wheels are 10" solid rubber. The tyre has a steel centre with a bronze bush bore while the jockey wheel itself is zinc plated to deter rust.

Specifications

Weight: 17kg Lift Capacity: 225mm Static Load Capacity: 1000kg

JOCKEY WHEEL CLAMPS

450-00669 ALKO PREMIUM WIDE CLAMP



450-00700 STANDARD BOLT ON CLAMP (no swivel function) to suit jockey wheel.



450-00702 ADJUSTABLE SWIVEL JOCKEY WHEEL BRACKET

Has a locking pin swivel function (150H x 210W mm).





WINDER HANDLES

450-00711

SLOTTED STYLE WINDER HANDLE TO SUIT REAR JACKS

Specifications Length: 700mm (including the handle)



450-00712

HEX STYLE WINDER HANDLE TO SUIT CORNER JACKS

Specifications

Length: 800mm (including the handle)



450-00714 HEX WINDER HANDLE

Specifications Length: 1150mm (including the handle)



ARK JOCKEY WHEELS

450-00720

150MM (6") STANDARD WHEEL Has a locking swivel u-bracket & a 350kg load capacity.

Specifications Maximum Extension: 250mm



450-00722 200MM (8") STEEL RIM

RUBBER WHEEL Has a locking swivel u-bracket & a 350kg load capacity.

Specifications Maximum Extension: 250mm





coastrv.com.au



JOCKEY WHEELS

450-00742

ARK XO SERIES JOCKEY WHEEL

Ark's new Extreme Off road Series (XO) Jockey Wheel is probably the toughest, most advanced Jockey Wheel in Australia today. But not only is it tough, it's also versatile - with multiple height options, a highly maneuverable trailing yoke design and 5 different yoke locking positions.



- > Magnetic, removable, side-winding handle
- > Heavy duty body with 750kg rating
- > 4 x adjustable height positions
- > Heavy duty swivel clamp
- > Dual wheel with sealed bearings & off road tread
- > Rust resistant finish

450-00750 6" SOLID RUBBER WHEEL TO

SUIT JOCKEY WHEEL

Specifications Wheel diameter: 140mm Tread width: 40mm

450-00910 TRAILER COP ANTI-THEFT COUPLING LOCK

The ball type anti-theft trailer lock that prevents thieves from towing your trailer away by expanding in your coupler. Suitable for use on 50mm couplers, it takes just a minute to install.



450-00924 KOVIX TRAILER HEAVY DUTY PADLOCK

Built for maximum security, this unique alarmed trailer lock is the ultimate deterrent to would-be thieves. Designed by Kovix Australia the heavy duty KTR-18 alarmed trailer lock is made from 304 grade stainless steel. Resistant to impact, drilling and cutting this ultrastrong trailer lock features an 18mm pin with an anti-cutting sleeve.

This smart lock's alarm can be turned on or off and is triggered by a motion sensor that activates the 120dB alarm for 10 seconds. The lock is rust resistant and





its electronics are water proof so it can be left out in the elements. Built to suit standard 50mm ball hitches, Off Road D035 and Treg-style block hitches, the KTR-18 is as versatile and smart as it is tough.

Features

- > Anti-Impact and Drill Resistant
- > Weatherproof Electronics (IP67)
- > Removable Ball to Fit a Wide Range of Hitches
 - (H 100mm x W 155mm x D 35mm Inside W 80mm)
- > Built in Loud Alarm Sounds at 120dB
- > Long Life 3V Lithium Battery Included
- > Double Locking Pin System

450-00932 KOVIX D035 COUPLING LOCK

Protect your caravan, camper or boat with this purpose-built lock for the D035. Unique Features:

- > Fits the D035 coupling
- > Weather resistant
- > Ultra-Strong. Heavy duty, 304 stainless steel construction
- >18mm locking pin
- > Anti-impact, saw and drill resistant

450-00927 MILENCO SECURITY PIN LOCK T/S D035 PIN COUPLING

- 1/5 D035 PIN (
- > Secures your RV
- > Complete with plastic storage case
- > Made from Heavy Duty Steel
- Integrated high security lock
 Fast and simple to fit
- Compact and lightweight
- Variable height setting



Your Caravan Store with MORE !!

STEPS

SECTION

MILENCO SECURITY CABLE

- > Coated braided stainless steel cable
- > Secure your valuables- Bicycles, BBQ, Portable Fridge
- > Integrated combination security lock
- > Fast and Simple to Fit
- > Compact and Lightweight design
- > Combination lock set your own code.

450-00928

6m



450-00929

10m



450-00926 MILENCO AUSTRALIAN HITCHLOCK WITH CHAIN LOCK

- > Tough and dependable steel
- > Clamps over tow ball and secured chains
- > Complete with 3 Keys
- · complete with 5 ke



450-00931

DUAL TRAILER COUPLING LOCK HEAVY DUTY - INC. PADLOCK

Secure your parked caravan to the towing vehicle and secure it even when its not attached to a vehicle,



Features

- > Heavy duty coupling lock
- > Works when hitched and unhitched.
- > Simple and easy to use
- > Supplied with high-quality padlock
- > Suits Australian 50mm ball couplings
- > Suitable for use with caravans, trailers and horse floats

450-01050

CAMCO FOLDING STEP

Holds up to 136kg (300lbs) & has a large non-slip surface. Folds flat for easy storage (grey).



450-01070 MGI MILENCO GIANT SINGLE STEP - 200KG RATED

Features a giant tread area that strictly meets safety guidelines to allow a safe carry load of 200kg, skid resistance, and a tread that is nonslip, even when wet. Produced using 100% recycled plastic.



Specifications

Tread Size: 455mm x 363mm Height: 265mm Weight: 1.7kg

450-01072 MGI MILENCO DOUBLE STEP

- 200KG RATED

Emphasizes safety with non-slip tread and highly skid-resistant upper tread surface for maximum safety in both wet and dry conditions. Fitted with four rubber feet to prevent skidding on asphalt and peg holes for use on grass.



Specifications

Tread Size: 360mm x 220mm Height: 185mm x 365mm Weight: 2.9kg

450-01104 COAST FOLDING ALUMINUM RV STEP (220KG CAPACITY)

This folding aluminium RV Step features a light weight and sturdy design and can support up to 220kg. It has anti-slip strips and grippy rubber feet for extra stability.



Specifications Folded size: 47.5 x 30 x 7cm Open size: 47.5 x 30 x 22.5cm Net weight: 2.2kgs



coastrv.com.au



STEPS

450-01106

COAST HEIGHT ADJUSTABLE - FOLDING ALUMINUM RV STEP (150KG CAPACITY)

This folding aluminium RV Step features a light weight and sturdy design and can support up to 150kg. It has anti-slip strips, grippy rubber feet for extra stability and adjustable feet that offer four height adjustments.



Specifications

Folded size: 48.5x36.8x7cm Open size: 18.5 - 19.8 - 21 - 22.5cm Net weight: 2.6kgs

450-01405 SINGLE PULL-OUT CARAVAN STEP



Specifications

Step Width: 514mm Tread Depth: 180mm Closed Dimensions: 300D x 530W x 180H (mm) Mounting plate to top of step: 145mm

450-01415 DOUBLE PULL-OUT CARAVAN STEP

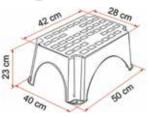
Specifications

Bottom Step Width: 520mm Bottom Step Tread Depth: 180mm Top Step Width: 510mm Top Step Tread Depth: 305mm Closed Dimensions: 380D x 590w X 310H (mm) Mounting plate to top of step: 180mm Mounting plate to the top of bottom step: 305mm

450-01530 FIAMMA PLASTIC STEP SMALL

Step in & out of your RV safely! Has a non-skid surface & is made from UV resistant HD polyethylene. Holds up to 150kg & comes in grey.

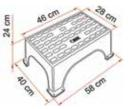




450-01552 FIAMMA MAGNUM PLASTIC STEP

An improved version of Fiamma's best selling step. Made from UV resistant HD polyethylene for great stability & strength. Comes in grey & can hold up to 200kg.

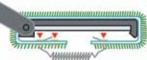




450-01570 FIAMMA CLEAN STEP

Suitable for use on electric or manual steps, it helps to keep your RV clean. Made from durable plastic it has a grass appearance & is supplied with springs for installation. Can be adapted to fit steps from: 380 x 400mm up to 450 x 400mm. Available in green.





450-01990 WHEEL NUT Wheel nut for alloy rim



Specifications Dimensions: 1/2" thread diameter with a 2mm pitch







450-02020 COAST SPARE WHEEL CARRIER 6 STUD SILVER

Coast to Coast very own Spare Wheel Carrier to suit popular 4, 5 and 6 stud wheels. Ideal for caravans, campers, horse floats and all trailers.



Features

> Heavy duty galvanized spare wheel mount

- > Suits 4, 5, and 6 stud wheels
- > Comes ready for easy installation and simple use
- > Designed to fit 4 and 5 inch A frames.

NUOVA MAPA ELECTRIC STEPS

This series of innovative electrical steps are made from galvanised steel for durability & stability. The footrests are made with anodized aluminium (so they won't rust) & are spaced at a comfortable height for your convenience. Order separate wiring loom as required.

450-02100

12V SINGLE ELECTRIC STEP



Specifications Step Width: 575mm Step Tread Depth: 210mm Step Weight: 7.8kg Step to Mounting Plate: 197mm

450-02110 12V DOUBLE ELECTRIC

STEP Order separate wiring loom as required.



Specifications

Step Width: 575mm Step Tread Depth: 210mm Step Weight: 11.7kg Bottom Step to Top Step: 200mm Top Step to Mounting Plate: 197mm Width from center hole to center hole on the mounting plate: 530mm

450-02120

WIRING HARNESS WITH AUTO CLOSE ON IGNITION

If you forget to close your step, on ignition of your vehicle, the step will close automatically.



450-02130 STANDARD WIRING HARNESS WITH SWITCH

A standard in/ out switch which can be installed near the entry to engage or disengage the step.



450-02140 MANUAL SINGLE STEP

Made with the same quality and precision as the electric steps, the Manual Single Step holds up to 200kg. It requires minimal effort to open or close as it is spring loaded.



Specifications

Step Width: 560mm Step Weight: 5.5kg Step to Mounting Plate: 197mm

450-02150 SPRINGS FOR MANUAL STEP Sold in pairs.



450-02300 RV WRAP AROUND STEP RUG (GREY)

Adjusts to fit almost any RV step. Just wrap it around your existing step & hook springs into the holes that fit



your step. No screws, glues or tools needed! Helps to keep your RV clean.



SECTION

WHEEL SPATS

WHEEL SPATS

450-01690 JAYCO STARCRAFT SINGLE WHEEL SPAT White (sold singularly)



450-01692 JAYCO WESTPORT SINGLE WHEEL SPAT Metallic blue (sold singularly)



450-01694 JAYCO EARLY HERITAGE DOUBLE WHEEL SPAT White (sold singularly)



450-01696 JAYCO WESTPORT DOUBLE WHEEL SPAT Metallic blue (sold singularly)



450-01698 JAYCO FREEDOM SINGLE WHEEL SPAT White (sold singularly)



450-01699 JAYCO LATE MODEL HERITAGE DOUBLE WHEEL SPAT White (sold singularly)

450-02498 JERRY CAN HOLDER Has a lockable chain.





450-02500

ADJUSTABLE JERRY CAN HOLDER Designed to fit many jerry can sizes & has an anti-theft adjustable locking bar.



450-02510

WELD ON JERRY CAN HOLDER An economical solution to jerry can storage, this metal strap type holder is zinc plated to help minimise the occurrence of rust.

Specifications Dimensions: 370W x 180L x 295D (mm) Weight: 3kg

LCI LIPPERT ELEC-BRAKE HUB DRUMS

Lippert Components Brake Drum Hub Assemblies are an industry standard. Lippert Trailer hub assembly (hub and drum) provides surface area for brake shoes to grip when brakes are activated and are compatible with standard axles from most manufacturers.

LIPPERT Brake assembly plates feature a bushed oval magnet. This feature comes as standard and for good reason as the bush provides added protection against dust. In a standard magnet dust intrusion quickly builds up and provides a friction point for the magnet and causes accelerated wear.

Electric Brake Hub Drums

The hub drum is what connects the trailers wheels to the trailers axle and houses the wheel bearings. The hub drum is the part that rotates and inside this drum sits a stationary electric brake assembly plate containing the braking shoes and magnet. The Hub also provides a steel inner face for the magnet to stick onto when powered. When this happens, the shoes are activated and they expand out to grip the inner walls of the rotating drum providing friction which in-turn drastically slows down the spinning drum.

Due to the magnet dragging on the inner-face of hub-drum they wear out. They can be machined to provide a flat surface for the magnet to comfortable adhere to but eventually you will need to simply replace them. Electric Hub drums also feature bearings so they can be attached as one unit to your axle and have the wheel studs already fitted so you can easily attach them to your wheels - both bearings & wheel stud PCD's will vary depending on what they are suited for.

450-11002

LCI LIPPERT 10" ELEC-BRAKE HUB DRUM - 6-STUD LANDCRUISER PCD



450-11004 LCI LIPPERT 12" ELEC-BRAKE HUB DRUM

- 6-STUD LANDCRUISER PCD



Your Caravan Store with MORE !!

HUB KITS AND ACCESSORIES



Electric Brake Backing Plate

The Electric Brake Backing Plate sits inside the hub drum and holds the shoes, magnet, actuator levers, connections and mechanical handbrake.

The backing plates magnet is attached to a lever which is connected to the shoes, when the magnet is electrified it sticks to the spinning hub drum which pulls the magnet in the same direction as the spinning hub.

As the magnet is attached to a lever that when pulled opens up the brake shoes to grip the spinning hub drum and slow down its momentum causing the trailer to brake. Another important function with the brake plate is the inclusion mechanical handbrake which is for when the trailer is parked, how it works is that is separate lever connected to the shoes & on the other end of this lever is a hole when you can connect the trailers park brake cable, when you activate your trailers hand brake this pulls on the lever which then opens the shoes providing your park brake.

450-11010 LCI LIPPERT COMPLETE 10" L/H ELEC-BRAKE ASSY Plate. 853107



450-11012 LCI LIPPERT COMPLETE 10" R/H ELEC-BRAKE ASSY Plate. 853108



450-11014 LCI LIPPERT COMPLETE 10" L/H ELEC-BRAKE ASSY Plate. 853126



450-11016 LCI LIPPERT COMPLETE 12" R/H ELEC-BRAKE ASSY Plate. 853127



450-03010

BRAKE MAGNET KIT Electric Brake Magnet Oval Type comes in a box complete with springs, suits DEXTER 10" x 2.25" / Hayes 10" x 2.25" & 1.625" (after 1987 up to 1993)



ELECTRIC DRUM BRAKES

Electric drum brakes are an efficient & reliable braking system that provides smooth braking when used by a vehicle mounted with a brake controller.

450-03030 ALKO 10" X 2-1/4" RIGHT HAND ELECTRIC DRUM BRAKE With park brake provision.



450-03032 ALKO 10" X 2-1/4" LEFT HAND ELECTRIC DRUM BRAKE With park brake provision.





ELECTRIC HUB DRUMS

These hub drums are machined for slimline bearings. Note when replacing magnets, it is recommended that the inside face of the hub drum be re-machined or the magnet performance will be affected.

450-03034 ALKO 10" X 2-1/4" FORD 5 STUD PATTERN ELECTRIC HUB DRUM Machined for slimline bearings.



450-03036 ALKO 10" X 2-1/4" LANDCRUISER 6 STUD PATTERN ELECTRIC HUB DRUM

Machined for slimline bearings.







BEARINGS

450-03065

ALKO BOXED 10" BRAKE SHOE KIT

Used to support and move the braking lining material, this electric brake shoe kit consists of two primary and two secondary brake shoes conveniently packaged in a box.



BEARING KITS

Bearings comprise of two parts, the cup which is pressed into the hub & the cone, this is the part that contains the rollers of the bearing. Bearings should always be replaced in pairs.

450-03069

450-03070

cone.

ALKO PARALLEL BEARING KIT

A Japanese caravan bearing kit, rated to 1600kg per pair. Always ensure that only quality studs and nuts are used, which are correct for the wheel selected. Comes in a skin pack.

ALKO SLIMLINE/FORD CARAVAN BEARING KIT (JAPANESE) Slimline Components Include

1x L68110 cup, 1x LM12710 cup, 1x L68149 & 1x LM12749



ELECTRIC DRUMS

Brake drums are selected by the drum diameter, the wheel drilling pattern and in the case of hub drums, the machining profile and appropriate bearings. It is important to select the appropriate brake capacity and seek advice on the correct axle machining profile and bearing configuration to carry and stop the load on the wheel to which it is fitted.

450-03084

ALKO 10" X 2-1/4" LANDCRUISER PARALLEL ELECTRICAL BRAKE DRUM



450-03086 ALKO 10" X 2-1/4" HOLDEN HT SLIMLINE ELECTRIC BRAKE DRUM



450-03088

ALKO 10" X 2-1/4" HOLDEN HQ LM SLIMLINE ELECTRIC BRAKE DRUM



ARK BEARING KITS

450-03100 MARINE BEARING KIT TO SUIT HOLDEN TYPE BEARINGS 4 Piece Blister Pack



450-03072 ALKO LM/HOLDEN TRAILER BEARING KIT (JAPANESE)

LM Components Include 1x LM67010 cup, 1x LM11910 cup, 1x LM67048 cone, 1x LM11949 cone, 1x grease cap, 1x seal & 1x split pin



450-03102 MARINE BEARING KIT TO SUIT FORD TYPE BEARINGS 4 Piece Blister Pack



Your Caravan Store with MORE !!

SEALS & BEARINGS



450-03110 TRAILER BEARING KIT TO SUIT HOLDEN TYPE BEARINGS 5 Piece Blister Pack



450-03112 TRAILER BEARING KIT TO SUIT FORD TYPE BEARINGS 5 Piece Blister Pack



BEARING CONES

450-03128 BEARING TO SUIT HOLDEN 1-1/4" CONE For 39mm round or 40mm square axles.



450-03130 BEARING TO SUIT FORD (SLIM LINE) 1-3/8" CONE For 45mm square axles.



450-03132 BEARING TO SUIT HOLDEN 3/4'' CONE For 39mm round or 40mm square trailer axles.



450-03134 BEARING TO SUIT FORD (SLIM LINE) 7/8" CONE For 45mm square tailer axles.



COAST SEALS

Coast's range of seals are available in two grades. Standard includes a spring under the inner lip that seals against the axle. Premium heavy duty includes a firmer better-quality firmer spring providing a more durable seal in the long run.

Coast's range of bearings and seals allows for servicing of the following:

- > Holden/LM type trailer axles up to 1000kg in both standard and marine seals
- > Ford/Slimline type trailer and caravan axles up to 1450kg in both standard and marine seals
- >1.5tonne/Composite caravan axles up to 1500kg with standard seals
- > Parallel caravan axles up to 1600kg with standard seals
- > 2 tonne and 2.5 tonne caravan axles up to 2500kg with standard seals

450-03200

COAST HUB BEARING STD OIL SEAL -HOLDEN Sold by 10 pk



450-03202 COAST HUB BEARING PREMIUM H-DUTY

OIL SEAL - HOLDEN Sold by 10 pk

450-03206 COAST HUB BEARING PREMIUM MARINE OIL SEAL - HOLDEN

Sold by 10 pk

0

450-03208

COAST HUB BEARING STD OIL SEAL -FORD/SLIMLINE Sold by 10 pk

450-03210 COAST HUB BEARING PREMIUM H-DUTY OIL SEAL - FORD/SLIMLINE Sold by 10 pk



450-03212 COAST HUB BEARING PREMIUM MARINE OIL SEAL - FORD/SLIMLINE Sold by 10 pk





coastrv.com.au





SEALS & BEARINGS

450-03214 **COAST HUB BEARING OIL SEAL** - 1.5 TONNE Sold by 10 pk



450-03216 COAST HUB BEARING OIL SEAL - 2/2.5 TONNE Sold by 10 pk



NSK JAPANESE BEARINGS

These high-quality Japanese bearings use conical rollers guided by a backface rib on the cone and are capable of taking high radial loads and axial loads in one direction. They are ideal for use in servicing and repairing trailers and RVs.

450-03230 **NSK JAPANESE BEARING** - HOLDEN/LM INNER



450-03232 **NSK JAPANESE BEARING** - HOLDEN/LM OUTER





NSK JAPANESE BEARING

- FORD/SLIMLINE INNER

450-03234

450-03236 **NSK JAPANESE BEARING** - FORD/SLIMLINE OUTER



450-03238 **NSK JAPANESE BEARING** - 2 TONNE INNER



450-03240 **NSK JAPANESE BEARING** - 2 TONNE OUTER

Your Caravan Store with MORE !!





450-03222

450-03220

Sold by 10 pk

COAST HUB REPLACEMENT GREASE CAP T/S PARALLEL/1.5/2/2.5 TONNE. 63 MM DC-2 Sold by 10 pk

COAST STD HUB REPLACEMENT GREASE

CAP T/S HOLDEN-FORD 45.2MM DC-1



LEVEL INDICATORS



450-03504

TREG T BAR PIN AND LOCK

- > Locks the trailer to the vehicle or locks the trailer when un-hitched.
- > Hardened 3/4" steel pin
- > Zinc plated for corrosion protection
- Precision Zinc alloy screw pin lock with 1/4" pin and 2 keys.



450-03506

TOW BALL SPANNER

- > Tow Ball Sizes 33mm
- > Adj. Ball Mount Bolts 24mm
- > WDH Head Bolts
- > WDH Chain Bracket Bolts





450-03520 COUPLE - MATE REVERSING HITCH AID

An easy to install device which makes hitching your caravan or trailer a breeze. The side arms 'guide' the trailer hitch towards the tow ball, thus preventing damage to the tow vehicle. Made from double dipped, zinc plated steel.



450-03530 COUPLE-MATE TREG PIN LOCK

Featuring a latch lock with a screw lock for added security, the treg pin lock is used to lock the trailer onto your tow vehicle, or simply lock the trailer when left unattended. It has

a 3/4" diameter for use with treg couplings. Note that the lock mechanism needs lubricant periodically to ensure correct operation.

450-04006 SCREW ON LEVEL

Screw-mounted level provides front-to-back or side-to-side levelling. Comes in a set of 2.





450-04010

2-WAY PLASTIC TEE BUBBLE LEVEL Screw-mounted level, providing front to back or side to side levelling. Sold separately.



450-04030 BULLSEYE MULTI-DIRECTIONAL LEVEL

Round, dome-shaped level reads 3600 at once.



450-04032 CAMCO CURVED BALL LEVEL

A screw-mounted level, with graduated markings for accurate front-to-back or side-to-side levelling. Comes in a set of 2.





HEAVY DUTY COUPLINGS

450-04810

HEAVY DUTY BOLT ON JOCKEY WHEEL DOUBLE CLAMP

Heavy Duty Bolt on DOUBLE Clamp offers superior clamping force over other clamps available in the market. The Universal backing plate allows for easy fitment on 4", 5" or 6" chassis", no need for drilling or welding. Comes complete with bolts.



ARK XO EXTREME OFF ROAD COUPLING

Quick-hitch off road coupling. Suits all 50mm tow balls that comply with Australian Standards AS4177.2 except 50mm tow balls with a flat flange. No more switching hitches!

Choice of 2 ratings

- > 2 tonne for mechanical over-ride brake systems. Part No. 450-04900
- > 3.5 tonne for electric brake systems. Part No. ORXOF50 450-04902
- > Full off road articulation
- > No more switching hitches
- > Quick-hitch locking system
- > Fits 50mm tow balls that comply with Australian Standards AS4177.2 and don't have a flat flange
- > Complies to Australian standards AS4177.3
- > Strong fully cast steel parts

Whether you are looking to improve your off road capability, or just tired of constantly having to switch between an off road hitch and a standard ball hitch, then the Ark Extreme off road Coupling is for you!

450-04900 ARK XO EXTREME OFF ROAD COUPLING 2 TONNE



450-04902 ARK XO EXTREME OFF ROAD COUPLING 3.5 TONNE



450-04996

CRUISEMASTER 3500KG D035 V3-PLUS COUPLING - INCLUDES TOW-PIN & H/ BRAKE.

FOR SAFETY ON ROAD AND CAPABILITY OFF IT

High articulation in all direction ensures the trailer always follows you in challenging terrains. High articulation also provides safety in the event of an accident on the road.

SIMPLE TO USE LOCKING MECHANISM

The D035 features a simple positive locking mechanism. Once locked the Check lock cap is then fitted to keep the dirt out and to show that the coupling is securely attached.

PATENTED DROP ON DESIGN ALLOWS EASY HITCH IN ANY TERRAIN

This is the key to the success of the D035. Combined our patented tow pin and view port, allows easy alignment of the vehicle and trailer even in technical terrain.

ARTICULATION: 360 degrees axial, minimum 70 degrees other axes. LOCKING: Fully ADR 62/02 compliant including automatic secondary lock FINISH: Supa Alloy 5 BOLT PATTERN: 4 bolts at 185mm x 54mm RATING: 3.5 Tonne ACTION: Drop-On MAINTENANCE: Fully Greasable NEW FEATURES: New polyurethane bushed Tow Pin, Dustcap & Bumpstop. New Integrated Handbrake lever

Your Caravan Store with MORE !!



SHACKLES



SHACKLES

"The current standard applying to shackles is AS 2741-2002, however this standard does not specifically cover the use of rated shackles in an application such as attaching a trailer to a tow bar. This standard covers the use of shackles for lifting purposes.

The Caravan Industry Association of Australia's recommendation is that a shackle meeting the requirements of AS 2741-2002 be used to secure rated safety chains up to 3500kg capacity.

Suitable shackles have the following specifications:

- > Meet the requirements of AS 2741-2002
- > Shackle grade is "S" or "6"
- > Working load limit (WLL) is 1000kg
- > Shackle diameter is 10mm
- > Either "bow" or "dee" shackle design is suitable, although it is noted that the "bow" design provides greater angular displacement

A significant detail to understand is that the breaking load of a shackle is generally six times the working load limit."

Source: RVMAP Technical Alert - D-Shackle Confusion Resolved, 20.10.2014

450-05000

DEE SHACKLE GALVANISED - 8MM (5/16) Not to be used with safety chains as this is a general purpose shackle.



450-05002 DEE SHACKLE GALVANISED - 8MM (5/16) RATED TO 0.75T



450-05010 DEE SHACKLE GALVANISED - 10MM (3/8)

With a working load rating of 320kg and a proof load rating of 640kg. Not to be used with safety chains as this is a general purpose shackle.



Coast to Coast

450-05012 DEE SHACKLE GALVANISED - 10MM (3/8"), RATED TO 1T



450-05080 BRAKE CABLE PULLEY



450-05020

450-05022

DEE SHACKLE GALVANISED - 12MM (3/8")

DEE SHACKLE GALVANISED

- 11MM (7/16"), RATED TO 1.5T

Dee Shackle Galvanised - 12mm with a working load rating of 520Kg and a proof load rating of 1040Kg. Not to be used with safety chains as this is a general purpose shackle.





450-05024 DEE SHACKLE GALVANISED - 13MM (1/2"), RATED TO 2T



HAND BRAKE SPARES

450-05050 HAND BRAKE WIRE CABLE 4mm x 10m length





450-05070 HAND BRAKE CABLE CLIPS





CORNER STEADIES

ALKO COUPLINGS

450-05110

2000KG 2-HOLE SNAP **ON COUPLING WITH BALL ADJUSTER**

Mounting Hole: 101.6L x 13.5W (mm) zinc plated surface, ball to first centre. Hole: 77mm



450-05120

3500KG ELECTRIC COUPLING WITH HAND BRAKE



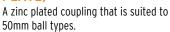
Specifications

attach to the tow ball.

Mounting Hole: 182.5L x 55W (mm) Diameter: 13.5mm

450-05130

2000KG MECHANICAL OVERRIDE COUPLING (NO PLATE)



Specifications

Mounting Hole: 184L x 54W x 13.5 Diameter (mm) Ball to first centre hole: 137mm

450-05140

BRAKE PLATE FOR MECHANICAL OVERRIDE COUPLING Has a painted surface.



Specifications Mounting Hole: 184L x 54W x 13.5 Diameter (mm)

450-05146 ALKO AKS TOW BALL **RETENTION PLATE**

AKS anti-rotation 50mm tow ball plate for lug type tow bar 75mm wide.



450-05147

ALKO AKS HIGH RISE 50MM TOW BALL AKS anti-rotation 50mm high rise tow ball (black)



450-05150 **HYDRAULIC CONVERSION WITH** 3/4" MASTER CYLINDER

Converts mechanical couplings to hydraulic couplings (a more reliable braking system), suited for vehicles with a hydraulic drum/brake set up, zinc plated.




ALKO CORNER STEADIES


Corner steadies are not designed to be used as a jack or as the method of lifting the trailer off the ground. They are designed to stabilize the trailer or caravan when stationary.

450-05300 **500MM CORNER STEADY**

Has a front hex drive & is zinc plated.



450-05302 **500MM CORNER HEX DRIVE** (Bolt On)





450-05310 **600MM CORNER STEADY** Has a front hex drive & is zinc plated.

-340mm 95mm 630mm

450-05320 **700MM CORNER STEADY** Has a front hex drive & is zinc plated.

450-05322 **700MM CORNER HEX DRIVE** (Bolt On)





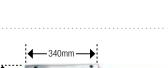
SHACKLE PINS & NUTS



450-05350 500MM CORNER STEADY

With wheel, has a front hex drive & is zinc plated.

450-05360 600MM CORNER STEADY With wheel, has a front hex drive & is zinc plated.



- 340mm —

-530mm



450-05410 ALKO CORNER STEADY 510MM

Has a hex drive, comes complete with a bigfoot making it ideal for softer ground and is zinc plated. (370mm closed)

450-05400 590MM DROP DOWN

CORNER STEADY



450-05402 ALKO BLACK 590MM DROP DOWN CORNER STEADY



450-05450 740MM DROP DOWN CORNER STEADY



450-05452 ALKO BLACK 740MM DROP DOWN CORNER STEADY



450-05460 REPLACEMENT HANDLE TO SUIT ALKO CORNER STEADIES



NYLON BUSHES FOR SPRINGS

450-05500 ALKO SPRING NYLON BUSH - 1/2" X 7/8" X 45MM



450-05510 ALKO SPRING NYLON BUSH - 9/16" X 7/8" X 45MM



450-05530 ALKO SPRING NYLON BUSH - 9/16" X 3/4" X 45MM



450-05540 ALKO SPRING NYLON BUSH - 5/8" X 7/6" X 60MM



SHACKLE PINS & NUTS

450-05630 ALKO SHACKLE PIN - 9/16" X 3-1/2" Comes with Nyloc Nut (Non Greaseable)



450-05640 ALKO SHACKLE PIN - 9/16'' X 3-1/2'' Long (Grease-able)

Contractions

450-05660 ALKO SHACKLE PIN - 5/8'' X 3-1/4'' Long (Non Grease-able)



450-05730 ALKO SHACKLE PIN NYLOC NUT 5/8" UNF

(Unified National Fine is a thread form with a 60 degree flank angle rounded roots and flat crests)







TOW BALL WEIGHT SCALE

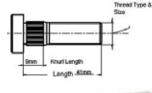
450-05740

ALKO SHACKLE PIN NYLOC NUT 9/16" UNF



(Unified National Fine is a thread form with a 60 degree flank angle rounded roots and flat crests)

450-05800 ALKO WHEEL STUD KNURLED 1/2" UNF X 41MM





450-05850

ALKO WHEEL NUT 1/2" UNF (Nut Angle 60 Degrees) - 20.5mm diameter



TOWSAFE TOW BALL WEIGHT SCALES

450-05990 TOWSAFE TOW BALL WEIGHT SCALE

Avoid unnecessary fines or even worseaccidents-by knowing your tow ball weight before you head out on a trip. Why do you need to know your tow ball weight? To put it simply, it is unsafe. Too much weight on your tow ball can cause excessive trailer sway, diminished handling and decreased braking ability. Not to mention it can be costly. The laws vary between states but on-the-spot fines can be issued if you exceed your RVs and your vehicles' tow ball weights. The Towsafe Scale is compact and easy to store. It is made from heavy-duty metal but is gentle on your RV's coupling thanks to a soft rubber head. The gauge is easy to read and will handle up to 350kg. It has also been tested to Australian Standards



(AS/NZS IS010012:2004) so you know you're getting a quality product.

REICH CARAVAN WEIGHT CONTROLS

Caravan Weight Control provides you with complete control over the total weight and the partial loads on the individual wheels. The handy scale will help you prevent overloading as well as loading unevenly which will negatively affect driving behavior. Caravan Weight Control works reliably and precisely and is suitable for cars, delivery vehicles, motorhomes, caravans and trailers.

Three measuring programs for:

- 1. Caravan with one axle and support wheel
- 2. Caravan with tandem axle and support wheel
- 3. Motorhome

450-05910 REICH CARAVAN WEIGHT CONTROL YELLOW 1000KG

Specifications Max. load per wheel: 1,000 kg (yellow) Deviation: < 3 % Temperature range: 0 to 50°C Batteries: 3 x 1.5 V Alkaline Type AAA Dimensions: 360 x 70 x 45 mm



450-05912 REICH CARAVAN W

REICH CARAVAN WEIGHT CONTROL ORANGE 1500KG

Specifications

Max. load per wheel: 1,500 kg (orange) Deviation: < 3 % Temperature range: 0 to 50°C Batteries: 3 x 1.5 V Alkaline Type AAA Dimensions: 360 x 70 x 45 mm



PURPLELINE



PURPLELINE



A leading supplier to the RV market, offering a comprehensive range of remote caravan movers and one of the largest and most varied caravan security and safety product ranges in Australia. As a design-led company, Purple Line specialises in manufacturing innovative and affordable product solutions based on the needs of the market.

450-06002 KOJACK 4T JACK KIT (NEW) HIGHER EXTENSION

The ideal caravan jack that is able to lift a huge 4tons almost effortlessly. Its 3-piece jack handle ensures a smooth hydraulic action. The Kojack mounts under the caravan chassis, so there's no need to dismantle jockey wheels, and its compatible with both ball and block fittings to match most Australian caravans such as Goldstream, Elite and Jayco. Each kit includes: x1 4ton hydraulic Kojack, x1 ball fitting, x1 block fitting, x1 100mm extension, x1 Allen key, x1 3-piece jack handle, x1 fitted carry case and attachment collars.

Specifications

Weight: 12kg

Lift Range: 220mm (more if extension pieces are used)



450-06010

KOJACK BASEPLATE

Kojack[®] Baseplate adds stability: If you have a Purple Line[®] Kojack[®] 4 tonne caravan jack and want to make it even more stable and secure, the new Kojack[®] Baseplate is the answer. Ideal for soft ground, gravel or sand, Baseplate gives you a footprint three times the size of the Kojack[®] itself, which means three times the stability and a third of the downward pressure. It clips onto the Kojack[®] easily and securely and can also double as a secure footing for your jockey wheel.

Features

- Can be used under jockey wheels to keep them in place and stop them from sinking
- > Spring loaded latch keeps the jack in place
- > Solid metal construction
- > The ideal upgrade for kojack jack
- > Suitable for most terrain including: sand, mud, grass, bitumen and gravel
- > Australian designed and developed
- > 2 Year warranty







PURPLELINE

450-06032

PURPLELINE TORPEDO HITCH

PIN LOCK Add extra security to your vehicle

- Towing rating 3500kg
- Resistant to cutting, drilling & gas
- freezingSuits class 4 receiver up to 75mm
- Compliant with Australian
- Standards: 4177.1-2004

450-06040

SOCKET EXTENSION An extender socket great for use on corner steady legs and the Kojack

Leveller (to stabilise, raise or lower an RV). It can also be used to tighten or loosen other bolts and nuts provided they are 19mm in size. Made from high tensile steel and designed for use with a torque sensitive rechargeable drill.

450-06050 SOCKET EXTENSION WITH UNIVERSAL JOINT

Similar to the Socket Extension

(above) except that it has a universal

joint to facilitate tight spots. It can also be used to tighten or loosen bolts and nuts of 19mm, and is also made from high tensile steel.

450-06064

NEMESIS WHEEL CLAMP

The Nemesis wheel lock is made from specially hardened high tensile steel which is resistant to cutting and drilling and incorporates an exclusive high security 9-lever barrel lock, resistant to picking drilling and gas freezing. The lock is made by Lowe and Fletcher (UK). It is supplied with a handy carry bag to store the unit when not in use. Built with composite metals,



resistant to cutting, drilling and gas freezing. Incorporating a seven-pin anti-pick and anti-drill locking bolt with a tubular anti-copy key. Strong, secure and tough, it remains quick and easy to fit.

Suitable for steel and alloy wheels. New Model, 'one size fits all' - suitable for on and off road wheels up 17" and tyres up to 275mm cross-section. Now comes with three keys. The Nemesis wheel lock is the perfect highly visible deterrent.

Ideal for

- > Cars
- > Large Off-Road Tyres
- > Some light commercial vehicles (check wheel/Tyre combinations)
- > Motorhomes
- > Caravans
- > Camper Trailers
- > Boat trailers
- > Horse floats
- > General trailers
- > The Purpleline Nemesis comes with a 2 year warranty.

450-06059 KOJACK 150MM EXTENSION PIECE



450-06072 PURPLELINE ANTI THEFT PACK

Complete Security Kit keeps you safe: Purple Line® has made it a whole lot easier to guard your caravan against thieves with its new Complete Security Kit, which combines the



tough Samurai wheel clamp and Saracen® hitch lock in one compact, easyto-use kit. Keyed alike for maximum convenience, both units have Purple Line's tough, 7-pin locking mechanism, as also used in the big Nemesis® wheel clamp and the hitched-and-unhitched Saracen® Ultra hitch lock. All in a convenient carry bag and backed by a 2 year warranty.

Features

- Samurai Wheel Clamp
- > Simple to use, compact and quick fit
- > Fits tyre widths 145 to 275mm
- > Suitable for both on and off road wheels
- > 2 Year warranty

Saracen Hitch Lock

- > High security hitch lock
- > Quick and easy to fit
- > Resistant to cutting, picking, drilling and gas freezing
- > Made from high strength composite materials
- > 2 Year warranty

450-06082 SARACEN AUSTRALIAN HITCH LOCK

Made from especially hardened, high tensile steel, the Saracen is a high security hitch lock that is resistant to cutting and drilling. It is a quick and easy to fit solution to prevent your RV from being towed away. Featuring a Lowe and Fletcher lock, which is also resistant to picking and freezing,



the Saracen comes with two keys and is suitable for use on most Australian caravan coupling hitches. Comes with a one year manufacturer's warranty.

Compatible with the following hitches: Alko, Trigg Boss, Meher, Trojan and some other standard Australian hitches.



PURPLELINE

AEROPLUS CARAVAN WIND DEFLECTOR

airflow over your RV. This in turn,

helps to minimize wear and tear

to your tow vehicle whether it be

from ABS plastic and fits most 4WDs, SUVs and station wagons. The Aeroplus is easily fitted onto an existing horizontal roof rail by means

mechanical or your tyres. It is made

450-06090

450-06085 **GULLWING EURO HITCH**

LOCK

Designed to fit Alko stabilizer hitches AKS2004 and AKS3004, found predominantly on European RVs such as Bailey, Swift and Adria. It is highly secure, easy to fit and takes a couple of minutes to install. The Gullwing can



be fitted to a van whether it is hitched or not.

450-06086 SARACEN ULTRA HITCH LOCK

The Saracen Ultra hitch lock suits Australian standard 50mm ball hitches and fits both when HITCHED and UNHITCHED.



Saracen Ultra suits any trailer with a standard 50mm ball hitch - boat and work trailers, caravans and camper

trailers, horse floats, box trailers, car and motorcycle trailers - any trailer at all.

Features

> Made from specially hardened high strength steel

- > Resistant to cutting and drilling
- > Incorporates a high-security, 7-pin barrel lock, resistant to picking, drilling and gas freezing.
- > Suits Australian standard 50mm ball hitches
- > Fits both when HITCHED and UNHITCHED.

450-06088

SARACEN OFF ROAD HITCH LOCK

Today's tough Aussie off-road vans are increasingly fitted with the Vehicle Components Hitchmaster® D035 articulated hitch, and now Purple Line® has developed a tough new hitch lock to protect it. The new Saracen® Off-Road hitch lock provides the same combination of toughness and easy fitting for the DO35 as the standard Saracen® models do for standard 50mm ball hitches. As with all Purple Line® anti-



theft products, it features tough metal construction, engineered to give maximum protection for Aussie caravanners. It comes with Purple Line's tough, 7-pin locking mechanism, and is fitted simply by placing the backing plate in position, clamping over the cover and locking the stout locking pin. Backed by a 2 year warranty, it is as touch as the tough Aussie vans it protects - and it makes life even tougher for would-be thieves.

It has all the proven Saracen features including

- > High strength steel construction
- > Anti-pick seven-pin cylinder lock
- > Anti-copy tubular key
- > Suits V1, V2 & V3 D035



SECTION



of two clamps which are tightened by hand. As you drive, it directs the air over the top of your RV and thus reduces drag and improves fuel economy. It is suitable for use on most roof rails such as Rola, Rhino and Thule (providing that the rail is not wider than 80mm). Comes with angled spacers to increase the angle of the Aeroplus and a two year manufacturer's warranty.

Specifications

Weight: 7kg (including packaging and fittings) 3.5kg (ABS plastic tail only) Dimensions: 135W x 20H (cm)

Note: The Aeroplus has been wind tunnel tested up to a speed of 60mph (96kmph). It is therefore advised that if travelling whilst the Aeroplus is fitted, 96kmph is not exceeded. Drivers should always adhere to the road rules of the state they are travelling in.

450-06082 SARACEN AUSTRALIAN **HITCH LOCK V2**

The new and improved Saracen V2 features a unique tow chain lock feature allowing the user to lock their tow chains & hitch together. To further aid security, Saracen V2 also features additional hardened steel collars around the edges of the pin lock.



Made from especially hardened, high tensile steel, the Saracen is a high security hitch lock that is resistant to cutting and drilling. It is a quick and easy to fit solution to prevent your RV from being towed away. Featuring a Lowe and Fletcher lock, which is also resistant to picking and freezing, the Saracen comes with two keys and is suitable for use on most Australian caravan coupling hitches.

Specifications

Compatible with the following hitches: Alko, Trigg Boss, Meher, Trojan and some other standard Australian hitches.

Comes with a one year manufacturer's warranty.



SECTION 3

MILENCO RAMPS

450-06400

MILENCO INTERNAL UNIVERSAL SILVER THERMAL CAB BLIND

This one-size-fits-all blind features high quality, black sucker pads with their own handles to stop any distracting light through for you to get a good night sleep! For optimum

performance in winter conditions, warm up demister before removing.

450-08002

MILENCO QUATTRO LEVEL PAIR

(160MM MAX LIFT) Sold in pairs complete with carry case.

Europe's best-selling large Level lifts to 160mm and incorporates a lattice, high-grip upper tread surface. It pockets the wheel at every height and features a solid base to stop sinking on soft terrain. The high grip leading edge prevents slippage when approaching and avoids the need for gripper plates.

Specifications

Dimensions: 20cm H x 24.5cm W x 81cm L Height of Each Step: 4cm/8cm/12cm/18cm Weight: 3.8kg Per Level Capacity: 1500kg Per Wheel = 6000kg Motorhome or 3000kg Caravan

450-08006 MILENCO MGI WEDGE LEVELS (TWIN PACK)

A conventional wedge-shaped Level with 50% Base and 50% Top surface area featuring a lightweight, strong



construction. The high grip leading edge removes the need for gripper plates. Compatible with MGI Milenco Wedge Level Chock.

Specifications

Dimensions (approx): 11cm H x 18cm W x 46cm L Height of Each Step: 4cm/8cm/12cm/18cm Weight: 1kg Per Level Capacity: 1000kg Per Wheel = 4000kg Motorhome or 2000kg Caravan

450-08008 MILENCO MGI WEDGE LEVEL CHOCK

An extra wide chock with side handles to reduce the risk of hand trap. Compatible with MGI Milenco Wedge Levels. Available singularly.



450-08010

MILENCO MGI WEDGE LEVEL WITH CHOCK

A pack consisting of 1x MGI Wedge Level (450-08006) and 1x MGI Chock (450-08008).



450-08020 MILENCO STACKA TYRE

SAVER (TWIN PACK)

(I WIN PACK)

These heavy duty tyre savers feature a durable design and a solid base to prevent sinking on soft terrain. Suitable for twin axle, single axle, and tag axle.



Specifications

Capacity: 1500kg Per Wheel = 6000kg Motorhome or 3000kg Caravan

450-08022 MILENCO GIANT

MILENCO GIANT LATTICE TREAD GRIP MAT (TWIN PACK)

This heavy-duty, extra large set of Grip Mats is designed to provide excellent performance in wet conditions. The Lattice design allows them to be linked together without being tied.



Specifications Dimensions Per Mat: 106cm L x 33cm W

STONE SHIELDS



STONE SHIELDS



Protect your RV, and prolong the life of its paintwork, by installing a Stone Shield. Supplied as a flat pack, it is quick and easy to install of the A-frame of your caravan or camper trailer. Made from tough rip stop mesh (resistant to rips or tears), the Stone Shield stops stones (and other hard debris) from chipping, or potentially even denting your RVs paintwork. Comes with two extra-large rubber mud flaps to protect the undercarriage of your caravan or camper trailer.

450-06500 CARAVAN STONE SHIELD

Specifications Dimensions: 2310mm x 500mm Net Weight: 16.0kg



450-06510 CAMPER VAN STONE SHIELD

Specifications Dimensions: 2150mm x 500mm Net Weight: 15.7kg



450-06520 CAMPER TRAILER STONE SHIELD

Specifications Dimensions: 1800mm x 500mm Net Weight: 14.8kg









STONE SHIELDS

450-06613 STONE SHIELD RUBBER MUD FLAPS X2 #9 T/S TRAILER



500-99994 RETRO REFLECTOR



450-06608 STONE SHIELD RUBBER MUD FLAPS X2 #9 T/S BOTH CARAVAN & CAMPER



450-06614 STONE SHIELD RIP STOP MESH #10 T/S TRAILER



450-06611 STONE SHIELD RIP STOP MESH #10 T/S CAMPER

450-06609 STONE SHIELD RIP STOP MESH #10 T/S CARAVAN



Your Caravan Store with MORE !!









-	
-	
· · · · · · · · · · · · · · · · · · ·	

SECTION

ELECTRICAL EQUIPMENT (Product Group - 500)

Fans and Smoke Alarms	156
Battery & Accessories	157 - 159
Narva Electrical Fittings	171 - 175
Power Inlets and Outlets	175 - 177, 181 - 182
Power Points & Switches	176 - 182
Electrical Leads	179 - 180
CMS Equipment	180 - 182
15amp-10amp Adaptors	182 - 183
NARVA Accessory Sockets	183 - 184
Solar Panels	185 - 186
Tyre Inflators (Air Compressors)	186 - 187
Trailer Plugs and Sockets	187 - 189
Cable Ties	189
Caframo Fans	190 - 191
Briggs and Stratton Generators	192

LIGHTING EQUIPMENT (Product Group - 500)

Lights and Lenses	160 - 162
Truck and Trailer Lighting	163 - 165
Led Bulbs	166 - 167
Reflectors	168
Sphere™ Wireless Lighting	169 - 170

GAS EQUIPMENT (Product Group - 550)

193 - 196
195 - 198
198
198





ELECTRICAL EQUIPMENT

500-00082 FAN AND LIGHT COMBO (WHITE)

Suitable for use in Jayco Campers and Expandas, this reading light has a 2-speed fan. It has a 1/4" (6.4mm) jack which allows it to fit into an existing 12V internal light (such as 500-05004, 500- 05005, 500-05006 and 500-05007). There are also two



plastic U-brackets on the rear/top that will clip onto a 3/4" - 1" (19.1mm - 25.4mm) camper support pole. Alternatively, it can be hung using the single U-bracket at the back to hang it vertically. Made in the USA to Australian and NZ standards, it also features a curly cord that extends up to 8ft (2.4mt) and comes with a globe*.

* You can replace this globe with a Coast LED, either 500-05758 or 500-05760 will fit.

Specifications

Power: 12VDC, 1.3A (max) Dimensions: 250L x 145W (mm)

500-00200 SAFETY HUSH SMOKE ALARM

Ideal for fast flaming fires, the Hush Smoke Alarm is easy to install with no wiring necessary. It has a feature that enables the alarm to be switched off for 10 minutes in case of false alarms. It also has an ionisation sensing chamber which automatically resets once the smoke is cleared. This smoke alarm comes with a 9V battery which lasts approximately nine



months. A warning signal will sound when the battery is running low.

500-00730 SETEC DRIFTER

The Setec Drifter is an LCD display unit with the capacity to monitor up to four water tanks and a 12V battery. This means that you'll know when you're running low on fresh water or when your waste tank needs to be



emptied (if you choose this as an option to monitor), all whilst observing your battery's status (current going in and out). It is compatible with any 12V lead acid battery, including VRLA, AGM, Gel and even the traditional nonsealed batteries.

Specifications

DC Power Input: 8-15V DC, 0.7-0.35A USB Output: 5V DC at 0.9A C-Tick Approved Complies with IEC 61010-1, ED: 2001, CISPR 11:2009 Dimensions: 149L x 85H x 22W (mm) Weight: 0.21kg

500-00749 SETEC DRIFTER WATER SENSOR TANK SET

The Setec Drifter, part number 500-00730 (above) comes with wiring for up to two tanks. You could choose to utilize this to monitor two water tanks or, one water tank and one waste tank. Should you want to monitor extra tanks, a Water Sensor Tank Set must be purchased (one set per tank).



500-00220 QUELL PD04 CARBON MONOXIDE DIGITAL DISPLAY ALARM

Protect your family and safeguard your RV by adding a Carbon Monoxide alarm, these units are cost effective and easy to install. What is Carbon Monoxide? Carbon monoxide (CO) is a highly poisonous gas with no taste, colour or smell.



Carbon monoxide (CO) alarms detect the early presence of carbon monoxide emitted from gas sources such as heating and cooking systems, vehicle engines, fuels and blocked chimneys. CO alarms are intended to supplement conventional smoke alarms, not replace them. A CO alarm is not a smoke alarm and, therefore, will not satisfy legal requirements regarding the installation of smoke alarms in the home.

Features

- > Peak level memory Displays the highest CO concentrate measured since the last reset
- > Self-activation Alarm automatically activates when attached to the mounting bracket
- > Test/Reset button Tests the alarm circuitry and horn. Resets memory after the alarm has sounded
- > LED indicators Flashing green LED every 30 seconds indicates the unit is operating properly. Pulsing red LED with alarm indicates a dangerous level of carbon monoxide has been detected. Amber LED indicates the unit is in fault mode
- > Deactivation switch Disables the alarm to allow for safe battery disposal once the unit has reached the end of its 10-year life
- > 10-year limited warranty Provides peace-of-mind with a decade of carbon monoxide detection
- > 3 x AA batteries included

Specifications Dimensions: 120mm x 75mm x 40mm

BATTERIES & ACCESSORIES



SPHERE BATTERIES

Sphere 12V Valve Regulated AGM Rechargeable Batteries are available in two models to suit most needs. Ideal for use in caravanning and camping, the AGM design offers improved discharge and recharge efficiencies. They require less maintenance, are spill proof and are safer for you and the environment compared to conventional alternatives.

500-00820 SPHERE 12V 100AH VALVE REGULATED AGM RECHARGEABLE BATTERY

Specifications

Internal resistance: Fully Charged at 25°C: 4.9 Ohm Max. Discharge Current: 1200A(5s) Operating Temperature Discharge: 15 ~50°C Charge: 0 ~40°C Storage: 15 ~40°C Charge Method (25°C) Max. Charge current: 40 Cycle use: 14.4-15.0v(-30mv/ °c) Float use: 13.5-13.8v(-20mv/ °c) Self Discharge: 3% of capacity declined



Dimensions: 307L x 168W x 214H (mm)

Specifications

per month at 20°C

Internal resistance: Fully Charged at 25°C: 4.9 0hm Max. Discharge Current: 1200A(5s) Operating Temperature Discharge: -15 ~50°C Charge: 0 ~40°C Storage: -15 ~40°C Charge Method (25°C) Max. Charge current: 40 Cycle use: 14.4-15.0v(-30mv/ °c) Float use: 13.5-13.8v(-20mv/ °c) Self Discharge: 3% of capacity declined per month at 20°C Dimensions: 330L x 171W x 219H (mm)





SPHERE LITHIUM BATTERIES

Sphere lithium batteries are the future of mobile power storage. Lithium batteries are much lighter than traditional lead acid and AGM batteries and deliver unrivalled cycle life, more than four times more cycles compared to lead acid and AGM batteries.

Perfect for use in caravans, marine, camping and home storage applications, Sphere Lithium batteries are fully sealed and feature a built-in battery management system for safety.

If you are replacing an existing deep cycle lead acid or AGM battery you can continue to use your same battery charging system and the built-in battery management system will do the rest for you. You will also notice that lithium batteries charge more efficiently than lead acid and AGM batteries so the recovery will be much quicker.

Sphere lithium batteries use active cell balancing technology to balance the internal battery cells not only whilst charging but also whilst discharging. This assist's in getting the battery as close to 100% charge levels as possible.

- > 100AH AND 120AHLithium Ion
- > 2000+Cycles
- > Built in advanced BMS with Dynamic cell balancing
- > Lightweight
- > 3 Year Warranty
- > Can be connected in series or parallel. Maximum in series voltage of 30.4V
- Note: These batteries can't be used to start motor vehicles

500-00830 SPHERE 12V 100AH LITHIUM RECHARGEABLE BATTERY

Specifications Dimensions: 334 x 175 x 219mm Weight: 13.74kgs Operating Temperature Range: -20°C ~ +60°C Voltage: 12.8VDC Amperage: 100A Nominal Charge Rate: 30A Max Charge Current: 100A Max Charge Voltage: 14.8V Recommended Charge Rate: 30A Maximum In-series voltage: 30.4V



500-00832 SPHERE 12V 120AH LITHIUM RECHARGEABLE BATTERY

Specifications Dimensions: 334 x 175 x 219mm Weight: 15.0kgs Operating Temperature Range: -20°C ~ +60°C Voltage: 12.8VDC Amperage: 120A Nominal Charge Rate: 30A Max Charge Current: 100A Max Charge Voltage: 14.8V Recommended Charge Rate: 30A Maximum In-series voltage: 30.4V





coastrv.com.au



BATTERIES & ACCESSORIES

500-00834 SPHERE 12V 200AH LITHIUM RECHARGEABLE BATTERY

Specifications

Dimensions: 365x185x245mm Weight: 19.7kg Operating Temperature Range: -20°C ~ +60°C Voltage: 12.8VDC Amperage: 200A Nominal Charge Rate: 30A Max Charge Current: 100A Max Charge Voltage: 14.8V Recommended Charge Rate: 30A Maximum In-series voltage: 30.4V



CAMCO BATTERY BOX

500-02012 BATTERY BOX - LARGE. C/W LID + STRAP 328L X 188D X 195H



500-02032 CAMCO BATTERY BOX - SMALL

Camco RV Standard Battery Box is a black, lightweight, heavy-duty corrosion-resistant polypropylene box which is designed to secure and protect batteries. It includes a lift-off lid, durable woven hold-down strap, foot clamps and stainless steel screws.



- Includes lift-off lid, durable woven hold-down strap, foot clamps and stainless steel screws
- > Lightweight, heavy-duty corrosion-resistant polypropylene box
 > It has internal dimensions of 273L x 184D x 200H (mm) with 50mm
- additional head room for battery terminals.

500-02034 CAMCO BATTERY BOX - LARGE

Camco RV Large Battery Box is a black, lightweight, heavy-duty corrosion-resistant polypropylene box which is designed to secure and protect batteries. It includes a lift-off lid, durable woven hold-down strap, foot clamps and stainless steel screws.



- Includes lift-off lid, durable woven hold-down strap, foot clamps and stainless steel screws
- > Lightweight, heavy-duty corrosion-resistant polypropylene box
- > It has internal dimensions of 336L x 184D x 219H (mm) with 50mm additional head room for battery terminals.

500-02036 CAMCO REPLACEMENT BATTERY BOX STRAP & HARDWARE

Camco's Replacement Strap for Battery Box measures 990mm long x 38mm wide. It is made of woven polypropylene and includes the hardware to attach it to the battery box.

- > 990mm long x 38mm wide
- > Includes hardware to attach to battery box
- > Made of woven polypropylene
- > Heavy-duty and durable
- > Easy to install

500-02038 CAMCO STANDARD BATTERY TRAY

- PLASTIC

It is heavy-duty acid-resistant plastic with stainless steel hardware

- > Heavy-duty acid-resistant plastic
- > Stainless steel hardware

500-02040 CAMCO LARGE BATTERY TRAY - PLASTIC

It is heavy-duty acid-resistant plastic with stainless steel hardware.

- > Heavy-duty acid-resistant plastic
- > Stainless steel hardware









ANBI SWITCH BATTERY ISOLATOR

The ANBI Battery Switch eliminates drainage of stored power by isolating the battery from power-hungry components like clocks, and general energy leakage. Installation is quick and easy and can be completed in less than 15 minutes.

Even when your ignition key is off, there are still components that draw current and continue to drain your battery. That's why it's common to find it flat when you to go to start a vehicle, like a caravan, classic car, or ride-on mower after it's sitting for an extended period of time. This is both inconvenient and costly as a completely flat dead battery can often become damaged if left uncharged for an extended period.

ANBI also provides a theft deterrent by virtually immobilising the vehicle when activated. This can result in significant savings on insurance premiums. Make sure your steed is ready to go when you are, install an ANBI Battery Switch today!

500-02120 ANBI SWITCH - BATTERY ISOLATOR

The ANBI Switch is a simple, high quality, robust solution to help you avoid flat batteries.

- > 5 Year Warranty
- Simple installation
- > Suitable for wide range of applications
- > Proven anti-corrosive. Exceeds
- international standards for salt and sea spray.
- > Accelerated life tested for proven durability
- > Designed and manufactured in Australia

500-02121 ANBI SWITCH CARAVAN & CAMPERTRAILER - BATTERY ISOLATOR

Nothing's more frustrating than going to hitch-up your caravan or camper only to discover that you've fallen foul of a flat battery! Now you can avoid disappointment

and inconvenience, with an inexpensive and simple to install ANBI Battery Switch. The ANBI Battery Switch eliminates drainage of stored power, by isolating the battery from energy leakage. Installation is quick and easy and can be completed in less than 15mins. Make sure you're always ready to go and install an ANBI Battery Switch today!

Specifications

Vibration tested to Australian Standard 1200A at 12V for 5ms 600A at 24V for 5ms 120A at 12V continuous load max 60A at 24V continuous load max

500-02124 ANBI SWITCH - EXTENSION KIT Allows the user to fit the ANBI Switch more remotely, out of sight if needed or to avoid a tight space.







EXTERNAL LIGHTING

500-01014 **BARGMAN LIGHT REPLACEMENT LENS ONLY**



500-01030 **HALOGEN PORCH LIGHT** WITH SWITCH Porch light c/w switch white base -

clear lens 12V



500-01033 LENS ONLY TO SUIT **CURRENT PORCH LIGHT** (CLEAR)



500-01036 LED ANNEX LIGHT

Has a white base that mounts onto your RV wall (comes with screws for installation). Also has a clear lens. Note: This is an interior LED light. It can be used on the exterior provided it is sealed.



500-01038 **ANNEX LIGHT WITH SWITCH - BLACK**



500-01050 COAST LIGHT WITH GRAB HANDLE

Comes in white to compliment your RV's exterior. Made from UV stabilised plastic, it is lightweight & is supplied with a 10W globe.



500-01051 LENS FOR COAST LIGHT WITH GRAB HANDLE



500-01055 REPLACEMENT SWITCH, LOCKING **RING + BUTTON COVER T/S** XC9HANDLE03/ C4323B. C4235



500-01057 **GRAB HANDLE** WITH LED

Featuring a simple and modern design, the latest Coast Grab Handle sheds light around your RV entry area. Turn it on or off (as required) using the trigger switch found on the underside of the handle. Comes with a five year manufacturer's warranty.



Specifications Dimensions: 175H x 149W x 50D (mm) Voltage: 10 - 36V Material: Polycarbonate

500-01059 **GRAB HANDLE WITH LIGHT** - BLACK







COAST LED ASSIST HANDLES

Available in 3 colours - Black, White and Chrome, Coast to Coast LED Assist Handles offer practical convenience, stylish modern design and the following great features:

- > LED mode touch switch conveniently located behind the handle
- > IP65 water resistance, built for outdoor use
- > Natural white LED illumination
- > Blue LED courtesy light

Specifications

Voltage: 12V White Power Draw: 2W Blue Power Draw: 0.8W Light Operation: White - Blue - Off IP Rating: IP65 Carton Quantity: 23

500-01062 ASSIST HANDLE W/ 12V LED LIGHT BLACK ABS



500-01064 ASSIST HANDLE W/ 12V LED LIGHT WHITE ABS



500-01066 ASSIST HANDLE W/ 12V LED LIGHT CHROME ABS





TEARDROP LED ASSIST HANDLE

Great for lighting up your awning area, the Coast LED Awning Lights are **Features**

- > Stylish and functional design
- > LED mode touch switch
- > IP67 water resistance, built for outdoor use
- > Daylight white LED illumination

Specifications Voltage: 12V White Power Draw: 2W Light: Daylight White (6,000K IP Rating: IP67

500-01072 COAST TEARDROP LED ASSIST HANDLE W/ 12V LIGHT - IP67 - WHITE



500-01074 COAST TEARDROP LED ASSIST HANDLE W/ 12V LIGHT - IP67 - BLACK





COAST LED AWNING LIGHTS

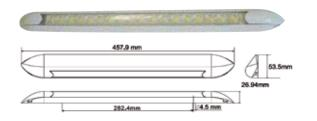
Great for lighting up your awning area, the Coast LED Awning Lights are waterproof, and easily installed onto your RV by means of two screws. Featuring a pure white light, it runs on 12V DC and is available in two sizes.

500-01250 COAST LED AWNING LIGHT PURE WHITE (20CM) Contains 9 LEDs



500-01252

COAST LED AWNING LIGHT PURE WHITE (40CM) Contains 18 LEDs



500-01268 LED INTERNAL ROOF LIGHT.53R TOUCH WARM WHITE

Specifications Length: 158.5 mm Width: 118.5 mm Total Height: 16.5 mm

500-01270 LED INTERNAL ROOF LIGHT.53R TOUCH WARM WHITE



Specifications Length: 236.5 mm Width: 126.5 mm Total Height: 16.5 mm

LED OVAL LIGHTS

500-01260 COAST LED OVAL LIGHT 12V WITH JACK



500-01262 COAST LED OVAL LIGHT 12V



500-01264 COAST LED OVAL LIGHT 12V DUAL



500-01266 COAST LED OVAL LIGHT 12V DUAL WITH JACK



12V INTERNAL LIGHTS

500-05000 WHITE INTERIOR DOME LIGHT WITH ON/ OFF ROCKER SWITCH



Specifications Dimensions (mm): 190W x 109H x 50D

500-05001 SILVER INTERIOR DOME LIGHT WITH ON/ OFF ROCKER SWITCH



500-05002 WHITE DUAL INTERIOR DOME LIGHT WITH ON/ OFF ROCKER SWITCH



Specifications Dimensions (mm): 280W x 109H x 50D

500-05010 LENS TO SUIT INTERIOR DOME LIGHTS (BOTH DUAL AND SINGLE INTERIOR LIGHTS)



Your Caravan Store with MORE !!



NARVA L.E.D LIGHTS

500-05020 LED SIDE MARKER LAMP RED/ AMBER LED CHROME BASE



Specifications Dimensions (mm): 74 x 38

500-05022 LED SIDE MARKER LAMP RED/ AMBER WITH WHITE BASE



Specifications Dimensions (mm): 74 x 38

500-05024 LED FRONT END OUTLINE MARKER LAMP WHITE WITH CHROME BASE



Specifications Dimensions (mm): 74 x 38

500-05026 LED FRONT END OUTLINE MARKER LAMP WHITE WITH WHITE BASE



Specifications Dimensions (mm): 74 x 38

500-05028 LED FRONT END OUTLINE MARKER **OR EXTERNAL CABIN LAMP AMBER** WITH CHROME BASE



Specifications Dimensions (mm): 74 x 38

500-05030 LED FRONT END OUTLINE MARKER **OR EXTERNAL CABIN LAMP AMBER** WITH WHITE BASE



Specifications Dimensions (mm): 74 x 38

500-05032

LED REAR END OUTLINE MARKER LAMP RED WITH CHROME BASE 0.5m of cable is provided. 9 - 33V



Specifications Dimensions (mm): 74 x 38

500-05034 LED REAR END OUTLINE MARKER



Specifications Dimensions (mm): 74 x 38

500-05036

LED SIDE DIRECTION INDICATOR LAMP AMBER WITH CHROME BASE

0.5m of cable is provided. 9 - 33V

Specifications Dimensions (mm): 74 x 38

500-05040 LED LICENCE PLATE LAMP **BLACK HOUSING**



Specifications Dimensions (mm): 95 x 60

500-05042 LENS TO SUIT SIDE MARKER LAMP



Specifications Dimensions (mm): 114 x 58

500-05110 SIDE MARKER LAMP - RED/AMBER

Specifications Dimensions (mm): 120 x 65






coastrv.com.au



NARVA LAMPS & REFLECTORS

500-05100 REAR COMBO LIGHT - STOP/PARK/DIRECTION INDICATOR With shallow body.



Specifications Dimensions (mm): 275 x 93





Specifications Dimensions (mm): 405 x 130

500-05104 HEAVY DUTY REAR COMBO LAMP - STOP/PARK/REVERSE/ DIRECTION INDICATOR



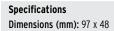
Specifications Dimensions (mm): 650 x 132

500-05112 CLEAR FRONT END OUTLINE MARKER LAMP WITH BUILT IN REFLECTOR



Specifications Dimensions (mm): 85 x 38

500-05114 CLEAR FRONT END OUTLINE MARKER LAMP WITH RUBBER BOOT & BUILT IN REFLECTOR



500-05120 NARVA SIDE DIRECTION INDICATOR LAMP (AMBER)



Specifications Dimensions (mm): 120 x 52

500-05015 NARVA LED BLACK AWNING LIGHT

500-05119 NARVA LARGE BASE LED AWNING LIGHT



500-05123 NARVA LED AWNING LIGHT

A low profile LED lamp that is great for positioning underneath an awning canopy on RVs. It has a classic shape with a white base (9-30VDC, 3W).



Specifications Dimensions (mm): 250W x 87H x 17-35D

500-05124 NARVA FRONT END OUTLINE MARKER & FRONT POSITION LAMP (CLEAR)



Specifications Dimensions (mm): 120 x 52

500-05125 NARVA REAR END OUTLINE MARKER & REAR POSITION LAMP RED


Can use 12V or 24V globes. ADR approved.

Specifications Dimensions (mm): 120 x 52









500-05162 12V 18W GLOBE 10 pack.

Specifications Dimensions (mm): 15 x 41

500-05164 12V 18W GLOBE 10 pack.

.

Specifications Dimensions (mm): 15 x 44





500-05500 COAST LED SIDE MARKER LAMP RED/AMBER

Has a clear polycarbonate lens with a white bracket, a 0.5m wire outlet with blade terminals (12V)



Specifications Dimensions (mm): 75 x 40

500-05502 COAST LED FRONT POSITION LAMP WHITE

Has a clear polycarbonate lens with a white bracket, a 0.5m wire outlet with blade terminals (12V)



Specifications Dimensions (mm): 75 x 40

500-05504 COAST LED FRONT MARKER LAMP AMBER

Has a clear polycarbonate lens with a white bracket, a 0.5m wire outlet with blade terminals (12V)



Specifications Dimensions (mm): 75 x 40

500-05506 REAR POSITION LAMP RED

Has a red polycarbonate lens with a white bracket, 0.5mt wire outlet with blade terminals (12V)



Specifications Dimensions (mm): 75 x 40





500-05520 COAST LED LICENSE PLATE LAMP (WHITE)

Has a polycarbonate lens with dark grey bracket & a 0.5m wire lead outlet. Note: there is no terminal or connector and two lamps are required for ADR compliance (12v DC)



500-05748 LED MR8 REPLACEMENT BULB (COOL WHITE) 0.8W



Used to replace traditional MR8 halogen bulbs, it has x6 super bright LEDs and a luminous flux of 60 lumens. Operating on 12V DC, it is the equivalent to a 10W MR8 halogen bulb.

Specifications

Dimensions (mm): 34 x 25

500-05751 LED MR16 REPLACEMENT BULB (COOL WHITE) 4W

Used to replace the traditional MR16 halogen bulb, has x3 super bright LED's and a luminous flux of 210 lumens. Operating on 12V DC, it is the equivalent to a 45W MR16 halogen bulb.

Specifications Dimensions (mm): 50 x 47.8

500-05752 LED MR11 REPLACEMENT BULB (COOL WHITE) 1.8W

Used to replace the traditional MR11 halogen bulb, has x12 super bright LEDs and a luminous flux of 150 lumens. Operating on 12V DC, it is the equivalent to a 24W MR11 halogen bulb.

Specifications Dimensions (mm): 34 x 34.6



500-05753

LED G4 REPLACEMENT BULB WITH SIDE PIN (COOL WHITE) 1.6W

Used to replace the traditional G4 halogen bulbs, it has x6 super bright LEDs and a luminous flux of 120 lumens. Operates on 12V DC.

Specifications Dimensions (mm): 35 x 23



500-05754 LED G4 SINGLE REPLACEMENT BULB (COOL WHITE) 1W

Used to replace reading light bulbs, it has a single super bright LED and a luminous flux of 70 lumens. Operating on 12V DC, it is the equivalent to a 10W G4 halogen bulb.

Specifications Dimensions (mm): 28 x 12

500-05756 LED G4 REPLACEMENT BULB WITH SIDE PIN (COOL WHITE) 1.8W

Used to replace the traditional G4 halogen bulb, it has x12 super bright LEDs and a luminous flux of 150 lumens. Operating on 12V DC, it is the equivalent to a 27W G4 halogen bulb.



Specifications Dimensions (mm): 42 x 30

500-05757 LED G4 REPLACEMENT BULB TOWER TYPE

(COOL WHITE) 2.7W

Used to replace the traditional G4 halogen bulb, it has x18 super bright LEDs and a luminous flux of 210 lumens. Operating on 12V DC, it is the equivalent to a 27W G4 halogen bulb.



Specifications Dimensions (mm): 45 x 15

LED BULBS



500-05758 LED T10 REPLACEMENT BULB (COOL WHITE) 1.35W

Used to replace the traditional T10 halogen bulb, it has x6 super bright LEDs and a luminous flux of 105 lumens. Operating on 12V DC, it is the equivalent to a 16W T10 halogen bulb.



Specifications

Dimensions (mm): 37 x 13

500-05760 LED T10 REPLACEMENT BULB (COOL WHITE) 2.7W

Used to replace the traditional T10 halogen bulb, it has x18 super bright LEDs and a luminous flux of 210 lumens. Operating on 12V DC, it is the equivalent to a 35W T10 halogen bulb.

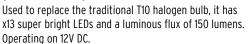


Specifications

Dimensions (mm): 55 x 27

500-05761

LED T10 REPLACEMENT BULB WEDGE TYPE (COOL WHITE) 1.76W





Specifications Dimensions (mm): 43.2 x 10

500-05762 LED BA15S REPLACEMENT BULB (COOL WHITE) 2.7W

Used to replace traditional BA15S halogen bulbs, it has a single connector parallel pin and x18 super bright LEDs. Operating on 12V DC, and with a luminous flux of 250 lumens, it is the equivalent to a 36W BA15S halogen bulb.

Specifications Dimensions (mm): 49 x 15



500-05764

LED BA15D REPLACEMENT BULB (COOL WHITE) 2.7W

Used to replace traditional BA15D halogen bulbs, it has a double connector parallel pin and x18 super bright LEDs. Operating on 12V DC, and with a luminous flux of 250 lumens, it is the equivalent to a 36W BA15D halogen bulb.

Specifications

Dimensions (mm): 49 x 15



500-05766 LED FESTOON REPLACEMENT BULB (COOL WHITE) 0.54W

Used to replace traditional festoon halogen bulbs, it has x6 super bright LED's. Operating on 12V DC, and with a luminous flux of 36 lumens, it is the equivalent to a 5.4W festoon halogen bulb.

Specifications Dimensions (mm): 42 x 24

500-05770



WHITE) 10.1W Used to replace traditional round fluorescent lamps, it has x60 super bright LEDs. Operating on 12V DC, it has a luminous flux of 900 lumens.

TUBE REPLACEMENT LAMP (COOL

LED 2D FLUORESCENT

Specifications Dimensions (mm): 130 x 15





REFLECTORS

REFLECTORS

500-05550 COAST RECTANGULAR SCREW **MOUNT REFLECTOR AMBER**

Has an acrylic lens and screw mount.



Specifications Dimensions (mm): 72 x 42

500-05552 **COAST RECTANGULAR** SCREW MOUNT REFLECTOR RED



Has an acrylic lens and screw mount.

Specifications Dimensions (mm): 72 x 42

500-05554 **COAST RECTANGULAR** SCREW MOUNT REFLECTOR **CLEAR** Has an acrylic lens and screw mount.



Specifications

Dimensions (mm): 72 x 42

500-05556 **REFLECTOR CLEAR RECTANGULAR SELF** ADHESIVE 22 X 85MM **ADR APPROVED**



500-05558 **REFLECTOR RED RECTANGULAR SELF** ADHESIVE 22 X 85MM **ADR APPROVED**



500-05560 **REFLECTOR AMBER RECTANGULAR SELF** ADHESIVE 22 X 85MM **ADR APPROVED**



500-05580 **ROUND REFLEX REFLECTOR AMBER**

Specifications Diameter: 57mm Height: 5mm

500-05582 **ROUND REFLEX REFLECTOR RED**

Specifications Diameter: 57mm Height: 5mm

500-05584 **ROUND REFLEX REFLECTOR CLEAR**

Specifications Diameter: 57mm Height: 5mm







WIRELESS LIGHTING



SPHERE[™] WIRELESS LIGHTING CONTROL SYSTEM



The Sphere[™] Wireless Lighting Control System is the way of the future. Easily installed on any flat surface, the system requires no drilling, no wires and no hassle—a simple lighting system at its best! How does the system work you ask? Firstly you will need the 6-Channel Receiver and a selection of Wireless Switches (whichever you feel is best for your RV setup). The Receiver will control the lighting for up to six individual zones in your RV e.g. the kitchen or the bathroom. A simple pairing procedure allows for multiple switches to be programmed to each zone and vice versa.

A master OFF function is available with all switches, enabling you to turn all lights off in all zones with one simple button. Alternatively, for a true wireless experience, the remote control can be purchased.

500-07132 SPHERE WIRELESS LIGHT SWITCH REMOTE CONTROL

A six button, multifunction remote control with six available channels enabling the user to tailor the system to their needs. The Remote Control is a handy accessory to keep in your pocket. If, for example, you have spent the day exploring your surroundings, with the Remote Control in your pocket, you can turn your RV lights on as you approach. It will work up to 50m away (provided nothing obscures the signal). Comes with a belt and clip for the user to wear when away from their RV.



500-07134 SPHERE WIRELESS LIGHT SWITCH REMOTE CONTROL WITH MASTER OFF

A six button, multifunction remote control with six available channels enabling the user to tailor the system to their needs.



500-07200 1-GANG WIRELESS SWITCH Comes with x2 CR2032 lithium batteries.



Specifications

Battery Type: CR2032 Lithium Battery Working Frequency: 433.92MHz







WIRELESS LIGHTING

500-07204 2-GANG WIRELESS SWITCH Comes with x2 CR2032 lithium batteries



500-07206 2-GANG WIRELESS SWITCH WITH MASTER OFF Comes with x2 CR2032 lithium batteries



500-07218 5-GANG WIRELESS SWITCH WITH MASTER OFF Comes with x2 CR2032 lithium batteries



500-07220 6-GANG WIRELESS SWITCH Comes with x2 CR2032 lithium batteries



500-07208 3-GANG WIRELESS SWITCH Comes with x2 CR2032 lithium batteries



500-07222 6-GANG WIRELESS SWITCH WITH MASTER OFF Comes with x2 CR2032 lithium batteries



500-07210 3-GANG WIRELESS SWITCH WITH MASTER OFF Comes with x2 CR2032 lithium batteries



500-07212 4-GANG WIRELESS SWITCH Comes with x2 CR2032 lithium batteries



500-07214 4-GANG WIRELESS SWITCH WITH MASTER OFF

Comes with x2 CR2032 lithium batteries

500-07216 5-GANG WIRELESS SWITCH Comes with x2 CR2032 lithium batteries



ø

500-07300 6-CHANNEL (12V RECEIVER)



	Your	Caravan	Store	with	MORE	11
1			0,0,0			• •

NARVA ELECTRICAL FITTINGS

BLADE FUSES

500-08400 NARVA 10 AMP RED ATS BLADE FUSE - 50 PER BOX



500-08402 NARVA 10 AMP RED ATS BLADE **FUSE - 5 PER PACK**



500-08404 NARVA 15 AMP BLUE ATS BLADE **FUSE - 50 PER BOX**



500-08406 NARVA 15 AMP BLUE ATS BLADE **FUSE - 5 PER PACK**



500-08408 NARVA 20 AMP YELLOW ATS BLADE **FUSE - 50 PER BOX**



500-08410 NARVA 20 AMP YELLOW ATS BLADE **FUSE - 5 PER PACK**



500-08412 NARVA 25 AMP CLEAR ATS BLADE **FUSE - 50 PER BOX**



500-08426 NARVA 30 AMP GREEN MAXI-BLADE **FUSE - 1 PER PACK**





500-08424

FUSE - 10 PER BOX

500-08414 NARVA 25 AMP CLEAR ATS BLADE **FUSE - 5 PER PACK**



SECTION

500-08416 NARVA 30 AMP GREEN ATS BLADE FUSE - 50 PER BOX

500-08418 NARVA 30 AMP GREEN ATS BLADE **FUSE - 5 PER PACK**



500-08420 NARVA 40 AMP LIGHT BROWN ATS **BLADE FUSE - 50 PER BOX**



500-08422 NARVA 40 AMP LIGHT BROWN ATS **BLADE FUSE - 5 PER PACK**

NARVA 30 AMP GREEN MAXI-BLADE





SECTION

NARVA ELECTRICAL FITTINGS

500-08428 NARVA 40 AMP AMBER MAXI-BLADE FUSE - 10 PER BOX



500-08442 NARVA 80 AMP CLEAR MAXI-BLADE FUSE - 1 PER PACK



500-08430 NARVA 40 AMP AMBER MAXI-BLADE FUSE - 1 PER PACK



500-08444 NARVA 100 AMP PURPLE MAXI-BLADE FUSE - 10 PER BOX



500-08446 NARVA 100 AMP PURPLE MAXI-BLADE FUSE - 1 PER PACK



INLINE FUSE HOLDERS

500-08448 NARVA IN-LINE STD ATS BLADE FUSE HOLDER (30A MAX) - 1 PER PACK



500-08450 NARVA IN-LINE STD ATS BLADE FUSE HOLDER (30A MAX) - 10 PER BOX



500-08452 NARVA IN-LINE MAXI BLADE FUSE HOLDER (60A MAX) - 1 PER PACK (BLISTER PAC)



500-08454 NARVA IN-LINE MAXI BLADE FUSE HOLDER (60A MAX) - 1 PER BOX



500-08432 NARVA 50 AMP RED MAXI-BLADE FUSE - 10 PER BOX



500-08434 NARVA 50 AMP RED MAXI-BLADE FUSE - 10 PER BOX



500-08436 NARVA 60 AMP BLUE MAXI-BLADE FUSE - 10 PER BOX



500-08438 NARVA 60 AMP BLUE MAXI-BLADE FUSE - 1 PER PACK



500-08440 NARVA 80 AMP CLEAR MAXI-BLADE FUSE - 10 PER BOX



NARVA ELECTRICAL FITTINGS



BLADE TERMINALS

500-08456 NARVA 6.3X0.8MM TRANS- RED MALE BLADE TERMINAL T/S 2.5-3MM - 50 PER BOX



500-08458 NARVA 6.3X0.8MM TRANS-BLUE MALE BLADE TERMINAL T/S 4MM -50 PER BOX



500-08460 NARVA 6.3X0.8MM TRANS-YELLOW MALE BLADE TERMINAL T/S 5-6MM - 50 PER BOX



500-08462 NARVA 6.3X0.8MM RED FLARED MALE BLADE TERMINAL T/S 2.5-3MM - 100 PER BOX



500-08464 NARVA 6.3X0.8MM BLUE FLARED MALE BLADE TERMINAL T/S 4MM - 100 PER BOX



500-08466 NARVA 6.3X0.8MM YELLOW FLARED MALE BLADE TERMINAL T/S 5-6MM - 100 PER BOX



500-08468 NARVA 6.3X0.8MM RED FEMALE BLADE TERMINAL T/S 2.5-3MM - 100 PER BOX



500-08470 NARVA 6.3X0.8MM BLUE FEMALE BLADE TERMINAL T/S 4MM - 100

PER BOX



500-08472 NARVA 6.3X0.8MM BLUE FEMALE BLADE TERMINAL T/S 4.8MM - 100 PER BOX



500-08474 NARVA 6.3X0.8MM YELLOW FEMALE BLADE TERMINAL T/S 5-6MM - 100 PER BOX



500-08476 NARVA 6.3X0.8MM TRANS-RED FEMALE BLADE TERMINAL T/S 2.5-3MM - 100 PER BOX



500-08478 NARVA 6.3X0.8MM RED FEMALE BLADE TERMINAL T/S 2.5-3MM - 100 PER BOX



500-08480 NARVA 6.3X0.8MM TRANS-BLUE FEMALE BLADE TERMINAL T/S 4MM -100 PER BOX



500-08482 ARVA 6.3X0.8MM BLUE FEMALE BLADE TERMINAL T/S 4MM - 100 PER BOX

FEMALE BLADE TERMINAL T/S



500-08484 NARVA 6.3X0.8MM TRANS-YELLOW

5-6MM - 100 PER B









NARVA ELECTRICAL FITTINGS

500-08486

NARVA 4.0MM RED MALE BULLET TERMINAL T/S 2.5-3MM - 100 PER BOX



500-08488 NARVA 4.0MM TRANS-RED MALE BULLET TERMINAL T/S 2.5-3MM -100 PER BOX



500-08490 NARVA 5.0MM BLUE MALE BULLET TERMINAL T/S 4MM - 100 PER BOX



500-08492 NARVA 4.0MM TRANS-BLUE MALE BULLET TERMINAL T/S 4MM - 100 PER BOX



500-08494 NARVA 5.0MM YELLOW MALE BULLET TERMINAL T/S 5-6MM - 100 PER BOX



500-08496 NARVA 4.0MM RED FEMALE BULLET TERMINAL T/S 2.5-3MM - 100 PER BOX



500-08498 NARVA 4.0MM TRANS-RED FEMALE BULLET TERMINAL T/S 2.5-3MM - 100 PER BOX



500-08500 NARVA 5.0MM BLUE FEMALE BULLET TERMINAL T/S 4MM - 100 PER BOX



500-08502

NARVA 4.0MM TRANS-BLUE FEMALE BULLET TERMINAL T/S 4MM - 100 PER BOX



500-08504 NARVA 5.0MM YELLOW FEMALE BULLET TERMINAL T/S 5-6MM - 100 PER BOX



SPLICE JOINERS

500-08506 NARVA RED BUTT SPLICE CABLE JOINER T/S 2.5-3MM - 100 PER BOX.



500-08508 NARVA BLUE BUTT SPLICE CABLE JOINER T/S 4MM - 100 PER BOX



500-08510 NARVA YELLOW BUTT SPLICE CABLE JOINER T/S 5-6MM - 100 PER BOX



RING TERMINALS

500-08512 NARVA 8.4MM RED RING TERMINAL T/S 2.5-3MM - 100 PER BOX



500-08514 NARVA BLUE 8.4MM BLUE RING TERMINAL T/S 4MM - 100 PER BOX



500-08516 NARVA 8.4MM YELLOW RING TERMINAL T/S 5-6MM - 100 PER BOX



Your Caravan Store with MORE !!

ELECTRICAL EQUIPMENT



500-08518

NARVA 9.5MM YELLOW RING **TERMINAL T/S 5-6MM - 100 PER BOX**



BARREL LUGS

500-08520 NARVA 10MMSQ 8MM STUD STRAIGHT BARREL CABLE LUG - 10 PER BOX



500-08522 NARVA 10MMSQ 10MM STUD STRAIGHT BARREL CABLE LUG - 10 PER BOX



500-08524 NARVA 25MMSQ 8MM STUD STRAIGHT BARREL CABLE LUG - 10 PER BOX



500-08526 NARVA 25MMSQ 10MM STUD STRAIGHT BARREL CABLE LUG - 10 PER BOX



ELECTRICAL TAPE

500-08580 NARVA 19MM PVC BLACK **INSULATION TAPE - 10 ROLLS**

NARVA 19MM PVC BLACK FLAME **RETARDANT INSULATION TAPE - 10**

500-08582

ROLLS



500-09006 **POWER OUTLET SOCKET 10A IN BLACK**

POWER OUTLET SOCKET 10A IN





500-09012 **MOUNTING FLANGE 13MM IN WHITE**





POWER INLETS & OUTLETS

500-09000 **POWER INLET SOCKET 15A IN** WHITE

POWER INLET SOCKET 15A IN

500-09002

500-09004

WHITE

BLACK









POWER INLETS & OUTLETS

500-09062

POLE DEEP

500-09014 MOUNTING FLANGE 13MM IN BLACK



500-09016 MOUNTING FLANGE 20MM IN WHITE

500-09018

MOUNTING FLANGE 20MM IN BLACK



500-09064 DOUBLE POWER POINT 10A

SINGLE POWER POINT DOUBLE



1

500-09070 ARCHITRAVE SWITCH 1 GANG WHITE

DOUBLE POLE DEEP

-
100

500-09072 ARCHITRAVE SWITCH 1 GANG BLACK



500-02600 NARVA 12 PIN FLAT TRAILER PLUG 7 pole amp rating per pole 15A at 12V.5

pole amp rating per pole 35A at 12V



500-02602 NARVA 12 PIN TRAILER SOCKET 7 pole amp rating per pole 15A at 12V 5 pole amp rating per pole 35A at 12V



500-09050 POWER POINT SINGLE 10A DOUBLE POLE



500-09052 POWER POINT DOUBLE 10A DOUBLE POLE



500-09054 POWER POINT DOUBLE POLE 10A WITH DUAL USB CHARGER



500-09056 QUAD POWER POINT 10A DOUBLE POLE



Your Caravan Store with MORE !!



500-03101 **CLIPSAL COVER TO SUIT CIRCUIT BREAKER (SLIM)** An 18mm wide cover to suit single circuit

breakers (such as 500-03105)

500-03054 **CLIPSAL MOUNTING FLANGE BLACK T/S NEW STYLE INLET**

CLIPSAL MOUNTING FLANGE TO

SUIT OLD STYLE INLET/OUTLET

OUTLET

FLAP TO SUIT CLIPSAL NEW

500-03032

500-03052

STYLE OUTLET

500-03050 **CLIPSAL MOUNTING FLANGE** TO SUIT NEW STYLE INLET/

CLIPSAL

500-03002 FLAP TO SUIT CLIPSAL OLD **STYLE INLET**



A flush inlet with weatherproof flap. (Ensure the cable shroud is secured after cable connections).



INLET



500-03022 FLAP TO SUIT CLIPSAL NEW STYLE





500-03030 **CLIPSAL (NEW) WHITE EXTERNAL 10A POWER OUTLET WITH** WATERPROOF FLAP

















SECTION



ELECTRICAL LEADS

500-03102 CLIPSAL COVER TO SUIT CIRCUIT BREAKER

Suitable for covering 36mm wide circuit breakers.



3

500-03105 CIRCUIT BREAKER (WITH EARTH LEAKAGE)

Clipsal Max 4 - combination residual current devices and miniature circuit breaker, remember to test these on a monthly basis by operating their inbuilt test button, standard slim type, non-delayed, 240V, 16A - 30mA, 1-phase +N, 6kA, 1 module wide, 50Hz.



500-03110 CLIPSAL 75 OHM COAXIAL CABLE SURFACE SOCKET

These sockets are designed to accommodate solid core conductor coaxial cables with insulation up to 5mm (diameter) for solderless connections.

500-03120 CLIPSAL 492/32 FIXED POLARITY PLUG GREY

Flexible two-pin plugs do not require insulated pins to comply with Australian/New Zealand Standards. This is a flexible plug with two parallel pins, 10A.



500-03122 CLIPSAL 438/32 FIXED POLARITY CORD SOCKET GREY

32V Socket, 15A 2pin polar to suit 1.5mm² (ordinary duty)

ARITY POTENIA



Front connecting surface socket with two polarized pins, 32V, 15A.



500-03200

SINGLE POWER OUTLET DOUBLE POLE 15D WHITE Double pole power outlet single, 250V, 10A.



500-03204 DOUBLE POWER OUTLET DOUBLE POLE 25D WHITE Twin (standard) size horizontal mount

Twin (standard) size horizontal mount power outlet with double plate, 250V, 10A.



500-03206 MOUNTING BLOCK WHITE

Moulded mounting block, one gang to suit all standard size accessories.



500-03208 DOUBLE POLE SWITCH 30D WHITE

Conventional architrave switch, the terminals accommodate 3 x 2.5mm sq. cables. 250V 10A AC only.



500-03400 ELECTUS ANDERSON PLUG (50AMP)

A 50A, high current connector that is used in domestic and industrial applications e.g. 4WD, boating and automotive. It comes with a pair of contacts. NOT NATABLE IN NATABLE

Specifications Contact Wire Size: 6AWG Voltage Rating: 600V (AC or DC) Max Wire Insulation Diameter: 11mm



ELECTRICAL LEADS

500-06562 NARVA HD 50AMP CONNECTOR HOUSING GRY



500-06563 NARVA HD 50AMP CONNECTOR HOUSING BLK



500-06564 NARVA HD 50AMP CONNECTOR HOUSING RED



COAST HEAVY DUTY EXTENSION LEADS

Coast to Coast's new extension leads offer you a wider variety of length options so you can find the perfect sized lead for your RV or campsite, including an extra short size of 8m and extra-long size of 25m!

Our new leads are LED equipped and made from a 3 core, 1.5mm² cable with a moulded 15A plug and socket.To protect the face of the socket, they have a full 360° projecting shroud as well. All of Coast's extension leads are approved and manufactured to Australian Standards and are not suitable for use with domestic power points. Keep your site powered from any distance, with Coast to Coast's new heavy-duty extension leads!

500-03549 COAST 8M/15AMP HEAVY DUTY 240V EXTENSION LEAD - LED EQUIPPED



500-03551 COAST 12M/15AMP HEAVY DUTY EXTENSION LEAD - LED EQUIPPED



500-03553 COAST 17M/15AMP HEAVY DUTY EXTENSION LEAD - LED EQUIPPED



SECTION

500-03555 COAST 22M/15AMP HEAVY DUTY EXTENSION LEAD - LED EQUIPPED



500-03557 COAST 25M/15AMP HEAVY DUTY EXTENSION LEAD - LED EQUIPPED



500-03600 CMS SINGLE POWER OUTLET (BEIGE)

A 10A power outlet that comes with a 20A installation coupler, and is double pole switched.



500-03602 CMS SINGLE POWER OUTLET (WHITE)

A 10A power outlet that comes with a 20A installation coupler, and is double pole switched.

500-03610 CMS DOUBLE POWER OUTLET (BEIGE) Power Point Beige.









Part Number

CMS EQUIPMENT

INTERCONNECTING LEAD 20A

Ordinary duty leads are manufactured from 3 core 2.5sqmm flexible cable. They are rated at 20A terminated with male and female connectors.



Description

500-03700	CMS 500mm interconnecting lead 20A beige
500-03710	CMS 1000mm interconnecting lead 20A beige
500-03720	CMS 1300mm interconnecting lead 20A beige
500-03730	CMS 1500mm interconnecting lead 20A beige
500-03740	CMS 1700mm interconnecting lead 20A beige
500-03750	CMS 2000mm interconnecting lead 20A beige
500-03760	CMS 2300mm interconnecting lead 20A beige
500-03770	CMS 2500mm interconnecting lead 20A beige
500-03790	CMS 2700mm interconnecting lead 20A beige
500-03800	CMS 3000mm interconnecting lead 20A beige
500-03810	CMS 3200mm interconnecting lead 20A beige
500-03820	CMS 3300mm interconnecting lead 20A beige
500-03830	CMS 3500mm interconnecting lead 20A beige
500-03840	CMS 3800mm interconnecting lead 20A beige
500-03850	CMS 4000mm interconnecting lead 20A beige
500-03860	CMS 4200mm interconnecting lead 20A beige
500-03870	CMS 4500mm interconnecting lead 20A beige
500-03880	CMS 4700mm interconnecting lead 20A beige
500-03890	CMS 5000mm interconnecting lead 20A beige
500-03910	CMS 5500mm interconnecting lead 20A beige
500-03920	CMS 5700mm interconnecting lead 20A beige
500-03930	CMS 6000mm interconnecting lead 20A beige
500-03940	CMS 6300mm interconnecting lead 20A beige
500-03950	CMS 6500mm interconnecting lead 20A beige
500-03960	CMS 6800mm interconnecting lead 20A beige

CIRCUIT BREAKER CONNECTING LEAD 20A BEIGE



Part Number	Description
500-04000	CMS 1000mm Circuit breaker connecting lead 20A beige
500-04010	CMS 2000mm Circuit breaker connecting lead 20A beige
500-04050	CMS 3500mm Circuit breaker connecting lead 20A beige
500-04070	CMS 4400mm Circuit breaker connecting lead 20A beige
500-04100	CMS 6300mm Circuit breaker connecting lead 20A beige

500-04150 CMS CIRCUIT BREAKER LOOM ASSY W/H REMOTE EARTH WIRE

The CMS Circuit Breaker with Loom Assembly is a protective device that combines two functions, it acts as a residual current device and as a circuit breaker. It comes with a remote earth wire and features CMS' soft-wire interconnecting leads for a fast and simple installation.



- > 240V
- > 16A-30mA
- > 4.5kA
- > SAA120741EA AS/NZs61009.1

500-04200

CMS MOUNTING BLOCK

Mounting block for power points and switch plates beige.



500-04202 CMS MOUNTING BLOCK (WHITE) Mounting block for power points and

switch plate.



Your Caravan Store with MORE !!

CMS EQUIPMENT



500-04210 CMS SINGLE SWITCH PLATE

Single switch plate, beige only. (Extra low voltage only eg 12V, Not for 240V)



500-04220 CMS DOUBLE SWITCH PLATE

Double switch plate, beige only. (Extra low voltage only eg 12V, Not for 240V)



500-04230

CMS TRIPLE SWITCH PLATE Triple switch plate, beige only. (Extra low voltage only eg 12V, Not for 240V)



500-04250

CMS TV ANTENNA OUTLET BEIGE Connects your TV to the aerial on your RV's roof. Fits into the wall of your RV.



500-04254 CMS TV ANTENNA OUTLET WHITE



500-04262 CMS 1-IN 2-OUT DOUBLE ADAPTOR (CLEAR) J Series







500-04282 CMS MOUNTING SHROUD CMS mounting shroud for outlets and switch plates (black).



500-04284 CMS MOUNTING SHROUD CMS mounting shroud for outlets and switch plates (white).



500-04300 CMS 2-WAY 10A SWITCH 250V 2-way with looping terminal (without indicator).



500-04310 CMS 10A DOUBLE POLE SWITCH SOCKET

Suitable for use with CMS interconnecting leads only, direct connection. **Recess Required:** 61mm 250V, 50Hz, 20Amp installation coupler



500-04312 CMS 15A POWER INLET

Suitable for use with CMS interconnecting leads only, direct connection. Recess Required: 61mm 250V, 50Hz, 20A installation coupler.



500-04313 CMS 15AMP PLUG POWER INLET BLACK





10 AMP - 15 AMP ADAPTORS

500-04314 CMS TWIN DOUBLE POLE AUTO SOCKET

A 20A installation coupler with a 10A socket outlet. (250V, 50Hz)



500-04316 CMS 15AMP SINGLE 15A AUTO SWITCH INLET BLACK WITH RCD SWITCH



500-04318 CMS 15AMP SINGLE 15A AUTOS WITCH INLET WHITE WITH RCD SWITCH



500-04320 CMS 3 WAY ADAPTOR (BEIGE) 20A, 240V, IP4X



CMS POWER OUTLETS

240v CMS Electrical products are not your usual fittings as they feature a soft-wire install with interconnecting leads instead of the hard-wire install of standard fittings. The advantage to this is that it is fast and simple to install or un-install as it is just a coupling connection to a lead rather than hard-wiring actual wire to connect the fitting.

500-04400 DOUBLE NATURAL - WHITE



500-04402 SINGLE N/W + DUAL 4A USB W/12VDC TERMINAL



15AMP TO 10 AMP ADAPTORS

500-04504 ELECTUS PORTABLE RCD WITH 15A TO 10A MAINS PLUG CONVERSION

Featuring a 10A circuit breaker/RCD for overload protection, this portable RCD is ideal if you have a device with a 15A mains plug but no 15A power outlet available.



Specifications

Voltage: 240V AC, 50Hz Max Load: 2400W, 10A Rated Residual Current: 30mA Dimensions: 180H x 135D x 124W (mm)

500-04501 AMP-FIBIAN RV-02MAX 15AMP TO 10AMP ADAPTER

The Ampfibian adaptor allows for a 15A load (e.g. that of a caravan) to connect to a standard household power point



(10A). With upgraded features such as being waterproof to IP55, being able to accept leads up to 12mm in diameter and with a new H-Class rating, the Ampfibian is the safe option to connect to domestic outlets. It will automatically trip at 10A if the power outlet becomes overloaded. Designed and made in Australia, the Ampfibian comes with RCD and overload protection, as well as a two year warranty.

500-04503 AMP-FIBIAN MINI 15AMP TO 10AMP ADAPTER

Suitable for use where a waterproof rating is not essential, the Ampfibian Mini has all the same features as its big brother but with an IP33 rating. It has all the essentials such as RCD and overload protection, and a 10A circuit breaker which prevents overloading



by cutting the power if it exceeds 10A (2400W). Designed and made in Australia, it comes with a two year manufacturer's warranty.

Specifications

Class: L - suitable for DIY/Handyman jobs RCD: 30mA, 10kA fault current Power: 220-240VAC, 50-60Hz

Your Caravan Store with MORE !!

NARVA ACCESSORY SOCKETS

500-04506

AMP-FIBIAN RV-PLUS 15AMP TO 10AMP ADAPTER WITH OVERLOAD

The Ampfibian RV Plus is the perfect power adapter for caravan/RV owners. Compact for travel, and weatherproof for outdoor use, it lets 15A devices

connect legally to 10A power points and includes fast acting earth leakage safety protection.

Features

- It is water resistant to IP-55 (jets of water from all directions) and made from impact resistant plastic.
- > Works with ordinary and heavy-duty caravan leads up to 12mm diameter.
- > 240V 10A 2400W circuit breaker
- > R.C.D. for personal protection
- > Padlock attachment point locks lid
- > Power indicator light in socket
- > Certified to comply with Australian Standards AS/NZS-3190 & AS/NZS-3001
- > Two year warranty
- > Designed & Made in Australia)

500-04508 AMP-FIBIAN WEATHERPROOF CARAVAN SURGE PROTECTOR

NOT VERY ZEALAND

Australia's only portable 15A caravan surge protector! Protects your inverter and electronic gear from power spikes and surges. Rated at 15 Amps, with a 1000 Joule power

absorption rating and four integrated fuses, this touch little product protects your expensive investment.

Features

- Red warning light tells you if the power point is incorrectly wired before plugging in
- > Tough weatherproof housing seals the connection and allows you to see the indicator lights.
- > Two spring-loaded cleats stop the caravan lead pulling out
- > Flip-up hook lets you hang it off the ground
- > 15 Amp plug goes into the site's power supply or generator before your caravan.
- > Compatible with Ampfibian 15A to 10A Power Adaptors
- Meets Australian and New Zealand electrical standards (AS/NZS 3120:2011)

Specifications

240V / 50Hz / 15A / 3600W 1000 Joule protection Meets AS/NZ 3120:2011 IP55 Weatherproof 500-04509 AMP-FIBIAN WEATHERPROOF CARAVAN SURGE PROTECTOR REPLACEMENT CARTRIDGE



SECTION

500-04520 POD 15 AMP TO 10 AMP ADAPTER



t a portable powerhouse resulting

Its yellow and compact housing, makes it a portable powerhouse resulting in an efficient 15Amp to 10Amp power adapter. It has water ingress protection (IP55) and has been tested to comply with AS/NZ3190:2011. Safety comes first with the POD, it also features RCD overload protection as well as an inbuilt circuit breaker for current overload protection. Other handy features include a clear lid for easy inspection, a cord clamp to ensure your domestic supply cannot pull free and a convenient hook for hanging when in use. Comes with a one year manufacturer's warranty.

Specifications

Max loading: 10A Suits ordinary duty 15A leads & features a 1.5m lead

NARVA ACCESSORY SOCKETS

500-05070 SURFACE MOUNT ACCESSORY SOCKET

Ideally suited for RV and marine type applications, the socket has a dustproof rubber cover and a plastic housing. It is suitable for interior or exterior installations, however in the case of an exterior fitment, the socket opening should point towards the ground. Comes in a single blister pack.



Specifications Amperage Rating: 20A at 12V, 10A at 24V Dimensions (mm): 80 x 50





NARVA ACCESSORY SOCKETS

500-05072 NARVA SURFACE MOUNT ACCESSORY (BLACK)

Features dustproof cover and heavy-duty construction. Can be installed with or without the mounting panel. The fitting mechanism allows installation into interior or exterior panels including steel and aluminium. Can be installed with or without the mounting panel.



Moulded housing allows fitment to interior or exterior panels for easy installation.

Specifications

Rating: 20A at 12V, 10A at 24V Dimensions (mm): 80 x 55

500-05304 ACCESSORY SOCKET H/D

Specifications Amperage Rating: 20A at 12V, 10A at 24V Mounting Opening: 29mm diameter



500-05312 ACCESSORY SOCKET DUAL USB H/D

Specifications Output: 5V, 2.5A Mounting Opening: 29mm diameter

500-05318 ACCESSORY SOCKET TWIN ACCESSORY/ DUAL USB H/D

Specifications USB Output: 5V, 2.5A Mounting Opening: 29mm diameter

500-05322 ACCESSORY SOCKET SURFACE MOUNT DUAL USB H/D

Specifications USB Output: 5V, 2.5A





500-05324 ACCESSORY SOCKET SURFACE BLACK MOUNT TWIN SOCKETS H/D



Specifications Amperage Rating: 20A at 12V, 10A at 24V per socket

500-05325 ACCESSORY SOCKET WHITE SURFACE MOUNT TWIN SOCKETS H/D



Specifications Amperage Rating: 20A at 12V, 10A at 24V per socket

500-05332 ACCESSORY SOCKET SURFACE MOUNT TWIN ACCESSORY / DUAL USB H/D



Specifications Accessory Socket: 20A at 12V, 10A at 24V USB Output: 5V, 2.5A Mounting Opening: 9mm diameter per socket

500-05334 ACCESSORY SOCKET WHITE SURFACE MOUNT TWIN ACCESSORY / DUAL USB H/D



Specifications Accessory Socket: 20A at 12V, 10A at 24V USB Output: 5V, 2.5A

500-05340 ACCESSORY SOCKET H/D AND 12/24V DC L.E.D VOLT METER

Easy to read L.E.D Volt Meter displays accurate battery voltage level.



Specifications Accessory Socket: 20A at 12V, 10A at 24V Volt Meter Range: 6-33V DC



SOLAR EQUIPMENT



COAST SOLAR PANELS



Coast to Coast's solar panels are made from 100% silicon wafers, not cut-offs like some lesser quality panels. They also have a silicon nitride (SiN) antireflective coating to ensure more light is absorbed in all weather conditions.


Features

- > By-passed diodes to minimise power drops caused by shade
- > An anodised aluminium frame to withstand rust
- > Anti-reflective, high transparency tempered glass for durability

500-06121 SOLAR PANEL 105W MONO-CRYSTALLINE SLIMLINE

Specifications

Max Power Voltage: 18.0V Max Power Current: 6.0A Dimensions: 1310mm x 506mm x 35




500-06122 MONO CRYSTALLINE 130W PANEL SLIMLINE

Specifications Max Power Voltage (Vpm): 17.6V Max Power Current (Ipm): 6.8A Dimensions: 1196m x 674mm x 40mm Weight (kg): 10.8



500-06124 SOLAR PANEL 180W MONO-CRYSTALLINE



Specifications Max Power Voltage: 18.0V Max Power Current: 8.89A Dimensions: 1482mm x 674mm x 35mm Weight (kg): 10.8





SOLAR EQUIPMENT

500-06170 SOLAR PANEL MOUNTING BRACKETS (PACK 4)

Suitable for use when installing any of the Coast to Coast solar panels. Note that in the case of the 150W solar panel, two sets are recommended to provide extra support.



500-06172 SOLAR PANEL UNIVERSAL MOUNT KIT



Sold as a kit containing: x4 corner mounts (top and bottom), x2 centre mounts (top and bottom), x20

locking screws and x40 height adjusting screws (x20 large for a 35mm frame and x20 small for a 40mm frame).

SPHERE SOLAR CHARGE REGULATORS

Solar power is one of the most convenient and portable ways to power your campsite! Now, you can take control of your power with Sphere's new Solar Charge Regulators! Direct the flow of your solar power where you need it most, with a simple and user-friendly design and built-in protection against overcharges.

500-06220 SPHERE PWM 12V/24V 40A SOLAR CHARGE CONTROLLER



The Sphere PWM Solar Charge Controller adopts an upgraded 3-stage PWM charging algorithm, which applies an equalizing charge to

the battery periodically to prevent it from non-equalization and sulfuration, extending the battery's service life (with the exception of GEL and lithium batteries). Boasting an industrial grade design, the Solar Charge Controller is able to function in various tough conditions with TVS lighting protection.

conditions with tvs lighting protection.

- > Advanced 3-stage PWM charging algorithm
- > Overload, overcharge, and over-discharge protection
- > Dot Matrix Graphic LCD Screen
- > Multiple charging options for various battery types
- > Automatically recognises 12V/24V system voltages
- > User-friendly design with intuitive operations

Specifications

Rated Current: 40A Max PV Input: 600W/12V Max. Solar Enery Input Voltage: < 55V Max. Voltage at Battery End: < 34V

500-06222 SPHERE MPPT 12V/24V 40A SOLAR CHARGE CONTROLLER

With advanced dual-peak or multi-peak tracking technology, the Sphere MPPT Controller is still able to accurately track the maximum power point even when the solar panel is shadowed or partly fails.

The controller is equipped with an LCD screen which can display abnormality information to help users to quickly identify system faults.

- > Advanced dual-peak or multi-peak technology
- > Built-in maximum power point tracking algorithm
- > MPPT tracking efficiency up to 99.9% with advanced conversion efficiency to as high as 98%
- > Multiple charging options for various battery types
- > Automatic recognition of battery voltage
- > LED fault indicators and an LCD Screen
- > Built-in over-heating protection mechanism

Specifications

Rated Charging Current: 40A Max PV Input: 550W/12V System Voltage: 12V/24V Auto Max. Solar input Voltage: 100, 90V

SPHERE TYRE INFLATORS

500-06300 SPHERE SWIFT TYRE INFLATOR 28L/MIN

Ideal for 4x4s, SUVs, caravans and motorhomes.

Inflates 4x4 tyre in 6 minutes and a car tyre in just 2.5 minutes. Simple set up - just rotate dial to set pressure. Back lit digital display makes it easy to set your desire



pressure Automatically stops when the pressure is reached LED light built in for ease of use at night. Long cables to reach tyres all around the vehicle. Comes with three piece adaptor kit.

Specifications

Product Dimensions (mm): H168 x W238 x D123 Weight (kg): 2.026 Voltage: 12V DC Watts: 180W



TRAILER EQUIPMENT



500-06302 SPHERE RAPID FLOW TYRE INFLATOR 33L/MIN

Ideal for 4x4s, SUVs, caravans and

motorhomes. Powerful inflation from a 12V socket - 4x4 tyre inflates in 5 mins, car tyre in 2 mins. Back lit digital display makes it easy to set your desire

pressure Automatically stops when the pressure is reached LED light built in for ease of use at night Long cables to reach tyres all around the vehicle. Comes with three piece adaptor kit.

Specifications

Product Dimensions (mm): H172 x W260 x D128 Weight (kg): 2.696 Voltage: 12V DC Watts: 180W

TRAILER PLUGS

500-06306 NARVA H/DTY 5MT ACCESSORY EXTENSION LEAD



500-06500 NARVA TRAILER PLUG 6 PIN SMALL ROUND PLASTIC BLISTER



500-06522 NARVA CAR SOCKET 7 PIN FLAT BLISTER PACK



500-06504 NARVA TRAILER PLUG 7 PIN SMALL ROUND PLASTIC BLISTER PACK



500-06532 NARVA TRAILER ADAPTOR 7 PIN ROUND CAR TO 6 PIN ROUND VAN



500-06506 NARVA CAR SOCKET 7 PIN SMALL ROUND PLASTIC BLISTER PACK





500-06536 NARVA TRAILER ADAPTOR 7 PIN ROUND CAR TO 7 PIN FLAT VAN



500-06512 NARVA TRAILER PLUG 7

PIN LARGE ROUND PLASTIC BLISTER PACK



500-06514

NARVA TRAILER PLUG 7 PIN LARGE ROUND PLASTIC BLISTER PACK





500-06520 NARVA TRAILER PLUG 7PIN FLAT BLISTER PACK

Coast <mark>to</mark> Coast



TRAILER EQUIPMENT

500-06540 NARVA TRAILER ADAPTOR 7 PIN FLAT CAR TO 7 PIN ROUND VAN



500-06544 NARVA TRAILER ADAPTOR 7 PIN LARGE ROUND CAR TO 7 PIN FLAT VAN



500-06548 NARVA TRAILER ADAPTOR 7 PIN FLAT CAR TO 7 PIN LARGE ROUND VAN



500-06552 NARVA TRAILER ADAPTOR 7 PIN LARGE ROUND CAR TO 7 PIN SMALL ROUND VAN



500-06560 NARVA TRAILER ADAPTOR 7 PIN SMALL ROUND CAR TO 7 PIN LARGE RND VAN



500-06562 NARVA HEAVY DUTY 50AMP CONNECTOR HOUSING

Has an impact resistant polycarbonate housing and silver plated solid copper terminals.

Specifications Amperage rating: 50A Suits cable size: 8mm² Operating temperature: -20°C to 105°C



500-02600 NARVA 12 PIN FLAT TRAILER PLUG

7 pole amp rating per pole 15A at 12V 5 pole amp rating per pole 35A at 12V



500-02602 NARVA 12 PIN TRAILER SOCKET 7 pole amp rating per pole 15A at 12V 5 pole amp rating per pole 35A at 12V



500-90004N ELECTREX 10M CARAVAN SUPPLY LEAD STANDARD

A supply lead for caravans and motorhomes allowing for connection to camp site power supply posts. Comes complete with a plug, connector and a strain relief dog bone.



500-90006N ELECTREX 10M ANGLED CARAVAN SUPPLY LEAD

A supply lead for caravans and motorhomes allowing for connection to camp site power supply posts. Comes complete with a plug, angled connector and a strain relief dog bone.



500-90008N ELECTREX CARAVAN SUPPLY ADAPTOR

Allows you to provide power to your caravan or motorhome from a domestic power point. The Caravan Supply Adaptor has a 10A MCB to protect the domestic power supply.

ONLY AVAILABLE IN NEW ZEALAND

500-90010N ELECTREX 10M CARAVAN SUPPLY LEAD WITH C/W

J/BOX Power cord locker with a 10m fixed supply lead.



Your Caravan Store with MORE !!

CABLE TIES



500-90012N ELECTREX EXTERNAL INLET PLUG

A 240V blue surface mounting IP67 inlet. Rating: 16A

Specifications Pins: 2P + E Earth Position: 6H





500-90014N ELECTREX PLUG-FEMALE

Optima Series IP67 connector. It is a blue 240V connector rated at 16A.

Specifications Pins: 2P + E Earth Position: 6H Ins. Perforation



500-90016N ELECTREX PLUG-MALE An IP44, blue, 240V plug, rated at 16A.

Specifications Pins: 2P + E Earth Position: 6H Ins. Perforation



500-90022N ELECTREX FEMALE PLUG 90 DEGREE (FOR FLUSH MOUNT INLET)

Optima Series IP44 connector. It is a blue 240V connector rated at 16A.

Specifications Pins: 2P + E Earth Position: 6H (Right Angle)



COAST TO COAST CABLE TIES

High quality self-locking nylon cable ties available in black or white in 11 different sizes.



Part Number	
500-08000	
500-08004	
500-08008	
500-08012	
500-08016	
500-08020	
500-08024	
500-08028	
500-08032	
500-08036	
500-08002	
500-08006	
500-08010	
500-08014	
500-08018	
500-08022	
500-08026	
500-08030	
500-08034	
500-08038	
500-08042	
500-08040	

2.5x150mm Cable Tie Black 100pcs/Bag 2.5x200mm Cable Tie Black 100pcs/Bag 3.6x150mm Cable Tie Black 100pcs/Bag 3.6x200mm Cable Tie Black 100pcs/Bag 3.6x250mm Cable Tie Black 100pcs/Bag 3.6x300mm Cable Tie Black 100pcs/Bag 4.8x200mm Cable Tie Black 100pcs/Bag 4.8x250mm Cable Tie Black 100pcs/Bag 4.8x300mm Cable Tie Black 100pcs/Bag 4.8x360mm Cable Tie Black 100pcs/Bag 2.5x150mm Cable Tie White 100pcs/Bag 2.5x200mm Cable Tie White 100pcs/Bag 3.6x150mm Cable Tie White 100pcs/Bag 3.6x200mm Cable Tie White 100pcs/Bag 3.6x250mm Cable Tie White 100pcs/Bag 3.6x300mm Cable Tie White 100pcs/Bag 4.8x200mm Cable Tie White 100pcs/Bag 4.8x250mm Cable Tie White 100pcs/Bag 4.8x300mm Cable Tie White 100pcs/Bag 4.8x360mm Cable Tie White 100pcs/Bag 7.6x400mm Cable Tie White 100pcs/Bag 7.6x400mm Cable Tie Black 100pcs/Bag

Description





CAFRAMO FANS

CAFRAMO FANS



Coast to Coast's range of high quality Caframo fans are researched, designed, developed and manufactured in Canada for the world.

Caframo fans are constructed with the highest quality and greatest care to deliver high-end, unique products boasting features to increase your comfort. All of the fans can be either surface or flush mounted and are available in black or white.

SIROCCO II

The all new Sirocco II fan features a unique gimbaled design that allows 360° airflow with versatile 12/24 Volt auto-sensing capability. The improved control layout, increased timer settings and quieter operation make the Sirocco II the perfect choice for caravanning in comfort.

Specifications

Colours: Black and White Product Size (mm): 90(L) x 241(W) x 305(H) Product Weight: 1.2kg

500-10000 CAFRAMO SIROCCO II 12/24V WHITE 7" GIMBAL FAN WITH 3 SPEED



500-10002 CAFRAMO SIROCCO II 12/24V BLACK 7" GIMBAL FAN WITH 3 SPEED



Your Caravan Store with MORE !!

CAFRAMO FANS



BORA

The quietest and most powerful fan in its class! The model 748 Bora 12 Volt fan is designed to deliver the features needed to solve any airflow challenge. The Bora features a long-life motor with center push control, grills on front and back and built-in handle for easy up/ down or side-to-side positioning.

Specifications

Colours: Black and White Product Size (mm): 90(L) x 165(W) x 241(H) Product Weight: 0.7kg

500-10004 CAFRAMO BORA 12V WHITE 6" FAN WITH 3 SPEED



MAESTRO

Building on the popularity of the original Bora™ fans, the Maestro™ boasts an improved design along with a bright LED for use at night. Equipped for wall mounting, its convenient wired remote pendant control can be located up to six feet away from the fan.

Specifications

Colours: Black and White Product Size (mm): 97(L) x 165(W) x 241(H) Product Weight: 0.7kg

500-10008

CAFRAMO MAESTRO 12V WHITE 6" VARIABLE SPEED FAN WITH LIGHT AND WIRED CONTROL



500-10006

CAFRAMO BORA 12V BLACK 6" FAN WITH 3 SPEED



500-10010

CAFRAMO MAESTRO 12V BLACK 6" VARIABLE SPEED FAN WITH LIGHT AND WIRED CONTROL







BRIGGS & STRATTON

BRIGGS & STRATTON INVERTER GENERATORS

500-30650 P2400 BRIGGS & STRATTON 2400-WATT INVERTER GENERATOR



Enjoy the little conveniences of home anywhere. Quietly. Because of the Quiet Power Technology®, our inverter generators are quieter than traditional camping generators. This P2400 PowerSmart Series™ generator is also safe for sensitive equipment, like your smartphone, laptop, TV

and game systems. The handy portable generator can supply your equipment with power for 8 hours straight (at 25% load). It delivers 2400 starting watts and 1800 running watts. This P2400 features 2x 230V household sockets, one 12V DC charging outlet and two 5V USB ports. Do you need more power? You can link two inverter generators with the optional connector kit.

Briggs & Stratton petrol inverter generators are compact and easy to manoeuvre. While providing the power you need. These inverter generators are low maintenance, and ready for all your outdoor leisure needs.

Features

- > Safe for Sensitive Electronics
- > Designed for Camping
- > Quiet Power Technology
- > Quiet Portable Generator
- > Multiple Outlets for Your Power Needs
- > Easy Mobility
- > Parallel Connector Port
- > CO Guard™ Carbon Monoxide Shutdown

Specifications

Starting Watts: 2400 Running Watts: 1800 Voltage (V): 230 Frequency (Hz): 50 Noise Level (dB(A)): 58 Run Time: 8h Outlets: 2x 230V / 16 Amp, 1x 12V / 5 Amp DC Charging outlet, 2x USB Starter: Recoil Engine Configuration: 4-stroke OHV Displacement (cc): 79 Fuel Tank Capacity (I): 3,8 Automatic Low Oil Shut Down: Yes Circuit Breaker: Yes Transport Handle: Twin carry handle, optional wheel kit Weight (kg): 22,7 Length (cm): 51 Width (cm): 31 Height (cm): 44

500-30651

P3400 BRIGGS & STRATTON 3400-WATT INVERTER GENERATOR

Briggs & Stratton petrol inverter generators are compact and easy to manoeuvre. While providing the power you need. These inverter generators are low maintenance, and ready for all your outdoor leisure needs.

- > CO Guard[™] Shuts down your generator when harmful levels of carbon monoxide are detected
- > QPT™ Quiet Power Technology Automatically adjusts the engine speed further reducing noise and fuel consumption
- > Easy Portability with telescopic handle and integrated wheels
- > The PowerSmart Series Inverter Generators deliver 'pure sine
- > Waves' at 3400 watts peak and 2800 watts continuous making it
- > Ideal for sensitive electronic equipment
- > StatStation™ Digital Display Displays power usage, total unit lifetime hours, and maintenance reminders.
- > Up to 8 hours run time @ 25% load

Specifications

Number of Outlets: 3 Engine: Briggs & Stratton® OHV Displacement: 171cc Amperage: 15A Voltage: 230V AC Auto Idle: Yes Auto Voltage Regulation Inverter Fuel Tank Capacity (L): 5.7 Mu!er: Yes - Spark Arrestor Type Weight (Kg): 38.6 Low Oil Protection System: Yes RCD: No Dimensions L x W x H (cm): 66 x 35.2 x 51.7

500-30652 P4500 BRIGGS & STRATTON 4500-WATT INVERTER GENERATOR

Enjoy the little conveniences of home anywhere. Because of the Quiet Power Technology®, our inverter generators are quieter than traditional camping generators. This P4500 PowerSmart Series™ generator is also safe for sensitive equipment, like your smartphone, laptop, TV and game systems. This portable generator can supply your



equipment with power for 16 hours straight (at 25% load). It delivers 4500 starting watts and 3700 running watts.

Specifications

Starting Watts: 4500 Running Watts: 3700 Voltage (V): 230 Frequency (Hz): 50 Noise Level (dB(A)): 61 Run Time: 16h Outlets: 2x 230V / 16 Amp, 1x 12V / 5 Amp DC Charging outlet, 2x USB Starter: Electric/Recoil Engine Configuration: 4-stroke OHV Displacement (cc): 224 Fuel Tank Capacity (I): 13 Automatic Low Oil Shut Down: Yes Circuit Breaker: Yes Transport Handle: Telescopic handle, side handles, integrated wheels Weight (kg): 52,1 Length (cm): 62 Width (cm): 44 Height (cm): 52



Your Caravan Store with MORE !!

	GAS ACRONYMS
BSP	British Standard Pipe
BSPT	British Standard Pipe Tapered
NPT	National Pipe Thread
POL	Prest-O-Lite
SAE	Society of Automotive Engineers
М	This indicates that it is a male fitting
F	This indicates that it is a female fitting
	This indicates that it is a male fitting

For your own safety all gas fittings and equipment should be installed and checked by a qualified person.

550-00100

YELLOW GAS SEAL TAPE

Has a heat resistance of +200°C & a cold resistance of up to -20°C. Pressure resistant up to 2600kPa & is made of sintered PTFR (Poly Tetra Fluoro Ethylene).



Dimensions: 12mm (W) x 10m (L)

LCI LIPPERT BOTTLECHECK BLUETOOTH **GAS GAUGE**

Easily check gas bottle levels using BottleCheck Bluetooth sensor and smartphone application. BottleCheck gives you peace of mind, measuring the LPG level and alerting you before you run out. BottleCheck can be used on tanks in RVs, caravans, heaters, BBQ grills.

Keep on top of your gas bottle level using the LCI BottleCheck Bluetooth Sensor! Download the FREE app and track the gas level right from your smartphone.

BottleCheck sensors are magnetically attached to the bottom of the gas bottle. The sensors periodically measure propane levels and wirelessly send the fill level to the BottleCheck app.

Available in single or double sensor kits.

Specifications

Sensor Siz.: 72mm Diameter 8mm High Weight: 30 Grams Bluetooth Range: 50 Ft Measures: LPG only Temp Range: -30°C to + 55°C IP Rating: IP64

550-00020 LCI LIPPERT BOTTLECHECK **BLUETOOTH GAS GAUGE** - SINGLE SENSOR KIT



550-00022

LCI LIPPERT BOTTLECHECK **BLUETOOTH GAS GAUGE** - TWIN SENSOR KIT



SECTION

LOXEAL 58-11 HIGH PRESSURE THREAD SEALANTS

Ideal for sealing threaded joints against gas, water, oils and other chemicals.

- > Anaerobic adhesive for the sealing of threaded metal to metal joints
- > Seals against gas, water, LPG, hydrocarbons, oils and other chemicals > High viscosity - won't run on thread
- > Sealing unaffected by shock/vibration within temperature range: -55°C to + 150°C
- Rapid cure time functional in less than 3 hours
- > Water-safe & AGA-approved

550-00104 **100ML TUBE**



550-00106 250ML TUBE



REGULATORS

550-00298 **GAS REGULATOR 2 STAGE** (LOW PRESSURE)

Approved for use in portable applications such as outdoor cooking appliances that use a low pressure. Featuring a zinc

construction, high and low 1/8" NPT pressure tap ports and a drip lip vent. Meets the RVIA, UL and NFPA test requirements.

Specifications

Capacity: 190,000BTU/hr (at 30 PSI inlet) Inlet: 1/4" FNPT Outlet: 3/8" FNP

550-00302 LPG (SINGLE STAGE) GAS REGULATOR 3.5kg/hr adjustable soft nose BBQ regulator 3/8" BSPF outlet.









193

Coast to Coast



550-00304 **GAS CYLINDER 2 STAGE ADJ.160MJ REGULATOR**



550-00306 **GAS CYLINDER 2 STAGE ADJ.160MJ REGULATOR KIT** -DUAL Adjustable Regulator



550-00310 **GAS REGULATOR 160MJ** WITH BRACKET & **PIGTAIL ADAPTOR**



550-00312 **GAS REGULATOR 160MJ MANUAL CHANGE OVER &** BRACKET



550-00314 SINGLE GAS CYLINDER **REGULATOR KIT**

Single regulator with elbow, metal bracket, 3/8" adaptor with T point & flexible hose with hand wheel. Comes assembled.

550-00316 **DUAL GAS CYLINDER REGULATOR KIT**

Manual change over regulator, metal bracket, 3/8" adaptor with T point & 2 flexible hoses with hand wheel. Comes assembled.



550-00318

MARSHALL 2 STAGE HIGH-CAPACITY LPG REGULATOR 290MJ 1/4"FNPT X 3/8"FNPT

High Capacity Compact Integral Two Stage Regulator is approved for use in nearly all portable applications and light duty domestic home installations. Ideally suited for RV, outdoor appliances, cabins, seasonal homes, gas fi re places, water heaters, ranges or the other moderate to low demand domestic home installations.



PIGTA	IL
550-00320 COPPER PIGTAIL POL X 1/4" INVERTED FLARE (750MM LONG)	8

550-00330 **COPPER PIGTAIL** POL X 1/4" **INVERTED FLARE (450MM)**



GAS HOSES

550-00332 **8MM S/S FLEXIBLE HOSE 900MM FOR SINGLE BOTTLE KITS**

550-00333 **8MM S/S FLEXIBLE HOSE 600MM FOR SINGLE BOTTLE KITS**



550-00334 **8MM S/S FLEXIBLE HOSE 450MM** For single bottle kits (avalanche valve x 1/4" BSPM male)



Your Caravan Store with MORE !!



550-00336 8MM S/S FLEXIBLE HOSE 450MM

For double bottle kits (avalanche valve x inverted flare)



550-00337 8MM S/S FLEXIBLE HOSE 600MM

For double bottle kits (avalanche valve x inverted flare)



550-00338 8MM S/S FLEXIBLE HOSE 900MM

For double bottle kits (avalanche valve x inverted flare)



550-00340 S/S FLEXIBLE HOSE 450MM with hand wheel for single bottle kit. (POL x 1/4"

with hand wheel for single bottle kit. (POL x 1/4 NPTM)



550-00341

S/S FLEXIBLE HOSE 600MM with hand wheel for single bottle kit. (POL x 1/4" NPTM)



550-00344 S/S FLEXIBLE HOSE 450MM with hand wheel for double bottle kit (POL x 5/16")



550-00345 S/S FLEXIBLE HOSE 600MM with hand wheel for double bottle kit (POL x 5/16") **Class:** F, 6mm, 2600Kpa



550-00349 S/S FLEXIBLE HOSE 3000MM With Male Bayonet + Handle 3/8 Sae F



550-00350 VALVE & ADAPTER Manual changeover valve t/s regulator



550-00360 MOUNTING BRACKET A universal regulator bracket (i.e. suits single, twin stage regulators)



550-00370 SCREWS FOR MOUNTING BRACKET



550-00380 INVERTED FLARE STRAIGHT MALE UNION ADAPTER 2 stage gas regulator. (1/4" NPTM

2 stage gas regulator. (1/4" NPTM x 1/4" female inverted flare)



550-00390 INVERTED FLARE 90° ELBOW MALE UNION ADAPTOR 2 stage gas regulator. (1/4" MNPT

2 stage gas regulator. (1/4" MNP x 1/4" female inverted flare)



550-00500 GAS HOSE 3/8" BSPM X 3/8" SAEM X 300MM







550-00510

Specifications

Inlet: 5/16" SAE MF

Outlet: 3/8" BSP M

AGA Approval: 4237

Hose Diameter: 6mm

GAS HOSE 3/8" BSPM X 1/4" BSPF X 600MM

GAS HOSE 3/8" BSPM X 1/4"

GAS HOSE 3/8" BSPM X 1/4"

SAE MALE X BSP FEMALE UNION

SAE MALE X BSP FEMALE UNION

550-00550

550-00560

550-00570

550-00600

5/16" X 1/4"

550-00602

5/16" X 3/8"

BSPF X 1200MM

BSPF X 900MM

+650C)

GAS HOSE - 6MM PVC, 5/16" SAE MF X 3/8" BSP M, 300MM For use with LPG (propane)

Gas Hose Class (Max Working Pressure/Working Temp): C (2600kPa/-200C to







550-00606

550-00608 SAE MALE X BSP FEMALE UNION 3/8" X 1/2"



550-00610 SAE MALE X SAE MALE DOUBLE UNION 5/16" X 5/16"



550-00612 SAE MALE X SAE MALE DOUBLE UNION 3/8" X 3/8"



550-00614 **REDUCING UNION** 3/8" X 5/16"



550-00616 SAE MALE X SAE MALE DOUBLE ELBOW 5/16" X 5/16"





550-00618 SAE ALL MALE 3-WAY TEE

CONNECTOR 5/16"

550-00620 SAE ALL MALE 3-WAY TEE





550-00604 SAE MALE X BSP FEMALE UNION 3/8" X 1/4"



550-00622 **BSP MALE TAPERED X BSP FEMALE** ELBOW 1/4" X 1/4"



Your Caravan Store with MORE !!



550-00624 SAE FLARE NUT 5/16"



550-00640 SAE MALE X BSP TAPERED MALE UNION 3/8" X 3/8"



550-00626 SAE FLARE NUT 3/8"



550-00642 SAE MALE X BSP MALE TAPERED ELBOW 5/16" X 1/4"



550-00628 SAE REDUCING FLARE NUT 3/8" X 5/16"



550-00644 SAE MALE X BSP MALE TAPERED ELBOW 5/16" X 3/8"



550-00630 SAE 45° FLARE BRASS FITTING, MALE UNION, 5/16 TUBE, 1/8 BSPT



550-00632 SAE MALE X BSP TAPERED MALE UNION 5/16" X 1/4"



550-00634 SAE 450 FLARE BRASS FITTING, MALE UNION, 5/16 TUBE, 3/8 BSPT



550-00636 SAE MALE X BSP TAPERED MALE UNION 3/8" X 1/8"



550-00638 SAE MALE X BSP TAPERED MALE UNION 3/8" X 1/4"



550-00646 BALL VALVE BSP FEMALE X BSP FEMALE 1/4" X 1/4"



550-00648 FLARED BALL VALVE 5/16" X 5/16" SAE



550-00650 FLARED BALL VALVE 3/8" X 3/8" BSP



550-00652 FLARED BALL VALVE 1/2" X 1/2" BSP







550-00700 GAS TESTING NIPPLE 3/8" flare x 3/8" male



550-00710 GAS FLOOR SOCKET FEMALE CHROME

Manufactured from high quality brass and stainless steel. The unit is corrosion resistant and is approved to the AGA requirements. Chrome plated, with the inlet being a 1/2" BSP threaded connection. (7Kpa)



550-00711 DUST CAP T/S CHROME PLATED BAYONETS

Dust cover to suit bayonet outlet.

550-00712 MALE BAYONET SOCKET 1/4" BSP

union fittings.

Comes with a 1/4" BSP male nipple for screw on attachment to a standard gas hose with compatible female



GAS CYLINDERS

550-01002 MANCHESTER 9KG GRADE 2 GAS CYLINDER WITH LCC 27 VALVE NO GUAGE



550-01002 MANCHESTER 9KG GRADE 2 GAS CYLINDER WITH LCC 27 VALVE NO GUAGE



550-01302 STRAP RATCHET T/S GAS BOTTLE Ratchet strap to suit gas bottles.



CRADLES

550-01052 CRADLE T/S 9KG (GALVANISED) With a quick release mechanism.

550-01062 CRADLE T/S 4KG (GALVANISED) With a quick release mechanism.



550-02010 12V GAS DETECTOR

Can be installed in homes, motor homes, caravans and the like. It detects a gas leakage and triggers the alarm when the gas level reaches 10% of the LEL (Lowest Explosion Limit) in the air. 120H x 80W x 40D (mm)



550-01300 GAS BOTTLE SLIDE (WITH THUMB LOCKS) Made from mild steel, this slide

Made from mild steel, this slide holds x2 9kg gas bottles.



Specifications Weight: 5.2kg Dimensions: 656 x 280 x 285 (mm)

Your Caravan Store with MORE !!





-	





-		

SECTION 5

CARAVAN HARDWARE (Product Group - 600)

Coast Access Doors	202 - 204
Grab Handles and Cabin Hooks	205 - 206
Thetford Service Doors	206 - 207
Rosettes, Nickels and Door Locks	207 - 209
Valterra Access Hatches	209
Window Parts	209 - 210
DGN Hinges	210
Caravan Cleaners, Touch Up Paint and Sealers	211 - 215

HATCHES & VENTS (Product Group - 650)

Elixir Mini Vent	216
Ventline Vents and Spares	216 - 217
Unimaxx Replacement Vent Lids	216
Four Seasons Hatch and Spares	217 - 218
Fantastic Vents and Spares	218
Dust Reduction System	218
Fiamma Hatches, Vents and Hatch Spares	219 - 220
MaxxAir Ventilation	221
Skymaxx Ventilation	222 - 223
Exterior, Rotary and Scupper Vents	223 - 224





COAST DOORS

COAST DOORS

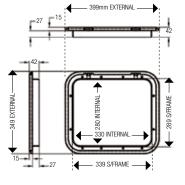
Utilise the cavities in your RV body to create much needed storage space and use the Coast Doors to access them. Available in ten handy sizes, the Coast Doors are available in black and white. Installation has been streamlined - screw holes are pre-drilled and they are supplied as a complete door, meaning there is no need to infill. It features an effective door seal and comes with keys to lock and reopen.

600-00000

COAST DOOR 1

Has one centre lock and one set of keys. (M500-100)

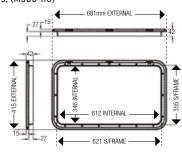




600-00002 COAST DOOR 2

Has two locks and two sets of keys. (M500-110)

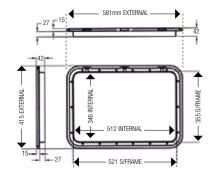




600-00004 COAST DOOR 3

Has two locks and two sets of keys. (M500-120)



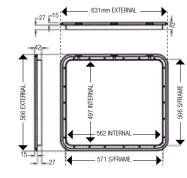


600-00006

COAST DOOR 4

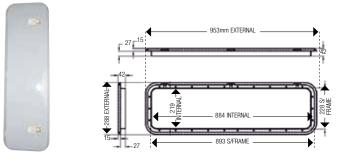
Has two locks and two sets of keys. (M500-130)





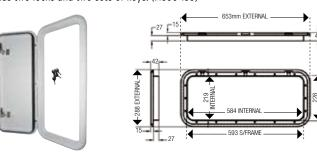
600-00008 COAST DOOR 5

Has two locks and two sets of keys. (M500-140)



600-00010 COAST DOOR 6

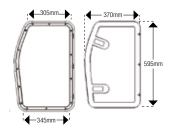
Has two locks and two sets of keys. (M500-150)



600-00012 COAST DOOR 7 Suitable for installation on th

Suitable for installation on the 'entry' side of the caravan.





Your Caravan Store with MORE !!

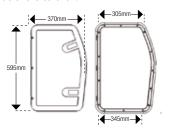
COAST DOORS



600-00014 COAST DOOR 8

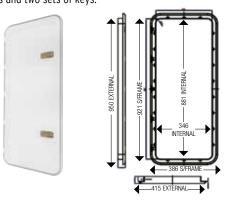
Suitable for installation on the 'closed' side of the caravan.





600-00016

COAST DOOR 9 Has two locks and two sets of keys.

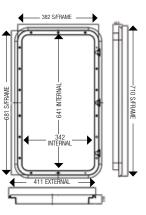


600-00018

COAST DOOR 10 TUNNEL BOOT DOOR

Has two locks and two sets of keys.

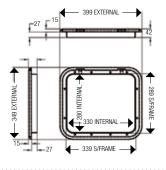




600-00020 COAST DOOR 1 (BLACK)

Has one centre lock and one set of keys. (M500-200)





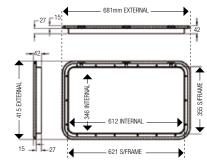
Coast to Coast

600-00022

COAST DOOR 2 (BLACK)

Has two locks and two sets of keys. (M500-210)

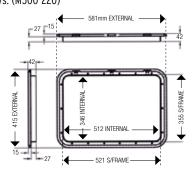




600-00024

COAST DOOR 3 (BLACK) Has two locks and two sets of keys. (M500-220)

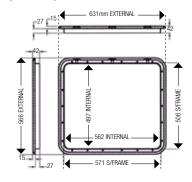




600-00026 COAST DOOR 4 (BLACK)

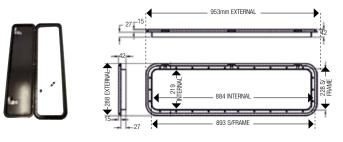
Has two locks and two sets of keys. (M500-230)





600-00028 COAST DOOR 5 (BLACK)

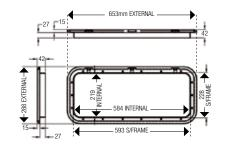
Has two locks and two sets of keys. (M500-240)



600-00030 COAST DOOR 6 (BLACK)

Has two locks and two sets of keys. (M500-250)





600-00032 COAST DOOR 7 (BLACK)

Suitable for installation on the 'closed' side of the caravan.

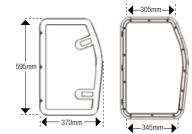




600-00034 COAST DOOR 8 (BLACK)

Suitable for installation on the 'entry' side of the caravan.

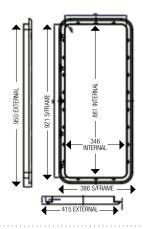




600-00036 COAST DOOR 9 (BLACK)

Has two locks and two sets of keys.



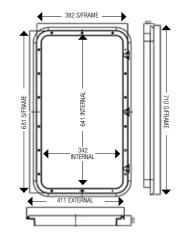


600-00038

COAST DOOR 10 (BLACK) TUNNEL BOOT DOOR

Has two locks and two sets of keys.





600-00357 WHITE DOOR LOCK

Sold as a single lock with a set of keys. Suitable for use on Coast Access Doors



600-00359 CHROME DOOR LOCK

Sold as a single lock with a set of keys. Suitable for use on Coast Access Doors



GRAB HANDLES

600-00120 WHITE CARAVAN PLASTIC GRAB HANDLE - MODEL 86



This is a sturdy plastic handle designed to act as a convenient grabbing point on corners of RVs.



COAST GRAB HANDLES



COAST GRAB HANDLES

Coast Grab Handles are made from lightweight and durable stainless steel and are ideal for both internal and external RV use.

Available in four convenient sizes in both stainless steel or matte black finishes, the range is well suited to accommodate most needs. Each grab handle comes equipped with a fixing kit for secure DIY mounting and features a knurled steel gripping surface for safe and convenient use.



They are a perfect fit for the entry way to your RV or even as a front or rear gripping point for manually moving a van around.

600-00170

COAST 350MM STAINLESS STEEL CARAVAN GRAB HANDLE - 32MM (D) 350MM (L)

600-00172

COAST 400MM STAINLESS STEEL CARAVAN GRAB HANDLE - 32MM (D) 400MM (L)

600-00174

COAST 500MM STAINLESS STEEL CARAVAN GRAB HANDLE - 32MM (D) 500MM (L)

600-00176

COAST 600MM STAINLESS STEEL CARAVAN GRAB HANDLE - 32MM (D) 600MM (L)

600-00180

COAST 350MM MATT BLACK STAINLESS STEEL CARAVAN GRAB HANDLE - 32MM (D) 350MM (L)

600-00182

COAST 400MM MATT BLACK STAINLESS STEEL CARAVAN GRAB HANDLE - 32MM (D) 400MM (L)

600-00184

COAST 500MM MATT BLACK STAINLESS STEEL CARAVAN GRAB HANDLE - 32MM (D) 500MM (L)

600-00186

COAST 600MM MATT BLACK STAINLESS STEEL CARAVAN GRAB HANDLE - 32MM (D) 600MM (L)



PLASTIC GRAB HANDLES

These grab handles are sleek with a robust design. Available in white or black, they are easy to install. It involves a simple process of attaching the handle with four screws. Once done, the screws can then be covered up using the end caps provided.

Specifications

Dimensions: 170L x 45W (mm)

600-02000 WHITE PLASTIC GRAB HANDLE



600-02010 BLACK PLASTIC GRAB HANDLE



600-02030 LED GRAB HANDLE BLACK (12V)

Add some style to an RV entry with this grab handle. It has a blue glow that can be turned on or off via a red button. It is also simple to attach with two screws and two gaskets.





SECTION

THETFORD SERVICE DOORS

CABIN HOOKS

600-00148 CHROME CABIN HOOK 75MM



600-00150 CHROME CABIN HOOK 100MM



600-00152 CHROME CABIN HOOK 150MM



600-00154 CHROME CABIN HOOK 200MM



600-00160 EYE TO SUIT CHROME CABIN HOOK



600-00162 RETAINER FOR CABIN HOOK



THETFORD SERVICE DOORS

Create easy access to areas of your caravan or motor home. These service doors are made from high grade and lightweight plastics making them durable and are supplied with a step-by-step guide (including a template) for easy installation.

850-01600 SERVICE DOOR TO SUIT THETFORD CASSETTE - WHITE

Specifications Total Dimensions: 385H x 340W (mm) Door Opening Dimensions: 330H x 280W (mm)

NZ #850-91000N

850-01601 SERVICE DOOR (#3) TO SUIT THETFORD CASSETTE - BLACK

Specifications Total Dimensions: 385H x 340W (mm) Door Opening Dimensions: 330H x 280W (mm)



600-00200 THETFORD SERVICE DOOR #4

Great for gas cylinders and water tanks. Has two push button latches with locks and is available in white.

Specifications

Total dimensions: 700H x 395W (mm) Door opening dimensions: 630H x 330W (mm)

NZ #850-91010N

600-00201 THETFORD SERVICE DOOR #4 (BLACK)

Great for gas cylinders and bbq's. Has two pushbutton latches with locks and is watertight and UV resistant.



Total dimensions: 700H x 395W (mm) Door opening dimensions: 630H x 330W (mm)

600-00210 THETFORD SERVICE DOOR #5

Great for water tanks and as a general luggage door. Has two push button latches with locks and is available in white.

Specifications

Total dimensions: 785H x 340W (mm) Door opening dimensions: 730H x 280W (mm)

NZ #850-91020N

600-00211 THETFORD SERVICE DOOR #5 (BLACK)

Great for water tanks and as a general luggage door. Has two pushbutton latches with locks and is watertight and UV resistant.

Specifications

Total dimensions: 785H x 340W (mm) Door opening dimensions: 730H x 280W (mm)









Your Caravan Store with MORE !!

THETFORD SERVICE DOORS

600-00220 THETFORD SERVICE DOOR #6

Great as a luggage door or for larger objects. Has three push button latches with locks and is available in white.

Specifications

Total dimensions: 1038H x 465W (mm) Door opening dimensions: 980H x 400W (mm)

NZ #850-91030N

600-00221 THETFORD SERVICE DOOR #6 (BLACK)

Great for large luggage or bulkier items. Has three pushbutton latches with locks and is watertight and UV resistant.

Specifications

Total dimensions: 1038H x 465W (mm) Door opening dimensions: 980H x 400W (mm)

600-00299 THETFORD HINGE PIN FOR SERVICE DOORS 3, 4 AND 5

600-00231 THETFORD SERVICE DOOR #7

Service Door 7 is perfect for access to a storage area for large objects, like the camping table and chairs or to use as general luggage door.

Specifications

Total dimensions: 1108 x 346 (mm) Door opening dimensions: 1051 x 282 (mm)

600-00233 THETFORD SERVICE DOOR #7 (BLACK)

Service Door 7 is perfect for access to a storage area for large objects, like the camping table and chairs or to use as general luggage door.

Specifications Total dimensions: 1108 x 346 (mm) Door opening dimensions: 1051 x 282 (mm)



600-00450 WHITE BAGGAGE DOOR CATCH

ABS plastic catches keep baggage compartments open while loading and unloading for easy access. Easily mounts directly on RV. (Pack of 2)



600-00510 PUSH BUTTON CATCH MINI

Has a 20mm ring. Please order 600-00512 and 600-00522 and 600-00524/600-00516 to make a complete kit.



SECTION

600-00512

STRIKER PLATE NICKEL ANGLED Please order 600-00510 and 600-00522 and 600-00524/600-00516 to make complete kit.



600-00520

PUSH BUTTON LOCK (BROWN) A larger version of 600-00510.



Dimensions: 35L x 48H x 20D (mm) and has a 25mm ring.

600-00522 PUSH CATCH ROSETTE ONLY NICKEL 19MM

Please order 600-00510, 600-00512 and 600-00524 to make a complete kit.



600-00524 PUSH BUTTON CATCH KNOB ONLY NICKEL 19MM

Please order 600-00510, 600-00512 and 600-00524 to make a complete kit.



600-00526 PUSH CATCH ROSETTE ONLY GOLD 19MM

600-00528 PUSH BUTTON CATCH KNOB ONLY GOLD 19MM









600-00530 PUSH BUTTON KNOB ONLY NICKEL 23MM



600-00532 PUSH BUTTON ROSETTE ONLY NICKEL **23MM**



MILENCO COLUMBIA DOORS

Feel safer on your next adventure with the Columbia door, an attractive caravan entrance door built with safety in mind.

650-00654

MILENCO MEDIUM COLUMBIA DOOR - WHITE/BLACK FRAME RH (1750 X 622MM)



650-00655 MILENCO MEDIUM COLUMBIA DOOR - BLACK/BLACK FRAME RH (1750 X 622MM)



650-00656

MILENCO MEDIUM COLUMBIA DOOR - WHITE/BLACK FRAME LH (1750 X 622MM)

650-00657

MILENCO MEDIUM COLUMBIA DOOR - BLACK/BLACK FRAME LH (1750 X 622MM)

650-00658

MILENCO LARGE COLUMBIA DOOR - BLACK/BLACK FRAME RH (1850 X 622MM)

650-00659

MILENCO LARGE COLUMBIA DOOR - BLACK/BLACK FRAME LH (1850 X 622MM)

CAMEC DOOR LOCKS

600-00690 MAIN DOOR LOCK

(LEFT HAND) Suitable for use with Camec's 3-point, left hinged main door.



600-00692 MAIN DOOR LOCK (RIGHT HAND)

Suitable for use with Camec's 3-point, right hinged main door.



600-00694 MAIN DOOR LOCK (INNER HANDLE KIT)

Suitable for use with Camec's 3-point door lock, comes with the spindle and screw



600-00696 MAIN DOOR LOCK (OUTER **HANDLE KIT)**

Suitable for use with Camec's 3-point door lock, comes with the outer handle and torsion spring.



600-00699 CAMEC BARREL & KEY T/S MAIN DOOR LOCK

Replacement barrel and key to suit Camec three point main door lock.



PANORAMA DOOR LOCKS

600-00600 **PANORAMA DOOR LOCK** COMPLETE



600-00602 PANORAMA DOOR OUTER LOCK WITH KEYS



Your Caravan Store with MORE !!

600-00604 PANORAMA INNER LOCK ONLY



600-00702 VALTERRA 4" ACCESS HATCH BLACK



SECTION

TRIMATIC DOOR LOCKS

600-00620 TRIMATIC DOOR LOCK COMPLETE



600-00622 TRIMATIC DOOR LOCK OUTER LOCK WITH KEYS



600-00624 TRIMATIC DOOR INNER LOCK ONLY



VALTERRA ACCESS HATCHES

- > 4" and 5" inner diameter
- > Made of UV resistant ABS material which prevents fading
- > Waterproof seal prevents leakage
- > Replaces existing hatches
- > Hole pattern matches most original hatch rings
- > Provides access to plumbing, electrical, cargo areas and hose compartments
- > Use on your RV, boat, horse trailer and more!

600-00700 VALTERRA 4" ACCESS HATCH WHITE



600-00704 VALTERRA 5" ACCESS HATCH BLACK



600-00706 VALTERRA 5" ACCESS HATCH BLACK



WIND OUT WINDOW CONTROL BOXES

600-01100 WOW BOX LARGE R/H

Specifications Dimensions: 295L x 30W (mm)

600-01110 WOW BOX LARGE L/H

Specifications Dimensions: 295L x 30W (mm)

600-01120 WOW BOX SMALL R/H

Specifications Dimensions: 190L x 30W (mm)







coastrv.com.au

209



600-01130 WOW BOX SMALL L/H

Specifications Dimensions: 190L x 30W (mm)







600-01150 WOW WINDER HANDLE



600-01160 WOW CORNER INSERT PLASTIC



600-01170 WOW SLIDE LOCK AND LEVER



600-01180 WOW END PLUG



PROTECTOR SHADE STAYS

600-01500 SHADE STAY 100MM



600-01502 SHADE STAY 200MM



600-01504 SHADE STAY 250MM



DGN HINGES

600-03002 DGN SHORT HINGE FOR TOP AND BOTTOM CUPBOARD C/W SOFT-CLOSE

> D.G.N. hinges are tested for more than 80.000 opening and closing operations and are lubricated with silicone for a better protection.



Has an integrated Soft Close Mechanism making it very quiet and controlled on closing.

600-03004 DGN HORIZ. MOUNT HINGE FOR TOP CUPBOARD W/UPWARD FLAT/CURVED DOOR NO SOFT-CLOSE

- > New and extremely strong hinge from DGN.
- DGN. > Has two integrated springs and is protected by an international patent.
- > Its strength means that the locker door will remain perfectly open for years and years.

600-03006 DGN HORIZ. MOUNT HINGE FOR TOP CUPBOARD W/UPWARD FLAT/CURVED DOOR C/W SOFT-CLOSE

> Heavy duty caravan and RV door hinge.



> This new hinge has an integrated Soft Close Mechanism making it very quiet and controlled on closing.

600-03010 DGN VERT. MOUNT HINGE FOR TOP CUPBOARD W/ UPWARD FLAT/CURVED DOOR C/W SOFT-CLOSE

- Features spring force regulation that allows the hinge to be mounted on various sized doors.
- Open angle regulation means the hinge can be set to open to the desired angle.



Your Caravan Store with MORE !!

CLEANERS



600-03500 RV SLIDING DOOR HARDWARE KIT T/S UP TO 1.83M & 50KG



600-05370 CAMCO RV WATER PRO

CAMCO RV WATER PROOFER

This RV awning water proofer waterproofs and protects by restoring water-repelling qualities to fabric. It is great for outdoor furniture, pop-up campers, RV covers and tents and lasts through several washings (650ml bottle).



600-05302 CAMCO PRO-STRENGTH BLACK STREAK REMOVER

A specially formulated cleaner and degreaser that is ready to use and powers away stubborn black streaks resulting from window and door sealants, bugs, tar, grease, oil and dirt that have built up over time, helping to restore a like-new appearance. Not for use on rubber or membrane roofs. Comes in a 946ml spray bottle.



600-05382 CAMCO PRO-STRENGTH MILDEW STAIN REMOVER

Safely cleans mildew stains, black streaks, tree sap, tyres, wheel and even grills. It is specially formulated to power away stains caused by mildew in and around your RV. Use it to clean your awning, vinyl cover, chair cushions and many other surfaces. Also great for use on grease, oil and other heavy duty cleaning thanks to its professional strength. Comes in a 946ml spray bottle.



600-05322 CAMCO PRO-STRENGTH WASH AND WAX

A blend of natural waxes and emulsifiers that will clean, shine and protect your RV in one easy application. It does not require any buffing and thanks to 100% Carnauba Wax being used in its formula, it leaves behind a water resistant surface that promotes a beading action. Safe for use on all finishes. Comes in a 946ml spray bottle.

600-05332 CAMCO PRO-STRENGTH AWNING CLEANER

Safely removes mould stains, dirt, tree sap and road grime from your awning. It is specially formulated to clean vinyl, nylon, acrylic and fabric awnings, and is also great for use on tents and pop-up campers. Breathe new life into your awning or tent and help restore a like-new appearance. Comes in a 946ml bottle.







CLEANERS

600-05450 CHAMOIS MEDIUM 430 X 320



600-05452 SPONGE LARGE ABSORBENT CONTOURED



600-05456 COAST CLEANING CLOTH PACK OF 4PCS

This kit of cleaning cloths gives you all the right tools for the job.

Kit Contains

- Interior Cloth: For keeping your dashboard, vents and all hard interior surfaces free of dust and grime.
- > Glass Cloth: Quickly remove greasy smears, finger marks and grime from windows, mirrors, chrome or polished surfaces.
- > Drying Cloth: A thick microfiber cloth that quickly absorbs water from any surface. Perfect for cleaning the car and wiping away water marks.
- Suede Cloth: High quality, soft and lightweight ideal for cleaning and polishing delicate surfaces.

600-05500

CAMCO TST PROBE CLEANER

TST Probe Cleaner is a super concentrated liquid that attacks the residue on probes that causes them to malfunction.



HYDROSILEX

600-05672 HYDROSILEX CAMPER

HydroSilex Camper is a revolutionary ceramic surface protection with no limits. It is the first DIY ceramic coating designed for RVs that'll give them a hydrophobic, slick and shiny effect to protect it from the elements.



HydroSilex coats virtually any RV surface such as paint, plastics, glass, metals, gelcoat, etc. Camper will directly bond to the surface and create a smooth and shiny top ceramic layer to protect the surface against the sun, rain, dirt, bird droppings,

and any other elements that might tarnish your investment! It provides UV protection to all surfaces, blocking the harsh rays of the sun to stop fading. The lotus effect makes liquids and contaminants bead up and simply roll off the surface.

It's completely DIY with no professional application needed! It'll leave your RV looking new without constant washing, waxing, and buffing. The ceramic coating will outlast any wax or other surface protection and cannot be washed off. You can add more layers for a longer and stronger protection. It's the new way to maintain your RV that saves time, money and effort with amazing results.

It's easy to apply in 3 simple steps:

1. Spray

HydroSilex Camper is a spray on ceramic coating. No mess or grease on hands or anywhere it's not supposed to be.

2. Level

Camper instantly bonds with the surface when it is sprayed on. Just level it after sprayed and the coating stays.

3. Buff

Lightly buff the surface and see it transform to a super hydrophobic slick surface that makes your vehicle shine.

600-05674 HYDROSILEX OFFROAD

spray and wipe.

The easiest, most effective ceramic coating ever to be applied to the off-road sector! HydroSilex OffRoad can be applied to

I hydro

This revolutionary DIY ceramic surface protection is specially designed for the off-road environment. Once applied, it gives your RVs surfaces a strong hydrophobic and slick effect that makes maintenance quick and easy, and protects against the dirt, mud, dust, sun and other harsh elements. A simple rinse off is enough to get your RV, ATV, 4x4 or any off-road vehicle back to a brand new look. It also provides UV protection to stop fading and oxidation.

every exterior surface and will enhance the surface's original shine, protect from the harsh off-road elements as easy as

HydroSilex OffRoad will outlast any wax or other surface protection and cannot be washed off. You can add more layers for a longer and stronger protection.

Rest easy knowing HydroSilex OffRoad is working while you play!

Your Caravan Store with MORE !!

TOUCH UP PAINT



600-05684 **HYDROSILEX REWIND**

Get your RV, 4x4 or other vehicle perfectly prepped before applying your ceramic coating! HydroSilex Rewind removes any grease, oil or wax reside to decontaminate the surface for bonding.



HydroSilex Rewind is a wax and grease remover ideal to use prior to installing HydroSilex ceramic coatings. For the ceramic coating to bond properly, the surface needs to be clean from any wax residue. After washing the car, use Rewind to strip the

surface from any wax or grease that may have been part of the wash soap. The surface is then prepared perfectly for OffRoad or Camper.

To apply: Spray Rewind onto the surface of a clean car. Use high-quality clean microfiber towls and buff free of residue. Ensure you don't apply while in direct sunlight.

600-05690 HYDROSILEX MICROFIBRE **TOWELS** - 5 PACK



CARAVAN TOUCH UP PAINT

A powdercoat professional touch up paint, allowing you to repair minor chips and scratches. It has been formulated to match Colorbond® and powdercoat finishes and is suitable for: roofing, aluminium windows, guttering and down spouts, fencing, caravans/ motorhomes, aluminium and steel doors, gardening equipment, railings and boats.

600-06010
CARAVAN TOUCH UP PAINT
VIOLET TONE WHITE
- 150G AEROSOL



ROOF SEALER

Elixir roof coating seals off and provides superior reflectivity helping to lower interior temperatures. It is UV resistant and expands and contracts with the roof.

600-05020 **ROOF SEAL 1L WHITE**

Coverage: 5m² p/L Application: Brush, roller, spray gun Touch Dry: 1-1.5 hours Not suitable for rubber roofs



600-05024 **ROOF SEAL 4L WHITE**

Curing Time: 24 Hours Not suitable for rubber roofs



DICOR LAP SEALANT

600-05050 **DICOR LAP SEALANT FOR RUBBER ROOFS (110Z CARTRIDGE**)



600-05052

DICOR LAP SEALANT FOR VERTICAL SURFACES

Non-sag and non-levelling, 10.3oz cartridge

600-05100 **DICOR RUBBER ROOF REPAIR KIT**

Repair kit includes lap sealant and rubber patch.

Specifications Patch size: 230 x 250mm







COMPOUND

Ezycaulk caulking compound 500g

tube (white). Caulking butyl rubber sealant is a soft type of non hardening water and dust proofing compound that forms a tough skin but remains permanently soft. Adheres to most common materials i.e. Aluminium, wood, sheet metal and concrete.





SEALERS

5C SILICONE SEALANT

VEC5CLM silicone is suitable for weather proofing, aluminium, concrete, glass and where a premium quality silicone sealant is required as



a high movement weather seal. Will accommodate approx 50% movement of the original joint.

600-06110 SILICONE SEALANT VEC5CLM NON ACETIC 370G TUBE GREY

V2 SILICONE SEALANT ACETIC CURE

V2 Silicone sealant is an acetic curing silicone, suitable for glazing applications. Structural fin and butt glazing, fish tanks, ceramics and painted surfaces.



600-06122 V2 SILICONE SEALANT ACETIC CURE 300G TUBE CLEAR

V4 SILICONE SEALANT NON ACETIC

V4 Silicone sealant is a non acetic curing silicone, suitable for aluminium, perimeter glazing, masonry to metal, high movement applications, potable water tanks, plastics etc. Will accommodate approx 35% movement of the original joint.

600-06130 V4 SILICONE SEALANT

WHITE



V60 SILICONE SEALANT NON ACETIC

V60 Silicone sealant is a non acetic curing silicone, suitable for all types of glazing and waterproofing, structural fin and butt glazing, mirrors, aluminium, metal roofing etc. Will accommodate approx 35% movement of the original joint.

600-06140 V60 SILICONE SEALANT NON ACETIC 300G TUBE CLEAR



600-06142 V60 SILICONE SEALANT NON ACETIC 300G TUBE WHITE



600-06144 V60 SILICONE SEALANT

NON ACETIC 300G TUBE BLACK



600-06146

V60 SILICONE SEALANT NON ACETIC 300G TUBE GREY



Z-BOND PLUMBERS ROOF & GUTTER SILICONE

Z-Bond roof and gutter silicone, suitable for sheet metal, aluminium, zincalume, cladding, portable water tanks, etc. Will accommodate approx 25% movement of the original joint.

600-06150 PLUMBERS ROOF AND GUTTER SILICONE 300G TUBE CLEAR



600-06154 BOSTIK 922 IND HIGH TEMP SILICONE ACETIC CURE 300G TUBE TRANSPARENT

Z-BOND NO NAILS CONSTRUCTION ADHESIVE

Z-Bond No Nails construction adhesive is designed for use as an alternative bonding method to nails, screws and rivets etc. No nails is designed for use with wood, plaster board, particle board, masonry, sheet metal, zincalume, wall cladding, ceramics, aluminium, painted surfaces, steel, concrete, brick, floor panels, polystyrene and urethane foam.

600-06160 NO NAILS CONSTRUCTION ADHESIVE 320G TUBE BEIGE



Your Caravan Store with MORE !!





SIMSON ISR

ISR 70-03 is a good compromise between an adhesive and a sealant. Suitable for elastic bonding and sealing in caravan construction. Available in black and white.

- > Solvent, isocyanate- and PVC free.
- > Very good UV-resistance and ageing properties.
- In general good adhesion on several substrate without the use of a primer.
- > Permanent elastic within temperatures from -40°C to +120°C.
- > Neutral, odourless and fast curing.
- Paint compatible with most industrial paint- or lacquer systems, both alkyd resin and dispersion based (due to the large scale of different types of industrial paints a paint compatibility test is recommended).
- > Paintable after skin forming (wet on wet); this will not influence the curing speed

600-06170 SIMSON ISR 70-03 BLACK



600-06172 SIMSON ISR 70-03 WHITE

600-06210 STRIP CAULKING

An ideal sealant for face fixed window flanges, edge moulds etc. It is easily thumbed into place and smoothed with a finger in instances when a soft, non-hardening material is needed. It is waterproof and will not shrink. (Sold per 16' roll - 4.9m)



TAPE FOAM PVC SEALING

This general purpose foam tape is manufactured for use in applications requiring positive seals on irregular surfaces or when flex and conformability to tight radius curves are critical considerations.



- > Low density foam is easy to compress and conformable, but is still strong and resilient
- > Insulates against temperature, sound and vibration
- > Formulated from durable Poly Vinyl Chloride (PVC) for long service life.
- > Closed cell structure completely seals out air, moisture, light and dust when compressed at least 30%.

250-02500 **GREY 6.4MM THICK** X 12MM X 15.2M 250-02501 **BLACK 6.4MM THICK** X 12MM X 15.2M 250-02502 **GREY 9.5MM THICK** X 12MM X 7.0M 250-02503 **BLACK 9.5MM THICK** X 12MM X 7M 250-02504 **GREY 12.7MM THICK** X 12MM X 7.0M 250-02505 **BLACK 12.7MM THICK** X 12MM X 7M


250-02506 **GREY 6.4MM THICK** X 18MM X 15.2M 250-02507 **BLACK 6.4MM THICK** X 18MM X 15.2M 250-02508 **GREY 9.54MM THICK** X 18MM X 7.0M 250-02509 **BLACK 9.5MM THICK** X 18MM X 7M 250-02510 **GREY 12.7MM THICK** X 18MM X 7.0M 250-02511 **BLACK 12.7MM THICK**

BLACK 12.7MM THIC X 18MM X 7M





650-00070 ELIXIR MINI VENT Elixir mini vent 9" x 9"



650-00080 VENTLINE 14" X 14" METAL VENT

This vent does not have a fan, but does have an extra strong galvanized steel roof flanges in a painted white finish. It has a screw-in mount, while the dome is styled with an aerodynamic shape in white polypropylene. The screen frame has been designed with stylish radius corners (curved) and comes in two removable pieces which is great for cleaning.



650-00090 VENTLINE 14" X 14" METAL VENT



This Ventline Vent has a 12V DC motor making it able to power a fan for faster air delivery. Like 650-00080, it also has extra strong galvanized steel roof flanges in a painted

white finish and mounts onto the roof of your RV with screws. The dome is also white with an aerodynamic design. The screen frame also has radius corners and consists of two removable pieces.

Specifications

Cut-out required: 14 1/4" (36.2cm)

REPLACEMENT PLASTIC LID (VENTS)

650-00210 REPLACEMENT PLASTIC LID FOR OLD STYLE JENSEN 14" X 14" VENT





650-00212

REPLACEMENT PLASTIC LID FOR NEW STYLE JENSEN 14" X 14" VENT





650-00214

JENSEN HATCH 14"X14" BLACK LID ONLY T/S NEW TYPE

Camco's Black Polypropylene Replacement Vent Lid for Jenson with pin hinge is impact-resistant and comes preassembled. It includes all mounting hardware for quick, easy installation on all 14" x 14" RV vents.

Hardware is rust resistant.



> Made of durable, impact resistant polypropylene

- > Includes rust-resistant mounting hardware
- > Fits all 14 inch x 14 inch RV vents and replaces Jensen pre 1994 pin style vents
- > Reinforced center bar for added strength and stability
- > Vent lid is pre-assembled for quick and easy installation

650-00230 REPLACEMENT PLASTIC LID FOR OLD STYLE ELIXIR 14" X 14" VENT





650-00240 REPLACEMENT PLASTIC LID FOR VENTLINE 14" X 14" VENT

(to suit old metal clip connection)



650-00250 VENTLINE VENT REPLACEMENT LID - SMOKE



650-00450 VENTLINE REPLACEMENT LID

White lid only, to suit new style plastic clip connection.



Your Caravan Store with MORE !!



UNIMAXX UNIVERSAL VENT LID REPLACEMENT KIT

Replace damaged or old vent Lids with one, easy-to-install universal vent lid. The Unimaxx universal vent lid takes the hassle out of having to know what year your current lid was manufactured and who manufactured it! Replaces damaged vent lids on Elixir, Hengs, Jensen, Ventline and other roof vent assemblies.

- > Eliminates the need to match hinge types.
- > Preassembled
- > Includes all mounting hardware
- > Uv enforced polypropylene
- > Rust resistant hardware
- > Available in White and Smoke

650-00260 UNIMAXX UNIVERSAL VENT LID REPLACEMENT KIT WHITE



650-00262 UNIMAXX UNIVERSAL VENT LID REPLACEMENT KIT

SMOKE



JENSEN SPARES

650-00400 WINDER HANDLE FOR JENSEN HATCH



650-00404 FAN BLADE FOR JENSEN HATCH



VENTLINE SPARES

650-00452 BLACK ELEVATING KNOB Replacement knob only to open/close the vent lid.



650-00454

VENTLINE 6'' FAN BLADE A plastic fan blade to suit the Ventline 14'' x 14'' vent.



650-00456 VENTLINE REPLACEMENT FLY SCREEN

With plastic framework and metal mesh, this replacement fly screen suits 14" x 14" Ventline vents with or without a fan.



650-00458 VENTLINE OPERATOR SHORT SHAFT

Suits the old style connection, (spring locking clip with crank).

650-00460 VENTLINE OPERATOR SHORT SHAFT

Suits the new style connection, has a plastic slide clip with crank.



AUSTRALITE FOUR SEASONS HATCH SPARES

650-00554 FOUR SEASONS LIFT MECHANISM



650-00556 FOUR SEASONS HATCH FLY SCREEN

650-00560 INTERNAL FRAME TO SUIT NEW FOUR SEASONS HATCH 50MM (part number 650-00595)



Coast to Coast



650-00562

INTERNAL FRAME TO SUIT NEW FOUR SEASONS HATCH - 70MM (part number 650-00595)



650-00597 **AUSTRALITE FOUR** SEASONS EVOLUTION HATCH 600 X 600

- > Fully designed and tested in Australia for Australasian conditions
- > Retains Camec's famous 4 season functionality
- > Classic 660x660 square cutout means no change, and also makes it retrofittable to upgrade your old 4 seasons hatch
- > Passive ventilation increased to 223cm2 (was 161cm2 on previous model)
- > Ergonomic vent controls
- Each door has three opening positions (closed, rain mode, fully open)
- > New elegant design, matching the 500x700 4 Seasons Evolution Roof Hatch
- > Tough ASA construction resulting in improved sealant adhesion
- > Easy installation from inside the RV
- > Air Deflector integrated into housing.
- > No additional components required.

FANTASTIC VENTS

650-01011 **FANTASTIC VENT 2250 WITH** WHITE ARCHED LID

A ceiling controlled fan with three fan blade speeds. It fits the standard 14" x 14" opening and has a manual lift dome. It operates guietly and features a built-in thermostat, reversible airflow and a high profile base. Comes with a 2yr manufacturer's warranty.



Specifications

Weight: 12lbs (5.4kg)

650-01021 **FANTASTIC VENT 3350 WITH** WHITE ARCHED LID

A ceiling controlled fan with three fan blade speeds. It fits the standard 14" x 14" opening and has a power lift dome with a manual override in case of emergency. It operates quietly and features a built-in thermostat, reversible airflow, an automatic 'close' function (if the rain sensor gets wet) and a high profile base. Comes with a 2yr manufacturer's warranty.



Specifications

650-01030

FANTASTIC VENT 4 1/4" WHITE

GARNISH Suitable for use with 5000RBT, 6000RBT, 2250 and 3350.



Specifications

Cut Out Dimensions: 345W x 345D (mm)

650-01064 LID ONLY FOR FANTASTIC VENT "WHITE"



650-01200 DOMETIC DUST REDUCTION **SYSTEM**

What's the easiest way to keep your caravan clean? Don't let dust enter in the first place! With a rooftop ventilation system like the Dometic Dust Reduction System, you can significantly reduce the



amount of dust in your caravan, breathe fresher air and reduce the cleaning time after caravan trips; you don't even need to power it - it works while you drive!

Features

- > Stylish Airflow Grille. The grille allows airflow through the unit and prevents debris from entering the vehicle.
- > Modern Design. Modern rooftop unit with a low profile and lightweight design
- > Easy to Use. Changing the air filter is simple thanks to the ceiling cover that is easy to open and close
- > Versatile Installation. Simple and clean design that can be installed in a range of rooftop openings from 285 x 285 mm to 400 x 400 mm
- > Replaceable Air Filters. Additional PM10 air filters sold separately and can be changed in a matter of seconds.

Specifications

Dimensions (mm): D473 x H245 x W444 Net Weight: 5kg Ventilation opening: 150.00cm²

Weight: 12lbs (5.4kg)



650-02012 FIAMMA ROOF HATCH 160

With an elegant and aerodynamic design, the Roof Hatch 160 is quiet, thanks to the new outside cover and rubber seal. Its watertight system guarantees rain streams down without the possibility of it coming in. Made with quality UV-resistant material, it also features an adjustable centre support arm. Can be



installed on roofs with depths from 25-50mm. Supplied with a permanent airflow system and mosquito net.

Specifications

Required cut-out dimensions: 390 x 390 (mm)

650-02018

FIAMMA TURBO VENT 160

Installs in 380mm - 400mm openings with 300mm 10 Blade 12V Fan with polar control thermostat.



650-02030 FIAMMA KOMBI 50CM X 50CM HATCH WHITE

Opening on all four sides with convenient handles, the Kombi Hatch maintains constant RV ventilation. It is available with a roller blind which has a dark roller and a mosquito screen.



650-02204 FIAMMA WHITE LID FOR VENT 50X50 (98683-118)



650-02356 FIAMMA VENT 50X50 OUTER FRAME WITH RIGHT AND LEFT ARMS



VENT 28 F AND TURBO-VENT KIT 28 F

VENTS

The new 28cm x 28cm roof light is perfect for small rooms, ensuring improved interior light. The discreet and elegant design of the internal frame makes it suitable for any environment and the aerodynamic shape does not require the use of the spoiler.

Equipped with permanent ventilation and robust aluminium mosquito net. Thanks to the Sandwich System mounting system, it is not necessary to drill any further holes in the roof of the vehicle. Can be accessorised with the optional Kit Turbo Vent 28 F for motorising the roof light.

Features

- > Greater light and visibility
- > More aerodynamic
- > Complete with double layer cover
- > Equipped with fixed mosquito net
- > Sandwich system installation
- > Optional motorized ventilation kit

650-02064 FIAMMA VENT 28 F WHITE

650-02066 FIAMMA VENT 28 F CRYSTAL

Specifications Dimensions: 28 x 28 cm Outside dimensions: 32 x 34 cm Internal dimensions: 31 x 34 cm Inside light: 25 x 25 cm Roof thickness (min - max): 2,8 - 6,0 cm Permanent air flow: 80 cm²

650-02068 FIAMMA TURBO VENT KIT T/S 28 F



Specifications Voltage: 12 V Absorbed power: 25 W Max electric input: 1,9 A Max air flow: 9 m³/min Fan diameter: 180 mm Permanent air flow: 50 cm²





FIAMMA HATCH SPARE PARTS

650-02200 STANDARD LID FOR FIAMMA 14" X 14" HATCH



650-02202 LID 160 FOR FIAMMA 14" X 14" HATCH



650-02208 FIAMMA WHITE LID ONLY T/S VENT 28



650-02210 HANDLE EXTENSION KIT FOR FIAMMA STD. 14" X 14" HATCH



650-02214 WINDING ARM ONLY FOR FIAMMA 14" X 14" HATCH



650-02216 WINDING HANDLE KIT ONLY FOR FIAMMA TURBO VENT 1



650-02222 FIAMMA UNIVERSAL KNOB & EXTENSION KIT

This universal extension kit allows Fiamma vents to be installed on thicker roofs with thicknesses from 3-8.5cm.



650-02314 FIAMMA ROLLO VENT 40

A roller blind system that is suitable for use on Fiamma 40cm x 40cm vents. It is fixed to the existing vent frame using the screws provided and still allows for permanent ventilation thanks to its side inlets.





Specifications Weight: 0.1kg

650-99000N FIAMMA ROOF HATCH VENT 160 (CRYSTAL LID)

Made from quality UV-resistant material, the Crystal Roof Hatch provides permanent airflow ventilation and has a mosquito screen to keep out the bugs. It has an aerodynamic design so a spoiler is not required for

installation. The outer cover has an exclusive, patented rubber seal which guarantees a watertight system. It is

interchangeable with older 40 x 40 cm Fiamma roof lights, as well as 36 x 36 (cm) - 42 x 42 (cm) roof lights thanks to the reinforced frame. To block out the sun, the Fiamma Rollo Vent 40 can be purchased.

Specifications Weight: 2.8kg



Your Caravan Store with MORE !!

SECTION

MAXXAIR VENTILATION SYSTEMS

RV ventilation has never been easier than with a MaxxFan.

They've been used in the US RV market since 1988, and they are now exclusively available from Coast to Coast. The MaxxFan Plus and the MaxxFan Deluxe, both have

a manual option and an electric opening option, and they also have a ceiling mounted control panel that is easy to use and read.

Some other features include:

- > Removable flyscreen simply twist the L-clamps and remove for cleaning!
- > Installs onto all standard 14" x 14" (356mm x 356mm) roof openings
- > Powerful 10-speed fan motor
- > Fan can run even if the lid is closed (select 'Ceiling Fan Mode') and can be used in "intake" and "exhaust" modes
- > Provides over 900CFM, keeping your RV cool and comfortable
- > Twin lifting arms limit vibrations cause by wind when in the 'open' position

650-03010 **MAXXFAN PLUS** WITH THERMOSTAT AND MANUAL LIFT



	Specifications
Amp Draw on High	2.6A
Amp Draw on Low	0.17A
Dimensions (closed)	461L x 420W x 97H (mm)
Dimensions (open)	461L x 420W x 311H (mm)
Installed Weight	4.1kg
Roof Thickness	50mm (min) - 110mm (max)

650-03012 **MAXXFAN PLUS WITH THERMOSTAT, POWER** LIFT, RAIN SENSOR **AND REMOTE**



	Specifications
Amp Draw on High	2.6A
Amp Draw on Low	0.17A
Dimensions (closed)	461L x 420W x 97H (mm)
Dimensions (open)	461L x 420W x 311H (mm)
Installed Weight	4.1kg
Roof Thickness	50mm (min) - 110mm (max)





650-03014

MAXXFAN DELUXE WITH RAIN DOME, THERMOSTAT AND MANUAL LIFT



Specifications
2.5A
0.16A
589L x 421W x 128H (mm)
589L x 421W x 230H (mm)
5.4kg
82cm ²
25mm (min) - 90mm (max)

650-03016 **MAXXFAN DELUXE** WITH RAIN DOME, **THERMOSTAT, POWER** LIFT AND REMOTE



	Specifications
Amp Draw on High	2.5A
Amp Draw on Low	0.16A
Dimensions (closed)	589L x 421W x 128H (mm)
Dimensions (open)	589L x 421W x 230H (mm)
Installed Weight	5.4kg
Roof Thickness	25mm (min) - 90mm (max)

650-04000

AERO FLO VENT COVER FOR 14" X 14" ROOF VENT

Get high flow fresh air ventilated throughout your RV in rain or sunshine. It has a swing open top for easy cleaning and because it has vents on three sides it has 30% more open

vent area than some other vent covers. Made from UV stabilized resin it mounts easily to existing 14" x 14" roof vents.

650-04020 **MAXXAIR STANDARD VENT** COVER

THE MAXXAIR ORIGINAL VENT COVER. Lets in FRESH AIR ANY TIME... Rain or Shine!

- > Prevents Heat Buildup in your RV
- > Proven SUPER-TOUGH one piece design
- > Mounts to all existing 14" x 14" roof vents INCLUDING the new Ventline E-Z Lift Ventadome

Not recommended for High-Powered Fans like MAXXFAN, MAXXFAN Plus Fans, ShurFlo Fan or Fantastic Fan.





coastrv.com.au



SKYMAXX & SKYMAXX PLUS



Natural light and fresh air - the basic fundamentals to the richness of our individual lives and our unique living environments. Light and fresh air create within us a variety of moods that often make any surrounding an oasis.

While enjoying time with family, neighbours or just simply relaxing, MAXXAIR's new SKYMAXX Series of skylights can add so much function, drama, balance and ventilation to any environment.

Features

- > Natural light makes small spaces feel open and free.
- > Create drama in any space.
- > Bring the balance and harmony of nature indoors.
- > With the ability to open the SKYMAXX, create a cooling effect and bring fresh air throughout your RV.
- > Create more opportunities for natural light without sacrificing privacy.

SKYMAXX AND SKYMAXX PLUS

Features

- > Skymaxx Non-LED
- > Skymaxx Plus LED
- > Manual lift with 3 open positions
- > Pleated screen & shade provides options of full sun-full shade, partial sun/shade
- > Fits 15.75" x 15.75" (400mm x 400mm) opening
- > Sized for 0.90" to 2.36" (23mm to 60mm) roof thicknesses with no cutting required
- > Optional passive ventilation
- > White interior frame
- > LED operates on 12 VDC, 2 amp service
- > RoHS compliant

650-03020 SKYMAXX 400 X 400MM SKYLIGHT WITH INTERNAL BLIND (23/60MM)

The SKYMAXX is available in two sizes: SKYMAXX and SKYMAXX LX. Both sizes are offered with or without 12V LED accent lighting. All models come with a screen and shade that can either be:

- > Fully Open
- > Screen Only
- > Shade Only
- > 1/2 Shade and 1/2 Screen

650-03022

SKYMAXX PLUS 400 X 400MM SKYLIGHT WITH INTERNAL BLIND & LED (23/60MM)





Shade Only

Fully Open

Screen Only



Your Caravan Store with MORE !!



SECTION

Features

- > Skymaxx LX Non-LED
- > Skymaxx LX Plus LED
- > Manual lift with 4 open positions
- > Pleated screen & shade provides options of full sun-full shade, partial sun/ shade
- > Fits 27.5" x 19.70" (700mm x 500mm) opening
- > Sized for 0.90" to 2.36" (23mm to 60mm) roof thicknesses with no cutting required
- > Optional passive ventilation
- > White interior frame
- > LED operates on 12 VDC, 2 amp service
- > RoHS compliant

650-03026 SKYMAXX LX 700 X 500MM SKYLIGHT WITH INTERNAL BLIND (23/42MM)

650-03028

SKYMAXX LX PLUS 700 X 500MM SKYLIGHT WITH INTERNAL BLIND & LED (23/42MM)

650-03030

SKYMAXX LX 700 X 500MM SKYLIGHT WITH INTERNAL BLIND (42/60MM)

650-03032

SKYMAXX LX PLUS 700 X 500MM SKYLIGHT WITH INTERNAL BLIND & LED (42/60MM)





Fully Open

Screen Only

Shade Only





650-04030

CAMCO LIGHTS OUT RETRACTABLE RV ROOF VENT SHADE

Camco RV Cream Retractable Lights Out Vent Shade prevents light from shining into RV sleeping quarters at night. Easily mounts

to ceiling and retracts into the space-efficient housing to allow light inside during the day. Opens to $14-1/8'' \times 19''$. Durable, lightweight vinyl's reflective finish reflects heat to keep RV cool.

- > Easy installation
- > Reflects heat to keep the RV cool
- > Opens to 14-1/8" x 19"
- > Prevent light from shining into RV at night
- > Easily retracts to let light in during the day

650-04100 MULLER WHITE PVC EXTERIOR VENT

Muller White PVC Exterior Vent



650-04110 ROTARY VENT PLAS

ROTARY VENT PLASTIC WHITE

Manufactured from high grade plastic (abs), exceptional on transportation vehicles such as buses, RV's, animal transport vehicles, delivery vans and marine vessels. Has a corrosion resistant stainless steel centre shaft.



Specifications Dimensions: 240D x 120H (mm)

650-04150

SCUPPER VENT WHITE (SMALL) Powder coated aluminium in white with one spring.

Specifications Dimensions: 170L x 112W (mm)







650-04160 SCUPPER VENT INTERNAL FRAME PLASTIC

Suitable for use with the small vent only (i.e. with 650-04150).



650-04170 SCUPPER VENT WHITE (LARGE)

Powder coated aluminium in white with two springs.



Specifications Dimensions: 242L x 149W x 20H (mm)

650-04175 SCUPPER VENT INTERNAL FRAME FOR LGE VENT



650-04178 SCUPPER VENT REPAIR KIT FOR SMALL VENT

650-04179 SCUPPER VENT REPAIR KIT FOR LARGE VENT

Your Caravan Store with MORE !!



NOTES



NOTES

SECTION 6

MAJOR APPLIANCES (Product Group - 700)

Rangehoods	228
Washing Machines and Spare Parts	229 - 231
Fridge Fans	232
Waeco Refrigeration	233 - 234
Dometic Refrigeration and Accessories	234 - 236
Thetford Refrigeration	237 - 240
Thetford Cooking Appliances	240 - 245
Dometic Cooking Appliances	246
Lido Stoves	246
Barbeques	247 - 248
Sphere Microwave	248
My Coolman Fridges	249 - 250
Sphere RVX Fridge Freezers	251 - 252





RANGEHOODS

DOMETIC RANGEHOODS

700-00100 CK150 RANGEHOOD 12V FLUSH MOUNT



700-00110 CK155 RANGEHOOD 12V SURFACE MOUNT



SPHERE[™] RANGEHOODS (12V)

Cooking in confined spaces can sometimes create unwanted scents and condensation on your RV's splashback. By installing a rangehood, hot and foul smells are quickly extracted up and out of your RV. Comprising of three models, the rangehoods are easy to install thanks to their compact size. This range features an LED lighting strip and easy to remove filters (for cleaning).

700-06200

SPHERE[™] TOUCH CONTROL Features a tempered glass front panel with an LCD display and a stainless

steel body. Suitable for installation underneath a cupboard.

Specifications Dimensions: 530W x 304D x 60H (mm) Air Flow: 100m³/hr Total Input: 35W







WASHING MACHINES

SECTION

SPHERE™ AUTOMATIC MINI WASHING MACHINES



Take caravan and camping trips to a new level of comfort and convenience with the Sphere 3.5kg 12V Automatic Washing Machine. Off the grid automatic washing has never been easier! The need to wait your turn to use the caravan park laundry is over because you're now able to do your laundry when it is convenient for you and all with power from your onboard battery system! An Anderson plug comes included as standard to allow for a quick and simple connection. The Sphere Automatic Mini Washing Machine has five process settings from a wash-rinse-spin cycle (lasting approx. 38mins) to a simple spin cycle (lasting approx. 7mins). Wash settings are set via the uncomplicated control panel. This washing machine is suitable to cold wash only but has the adaptability of having the drainage hose outlet on either the left or right side of the machine. With an elegant white body and stainless-steel wash tub, it will fit the interior decor of any RV.

700-00352 AUTO MINI WASHING MACHINE (2.6KG)

Specifications

Power Supply: 240V/50Hz Max Water Volume: 20L Weight: Gross - 18kg, Net - 16kg Dimensions: 410W x 420D x 640H (mm)



700-00362 AUTO MINI WASHING MACHINE (3.3KG)

Specifications Power Supply: 240V/50Hz Max Water Volume: 26L Weight: Gross - 20kg, Net - 18.5kg Dimensions: 410W x 420D x 740H (mm)

700-00364

12V AUTO MINI WASHING MACHINE (3.3KG)

- \succ Has a newly designed carry basket with locking clips
- > Has an 'out of balance' sensor
- > Stainless steel wash tub
- > Now features rubber hoses with stainless steel "screw" clamps
- > Durable lint filter similar to domestic standards
 > has time display shows time remaining in the cycle
- or in event of an error, it shows the fault code
- > Has an Auto Power Off function at the end of your selected washing cycle, a buzzer will sound up to six times before turning the power off
 > You can select your water level usage (depending on your load size),
- which saves your water and detergent! The 3.5kg has three level settings

Specifications

Load Capacity: 3.5kg (dry laundry) Power Supply: 12V DC 160W Wash Power/130W Spin Power 3.3amps per wash (approx. 30 washes from 100 AH battery) Max Water Volume: 26L Net Inlet hose: Cold connection only Max water usage: 78L per load (on high setting) Cold water only Weight: 18.5kg Dimensions: W410mm x D420mm x H740mm (+ 240mm with lid up)



Coast to Coast

coastrv.com.au

SECTION 6

WASHING MACHINE SPARES

HOSE

700-00816

700-00817

FOR LINING

700-00818

SPHERE WASHING

MACHINE PLASTIC BASKET

SPHERE WASHING

MACHINE WATER INLET

700-00800 SPHERE™ WASHING MACHINE TOP LID



700-00803 SPHERE WASHING MACHINE WATER LEVEL SENSOR



700-00806 SPHERE WASHING MACHINE SPRING

700-00807

SWITCH



SPHERE WASHING MACHINE UP DRAIN HOSE



700-00819 SPHERE WASHING MACHINE PUMP



700-00810 SPHERE WASHING MACHINE LINT FILTER KIT

SPHERE WASHING MACHINE SAFETY



700-00822 SPHERE WASHING MACHINE CONNECT RUBBER HOSE



700-00812 SPHERE WASHING MACHINE V-BELT




Your Caravan Store with MORE !!

SPHERE ECOSPIN

SECTION

SPHERE ECOSPIN PORTABLE WASHER



Sphere EcoSpin Portable Washer is a hand-powered spin cycle clothes washer. Gentle on clothes this Eco-friendly laundry option is the perfect choice for when you're off the beaten trail.

The Sphere EcoSpin Portable Washer can wash up to 2L of laundry in just minutes. This time and money saver requires no electricity and uses less water and detergent than traditional washing machines. Its clever design is gentle on clothes, there are no protruding elements to cause damage like other hand powered washers. It takes less effort to spin compared to other hand powered washers and the EcoSpin can even spin dry your clothes so they dry faster on the line.

The lightweight, highly portable Sphere EcoSpin portable washer is the perfect option for free camping, caravanning and fishing.

700-00370 SPHERE ECOSPIN PORTABLE WASHER

Features

- > Easy to use
- > Compact and sturdy design
- > Tight locking lid
- > Fold down crank handle
- > Directional drainage hose
- > Four feet for excellent grip
- > 1 Year Warranty

Specifications

Dimensions: 345 x 344 x 343mm Load capacity: 2L Wash time: 2 minutes Spin time: 30 seconds





coastrv.com.au



FRIDGE ACCESSORIES

700-01050 FRIDGE FAN (SOLAR)



700-01100 CAMCO REFRIDGERATOR VENT COVER TOP ONLY



700-01102 CAMCO REFRIDGERATOR VENT BASE



WAECO ADAPTERS

700-02402 WAECO 110 - 240V AC TO 24V POWER ADAPTER (MPS-50A)

Suits all Waeco CDF and CF models, has an output current of 6A.

Specifications Dimensions: 120W x 70H x 200D mm

700-02414 WAECO EPS817A POWER ADAPTER

A 240V to 12VDC adapter; suitable for use with: CF18, CF25Vera, CDF35Pack and CDF11; also suitable for use with all 12V thermoelectric coolboxes.



Specifications

Dimensions: 115W x 65H x 170D (mm)

700-03000 RV ELECTRONICS FRIDGE SWITCH

Has an inbuilt electronic movement & vibration sensor which switches the 12v circuit of the caravan's 3-way fridge "on" when the vehicle is moving & turns the fridge "off" when the vehicle stops.



Fridgeswitch has a varying timing circuit which may keep the fridge turned on for up to 3 minutes after the vehicle has stopped. This is to keep the fridge turned on while you are stopped at traffic lights.

- > No more flat batteries when the fridge is left on
- > Only one auxiliary line needed
- > Automatically turns your caravan fridge on and off
- > Easy 15 minute installation

WAECO FRIDGES

SECTION

WAECO COOLMATIC CRX FRIDGE FREEZERS

Equipped with energy efficient genuine WAECO compressors, the wellproven WAECO CoolMatic refrigerator series provide outstanding energy efficient refrigeration for built-in mobile applications. Their operation is reliable even in tilted positions and high ambient temperatures. They work economically, quietly and are ideal to run with solar panels.

The various models of the CoolMatic series satisfy all mobile fridge requirements. There's a matching refrigerator for every size of vehicle and for every room situation. With a modern stylish exterior, plus well organised and practical interior, the WAECO CoolMatic CRX range are the logical choice for your caravan, motorhome, yacht or boat.

700-03102

WAECO COOLMATIC CRX 50

Specifications

Storage volume (approx.): 45L Freezer compartment: 4.4L Voltage: 12/24 V DC

Average Power Consumption: approx. 40 W

Current Consumption at 12V: 1.1 Ah/h at +25°C ambient temperature, 1.7 Ah/h at +32°C ambient temperature, both at +5°C interior temperature

Temperature Range: approx. +12 to -15°C Dimensions (W x H x D): 380 x 534 x 447mm With Flush-mount Frame: 406 x 536 x 495mm With Standard frame: 384 x 536 x 447mm

700-02980

WAECO CR-50 STANDARD MOUNTING FRAME

700-02990

WAECO CR-50 FLUSHMOUNT MOUNTING FRAME



700-03104 WAECO COOLMATIC CRX 65

Specifications

Storage volume (approx.): 57L Freezer compartment: 7.0L Voltage: 12/24 V DC Average Power Consumption: approx. 45 W

Current Consumption at 12V: 1.4 Ah/h at +25°C ambient temperature, 1.8 Ah/h at +32°C ambient temperature, both at +5°C interior temperature

 Temperature Range: approx. +12 to -15°C

 Dimensions (W x H x D): 448 x 525 x 492mm

 With Flush-mount Frame: 474 x 527 x 540mm

 With Standard frame: 452 x 527 x 492mm

 Without door: 448 x 525 x 492 mm

 Weight (approx.): 19.0 kg



700-02982 WAECO CR-65 STANDARD MOUNTING FRAME

700-02992 WAECO CR-65 FLUSHMOUNT MOUNTING FRAME

700-03106 WAECO COOLMATIC CRX80

Specifications Storage volume (approx.): 78L Freezer compartment: 7.5L Voltage: 12/24 V DC Average Power Consumption: approx. 50 W

Current Consumption at 12V: 1.9 Ah/h at +25°C ambient temperature, 2.0 Ah/h at +32°C ambient temperature, both at +5°C interior temperature

Temperature Range: approx. +12 to -15°C Dimensions (W x H x D): 475 x 640 x 475mm With Flush-mount Frame: 501 x 642 x 523mm With Standard frame: 479 x 642 x 475mm Weight (approx.): 21.0 kg



700-02984 WAECO CR-80 STANDARD MOUNTING FRAME

700-02994

WAECO CR-80 FLUSHMOUNT MOUNTING FRAME



coastrv.com.au



WAECO FRIDGES

700-03108 WAECO COOLMATIC CRX110

Specifications

Storage volume (approx.): 104L Freezer compartment: 9.0L Voltage: 12/24 V DC

Average Power Consumption: approx. 65 W Current Consumption at 12V: 1.8 Ah/h at +25°C ambient temperature, 2.4 Ah/h at +32°C ambient temperature, both at +5°C interior temperature

Temperature Range: approx. +12 to -15°C Dimensions (W x H x D): 520 x 745 x 558mm With Flush-mount Frame: 546 x 747 x 606mm With Standard Frame: 524 x 747 x 558mm Weight (approx.): 26.0 kg

WAECO CR-110 STANDARD MOUNTING FRAME

WAECO CR-110 FLUSHMOUNT MOUNTING FRAME



700-03510 DOMETIC RM2350 3-way 90L fridge 12V/240V/gas

Specifications Dimensions: H 766 x W 550 x D 565mm



700-12300

DOMETIC RUC 5208X 12/24/240V 153L COMPRESSOR REFRIGERATOR

The Dometic RUC 5208X model is an upright compressor refrigerator that features a narrow cabinet design that allows for greater flexibility in the kitchen area of recreational vehicles without compromising on storage volume.



Specifications

Dimensions: H 1191 x W 550 x D 677mm Net Weight: 43.50 kg Gross Volume: 153.00L Storage Volume: 146.00L Fridge Storage Volume: 133.00L Freezer Storage Volume: 13.00L

700-03110

WAECO COOLMATIC CRX140

Specifications

700-02986

700-02996

Storage volume (approx.): 130L Freezer compartment: 11.0L Voltage: 100/24 V AC 12/24 VDC

Average Power Consumption: approx. 65 W Current Consumption at 12V: 1.89 Ah/h at +25°C ambient temperature, 2.5 Ah/h at +32°C ambient temperature, both at +5°C interior temperature

Temperature Range: approx. +12 to -15°C Dimensions (W x H x D): 525 x 815 x 620mm With Flush-mount Frame: 551 x 817 x 668mm With Standard frame: 529 x 817 x 620mm Weight (approx.): 27.5 kg



NOT VAILABLE IN NEW ZEALAND

700-02988 WAECO CR-140 STANDARD MOUNTING FRAME

700-02998 WAECO CR-140 FLUSHMOUNT MOUNTING FRAME

700-12304 DOMETIC RU 8408X ABSORPTION REFRIGERATOR 216L

The Dometic RU 8408X is a single door upright absorption refrigerator that features a narrow cabinet design for greater flexibility in the kitchen area of recreational vehicles without compromising on storage volume.

Specifications

Dimensions: W 677 D x 1657 H x 550 Net weight: 64kg Gross volume: 224L Storage volume: 170L Fridge Storage Volume: 170L Freezer Storage Volume: 46L Input Voltage (AC): 230V-240V Input Voltage (DC): 12V Rated Input Power (AC): 325W Rated Input Power (DC): 275W



Your Caravan Store with MORE !!

DOMETIC SPARES

700-03563

700-03567

FLUE INSERT

700-03580

DOMETIC LOWER FRAME

DOMETIC UPPER VENT

T/S AS1625 WHITE

SECTION

700-03540

DOMETIC A1625 VENT KIT Vent kit with T piece for Dometic 3 way refrigerator, suitable for absorption fridges. These are fitted on the outside of the van behind the fridge to allow air flow. Must order 700-03541 - DOMETIC T PIECE T/S AS1625 (2 PIECE KIT). TP-KIT) to make complete kit.



700-03544 DOMETIC LOCKING CLIP FOR A1625 VENT KIT



700-03543 **DOMETIC UPPER VENT T/S** AS1625 WHITE



700-03548 **DOMETIC LS300 VENT KIT** (FRAME & GRILL) WHITE

		_		_
_		_	_	_
1	_	_		_
Concession of the local division of the loca	_		_	_
	1000	the second se		-
	Contract Income	_	-	-
Conception in which the real of the local division in which the local division is not the local division of the	_	_		_
the second se	the second second	_		_
_	_	_	_	_
-	_		_	_
_	_			_
in the second second				_
		_		

700-03549 **DOMETIC LS300 VENT KIT**

(FRAME & GRILL) BLACK

700-03565 DOMETIC UPPER FRAME T/S AS1625 WHITE



700-03564 **DOMETIC LOWER VENT T/S** AS1625 WHITE





700-03582 **DOMETIC UPPER VENT T/S AS1625 VENT BLACK**

DOMETIC UPPER FRAME T/S AS1625 BLACK



700-03584 DOMETIC LOWER FRAME T/S AS1625 BLACK



700-03586 DOMETIC LOWER VENT T/S AS1625BLACK



700-03588 DOMETIC UPPER VENT **FLUE INSERT BLACK**



coastrv.com.au



DOMETIC SPARES

700-03680 DOMETIC SPRING L/H T/S RM2330/2310



700-03691 DOMETIC SPRING R/H T/S RM2330/2310



700-03684 DOMETIC FLUE KIT+T-PIECE. 3776



700-03650 DOMETIC ELEMENT 240V 195W FOR RM2453/RM2553



700-03652 DOMETIC ELEMENT 240V 175W FOR RM2330/RM2350



700-03656 DOMETIC ELEMENT 240V 135W FOR RM4401/4400



700-03660 DOMETIC SPRING HOUSING RH FOR RM2330/2310



700-03662 DOMETIC SPRING HOUSING LH FOR RM2330/2310



THETFORD FRIDGES

SECTION

THETFORD 3-WAY FRIDGES AND VENTS

For more than 40 years, Thetford has been designing and developing refrigerators for the leisure market. Thetford absorption refrigerators work differently than your fridge at home. Thetford 3-way refrigerators have no compressor, making them much quieter. This means you can relax and enjoy a pleasant stay in your caravan or camper, without noisy appliances buzzing in the background. Not stopping with mere production, Thetford continues to develop and innovate in terms of quality, design and ease of use. Thetford refrigerators are extensively tested to high quality standards, are AGA approved and carry the CE mark. Plus Thetford refrigerators come with a full three year warranty.

700-03883 90L 3-WAY

REFRIGERATOR (N314-E)

- Compact model (90L gross capacity)
- > Electric display
- > Automatic Energy Selection (SES)
- > AGA (The Australian Gas Association) approved to the latest Australian standards
- > Adjustable thermostat to respond to high ambient temperatures and varied use
- Flame current meter monitors gas ignition
- > Easy-to-clean, durable white, powder-coated shelves
- > Includes one ice tray
- > Contemporary design with ergonomic controls and latch.

Specifications

Dimensions Including Depth of Door: 770H x 556W x 582D (mm) Enclosure Cut-Out Dimensions: 756H x 521W x 543D (mm) Total Gross Capacity: 90L (approx.) Freezer Compartment: 11L (approx.) Energy Consumption on 12V/240V: 2.7kW/24hr (approx.) Energy Consumption on Gas: 12g/hr (approx.) Net Weight: 28kg Cooling Fan: n/a



700-03772

THETFORD N3141A 140LT SES 3 WAY FRIDGE REVERSIBLE HAND

Thetford Australia proudly introduces a new fridge for the RV market, the N3141-A. The new N3141-A is the ultimate space saver which also offers the best cooling performance. The state-of-the-art LCD display with touch screen and the unique external drawer make the fridge super easy to use.



Specifications

Dimensions Including Depth of Door: 1510H x 439W x 561D (mm) Total Volume incl. freezer: 141L Freezer Compartment: 15L Usable Power Source: DC/AC/Gas Control Panel: LCD Door Shape: Flat Framed Net Weight: 38kg





THETFORD FRIDGES

700-03920

THETFORD 166L SES 3 WAY ELECTRONIC ABSORPTION FRIDGE (N514-E)

- > Larger model (166L gross capacity)
- > Electric display
- > Automatic Energy Selection (SES)
- AGA (The Australian Gas Association) approved to the latest Australian standards
- > Adjustable thermostat to respond to high ambient temperatures and varied use
- > Flame current meter monitors gas ignition
- > Easy-to-clean, durable white, powdercoated shelves
- > Includes one ice tray
- > Contemporary design with ergonomic controls and latch.





Specifications

Dimensions Including Depth of Door: 1090H x 625W x 640D (mm) Enclosure Cut-Out Dimensions: 1083H x 602W x 610D (mm) Total Gross Capacity: 166L (approx.) Without Freezer Compartment: 144L (approx.) Freezer Compartment: 20L (approx.) Usable Power Source: DC/AC/Gas Energy Consumption 12v/240v: 3.5kWh/24h Energy Consumption Gas: 17gr/h Door Shape: Flat / Framed Net Weight: 40kg Cooling Fans: 1

THETFORD 171L SLIMLINE N4175 FRIDGE

A large, 175L double-door absorption refrigerator that stays constantly cool. This model with LED control panel guarantees a cabinet temperature that is always perfect regardless the power supply (between 210 and 250V). The desired energy source is selected automatically for this refrigerator.

- > Our refrigerators are extensively tested to high quality standards.
- > First class cooling performance
- > Big and spacious

Specifications

Control panel: LED Dimensions incl. depth door (hxwxd): 1245 x 525 x 628 (mm) Door shape: Curved framed Door type hinging*: Left Energy consumption gas**: 420 g/24h Energy Selection (or Power source selection): Automatic Freezer volume: 31 L Net weight: 39.5 Kg Refrigerant amount: 126g Refrigerant amount: 126g Refrigeration technology: Single pressure absorption refrigerator Total volume incl. freezer: 175 L Type of refrigerant: Ammonia

700-03922 THETFORD LH 171L SLIMLINE N4175 FRIDGE

700-03924 THETFORD RH 171L SLIMLINE N4175 FRIDGE BLK



700-03902

THETFORD T1152 152 LITRE SLIM COMPRESSOR FRIDGE

Following the slim refrigerators of only 418 mm wide and the growing interest for compressor refrigeration, Thetford developed the T1152. A powerful 152L compressor refrigerator.



- > Thetford refrigerators are extensively tested to high quality standards
 > First class cooling performance
- Optimal use of space

Specifications

Dimensions Including Depth of Door: 1500H x 418W x 578D (mm) Door Shape Flat Framed: 10 mm

- Energy Consumption-Day Mode: 0.3 kWh/24h (16°C) / 0.7 kWh/24h (32°C) Energy Consumption-Night Mode: 0.2 kWh/24h (16°C) / 0.7 kWh/24h (32°C) Freezer Volume: 18L
- Gross Volume Fresh Food Compartment: 133 L

Net Weight: 34kg

700-03724 THETFORD INDEPENDENT FLUE KIT - WHITE



700-03725 THETFORD INDEPENDENT FLUE KIT - BLACK



700-03722 THETFORD FLUE KIT To suit N304, N504 and N604





THETFORD TOP OUTSIDE VENT FOR 3-WAY FRIDGES (WHITE)



SECTION

Specifications

Main Dimensions: 186H x 483W (mm) Cut Out Dimensions: 156 x 451W (mm) Net Weight: 0.5kg

700-03732 THETFORD BOTTOM OUTSIDE VENT FOR 3-WAY FRIDGES (WHITE)



Specifications Main Dimensions: 186H x 483W (mm) Cut Out Dimensions: 156 x 451W (mm) Net Weight: 0.5kg



SECTION

THETFORD COOKING APPLIANCES

700-03736

THETFORD TOP OUTSIDE VENT FOR 3-WAY FRIDGES (BLACK)



Main Dimensions: 186H x 483W (mm) Cut Out Dimensions: 156 x 451W (mm) Net Weight: 0.5kg

700-03738 THETFORD BOTTOM

OUTSIDE VENT FOR 3-WAY FRIDGES (BLACK)

Specifications

Main Dimensions: 186H x 483W (mm) Cut Out Dimensions: 156 x 451W (mm) Net Weight: 0.5kg

700-03837 THETFORD LARGE FRIDGE VENT WHITE



Specifications

Main Dimensions: 281H x 533W (mm) Cut Out Dimensions: 248 x 488W (mm) Net Weight: 0.7kg

700-03740 THETFORD LARGE FRIDGE VENT BLACK



Specifications

Main Dimensions: 281H x 533W (mm) Cut Out Dimensions: 248 x 488W (mm) Net Weight: 0.7kg

700-03776 THETFORD SR, VENT 257 X 432 L.GREY



THETFORD COOKING APPLIANCES

Who says you can't enjoy culinary cooking in your camper, caravan or holiday home? With the well-designed hobs, ovens, grills and sinks from Thetford, you can! Thetford cooking appliances are designed to be as home like as possible. Thetford uses the highest quality materials and thoroughly test each appliance to ensure its ultimate safety - and your satisfaction. All Thetford cooking appliances are designed and manufactured in the British city of Sheffield, and they come with a three year manufacturer's warranty.

700-04004

THETFORD SPINFLO K1520 ALL IN ONE OVEN COOKTOP(3GAS + 1 ELC) + GRILL

This all-in one combination cooker with 3 gas burner and 1 electric hotplate stove, grill and oven brings RV cooking to another level. Light, fast, big and delicious. Less weight, higher quality.

- > High-quality materials and components
- > Contemporary, home-like design
- > Optimal use of space
- > Superior cooking performance

Specifications

12V spark ignition: Yes Amount of burners: 4 Build-in dimensions (HxWxD): 640 x 496 x 493 mm Electric hot plate (220-240V 50Hz): 1025 W Ø 145 mm Gas hot plate burners: 1x 0,95 kW 2x 1,70 kW Grill burner: 1,65 kW Grill capacity: 15 L Oven burner: 1,75 kW Oven capacity: 34 L Overall dimensions (hxwxd): 645 x 515 x 501 mm Pan rest: 1 piece Total 230V power: 1025 W *Hotplate Total heat input: 7,45 kW Weight: 25.5 kg



700-04011

THETFORD SPINFLO K1520 ALL IN ONE OVEN COOKTOP(4GAS)+GRILL

All-in one combination cooker with 4 gas burner stove, grill and oven brings RV cooking to another level. Light, fast, big and delicious. Less weight, higher quality.

- > High-quality materials and components
- > Contemporary, home-like design
- > Optimal use of space
- > Superior cooking performance

Specifications

12V spark ignition: Yes Amount of burners: 4 Build-in dimensions (HxWxD): 640 x 496 x 493 mm Electric hot plate (220-240V 50Hz): n.a. Gas hot plate burners: 1x 0,95 kW / 3x 1,70 kW Grill burner: 1,65 kW Grill capacity: 15 L Oven burner: 1,75 kW Oven capacity: 34 L Overall dimensions (hxwxd): 645 x 515 x 501 mm Pan rest: 1 piece Total 230V power: n.a. Total heat input: 9.75 kW Weight: 24.5 kg

700-04033

THETFORD SPINFLO MINIGRILL K1540 COOKTOP(4 GAS)+GRILL

All-in one combination cooker with 4 gas burner stove and grill brings RV cooking to another level. Light, fast, big and delicious. Less weight, higher quality.

- > High-quality materials and components
- Contemporary, home-like design
- > Optimal use of space
- > Superior cooking performance

Specifications

12V spark ignition: Yes Amount of burners: 4 Build-in dimensions (HxWxD): 312 x 496 x 493 mm Door opening grill: Drop down Electric hot plate (220-240V 50Hz): n.a. Gas hot plate burners: 1x 0,95 kW 3x 1,70 kW Grill burner: 1,65 kW Grill capacity: 15 L Main dimensions (h x w x d): 310 x 515 x 501 mm Net weight: 14,5 kg Pan rest: 1 piece Black Enamel Total 230V power: n.a. Total heat input: 7,7 kW Weight: 14.5 kg

700-04022 THETFORD SPINFLO MINIGRILL K1540 COOKTOP(3GX1E)+GRILL

This combination cooker with 3 gas burners and 1 electric hotplate stove, and grill brings RV cooking to another level. Light, fast, big and delicious. Less weight, higher quality.

- > High-quality materials and components
- > Contemporary, home-like design
- > Optimal use of space
- > Superior cooking performance

Specifications

12V spark ignition: Yes Amount of burners: 4 Build-in dimensions (HxWxD): 312 x 496 x 493 mm Door opening grill: Drop down Electric hot plate (220-240V 50Hz): 1025 W Ø145 mm Gas hot plate burners: 1x 0,95 kW 2x1,70 kW Grill burner: 1,65 kW Grill capacity: 15 L Main dimensions (h x w x d): 310 x 515 x 501 mm Pan rest: 1 piece Black Enamel Total 230V power: 1025 W Total heat input: 6,0 kW Weight: 15.5 kg



700-04040 TRIPLEX MK3 - DUAL FUEL

A compact combination stove, grill and oven that affords multi-function versatility in a durable, light-weight and easy to clean unit. Its main features include: flame failure device on valves, automatic shut off on glass, glass lid, oven shelf, multifunctional pan, detachable handle and pan trivet.



Specifications

Overall Dimensions: 468H x 456W x 500D (mm) Enclosure Cut-Out Dimensions: 463H x 445W x 493D (mm) Gas Hotplate Burners: 2 x 1.5kW Electric Hotplate (220-240V, ~50Hz): 1000W Oven Capacity: 36L Net Weight: 23.1kg





700-04058

TRIPLEX - GAS ONLY

A compact combination stove, grill and oven that affords multi-function versatility in a durable, lightweight and easy to clean unit. Its main features include: flame failure device on valves, automatic shut off on glass, glass lid, oven shelf, multifunctional pan, detachable handle and pan trivet.



NZ #700-90036

Specifications

Overall Dimensions: 468H x 456W x 500D (mm) Enclosure Cut-Out Dimensions: 463H x 445W x 493D (mm) Gas Hotplate Burners: 2 x 1.5kW; 1 x 2.5kW Oven Capacity: 36L Net Weight: 25.5kg

700-04070 OVEN AND GRILL MK3 - DUPLEX



Enhance your kitchen with a Thetford combination oven and grill. They are made of high quality materials and components that are easy to use. Features include: piezo ignition, flame failure device on valves, oven shelf, multifunctional pan, detachable handle and pan trivet.

NZ #700-90038

Specifications

Overall Dimensions: 445H x 456W x 440D (mm) Enclosure Cut-Out Dimensions: 438H x 445W x 490D (mm) Oven Capacity: 36L Net Weight: 13.5kg

700-04100 ARGENT HOB MK3 - 3 BURNER

The Argent Hob is a stainless steel hob with detachable pan stands, that are easy to clean and enamelled burner lids. Features include: flame failure device on valves, smoked black glass lid and automatic shut off on lid. Supplied with Piezo ignition.

Specifications

Overall Dimensions: 110H x 570W x 470D (mm) Worktop Cut-Out Dimensions: 545W x 433D (mm) Gas Hotplate Burners: 2 x 1.5kW; 1 x 2.5kW Net Weight: 8.0kg

700-04122

THETFORD SPINFLO K1520 ALL IN ONE FAN FORCE OVEN COOKTOP(3GAS + 1 ELC) + GRILL

This all-in one combination cooker with 3 gas burners and 1 electric hotplate stove, grill and fan assisted oven brings RV cooking to another level. Light, fast, big and delicious. Less weight, higher quality.

- > High-quality materials and components
- > Contemporary, home-like design
- > Optimal use of space
- > Superior cooking performance

Specifications

12V spark ignition: Yes Amount of burners: 4 Build-in dimensions (HxWxD): 640 x 496 x 493 mm Electric hot plate (220-240V 50Hz): n.a. Gas hot plate burners: 1x 0,95 kW / 3x 1,70 kW Grill burner: 1,65 kW Oven Burner: 1,75 kW Oven capacity: 34 L Overall dimensions (hxwxd): 645 x 515 x 501 mm Pan rest: 1 piece Total 230V power: 15 W Fan Total heat input: 9,75 kW Weight: 24.5 kg



SECTION

700-04210 TOPLINE HOB

A sleek, flush-mounting hob with a glass lid that covers burners for a clean look. It has an electric 12V DC ignition, a steel coated trim and frame. It also features: a flame failure device on valves, smoked black glass lid, flush bench top fitment and an automatic shut off on lid.



Specifications

Overall Dimensions: 105H x 546W x 482D (mm) Worktop Cut-Out Dimensions: 538W x 473D (mm) Gas Hotplate Burners: 2 x 1.5kW; 1 x 2.5kW Net Weight: 10.7kg

700-04551 HOTPLATE, 2 BURNER AND GRILL

A fully self-enclosed, stand alone and portable gas stove, made out of high quality stainless steel. It features: a flame failure device on valves, a multifunction pan, a pan trivet, a detachable pan handle and a stainless steel lid.



Specifications

Overall Dimensions: 160H x 445W x 345D (mm) Gas Hotplate Burners: 2 x 1.5kW Grill Burner: 1.5kW Net Weight: 7.0kg

700-90010N NELSON MARINE COOKER

Suitable for the marine environment, the Marine Cooker features two gas burners, an open grill and oven. It is finished stylishly in stainless steel with a glass door.



Specifications Weight: 19.1kg Dimensions: 525H x 450W x 420D (mm)

700-90028N THETFORD BASIC LINE 340

HOB

A stainless steel hob that has an electric (12V) spark ignition. The pan stands are easy to remove enabling easy cleaning. Features include: domestic style black knobs (40mm in diameter), 2 gas burners (1.5kW each) and 1 rapid burner (2.5kW). It has a flame failure device installed, along with a glass lid to maximise space when not being used.

Specifications

Dimensions: 100H x 540W x 445D (mm) Cut Out Required: 527W x 429D (mm) Weight: 5.6kg



SPINFLO

700-90016N

A triangular stainless steel hob featuring a 12V spark ignition. It has detachable pan stands and the three burners have enamelled burner lids. Quality is uncompromised as this hob not only has easy to use domestic style knobs but the three burners are semi-rapid (1.5kW). A glass lid is attached to optimise bench top space. A left hand and right hand version is available (in reference to what side the glass lid is hinged.)

Specifications

External Dimensions: 100H x 480W x 480D (mm) Bench Top Cut Out: 453W x 460D (mm) Total Heat Input: 4.5kW Maximum Pan Sizes: x2 200mm, x1 180mm Gas Inlet Type: Short, rear Weight: 4.1kg



700-90030N THETFORD TRIPLEX CARBON (WITH SEAL)

This combination stove, grill and oven, provides multi-function versatility in a durable, lightweight and easy-to-clean unit. It also features a stainless steel interior and is backed by a three year manufacturer's warranty.

Specifications External Dimensions: 468H x 456W x 500D (mm) Oven Capacity: 36L Oven Burner: 1.6Kw Stove Burners: x2 1.8Kw, x1 2.4Kw Weight: 21.5kg







700-90008N

SPINFLO 2 BURNER GRILL S/STEEL

The Thetford Spinflo two burner

hotplate comes supplied with pan supports and a grill pan, with each burner featuring individual controls and safeguarding flame failure devices.



Specifications

Weight: 6.5 kg Dimensions: 445W x 345D x 160H (mm)

700-90038 SPINFLO DUPLEX GRILL & OVEN NEW LOOK MIRROR - DUPLEX

Enhance your kitchen with a Thetford combination oven and grill. They are made of high quality materials and components that are easy to use. Features include: piezo ignition, flame failure device on valves, oven shelf, multifunctional pan, detachable handle and pan trivet.

Specifications

Overall Dimensions: 445H x 456W x 440D (mm) Enclosure Cut-Out Dimensions: 438H x 445W x 490D (mm) Gas Hotplate Burners: 2 x 1.5kW; 1 x 2.5kW Oven Capacity: 36Lt Net Weight: 13.5kg

THETFORD K1500 SERIES COOKERS

These all-in-one combination units with stove, grill and oven offer you all the convenience to make the best meals.

Features

- > Flame failure device on valves
- > Glass lid with automatic shut off
- > Oven light, oven shelf
- > Multifunctional pan
- > Detachable handle and pan trivet

Specifications

Overall dimensions (H x W x D): 645 x 515 x 501 mm Enclosure cut-out dimensions (H x W x D): 646 x 496 x 493 mm Total heat input: 9.21kW Gas hotplate burners: 1 x 0.89kW 3 x 1.72kW Electric hotplate (220 - 240V ~ 50Hz): N/A Grill burner: 1.65kW Oven burner: 1.65kW Ignition: 12V Oven capacity (H x W x D): 34L 250 x 380 x 304 mm Grill capacity (H x W x D): 15L 130 x 380 x 304 mm Net. weight: 25Kg

700-90060

THETFORD K1500 SERIES GAS COOKER STOVE - GAS 4 BURNER/GRILL/OVEN MIRROR FINISH



700-90064

THETFORD K1500 SERIES GAS COOKER STOVE- GAS 4 BURNER/GRILL/OVEN CARBON FINISH



700-90062

THETFORD K1500 SERIES GAS COOKER MINI GRILL - GAS 4 BURNER/GRILL MIRROR FINISH

This compact grill and hob combination offers multi-function versatility in a durable, light-weight and easy-to-clean unit..

Features

- > Flame failure device on valves
- > Glass lid with automatic shut off
- > Multifunctional pan
- > Detachable handle and pan trivet

Specifications

Overall dimensions (H x W x D): 310 x 515 x 543 mm Enclosure cut-out dimensions (H x W x D): 312 x 496 x 493 mm Total heat input: 7.70kW Gas hotplate burners: 1 x 0.89kW 3 x 1.72kW Electric hotplate (220 - 240V ~ 50Hz): N/A Grill burner: 1.65kW Ignition: 12V Grill capacity (H x W x D): 15L 130 x 380 x 304 mm Net. weight: 25Kg

700-91000N THETFORD SEA RAIL & GIMBLE SET FOR NELSON COOKER

Suited to the Nelson Marine Cooker. Sea rail and pot holders effectively limit your pot's movement whilst cooking.







700-04014

Triplex MK3.

THETFORD GLASS LID T/S CAPRICE/MINIGRILL MK3 Replacement glass lid only to suit Thetford Caprice and Minigrill MK3.



700-04052 THETFORD GLASS LID T/S TRIPLEX MK3 Replacement glass lid only to suit Thetford



700-04612 THETFORD GRILL+HOB KNOBS T/S ALL SPINFLO UNITS



700-04614 THETFORD SPINFLO 12V IGNITION SWITCH



700-04616 THETFORD CONTROL KNOB FOR SPINFLO MK3 OVEN ONLY

THETFORD OVEN RACK T/S

700-04012

CAPRICE MK3



700-04224 THETFORD TOPLINE 902 INDUCTION HOB 500 X 305 2Z 230V-15AMP

The Topline 902 is an induction hob developed and optimized for use in your caravan or motorhome including all safety and easy to use functionalities. Made from high quality Schott Ceran glass.

- > High-quality materials and components
- > Contemporary, home-like design
- > Optimal use of space
- > Superior cooking performance

Specifications

Hob material: Black ceramic glas Induction zones: 1 x 1.4 kW (1.8 kW Boost) / 1 x 1.8 kW (2.3 kW Boost Knobs: Touch controls Net weight: 5.5 Kg Overall dimensions (hxwxd): 53 x 305 x 500 mm Total heat input (electric): 2.3 kW Total power use: 230 V / 10 A Worktop cut-out dimensions (wxd): 274 x 482 mm

700-04610 THETFORD PIEZO IGNITOR FOR SPINFLO







COOKING APPLIANCES

DOMETIC BURNER COOKTOPS

700-05163

DOMETIC 2 BURNER COOKTOP FLUSH MT S/S C/W GLASS LID & 12V IGN (480 X 370MM



Two burner gas stove with safety glass lid. Dometic's new and improved two burner stove has been purpose-built for excellent cooking performance. The unit features a durable safety glass lid, protecting the burners from any

damage while not in use. The dual burners provide strong, reliable heat for all your cooking needs.

Features

- > Compact two-burner cooktop with improved efficiency.
- > 2 burners with a high combined heat output of 10.5MJ/h. The small left burner produces 4 MJ/h and the large right burner produces 6.5 MJ/hr.
- > Heat-resistant safety glass lid provides more workspace when closed.
- > Easy-to-clean detachable trivets
- > Stylish stainless-steel finish
- > Easy push button Piezo ignition

Specifications

Depth: 370 (mm) Height: 80 (mm) Width: 480 (mm) Net Weight: 3.58kg Output cooker plate 1: 1.1kW Output cooker plate 2: 1.8kW Burners: 2

700-05179

DOMETIC 3 BURNER COOKTOP FLUSH MT S/S C/W GLASS LID & 12V IGN (560 X 440MM)

Three burner gas stove with safety glass lid Dometic's new and improved three burner stove brings cooking convenience to small spaces while continuing to deliver an excellent cooking performance. The unit features a durable safety

glass lid, protecting the burners from any damage while not in use. The three burners provide strong, reliable heat for all your cooking needs.

Features

- > Compact three burner cooktop with improved efficiency
- > 3 burners with a high combined heat output of 15.6 MJ/h (4MJ/h / 5.8MJ/h / 5.8MJ/h)
- > Heat-resistant safety glass lid provides more workspace when closed.
- > Easy-to-clean detachable trivets
- > Stylish stainless-steel finish
- > Easy push button 12V ignition

Specifications

Depth: 440 (mm) Height: 88 (mm) Width: 560 (mm) Net Weight: 5.3kg Output cooker plate 1: 1.1kW Output cooker plate 2: 1.6kW Output cooker plate 3: 1.6kW Burners: 3

700-05502 NEW LIDO JUNIOR

A sturdy and compact cooker with grill and brass burners. The body is stainless steel with a painted base and a hinged lid. Burners on the new Lido Junior have now been fitted with a flame failure device, making it suitable for use inside caravans, motorhomes etc. Requires a 5/16" SAE male gas connection.



Specifications Weight: 3.6kg Dimensions: H175 x W480 x D290mm

700-05550 HOSE 900MM T/S LIDO JUNIOR





COOKING APPLIANCES

700-05644

DELUXE 2.0 STAINLESS STEEL BARBEQUE WITH HIGH LID & FLAME FAILURE

The latest addition to the Sizzler range now features a non-stick aluminium griller plate. As per the other Sizzlers, it too is totally windproof (being that the burners are sheltered in the cavity under the griller plate). Comes with a 1yr manufacturer's warranty.



Specifications

Closed Dimensions: 350D x 530W x 255H (mm) (including handle) Plate Size: 430W x 250D (mm) Burners: Two (stainless steel with piezo ignition) Weight: 11.0kg AGA Approval: Yes (5884)

700-05700 SIZZLER BARBEQUE GAS HOSE WITH BAYONET FITTING

Suitable for use in RVs with a permanent gas flow system.




700-05702 SIZZLER BARBEQUE STANDARD GAS HOSE AND REGULATOR KIT Suitable for use when running a Sizzler Barbeou

Suitable for use when running a Sizzler Barbeque off a gas bottle.



700-05720

SIZZLER BARBEQUE COOKING RACK TO SUIT ALL SIZZLER BARBEQUES



Specifications Dimensions: 350W x 280L x 50H (mm)

700-05730 SIZZLER BARBEQUE UTENSIL TRAYSUITABLE FOR USE ON ALL SIZZLER BARBEQUES

The utensil tray clips onto the front of the barbeque to hold your sauces or tongs.



Coast to Coast

700-05753

SIZZLER BARBEQUE SLIDE KIT WITH QUICK RELEASE BRACKET

Suitable for use with the Sizzler Deluxe 2.0, the Slide Kit allows for installation (and storage) inside a cavity in your RV. By flicking the Quick Release Bracket, your barbeque can easily be dismounted for use in a different location.



SECTION



700-05755 SIZZLER BARBEQUE SWIVEL SLIDE KIT

Similar to slide kit above, the Swivel Kit allows for installations into a narrower cavity. To use the barbeque, simply rotate 90°.

Note: BBQ not included







SPHERE[™]

SPHERE HOT POT ELECTRIC BBQ

700-05950

SPHERE HOT POT ELECTRIC BBQ - 240VAC COMBO SKILLET



Enjoy delicious, impressive and healthy food with the two in 1 Sphere Hot Pot Electric BBQ.

The multipurpose design enables a variety of cooking methods for incredible cuisine.

Bring the best out of your ingredients with this truly versatile BBO, it's great for meat, fish, vegetarian and vegan dishes.

The compact and sturdy design makes it a great choice to take caravanning and camping.

Features

- > High-temperature non-stick surface that is durable and corrosion-resistant
- > 31x20.5cm Grill surface and 30 x 16.5cm Hot Pot
- > Separate precision temperature controls for BBQ plate and Hot Pot
- > The Hot Pot features 2 separate 1L sections for boiling.
- > Oil drain hole with removeable tray
- > Simple operation and easy to clean
- > Fast warm up for quick cooking

Specifications

Dimensions: 45x13x33cm Dimensions (Grill Surface):31x20.5cm Dimensions (Hot Pot): 30 X 16.5cm Power: 1500w Ac: 240v 50hz Material: Die Casting Aluminium Weight: 2.82kg Oil Tray Power Cord: 3g*0.75mm²*1.0m"

700-06052 SPHERE™ MIRRORED MICROWAVE OVEN (25L)

Add convenience to your RV with the Sphere[™] microwave oven, which now features a mesmerising mirror finish. With a large 25L oven capacity



and five power level settings, it allows you to prepare a meal in no time! A digital control panel allows you to view and set your usage requirements, as well as display the ever handy clock. Defrosting frozen foods have been made easy as you're able to select whether you want to use speed or weight as the defrosting basis. It also features one-touch express cooking, a glass turntable (which is dishwasher safe), an end signal and a child safety lock. Aesthetically pleasing, the interior is a crisp white.

Note: When installing a microwave, it must be placed on a flat and stable surface able to hold the weight of the microwave. You should always cover your food whilst cooking as it prevents spattering and also helps to cook the food evenly.

Specifications

Output Power: 900W Door Open: Push button Net Weight: 13.9kg Dimensions: 281H x 490W x 396D (mm) Voltage: 230 - 240V Frequency: 50Hz

700-06154 MICROWAVE OVEN GLASS TURNTABLE

T/S Microwave Oven 25L 900W



700-06150 MICROWAVE OVEN CONNECTOR T/S MICROWAVE OVEN 25L 900W



MY COOLMAN FRIDGES

MY COOLMAN FRIDGES



myCOOLMAN[®] fridges are equipped to come where the road takes you. Keep your food fresher longer with cutting-edge cooling tech and rule your campsite with our genius quality of-life features. Only you decide when it's time to head out, or pack up.

Powerful, robust and ready for any adventure, myCOOLMAN[®] fridges and freezers bring freshness to the Australian bush. Designed and engineered in Germany to suit the demanding Australian conditions, myCOOLMAN[®] offers versatility with a range of practical features and sophisticated technology for everyone who loves life off the beaten track. Ranging in sizes from 36 to 105 litres with single and dual zone models, cooling and freezing food of all kinds is a breeze with reliability down to minus 18 degrees.

Packaged in a sturdy transport bag, chilled goods are protected even if no power is available at short notice. Access to the contents is easy thanks to Velcro fasteners. Even when packaged, full operation of the cooler is guaranteed via visible display control and app. The bags are of course available for all box sizes. The pockets on it are very practical for cutlery, tools and the other little things that are helpful in the outback.

FEATURES

- > Technology Digital display & USB port and charger with 3000mMultivoltage system AC (240V) and DC (12/24V) with battery protection DC inlet on two ends.
- Multi-functional lid Two way opening lid (not CCP36/44) & headroom for upright standing bottles.
- > Compressor power Powered by 12/24 Volt DC compressor helping you keep items cooler for longer.
- > LED Lighting LED interior light to help see items in your fridge at any time of day or night.
- > Dual Storage -Divided storage options with removable sections & fully refrigerated multi-level compartment.

700-20000 MY COOLMAN 36L PORTABLE FRIDGE & FREEZER - 12/24V & 240V CCP 36 Single Zone *



Specifications Dimensions(mm): L652 W412 H428 Weight(kg): 18 Volume(L): 36 Current: 12V-3.40A / 24V-1.70A / 240V-0.44A Refrigerant / Quantity R134a / 43g





MY COOLMAN FRIDGES

700-20002

MY COOLMAN 44L PORTABLE FRIDGE & FREEZER - 12/24V & 240V CCP 44 Single Zone *

Specifications

Dimensions(mm): L652 W412 H488 Weight(kg): 20.5 Volume(L): 44 Current: 12V-3.80A / 24V-1.90A / 240V-0.30A Refrigerant / Quantity R134a / 45g



700-20008 MY COOLMAN 69L PORTABLE FRIDGE & FREEZER (DUAL ZONE) -12/24V & 240V CCP 69 Single Zone *

Specifications

Dimensions(mm): L732 W456 H555 Weight(kg): 27.2 Volume(L): 69 (24/45) Current: 12V-5.30A / 24V-2.80A / 240V-0.31A Refrigerant / Quantity R134a / 75g



Dimensions(mm): L732 W456 H488

Refrigerant / Quantity R134a / 65g

Current: 12V-5.60A / 24V-2.90A / 240V-0.30A



700-20010 MY COOLMAN 96L PORTABLE FRIDGE & FREEZER (DUAL ZONE) -12/24V & 240V CCP 96 Single Zone *

Specifications Dimensions(mm): L912 W536 H500 **Weight(kg):** 31.8 **Volume(L):** 96 (41/55) **Current:** 12V-5.80A / 24V-2.90A / 240V-0.34A Refrigerant / Quantity R134a / 96g



700-20006

Specifications

Weight(kg): 23.5

Volume(L): 60

MY COOLMAN 73L PORTABLE FRIDGE & FREEZER - 12/24V & 240V CCP 73 Single Zone *

Specifications

Dimensions(mm): L732 W456 H555 Weight(kg): 25 Volume(L): 73 Current: 12V-5.90A / 24V-3.00A / 240V-0.30A Refrigerant / Quantity R134a / 70g



700-20012 MY COO LMAN 105L PORTABLE FRIDGE & FREEZER - 12/24V & 240V CCP 105 Single Zone *

Specifications Dimensions(mm): L912 W536 H500 **Weight(kg):** 28.6 **Volume(L):** 105 **Current:** 12V-5.50A / 24V-2.80A / 240V-0.32A Refrigerant / Quantity R134a / 100g



RVX FRIDGE FREEZERS

RVX FRIDGE FREEZERS



The new range of portable fridges that take comfort to a new level.

Sphere RVX fridge/freezers are available in six models to suit most needs and budgets. They are the perfect way to take a little bit of the comfort and convenience of home with you on all your camping and RV adventures.

Offered in two distinct styles, the skillfully designed End or Side Opening lid can be lifted from either side or removed completely in one simple motion.

Benefits

- > The RVX range features an LED display and push button controls so you can easily and accurately adjust and monitor your fridges temperature.
- > The robust and refined cabinet utilizes a polypropylene construction with reinforced corners making it strong and easy to keep clean.
- > The fully insulated cabinet and lid will keep your food and drinks cold and fresh during the hottest Australian summers.
- > Fold away carry handles make storing and lifting the fridge a breeze while offering a convenient point to secure the fridge while traveling.
- > An internal LED light that switches on when the lid is open ensures you will always be able to see what you're looking for.
- > A removable internal basket and separate dairy compartment allows you to organise your fridge how you like and easily clean and maintain it.
- > The entire RVX range comes with a protective cover as standard to help you protect your investment.
- > 3 Year Warranty plus Additional 2 Year Parts Only Compressor Warranty.

700-22080 SPHERE RVX-35 FRIDGE/ FREEZER

Specifications Capacity: 35L Dimensions (mm): 677L x 410W x 439H Weight: 18.7kg Lid Opening: End Voltage: Operates on both DC 12V/24V and AC 240V Temperature Range: -22°C ~ 10°C Compressor: SECOP compressor Materials: Polypropylene with Polyurethane Insulation Cooling Capacity: 55° Below Ambient Average Power Draw at 32°C ambient and 5°C internal: Less than 1.0 A/HR



SECTION



RVX FRIDGE FREEZERS

700-22082 SPHERE RVX-45 FRIDGE/ FREEZER

Specifications

Capacity: 45L Dimensions (mm): 677L x 410W x 489H Weight: 19.8kg Lid Opening: End Voltage: Operates on both DC 12V/24V and AC 240V Temperature Range: -22°C ~ 10°C Compressor: SECOP compressor Materials: Polypropylene with Polyurethane Insulation Cooling Capacity: 55° Below Ambient Average Power Draw at 32°C ambient and 5°C internal: Less than 1.0 A/HR

700-22086 SPHERE RVX-55 FRIDGE/ FREEZER

Specifications



Capacity: 55L Dimensions (mm): 709L x 455W x 498H Weight: 24.4kg Lid Opening: Side Voltage: Operates on both DC 12V/24V and AC 240V Temperature Range: -22°C ~ 10°C Compressor: SECOP compressor Materials: Polypropylene with Polyurethane Insulation Cooling Capacity: 55° Below Ambient Average Power Draw at 32°C ambient and 5°C internal: Less than 1.0 A/HR

700-22088 SPHERE RVX-65 FRIDGE/ FREEZER

Dimensions (mm): 709L x 455W x 558H

Specifications

Capacity: 65L



Weight: 25.5kg Lid Opening: Side Voltage: Operates on both DC 12V/24V and AC 240V Temperature Range: -22°C ~ 10°C Compressor: SECOP compressor Materials: Polypropylene with Polyurethane Insulation Cooling Capacity: 55° Below Ambient Average Power Draw at 32°C ambient and 5°C internal: Less than 1.0 A/HR



NOTES

SECTION 7

PLUMBING

Shurflo Pumps and Parts	255 - 260
Lockable Water Fillers	261 - 262
Waste Hose and Drinking Hose	263 - 264
Water Tanks	265 - 267
JG Plumbing Fittings	267 - 272
Plastic Plumbing Fittings	272 - 275
Fuel Safe Cans	276
Accumulator Tanks	276
Tank Monitors and Cleaners	276 - 277
Thetford Sinks, Smev Sinks and Ceramic Sinks	277 - 280
Shower Hoses, Mixers and Hand Pumps	280 - 281
Faucets	282 - 283
Coast Bathroom Accessories	284

TOILETS

(Product	Group -	850)
----------	---------	------

Fiamma Bipots and Thetford Porta Pottis	285 - 286
Thetford Additives Cleaners	287 - 290
Toilet Tissue	290
Thetford Cassette Toilets	291 - 292
Thetford Toilet Accessories and Spares	293 - 294
Valterra Hoses, Valves and Fittings	294 - 295
Camco Sewer Fittings and Hoses	296 - 297
Fiamma Tanks	297
Caravan Loo Treatment	298
Toilet Deodorisers	299 - 300





SHURFLO PUMPS



Since 1968, SHURFLO[®] emerged to set the standard for all freshwater pumps throughout the RV Industry. Used worldwide, SHURFLO[®] pumps quickly earned the reputation of being the most reliable on the market.

800-00012 SHURFLO PUMP 12V (10L, OEM BULK, NO FITTINGS)

A fresh water pump designed with a one-piece diaphragm and internal by-pass ensuring a long life and max performance. Constructed for high flow demand, this updated



Shurflo pump has low noise emissions and no rapid cycling. CE and C-Tick compliant, must be installed with a filter.

Specifications

Pump Type: 4 Chamber Diaphragm Pump Ports: 1/2" - 14 NPSM-Male Inlet PSI: 30Psi (2.1Bar) Max Shut Off Pressure: 45Psi Electrical Motor: 12V DC Permanent Magnet, Intermittent Duty Protection: Thermal Overload, Automatic Restart Fuse: 7A Recommended Materials Housing: Polypropylene Hardware: Stainless and Zinc Plated Steel Net Weight: 2.3kg Dimensions: 205L x 125W x 111H (mm)

800-99997 SHURFLO 4009 OEM PUMP 12V AND FILTER KIT Includes x1 800-00012 and x1 800-00300

800-00022 SHURFLO 4009 PUMP (10L, RETAIL BOX)

Has all the same features and functions as 800-00012 (above) with the only difference being that it comes in a well presented retail box with fittings for display on your shelves. The Retail Box comes with x2 800-00206 fittings for your customers' convenience.



Note: A filter must be installed with the 4009 Pump in order to validate warranty.



Your Caravan Store with MORE !!

800-99998

SHURFLO 4009 RETAIL PUMP 12V AND FILTER KIT Includes x1 800-00022 and x1 800-00300

800-00052 SHURFLO 4009 PUMP 24V (10L OEM BULK, NO FITTINGS)

Has all the same features and functions as 800-00012 with the only difference being that it runs on 24VDC. Note: A filter must be installed with the 4009 Pump in order to validate warranty.



Specifications

Pump Type: 4 Chamber Diaphragm Pump Ports: 1/2" - 14 NPSM-Male Inlet PSI: 30Psi (2.0Bar) Max Shut Off Pressure: 30Psi Electrical Motor: 24V DC Permanent Magnet, Intermittent Duty Protection: Thermal Overload, Automatic Restart Fuse: 5A Recommended Materials Housing: Polypropylene Hardware: Stainless and Zinc Plated Steel Net Weight: 2.5kg Dimensions: 205L x 125W x 111H (mm)

800-00070 SHURFLO 30PSI 12V PUMP BULK

Shurflo's 4009 series fresh water pump design was created with a unique onepiece diaphragm and internal by-pass, assuring long life and top performance. The 4009 series pump is constructed for high flow demand, low noise and no rapid cycling. The 4009 series fresh water automatic demand pump is super quite, thermally protected and can run dry without damage. Note: A filter must be installed with the 4009 pump in order to validate warranty.

Specifications

Pump Type: 4 Chamber Diaphragm Pump Ports: 1/2" - 14 NPSM-Male Inlet PSI: 30Psi (2.1Bar) Max Shut Off Pressure: 30Psi Electrical Motor: 12V DC Permanent Magnet, Intermittent Duty Protection: Thermal Overload, Automatic Restart Fuse: 5A Recommended Materials Housing: Polypropylene Hardware: Stainless and Zinc Plated Steel Net Weight: 2.3kg Dimensions: 205L x 125W x 111H (mm)



Has all the same features and functions as 800-00070 with the only difference being that it comes in a well presented retail box with fittings. This retail box also contains all the necessary fittings for installation,



however please note, a filter must be installed with the 4009 pump in order to validate warranty.

SHURFLO 2088 REPLACEMENT PARTS

800-00150 REPLACEMENT VALVE ASSEMBLY KIT



800-00154 REPLACEMENT CHECK VALVE KIT



800-00156 REPLACEMENT LOWER HSG/DRIVE KIT



800-00158

REPLACEMENT UPPER HSG/SWK KIT 40PSI







SHURFLO 4009 REPLACEMENT PARTS

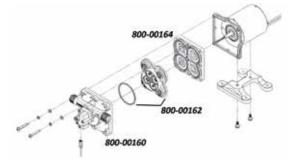
800-00160 REPLACEMENT UPPER ASSEMBLY #1



800-00162 REPLACEMENT VALVE ASSEMBLY #2



800-00164 REPLACEMENT DRIVE ASSEMBLY #3



800-00170 SHURFLO PRESSURE SWITCH To suit 4009-101-A87/B87.94-890-02



800-00172 SHURFLO UPPER ASSEMBLY #1 To suit 4009-131-A54 24V pump



SHURFLO BARBS

800-00200 ELBOW BARB WITH 1/2" TAIL (90°)



800-00202 STRAIGHT BARB WITH 1/2" TAIL



800-00204 ELBOW 1/2" THREAD INLET AND OUTLET



800-00206 STRAIGHT WINGNUT WITH 3/4" BARB



FILTERS

These clear strainers eliminate unnecessary repair by keeping dust or other particles out of your Shurflo pump. Its transparent design is also convenient as it shows when the filter should be cleaned/ emptied. The top housing is made from polypropylene and the filter itself is made from T304 stainless steel (mesh). Note that for warranty purposes, all Shurflo pumps must be installed with one of the two filters below.

800-00300 TWIST FILTER WITH 1/2"THREAD INLET AND OUTLET

This is a direct screw on filter and will require a screw-on connection.



800-00312 TWIST-ON FILTER WITH 1/2" BARB INLET

Suitable for use when a flexible hose such as a reinforced drink water hose is used.





IN LINE CHECK VALVES

800-00340 SHURFLO IN LINE CHECK VALVE WITH 1/2" BARBS



800-00350 WHALE 1/2 PLASTIC IN LINE NON RETURN VALVE



SHURFLO WATER PRESSURE REGULATORS

800-00502 SHURFLO IN-LINE PRESSURE WATER REGULATOR (WHITE) A water pressure reducing valve; outlet pressure: 50psi; inlet pressure: 125psi (max)



800-00520 SHURFLO CITY WATER PRESSURE **REGULATOR FLUSH MOUNT** (POLAR WHITE)



800-00529 **PRESSURE LIMITING VALVE 350KPA**



800-00532 SHURFLO FLUSH MOUNT WATER **PRESSURE REGULATOR - BLACK**



800-00550

COAST 90D ELBOW HOSE ADAPTER 1/2" MPT TO CLICK ON

SHURFLO

This guick click on hose connector has an American thread to fit properly into a Shurflo city water entry, with an elbow to prevent hose kinking.

800-00552 VALTERRA MALE HOSE MENDER

Adapter to suit USA thread.





Using only the highest quality approved materials, the Shurflo Filtration Kit ensures you have clean, great tasting water wherever you travel. It actively reduces the chlorine taste and odour from water. The kit includes a 1/4'' filter head (with bracket), a disposable filter, a drinking water tap, mounting screws, mounting fittings and a 1.5m length of tube. Suitable for cold water only, it is recommended that after prolonged periods of non-use, that the system be flushed thoroughly i.e. let water run for 2-3 minutes before using it. When mounting the system, allow 11/2" (38mm) clearance below the housing or 279mm below the filter head (this will give you enough room to change the filter cartridges). Comes with a limited lyr warranty from Pentair Water Australia.



Specifications

Micron: 0.5 Pressure Range: 30 - 125 PSI (2.1 - 8.62 Bar) Flow Rate: 1.9L p/min

800-00650 SHURFLO REPLACEMENT CARTRIDGE FOR FILTER KIT (RV-QDFR-A)

Easily installed, the disposable quick change filter ensure you have pure water for longer. Shurflo recommends changing the filter every 6 - 12 months or when its capacity (1890L) has been reached, whichever comes first. (Alternative model number: 155 785-38)







SHURFLO PUMP FACTS

MAINTENANCE

Checking and cleaning the strainer, normal sanitizing and winterizing and occasional checking all plumbing hardware and fittings for tightness is all that is normally required. Lack of sanitizing is the number one reason for premature pump failure and poor performance over time. Lack of sanitizing will cause scale build-up on the diaphragm and valves, causing low flow and leak back (occasionally pump cycling with no faucets open or tank filling up when hooked up to city water).

SANITIZING

Potable water systems require periodic maintenance to keep components working properly and deliver a consistent flow of fresh water. Sanitizing is recommended: prior to storing, after a period of storage, or any time the system is opened or contaminated, as follows: NOTE: Check your Vehicle Owner's Manual for specific instructions. By-pass any filters or remove filter cartridges.

- **1.** Determine the amount of common household bleach needed to sanitize the tank. 1 ml bleach per 1 liter tank size: 300 liter tank = 300 milliliters of bleach.
- 2. Mix the bleach with water in a container such as a gallon jug. If tank is filled through a pressurized fitting, pour the bleach into the hose before attaching the hose to the city water entry.
- **3.** Pour the bleach solution into the tank and fill the tank with potable water. Rock the RV back and forth to coat top and sides of potable water tank.
- **4.** Open all faucets (Hot & Cold) allowing the water to run until the odor of chlorine is detected. Allow four (4) hours of contact time to disinfect completely. Doubling the solution concentration allows for a contact time of one (1) hour.
- **5.** Drain the tank. Refill the tank and flush the system once or twice until the odor has decreased. The residual chlorine odor and taste is not harmful.

WINTERIZING

Refer to the vehicle owner's manual for specific winterizing instructions.

If water is allowed to freeze in the system, serious damage to the plumbing and pump may occur. Failures of this type will void the warranty. The best guarantee against damage is to completely drain the pump and perform the following:

- **1.** Drain the water tank. If the tank doesn't have a drain valve, open all faucets allowing the pump to operate until the tank is empty.
- **2.** Open all the faucets (including the lowest valve or drain in the plumbing), allow the pump to purge the water from the plumbing, and then turn the pump OFF.
- **3.** Using a pan to catch the remaining water, remove the plumbing at the pump's inlet/outlet ports. Turn the pump ON, allowing it to operate until the water is expelled. Turn OFF power to the pump once the plumbing is emptied. Do not reconnect the pump plumbing. Make a note at tank filler as a reminder: "Plumbing is disconnected".
- 4. All faucets must be left open to guard against any damage.
- 5. Potable anti-freeze may be poured down drains and toilets to protect

p-traps and toilet seals. Sanitize the plumbing system before putting the plumbing system back in service.

PUMP W/ ADJUSTABLE PRESSURE SWITCH "OPERATION"

Restrictions in a plumbing system may cause the pump to rapid cycle (ON/ OFF within 2 sec.) during low flow demands. Cycling should be minimized to prevent pulsating flow and to achieve maximum pump life. To determine if adjustment if necessary, turn tap on to lower than average flow of water. The pump should cycle, but its "OFF time" must be 2 seconds or longer. If the cycling is correct, leave well enough alone. If the pump is cycling rapidly increase the setting by turning the screw clockwise (1/2 TURN to . TURN MAX.) until the pump operates for 1 second with at least 2 seconds "OFF time". If cycling cannot be minimized consider removing plumbing restrictions or simply install a SHURFLO Accumulator.

PUMP W/ ADJUSTABLE BYPASS & ADJUSTABLE PRESSURE SWITCH "OPERATION"

The pump operates normally up to about 1 Bar [15 psi] by-pass pressure, where a spring-loaded by-pass valve opens, allowing flow back from the output side to the input side, providing smooth, steady flow with virtually no cycling, all the way down to a trickle. As a faucet is opened, the pressure will drop, the by-pass will close and full flow is achieved. This allows good flow, even with today's commonly used restrictive showers and pullout sprayer faucets. Performance will vary, of course, depending on the voltage to the pump: lower voltage = lower flow, higher voltage = higher flow. Always be cautious and practice electrical safety. It is always best to shut off power to the pump when leaving the RV/Caravan unattended.

ABOUT THE BY-PASS

The by-pass is a spring-loaded diaphragm that, when open allows water from the discharge side back to the inlet side. If the switch or by-pass are adjusted too much, the by-pass and switch shut-off can overlap and THE PUMP WILL NOT SHUT OFF. Screwing the switch screw in clockwise will raise the shut-off pressure. Unscrewing the switch screw counter clockwise will lower the pump shut-off pressure. Screwing the by-pass screw in will raise the pressure at which the by-pass starts and raise the full by-pass pressure. Unscrewing the by-pass screw counter clockwise will lower the pressure at which by-pass starts and lower the full by-pass pressure.

WARNING: If full by-pass is reached before the shut-off setting, the pump will not shut off .

Full by-pass pressure setting should be at least 0.48 bars [7 psi] higher than pump shut off pressure.

TROUBLESHOOTING

Vibration induced by driving can loosen plumbing, strainers and pump hardware.

Check for system components that are loose. Also, refer to the chart below for trouble-shooting tips.

PUMP WILL NOT START/ BLOWS CIRCUIT

> Electrical connections, fuse or breaker, main switch, and ground connection.

LOCKABLE WATER FILLERS



- > Is the motor hot? Thermal breaker may have triggered; it will reset when cool.
- > Is voltage present at the switch? Bypass pressure sw. Does the pump operate?
- > Charging System for correct voltage (10%) and good ground.
- > For an open or grounded circuit, or motor; or improperly sized wire.
- > For seized or locked diaphragm assembly (water frozen?).

WILL NOT PRIME/SPUTTERS

(No discharge/Motor runs)

- > Is the strainer clogged with debris?
- > Is there water in the tank, or has air collected in the hot water heater?
- > Is the inlet tubing/plumbing sucking in air at plumbing connections (vacuum leak)?
- > Is inlet/outlet plumbing severely restricted or kinked? Restrictive valves?
- > Proper voltage with the pump operating (}10%).
- > For debris in pump inlet/outlet valves or swollen/dry valves.
- > Pump housing for cracks or loose drive assembly screws.

RAPID CYCLING

- > For restrictive plumbing and flow restrictions in faucets/shower heads.
- > Water filter/purifier should be on separate feed line.
- > Shut-off pressure set too low.

PUMP WILL NOT SHUT-OFF / RUNS WHEN NOZZLE IS CLOSED

- > Output side (pressure) plumbing for leaks, and inspect for leaky valves or toilet.
- > For air trapped in outlet side (water heater) or pump head.
- > For correct voltage to pump (}10%).
- > For loose drive assembly or pump head screws.
- > Are the valves held open by debris or is the rubber swollen?
- > Pressure switch operation. By-pass set higher than shut-off.

NOISY OR ROUGH OPERATION

- > For plumbing which may have vibrated loose.
- > For a restricted inlet (clogged strainer, kinked hose, restrictive valves).
- > Is the pump plumbed with rigid pipe causing noise to transmit?
- > Does the mounting surface amplify noise (flexible)? Does it bang like a drum?
- > For mounting feet that are loose or are compressed too tight.
- > For air in the system. Check all fixtures for air and bleed system.
- > The motor with pump head removed.

Is noise from motor or pump head?

LEAKS FROM PUMP HEAD OR SWITCH

- > For loose screws at switch or pump head.
- > Switch diaphragm ruptured or pinched.
- > For punctured diaphragm if water



LOCKABLE WATER FILLERS

800-00900

LOCKABLE WATER FILLER COMPLETE WITH CAP AND KEYS "WHITE" 25MM OUTLET



800-00902

LOCKABLE WATER FILLER WITH 25MM OUTLET, COMPLETE WITH CAP -BLACK



800-00920 SPARE CAP AND KEYS ONLY "WHITE"



800-00922 SPARE CAP AND KEYS - BLACK ONLY



800-01063 WATER FILLER CAP (BLACK) Lockable, comes with two keys.



800-01064 WATER FILLER CAP (WHITE) Lockable, comes with two keys.



coastrv.com.au

261



LOCKABLE WATER FILERS

800-01000 AC41 WATER FILLER WITH LID



SQUARE LOCKABLE WATER FILLER

800-01081 DUAL LOCKABLE WATER FILLER WITH PLASTIC VALVE



Specifications Dimensions Overall: 195W x 167H x 47D (mm) Dimensions Cut Out: 147W x 118H (mm)

800-01082 SPARE KEY TO SUIT DUAL LOCKABLE WATER FILLER Also suits external shower unit

800-06000 and 800-06002



800-01088 WATER FILLER INLET (BLACK)

Specifications Dimensions: 230W x 153H x 83D (mm)



800-01090 WATER FILLER INLET (WHITE)

Specifications Dimensions: 230W x 153H x 83D (mm)



800-01110

WATER FILLER LOCKABLE Accepts a 32mm or 35mm hose and has a tank vent connection. Is UV and impact resistant and can be painted if required.

Specifications

Dimensions Overall: 165H x 152W x 76D (mm) Dimensions Cut Out: 121H x 108W (mm) 800-01091 DOOR SET FOR WATER FILLER INLET



800-01092 INLET CONNECTOR FOR WATER FILLER



800-01096 KEYS (PAIR) ONLY (PLASTIC) FOR WATER FILLER



CAMCO TASTE PURE IN-LINE WATER FILTER

800-01200 RV MARINE WATER FILTER

Safe Water Matters

Camco's TastePURE RV/Marine Water Filter with Flexible Hose Protector reduces bad taste, odor, chlorine and sediment in drinking water with a 20-micron sediment filter. Also features GAC (Granular Activated Carbon) filtration in combination with KDF to prevent undesirable bacteria growth when the filter is not is use. Durable in-line, exterior mount filter has a wide body for increased flow. Includes bonus quick change hose fittings. Not designed or tested with fish tanks or ponds. Made in



Protects against:

> Bad Tastes

the USA.

- > Odours
- > Sediments
- > Bacteria
- > Chlorine
- > Made in the USA

Flush RV or Marine water system by allowing tap to run several minutes if system has not been used recently. We recommend always using a water pressure regulator.

Filter Life / Replacement

Filter life depends on water quality. Replace when an undesirable taste or odor appears or if water flow decreases significantly.

WASTE AND DRINKING HOSES

800-01230 MARINE AND OUTDOOR WATER HOSE

A 10m drink water hose supplied on a manually retractable hose reel. Great for any RV, the hoses' reinforced core ensures continuous water flow. Compact in design (just 1.59cm wide), it has a carry handle for portability. (The hose comes standard with a 3/4" BSP threaded connection. Should this type of



thread not be suited to your needs, an Adaptor Kit can be purchased -(refer to part number 800-01241 below)

Specifications

Dimensions: 1.59W x 1000L (cm)

FLAT-OUT HOSES

800-01250 FLAT OUT 15M DRINK HOSE 25MM ID (ON MULTI-REEL)



Specifications Dimensions: 375W x 440H (mm)

800-01260 FLAT OUT 10M DRINK HOSE 25MM ID (ON COMPACT REEL)



Specifications Dimensions: 300W x 360H (mm)

800-01270 FLAT OUT 9M WASTE HOSE 25MM ID (ON MULTI-REEL)



Specifications Dimensions: 375W x 440H (mm)

800-01280 FLAT OUT 6M WASTE HOSE 25MM ID (ON COMPACT REEL)



Specifications Dimensions: 300W x 360H (mm)



800-01290

FLAT OUT 9M WASTE HOSE 32MM ID (ON MULTI-REEL) * Empty reels also available, please refer to Section 3



SECTION

Specifications Dimensions: 375W x 440H (mm)

DRINKING WATER HOSE (WHITE)

800-01300 WHITE NON-TOXIC REINFORCED WATER HOSE (12MM X 20M)



800-01310 WHITE NON-TOXIC REINFORCED WATER HOSE (12MM X 10M)



BLACK WASTE HOSE 25MM ID

Corrugated flexible hose, tough and durable waste hose with a "smooth" inner lining to prevent clogging available in 10m or 30m rolls with a 25mm ID diameter.

800-01332 10M ROLL BLACK WASTE HOSE 25MM ID



800-01342 30M ROLL BLACK WASTE HOSE 25MM ID





WASTE AND DRINKING HOSES

BLACK WASTE HOSE 27MM ID

Corrugated flexible hose, tough and durable waste hose with a "smooth" inner lining to prevent clogging available in 10m or 30m rolls with a 27mm ID diameter.

800-01334 10M ROLL BLACK WASTE HOSE 27MM ID



800-01344 30M ROLL BLACK WASTE HOSE 27MM ID



800-01336 BLACK WASTE HOSE 38MM ID

A smooth bore (inner lining) waste hose made from black PVC. It has great flexibility and is UV stabilised. Comes in a 10m roll.

Specifications

Nom 0.D.: 45mm Vacuum Rating: 310mm hg (@20°C) Min. Bend Radius: 140mm

800-01346

BLACK WASTE HOSE 32MM ID A smooth bore waste hose made from black PVC. It has great flexibility and is UV stabilised. Comes in a 10m roll.



Specifications Nom 0.D.: 39mm

Vacuum Rating: 310mm hg (@20°C) Min. Bend Radius: 115mm

800-01360

20M ROLL OF NON-TOXIC REINFORCED WATER HOSE

A blue 20m plastic wrapped hose suitable for multiple applications, especially in caravans and boats. Can also be used with a standard 12mm garden hose fitting.



Specifications

Pressure Rating: 12.5PN

800-01362 10M ROLL OF NON-TOXIC REINFORCED WATER HOSE

A blue 10m plastic wrapped hose suitable for multiple applications, especially in caravans and boats. Can also be used with a standard 12mm garden hose fitting.



Specifications Pressure Rating: 12.5PN

800-01364

100M COIL OF NON TOXIC REINFORCED WATER HOSE

A blue 100m plastic wrapped hose suitable for multiple applications, especially in caravans and boats. Can also be used with a standard 12mm garden hose fitting.



Specifications Pressure Rating: 12.5PN

800-01366 12MM WHITE NON TOXIC WATER HOSE WITH FITTINGS 10M

12mm hose for the conveyance of drinking water, comes with fittings installed.

- > Proudly Australian made.
- Conforms to AS/NZS 2070 (Plastics for food contact).
- > Excellent U.V. resistance to withstand extreme Australian conditions.
- > Manufactured from Phthalate free compound.
- > Specially manufactured as to not taint the water.

Specifications

Inner Core: White non tainting Polyolefin with smooth finish. Reinforcing: High tenacity polyester yarn. Outer Cover: U.V. stabilised clear Polyolefin with a smooth finish. Fittings: Fitted with Perma-connect fittings c/w tap adaptor.



WATER TANKS

SECTION

800-01500 ALKO TANK

52L Alko tank



Specifications

800-01520

Specifications

61L round ended tank

ROUND ENDED TANK

Vent

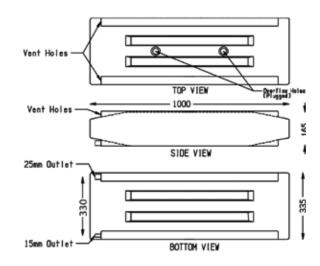
15mm Dutlet

25mn Dutlet

Dimensions: 900mm x 490mm x 165mm

8

Dimensions: 1000mm x 330mm x 178mm



O:

õ

TOP VIEW

905

SIDE VIEW

BOTTON VIEW

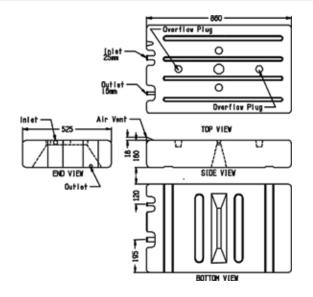
Overflow Plugs

105

800-01530 MILLARD TANK 63L Millard tank



Specifications Dimensions: 860mm x 525mm x 160mm



WATER TANKS

800-01540 84L STANDARD TANK

Specifications Dimensions: 864mm x 508mm 216mm



800-01567 WATER TANK BUNGS FOR 65L AND 80L TANKS





800-01569 WATER TANK BUNGS FOR 140L TANKS









WATER TANKS

COAST TANK

800-01574 **90L WATER TANK WITH TAP** Has a 25mm barb.

Specifications Dimensions: 1270L x 400W x 210H (mm)

800-01576 **TOP CAP FOR JAYCO WATER TANK**



800-01577 **SPARE TAP FOR 800-01574**



HEAVY DUTY WATER TANKS

Heavy duty water tanks, robust construction with inbuilt mounting flange complete with fittings and threaded for tap facility.

800-01580



Specifications Dimensions: 810 x 190 x 615mm

800-01582 **83L TANK**



Specifications Dimensions: 810 x 265 x 615mm

800-01584 **140L TANK**



Specifications Dimensions: 1500 x 200 x 690mm

800-01590

FIAMMA 70L WATER TANK



The Fiamma 70L fresh water tank is made of non-toxic material and weighs 3.7kg. Comes with all necessary fittings for installation.



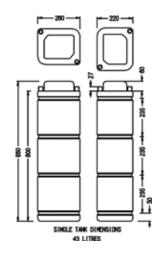
800-01600

WATER TANK 43L MODULAR STANDARD 860 X 260 X 220MM

This new moulded modular caravan and RV water tank will change the way you use water tanks. This one tank can be configured in many ways to provide a single low cost solution.

The BR Plastics tank is blow moulded from food contact approved High Molecular Weight High Density Polyethylene. This makes the tank a super tough performer. The tank is moulded with two integral 20mm (3/4 BSP) threaded closures that can accept a wide variety of standard fixtures and fittings. Using these standard fitting the tank can be networked together to provide almost limitless water storage options for your vehicle.





800-01602 WATER TANK 43L **MODULAR PACK ONE** 860 X 260 X 220MM

- Pack One consists of:
- > 1 x 43L Tank
- > 2 x Elbows
- > 1 x 12mm Director
- > 1 x 25mm Director



Specifications

Dimensions: 240D x 710L x 470Wmm

WATER TANKS



800-01606

WATER TANK GREY WATER 50L MODULAR 698 X 382 X 210MM

The BR Plastics tank is blow moulded from food contact approved High Molecular Weight High Density Polyethylene. This makes the tank a super tough performer. The tank is moulded with two integral 40mm (1.5" BSP) threaded female closures that can accept a wide variety of standard fixtures and fittings. Using these standard fittings the tank can be networked together to provide many water storage options for your vehicle.



800-01608 WATER TANK 54L CARAVAN AND RV WATER TANK

755 X 355 X 220MM The tank is moulded with three integral 20mm (3/4 BSP) threaded closers that can accept a wide variety of standard fixtures and fittings.



TAP FITTINGS

800-01327 3/4" BSP SPRINKLER ADAPTOR



800-01328 3/4" - 1" TAP ADAPTOR



800-01241

ADAPTOR KIT FOR MARINE AND OUTDOOR WATER HOSE

Allows you to attach the hose to any garden tap. Each kit contains a tap adaptor and two snap-on hose fittings.



800-01991

HOLMAN ADAPTER SET 3 piece brass adapter set.



800-01992 NETA 1 1/6" 12MM BRASS CLICK ON SPRAY ADAPTOR

Screws into sprays or pumps and clicks into hose connections.



JOHN GUEST PLUMBING FITTINGS

800-02000 JG FEMALE PLASTIC CONNECTOR FOR 12MM X 3/8 FBSP



800-02001 JG FEMALE PLASTIC CONNECTOR FOR 12MM X 3/8" FBSP Has a shallow (approx. 7mm deep) thread.



800-02002 JG FEMALE PLASTIC CONNECTOR FOR 12MM X 1/2 FBSP



800-02004 JG 1/2 BARB FOR TUBE FITTING 15MM X 1/2"



800-02006 JG STRAIGHT 12MM X 1/2 BSPT MALE ADAPTER







800-02010

CONNECTOR

PLUMBING FITTINGS

800-02008 JG PLASTIC 12MM TEE CONNECTOR

JG PLASTIC 12MM ELBOW



800-02025 JG 12MM LOCKING CLIP Bag of 100



800-02026 JG 1/2" BRASS MALE ADAPTER WITH 12MM PLASTIC ELBOW

JG 12MM PLASTIC SWIVEL ELBOW

800-02028

800-02030

800-02032

800-02036

VALVE

JG 12MM EQUAL DIVIDER

JG 12MM SINGLE CHECK

MALE 1/2" BSPT



800-02012 JG PLASTIC 12MM STRAIGHT CONNECTOR



800-02014 JG PLASTIC 12MM X 1/2 BSP STRAIGHT MALE STEM ADAPTER



800-02016 JG PLASTIC 12MM X 10MM JOINER



800-02018 JG PLASTIC STEM ELBOW 12MM CONNECTOR



800-02034 JG 12MM BULKHEAD ADAPTER



800-02019 JG BRASS STRAIGHT 12MM X 1/2" NPT



800-02023 JG 12MM TUBE INSERT Bag of 100



800-02038 JG 12MM 3/8" STRAIGHT ADAPTER MALE PLASTIC

JG 12MM SHUT-OFF VALVE PLASTIC



800-02040 JG 12MM SERIES 08 RED PLUG



800-02042 JG 12MM 1/2" TUBE TO HOSE BRASS



800-02048 JG TUBE TO HOSE CONNECTOR (12MM X 10MM)



800-02098 JG TUBE CUTTER (sold separately)



800-02100 JG BLUE 12MM X 100M ROLL OF TUBING UV resistant, sold per 100m roll.



800-02101 JG COLLET RELEASE TOOL SET A spacing tool used to help create space for, or remove, a locking clip.



800-02102 JG BLACK 12MM X 100M ROLL OF TUBING UV stabilised, sold per 100m roll.



800-02104 JG RED 12MM X 100M ROLL OF TUBING No uv protection; sold per 100m roll.



SECTION

800-02120 JG BLUE 12MM X 10M ROLL OF TUBING UV resistant, sold per 10m roll.



800-02122 JG BLACK 12MM X 10M ROLL OF TUBING UV stabilised, sold per 10m roll.



800-02124 JG RED 12MM X 10M ROLL OF TUBING No uv protection, sold per 10m roll. \bigcirc

800-02150 PINK WATER SEAL TAPE 12MM X 10M ROLL

- > Resistant to almost all types of acids, bases, solvents, chemicals etc., (with the exception of fluorine, some fluoride chemicals and melted alkali metals).
- > Non-flammable (ASTM D-635 D-470). Non-ageing. High tensile strength even at low temperatures. Break-down resistant, especially, in connection with bending and vibration
- > Suitable for Natural Gas and LPG (Propane and Butane)







WATERMARK PLUMBING FITTINGS

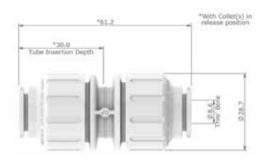
JOHN GUEST WATERMARK FITTINGS

The John Guest Speedfit RV Range has been specifically designed to meet Australian Standards and to be WaterMark compliant. The benefits of this range is its increased maximum working temperature and pressure . JG Speedfit tube fittings are warranted to achieve 80°C at 1000 kPa.

Push-fit plastic fitting for the connection of plastic and copper pipe. Designed, manufactured and assembled in the UK by John Guest Speedfit. Simply push the fitting fully onto the pipe and twist the plastic nut clockwise to lock in place. Should the need arise to demount the connection unlock the nut and push the collet towards the body of the fitting and pull the pipe to release. The fitting ensures an easier working environment in confined places and removes the need for hot works on site. Installation can be reduced by around 40% against traditional fixing methods.

800-02200 **JG WATERMARK EQUAL STRAIGHT** CONNECTOR 12MM PEM0412W





800-02202 **JG WATERMARK EQUAL ELBOW 12MM PEM0312W**






800-02204 **JG WATERMARK EQUAL TEE 12MM PEM0212W**



800-02206 **JG WATERMARK STEM ELBOW** 12MM PEM221212W





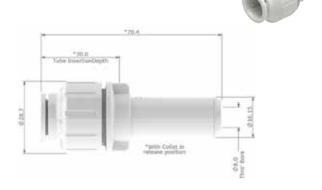
800-02208 **JG WATERMARK STEM TEE 12MM** PEM531212W



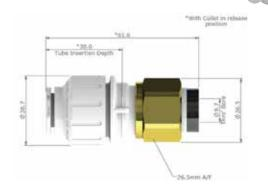
WATERMARK PLUMBING FITTINGS



800-02210 **JG WATERMARK STEM REDUCER** 12MM PEM061612W




800-02212 **JG WATERMARK STRAIGHT TAP** CONNECTOR 12MM PEMSTC1214 1/2 **BSP**

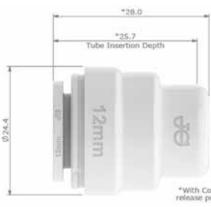


800-02214 JG WATERMARK BENT TAP CONNECTOR 12MM PEMBTC1214 1/2 **BSP**





800-02216 **JG WATERMARK END CAP 12MM PSE4612W**



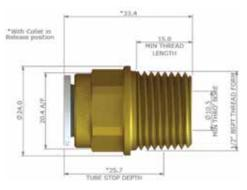


*With Collet in release position

800-02218

JG WATERMARK MALE ADAPTOR 12MM NC2771 1/2 BSPT Ideal for use with Suburban HWS





800-02220 **JG WATERMARK FEMALE** ADAPTOR 12MM MW451213 3/8 **BSP**



+37.4 * Vetth Collett int Relationer Principal *25.7 (Tube Insettion Depth) 19-0 A/F HEX. 7-0-20.4 A/CI ALL BSP Three Theor Bare 7.6 Depth to Hat Seal









800-02322 PLASTIC BARBED END PLUG 25MM

PLASTIC BARBED REDUCING

800-02324

800-02326



800-02340 13MM BARBED X 1/2" BSP FEMALE THREADED ELBOW



800-02342 19MM BARBED X 1/2" BSP FEMALE THREADED ELBOW



800-02344 25MM BARBED X 1/2" BSP **FEMALE THREADED ELBOW**



800-02346 13MM BARBED X 1/2" BSP FEMALE THREADED TEE



800-02348 19MM BARBED X 1/2" BSP FEMALE THREADED TEE



800-02350 25MM BARBED X 1/2" BSP **FEMALE THREADED TEE**



800-02352 13MM BARBED X 1/2" BSP MALE THREADED TEE



800-02354 19MM BARBED X 1/2" BSP MALE THREADED TEE



JOINER 19MM X 13MM

PLASTIC BARBED REDUCING

800-02328 PLASTIC BARBED REDUCING JOINER 25MM X 19MM

JOINER 25MM X 13MM



800-02330 **19MM BARBED X 13MM BRANCH TEE**



800-02332 25MM BARBED X 13MM **BRANCH TEE**



800-02334 25MM BARBED X 19MM **BRANCH TEE**



800-02336 **13MM BARBED X 19MM BRANCH** TEE



800-02338 **19MM BARBED X 25MM BRANCH TEE**



Coast to Coast



800-02356 19MM BARBED X 3/4" BSP MALE THREADED TEE



800-02372 19MM BARBED X 1/2" BSP MALE THREADED CORNER ELBOW



800-02358 25MM BARBED X 1/2" BSP MALE THREADED TEE



800-02374 19MM BARBED X 1/2" BSP FEMALE THREADED CORNER ELBOW



800-02360 25MM BARBED X 3/4" BSP MALE THREADED TEE



800-02376 25MM BARBED X 1/2" BSP MALE THREADED CORNER ELBOW



800-02362 13MM BARBED X 1/2" BSP MALE THREADED ELBOW

800-02364



800-02378 19MM BARBED X 1/2" BSP MALE THREADED SIDE OUTLET TEE



800-02380 19MM BARBED X 1/2" BSP FEMALE THREADED SIDE OUTLET TEE

800-02382



800-02366 19MM BARBED X 3/4" BSP MALE THREADED ELBOW

19MM BARBED X 1/2" BSP

MALE THREADED ELBOW



800-02368 25MM BARBED X 1/2" BSP MALE THREADED ELBOW

800-02384 3/4" BSP NUT X 19MM TAIL

3/4" BSP NUT X 13MM TAIL



800-02370 25MM BARBED X 3/4" BSP MALE THREADED ELBOW



800-02385 NUT AND TAIL HANSEN (40MM) - 1.5" BSPT X 40MM TAIL



800-02386 1" BSP NUT X 13MM TAIL



800-02388 1" BSP NUT X 19MM TAIL



800-02390 1" BSP NUT X 25MM TAIL



800-02392 PLASTIC BARBED IN-LINE VALVE **25MM**



800-91000N **PIPELINE FEMALE CAMLOCK** WITH HOSE TAIL (25MM) Made from polypropylene with a 25mm thread.



800-91002N **PIPLELINE FEMALE CAMLOCK** WITH HOSE TAIL (32MM) Made from polypropylene with a 32mm thread.



800-91004N **PIPELINE MALE CAMLOCK** (25MM) Made from polypropylene with a 25mm BSP thread.

800-91006N

PIPELINE MALE CAMLOCK (32MM) Made from polypropylene with a 32mm BSP thread.



800-91008N **PIPELINE DUST CAP (25MM)** Made from polypropylene with a 25mm BSP thread.



SECTION

800-91010N

PIPELINE DUST CAP (32MM) Made from polypropylene with a 32mm BSP thread.



800-91012N

PIPELINE BALL VALVE (25MM) Made from polypropylene, this spin weld ball valve has a 25mm thread.



800-91014N

PIPELINE BALL VALVE (32MM) Made from polypropylene, this spin weld ball valve has a 32mm thread.



800-91016N **PIPELINE GREY HOSE - 25MM** Sold per metre.

800-91018N **PIPELINE GREY HOSE - 32MM** Sold per metre.



800-91020N **PIPELINE WASTE KIT** WITH HOSE (25MM) Kit consists of: x1 800-91012N,

x1 800-91000N. x1 800-91004N. x1 800-91008N and x3 800-91016N



800-91022N **PIPELINE WASTE KIT** WITH HOSE (32MM)

Kit consists of: x1 800-91014N. x1 800-91002N, x1 800-91006N, x1 800-91010N and x3 800-91018N







TANK MONITOR

FUEL SAFE ALL PLASTIC CANS

These fuel safe cans are made from high strength polyethylene for the safe transportation of fuel and other flammable liquids. Features an anti-glug pourer.

800-02400 FUEL SAFE PLASTIC 5L FUEL CAN



800-02410 FUEL SAFE PLASTIC 10L FUEL CAN



800-02420 FUEL SAFE PLASTIC 20L FUEL CAN



ACCUMULATOR TANKS

800-03000 SHURFLO ACCUMULATOR TANK



800-03010 FIAMMA A20 ACCUMULATOR TANK



800-91096N ROLL TANK HOSE KIT

(25MM) Kit consists of: x2 800-91000N and x1 800-91016N



800-91098N ROLL TANK HARDWARE KIT (25MM)

Kit consists of: x1 800-91024N, x1 800-91026N, x1 800-91028N, x1 800-91004N, x1 800-91008N and x1 800-91030N



JRV TANK MONITOR

800-03100 Features

Easy to install, has gauges for 2 fresh water tanks, 1 grey water tank, Battery level indicator and has pump switch



Specifications Dimensions: 119W x 98H x 13D (mm)

800-03102

Features Easy to install, has a gauge for 1 fresh water tank, Battery level indicator and has pump switch



Specifications Dimensions: 119W x 98H x 13D (mm)

800-03104 Features Easy to install, has gauges for 2 fresh water tanks, Battery level indicator and has pump switch



Specifications Dimensions: 119W x 98H x 13D (mm)

800-03196 WATER SENSOR TANK HARNESS

800-03198 JRV TANK WELL NUT ONLY FOR MONITOR

Your Caravan Store with MORE !!

WATER TANK CLEANERS



800-04030

TASTE PURE (WATER FRESHENER)

Eliminate algae and slime buildup from drinking water tanks. Just 28 grams helps remove bad smells and taste from 75L of water (473ml Bottle)



800-04040 GREY WATER DEODORISER

Deodorize black and grey water tanks with these compact tablets. One tablet treats up to 150L. (Pack of 6)



800-04042 CAMCO TST GREY WATER ODOR CONTROL - 32 OZ 946 ML

Remove grease buildup in your grey water tank, sink and shower drain lines with this concentrated treatment. Only 100ml per 140L eliminates foul odors, leaving a fresh lemon scent.



800-04100 NATURAL WATER CHLORINE DIOXIDE TABLETS 8 X 4 GRAMS

Water tanks in caravans and campers need to be treated regularly to ensure there is no harmful build-up of micro-organisms and biofilm. The fact that caravans are often not used for prolonged periods of time makes it even more crucial to keep the water safe for cooking and consumption.



Organic material in water tanks can be harmful to your health and negatively affects the taste and odour of water. The build-up of biofilm in pipes can also cause problems in the flow-rate and longevity of your system. CleanOxide®, which is Chlorine Dioxide, is the most effective product on the market to clean water tanks and ensure the water is safe for consumption.

- > Effective over a broad pH range (4 to 10)
- > Controls bacteria, fungi, viruses, biofilm and algae.
- > Neutralises unpleasant taste and odours from tank water.
- Safer than Chlorine. CleanOxide[®] does not react with ammonia and does not produce toxic compounds in contact with organic materials present in water.
- > Effective at lower dose rates than chlorine or bromine.
- > Non-corrosive at the recommended dose rates
- > Bio-degrades in sunlight, so no harmful effect on the environment when flushing your tank.
- > Micro-organisms do not develop resistance to CleanOxide®.
- > Approved in Australia for the treatment of drinking water since 2005.
- > Each 4 gram tablet treats 100 to 400 litres of water.

800-04110 NATURAL WATER

CLEANOXIDE GEL Unlike most conventional Odour

treatments that merely mask bad smells our CleanOxide® Gel actually has the ability to kill the source of the problem. The Chlorine Dioxide that is released from the Gel works



by destroying part of the odour molecule, stripping it of its odour potential. It is the oxygen ions that are doing the work, killing the airborne bacteria, mould or viruses and safely eliminating odour.

- > Slow regulated release of chlorine dioxide vapour at undetectable and safe levels.
- > Simple mixing instructions
- > 1 packet treats up to 25m² (floor area).

800-04120 TANK CLEANSE PRO

Tank Cleanse Pro is the ultimate water tank cleaner, destainer and sanitiser.

Ideal for Caravan, Motorhome and Boat water tanks, Tank Cleanse Pro's concentrated formula ensures that freshwater systems are free from water tainting.

Over time, stagnant water in your RV's water tank allows for the build-up of algae, mould and other harmful bacteria. Cleanse your freshwater tank for better tasting drinking and cooking water with Tank Cleanse Pro.

Tank Cleanse Pro's concentrated formula treats up to 200L of water.

SINKS

800-04900 ARGENT SINK MK3 (LEFT HAND)

This Argent sink has a left handed drain and comes with a smoked black glass lid.



Specifications

Overall Dimensions: 152H x 630W x 470D (mm) Worktop Cut-Out Dimensions: 605W x 415D (mm) Inside Bowl Dimensions: 100H x 290W x 368D (mm) Sink Capacity: 9.6L Net Weight: 5.5kg





SINKS

800-04910 **KITCHEN CENTRE MK3**

A complete kitchen sink set, including plastic wash bowl, chopping board, draining board and draining rack. All accessories fit inside the stainless steel sink when not being used, which makes the Kitchen Centre a beautiful space saver. Comes with a smoked black glass lid.



Specifications

Overall Dimensions: 153H x 360W x 470D (mm) Worktop Cut-Out Dimensions: 335W x 430D (mm) Inside Bowl Dimensions: 99H x 290W x 368D (mm) Sink Capacity: 11L Net Weight: 3.6kg

800-04971 DOMETIC/SMEV FLUSH MOUNT **BASIN C/W GLASS LID**

A flush mount, stainless steel basin with a glass lid. It comes with a plug and waste kit. Now a kit.



Specifications

Dimensions: 420 x 440 x 145 (mm)

800-04972 DOMETIC/SMEV MIXER TAP T/S FLUSH MOUNT BASIN C/W GLASS LID

A flush mount, stainless steel basin with a glass lid. It comes with a plug and waste kit. Now a kit.

Specifications Dimensions: 145H x 420W x 440D (mm)

800-04982 SMEV SINK WITH DRAINER

A flush mount, stainless steel basin that comes with a plug and waste kit.

Dimensions: 125H x 590W x 370D (mm)

800-04984 SMEV SINK WITH DRAINER

Specifications

A flush mount, stainless steel basin that comes with a plug and waste kit.

Specifications Dimensions: 145H x 650W x 380D (mm)



800-04986 **SMEV SINK (SQUARE)**

A top fixing stainless steel sink with an inox finish. Comes with a plug and waste kit.



Specifications Dimensions: 370W x 370D x 125H (mm)

800-04988

SMEV SINK (RECTANGULAR) A flush mount stainless steel sink with an inox finish. Comes with a plug and waste kit.



Dimensions: 280W x 380D x 145H (mm)

THETFORD SINKS

800-90004N THETFORD SINK

Specifications

- LEFT HAND DRAIN A top mount stainless steel sink with left hand drain section. It also features a smoked glass lid which allows you to maximize your work

area whilst it is closed.



Specifications Dimensions: 630W x 475D x 160D (mm)

800-90006N THETFORD SINK - RIGHT HAND DRAIN

A top mount stainless steel sink with right hand drain section. It also features a smoked glass lid which allows you to maximize your work area whilst it is closed.



Specifications

Dimensions: 630W x 475D x 160H (mm)

800-90008N **THETFORD BASIC** LINE 340 SINK

A stainless steel sink with a black glass lid and water tap hole. It is easy to clean and comes with a siphon and bung (a plug), it weighs just 2.9kg.

Specifications

External Dimensions: 140H x 400W x 445D (mm) Cut Out Dimensions: 387W x 429D (mm) Capacity: 7.5L





800-04997

800-05112

RUBBER SINK PLUG

Red rubber sink plug 25mm with pull shackle.

lenaths.

SMEV SINK RUBBER SEAL Black rubber seal for SMEV sinks, sold in 3m

800-04957 KITCHEN SINK 2011

Stylish and modern stainless steel sink and drainer with rounded corners and round bowl, complete with fitting brackets.



Specifications

Length: 720mm Wide: 440mm Bowl Diameter: 365mm Bowl Depth: 160mm

800-90500N THETFORD BEZEL FOR SINKS (BLACK)

A rubber bezel suited to 800-90000N and 800-90002N and is sold per metre. Suitable for use as a sealant around the edges of a sink (instead of using a silicone sealant).



800-04992 SMEV SINK PLUG

straight)

A replacement plug to suit Smev sinks and has a 38mm diameter.



800-04994 SMEV PLUG AND WASTE KIT (STRAIGHT) Plug and waste kit to suit SMEV sink (25mm



800-04996 PLUG AND WASTE KIT TO SUIT SMEV SINK (25MM 90°)



800-05162 PLASTIC SILVER/GREY 25MM WASTE OUTLET, 90°





800-90502N SPINFLO 19MM WASTE STRAIGHT

800-90504N SPINFLO 19MM WASTE ANGLED

800-90506N SPINFLO 19MM SINK WASTE PLUG ONLY







WASTE OUTLETS

800-05150 WASTE OUTLET 25MM STRAIGHT WHITE

WASTE OUTLET 25MM STRAIGHT GREY

WASTE OUTLET 25MM

800-05152

800-05160

90° WHITE







279



CERAMIC BATHROOM BASINS

Modern round designed ceramic sink basins with a smooth glazed finish. Featuring a Fireclay construction for increased strength and durability, perfect for mobile applications.

- > Heat Resistant up to 1515°C
- > Impact Resistant
- > Dirt & Stain Resistant
- Easy Cleaning
- > Chemical Resistant
- > Hypoallergenic

800-06350 CERAMIC BATHROOM ROUND BASIN (320X320X145MM) - GLOSS WHITE





800-06360 CERAMIC BATHROOM OVAL BASIN (405X330X145MM) - MATT BLACK



800-06361 CERAMIC BATHROOM OVAL BASIN (405X330X145MM) - MATT BLACK



800-06370 CHROME PUSH BUTTON WASTE T/S WHITE CERAMIC BASINS



800-06371 MATT BLACK PUSH BUTTON WASTE T/S BLACK BASINS



EXTERNAL SHOWER BOX WATERMARKED

A lockable external shower unit with hot and cold mixer taps, perfect for cleaning up before entering your RV.

- > Can be mounted either vertically or horizontally with soap holder feature moulded into the body.
- > Hand Shower Holder can be fitted inside of the door to suit mounting orientation
- > Feature quarter turn ceramic disk valves so the fittings turn in the opposite direction remaining mirrored in the open position.
- > Watermarked Approved tap and fittings
- > Supplied with soft backing gasket

Specifications

Dimensions: 325W x 200H x 99D (mm)

800-05900 EXTERNAL SHOWER BOX WATERMARKED - BLACK





800-05902 EXTERNAL SHOWER BOX WATERMARKED - WHITE



800-06000 AUX EXTERNAL SHOWER UNIT - BLACK

UV and impact resistant, it features an enclosed casing which prevents potential water leakage into the wall of your RV. Thanks to the large flange, it can easily be retrofitted into other external shower cutouts. It comes with a key to lock the lid when not in use and an adjustable water flow toggle lever.

Specifications

Water Flow: 9.5L/min max. Cut-out Dimensions: 150H x 279W (mm) Total Depth: 119 (mm)





Your Caravan Store with MORE !!



800-06002 AUX EXTERNAL SHOWER UNIT - WHITE

UV and impact resistant, it features an enclosed casing which prevents potential water leakage into the wall of your RV. Thanks to the large flange, it can easily be retrofitted into other external shower cut-outs. It comes with a key to lock the lid when not in use and an adjustable water flow toggle lever.





Specifications

Water Flow: 9.5L/min max. Cut-out Dimensions: 150H x 279W (mm) Total Depth: 119(mm)

SHOWER HOSES

800-06028 HAND HELD SHOWER KIT Includes hose, rose and bracket.



800-06030 EUTOPIA HAND HELD SHOWER KIT

Includes the hose, rose and bracket



800-06040 CHROME SHOWER HEAD KIT

Save water with this showerhead kit, thanks to a handy on/off switch that allows you to pause the water flow whilst you shampoo. This showerhead features four spray patterns from a gentle spray to hard rain. Each kit includes: a chrome showerhead, flexible shower hose (15m) wathers a wa



flexible shower hose (1.5m), washers, a wall mount and hardware.

Coast to Coast

HOT AND COLD SHOWER MIXERS

800-06102 EUTOPIA WHITE SHOWER MIXER 1/2" THREAD



800-06103 EUTOPIA CHROME SHOWER MIXER 1/2" THREAD



HAND PUMPS

800-06400 TROJAN HAND PUMP - WHITE Has an officient dual numping action and its

Has an efficient dual pumping action and its interior seals are made of polyurethene. Requires a 32mm hole.

800-06410 BREHA HAND PUMP (PLASTIC SHAFT) WHITE

Ī

800-06414 BREHA HAND PUMP (PLASTIC SHAFT) BLACK





800-06450 **COAST CHROME HAND PUMP** Has a grey plastic shaft with chrome accents and spout.



COAST WATERMARK CHROME BATHROOM FIXTURES

800-06700 **CHROME FLICK MIXER** WITH 160MM SPOUT

CHROME FLICK MIXER

WITH 190MM SPOUT

800-06710

800-06720



BATHROOM MODULE

800-06650 **VT90 MODULE LOWER BASIN** SECTION ONLY

Specifications Dimensions: 820 x 670 x 160mm



800-06655 **VT90 C400 TOILET** SPACER

800-06660

Specifications

DOORS



800-06730



CHROME SHOWER RAIL with Hose, Rose and Soap Dish

CHROME SHOWER FLICK MIXER



800-06670 **ACRYLIC SOAP HOLDER** - WHITE

VT90 MODULE UPPER VANITY

SECTION ONLY WITH MIRROR

Dimensions: 560H x 670W x 130D (mm)

Specifications Dimensions: 328H x 220W x 90D



800-06750 **HIGH RISE SINK MIXER** (35MM)

Has a 4 star water rating, consuming 7.5L per minute. Comes with a 5yr manufacturer's warranty on the cartridge only.



Your Caravan Store with MORE !!

SECTION

800-06760

COAST SHOWER MIXER (35MM)

A wall mountable shower mixer, comes with a 5yr manufacturer's warranty (on the cartridge only).



800-06770 COAST HIGH RISE SINK MIXER WITH 13CM SPOUT



800-06772 COAST WATERMARK RIGHT HAND TAP, FOLD DOWN FAUCET

Right hand tap, fold down chrome faucet, conveniently folds down into the sink when not being used. Can be used for hot or cold water

Specifications

800-06774

Specifications

Height: 180mm (when fitted) Height when folded: 70mm (when fitted) Thread Size: 3/8 FBSP WaterMarked Certified

COAST WATERMARK LEFT HAND

conveniently folds down into the sink when not

being used. Can be used for hot or cold water

TAP, FOLD DOWN FAUCET

(red and blue buttons included).

Height: 180mm (when fitted)

Left hand tap, fold down chrome faucet,

Height when folded: 70mm (when fitted) Thread Size: 3/8 FBSP WaterMarked Certified



800-06776

COAST WATERMARK HOT AND COLD MIXER FAUCET WITH FOLD DOWN SPOUT

Hot and cold mixer faucet chrome with folding/swivel spout.

Specifications

Height: 200mm (when fitted) Height when folded: 70mm (when fitted) Thread Size: 3/8 FBSP WaterMarked Certified

800-06782 LOW PROFILE FOLD DOWN SINK MIXER TAP WATERMARKED



800-06900 TV15 1/2 MALE TEMPERING VALVE



Specifications Cold Water Supply Temperature: 5°C - 30°C Hot Water Supply Temperature: 60°C - 90°C

Set Temperature: 50°C standard (must be commissioned onsite by installer)

Accuracy of Outlet Temperature: +/- 3°C (as per AS4032.2) Maximum Working Pressure (Static): 1400Kpa Maximum Working Pressure (Dynamic): 500Kpa Minimum Flow Rate: 3.6L/min under outlet pressure 10Kpa

800-06904 JG 12MM NEW TEMPERING VALVE









COAST BATHROOM TOWEL SHELF

A compact towel rack with a large built in shelf finished in polar white that attaches to a wall via its built-in concealed screw bases, it is made from sturdy ABS Plastic & Aluminium while weighing only 1.17kg



Specifications Dimensions: 600 x 220 x 113mm (LxDxH)

800-09000 COAST BATHROOM TOWEL SHELF WHITE

800-09002 COAST BATHROOM TOWEL SHELF BLACK

COAST BATHROOM TOILET BRUSH & HOLDER

Bristled Toilet brush & angled wall bracket holder made from ABS plastic & finished in polar white, holder cup is removable from wall bracket for easy cleaning. Product weight is 0.37 kg



Dimensions: 112 x 133 x 370mm (LxDxH)

Specifications

800-09004 COAST BATHROOM TOILET BRUSH & HOLDER WHITE

800-09006 COAST BATHROOM TOILET BRUSH & HOLDER BLACK

COAST BATHROOM TOILET ROLL HOLDER

Simple hook style toilet roll holder made from ABS plastic & aluminium that is finished in polar white, it attaches to the wall via its built-in concealed screw in base. Product weight is 220 grams



Specifications Dimensions: 148 x 82 x 110mm (LxDxH)

800-09008 COAST BATHROOM TOILET ROLL HOLDER WHITE

800-09010 COAST BATHROOM TOILET ROLL HOLDER BLACK

COAST BATHROOM SML COMMODITY BASKET

Small wall-mount basket made from ABS plastic & finished in polar white. Product weight is 250 grams



Specifications Dimensions: 250 x 112 x 40mm (LxDxH)

800-09012 COAST BATHROOM SML COMMODITY BASKET WHITE

800-09014 COAST BATHROOM SML COMMODITY BASKET BLACK

COAST BATHROOM TOWEL BAR

Simple wall mount towel bar made from ABS plastic & aluminium that is finished in polar white, it attaches to the wall via its built-in concealed screw in base. Product weight is 460 grams



Specifications Dimensions: 600 x 200 x 113mm (LxDxH)

800-09016 COAST BATHROOM TOWEL BAR WHITE

800-09018

COAST BATHROOM TOWEL BAR BLACK

COAST BATHROOM LGE COMMODITY BASKET

Wall mount basket that is two pieces to allow for a drainage tray, it made from ABS plastic & is finished in polar white. Product weight is 560 grams



Specifications Dimensions: 350 x 127 x 56mm (LxDxH)

800-09020 COAST BATHROOM LGE COMMODITY BASKET WHITE

800-09022 COAST BATHROOM LGE COMMODITY BASKET BLACK

Your Caravan Store with MORE !!

FIAMMA BIPOTS




FIAMMA BI-POTS

These Italian Bi-Pots are a simple, and strong, self-contained fresh water flushing portable toilet. They can be dismantled (valve inclusive) to facilitate a thorough cleaning and emptying is easy and hygienic thanks to the large discharge openings. Stainless steel side hooks securely lock the top tank to the waste tank ensuring no movement whilst in use. The waste tank is made of a one-piece moulding which means no nasty leaks and the release valve is watertight too with a handy anti-odour seal. Semitransparent lids (on the waste outlet and the top tank inlet) help to keep track of each tank's internal level so you know when to empty or top up. Both tanks are scratch resistant.

850-00500 FIAMMA BI-POT 34

Specifications Top tank capacity: 15L Waste tank capacity: 13L Weight: 4.3kg




850-00502 FIAMMA BI-POT 39

Specifications Top tank capacity: 15L Waste tank capacity: 20L Weight: 4.4kg



850-00510 FIAMMA BI-POT 30

Specifications Top tank capacity: 10L Waste tank capacity: 11L Weight: 3.9kg



850-00592 FIAMMA SLIDE VALVE KIT FOR 1513,1520 AND BIPOT 30



850-00602 FIAMMA BI-POT TOP RUBBER SEAL FOR SLIDE VALVE



850-00612 FIAMMA BI-POT WHITE LOCKING SIDE HINGE



850-00618 FIAMMA BI-POT LARGE CAP FOR TOP OR BOTTOM TANK

850-00619 FIAMMA BI-POT LARGE CAP SEAL







THETFORD POTRA POTTIS

850-00650 FIAMMA BI-POT 30 TOP TANK CAP



THETFORD PORTA POTTIS

Made from a light but tough plastic, these Porta Pottis are hermetically sealed (meaning that the seals are completely airtight, ensuring no unpleasant smells can escape!) Cleaning is also made easy thanks to detachable toilet seats. Available in five sizes, the range features lid clips (these keep the lid down when not in use). They also feature a vent button for 'no splash' emptying and a holding tank indicator to tell when it's time for emptying. Comes with a limited 3 year warranty.

850-00800 145 (WHITE)

Specifications

Dimensions: 330H x 383W x 427D (mm) Seat Height: 324 (mm) Flushing System: Bellow Holding Tank Capacity: 12L Flush Tank Capacity: 15L Net Weight: 3.6kg



850-00810 165 (WHITE)

Specifications

Dimensions: 414H x 383W x 427D (mm) Seat Height: 408 (mm) Flushing System: Bellow Holding Tank Capacity: 21L Flush Tank Capacity: 15L Net Weight: 3.9kg



850-00820 335 (WHITE)

(Comes standard with a hold down kit)

Specifications

Dimensions: 313H x 342W x 382D (mm) Seat Height: 308 (mm) Flushing System: Piston Holding Tank Capacity: 10L Flush Tank Capacity: 10L Net Weight: 3.3kg



850-00830 345 (WHITE)

Specifications

Dimensions: 330H x 383W x 427D (mm) Seat Height: 324 (mm) Flushing System: Piston Holding Tank Capacity: 12L Flush Tank Capacity: 15L Net Weight: 3.8kg



850-00840 QUBE 365 (WHITE)

Specifications Dimensions: 414H x 383W x 427D (mm) Seat Height: 408 (mm) Flushing System: Piston Holding Tank Capacity: 21L Flush Tank Capacity: 15L Net Weight: 4.0kg



850-00850 THETFORD PORTA POTTI 565P (WHITE)

The 565 is the cream of Thetford's Porta Potti crop! Featuring stylish good looks, it also has a functional 443mm seat height. It also features a built-in toilet roll holder, tank level indicators and an integrated seat cover lock.

Specifications Dimensions: 458H x 388W x 450D (mm) Seat Height: 443mm Flushing System: Piston Holding Tank Capacity: 21L Flush Tank Capacity: 15L Net Weight: 5.5Kg



850-00860 THETFORD PORTA POTTI E565E (WHITE)

The 565 is the cream of Thetford's porta potti crop! Featuring stylish good looks it also has a functional 443mm seat height. It has an electric flush system (operates on x6 1.5V AA batteries which lasts 500-700 flushes). It also features a built-in toilet roll holder, tank level indicators and an integrated seat cover lock.

Specifications

Dimensions: 458H x 388W x 450D (mm) Seat Height: 443 (mm) Flushing System: Electric (battery) Holding Tank Capacity: 21L Flush Tank Capacity: 15L Net Weight: 5.5kg



Your Caravan Store with MORE !!

THETFORD TOILET ADDITIVES



Your Thetford Toilet is the best mobile toilet in the market. To ensure you maintain this top quality product and enjoy a carefree and comfortable holiday, you should always use Thetford products for your Thetford toilet, because only the best will do.

THETFORD AQUA CONCENTRATED 780ML

The Thetford Concentrated family features a smaller bottle that makes a bigger impact. Less = more! 0.78L Aqua Kem® CONCENTRATED = 2L Aqua Kem. The powerful new ultra-concentrated range offers outstanding odour control, an equal number of dosages compared to a 2L bottle, less weight and easy to handle bottle.

850-01025 THETFORD AQUA KEM BLUE CONCENTRATED 780ML

Concentrated toilet fluid for the wasteholding tank. A powerful, highly effective, 2 1/2 times concentrated toilet fluid for the waste-holding tank of your Cassette and portable toilet.



850-01029 THETFORD AQUA KEM LAVENDER CONCENTRATED 780ML

The powerful new ultra-concentrated range offers outstanding odour control, an equal number of dosages compared to a 2L bottle, less weight and an easy to handle bottle.



SECTION





THETFORD TOILET ADDITIVES

850-01035 THETFORD AQUA KEM GREEN CONCENTRATED 780ML

Environmentally conscious, highly effective, 2 times concentrated toilet fluid for the waste-holding tank of your Cassette and portable toilet.



THETFORD AQUA KEM BLUE

Aqua Kem Blue is a powerful and easy to use additive for waste holding tanks. It has a pine scent and can be used in Cassette Toilets as well as Porta Pottis. Its formula is derived not only to supress unpleasant smells and reduce gas build-up, but also to break down solids and toilet tissue. To use, simply pour 150ml into a 20Lt waste tank. Add 2-3Lt of water to ensure optimum performance. Thetford recommends refreshing every 4-5 days.

850-01028 AQUA KEM BLUE (2L)



850-01039 THETFORD AQUA KEM BLUE EUCALYPTUS CONCENTRATED 780ML

Concentrated toilet fluid for the wasteholding tank.

A powerful, highly effective, 2+ times concentrated toilet fluid with a fresh eucalyptus fragrance for the waste-holding tank of your Cassette and portable toilet.

850-01042 THETFORD AQUA RINSE PINK CONCENTRATED 780ML

A highly effective, 2 times concentrated, fresh smelling fluid for the flush water tank of your Cassette and portable toilet.



THETFORD AQUA KEM GREEN

Aqua Kem Green is the environmentally conscious version of the Aqua Kem Blue. It has a lingering lemon scent that lasts for up to 4 days. It reduces gas build-up, eliminates nasty smells and also breaks down solids and toilet tissue. To use, simply pour 150ml into a 20Lt waste tank. Add 2-3Lt of water to ensure optimum performance. Aqua Kem Green is safe to empty into septic tanks (Test ISO 11734).

850-01038 AQUA KEM GREEN (2L)



THETFORD AQUA RINSE PLUS

Aqua Rinse Plus is a highly effective, fresh smelling fluid for the flush-water tank. It enables a more effective flush and keeps the flush water clean. It's suitable for disposal into septic tanks (Test ISO 11734) and also lubricates the seals. Suitable for use in Cassette Toilets and Porta Pottis. Available in two sizes.

850-01043 AQUA RINSE PLUS (2L)



Your Caravan Store with MORE !!

THETFORD TOILET ADDITIVES



850-01060

THETFORD CASSETTE TANK CLEANER

A powerful fluid for periodical cleaning and maintenance of the waste-holding tank. Cassette Tank Cleaner thoroughly cleans the waste-holding tank and prolongs its life span. No scrubbing required! Simply pour 300ml into your tank and fill with approx. 5Lt of water. Leave it on each side for about 8hrs and rinse after. Available in a 1Lt bottle.



850-01062 THETFORD AQUA RINSE SPRAY

A special formula developed for toilets connected to the central water tank of the vehicle. Just spray inside the bowl before or after using the toilet to ensure a smooth flush and a fresh smelling toilet. Aqua Rinse Spray coats the toilet bowl with a special, protective layer which results in a smoother flush and limits the number of flushes required. Available in a 500ml spray bottle.



850-01064

THETFORD BATHROOM CLEANER

Cleaning agent for safe, easy and thorough cleaning of all plastic surfaces in caravan or motorhome. Wipe with a damp cloth or rinse with water. For extra shine, polish with a soft, dry cloth. On particularly dirty surfaces, allow the cleaner to work in for a few minutes before cleaning or repeat the process of necessary.



850-01066

THETFORD TOILET BOWL CLEANER

A cleaner for the inner side of the toilet bowl. The thick concentrated formula of Toilet Bowl Cleaner coats the bowl for better cleaning and targets even the hard to reach areas of the bowl, leaving a lovely fresh scent behind.



850-01073 THETFORD AQUA KEM BLUE ZIP BAG SACHETS

Water-soluble toilet sachets for the waste-holding tank.

Easy to use: sachets completely dissolve in

- waterApply the right dose easily
- Highly concentrated
- > Outstanding odor control
- Reduces gas build-up
- Suitable for winter camping
- Liquefies waste for easier tank emptying
- > 15 sachets

850-01074 THETFORD AQUA KEM GREEN ZIP BAG SACHETS

Water-soluble sachets for the waste-holding tank.

- > Easy to use: sachets completely dissolve in
- water
- > Septic tank safe (Test ISO 11734)
- > The right dose every time
- > Superior odor control with biological action
- > Liquefies waste for easier emptying
- > Reduces gas build-up
- > 12 sachets (12 x 42.5 gr.)







850-01076

THETFORD TOILET ADDITIVES

THETFORD AQUA KEM LAVENDER

Aqua Kem[®] Blue Lavender offers the trusted quality Aqua Kem[®] Blue with a fresh lavender scent. Like the Aqua Kem[®] Blue (no. 1 toilet additive for mobile toilets world wide), the Aqua Kem[®] Blue Lavender is a highly effective toilet fluid for the waste-holding tank, that offers the best performance for your Cassette- and portable toilet.



(1L) 850-01078

AQUA KEM BLUE LAVENDER

850-01078 AQUA KEM BLUE LAVENDER (2L)

THETFORD DUO TANK CLEANER CONCENTRATED

850-01079 THETFORD DUO TANK CLEANER CONCENTRATED 800ML

Concentrated periodical cleaner for the waste-holding tank and grey water tank.



Concentrated periodical cleaner that removes scale, encrusting and grease deposits from the waste-holding tank and grey water tank.

Why choose Thetford Dual Tank Cleaner?

- > Removes scale, encrusting and grease deposits
- > No scrubbing required!
- > Technical parts inside the tanks are cleaned as well
- > Prolongs the lifespan of the tanks
- > Convenient small bottle

Product Usage

- Use in the waste holding-tank
- 1. Add 200ml to the empty tank
- 2. Add 5L of luke warm water
- 3. Shake tank vigorousley.

Use in the grey water tank:

1. Add 600ml to the empty tank via the sink or shower drain.

- 2. Add 50L of luke warm water.
- 3. Drive with your RV for at least 1h, in order to cover all surfaces of the tank.

For both tanks: Empty after at least 16 hours at a designated location.

850-010809 THETFORD GREY WATER FRESH CONCENTRATED 800ML

Concentrated toilet fluid for the grey water tank Concentrated, strong, effective fluid which prevents nasty grey water smells coming from the drains.

Why choose Thetford Grey Water Fresh Concentrated? > Reduces deposit formation in the grey water tank

- Outstanding grey water odour control
- Keeps the grey water fresh and clean for longer
- > Odour free discharging of the grey water tank
- > Convenient small bottle.

For both tanks: Empty after at least 16 hours at a designated location.

850-02500 TOILET TISSUE

Fiamma soft tissue -made from pure watersoluble wadded cellulose, it won't clog up tanks or waste valves (6 rolls per pack)



10 70

850-02510 TST RV AND MARINE TOILET TISSUE

Fast dissolving, clog resistant toilet tissue is biodegradable and septic tank safe1 Ply / 4 rolls per bag, 280 sheets per roll.



850-02522 THETFORD AQUA SOFT 6/PK 2PLY TOILET TISSUE

A super soft toilet paper that quickly decomposes in your waste tank thus preventing clogging and damage to your waste tank. Each pack contains 6 rolls

- > Dissolves quickly
- > Prevents clogging
- > Easier to empty waste-holding tank
- > Prevents malfunctions or damage to the waste-holding tank
- > Super-soft toilet paper.



CASSETE TOILETS

THETFORD CASSETTES

The built-in Cassette Toilet consists of two parts: a permanently installed toilet and a removable waste-holding tank. A clever indicator lets you know when the tank needs to be emptied, and you can access and remove the tank through a small door (Service Door 3 - 850-01600 or 850-01601) on the outside of the vehicle. Choose from various models. All Thetford Cassette Toilets come with a 3 year warranty.

C402 - C

A bench model toilet with integrated water tank and electric flush. The C402 comes with a bigger 19.3Lt waste-holding tank with wheels, to allow for easy emptying.

Specifications

Dimensions: 512H x 670W x 400D (mm) Seating Height: 473mm Net Weight: 8.1kg Flushing System: Electric Capacity of Flush-Water Tank: 15L Capacity of Waste-Holding Tank: 19.3L (with wheels)

850-01412

C402-C CASSETTE TOILET WITH RIGHT HAND INTERNAL WATER SUPPLY

850-01422 C402-C CASSETTE TOILET WITH LEFT HAND INTERNAL WATER SUPPLY



THETFORD C220 SERIES

Based on the proven concept of the C200, the C220 is a compact Cassette Toilet with high quality functions and a completely new design. The C220 is everything you would expect from a Thetford toilet.

- > Waste-holding tank with wheels
- > User friendly controls
- > Waste-level indicator
- > Contemporary modern design
- > Larger tank (18L)
- > Easy upgrade to C263 Ceramic
- > Higher seating position
- > Larger, deeper bowl

850-90070N THETFORD C223CS SWIVEL TOILET 12VOLT NO DOOR

Specifications

Dimensions: 534 x 394x 580 mm Seating Height: 492 mm Net Weight: 7.2kg Flushing System: Electric Capacity of Waste Holding tank: 18L



850-01570

THETFORD CASSETTE TOILET SWIVEL HEAD WHITE ELECTRIC WITH DOOR C223-CS

Specifications

Dimensions: 534 x 394x 580 mm Seating Height: 492 mm Net Weight: 7.2kg Flushing System: Electric Capacity of Waste Holding tank: 18L



SECTION

850-90094N THETFORD C224 SWIVEL MANUAL TOILET WITH WATER DOOR & CASSETTE DOOR

Specifications Dimensions: 727 x 394 x 580mm Seating Height: 492 mm Net Weight: 8kg Flushing System: Manual Capacity of Waste Holding tank: 18L



850-90090N THETFORD C224CW SWIVEL TOILET (NO DOOR)



850-01591 C263-CS CASSETTE WITH CERAMIC BOWL (NO DOOR)

The C263-CS with full ceramic bowl is the top of the range in Cassette Toilets. It has a swivel bowl, electric flush and is connected to the central water tank of your vehicle. The waste-holding tank comes with wheels for easier emptying.



Specifications

Dimensions: 750H x 417W x 600D (mm) Seating Height: 479mm Net Weight: 17.5kg Flushing System: Electric Capacity of Flush-Water Tank: n/a Capacity of Waste-Holding Tank: 17.5L (with wheels)

Coast to Coast

coastrv.com.au



CASSETE TOILETS

850-90050N

THETFORD C260CS TOILET WITH LOW BACK (NO DOOR)

Similar to the C260 Ceramic toilet (previous) with the only difference being that the C260CS has a HD polyethylene toilet bowl making it very lightweight at 7.8kg. It too has an electric flushing system for your convenience and a waste holding tank on wheels. Its compact design allows for optimal use of space inside your RV, not to mention the 900 swivel capability.



Specifications Net Weight: 7.8kg

850-90060N THETFORD BRAVURA TOILET

Suitable for RV's that have a permanent waste-holding tank, the Bravura connects to your caravan's central waste tank. It has a single foot pedal flushing system with an extra deep bowl to ensure less splashing. The Bravura is easy to install and is lightweight.



Specifications

Dimensions: 454H x 421W x 531D (mm) Net Weight: 8.3kg

THETFORD C400 CASSETTES

6.0

The built-in Cassette Toilet consists of two parts: a permanently installed toilet and a removable wasteholding tank. A clever indicator lets you know when the tank needs to be emptied, and you can access and remove the tank through a small door on the outside of the vehicle.

- > Highest level of seating comfort on the market
- > Lightweight, high-quality, durable plastic
- > Quiet yet powerful flushing system with full bowl coverage
- > Homelike bowl in size and comfort
- > 3 year warranty

850-90022N THETFORD C400 TOILET LEFT HAND **NO DOOR INCLUDED**

850-99991 THETFORD C400 LEFT HAND NEW TOILET **KIT WITH DOOR**

850-90032N THETFORD C400 TOILET RIGHT HAND NO DOOR INCLUDED

850-99990 **THETFORD C400 RIGHT HAND TOILET KIT WITH DOOR**

850-93012 THETFORD SPARE CASSETTE **C223 OUTSIDE VENT**



THETFORD ACCESSORIES

850-01592

CASSETTE (ONLY) TO SUIT THETFORD C250 AND C263



850-93000

C200 SWIVEL

THETFORD L/H HOLDING TANK T/S **C2 CASSETTE ELECTRIC TOILET**



850-93002 THETFORD R/H HOLDING TANK **T/S C2 CASSETTE ELECTRIC** TOILET

850-93004 THETFORD HOLDING TANK T/S



850-93008 THETFORD C220 SPARE **CASSETTE ONLY**



Your Caravan Store with MORE !!

THETFORD TOILET SPARES



850-01624 LEFT-HAND HOLDING TANK

850-01626

850-01594

850-01600

850-01601

850-01604

DRAIN CAP FOR C2

CASETTE (WHITE)

TO SUIT C250

TO SUIT C400 TOILET Convenient wheels and remarkable mechanisms for easy cleaning and maintenance (19.3L capacity)

RIGHT-HAND HOLDING TANK TO SUIT C400 TOILET

THETFORD CERAMIC SEAT AND LID

SERVICE DOOR TO SUIT THETFORD

SERVICE DOOR (#3) TO SUIT

THETFORD CASETTE (BLACK)

With a pushbutton latch and lock.



850-01608 THETFORD C200 BLADE OPENER (YELLOW)





850-01610 WHITE SEAT AND LID ASSEMBLY (TO SUIT C2 CASSETTE TOILET)



850-01614 WHITE SEAT AND LID ASSEMBLY FOR C400



850-01616 WHITE SEAT AND LID ASSEMBLY FOR C200



850-01719 THETFORD HOLDING TANK MECHANISM FOR C250



850-01638 RIGHT-HAND SLIDE ASSEMBLY FOR C400 HOLDING TANK



850-01606 SLIDING COVER FOR C2, C200 AND C400 HOLDING TANKS



850-01640 LEFT-HAND SLIDE ASSEMBLY FOR C400 HOLDING TANK









THETFORD TOILET SPARES

850-01644

THETFORD SC234 VENT BUTTON YELLOW FOR C200







850-01652 LIP SEAL OLD TYPE (PRE JUNE 2000)



850-01654 LIP SEAL NEW TYPE (AFTER JULY 2000)



850-01656 PUMP TO SUIT C2/C402 CASSETTE TOILET



850-01660 THETFORD YELLOW DUMP CAP



850-01668 THETFORD CONTROL PANEL/ LEVEL INDICATOR FOR C400. 3232062



850-01751 THETFORD ZADI KEY ONLY

Please note that the barrel is sold separately. Once the keys have been purchased, please contact your local Coast team to order the corresponding barrel.



850-01019 THETFORD HOLD DOWN KIT PORTA POTTI EXCELLENCE & 565P

850-01708 THETFORD HOLD DOWN KIT BASE FOR PORTA POTTIE

THETFORD FRESH-UP SETS

The toilet Fresh-Up Set is a simple and economic way to make a used Cassette Toilet as good as new. The set includes a waste-holding tank with a toilet seat and cover, along with the free toilet fluids to freshen up the toilet. You only pay for the



waste-holding tank! The toilet Fresh-Up Set is available for Cassette Toilets C2/C3/C4*, C200, C400* and C250. Need an additional waste-holding tank for longer trips? Even then the toilet Fresh-Up Set is a perfect solution. * for left and right models.

850-92134 C200 FRESH-UP SET

850-92130 C2/C3/C4 FRESH-UP SET FOR LH MODELS

850-92132 C2/C3/C4 FRESH-UP SET FOR RH MODELS

850-92138 C250/C260 FRESH-UP SET

VALTERRA SEWER HOSES

850-01808 VALTERRA 3" X 10' QUICK DRAIN SEWER HOSE BLUE BOXED



850-01826

VALTERRA 3" X 20' QUICK DRAIN SEWER HOSE BLUE BOXED



VALTERRA SEWER VALVES

850-01904 VALTERRA T18 TWIN SEWER VALVE 3" AND 1-1/2"



850-01906 VALTERRA T80 DOUBLE ROTATING VALVE ASSY 3" AND 1-1/2"



Your Caravan Store with MORE !!

SEWER FITTINGS

VALTERRA SEWER FITTINGS AND HOSE CONNECTORS

850-01950 SLIP HUB 3



850-01952 SPIGOT FLANGE 3



850-01954 VALTERRA F02-2028 3"BAYONET FITTING LUGS X 3" HOSE



850-01956 VALTERRA T1024 3" STRAIGHT ADAPTER (HOOKS X 3" HOSE)



850-01958 VALTERRA T1020 3" ENDCAP WITH BAYONET HOOKS



850-01960 BAYONET END W/FLANGE 3



850-01964 VALTERRA E-Z THREADED STRAIGHT HOSE ADAPTER (F02-3101)

Adapts hose to valve and is self threading, no hose clamps required, works with right-hand or left-hand coiled hose.



Coast to Coast

850-01966 VALTERRA REP SEALFOR E-Z (F02-3104VP)



SECTION

850-01970 VALTERRA F02-3108 E-Z COUPLER BAYONET FITTING

850-01984 VALTERRA CP 1003VP 3" SEWER SLIDE VALVE



CAMCO SEWER FITTINGS

850-02100 SLIP ON RV STRAIGHT SEWER HOSE ADAPTOR



850-02110 SLIP ON RV INTERNAL SEWER HOSE COUPLER



850-02120 RV TWIST CONNECT KIT Connect two hoses quickly for added length, suitable for 3" (76.2mm) sewer hoses.



850-02130 RV 45° SEWER HOSE ADAPTOR



coastrv.com.au



SEWER FITTINGS

850-02140 **RV STRAIGHT SEWER HOSE** ADAPTOR




850-02150 **RV SEWER HOSE CAP**



CAMCO STANDARD SEWER HOSES

Created for the occasional RVer.

850-02300 **STANDARD 10FT (3M) RV SEWER** HOSE



- > compresses to 15.5" (39cm)
- > 7.6cm diameter
- > Comes boxed

850-02310 **STANDARD 20FT (6M) RV SEWER** HOSE

- > 12mils of black HTS vinyl
- > 7.6cm diameter > Comes boxed

CAMCO HEAVY DUTY SEWER HOSES

Created for the seasoned RVer who makes weekend trips during the season.

850-02350 HEAVY DUTY 10FT (3M) RV **SEWER HOSE**

- > Made of brown HTS vinyl
- > 7.6cm diameter
- > Comes boxed



850-02360 STANDARD 20FT (6M) RV **SEWER HOSE**

- > Made of brown HTS vinyl
- > 7.6cm diameter
- Comes boxed



850-02362

- > Assembled kit is 3 feet long extended; 19 inches compressed
- > Includes 90 degree translucent elbow with bayonet swivel fitting

CAMCO RHINOFLEX 90°

- > Fittings provide a secure, odor tight connection
- Includes 1 storage cap

850-02364 **CAMCO RHINOFLEX 90° TOTE TANK FITTING**

Designed for use with RV Tote Tanks

- > Low profile 90° elbow for maximum
- drainage
- > Two swivel bayonet ends
- > Odor tight connection
- > UV stabilized resin

850-02366

CAMCO RHINOFLEX SWIVEL WRENCH SET

Provides leverage for loosening and tightening swivel fittinas

- > Compatible with Rhino Revolution
- > Easy Slip and many other bayonet and lug fittings
- > Lightweight and durable
- > Ergonomic design
- > Set of 2

850-02368 **REVOLUTION RV SWIVEL** HOSE KIT 3" X 20"

Kit is the complete hose kit that comes with everything you need for a guick, reliable hook-up. Features new pre-attached fittings that rotate 360 degrees. Includes two 10 lb heavy duty vinyl sewer hoses



with pre-attached swivel lug and swivel bayonet fittings and 4 storage caps. Other features include translucent elbow and wire guards to protect your hands. Patent pending. Also available: 10' Extension with pre-attached swivel lug and swivel bayonet fittings.









TOILET ACCESSORIES

850-02820

850-02370 EASY SLIP RV SEWER KIT 3" X 10'

This complete sewer kit comes assembled with everything you'll need for a quick, reliable sewer hook up. Nonrestrictive for free flow and faster



dumping. Includes 10' HTS sewer hose, Easy Slip bayonet straight hose adapter and Easy Slip sewer elbow with 4-in-1 adapter.

850-02374 CAMCO EASY SLIP 4-1 SEWER ADAPTOR

Easy Slip 4-in-1 Sewer Adapter with Elbow Connects hose to dump station. The elbow's tapered end accepts all 3" hoses and slipover fittings. Adapter fits into 3" slip or 3", 3-1/2" and 4" threaded pipe. Larger inside diameter allows for faster dumping. Elbow separates from adapter for storage in bumper.



800-01592 FIAMMA ROLL-TANK 40 F - 40L WATER TANK (BLUE)



850-02600

FIAMMA 40LT PORTABLE WASTE TANK A 40Lt waste tank with level indicator and air release valve. Comes with a 45° angle adaptor to assist with emptying.

Specifications

Weight: 3.9kg



holding ta

holding tank and remove waste from tank walls in less than 24 hours. Simply flush one drop-in per 150 liters of holding tank capacity down your RV toilet and fill 3/4 of the way with water, then let the drop-in do the rest of the work. Regular cleaning of your holding tank helps sensors function efficiently and keep unwanted smells at bay. The easy to use drop-in is pre-measured and safe for

CAMCO RHINO HOLDING TANK

A powerful enzyme that helps clean your

CLEANER - 6 PER BAG



SECTION

septic tanks. For best results, use one drop-in every three months.

850-02694 FIAMMA ADAPTER FLAN For Valve for Roll Tanks.



850-02695 FIAMMA OUTLET For Roll-Tank 40W



850-02697 FIAMMA FLOAT For 40L Waste Roll Tank



850-02698 FIAMMA TERMINATION CAP AND SMALL TUBE TANK

To Suit 40L Waste Tank.

850-02699 FIAMMA 3" TERMINATION CAP For 40L Portable Waste Tank









CARAVAN LOO TREATMENT

CAMCO CARAVAN LOO DROP INS

Camco Caravan Loo Treatment Drop-Ins help control unwanted odors in your waste water holding tank. The easy to use Drop-Ins contain a special and ultra-concentrated formula that helps digest waste, and a blend of fantastic-scented surfactant oils that trap unwanted odors in your tank, making your camping experience more enjoyable. The Drop-Ins are RV and marine approved and safe for all waste holding tanks-they're even great for portable camping toilets! Each bag comes with 15 Drop-Ins.

- > Ultra-concentrated formula, just one sachet treats up to 25L
- > Eliminates odors and lubricates sensors in the RV holding tank
- > RV and marine approved
- > Safe for all waste holding tanks
- > New Lavender scent
- > Easy to use Drop-Ins, 15/bag

850-02830 FRESH SCENT DROP INS



850-02832 LAVENDER SCENT DROP INS



CAMCO CARAVAN LOO LIQUID

Camco Caravan Loo Treatment helps control unwanted odors in your waste water holding tank. The easy to use liquid contain a special and ultraconcentrated formula that helps digest waste, and a blend of fantasticscented surfactant oils that trap unwanted odors in your tank, making your camping experience more enjoyable. The liquids are RV and marine approved and safe for all waste holding tanks-they're even great for portable camping toilets!

- > Ultra-concentrated formula, just 20ml treats up to 10L
- > Eliminates odors and lubricates sensorsin the RV holding tank
- > RV and marine approved
- > Safe for all waste holding tanks
- > New Lavender scent
- > 1.89L bottle
- > Friendly to the environment
- > Easy to use
- > Formulated for Australian conditions

850-02840 FRESH SCENT LIQUID 1.89L



850-02842 LAVENDER SCENT LIQUID 1.89L



850-02834 PURE RAIN SCENT DROP INS



850-02844 PURE RAIN SCENT LIQUID 1.89L



Your Caravan Store with MORE !!

TOILET ACCESSORIES

ODOUR B GONE DEODORISERS

Odour-B-Gone is a tablet form of compressed per-oxy salts; it contains no fillers i.e. it is made of 100% active ingredients. The tablets slowly dissolve in the holding/ waste tank of the portable toilet over a 7 day period, releasing hydrogen peroxide which is known for effective bleaching, deodorising and sanitising.

850-04052 ODOUR B GONE RV TOILET DISK - 40PK



850-04058 ODOUR B GONE SLOW RELEASE MINI OXYGEN DISINFECTANT TABLETS. GREEN 2G - 10 PK

CASSETTE TOILETS : Simply drop 1 x 8 gram Blue tablet into the bottom cassette with half cup water, lasting up to 4 Days usage. The tablet will break down the matter including the paper very quickly. There are 2 size pouches, 50 x 8gram tablets (blue) & 25 x 8gram tablets both include 10 x 2gram. Mini oxygen tabs for use in a spray bottle.

The 2 gram Mini Tab (green) is used in a spray

bottle, simply drop into a 400 mil bottle with cup hot water & top up with cold water, give it a shake and is ready for use. You do not have to wait till the mini tab fully dissolves. We use the spray bottle for the bowl & seat, which only takes seconds & in the heat perhaps spray the bowl 3 times a day. By spraying it is killing the bad bacteria & any odour, it is good to open the slide when spraying to allow entry into the bottom cassette. (You do not have to wait for the Mini Tab to fully dissolve, just use it!)

Use any toilet paper & if it is not breaking down use more flushing water.

850-04060

ODOUR B GONE FAST RV TOILET DISK. WHITE 30G - 20PK (PLUS 10X2G MINI 0XYGEN TABS)

HOLDING TANKS: - Depending on the size of the tank I recommend using 1 x 30 gram tablet (white) for 7 days usage , add more as required. The tablet is similar to the 8 gram but more economical for such tanks. If you have a boat/yacht etc sea water can be used



SECTION

and with a Masurator suggest crush the tablet install pieces to prevent from jamming. If you have the small bottle Mini tabs enclosed in your packaging I suggest use the same method as shown above for the bowl & seat.

The Mini Oxygen Tab in a spray bottle lasts around 3 weeks can be used in the kitchen, Bathroom on bench tops etc and has NO perfume. (You do not have to wait for the Mini Tab to fully dissolve, just use it!)

GREY WATER: I recommend using the 30 gram tablet can be placed on the far corner of the shower base , this will clean out the pipe lines leading to the tank, also can be placed directly into the tank.

ODOUR B GONE PLUS - RV TOILET TABLETS

CASSETTE TOILETS : Simply drop 1 x 8 gram Blue tablet into the bottom cassette with half cup water, lasting up to 4 Days usage. The tablet will break down the matter including the paper very quickly.. Mini oxygen tabs for use in a spray bottle.



The 2 gram Mini Tab (green) is used in a spray bottle, simply drop into a 400 mil bottle with cup hot water & top up with cold water, give it

a shake and is ready for use. You do not have to wait till the mini tab fully dissolves. We use the spray bottle for the bowl & seat, which only takes seconds & in the heat perhaps spray the bowl 3 times a day. By spraying it is killing the bad bacteria & any odour, it is good to open the slide when spraying to allow entry into the bottom cassette. (You do not have to wait for the Mini Tab to fully dissolve, just use it!)

Use any toilet paper & if it is not breaking down use more flushing water.

850-04062

ODOUR B GONE PLUS - RV TOILET TABLETS BLUE 8G - 50 PACK (PLUS 10X2G MINI 0XYGEN TABS)

850-04064 ODOUR B GONE PLUS - RV TOILET TABLETS. BLUE 8G - 25 PACK (PLUS 10X2G MINI 0XYGEN TABS)





TOILET ACCESSORIES

850-04066

ODOUR B GONE PLUS - RV TOILET TABLETS. BLUE 8G - 10 PACK

CASSETTE TOILETS : Simply drop 1 x 8 gram Blue tablet into the bottom cassette with half cup water, lasting up to 4 Days usage. The tablet will break down the matter including the paper very quickly.



Use any toilet paper & if it is not breaking down use more flushing water.

850-04102 HAPPY BOWL TOILET BOWL LINERS - 50 PER PK

No fuss, no brush! Happy Bowl liners are designed specifically for caravan and motorhome toilets and porta potties.



These bio-degradable toilet bowl liners are hygenic, eliminate toilet brushes, minimize water usage and keep your bowl sparkling clean and streak free.

Safe for septic tanks! (50 per box)







NOTES

-		
-		

SECTION 8

TV EQUIPMENT (Product Group - 900)

Winegard Antenna and Spares	304 - 307
Antennatek Spare Parts	308 - 309
Foldaway Antenna and Accessories	309
Happy Wanderer Antenna and Spares	309 - 310
Signal Boosters	310
Furrion Visions	311
Reversing Cameras	311 - 314
Sphere™ Entertainment	315 - 317
Sphere™ Cables and TV Fittings	318 - 319
Sphere™ Satellite	321 - 322
Sphere Wifi Routers	323
Fusion Entertainment	324
Furrion Audio/Visual Entertainment	325 - 328

WATER HEATERS (Product Group - 950)

Suburban HWS Range	329 - 332
HWS Maintenance Accessories	333 - 335
Suburban Nautilus HWS and Accessories	336 - 339





WINEGARD SENSAR HV ANTENNA



Catch all of your favourite TV shows on your next RV adventure with the Winegard Sensar HV Antenna. This revolutionary bi-directional antenna receives both horizontal and vertical signals, allowing you to pick up a wider range of free-to-air channels on your RV's TV. Made in the USA, this robust antenna receives analogue, SD and HD signals. Never miss out on the footy grand final again - enquire about a Winegard Sensar HV today!

900-00050 (BULK PACK) WINEGARD SENSAR HV ANTENNA

A new and innovative antenna that receives both horizontal and vertical digital signals allowing for reception in more areas. It features two independently amplified antennas to deliver maximum digital VHF/ UHF programming. Made in the USA, this bidirectional antenna receives analogue as well as standard and HD digital signals and has been designed to fit roofs from 2.5cm -12cm thick. The OEM pack contains x4 Sensar HV Antenna kits which include: antennas mounted on the reliable crank-up lift turret assembly, a white on/ off power supply switch, hardware, 6.1mt coax cable and a 139.7cm coax cable. RCM certified. The Winegard Sensar HV comes with a 1 year limited warranty, covered by Coast.

Specifications 4G Filter Range: 144km Operating Voltage: 12V DC Operating Dimensions: 43.2W x 116H (cm) Stowed Dimensions: 125.3L x 11.2H (cm) Weight: 3.13kg



900-00060 (SINGLE BOX) WINEGARD SENSAR HV ANTENNA

Has all the same features as the OEM pack (i.e. comes with complete antenna/ lift assembly, white on/ off wall plate and power supply switch, coax cables and mounting hardware) except that it is sold singularly.



Your Caravan Store with MORE !!

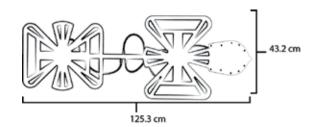


900-00070

WINEGARD SENSAR HV ANTENNA RETROFIT KIT (WITH HEAD AND MAST)

This allows you to replace the amplified head on an existing Winegard antenna with the Sensar HV bidirectional head.* It can also be used to replace the heads on Antennatek antennas as the old elevating gear can be used.

* Please check the roof clearance prior to purchasing the Sensar HV Retrofit Kit (refer to diagram, showing minimum roof top space required)



900-00360 WINEGARD WHITE 12V POWER SUPPLY (FOR TV ANTENNA)

A replacement part for a standard Winegard kit (i.e. a Winegard without a Sensar Pro).



900-00364 WINEGARD WHITE 2ND TV WALL PLATE

WINEGARD WHITE 2ND TV WALL PLATE ONLY

A convenient TV outlet with 75ohm coax cable input and output. It has a (+) 12V DC receptacle and easily surface mounts onto a wall.



WINEGARD RVH 3095 SENSAR RV TV ANTENNA W/POWER SUPPLY

900-00010 RV-3095 ANTENNA

The Sensar RV-3095 antenna has a built in amplifier and unique circuitry that gives you clear VHF/ UHF reception wherever you park your RV. Easy to install, and is bidirectional and corrosion resistant. Digital ready when combined with digital off-air tuner or HD digital television.



900-00014 (BULK PACK) WINEGARD ANTENNA

Winegard antenna same features as RV3095 supplied in bulk pack (Sold in packs of 4). Digital ready when combined with digital off-air tuner or HD digital television. Full range of spare parts available from any Coast branch.



900-00372 WINEGARD SENSAR PRO

Designed, built and hand tested in the USA, the Sensar Pro allows you to find the highest signal strength and thus watch TV. It has an adjustable amplifier which provides up to 10dB for increased performance if needed.



Specifications

Dimensions (cm): 11.4H x 7W x 1.9D Weight (g): 81.6 Cables/Outputs included: Antenna IN, Cable IN, TV1 OUT and TV2 OUT

900-00400 WINEGARD DIRECTIONAL HANDLE EXTENSION

Used to extend the directional handle on leisure vehicles with a thicker roof. Roof thickness in excess of 4.75" (120.65mm) and up to 7" (177.8mm) would require



an extension. (The handle and extension should be glued together after checking that you have the correct handle. The handle will not work properly if it is not glued together.)

900-00410 WINEGARD WINGMAN

This lightweight attachment (suitable for Winegard antennae only) attaches to the Sensar head and increases the digital UHF reception by up to 100%. Available in white, it acts as a digital booster. There are no wires to connect and no tools required for installation.



The Wingman allows you to improve your Winegard Sensar's performance, enabling you to enjoy more free-to-air HD channels as it is optimised for digital and HD programming. The elements are powder coated to protect against the elements and rust.

Note: The Wingman helps with UHF channels only and must be installed facing forward.

Specifications Dimensions: 419.1W x 355.6D x 35.6H (mm) Weight: 0.45kg





900-00422 RD 55" COAX ASSEMBLY FOR THE H/V ANTENNA



WINEGARD SPARES

900-00260

900-00300

69-200

900-00340

900-00350

900-00380

900-00400

0





900-00202 (27" Tube)


900-00150

900-00190

900-00190

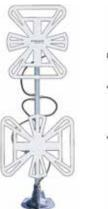
1	faseroly w'
	Have History Fat History W Beg
	900-00220

1 Carrier



SENSAR HV SPARE PARTS

	900-00150			900-00340)
	RP-0154: Boot		RP-265	8: Nylon Bearing (fo	
Ú.	Part Description	Quantity		Part Description	Quantity
	Boot (light grav)	1	0	Nylon Beering	1
				900-00190	
	900-00230		R	P-3000: Elevation G	ear
-				Part Description	Quantity
HP-2	1949: Gear Housing As	Quantity		Elevation Gear	1
: 🗈 :	Part Description Gear Housing	duantity			
·	Pin	2			
9	Nylon Nut	2		900-00260	
- ÷-	Nylon Bearing	· ·		RP-3523: Base Plat	-
	(for geer housing)	1	Ada 1	Part Description Base Plate	Quantity 1
0	E-Clip	2	690	Mounting Screw	1
	Q-Ring	- <u>i</u> -	1	Light Gray Boot	1
	Nylon Beering			Cifer only poor	
	(for base plate)	1		900-00350	
	(for base plate)			900-00350	te)
				Part Description	te)
RP	900-00220		<u> </u>	8P-6795: Crank (Whi	(0) Quantit
RP.			<u> </u>	Part Description Crank (white)	(C) Quantit 1
	900-00220	Cuantity	<u> </u>	Part Description Crank (white) 900-00300	Duantity Quantity 1
	900-00220 1000 Worm Gear Ass Part Description	Cuantity	<u> </u>	Period Crank (White Part Description Crank (white) 900-00300 thorne Handle & Chil	Duantity Quantity 1
B	900-00220 4000 Worm Gear Ass Part Description Warm Gear	dunibly Quantity		Part Description Crank (white) 900-00300 Com Lints 3 Com Part Description	Usertit 1 1 0 20 20 20 20
87	900-00220 40004 Worm Char Ass Part Description Worm Gear Plug	Ouantity 1 1		Part Description Crank (white) 900-00300 tional Hastin & Call Part Description Spring	Countity Ouentity 1 20 Pitter (W Quantity 1
	900-00220 40004 Worm Char Ass Part Description Worm Gear Plug	Ouantity 1 1		Part Description Crank (white) 9000-003000 ctional Nancia & Chill Part Description Spring Decal	Overtit Overtit 1 De Pitter (1) 1 1
	900-00220 40004 Worm Char Ass Part Description Worm Gear Plug	Ouantity 1 1		Part Description Crank (white) 900-003000 titerni Handin & Chill Part Description Spring Decal Colling Plase (white)	Countity Ouentity 1 20 Pitter (W Quantity 1
	900-00220 fotod Worm CharAss Part Description Warm Gear Pug Manual	Ouantity 1 1		Part Description Crank (white) 900-003000 contribution of Contribution Part Description Spring Decal Caling Pate (white) Directional Handle	Overtit Overtit 1 De Pitter (1) 1 1
<u> </u>	900-00220 1000 Worm Gree Asi Part Description Worn Gear Pag Manual 900-00070	Gestally Quantity 1 R 1 R		Part Description Crank (white) 900-003000 titerni Handin & Chill Part Description Spring Decal Colling Plase (white)	Usertity 1 1 ng Kitte (W Quantity 1 1 1
<u> </u>	900-00220 4000 Werm Gran Asi Part Description Worm Geer Pag Menuel 900-00070 ENVA Restole for these	desibly Oceantity 1 8 1 8 1 9 1 9 1 9 1 9 1 9 1 9 1 9 1 9 1 9 1 9		Part Description Crank (white) 900-003000 Electric Lance J. Co. Part Description Spring Decal Colling Plate (white) Directional Handle (White)	0uantity 1 20 2000 EW Quantity 1 1 1 1 4
<u> </u>	900-00220 1000 Worm Gree Asi Part Description Worn Gear Pag Manual 900-00070	Ouantity 1 R 1 R 1 1 1 1 1 1 1 0 0 0 0 0 0 0 0 0 0 0 0 0		AvidS Crimits (With Part Description Crank (white) Orack (white) Oracle (white) Part Description Spring Decal Colling Pate (white) Directional Handle (White) Screw	Usertity 1 1 0 2010 W Ouantity 1 1 1 1
<u> </u>	900-00220 4000 Werns Geter Ass Part Description Pug Marcual 900-00070 911V A Rescription	desibly Oceantity 1 8 1 8 1 9 1 9 1 9 1 9 1 9 1 9 1 9 1 9 1 9 1 9		Part Description Crank (white) 900-003000 Storn Linnicis Con- Part Description Spring Decal Colling Plate (white) Circuit (white) Screw Elex-Shut & Worn	0uantity 1 20 2000 EW Quantity 1 1 1 1 4
<u> </u>	900-00220 1000 Worm Great Ass Part Description Worn Gear Pag Manual 900-00070 SHVV Resolut Xin Bits Part Description Antenna Detal (CC-394V Manual	Ouantity 1 R 1 R 1 1 1 1 1 1 1 0 0 0 0 0 0 0 0 0 0 0 0 0		22/5/52/cmit 4/Mit Part Description Oranit (Initial 9000-003000 cicrone Instein 4 Color Spring Decal Calling Prins (Initial Oranit Color Spring Decal Calling Prins (Initial White) Screw Ever Shut & Worn Gaer Rept. Menual	Countity 1 22 Minute fui Guantity 1 1 1 1 1 1 1
<u> </u>	900-00220 1000 Werm Gebr Ass Part Description Menual 900-00070 SITVA Reservice Sci Electronic Part Description Antenno Decal	d Only) Outwrity 1 1 1 Countrity Outwrity 1		Part Description Crank (white) 900-003000 Storn Linnicis Con- Part Description Spring Decal Colling Plate (white) Circuit (white) Screw Elex-Shut & Worn	Countity 1 22 Minute fui Guantity 1 1 1 1 1 1 1
<u> </u>	900-00220 1000 Worm Great Ass Part Description Worn Gear Pag Manual 900-00070 SHVV Resolut Xin Bits Part Description Antenna Detal (CC-394V Manual	duantity 1 F 1 F 1 Colly Countity 1		Server Construction Server Construction Part Description Drank (while) Drank (while) Server Server	Countity 1 22 Minute fui Guantity 1 1 1 1 1 1 1



900-00392 WINEGARD 4 CABLE ENTRY PLATE



900-00394 WINEGARD 2 CABLE ENRTY PLATE Weatherproof entry for multi-conductor cable, to be used with dual coax systems.



Your Caravan Store with MORE !!



900-04156 CABLE ENTRY PLATE FOR WINEGARD SATELLITE DISH

900-07318 **FREEVIEW DECORDER** WITH CARD READER

The smallest, most powerful high definition free to air satellite



receiver available on the market. Can be used either horizontally or vertically. USB2 port to

attach USB hard drives etc. for updating firmware, channels lists and also recording and pausing live TV.

Built in Infra-Red sensor, allows the box to be hidden in a cupboard and just point the remote at the remote sensor to change channels and volume.

Ideal for the motorhome/caravan etc.

- > No tuning required
- > Factory set for 10750 LNB
- > Full instruction manual
- > Fully upgradable via software
- > Dimensions: 162W X 115D X 30H (mm)
- > Weight: 200 gm.

TELESAT HD TVS WITH FREEVIEW

Designed specifically for New Zealand, these TVs feature a built-in DVD player, DVB-S2 and DVB-T tuners, a CI slot for a Skycard adaptor and numerous inputs including: USB, SD, AV, HDMI and headphone.



Specifications

Tuner Type: DVB-S/ DVB-S2 and DVB-T/ MPEG2/ MPEG4 (H.264) Common Interface Support: x1 CI slot (certain cards only) EPG: Full 70day EIT EPG for Freeview Software Support Update: USB Remote Control: Yes (included) Power: 12V/240V (Adaptors included) Warranty: 2 Years

900-07400 **19" HD TV/DVD TELESAT WITH FREEVIEW**

900-07402 24" HD TV/DVD TELESAT WITH FREEVIEW

900-30010 24" TELESAT SMART TV



SPARE PARTS AVAILABLE TO SUIT WINEGARD **DS5 CRANK UP SATELLITE**

900-07106 **DIGITAL WALL PLATE DISPLAY**



SECTION

900-07114

CRANK HANDLE KIT



900-07112



DIRECTIONAL HANDLE KIT





900-07110 46CM REFLECTOR FOR RP-35RM



900-07118 WORM GEAR ONLY FOR RP-4400



900-07130 WINEGARD ELEVATING GEAR ONLY



900-07132 WINEGARD SAT DISH WIRING HARNESS



900-07134 WINEGARD HARDWARE PKG FOR ANTENNA TURRET



900-07200 TRIAX 10750 SINGLE LNB FOR WINEGARD DS5



900-07202 LNB HOLDER ONLY FOR WINEGARD DS5





900-01102 ANTENNATEK AMPLIFIED HEAD SERIES 550



900-01114 ANTENNATEK POWER SUPPLY 12V W/3 TV OUTLETS



900-01122 ANTENNATEK ALUMINIUM GEAR HOUSING FOR 350



900-01124 ANTENNATEK 7/8 HEX NYLON PLUG FOR GEAR HOUSING



900-01140 ANTENNATEK GEAR REPLACEMENT KIT C/W WORM GEAR & ELEV SHAFT



900-01142 ANTENNATEK 350 ELEVATING SHAFT ASSY



Your Caravan Store with MORE !!



900-01150 ANTENNATEK ELEVATING HANDLE ASSY



900-01160 ANTENNATEK ROTATION HANDLE



900-01162 ANTENNATEK SPRING FOR ROTATION HANDLE



900-01170 ANTENNATEK LARGE O-RING 1"



900-01190 ANTENNATEK BASE PLATE



900-01260 ANTENNATEK DIRECTIONAL HANDLE KIT



FOLD AWAY ANTENNA

900-02350 STANDARD CARAVAN TV ANTENNA

Digital ready when combined with a digital TV and set top box. Comes with 4m of cable.



900-02352

LARGE CARAVAN TV ANTENNA Digital ready when combined with a digital offair tuner and HD TV. Comes with 6m of cable.



900-02374 FOLDAWAY DIRECT CONNECTOR

Direct Connector - Enables the antenna to be plugged directly into your TV, thus ending corroded/dusty and worn out connections. It is simple to use and stops signal-sapping joins, which can result in signal drop outs.

900-02376 MOUNTING KIT Includes top clip, bottom bracket and required screws.



900-02377 MOUNTING KIT TOP CLIP ONLY Includes x1 top clip and x2 screws



HAPPY WANDERER MASTS

900-02382

MULTIFIT BRACKET AND MAST

Suitable for use with the DT8 Dual Loop antenna range and Stand "T" antenna head. It can be fitted to your RV in a permanent or temporary manner. The permanent option fits all types of RVs including pop tops, caravans, motorhomes, slide-ons and campers. The temporary option fits pop top vans and campers with side travel clamps fitted (the clamps are used when the roof is raised). The mast is 1.4m in length (supplied as x2 70cm lengths that can be joined together via a coupling).



900-02384

EXTENSION MAST (0.7M) AND COUPLING

Used in conjunction with part #900-02382, the extension mast is available for campervans with high lifting rooves.





900-02388 HAPPY WANDERER THRU-VAN-WALL COAX CABLE CONNECTION

A waterproof, permanent solution to trailing TV antenna cables around your caravan. Made in Australia, it is ideal for use with digital set top boxes, Happy Wanderer Antennae and signal boosters as well as other branded antennae. It is adjustable to suit RV wall thicknesses from 22-35mm. Comes with rubber caps to keep out moisture.



900-02390 HAPPY WANDERER T-BAR ANTENNA

Simple to erect and stow away, the T-Bar Antenna tunes into both horizontal and vertical signals. It picks up UHF/VHF, FM Radio and digital signals and can be used in conjunction with the Signal Booster.

900-02396 PART A MULTI FIT BRACKET ONLY FOR HAPPY WANDER




900-02398 PART B MULTI FIT BRACKET ONLY FOR HAPPY WANDER



900-02403 HAPPY WANDERER DT-8 MARK 3 ANTENNA

The happy viewing continues with the improved DT-8 Mark 3 antenna. It now features an integrated diplexer which means it can combine UHF and VHF signals. The Tapered Loop Technology provides the Mark 3 with a generous beam width of 70 degrees. It is now much easier to set up and the cables cannot be fitted the wrong way. Made from UPVC plastic, the Mark 3 receives low powered DTV stations, as well as HD digital horizontal and vertical signals. It comes with a digital Thru-Van-



Wall kit, all cabling (which are RG6 compression with non-corrosive plugs) and a zippered carry bag. Happy Wanderer offer a 5 year warranty on the Mark 3. Note: Brackets and masts are sold separately. You will need to retune your RV TV to suit each locations' reception.

Specifications

VHF MHz: channel 6-12 UHF MHz: channel 28-69 Max Gain: 10.4dBi (UHF), 3.1dBi (VHF) Dimensions (mm): 500H x 295W x 165D (with antenna rods not extended)

900-02408 SIGNAL BOOSTER AND POWER PACK (240)/ 1

POWER PACK (240V/ 12V COMBINATION)

It has a masthead type booster for use inside your RV. A 12V cable is included for use with a 12V power supply and the booster can be bypassed if it is not required. VHF max 15dB and UHF max 24dB gain.



900-02410 EASY-TUNE

Easy-Tune is a combined signal finder and amplifier booster. Plug your antenna into the Easy-Tune and use it to show which direction the strongest signal is coming from. Then using the handy LED indicators, the



amplifier gain can be adjusted to fine tune your TV. The Easy-Tune can be permanently fixed inside your RV (perhaps inside a storage compartment). It is designed to show the presence and signal of digital or analogue TV signals and is also able to boost the received signal and distribute it to 2 outlets.

Note: you should never connect 240V AC (mains voltage) directly to the Easy-Tune.

Specifications

Operating Voltage: 10.5 - 28V DC, 250mA max Outlets: 2 Variable Gain: 5 - 19dB Dimensions: 16.5W x 5.5D x 2.7H (cm) Weight: 125g

900-02602

TELESCOPIC CLAMP A frame clamp for telescopic pole



Your Caravan Store with MORE !!

REVERSING CAMERAS



FURRION VISION S REAR-VISION CAMERA & DISPLAY KIT

New from Furrion, the Vision S wireless reversing camera is a highperformance vehicle observation system designed for the road as much as it was for the campsite! From reversing to changing lanes this wireless camera kit keeps an eye out for your RV!

The rear-vision cameras give you a full range of view on a mountable touch screen monitor for smoother mobility while you're travelling or reversing your RV or caravan.





- > Observation systems are wireless with high-resolution touch screen monitors that can show up to four different camera images.
- > IP65 waterproof cameras
- > Rear assist reversing lines
- > 2.4GHz wireless communication digitally locks to the camera system for minimal interference.
- > Cameras offers 120-degree viewing angle, with infrared night vision.
- > The monitor can be mounted with the included windshield or universal surface mount.
- > 5" and 7" touch screen anti-glare monitors with rear assist marker lines.

900-02900 FURRION VISION S REAR-VISION CAMERA & 7" **DISPLAY KIT**

900-02902

FURRION VISION S REAR-VISION CAMERA & 5" **DISPLAY KIT**

FURRION VISION S 2X SIDE CAMERAS WITH LIGHTLESS BRACKETS

Optional side camera kit for the Furrion Vision S system to provide side vision on the caravan.

Features

- > Optimal viewing angle
- > Infrared night vision
- > 720x480
- > Camera resolution
- > Intelligent IR cut filter
- > Motion detect
- > Waterproof ip65
- > Blind spot turn signal



Night Vision Distance: <39.37ft (12m) CMOS Size: 1/3" Optical Lens: F2.5 IR Cut Filter: 850mm Automatic View Angle/Degree: 65° Working Current (IR ON): <500mA@12V Working Current (IR OFF): <250mA@12V Camera Pixel: 720 x 480 Waterproof: P65

900-02912

FURRION VISION S LIGHTLESS CAMERA **BRACKETS WITH DUMMY** COVER (L/H & R/H SET)



SPHERE REVERSING CAMERA KITS

900-02676 **MOTORHOME REVERSING CAMERA KIT (WITH WHITE CAMERA)**

Featuring a 7", full colour monitor (which clips onto your existing rearview mirror) and a white eyeball camera. When not being used, the monitor can be used as a normal rearview mirror. The kit includes: x17" monitor, x1 white eyeball camera, x1 20mt extension cable. Comes with a 1 year manufacturer's warranty. Should a second camera be required, please also order 900-02770.



900-02672 **CARAVAN REVERSING CAMERA KIT**

Includes: x1 white eyeball camera, x 17" colour monitor, x1 6mt cable, x1 20mt cable, x1 spring cable and x2 connector brackets. Comes with a 1



year manufacturer's warranty. Should a second camera be required, please also order 900-02771.



coastrv.com.au





REVERSING CAMERAS

900-02678 MOTORHOME REVERSING CAMERA KIT (WITH BLACK CAMERA)



Featuring a 7", full colour monitor (which clips onto your existing rearview mirror) and a black eyeball camera. When not

being used, the monitor can be used as a normal rearview mirror. The kit includes: x1 7" monitor, x1 black eyeball camera, x1 20mt extension cable. Comes with a 1 year manufacturer's warranty. Should a second camera be required, please also order 900-02773.

900-02674 CARAVAN REVERSING CAMERA KIT



Includes: x1 black eyeball camera, x 1 7" colour monitor, x1 6mt cable, x1 20mt cable, x1 spring cable and x2 connector

brackets. Comes with a 1 year manufacturer's warranty. Should a second camera be required, please also order 900-02773.

900-02771 DUAL CAMERA WIRING KIT

Includes: x1 white eyeball camera, x1 video split cable. Comes with a 1 year manufacturer's warranty.



900-02773 DUAL CAMERA WIRING KIT

Includes: x1 black eyeball camera, x1 video split cable. Comes with a 1 year manufacturer's warranty.



900-02774 SPHERE CURLY CORD KIT 3M FOR CARAVAN REVERSING KIT



900-02776 SPHERE MINI CAMERA T/S REVERSE MONITOR C/W 1 CAMERA 3M LOOM AND Y-SPLITTER LOOM

900-02785 SPHERE MONITOR LOOM T/S REVERSING CAMERA To suit 9pin monitor connection



900-02786 SPHERE 6M LOOM T/S REVERSING CAMERA



SAFETY DAVE

900-02810

7" MOTORHOME REVERSING CAMERA SYSTEM

Ideal for motorhomes, the package includes:

- > A 7" LCD screen with sun shield to reduce alare
- > An eyeball camera fully waterproof and carries audio, video, and night vision infrared.
- > A 15m 4-pin cable waterproof, carries audio, video and power.
- > A suction mount enables you to mount your screen onto the dashboard, connects to the windscreen or any other area that allows the cup to work

(Monitor has the capacity to accept a second video input)

900-02820 5.8" CARAVAN REVERSING CAMERA SYSTEM

Ideal for caravans and horse floats, the package includes:

- > A 5.8" LCD screen with sun shield to reduce glare
- > An eyeball camera fully waterproof and carries audio, video, and night vision infrared.
- > A 15m 4-pin cable waterproof, carries audio, video and power.
- > A 7.5m 4-pin cable waterproof, carries audio, video and power.
- > A suction mount enables you to mount your screen onto the dashboard, connects to the windscreen or any other area that allows the cup to work

(Monitor has the capacity to accept a second video input)

900-02822 CAMERA & 15MT CABLE ONLY FOR REVERSING SYSTEM ROUND WHITE



900-02824 CAMERA FOR LICENSE PLATE MOUNT



Your Caravan Store with MORE !!

SPHERETM



900-02826 CCD BULLET EYE CAMERA



900-02830 CABLE 7.5M FOR REVERSING SYSTEM



900-02832 CABLE 10M FOR REVERSING SYSTEM

900-02833 SAFETY WOZA CABLE FOR CAMERA

A 5-pin heavy duty and flexible cable providing easy connection between vehicles and trailers. Carries audio, video, power and is waterproof.

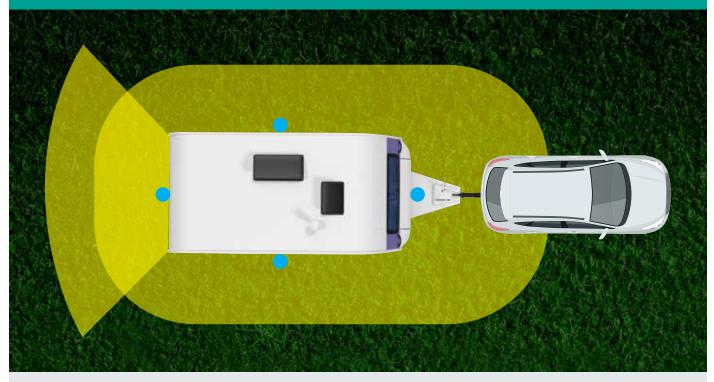






SPHERE[™] 360° VIEW SYSTEM

SPHERE 360 DEGREE BIRDSEYE VIEW SYSTEM



Sphere 360-degree cameras gives you a complete view of your RV, making towing and parking a breeze.

The SPHERE 360-degree Bird's Eye View system uses the inputs of four wide angle fish-eye cameras (front/rear/left/right) installed around the RV to produce a single image. The driver can intuitively observe the vehicle position and surrounding objects to assist in decision making whilst driving and towing the RV to reverse and merge lanes.

The system can also be used as a Digital Video Recorder by inserting a USB to allow continuous recording whilst driving.

900-02950 SPHERE 360 DEGREE BIRDSEYE VIEW SYSTEM Features

- > Four cameras with 180° fish-eye lens cameras to capture surrounding objects
- > 360° stitching of the 4 input cameras
- > Able to be calibrated to large variety of vehicle/RV sizes
- > System displays the 360° Bird's Eye-View image and:
- Front camera during normal operation
- Rear camera whilst reversing
- Left camera when left indicator is engaged
- Right camera when right indicator is engaged
- > The system can operate as a Digital Video Recorder (DVR) when a USB is inserted into the control module loom. Once the storage device is full, the system will begin to write over older files. These files can be viewed by inserting the USB into a laptop.

900-02960 SPHERE 360 DEGREE CAMERA CALIBRATION MAT SET



Specifications

CENTRAL CONTROL MODULE CPU: Quad-core Cortex™-A7 FLASH: 4GB

Language Options: English, Russian, Japanese, Korean, Portuguese, German, Chinese, Chinese traditional.

Working Voltage Range: 9~36v Working Current: <400mA Standby Current: <40mA

Working Temperature Range: -30°C~ 80°C Working Humidity: 40%~80%

CAMERAS Effective Pixels: 1280(h) x 960(v) Horizontal Resolution: 960H

Dynamic Range: >78dB

Video Output: AHD Waterproof: IP67 Video Resolution: 2560 x 1440 Working Voltage: 3.3v Working Current: <100mA

SPHERETM TV BRACKETS



SPHERE TV BRACKETS

900-03800 SPHERE S2 BLACK SINGLE ARM TV BRACKET

The head can be tilted in all directions and has a 360° rotation capability. Nolathane bushes allow for a smooth gliding action. The arm extends up to 282mm and features a lock to limit movement whilst travelling.



Specifications

Weight Capacity: 15kg Weight: 1.65kg

900-03810 SPHERE S2 BLACK DOUBLE ARM TV BRACKET

The head can be tilted in all directions and has a 360° rotation capability. Nolathane bushes allow for a smooth gliding action. The arm extends up to 422mm and features a lock to limit movement whilst travelling.



Specifications

Weight Capacity: 15kg Weight: 1.92kg

900-03820 SPHERE S2 BLACK TRIPLE ARM TV BRACKET



The head can be tilted in all directions and has a 360° rotation capability. Nolathane bushes allow for a smooth gliding action. The arm extends up to 562

gliding action. The arm extends up to 562.2mm and features a lock to limit movement whilst travelling.

Specifications Weight Capacity: 9.5kg Weight: 2.17kg

900-03850 SPHERE S2 BLACK LOCKING ARM ONLY



900-03852

SPHERE S2 BLACK WALL MOUNT BRACKET

This newly designed mounting bracket makes it easy to setup multiple viewing areas in your RV. It allows for the easy removal of the V arm

which can then be relocated and easily placed into any additional mounting brackets that have been installed.

900-03856 SPHERE S2 BLACK MOUNTING BRACKET AND VESA PLATE

Mount Your TV direct to the wall of your RV with this kit. Comes with a vesa plate, bracket and necessary screws.



900-05837 SPHERE™ VESA 100X100 M4 TO 200X100 M6 CONVERSION BRACKET

This conversion bracket/adaptor is mainly

for use with the 31.5" Onyx TV (part number 900-05416) if it is to be used in conjunction with a current Sphere™ silver or black wall mount bracket. Supplied with screws.

Specifications Dimensions: 242L x 21W (mm)

900-05770 RUBBER AM/FM ANTENNA WITH 72" CABLE



Receives radio signals for better clarity whilst travelling. It has a 14" (35.6cm) durable rubber antenna and comes with an extension for thicker rooves. The base can swivel 180°.

Specifications Cable included: 182.9cm





SPHERETM EKON TV BRACKETS

900-03801

SPHERE EKON QUICK RELEASE BLACK TV BRACKET KIT - STANDARD SWIVEL

Features

- > Quick clip wall bracket
- > Pin-lockable
- > In built level
- > Tv cord clips

Specifications

Suggested Screen Sizes: up to 26" MAX VESA: 100 mm x 100 mm (max) Maximum Load: 20kg Tilt Range: 13.8° up/13.8° down Pan/Swivel Range: 360° rotation /120°swivel

900-03802 SPHERE EKON QUICK RELEASE BLACK TV BRACKET KIT - ONE ARM SWIVEL Features



- > Quick clip wall bracket
- > Pin-lockable
- In built level
- > Tv cord clips

Specifications

Suggested Screen Sizes: up to 26" MAX VESA: 100 mm x 100 mm (max) Maximum Load: 15kg Tilt Range: 13.8° up/13.8° down Pan/Swivel Range: 360° rotation /120°swivel

900-03811 SPHERE EKON QUICK RELEASE BLACK TV BRACKET KIT - TWO ARM SWIVEL



- > Quick clip wall bracket
- > Pin-lockable
- > In built level
- > Tv cord clips

Specifications

Suggested Screen Sizes: up to 26" MAX VESA: 100 mm x 100 mm (max) Maximum Load: 15kg Tilt Range: 13.8° up/13.8° down Pan/Swivel Range: 360° rotation /120°swivel



900-03821 SPHERE EKON QUICK RELEASE BLACK TV BRACKET KIT -THREE ARM SWIVEL Features

- > Quick clip wall bracket
- > Pin-lockable
- > In built level
- > Tv cord clips

Specifications

Suggested Screen Sizes: up to 26" MAX VESA: 100 mm x 100 mm (max) Maximum Load: 15kg Tilt Range: 13.8° up/13.8° down Pan/Swivel Range: 360° rotation /120°swivel

900-03823 SPHERE EKON BASE ONLY (PART H.)

Your Caravan Store with MORE !!

SPHERE[™] S7 TVS



SPHERE[™] S7 TVS



Built tough for Australian conditions, the Sphere S7 range features a Vibration Smart design specifically intended for Australian RV applications. The range comes with an easy to use remote with one-touch digital tuning and the base can be removed for wall or TV arm mounting. It runs on 12v or 240v with the supplied adaptor and the slim and premium design allows the TV to complement any RV living space.

900-05430 18.5 INCH HD TV & DVD COMBO - 12V/240V

Specifications

 Resolution: 1366 x 768

 Refresh Rate: 60Hz

 Audio Output: 2 x 3W (4Ω)

 Power Input: 12V (240V Adaptor is Included)

 Average Power Consumption: 1.1 Amps

 Dimensions (with stand): 439mm x 154mm x 305mm

 Dimensions (without stand): 439mm x 52mm x 265mm

 VESA Mount: 100mm x 100mm

 Weight (TV only): 3.5kg

 Packaged Weight: 4.5kg



900-05438 23.6 INCH HD TV & DVD COMBO - 12V/240V

Specifications Resolution: 1920 x 1080 Refresh Rate: 60Hz Audio Output: 2 x 3W (4Ω) Power Input: 12V (240V Adaptor is Included) Average Power Consumption: 1.8 Amps Dimensions (with stand): 552mm x 154mm x 375mm Dimensions (without stand): 552mm x 52mm x 335mm VESA Mount: 100mm x 100mm Weight (TV only): 4.3kg Packaged Weight: 5.5kg



900-05434 21.5 INCH HD TV & DVD COMBO - 12V/240V

Specifications

Resolution: 1920 x 1080 Refresh Rate: 60Hz Audio Output: 2 x 3W (4Ω) Power Input: 12V (240V Adaptor is Included) Average Power Consumption: 1.8 Amps Dimensions (with stand): 504mm x 154mm x 343mm Dimensions (without stand): 504mm x 52mm x 303mm VESA Mount: 100mm x 100mm Weight (TV only): 4.0kg Packaged Weight: 5.1kg





coastrv.com.au



SPHERE™ CABLES

SPHERE RG6 CABLES WITH COMPRESSION FITTINGS

Sphere RG6 Coax Cables are heavy gauge and feature excellent insulation and shielding optimized for high bandwidth, high frequency applications such as Satellite and Digital TV.



Quad Shield - Sphere RG6 cables are quad shielded meaning they have an additional layer of foil and braid shielding. This extra shielding prevents interference to your

signal, preserving signal quality; especially over longer cable runs.

Compression Fittings - Sphere RG6 cables come supplied with F-Type and Pal compression fittings already fixed to the cable. This makes using and installing the cables much easier as no crimping or compression tools are required.

Specifications

1.02CCS 27% conductivity 4.6 FPE Foil+72*0.16AL+AL Foil+48*0.16AL 7.6PVC Jacket (WHITE)

900-05570

SPHERE 1.5M RG6 QUAD SHIELD COAX LEAD PAL - PAL

900-05572

SPHERE 1.5M RG6 QUAD SHIELD COAX LEAD PAL -F-TYPE COMPRESSION FITTING

900-05580

SPHERE 1.5M RG6 QUAD SHIELD COAX WITH COMPRESSION FITTINGS - F-TYPE

900-05582

SPHERE 3.0M RG6 QUAD SHIELD COAX WITH COMPRESSION FITTINGS - F-TYPE

900-05584

SPHERE 6.0M RG6 QUAD SHIELD COAX WITH COMPRESSION FITTINGS - F-TYPE

900-05586

SPHERE 10M RG6 QUAD SHIELD COAX WITH COMPRESSION FITTINGS - F-TYPE

SPHERE HDMI CABLE V2.0 HIGH SPEED WITH ETHERNET

Sphere HDMI V2.0 Cables are extremely high bandwidth capable of transmitting 18Gbps. This makes them perfect for high resolution applications such Ultra HD 4k TV.

> Supports Ethernet, 3D, 4K video and Audio Return Channel (ARC)



- > Connects Blu-ray players, Fire TV, Apple TV, PS4, PS3, XBox one, Xbox 360, computers and other HDMI-enabled devices to TVs, displays, A/V receivers and more
- > Cables allow you to share an Internet connection among multiple devices without the need for a separate Ethernet cable Meets HDMI 1.4
- Meets the latest HDMI standards (4K Video at 60 Hz, 2160p, 48 bit/px color depth) that supports bandwidth up to 18Gbps and backwards compatible with earlier versions

Specifications

Gauge: 1.5m - 5m : 30AWG 10m: 28 +26 AWG 15m: 28+24 AWG Material: CCS Pins: 19+

900-05588

SPHERE 1.5M HDMI CABLE V2.0 HIGH SPEED WITH ETHERNET

900-05590

SPHERE 3.0M HDMI CABLE V2.0 HIGH SPEED WITH ETHERNET

900-05592

SPHERE 5.0M HDMI CABLE V2.0 HIGH SPEED WITH ETHERNET

900-05594 SPHERE 10M HDMI CABLE V2.0 HIGH SPEED WITH ETHERNET

900-05596 SPHERE 15M HDMI CABLE V2.0 HIGH SPEED WITH ETHERNET

Your Caravan Store with MORE !!





SPHERE TV FITTINGS

900-05552 SPHERE TV FITTINGS - MECH FEMALE PAL TO FTYPE FEMALE

SPHERE TV FITTINGS

- FEMALE FTYPE TO FEMALE

900-05554

FTYPE



- 3 WAY SPLITTER FREQUENCY RANGE: 5-1000HZ

SPHERE TV FITTINGS

900-05564

900-05566 SPHERE TV FITTINGS - 4 WAY SPLITTER (DTV) FREQUENCY RANGE: 5-1000HZ





900-05568 SPHERE TV FITTINGS - ANT/SAT DIPLEXER



900-05556 SPHERE TV FITTINGS - FEMALE FTYPE TO MALE PAL



900-05558 SPHERE TV FITTINGS - MALE FTYPE TO FEMALE FTYPE 90°



900-05560 SPHERE TV FITTINGS - MALE FTYPE TO FEMALE PAL



SPHERE TV SPLITTERS

900-05562 SPHERE TV FITTINGS - 2 WAY SPLITTER (DTV) FREQUENCY RANGE: 5-1000HZ



900-05569 SPHERE TV FITTINGS - MULTI SWITCH 3 IN 4 OUT



SPHERE TV HDMI SPLITTER & SWITCH

900-05598

SPHERE HDMI 4 WAY SPLITTER & USB DC LEAD Features

- > 1 input and 2/4 output (Splitter), 3/5 input and 1 output (Switch)
- > 1080p HDTV Support
- > HDCP Compliant
- > Supports DTS, Dolby 7.1 Channel
- > Plug n Play

900-05600 SPHERE HDMI 5 IN 10UT SWITCH & USB DC LEAD

Features

- Multifunctional on switching: intelligent or mechanical
- > IR extender receiver and remote control
- > Supports 2.5Gbps per channel and 1080p resolutions.
- > Adaptive receiver equalization.







900-05906

LIPPERT 12VOLT TV SLIDE The lightweight Lippert TV Lift system is easy-to-install and program, and with smart technology it can shutoff the motor in case of obstruction. The

Lippert TV Lift is a great way to save on counter space and an impressive way to display your TV.

- > Easy to install with detailed guides and videos available
- > Patented worm rail design efficiently moves TV up and down
- > Easy one-button program; use the same button to program the two stopping points – programming takes less than one minute
- > Lifts TVs weighing up to 90kg
- > Requires less depth than other systems
- > Manual switch and mounting hardware included
- > 10-foot wiring harness allows for flexible installation
- > Perfect for the home as well
- > Can be used for other applications, such as cabinets or access doors

SPHERE BLUETOOTH OUTDOOR SPEAKER & LIGHT

Ideal for caravans and motorhomes, the Sphere external flush mount Bluetooth speaker & light combination is the perfect product for your RV's outdoor living space.

It features a powerful LED in a selectable choice of bright white or amber light as well as superior sound thanks to its 20 Watts of audio power. Control your soundtrack with Bluetooth and NFC functionality via your preferred compatible smart device.

The unit is weather-proof and UV stabilised to prevent premature discolouration or breakdown. It has a built-in ultrasonic mosquito repellent feature that will not interfere with hearing aid's or cardiac pacemakers and there is space allocated in the base of the unit to conceal an ONEX brand GPS tracker.

Features

- > Ready to mount to your caravan or outdoor area
- > Powerful LED white/amber light
- > Mosquito repelling frequency
- > Waterproof
- > NFC and Bluetooth compatible
- > GPS tracking ready
- > UV Resistant
- > 2 Year Warranty

900-08010 SPHERE BLUETOOTH OUTDOOR SPEAKER & LIGHT - WHITE



900-08012 SPHERE BLUETOOTH OUTDOOR SPEAKER & LIGHT - BLACK



AMAZON FIRESTICK SMART TV KIT

900-05450 AMAZON FIRESTICK SMART TV KIT - INCLUDES REMOTE & HDMI DONGLE, FIRE TV STICK

> Great performance, picture and Dolby Atmos support - Fire TV Stick simplifies your streaming experience with convenient TV controls, for fast and powerful streaming in Full HD, plus immersive audio with Dolby Atmos support.



> Thousands of apps - Stream for free with SBS On Demand, 10 play, 7plus, YouTube and more. Enjoy your favourites with subscriptions to Netflix, Stan, Disney+ and

Prime Video. Plus watch live TV, news and sport. (Subscription may be required)

- > All-new Alexa Voice Remote with TV controls Press and hold the voice button and easily ask Alexa to find, launch and control content. Control your compatible TV, soundbar and receiver using dedicated power and volume buttons. Quickly access your favourite content with convenient app buttons.
- > Do more with your TV View live camera feeds, check the weather and stream millions of songs through Amazon Music, Spotify and more. Fire TV is always getting smarter with new Alexa skills and voice functionality.
- > Includes 2 AAA Batteries
- > Requires 240V power

SPHERETM



SPHERE[™] AUTOMATED SATELLITE SYSTEM



Moving with the times, the Sphere Automated Satellite System (SASS) is innovative and technologically advanced. It has been designed to locate and lock onto satellites quickly (in particular, the C1/D3 satellites which cover the majority of Australia). It is compatible with Direct Broadcast Satellites (DBS) which broadcast audio, video and data from satellites about 35,406km away! To ensure the best signal is received from DBS, the SASS must have a clear view of the satellite i.e. make sure there are no trees or heavy cloud in the signal pathway. It also has a built in Digital Broadcast Receiver. SASS comprises of two main components: the dish (which houses the positioning mechanism and twin LNBs) and the indoor unit (IDU which is the systems user interface and allows the user to control/ access SASS). SASS comes with a

pre-drilled mounting base plate, making it easy to install and offers better weight distribution across the RV rooftop.

900-06002 AUTOMATED SATELLITE SYSTEM

Specifications

Power: 12V Frequency: 10.7GHz (twin LNB)

Closed Height: 200mm

Size of Mounting Base Plate: 700L x 400W (mm)

Recommended Clearance (from centre of rotating head):

600mm - surrounding items such as air conditioners or hatches must not be taller than 260mm. If surrounding items are taller than 260mm, more clearance is needed.

450mm – surrounding items must not be taller than 190mm

200mm - surrounding items must not be taller than 70mm

Installed Weight: 19kg (includes cables and IDU), 16kg (dish and base plate only)



Coast to Coast

SASS Tips

- 1. Ensure the mounting base plate is installed on the flat surface of the RVs rooftop
- 2. When selecting a location to stay, make sure:
 - **a.** The dish has a clear line of sight to view as much of the sky as possible
 - **b.** The dish is at least 1.5m away from other antennas (HF, VHF and radar) that could interfere with the dish
 - c. The dishes exposure to high powered surveillance radar is minimised
- 3. The mounting base plate is firmly attached to the RV rooftop (Coast recommends using glue and screws)

Spare parts are available if required. Please contact your local Coast Team for more information.



coastrv.com.au





SPHERE[™] ACCESSORIES

900-06057

VAST DSD4921RV DUAL TUNER PVR 12V/240V SATELLITE DECODER

The UEC DSD 4921 RV is already the most trusted "Next Generation" VAST™ Twin Tuner Satellite Receiver. The 4921RV was already the smallest and



most versatile Dual Tuner PVR-ready VAST[™] receiver. Altech UEC is still the most trusted VAST[™] certified manufacturer, with the best sales and support network. The 4921RV is already the most reliable VAST[™] receiver ever produced, with integrated protection against overheating, over-voltage and short-circuits. Now with new additional features you'll love, the best did get better. Now, you get extra peace of mind with 36 month Australia-wide warranty.

Features

- > VASTTM Certified with over the air software upgrade for future features.
- > Smallest VAST™ Certified Set Top Box on the market, ideal for Caravan and RV enthusiasts.
- > Market leading performance with simple installation wizard and fast channel change.
- > Twin Tuner hardware supporting PVR ready functionality to ensure you never miss your favourite show whilst incorporating future proof Unicable LNB technology (single cable).
- > Market leading Technology and Software packed with features to make the setup, viewing and operation as easy and intuitive as possible.
- Ruggedised design and construction to suit the harsh Australian environment with several built-in features to protect your device when connected to 240V mains, Generators or 12V DC battery installations.
- > Optional Accessories Pack for the DIY home installer or the Caravan/RV enthusiast.
- Low power consumption for 12V DC installation and Australian MEPS (Minimum Energy Performance Standard) compliant ensuring we are environmentally responsible.
- > Backed by 20 years of VAST™ experience and national aftersales support for real peace of mind.

900-06204 06204 SATKING DVBS2-980CA VAST SET TOP BOX

The SatKing DVBS2-980CA is Australia's first VAST & Freeview Plus certified satellite TV receiver, making this unit the most advanced VAST



receiver on the the market. Fully designed in Australia this top of the range receiver brings a new level of features to the VAST platform.

Specifications System CPU: STiH239 Processor: 650MHz Flash memory: 16MB (NOR) +128MB (NAND) SDDR: 512MB DDR2 & DDR3 EEPROM: 32 kbyte Tuner Standard: DVBS-EN300421, DVBS2-EN302307 Input Frequency: 950 ~ 2150 MHz Video Decoder Decoding: MPEG-2 MP@ML, MP@HL HD, MPEG4 H.264/AVC HD Video Format: Pal B/G Aspect: 16:9, 4:3 Video resolution: 576i, 576p, 720p, 1080i, 1080p Standard: ISO/IEC 13818-3 Audio Decoder Decoding: MPEG-1 Layer I&II, Dolby AC3, MPEG4-HE-AAC V2 Connections Satellite Input: 2x F Type Female 75 oop Output: 2x F Type Female 75 HDMI: 1x 1.4B YPbPr: 3x RCA AV Out: 3x RCA Digital Audio: 1x Optical S/PDIF, 1x Coaxial USB: 2x USB 2.0A Type 500mA Max Ethernet: 1x RJ-45 IR Extension: 1x 3.5mm Jack DC Input: 1x 2.1mm Jack Data: 1x RS232 9 Pin Din

900-06299 SATKING APPROVED 1TB PORTABLE HDD

Store your recorded shows onto this portable hard drive. Suitable for use with the DVBS2-800CA.



Specifications Dimensions: 117L x 77W x 13H (mm)



SPHERE MOBILE WI-FI ROUTER



The Sphere 4G WiFi Router with GPS product gives you the flexibility of surfing the internet with ease on your travels. By inserting a SIM card, the router provides protected internet access for your family and friends.

With the in-built flash drive USB sharing feature, you will also be able to stream movies, videos, music and other file types over the router WiFi signal without consuming any data. The GPS feature allows you to obtain the location of the caravan at any time! Giving you the comfort and security to locate your caravan or motorhome when necessary.

Features

- > Surf the Internet with ease on your travels
- > Share secure WiFi access to your mobile data connection
- > Stream USB or hard drive content to your devices without consuming data.
- > GPS location tracking security.

Specifications

Power consumption = 150mA @12V WiFi Range (open air) = +100 meters 4 * LAN Ports 1 * USB Port 900-09100 SPHERE MOBILE WI-FI ROUTER - INT ANTENNA



900-09102 SPHERE MOBILE WI-FI ROUTER WITH GPS - INT ANTENNA









FUSION ENTERTAINMENT

900-10013

FUSION MARINE STEREO UNIT AM/FM/DAB WITH **IPHONE/IPOD/ANDROID/ BLUETOOTH**



Introducing the MS-RA70, Fusion's sleekest value-packed marine

stereo, designed to deliver a quality on-water entertainment experience by incorporating some of the latest marine technologies. The MS-RA70 is engineered to seamlessly replace any standard DIN sized non-marinized stereo without the need to reconfigure dash space. Clever styling gives the installer the option of either mounting the stereo with a conventional flush finish or integrating it flat into a glass helm, ensuring a high-end finish to the installation.

Specifications

Peak Power: 200W Max. (@ 4 Ω) Audio Zones: 2 on-board amplified zones Nameable Zones: Up to 10 characters per zone Line Out: 1 x L+R per zone (requires amplification) Subwoofer Out: 1 x Sub Out Linked to Zone 1 (requires amplification) Auxiliary Inputs: 1 x Stereo RCA Input (AUX) Display: 128 x 64 monochrome optically bonded LCD Fusion-Link Wireless: A Fusion-Link remote control app is available for compatible Apple and Android devices. Visit the Apple® App Store or Google Play™ to download the free app. Bluetooth Wireless Technology: A2DP Bluetooth audio streaming with AVRCP support (album art is not supported)

USB: 1 x USB connector at the rear of the unit, supports 1 amp charging Audio Format USB: MP3

Water Resistance: IPx7 water resistant from the front panel when correctly mounted.

900-10039 **FUSION 6" MARINE BLACK SHALLOW MOUNT SPEAKER 150W**



900-10040 **FUSION 5.25" INTERNAL DUAL CONE SPEAKERS** 100W (RV-FR52500EM)



Suitable for internal installations. these speakers have a super shallow mounting depth of only 31.5mm, making it perfect for installation behind RV panels.

900-10045 **FUSION 6" ENCOUNTER 2 WAY SPEAKER (210W)**

Stylish, black speakers with a shallow mounting depth of only 44mm. Sold in pairs, it comes with a convenient template to aid with installation and is backed by a lyr manufacturer's warranty.

Specifications

900-10156

(010-01905-00)

Rated Power (Watts): 40 Frequency Response: 35 Hz - 24 kHz Impedance: 4 0hm Sensitivity: 87 dB Cone Material: Polypropylene Tweeter: PEI Mounting Diameter: 126mm

FUSION APOLLO 770 MARINE

ENTERTAINMENT SYST WITH

BUILT IN WI-FI.MS-RA770





900-10094 FUSION OPTIONAL REMOTE CONTROL



900-10108 **FUSION MS-NRX300 FULL** FUNCTION WIRED REMOTE T/S 700 SERIES & MS-RA205

The MS-NRX300 NMEA 2000 Certified Wired Remote Control is an out of the box solution for adding localized control of a compatible FUSION marine entertainment system to any RV. The MS-NRX300 features a sleek new innovation: the glass helm flush mounting option. You can now choose either a flush mount for a stunning glass helm finish, or you can easily install with the





conventional dash mount finish. Either way, the feature packed MS-NRX300 will give you everything you want from a wired remote and more.

Multi-Zone Technology

Install a remote in each independent audio zone, up to four zones depending on your FUSION entertainment system, to create localised volume control, as well as global source control. Now you have even more control in creating a customised audio entertainment experience around your vehicle.

IPx7 Waterproof

Perfect for installation inside the camper/RV, the MS-NRX300 is designed and engineered for the outdoor environment.

Optically Bonded 2.6" LCD Display

The MS-NRX300 sports a large, high contrast, daylight viewable display making it easy to navigate and stay in control of your audio entertainment experience.

Your Caravan Store with MORE !!



FURRION AUDIOVISUAL ENTERTAINMENT



Furrion delivers innovative technology engineered, designed and tested to withstand unique performance requirements of mobile applications, including extreme weather climates and road vibrations.

FURRION LED TELEVISIONS

From the very beginning, Furrion audiovisual products have been design to enhance your RV experience. The LED TV is no exception, developed not only for durability, but with technology that delivers world-class performance and picture guality.



- > 12V TV with built-in DVD player
- > Vibrationsmart designed and tested for vibration resistance
- > Climatesmart designed and tested for extreme climates
- > Furrion→ smart link communication
- > Added LED strips for extra brightness and picture quality
- > Front or side access buttons
- > 10-30 Volt surge protection
- > Custom Furrion upgraded speakers and amplifier
- > Static isolator reduces image noise and static caused by 12V power sources

900-20105 FURRION 24" HD LED TV DVD COMBO

Specifications Resoltuion: 1366 x 768 Refresh Rate: 60Hz Audio Output: 5W x 2 Dimensions without stand: 582 x 368.7 x 52mm Dimensions with stand: 582 x 404 x 183mm Vesa Compatible: 100 x 100

FURRION 5" SPEAKERS

Our 5" outdoor speaker is made from tough, top-quality materials for high definition audio with a pure, distinct sound outdoors.

Specifications Max Power: 30W Impedance: 4Ω Sensitivity: 88db Frequency Range: 120Hz~20KHz

900-20200 FURRION 5" BLACK OUTDOOR SPEAKER Sold Singularly





coastrv.com.au



FURRION 5" 2-WAY SPEAKERS

Designed for harsh outdoor environments with IP55 waterproof technology. Furrion's two-way dome tweeter and thermoplastic polymer cone boast a light, strong design that deliver crystal clear sound.

Specifications

Impedance: 4 @1kHz 1V Frequency: 120±20% Hz Output Sound Pressure Level: 82 dB Characteristic Sensitivity: ±3 dB Effective Frequency Band: Fo~20kHz Harmonic Distortion: 5% less than 1W 85~20kHz Polarity: Left "+", Right".." Temperature Range: -20 °C to 70 °C/-4 °F to 148 °F Rated Power: 25W Max Power: 30W 4"/102mm speaker driver: 30W black PP cone paper woofer

1"/38mm speaker driver: 5W hard dome tweeter speaker with black PET cone

Capacitor: 4.7uF non-polar capacitor Ingress Protection: IP55

900-20206 FURRION WHITE 5" 2-WAY IP55 OUTDOOR MARINE SPEAKER WITH LED + LED RING (AM) FMS5L2A-PS Sold Singularly



FURRION 5" SPEAKER ACCESSORIES

Furrion offer black and white mounting options with their full range of 5" outdoor speakers. Additional LED Rings are now available!

Compatible with 900-20200, 900-20202, 900-20204 and 900-20206.

900-20397 FURRION LED RING FOR 5" OUTDOOR MARINE SPEAKER (AM)



900-20398 FURRION WHITE SURFACE MOUNT FOR 5" SPEAKER



900-20399 FURRION BLACK SURFACE MOUNT FOR 5" SPEAKER



FURRION INDOOR SPEAKERS

Our 6.5" ceiling speaker is made from top-quality materials-for high definition audio with a pure, distinct sound that's perfect indoors.

Specifications Max Power: 30W Impedance: 4Ω Sensitivity: 86db Frequency Range: 60Hz~20KHz

900-20208 FURRION 6.5" BLACK CEILING SPEAKER Sold Singularly



900-20210 FURRION 6.5" WHITE CEILING SPEAKER Sold Singularly



Your Caravan Store with MORE !!



900-20212 FURRION RECESSED WALL SPEAKER SET OF 2

Fiberglass reinforced cone extends frequency response and minimizes distortion. This controls rigidity and internal damping



Specifications

Voice coil electro impedance: 4 @1K Hz 1V Resonance Frequency: 80±20% Hz Output sound pressure level: 88 dB Characteristic sensitivity: ±3 dB Effective frequency band: Fo~20K Hz Harmonic distortion: 5% less than 1W 85~10K Hz or more than Power usage: Left "+", Right"-" Outputs on product: 25W

900-20401 FURRION DV3300S HEAD UNIT W/ NFC AND BLUETOOTH CONNECTIVITY



Compact but powerful, this entertainment system with a built-

in DVD player, is optimized for superior performance. With Bluetooth® connectivity and NFC quick-touch communication, it offers a next-generation multi-room entertainment experience.

Enjoy multi-room music with the 2-zone entertainment system. Connect devices wirelessly with Bluetooth® and NFC quick-touch and enjoy more input options with USB, AUX-in. A built-in CD/DVD player saves space in your RV. Featuring Furrion's Vibrationsmart[™] and Climatesmart[™] technologies for all your adventures on the road.

- > CD & DVD
- > MP3/WMA/MP4/AVI/AM&FM
- > Bluetooth[®]/NFC
- > Subwoofer connection
- > USB with charging
- > Control by Furrion ES Control app
- > Vibrationsmart[™] & Climatesmart[™]

900-20405

FURRION DV5700S HEAD UNIT W/ BLUETOOTH 5.0 CONNECTIVITY



This sophisticated system is designed to deliver a personalized experience wherever your travels take you. Featuring a built-in DVD player with exceptional media quality, and a USB port that offers easy access and digital playback of your favourite music from USB storage devices, this stylish system is always ready to come along for the ride.

- > Bluetooth 5.0
- > USB Interface
- > Memory card reader
- > Climatesmart[™]
- > Auxiliary input
- > Vibrationsmart™
- > Subwoofer out
- > Works with unimote
- > Signalsmart

900-20600 FURRION F-TYPE TV INLET/OUTLET BLACK

- > Snap-in F-type connector
- Coax connectors ideal for satellite and cable feed
- Durable UV stabilized polyester material
- > Nickel plated brass connector for improved signal transmission and corrosion resistance
- > Satellite compatible
- > Easy installation
- > Wall mount with screws
- > Weatherproof sealing
- > Designed for outdoor applications







FURRION PORTABLE BLUETOOTH SPEAKER



The all new FURRION LIT was created for mobile and adventurous living, the portable Bluetooth[®] speaker is compact, big on sound and features a rugged design so you can take it anywhere.

Designed for mobile and adventurous living, the Furrion LIT portable Bluetooth speaker is compact in size and big on sound. Its unique rugged design is waterproof, shockproof, sand proof, comes with a built-in flashlight and has up to 15 hours of play time. LIT can be mounted in an RV so you can take the party anywhere. The mount is simple to install, acts as a charging station and secures the speakers when you're on the road.

Features

- > Playtime Up to 15 hours
- > Torch Light
- > Waterproof IPX7
- > Bluetooth
- > NFC
- Speaker Phone
- Micro USB Inputs
- > USB Charging Out

Specifications

Rated Power 10W x2 RMS Battery 1800mAH x2 Signal To Noise Ratio ≥80dB SOS Light Effect Yes 900-20700 FURRION PORTABLE BLUETOOTH SPEAKER - BLACK



900-20702 FURRION PORTABLE BLUETOOTH SPEAKER - WHITE

900-20750 FURRION WIRELESS CHARGING DOCK FOR PORTABLE BLUETOOTH SPEAKER



SUBURBAN WATER HEATERS



950-00026

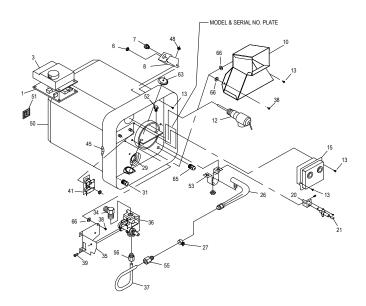
SUBURBAN SW6DRA HOT WATER SYSTEM - 20.3L CAPACITY - DIRECT SPARK LPG

Specifications

Capacity: 20.3L Max working pressure: 700Kpa Hourly gas consumption: 8.7mj/hour Test point pressure: 2.63Kpa Jet orifice size: 0.84mm Type of heating medium: Universal Gas Recovery: 40L/hr 45°C rise Electrical: For automatic gas ignitor 12V DC Dimensions: 320W x 320H x 500D (mm)

ltem No.	Part No.	Description
1	950-02522	Module Board
3	950-02532	Cover, Module Board
12	950-01123	Valve Pressure Relief
15	950-02622	Cover, Thermostat/Hi-Limit
20	950-02539	Bracket, Electrode Mounting
21	950-02538	Electrode
26	950-01244	Burner Assembly with orifice
27	950-01258	Air Shutter Asembly (Main Burner)
28	950-02691	Electric Element with Gasket
29	950-01140	Anode
34	950-02670	Gas Fitting
36	950-02632	Valve, Gas (LP)
37	950-01174	Manifold, Outlet
41	950-02600	Switch Assembly, 12 V.D.C. T-Stat/Hi-Limit
42	950-02612	Switch Assembly, 220 V.A.C. T-Stat/Hi-Limit
45	950-01390	Grommet, Gas Inlet
51	950-02500	Switch, Lamp and Plate Assembly
55	Z950-01380	1/4 Loxit Nut (Manifold to Burner)
56	Z950-01380	1/4 Loxit Nut (Manifold to Valve)
57	950-02540	Electrode Wire (Not Shown)
59	950-02697	Cover, Element
63	950-02542	Plug Break Through









SUBURBAN WATER HEATERS

950-00036

SUBURBAN SW6DERA HOT WATER SYSTEM - 20.3L CAPACITY - 12V/240V/LPG

Has a 12V ignitor and operates on Universal gas and 240V. User is able to control which operation is sourced by means of an internal switch for gas and an external switch for electricity.

Specifications

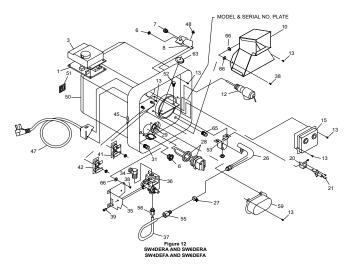
Capacity: 20.3L Max working pressure: 700Kpa Hourly gas consumption: 8.7mj/hour Test point pressure: 2.63Kpa Jet orifice size: 0.84mm Type of heating medium: Universal Gas/240V Recovery: 40L/hr 45°C rise Electrical: - For auto gas ignitor: 12V DC - For models with 240V: 240V - 50HZ AC heating element

- Element rating: 1440W - 6A

Dimensions: 320W x 320H x 500D (mm)

ltem No.	Part No.	Description
1	950-02522	Module Board
3	950-02532	Cover, Module Board
12	950-01123	Valve Pressure Relief
15	950-02622	Cover, Thermostat/Hi-Limit
20	950-02539	Bracket, Electrode Mounting
21	950-02538	Electrode
26	950-01244	Burner Assembly with orifice
27	950-01258	Air Shutter Asembly (Main Burner)
28	950-02691	Electric Element with Gasket
29	950-01140	Anode
34	950-02670	Gas Fitting
36	950-02632	Valve, Gas (LP)
37	950-01174	Manifold, Outlet
41	950-02600	Switch Assembly, 12 V.D.C. T-Stat/Hi-Limit
42	950-02612	Switch Assembly, 220 V.A.C. T-Stat/Hi-Limit
45	950-01390	Grommet, Gas Inlet
51	950-02500	Switch, Lamp and Plate Assembly
55	Z950-01380	1/4 Loxit Nut (Manifold to Burner)
56	Z950-01380	1/4 Loxit Nut (Manifold to Valve)
57	950-02540	Electrode Wire (Not Shown)
59	950-02697	Cover, Element
63	950-02542	Plug Break Through





SUBURBAN HEATER ACCESSORIES



950-00046

SUBURBAN 240V ONLY HWS WITH DOOR (SW5EA)

Operates on electricity only.

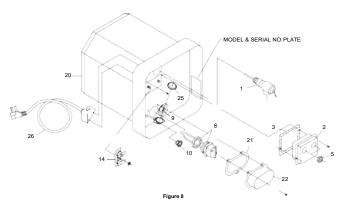
Specifications

Capacity: 17.7L Max working pressure: 700Kpa Type of heating medium: 240V Recovery: 21L/hr 45°C rise Electrical: - For models with 240V heating element: 240V - 50HZ AC - Element rating: 1440W - 6A

Dimensions: 320W x 320H x 450D (mm)

Item No.	Part No.	Description
1	950-01123	Valve, Pressure Relief
2	950-02622	Cover, Thermostat/Hi-Limit
3	950-02624	Gasket, Thermostat Cover
8	950-02691	Electric Element with Gasket
9	950-01140	Anode
14	950-02612	Switch Assembly, 220 V.A.C. T-Stat/Hi Limit
20	Z950-01402	Foam Jacket (2 Required) SW5EA
20	Z950-01412	Foam Jacket (2 Required) SW7EA
25	950-02542	Plug, Break Through











SUBURBAN WATER HEATERS

950-00056

SUBURBAN SW4DERA HOT WATER SYSTEM - 15.1L CAPACITY - 12V/240V/LPG

Has a 12V ignitor and operates on Universal gas and 240V. User is able to control which operation is sourced by means of an internal switch for gas and an external switch for electricity.

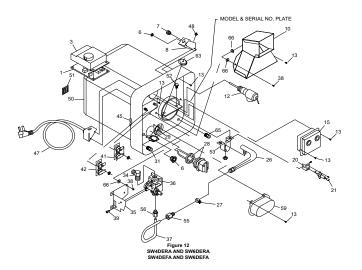
Specifications

Capacity: 15.1L Max working pressure: 700Kpa Hourly gas consumption: 8.7mj/hour Test point pressure: 2.63Kpa Jet orifice size: 0.84mm Type of heating medium: Universal Gas/240V Recovery: 40L/hr 45°C rise Electrical: - For auto gas ignitor: 12V DC - For models with 240V heating element: 240V - 50HZ AC - Element rating: 1440W - 6A

Dimensions: 320W x 320H x 450D (mm)

ltem No.	Part No.	Description
1	950-02522	Module Board
3	950-02532	Cover, Module Board
12	950-01123	Valve Pressure Relief
15	950-02622	Cover, Thermostat/Hi-Limit
20	950-02539	Bracket, Electrode Mounting
21	950-02538	Electrode
26	950-01244	Burner Assembly with orifice
27	950-01258	Air Shutter Asembly (Main Burner)
28	950-02691	Electric Element with Gasket
29	950-01140	Anode
34	950-02670	Gas Fitting
36	950-02632	Valve, Gas (LP)
37	950-01174	Manifold, Outlet
41	950-02600	Switch Assembly, 12 V.D.C. T-Stat/Hi-Limit
42	950-02612	Switch Assembly, 220 V.A.C. T-Stat/Hi-Limit
45	950-01390	Grommet, Gas Inlet
51	950-02500	Switch, Lamp and Plate Assembly
55	Z950-01380	1/4 Loxit Nut (Manifold to Burner)
56	Z950-01380	1/4 Loxit Nut (Manifold to Valve)
57	950-02540	Electrode Wire (Not Shown)
59	950-02697	Cover, Element
63	950-02542	Plug Break Through





SUBURBAN HEATER ACCESSORIES



950-01140 SUBURBAN ANODE ROD FOR ALL SUBURBAN HWS

All Suburban HWS' have an anode rod which absorbs all the corrosive action of hot water. It is located on the bottom of the HWS (under the main burner), simply unscrew this to drain the tank of water. If the rod is mostly eaten away, replace it with a new one. The Suburban anode rod fits the 4, 5 and 6 gallon tanks.



Did you know?

There are many anode rods on the market. Cheaper

imitations may not always be the best fit for a Suburban HWS. Not only are some imitations the incorrect length, you also need to be weary of the thread type (at the head of the rod). The Suburban range of HWS's are made in the USA and they use the NPT style thread for the anode.

Most other parts of the world use a BSP style thread. If a BSP threaded anode rod is fitted into a Suburban HWS it will damage the pitch on the internal thread and cause future leaks. Coast always recommends using a Suburban anode rod in a Suburban HWS.

950-01148 PREMIUM MAGNESIUM ANODE ROD T/S SUBURBAN TANK HWS - SKIN PACK

The Premium Magnesium Anode Rod is made for use in the 4, 5 & 6 Gallon tanks and feature a 304 stainless steel core for increased durability.



SUBURBAN EXTERIOR DOORS

Suburban exterior doors stand up to the elements and frequent use, with corrosion-resistant steel finished in a tough, high-solids baked enamel for extra chip resistance. Coast to Coast stock the standard doors which are installed without bending flanges or installing corner gussets for easy installation and a superior seal.

950-01304 SUBURBAN POLAR WHITE DOOR For SW5DEA Water Heater.

0.

950-01308 SUBURBAN NEW STYLE POLAR WHITE DOOR

Suitable for SW6PA, SW6DA, SW6DEA and SW4DEA.



950-01312

SUBURBAN ARCTIC WHITE AUS VERSION RADIUS CORNER DOOR T/S

SW4&6DERA/DRA. 6282AAW



950-01314 SUBURBAN NEW STYLE BLACK DOOR


Suitable for SW6PA, SW6DA, SW6DEA and SW4DEA.



Specifications Dimensions (overall): 381W x 381H (mm)

950-01316 SUBURBAN EBONY BLACK AUS VERSION RADIUS CORNER DOOR T/S

SW4&6DERA/DRA. 6282AEB







SUBURBAN HEATER ACCESSORIES

950-01320

SUBURBAN PLASTIC DOOR LATCH CLIP ONLY (WHITE)

A replacement latch suitable for use on all Suburban HWS Doors.







950-01324 SUBURBAN PLASTIC DOOR LATCH CLIP ONLY (BLACK) For all models.



950-02500

SUBURBAN SWITCH & PLATE ASSY WHITE For SW6DA/DEA.233495/ old 232589

SUBURBAN HOT WATER HEATER FAQS

Are all Suburban Water Heaters equipped with an Anode Rod? What is its function? When should it be changed?

YES - all Suburban water heaters feature an anode rod. The anode equalizes aggressive water action, providing cathodic protection for the tank. It is a very important factor in tank life and should only be removed for inspection, draining or replacement. It is removable using a 1-1/16" thin wall socket. Under normal use, the anode rod will deteriorate. Because of this, we recommend it be replaced bi-annually or when consumption or weight loss of the rod is greater than 75%.

Note: Water with high levels of iron &/or sulphate will increase the rate of deterioration. To extend anode life, drain water from tank whenever the RV is not being used. Avoid any extended time of non-use with water in the tank.

Why does water drip from my water heater's pressure and temperature (P&T) relief valve?

You may experience water weeping or dripping from your water heater's pressure and temperature (P&T) relief valve when your water heater is operating. Water weeping or dripping does not mean that the P&T valve is defective. As water is heated, it expands. The water system in an RV is a closed system and does not allow for the expansion of heated water. When the pressure of the water system exceeds the relieving point of the P&T valve, the valve will relieve the excess pressure.

Can I add-on an electric element to a PA/DA Model (GAS ONLY Unit)? What will happen if I use it?

NO - the use of these aftermarket heating element devices may result in damage to components or the water heater. When aftermarket heating elements are inserted into the anode rod/drain connection, tank life is shortened by accelerating inner tank corrosion. This will be a non-warrantable situation. An upgrade is required to a GAS/ELECTRIC model, for this application.

What if I operate the water heater without water in the tank?

Operation without water in the tank on the 12V DC gas portion of the water heater can cause the copolymer insulation jacket to melt and can cause the ECO/Thermostat to trip. Operation without water in the tank on the 230V AC electric portion of the water heater will damage the element.

There is a bad odour coming from the hot water faucet. How can I correct this?

Odour from the hot water system is not a service problem and many water supplies contain sufficient amounts of sulphur to produce an odour. The odour is similar to rotten eggs and is often referred to as "sulphur water". Sulphur water is not harmful-only unpleasant to smell. Sulphur water can be caused by a chemical action or by bacteria. The key to eliminating this smell is heavy chlorination of the water system. Add about 177ml of chlorine (common household liquid bleach) to each 10 gallons in the water tank. Then run the heavily chlorinated water throughout the system, opening each faucet one at a time until you smell the chlorine. Let the RV sit a few days and the chlorine should take care of the problem. Then you will need to remove the chlorine by flushing the water system. If you don't have a water filtration system that removes chlorine, you may have a problem getting rid of the chlorine taste. You might consider adding such a system because it allows you to keep water chlorinated and this prevents several problems, including sulphur water. Chlorination also takes care of other types of bacteria and viruses.

Your Caravan Store with MORE !!

HWS MAINTENANCE ACCESSORIES



How do I drain my water heater?

Follow the steps below:

- 1. Turn off electrical power to the water heater either at the switch from the electric element or a breaker.
- 2. Shut off the gas supply to the water heater.
- 3. Turn off the pressure pump on the water system.
- 4. Open both hot and cold water faucets.
- 5. Remove the anode rod from the tank. (NOTE: TAKE CARE as water may be HOT when drained from the unit).
- 6. Follow the RV manufacturer's instructions for draining the entire water system.

950-02700

CAMCO SCREW-IN ELEMENT WRENCH 5"

FOR SUBURBAN HWS

This zinc-plated element wrench goes where other wrenches can't, allowing you to remove and replace screw-in elements with ease. It works in conjunction with your screwdriver and fits all 5" regular screw-in elements and 1-1/2" nuts.



950-02710 CAMCO T & P UNIVERSAL VALVE REMOVER

Replace temperature and pressure valves faster and more safely. The Valve Remover gives you better access to the water heater housing, reducing injuries. Fits Atwood and Suburban (Mor-Flo) water heaters



950-02720 CAMCO HWS TANK RINSER

Cleans the sediment that collects at the bottom of your water heater and flushes it out. Note, please use 800-01992 to connect the Tank Rinser to your garden hose.



950-02730 TUBE SPANNER 1 1/16" X 1 1/2" 250MM OVERALL LENGTH FOR SUBURBAN HWS

This two in one tool will work with Genuine Suburban Anodes and Heat Elements.







NAUTILUS IW60A ON DEMAND WATER HEATER



Enjoy endless hot water with Suburban's NAUTILUS On Demand RV Water Heater. Say "good-bye" to waiting for water to reheat in a conventional tank. Showers and baths are best enjoyed slowly, so live free from the restraints of limited hot water supplies. Dishes and even the laundry can be done with an infinite supply of hot water whenever and wherever, simultaneously from every fixture.

With no storage tank to heat water, the NAUTILUS On Demand RV Water Heater reduces weight and increases efficiency by only operating when the need for hot water arises. The NAUTILUS On Demand RV Water Heater uses an exclusive 60,000 BTU 2-Stage Modulating Combustion System (MCS) which instantaneously adjusts the LP gas input to provide consistent and endless comfort regardless of your hot water needs.

950-03000 SUBURBAN'S NAUTILUS ON DEMAND WATER HEATER

- developed with INDUSTRY -BEST:

- Exclusive 60,000 BTU Two-Stage Self Modulating Combustion System
- > Built-In Freeze Protection
- > Only 16.3kg Installed
- > Two-Year Limited Warranty

The EXCLUSIVE 2-Stage Modulating Combustion System (MCS) Monitors:

- > Inlet water temperature
- > Inlet water flow
- > Output water temperature
- > Combustion air fan speed
- Heat exchanger & burner operation



SUBURBAN NAUTILUS CONTROL CENTRE

The On Demand Control Center provides precise temperature control, reliable and consistent comfort from the convenience of your RV.

950-03500 SUBURBAN NAUTILUS CONTROL CENTRE - WHITE



950-03502 SUBURBAN NAUTILUS CONTROL CENTRE - BLACK



Your Caravan Store with MORE !!



SUBURBAN NAUTILUS VENTS

A Suburban replacement panel and vent cap are required when replacing Suburban 6, 10, 12, and 16 gallon tank units with the NAUTILUS On Demand RV Water Heater.

950-03504 SUBURBAN NAUTILUS VENT FOR 0 - 2.5CM (0 - 1 INCHES) WALL THICKNESS

SUBURBAN NAUTILUS VENT FOR 2.5 - 5.0 CM (1 - 2 INCHES) WALL

950-03506

THICKNESS



950-03512 SUBURBAN NAUTILUS ACCESS DOOR 6 GAL - BLACK



950-03514 SUBURBAN NAUTILUS ACCESS DOOR 10 GAL - WHITE



950-03516 SUBURBAN NAUTILUS ACCESS DOOR 10 GAL - BLACK

SUBURBAN NAUTILUS

6 GAL ATWOOD - WHITE

950-03518

ACCESS DOOR

950-03508 SUBURBAN NAUTILUS VENT FOR 5.0 - 7.6 CM (2 - 3 INCHES) WALL THICKNESS



SUBURBAN NAUTILUS ACCESS DOORS

Please note: The images below are shown with the vent cap installed for illustration purposes only. Replacement Panels and Vent caps are sold separately. The Suburban 10 Gallon Replacement panel is used for 10, 12 or 16 gallon capacity unit installations.

950-03511 SUBURBAN NAUTILUS ACCESS DOOR 6 GAL (22.7 LITRE) ARCTIC WHITE



950-03520 SUBURBAN NAUTILUS ACCESS DOOR

10 GAL ATWOOD - WHITE









Installation Configuration Examples

The NAUTILUS On Demand RV Water Heater from Suburban is a truly adaptable platform that offers a variety of installation options to suit your needs. The below configurations examples demonstrate the NAUTILUS system's industry leading versatility.

Example Configuration 1

The minimum specification install of the Nautilus system required only the system itself and a single vent to suit your vehicles wall thickness. Please note that the unit should be installed as close to wall as possible.



Example Configuration2

The maximum specification install of the Nautilus system requires the system itself, the Nautilus Control Centre (available in black or white), a single vent to suit your vehicles wall thickness and a single access door.



Your Caravan Store with MORE !!



PERFORMANCE SPECS	SUBURBAN NAUTILUS
Model	Nautilus IW60A, 5187A
Maximum Mj/Hr	64 (5) burners
Two-Stage Self Modulating Combustion System	YES Stage 1 Operation: 2 Burners Stage 2 Operation: 5 Burners
Fuel Source	Universal LP Gas
Dry Weight	15 kg with vent assembly Optional access panel 2.3 Kg shipping weight
12 VDC = AMPS	2.1 AMPS
Operational Voltage Range	10.2 - 14.5 VDC
MAXIMUM Output Water Temperature	50°C
Output Water Temperature - Factory Setting	50°C
Digital Control Center Temperature Range	35° - 50° (C)
Liters Per Minute (LPM) Required Flow	1.9 LPM
Freeze Protection	Standard
Warranty	2 - Year
Product Dimensions	316.6 mm W x 317.8 mm H x 464.9 mm D (includes inlet & discharge water lines)

	Water Temp. Heat Gain F	rom Incomming Water Temp.	
Input Water Temp	LPM	Output Water Temp	Gain
10°	5.7	48°	38°
	7.6	38°	28°
	11.4	29°	19°
15°	5.7	48°	33°
	7.6	43°	28°
	11.4	35°	20°
21°	5.7	50°	29°
	7.6	49°	28°
	11.4	39°	18°

NOTES

-		

12 Volt Compressor	186, 187	Anode Rod	333
12V Awnings	42, 43, 46	Antenna Diplexer	319
12V Fridge Fan	232	Antenna Outlets	178
12V Gas Detector	198	Antennae	304 - 310
12V Water Pumps	256 - 261	Anti-Flap Kits	24
15 AMP - 10 AMP Adapters	182, 183	Anti-Theft Kit	148
15A Leads	179	Anti-Theft Locks	132, 133, 148, 149
3 Stage Camper Lifter	51	Aqua Kem Blue	287, 288
360 Camera	314	Aqua Kem Green	288, 289
3-Way Fridges	237, 239	Aqua Kem Sachets	289
		Aqua Rinse	288, 289
AC41 Water Filler	262	Aqua Soft Toilet Paper	290
Access Doors	202, 203, 204, 206, 207	Argent HOBs	242
Accumulator Tanks	276	Argent Sink	277
Adapter Brackets - Fiamma	21, 22	Ark Bearing Kits	138
Adapters - Waeco	232	Ark Jockey Wheels	132
Adco RV Covers	121, 122	Ark Tow Balls	70
Adco Tyre Guards	123	Assist Handles	160, 161
Adhesive	214, 215	Astro Annexe	14
Adjustable Ball-Mount Attachment	95	Audio Entertainment	320, 324 - 329
Adjustable Roof Rack	117	Aussie Traveller AFK	25
Aero Flo Vent Cover	221	Aussie Traveller Black	25
Aeroplus Wind Deflector	148	Aussie Traveller Rafters	27
Air Compressor	186, 187	Aussie Traveller Spares	25, 27
Air Conditioner Gasket	4	Australite Four Seasons Hatch	217, 218
Air Conditioners	4, 5, 6, 7	Automated Satellites	321
Air Pump	186, 187	Auxiliary Showers	280, 281
Alarmed Trailer Lock	132	Awning Adapter	23
Alko Bearing Kits	138	Awning Cleaner	211
Alko Brakes	137, 138	Awning Hardware	37, 43
Alko Corner Steadies	144 ,145	Awning Hooks	25, 62
Alko Couplings	144	Awning Leg Brackets	23
Alko Jockey Wheels	130	Awning Lights	160, 161
Alko Water Tank	265	Awning Rafters	21, 27, 39
Aluminium - Truline	52	Awning Rain Guards	22
Aluminium Cladding	54	Awning Repair Tape	26
Aluminium H-Frame	4	Awning Stabiliser Kits	25, 26, 62
Aluminium Step	134, 135	Awning Support Cradle	44
Amp Fibian Surge Protector	183	Awning Support Claule Awning Tiedowns	25, 26, 62
AmpFibian Adapters	182, 183	-	17 - 21, 37 - 47
Anbi	159	Awnings	11 21, 31 41
Anderson Plugs	178	Bag Awning Poles	28
Annex Awning	13	Ball Level	141
Annex Door Roller	27	Ball Valves	198
Annex Matting	29, 30, 31	Ball Weight Scales	146



Barbeque	247	
Barbeque Slide Kit	247	
Barbs	258	
Bargman Lights	160	
Base Plate	147	
Bathroom Accessories	284	
Bathroom Cleaner	289	
Bathroom Fixtures	282, 284	
Bathroom Fixtures - WaterMark	282, 283	
Bathroom Module	282	
Batteries	78, 157, 158	
Battery Boxes	158	
Battery Isolator	159	
Battery Monitors	78, 156	
Bayonet Dust Cap	198	
Bayonet Socket	198	
Bearing Cones	138, 139, 140	
Bearing Seals	138, 139, 140	
Bearings	138, 139, 140	
Bed End Garages	119	
Bed Frames	49	
Bed Saddles	52	
Bezel for Sink	278	
Bike Rack Ramp	87	
Bike Racks	86, 87, 118	
BiPots	285	
Birds Eye Camera	314	
Black Corner Steady	145	
Black Nuova Mapa Adjustable Table	113	
Black Shale Fade - Awning	40	
Black Streak Remover	211	
Black Sunscreen	34, 35, 36	
Black TV Brackets	315, 316	
Blinds	150	
Bluetooth Speakers	320, 329	
Boaties Cookware	106	
Bora Fan	191	
Bostik Compounds	214	
Brackets for Awning Legs	23	
Brackets for Pole Carriers	109	
Brackets For TVs	315, 316	
Brake Controllers	77, 78, 79	
Brake Magnet	137	
Brake Shoe Kit	138	
Brass Fittings	195, 196, 197	

	Break Away Coil	78
	Break Away Kits	79
	Break Away Switches	77, 78, 79
	Breaksafe Components	77, 78, 79
	Breha Hand Pumps	281
	Briggs & Stratton Generator	192
	Briggs & Stratton Inverter Generators	192
	Brooms	107
	Bubble Levels	141
	Bucket	61
	Cabin Hooks	206
C	Cable Ties	189
	Caframo Fans	190, 191
	Cafree Altitude Support Pole	39
	Camco Camping Essentials	61
	Camco Chocks	126
	Camco Cleaning	211
	Camco Curved Leveller	127
	Camco Fridge Bars	107
	Camco Grab Handles	119
	Camco Rhinoflex	296
	Camco Sewer Fittings	296, 297
	Camco Sewer Hose	296, 297
	Camco Toilet Drop Ins	298
	Camco Toilet Tissue	290
	Camec Door Locks	208
	Camper Covers	121
	Camper Lifter	51
	Camper Stone Shields	151
	Camper Trailer Storage	119
	Camping Essentials	60, 61, 62, 63, 64
	Camping Furniture	60
	Canopy Easy Lift Arms	50
	Canopy Lift Mechanisms	50
	Car Audio	324
	Caravan Bed Frames	49
	Caravan Ceramic Coating	212
	Caravan Covers	121
	Caravan De-Flapper Kits	25
	Caravan Loo Treatment	298
	Caravan Power Adapters	182, 183
	Caravan Reversing Cameras	311 - 314
	Caravan Stone Shield	151
	Caravan Supply Leads	187, 188

Caravan Touch Up Paint	213	Coast Bathroom Accessories	284
Caravanstore Awnings	16	Coast Bearing Seals	139, 140
Caravanstore Centre Rafter	21	Coast Bike Racks	86, 87, 118
Carbon Monoxide Alarm	156	Coast Camping Furniture	60
Carbon Monoxide Alarm	156	Coast Carriers	109
Carefree Altitude Awnings	37, 38	Coast Clean Kit	212
Carefree Awning Hardware	37, 43	Coast Coupling Lock	133
Carefree Awning Maintenance Tips	46	Coast Doors	202, 203, 204
Carefree Awning Spares	45	Coast Fire Pits	64
Carefree Awnings	37 - 44	Coast Hand Pump	282
Carefree Box Awning	46	Coast Jockey Wheels	129
Carefree Curved Rafter	39	Coast Leads	179
Carefree Rafters	39, 43, 44	Coast Lights	160, 161, 162
Carefree Straight Rafter	39	Coast Matting	29, 30
Cargo Bag	82	Coast Picnic Tables	114 - 116
Cargo Bar	71	Coast Pop Top Support	51
Carry Bag	60	Coast Red Ramps	128
Carry Bike Accessories	90, 91	Coast Red Tread and Store	129
Carry Bikes	88 - 92	Coast Roof Rafter	27
Cassette Tank Cleaner	289	Coast Step	133
Cassette Toilets	291, 292	Coast Steps	133, 134
Caulking	215	Coast Sunscreens	32 - 36
CD/DVD Players	327	Coast Tables	114 - 116
Ceramic Coating	212	Coast Tie Downs	62
Ceramic Sink	280	Coast Water Tanks	266
Check Valves	259	Coax Cable Connection	178
Chocks	126, 127, 128	Coaxial Sockets	178
Chromed Faucets	282, 283	Coffee Cup	66, 69
Circuit Breaker Leads	180	Collapsible Bucket	61
Circuit Breakers	180	Collapsible Cupboard	60
Cladding	54	Collapsible Homeware	65
Cleaners	123, 124, 211, 212	Collapsible Storage	65
Cleaners for HWS Tanks	335	Coloured Cups	67 - 69
Cleaning Kit	212	Coloured Plates	68
Cleaning Products	123, 124, 211, 212	Columbia Doors	208
Clip On Mirrors	74	Combination Cookers	240 - 244
Clip Systems	23	Comet Annexe	15
Clips	71	Compact Brake Controller	77
Clipsal Fittings	177, 178	Compact IQ Brake Controller	77
Clothes Airer	61, 106	Concentrated Toilet Drop Ins	298
CMS Fittings	180, 181	Cones for Bearings	138, 139, 140
CO2 Alarm	156	Control Boxes For Windows	209, 210
Coast Aluminium	54	Controllers - Throttle	100
Coast Annex Awning	13	Cookers	241 - 248
Coast Awning Wall Kits	12	Coolmatic Fridges	233, 234



Copper Pigtails	
	194
Corner Insert For Windows	209
Corner Steadies	144, 145
Couple-Mate Reversing Hitch	141
Coupling Locks	132, 133, 148, 149
Couplings	142, 144
Covers - Carry Bikes	91
Covers - Circuit Breakers	180
Covers - RV	121
Covers - Vents	221
Crank Up Satellite Spares	307, 308
Cross Bars	117
CRX Fridge Freezers	233, 234
Cupboard	60
Cupboard Rosettes	207
Cups	66 - 69
Curt Spectrum	79
Curt Towing Accessories	79 - 82
Curtain Track	53
Curved Centre Rafter	21, 27, 39
Decoder	322
Deep Cycle Batteries	157
Deodorisers For Toilets	277, 287 -290, 298
DGN Hinges	209
DGN Hinges Dicor Sealant	209 213
Dicor Sealant	213
Dicor Sealant Diesel Fuel Tank	213 8
Dicor Sealant Diesel Fuel Tank Diesel Heaters	213 8 7, 8
Dicor Sealant Diesel Fuel Tank Diesel Heaters Digital Signal Finders	213 8 7, 8 310
Dicor Sealant Diesel Fuel Tank Diesel Heaters Digital Signal Finders Dinnerware	213 8 7, 8 310 68, 69, 104, 105
Dicor Sealant Diesel Fuel Tank Diesel Heaters Digital Signal Finders Dinnerware Directors Chair	213 8 7, 8 310 68, 69, 104, 105 60
Dicor Sealant Diesel Fuel Tank Diesel Heaters Digital Signal Finders Dinnerware Directors Chair Dish Drainer	213 8 7, 8 310 68, 69, 104, 105 60 65, 106
Dicor Sealant Diesel Fuel Tank Diesel Heaters Digital Signal Finders Dinnerware Directors Chair Dish Drainer Dish Holder	213 8 7, 8 310 68, 69, 104, 105 60 65, 106 106
Dicor Sealant Diesel Fuel Tank Diesel Heaters Digital Signal Finders Dinnerware Directors Chair Dish Drainer Dish Holder D035	213 8 7, 8 310 68, 69, 104, 105 60 65, 106 106 142
Dicor Sealant Diesel Fuel Tank Diesel Heaters Digital Signal Finders Dinnerware Directors Chair Dish Drainer Dish Holder D035 D035 Lock Dometic Air Conditioners	213 8 7, 8 310 68, 69, 104, 105 60 65, 106 106 142 132
Dicor Sealant Diesel Fuel Tank Diesel Heaters Digital Signal Finders Dinnerware Directors Chair Dish Drainer Dish Holder D035 D035 Lock Dometic Air Conditioners Dometic Dust Reduction System	213 8 7, 8 310 68, 69, 104, 105 60 65, 106 106 142 132 4, 5, 7 218
Dicor Sealant Diesel Fuel Tank Diesel Heaters Digital Signal Finders Dinnerware Directors Chair Dish Drainer Dish Holder D035 D035 Lock Dometic Air Conditioners Dometic Dust Reduction System Dometic Fridge Spare Parts	213 8 7, 8 310 68, 69, 104, 105 60 65, 106 106 142 132 4, 5, 7 218 235, 236
Dicor Sealant Diesel Fuel Tank Diesel Heaters Digital Signal Finders Dinnerware Directors Chair Dish Drainer Dish Holder D035 D035 Lock Dometic Air Conditioners Dometic Dust Reduction System Dometic Fridge Spare Parts Dometic Fridges	213 8 7, 8 310 68, 69, 104, 105 60 65, 106 106 142 132 4, 5, 7 218 235, 236 234
Dicor Sealant Diesel Fuel Tank Diesel Heaters Digital Signal Finders Dinnerware Directors Chair Dish Drainer Dish Holder D035 D035 Lock Dometic Air Conditioners Dometic Dust Reduction System Dometic Fridge Spare Parts Dometic Fridges Dometic Fridges	213 8 7, 8 310 68, 69, 104, 105 60 65, 106 106 142 132 4, 5, 7 218 235, 236
Dicor Sealant Diesel Fuel Tank Diesel Heaters Digital Signal Finders Dinnerware Directors Chair Dish Drainer Dish Holder D035 D035 Lock Dometic Air Conditioners Dometic Air Conditioners Dometic Fridge Spare Parts Dometic Fridges Dometic Fridges Dometic Heating System - Air Dometic H-Frame	213 8 7, 8 310 68, 69, 104, 105 60 65, 106 106 142 132 4, 5, 7 218 235, 236 234 8 4
Dicor Sealant Diesel Fuel Tank Diesel Heaters Digital Signal Finders Dinnerware Directors Chair Dish Drainer Dish Holder D035 D035 Lock Dometic Air Conditioners Dometic Dust Reduction System Dometic Fridge Spare Parts Dometic Fridges Dometic Fridges Dometic Heating System - Air Dometic H-Frame Dometic Rangehoods	213 8 7, 8 310 68, 69, 104, 105 60 65, 106 106 142 132 4, 5, 7 218 235, 236 234 8 4 228
Dicor Sealant Diesel Fuel Tank Diesel Heaters Digital Signal Finders Dinnerware Directors Chair Dish Drainer Dish Holder D035 D035 Lock Dometic Air Conditioners Dometic Air Conditioners Dometic Fridge Spare Parts Dometic Fridges Dometic Fridges Dometic Heating System - Air Dometic H-Frame Dometic Rangehoods Door Catch	213 8 7, 8 310 68, 69, 104, 105 60 65, 106 106 142 132 4, 5, 7 218 235, 236 234 8 4 235, 236 234 8 4 228 207
Dicor Sealant Diesel Fuel Tank Diesel Heaters Digital Signal Finders Dinnerware Directors Chair Dish Drainer Dish Holder D035 D035 Lock Dometic Air Conditioners Dometic Dust Reduction System Dometic Fridge Spare Parts Dometic Fridges Dometic Fridges Dometic Heating System - Air Dometic H-Frame Dometic Rangehoods	213 8 7, 8 310 68, 69, 104, 105 60 65, 106 106 142 132 4, 5, 7 218 235, 236 234 8 4 228

	Door Locks	208
	Door Mosquito Nets	108
	Door Roller	27
	Door Storage Pockets	120
	Doors For Suburban Heaters	333
	Double Sided Sailtrack	53
	Draught Skirt	11
	Drifter Monitor	156
	Drink Water Filtration Kit	259
	Drink Water Freshener	277
	Drink Water Hose	263, 264
	Drinkware	66 - 69
	Drum Brakes	136, 137, 138
	DS- 5 Satellite Spares	307, 309
	DT- 8 Mark 3 Antenna	310
	Duplex Oven	242
	Dust Cap for Bayonets	198
	Dustbin	107
E	Easy Dry	106
Ľ.,	Easy-Tune Signal Finder	310
	Eaz Lift Hitches	94 - 97
	Eaz Lift Sway Controls	96
	Eclipse Awnings	42, 43
	EcoSpin Portable Washer	231
	Egg Carriers	61
	Electrex Electrical Components	188
	Electric BBQ	248
	Electric Brake Magnet	137
	Electric Drum Brakes	136, 137, 138
	Electric Steps	135
	Electrical Equipment	156 - 192
	Electronic Brake Controllers	77, 78, 79
	Electronic Throttle Controllers	100
	Electus Anderson Plug	178
	Electus RCD	182
	Elixir Mini Vent	216
	End Plug For Windows	209
	Endless Breeze Fan	156
	Enduromats	31
	Explore Levels	127
	Extension Leads	179
	Exterior Doors for Suburban	333
	External Cookers	247
	External Showers	280, 281

Your Caravan Store with MORE !!

D

F35 Pro Awnings	17	Filters	259
F45 Awnings	17, 18	Filtration Kit	259
F65 Replacement Awnings	19, 20, 21	Fire Blanket	110
F80	19, 20, 21	Fire Extinguisher	110
Falcon Mirrors	74	Fire Extinguisher Holders	110
Fan and Light Combo	156	Fire Pit	64
Fans	156, 190, 191, 216 - 222	First Aid	110
Fantastic Endless Breeze Fan	156	Fix-A-Tap Hose	263
Fantastic Vents	218	Flag - Happy Hour	61
Faucets	282, 283	Flat Out Hose	263
Female Gas Floor Socket	198	Flat Out Storage Reels	108
Festoon Globes	165	Flick Mixers	282, 283
Fiamma Accumulator Tank	276	Floor Matting	29, 30, 31
Fiamma Adapter Brackets	21, 22	Foam Tape	54
Fiamma Awnings	17 - 21	Fold Away Antennae	309
Fiamma Carry Bikes	88 - 92	Folding Bike Rack	86, 87
Fiamma Door Holder	118	Folding Chair	60
Fiamma Draught Skirt	11	Folding Ironing Board	107
Fiamma Easy Dry	106	Folding Recovery Boards	129
Fiamma F80	19, 20, 21	Folding Tables	114 - 116
Fiamma Fast Clip	23	Four Seasons Hatch	218
Fiamma Ladders	24	Frames For Beds	49
Fiamma Levels	126	Freedom Awning	46
Fiamma Omni Stop	108	Freeview Decoder	307
Fiamma Privacy Rooms	9, 10	Freeview TVs By Telesat	307
Fiamma Rafters	21	Fresh Up Sets (Thetford)	294
Fiamma Rain Guards	22	Fresh Water Pump	256 - 261
Fiamma Rivets	22	Fridge Airator	107
Fiamma Royal Blue	18, 19 ,20 , 21	Fridge Bars	107
Fiamma Royal Grey	17 - 21	Fridge Braces	107
Fiamma Security Handles	118	Fridge Fans	232
Fiamma Side Walls	11	Fridge Sunscreen	36
Fiamma Soap Dispenser	108	Fridge Switch	232
Fiamma Steps	134	Fridge Vent Sunscreen	36
Fiamma Storage Pockets	120	Fridge/Freezers	233 - 239, 249 - 252
Fiamma Table Leg Parts	111	Fridges	233 - 239, 249 - 252
Fiamma Toilet Tissue	290	Front Sunscreens	32 - 36
Fiamma Toilets	285	Fuel Filler	261
Fiamma Vents	219, 220	Fuel Storage	8, 276
Fiamma Waste Tank	219, 220	Fuel Tanks	8, 276
Fiamma Water Fillers		Furrion	311, 325 - 328
	261	Furrion Vision S Camera	311
Fiamma Water Tank	266	Fusion Audio Entertainment	324
Fiamma Winding Handles	22, 23		
Fiesta Awnings	40, 41, 42	G Galvanised H-Frame	2



	70
Galvanised Shackles	72
Gas Bottle Slide Kit	199
Gas Cradles	199
Gas Cylinder Strap	199
Gas Cylinders	199
Gas Detectors	199
Gas Fittings	195, 196, 197
Gas Floor Socket	198
Gas Hose	194, 195, 196
Gas Regulators	193, 194
Gas Sealant	193
Gas Sealing Tape	193
Gas Struts	48
Gas Testing Nipple	198
Gas Unions and Adapters	195, 196, 197
Gas Water Heaters	329 - 332
Gasket Kit - Air Conditioner	4
Generators	192
Globes	165
Glo-X	62, 63
Grab Handles	118, 119, 160, 161
Grey Picnic Table	115, 116
Grey Water Deodoriser	277, 287 -290, 298
•	123
Guard - Tyre	
Gullwing Hitch Lock	149
Guy Ropes	62
Hand Brake Spares	73
Hand Pumps	281, 282
Happy Bowl Toilet Liners	300
Happy Hook Awning Tie	25
Happy Hour Flag	61
Happy Wanderer Antennae	310
Happy Wanderer Signal Booster	310
Harrier Air Conditioner	5, 7
Hatch	216 -223
Hayman Reese Brake Controllers	77
Hayman Reese Hitches	92, 93
HDMI Cable	318
HDMI Splitter	319
Heavy Duty Coupling Locks	132, 133, 148, 149
Heavy Duty Water Tanks	266
Heavy Duty Wheel Clamp	142
Hex Winder Handle	142
	1.11
H-frames	4

		010
	Hinge	210
	Hitch Locks	71, 132, 133, 148, 149
	Hitch Step	72
	Hold Down Strap Kit	25, 26, 62
	Holman Hose Adapter Set	267
	Hooks for Cabins	206
	Hose - Carriers	109
	Hose - Gas	194, 195, 196
	Hose - Lido Junior	246
	Hose - Sewer	294, 295, 296, 297
	Hose - Shower	280 - 283
	Hose - Water	
		263, 264
	Hose Adapters	267
	Hose Connector Set	267
	Hose Storage	109
	Hot Pot Electric BBQ	248
	Hot Water Service Flusher	335
	Hot Water Services	329 - 332
	Hub Drums	136, 137, 138
	Hush Smoke Alarm	156
	HWS Tank Rinser	335
	Hydrosilex	212, 213
	Ibis Air Conditioner	4
I	Ibis Air Conditioner In-Line Check Valves	4 259
l		
l	In-Line Check Valves	259
1	In-Line Check Valves Interconnecting Leads	259 180
I	In-Line Check Valves Interconnecting Leads Interior Ladders Interior Lights	259 180 24 162, 166, 167
I	In-Line Check Valves Interconnecting Leads Interior Ladders Interior Lights Interior Speakers	259 180 24 162, 166, 167 324, 327
1	In-Line Check Valves Interconnecting Leads Interior Ladders Interior Lights Interior Speakers Inverter Generators	259 180 24 162, 166, 167 324, 327 192
1	In-Line Check Valves Interconnecting Leads Interior Ladders Interior Lights Interior Speakers	259 180 24 162, 166, 167 324, 327
1	In-Line Check Valves Interconnecting Leads Interior Ladders Interior Lights Interior Speakers Inverter Generators Ironing Board	259 180 24 162, 166, 167 324, 327 192 107
J	In-Line Check Valves Interconnecting Leads Interior Ladders Interior Lights Interior Speakers Inverter Generators Ironing Board Jack Pads	259 180 24 162, 166, 167 324, 327 192 107
J	In-Line Check Valves Interconnecting Leads Interior Ladders Interior Lights Interior Speakers Inverter Generators Ironing Board Jack Pads Jack Stands	259 180 24 162, 166, 167 324, 327 192 107 125 125, 126
J	In-Line Check Valves Interconnecting Leads Interior Ladders Interior Lights Interior Speakers Inverter Generators Ironing Board Jack Pads Jack Stands Jacks	259 180 24 162, 166, 167 324, 327 192 107 125 125, 126
J	In-Line Check Valves Interconnecting Leads Interior Ladders Interior Lights Interior Speakers Inverter Generators Ironing Board Jack Pads Jack Stands Jacks Japanese Bearings NSK	259 180 24 162, 166, 167 324, 327 192 107 125 125, 126 125, 126 125, 126 140
J	In-Line Check Valves Interconnecting Leads Interior Ladders Interior Lights Interior Speakers Inverter Generators Ironing Board Jack Pads Jack Stands Jacks Japanese Bearings NSK Jayco Bag Awning Poles	259 180 24 162, 166, 167 324, 327 192 107 125 125, 126 125, 126 125, 126 140 28
J	In-Line Check Valves Interconnecting Leads Interior Ladders Interior Lights Interior Speakers Inverter Generators Ironing Board Jack Pads Jack Stands Jacks Japanese Bearings NSK Jayco Bag Awning Poles Jayco Fan Light	259 180 24 162, 166, 167 324, 327 192 107 125 125, 126 125, 126 125, 126 140 28 156
J	In-Line Check Valves Interconnecting Leads Interior Ladders Interior Lights Interior Speakers Inverter Generators Ironing Board Jack Pads Jack Stands Jacks Japanese Bearings NSK Jayco Bag Awning Poles	259 180 24 162, 166, 167 324, 327 192 107 125 125, 126 125, 126 125, 126 140 28
J	In-Line Check Valves Interconnecting Leads Interior Ladders Interior Lights Interior Speakers Inverter Generators Ironing Board Jack Pads Jack Stands Jacks Japanese Bearings NSK Jayco Bag Awning Poles Jayco Fan Light	259 180 24 162, 166, 167 324, 327 192 107 125 125, 126 125, 126 125, 126 140 28 156
J	In-Line Check Valves Interconnecting Leads Interior Ladders Interior Lights Interior Speakers Inverter Generators Ironing Board Jack Pads Jack Stands Jacks Japanese Bearings NSK Jayco Bag Awning Poles Jayco Fan Light Jensen Spare Parts	259 180 24 162, 166, 167 324, 327 192 107 125 125, 126 125, 126 125, 126 140 28 156 217
J	In-Line Check Valves Interconnecting Leads Interior Ladders Interior Lights Interior Speakers Inverter Generators Ironing Board Jack Pads Jack Stands Jacks Japanese Bearings NSK Jayco Bag Awning Poles Jayco Fan Light Jensen Spare Parts Jerry Can Holders	259 180 24 162, 166, 167 324, 327 192 107 125 125, 126 125, 126 125, 126 140 28 156 217 136
J	In-Line Check Valves Interconnecting Leads Interior Ladders Interior Lights Interior Speakers Inverter Generators Ironing Board Jack Pads Jack Stands Jack Stands Japanese Bearings NSK Japanese Bearings NSK Jayco Bag Awning Poles Jayco Fan Light Jensen Spare Parts Jerry Can Holders Jockey Wheel Clamps	259 180 24 162, 166, 167 324, 327 192 107 125 125, 126 125, 126 125, 126 125, 126 125, 126 125, 126 120, 121
J	In-Line Check Valves Interconnecting Leads Interior Ladders Interior Lights Interior Speakers Inverter Generators Ironing Board Jack Pads Jack Stands Jack Stands Japanese Bearings NSK Japanese Bearings NSK Jayco Bag Awning Poles Jayco Fan Light Jensen Spare Parts Jerry Can Holders Jockey Wheel Clamps Jockey Wheel Receiver	259 180 24 162, 166, 167 324, 327 192 107 125 125, 126 125, 126 125, 126 140 28 156 217 136 130, 131 126
J	In-Line Check Valves Interconnecting Leads Interior Ladders Interior Lights Interior Speakers Inverter Generators Ironing Board Jack Pads Jack Stands Jack Stands Jacks Japanese Bearings NSK Jayco Bag Awning Poles Jayco Fan Light Jensen Spare Parts Jerry Can Holders Jockey Wheel Clamps Jockey Wheel Receiver Jockey Wheels	259 180 24 162, 166, 167 324, 327 192 107 125 125, 126 125, 126 125, 126 125, 126 125, 126 140 28 156 217 136 130, 131 126 129 - 131

Your Caravan Store with MORE !!

.

Н

John Guest WaterMark Fittings 270, 271 JRV Tank Monitors 276 Jug 70 Kirra Annex Awning 13 Kit Set - Tent 13 Kitchen Broom 107 Kitchen Sinks 277, 278, 279 Kojack Jack Kit 147 Kombi Hatch 219 Kovix 132 Ladders 24 Lantern Hanger 61 Lap Sealant 213 61, 106, 229, 231 Laundry Accessories LCI Lippert Brakes 136, 137 LCI Sway Command 85 LED Bulbs 166,167 LED Picnic Table 115, 116 LED TVs 317, 325 160 - 167 LEDs Lenses for Lights 160 Levelling Systems 126, 127, 128 Lido Junior Cookers 246 Lift Mechanisms 50 Lift-O-Mat Struts 48 Lighting Tracks 26 Lights 156, 160, 161, 162, 164 - 167, 169 - 170 Link Box For Windows 209, 210 55, 56 Lipper Slide Outs 136, 137 Lippert Brakes Lithium Batteries 157 Load Indicator 146 Lockable Fuel Filler 261 Lockable Water Fillers 261 Loo Treatment 298 193 Loxeal Sealant Luggage Rack 117 191 Maestro Male Bayonet Socket 198 Manchester Tanks 199 Marine Speakers 324, 328 Matting 29, 30, 31 Max De-Flapper Kits 25

MaxxAir Ventilation	221
Melamine Dinnerware	104, 105
Mesh - Stone Shield	152
Metal Grab Handles	205
Microwave Oven	248
Microwave Turntable	248
Mildew Remover	211
Milenco Aero	74
Milenco Doors	208
Milenco Mirrors	74
Milenco Security Pin	132
Milenco Wedges	150
Millard Water Tank	265
Mini AmpFibian	182
Mini Dish Drainer	106
Mini First Aid Kit	110
Mini Vent	216
Minigrill HOBs	244
Mirrors	74, 75, 76
Mobile Wifi Router	323
Modular Water Tank	266, 267
Mold Inserts	52, 53
Mosquito Nets	108
Motorhome Covers	121
Motorhome Reversing Cameras	311 - 314
Mounting Blocks	180
мррт	186
Mud Flaps - Stone Shield	152
Muller PVC Vent	223
Multi Purpose Floor Matting	29, 30, 31
Multi Switch	319
My Coolman	249, 250
Narva Electrical Fittings	171 - 175
Narva Heavy Duty Connector	187, 188
Narva Lights	163, 164
Narva Plugs and Sockets	184
Nelson Marine Cooker	243
Nelson Marine Cooker	243
Nemesis Wheel Clamp	148
Neta Hose Adapter	267
No Nails Adhesive	214
Non-Slip Matting	29, 30, 31
NSK Japanese Bearings	140
Nuova Mapa Steps	135



Nuova Mapa Table Leg	113
Nuts	134
Nylon Bushes	145
Odour-B-Gone Toilet Disks	299
Off Road Couplings	142
Off Road Hitch Lock	149
Offiside Privacy Screen	36
On Demand Water Heater	336 - 339
Orbit Air	14 - 16
Organiser	60
Outback RV Super Wash	124
Outdoor Furniture	60
Outlets For Waste	279
Ovens	240 - 244
Owners Handbook	110
Padded Chair	60
Palm	66 - 69
Panorama Door Locks	208
Pedal Box Throttle Controllers	100
Picnic Tables	114 - 116
Pigtails	194
Pipeline Plumbing Fittings	275
Plas-T-Cote	213
Plastic Bag Storage	107
Plastic Bed Saddles	52
Plastic Fuel Cans	276
Plastic Glasses	66 - 69
Plastic Grab Handles	118, 119, 160, 161
Plastic Plumbing Fittings	267-275
Plastic Steps	134
Plate Storage	106
Plugs	175 - 182
Plugs - Sinks	279
Plumbers Silicone	214, 215
Plumbing Fittings	267-275
Plumbing Fittings - WaterMark	270, 271
POD Adapter	183
Pole Carriers	109
Polysafe Drinkware	66
Pop Top Covers	121
Pop Top De-Flapper Kits	25
Pop Top Insert Bow	50
Pop Top Roof Clamps	51
	NutsNylon BushesOdour-B-Gone Toilet DisksOff Road CouplingsOff Road Hitch LockOffiside Privacy ScreenOn Demand Water HeaterOrbit AirOrganiserOutback RV Super WashOutdoor FurnitureOutlets For WasteOvensOwners HandbookPadded ChairPalmPanorama Door LocksPedal Box Throttle ControllersPicnic TablesPigtailsPipeline Plumbing FittingsPlastic Bag StoragePlastic GlassesPlastic GlassesPlastic Grab HandlesPlastic StepsPlate StoragePlugsPlugs - SinksPlumbing FittingsPlumbing FittingsPlumbing FittingsPlumbing FittingsPlumbing FittingsPlunbing FittingsPlunbing FittingsPlunbing FittingsPlunbing FittingsPlunbing FittingsPlunbing FittingsPlunbing FittingsPlunbing FittingsPlumbing FittingsPlunbing FittingsPlop Covers<

	Pop Top Supports	51
	Pop-A-Bag Holder	107
	Porch Lights	160, 161, 162
	Porta Pottis	286
	Portable Fridges	249 - 252
	Portable Hard Drive	322
	Portable RCD	182
	Portable Speakers	328
	Portable Washers	231
	Portable Waste Tank	292, 297
	Pots and Pans	106
	Power Adapters	182, 183
	Power Cord Storage	109
	Power Generators	192
	Power Inlets	175 - 177
	Power Inverter	192
	Power Outlets	175 - 177
	Power Points	175 - 182
	Powerless Light	62, 63
	Premier One Cleaning	123, 124
	Privacy Rooms	9, 10
	Privacy Sunscreens	32 - 36
	Prodigy Brake Controller	77
	Protection Pad	71
	Protector Shade Stays	210
	PurpleLine	147-149
	Push Button Catch	207
	Push Rod	52
	PVC Vent	223
	PWM	186
0	Qube Porta Pottis	286
<u>u</u>	Quell Carbon Monoxide Alarm	156
	Quick Fit Bike Racks	86, 87
R	Radio Antenna	310
	Radios	324, 327
	Rain Guards	22
	Ratchet Straps	199
	Recovery Boards	129
	Reflectors	168
	Regulators - Gas	193, 194
	Regulators - Solar	186
	Regulators - Water Pressure	259
	Reich Mirrors	76

Deneir Tene	27	Catao Driftor	157
Repair Tape Benlacement Awning Delec	26 28	Setec Drifter Sewer Fittings	156
Replacement Awning Poles	20 165	Sewer Hose	294, 295, 296, 297
Replacement Globes	216 - 220	Sewer Hose Connections	294, 295, 296, 297 294, 295, 296, 297
Replacement Vent Lids			294, 295, 296, 291
Reverse Cycle Air Conditioners	4, 5, 6, 7	Shackle Spares	
Reversing Aids	141	Shackles	143
Reversing Cameras	311 - 314	Shade Stays	210
Rhinoflex - Camco	296, 297	Shanks - Eaz Lift	95
Rivets	22	Shanks - Hayman Reese	93
Roll Out Awnings	40, 41, 42	Shoe Rack	60
Rollo Vent 40	220	Shower Hoses	280 - 283
Roof Cladding	54	Shower Kits	280 - 283
Roof Clamps	51	Shower Mixers	280 - 283
Roof Racks	117	Showers	280 - 283
Roof Rafters	21, 27, 39	Shurflo Accumulator Tank	276
Roof Sealant	213	Shurflo Barbs	258
Roof Storage	117, 118	Shurflo Filters	258
Rosettes	207	Shurflo Filtration Kit	259
Rotary Vent	223	Shurflo Pumps	256, 257
Rubber Bezel	279	Shurflo Regulators	259
Rubber Radio Antenna	310	Shurflo Spare Parts	258
Rubbish Bin	107	Side Cladding	54
RV Electronics Fridge Switch	232	Side Sunscreens	32 - 36
RV Plus Power Adapter	183	Side Wall for Fiamma Awnings	11
RV-02 Max Power Adapter	183	Signal Finders	305, 310
Sachets - Thetford Aqua Kem	289	Silicone Sealants	214, 215
,	98, 99	Simson ISR	215
Safe Towing Tips		Single Sided Sailtrack	53
Sailtrack	53	Sink Plugs	279
Salad Bowl	70	Sinks	277, 278, 279
Saracen Hitch Locks	148, 149	Sirocco Fan	190
Satellite Decoder	322	Sizzler Accessories	247
Satellites	321	Sizzler Barbeque	247
Satking Satellite Box	322	Skymaxx Skylight	222, 223
Screw-On Level	141	Slide Kit - Gas Bottle	199
Scupper Vent	223	Slide Kits - Barbeque	247
Sealant	214, 215	Slide Lock for Windows	210
Sealing Tape	54	Slide Out Rooms	55, 56
Seals for Bearings	138, 139, 140	Slotted Winder Handle	131
Security Cable	133	Smart TV	320
Security Handles	118, 119	Smev Sinks	278
Sensar HV Antenna	304, 305	Smoke Alarm	156
Sensar RVH 3095 Antenna	305	Soap Dispenser	108
Sensor Pro	305	Sockets	184
Service Doors	202, 203, 204, 206, 207	Solar Fridge Fan	232



S

coastrv.com.au

Solar Panels	185	Sphere Solar Regulators	186
Solar Regulators	186	Sphere TV Brackets	315, 316
Spanner Tube- Suburban	335	Sphere TV Fittings	319
Spanners	141	Sphere Washing Machines	229, 230, 231
Spare Awning Poles	28	Sphere Wifi Router	323
Spare Parts - Carefree	45	Spigot Bracket	27
Spare Parts - Dometic Fridges	235, 236	Splitter	319
Spare Parts - Eaz Lift	96, 97	Spring Bushes	145
Spare Parts - Fiamma Bi-Pots	285	Square Water Fillers	262
Spare Parts - Fiamma Vents	220	Stabiliser - Awning	25, 26, 62
Spare Parts - Fiamma Waste Tank	297	Stabiliser Jacks	126
Spare Parts - Freedom Awning	47	Stabilus Gas Struts	48
Spare Parts - Hand Brake	143	Stack-A-Plate	106
Spare Parts - Mirrors	75	Stainless Steel Sinks	277, 278, 279
Spare Parts - Prodigy	78	Stakka Jacks	125
Spare Parts - Reversing Cameras	312	Step Covers	134
Spare Parts - Shurflo Filtration Kit	259	Steps	133 - 135
Spare Parts - Shurflo Pumps	256 - 261	Stone Shields	151
Spare Parts - Sphere Microwave	248	Storage for Batteries	158
Spare Parts - Sphere Washing Machine	230	Storage for Kitchenware	106
Spare Parts - Stone Shields	152	Storage for Water	265, 266, 267
Spare Parts - Suburban	329 - 332	Straight Centre Rafter	21
Spare Parts - Thetford Cookers	244, 245	Strap Ratchet	199
Spare Parts - Thetford Fridges	239, 240	Striker Plate	207
Spare Parts - Thetford Toilets	293, 294	Strip Caulking	215
Spare Parts - Vents	216 - 220	Suburban Anode Rod	333
Spare Parts - Winegard	306 - 309	Suburban Exterior Doors	333
Spare Parts - Winegard Satellite	307, 308	Suburban Spare Parts	329 - 332
Spare Parts Carefree Altitude Awnings	38	Suburban Water Heater Tips	334
Spares - Outlet Flaps	177	Suburban Water Heaters	329 - 332
Spares - Shackles	143	Sunscreens	32 - 36
Spats	136	Sunscreens - Offside	36
Speakers	320, 324 - 329	Super Wash	124
Sphere Battery	157	Surburban Nautilus	336 - 339
Sphere Cables	318	Surburban Nautilus Access Doors	336
Sphere Ekon TV Arm	316	Surburban Nautilus Vents	336
Sphere Lighting System	169, 170	Surface Mount Accessory Sockets	184
Sphere Lithium Batteries	157	Surge Protector	183
Sphere Microwave	248	SW4DERA Suburban Heater	332
Sphere Rangehoods	228	SW5EA Suburban Heater	331
Sphere Reversing Cameras	312, 313	SW6DERA Suburban Heater	330
Sphere RVX Fridge Freezers	251, 252	SW6DRA Suburban Heater	329
Sphere S7 TVs	317	Sway Command Kit	85
Sphere Satellite	321	Sway Controls	96
Sphere Smart TV	320	Switch - Fridge	232

	Switch Plates	181
Ŧ	Table Hinge Kit	116
	Table Legs	111 - 113
	Tables	112 - 113
	Tailgate Protection	71
	Tank Freshener	290
	Tank Monitors	156
	Tanks - Water	265, 266, 267
	Tap Mixers	281, 282, 283
	Tape Foam	54
	Tarp Clips	71
	Taste Pure Water Freshener	277
	T-Bar Antenna	310
	Tear Drop Assist Handle	161
	Telesat TVs	307
	Tempering Valves	283
	Tent - Kirra Annex Awning	13
	Tent Kit Set	13
	Tent Tidy	60
	Testing Nipple	198
	The POD	183
	Thermal Blind	150
	Thetford Additives	287 - 290
	Thetford Cleaners	287 - 290
	Thetford Cookers	240 - 244
	Thetford Fridge Spare Parts	239, 240
	Thetford Fridges	237, 239
	Thetford Service Doors	206, 207
	Thetford Sinks	278
	Thetford Toilet Accessories	287 - 290
	Thetford Toilet Tissue	290
	Thetford Toilets	285, 291, 292
	Thread Sealant	193
	Throttle Controllers	100
	Thru-Van-Wall Connection	310
	Tiedowns	25, 26, 62
	Tips - Carefree Awnings	46
	Tips - Safe Towing	98, 99
	Tips - Suburban Water Heaters	334
	Tipsy Stix	61
	Tire Linc	84
	Toilet Bowl Cleaner	289
	Toilet Bowl Liners	300
	Toilet Brush Holder	284

Toilet Tissue	290
Toilets	285, 286, 291, 292
Touch Up Paint	213
Tow Ball Mount	70
Tow Ball Scales	146
Tow Ball Spanner	141
Tow Balls	70
Tow Load Indicator	146
Tow Secure Break Away Kit	78
Towel Bar	284
Towing Mirrors	74, 75, 76
Towsafe Weight Scales	146
Toylok	119
TPMS	83, 84
Trail-A-Mate	124, 125
Trail-A-Mate Lock	125
Trailer Cop Coupling Lock	132
Trailer Plugs	187, 188
Trailers Bearings - NSK Japanese	140
Trash Can	107
Travelite Sunscreen	32, 33
Tread Grips	150
Treg Pin Lock	141
Trimatic Door Locks	209
Triple Black Shale Fade Awning	42
Triplex Ovens	240 - 244
Trojan Hand Pumps	281
Trolley	60
Truline Aluminium	52
Truma Air Heater	7
Truma Aventa Air Conditioner	5, 6
TST Tabs	277
Tube Spanner - Suburban	335
Turbo 28 Vent	219
Turbo Vent 160	219
TV Antennae	304 - 310
TV Brackets	315, 316
TV Cables	318
TV Fittings Sphere	319
TV Signal Boosters	305, 310
TV Signal Finders	305, 310
TV Slide	320
TVs	317, 325
Twin Jockey Wheels	131
TwinTrack	26



	Two-In-One Tool	335
	Tyre Guard	123
	Tyre Inflators	186, 187
	Tyre Pressure Monitor	83, 84
U	Unimaxx Vent Lid	217
U	Universal Vent Lid	217
	USB	177, 182
	USB Socket	177, 182
V	Valteera Access Hatch	209
	Valterra Hose Mender	259
	Valterra Sewer Hose	294
	Valterra Sewer Valves	294, 295
	VarioHeat	7
	Vast Box	322
	Vent 28	219
	Ventline Spare Parts	217
	Ventline Vents	216
	Vents	216 -223
	Video Storage	322
	Vinyl Repair Glue	26
	Vision S Furrion Camera	311
	VLP Vinyl Repair	26
	Voyager Brake Controller	77
10/	Waeco Fridge Accessories	232
vv	Waeco Fridges	233, 234
	Wall Kits	12
	Wall Mount Trash Can	107
	Wash and Wax	211
	Washing Machines	229, 230, 231
	Waste Hose	263, 264
	Waste Kit for Plugs	279
	Waste Outlets	279
	Waste Tanks	292, 297
	Water Fillers	261, 262
	Water Freshener	277
	Water Heaters	329 - 332
	Water Proofer	211
	Water Tablets	277
	Water Tank - Modular	266, 267
	Water Tank Anode Rod	333
	Water Tank Monitors	156
	Water Tanks	
	water rains	265, 266, 267

Water Tempering Valve	283
WaterMark	270, 271, 280, 282, 283
Waterproof Lock	132
Weight Distribution Hitches	94 - 97
Wheel Chocks	126, 127, 128
Wheel Nut	134
Wheel Spats	136
Wheels for Jockey Wheels	130
Wifi Router	323
Wind Deflector	149
Winder Handles	22, 23, 131
Winding Handles - Awning	22, 23
Window Awnings	39
Window Parts	210
Winegard Satellite Spare Parts	307, 308
Winegard Satellite Spares	307, 308
Winegard Sensar Antennae	304, 305
Winegard Sensar Pro	305
Winegard Spare Parts	306 - 309
Winegard Wingman Booster	306
Wineglass Table Leg	112
Wingman Signal Booster	306
Wireless Lighting System	169, 170
Wiring Loom Assemblies	135, 180
WOW Control Boxes	210
WOW Slide Lock	210
WOW Winder Handle	210
XF Folding Bike Racks	86, 87
Z-Bond No Nails	214
Z-Bond Plumbers Silicone	214

LIPPERT TIRE LINC



install, always-on tyre pressure and temperature monitoring system that makes sure you're always ready for the road. Integrated with Lippert's OneControl® app, you can monitor your camper trailer, caravan, motorhome, or towed vehicle's tyre pressure and temperature right from your smartphone – don't mess with additional dashboard interfaces again.

SKYMAXX & SKYMAXX PLUS



Natural light and fresh air - the basic fundamentals to the richness of our individual lives and our unique living environments. Light and fresh air create within us a variety of moods that often make any surrounding an oasis.

PF

While enjoying time with family, neighbours or just simply relaxing, MAXXAIR's new SKYMAXX Series of skylights can add so much function, drama, balance and ventilation to any environment.

Coast to Coast CARAVAN & LEISURE

COAST TO COAST RV SERVICES

AUSTRALIA coastrv.com.au

NSW (HEAD OFFICE) - (Trade Clients Only) 3 George Young Street, Auburn NSW 2144 (PO Box 6287, Silverwater NSW 1811)

Phone > 02 9645 7600 Fax > 02 9645 7688 Email > salesnsw@coastrv.com.au

VICTORIA OFFICE (Trade Clients Only) 1 - 3 Burnett St, Somerton VIC 3062

Phone > 03 9930 0500 Fax > 03 9930 0599 Email > salesvic@coastrv.com.au

QUEENSLAND OFFICE 48 - 56 Meakin Road, Meadowbrook QLD 4131

Phone > 07 3386 7100 Fax > 07 3386 7199 Email > salesqld@coastrv.com.au WA OFFICE (Trade Clients Only) Cnr Baile Rd & Barrel Way, Canning Vale WA 6155 (1 Barrel Way, Canning Vale WA 6155)

Phone > 08 9484 6000 Fax > 08 9484 6088 Email > saleswa@coastrv.com.au

NEW ZEALAND coastrv.co.nz

NZ OFFICE (Trade Clients Only) 74 Greenmount Drive, East Tamaki Auckland

Phone > +64 9 274 8700 Fax > +64 9 274 8701 Email > enquiry@coastrv.co.nz

Technical Email > technical@coastrv.com.au Warranty Email > warranty@coastrv.com.au







