


HP EliteDesk 800 G5 and HP EliteOne 800 G5 Business Desktops PCs

Overview

### HP EliteDesk 800 G5 Desktop Mini Business PC



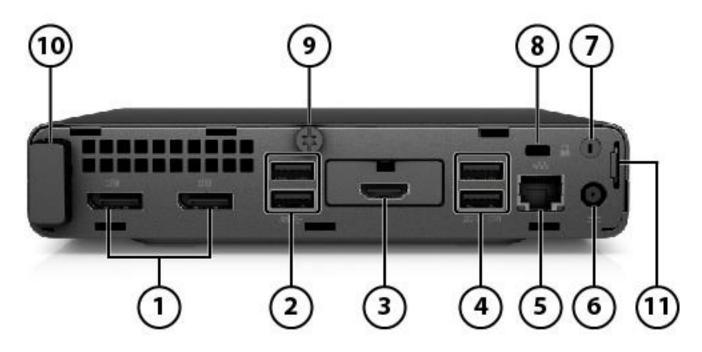
- 1. USB Type-C<sup>™</sup> 3.1 Gen 2 port (charge support up to 5V/3A)
- 2. USB 3.1 Gen 2 Type A
- 3. USB 3.1 Gen 1 Type A (charging port)
- 4. Headphone Jack

- 5. Universal Audio Jack with CTIA headset support
- 6. Hard Drive activity light
- 7. Dual-state power button



Overview

### HP EliteDesk 800 G5 Desktop Mini Business PC



- 1. DisplayPort<sup>™</sup> 1.2
- 2. USB 3.1 Gen 2 Type A
- Configurable Option card slot (Choice of DisplayPort<sup>™</sup> 1.2, HDMI<sup>™</sup> 2.0, VGA, USB Type-C<sup>™</sup> with alt mode display, USB Type-C<sup>™</sup> with Power Delivery, Discrete Graphics Option Card with DisplayPort<sup>™</sup> 1.4, Thunderbolt 3.0, Serial Port, Fiber NIC) (not all options are available on 65W and 95W processors)
- 4. USB 3.1 Gen 1 Type A allows for wake from S4/S5 with keyboard/mouse when connected and enabled in BIOS

- 5. RJ-45 Network connector
- 6. Power connector
- 7. WLAN External Antenna Punchout
- 8. Standard lock slot (10mm)
- 9. Cover Release Thumbscrew
- 10. WLAN Internal Antenna
- 11 Padlock Loop

#### **Not Shown**


- Slots (1) Internal M.2 2230 connector for WLAN (2) Internal M.2 SSD storage (2230 or 2280 connector)
- Bays (1) 2.5- inch SATA drive Bay (not available on 95W processor)

#### Mounting Support for

- VESA Sleeve Standalone
- Quick Release Bracket
- B300/B500 Mounting bracket
- Integrated Work Center
- hp

Overview

### HP EliteDesk 800 G5 Small Form Factor Business PC



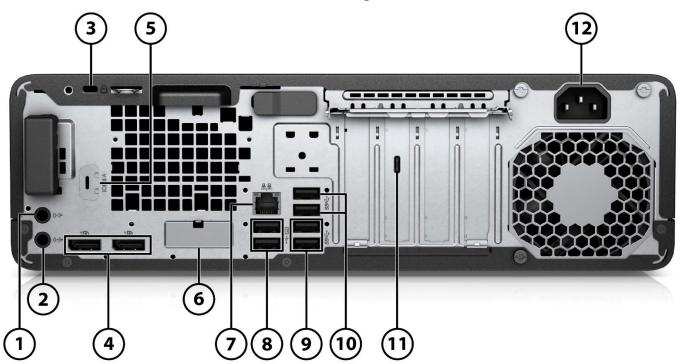
- 1. Slim optical drive (optional)
- 2. SD 4 Card Reader (optional)
- 3. USB Type-C<sup>™</sup> port (charge support up to 5V/3A)
- 4. USB 3.1 Gen2 ports (2)
- 5. USB 2.0 port

- 6. USB 2.0 (charge support up to 5V/1.5A)
- 7. Headphone connector
- 8. Universal Audio Jack with CTIA headset support
- 9. Hard drive activity light
- 10. Dual-state power button



Overview

## HP EliteDesk 800 G5 Small Form Factor Business PC (Rear Image)



- 1. Audio-in connector
- 2. Audio-out connector for powered audio devices
- 3. Standard lock slot
- Dual-Mode DisplayPort<sup>™</sup> 1.2 (2) 4.
- 5. Optional serial port - shown here not installed
- Optional port (DisplayPort™ 1.2, HDMI 2.0a, VGA or USB-C™) 6. (USB-C<sup>™</sup> option has alt mode DisplayPort<sup>™</sup> 1.2 or 15W output) - shown here not installed
- 7. RJ-45 (network) jack
- 8. USB 2.0 ports with wake from S4/S5 (2)
- 9. USB 3.1 Gen2 ports (2)
- 10. USB 3.1 Gen1 ports (2)
- 11. Optional Thunderbolt PCIe card shown here installed

#### Slots

- (2) PCI Express x16 graphics connectors; one wired as an x4
- (2) PCI Express x1
- (2) internal M.2 SSD storage (2230 or 2280 connector)
- (1) internal M.2 WLAN (2230 connector)

#### Not shown Bays

- (1) 2.5" internal storage drive bay
- (2) 3.5" internal storage drive bay (convertible to 2.5")
- (1) 9.5 mm slim optical drive bay



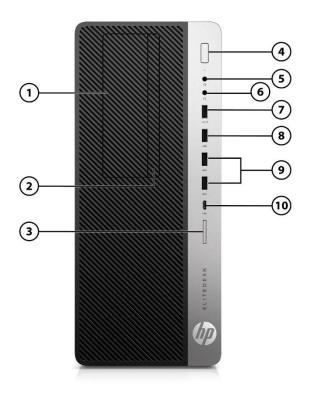
7)

8)

(10)

9)

### Overview



5.25-inch Half-Height Drive Bay (behind bezel)

Universal Audio Jack with CTIA headset support

USB 2.0 port (charge support up to 5V/1.5A)

10. USB Type-C<sup>™</sup> port (charge support up to 5V/3A)

Slim optical drive (optional)

SD 4 Card Reader (optional)

Dual-state power button

Headphone connector

USB 3.1 Gen2 ports (2)

USB 2.0 port

HP EliteDesk 800 G5 Tower Business PC

- 1. Audio-out jack for powered audio devices
  - 2. Dual-Mode DisplayPort<sup>™</sup> 1.2 (DP++) (2)

. .

- Optional port (DisplayPort<sup>™</sup> 1.2, HDMI 2.0a, VGA or USB-C<sup>™</sup>) (USB-C<sup>™</sup> option has alt mode DisplayPort<sup>™</sup> 1.2 or 15W output) – Shown here HDMI installed
- 4. USB 2.0 ports with wake from S4/S5 (2)
- 5. USB 3.1 Gen2 ports (2)
- 6. USB 3.1 Gen1 ports (2)
- 7. Standard lock slot
- 8. RJ-45 (network) jack
- 9. Optional serial port shown here installed
- 10. Power cord connector
- 11. Audio-in jack

#### Slots

1.

2.

3.

4.

5.

6.

7.

8.

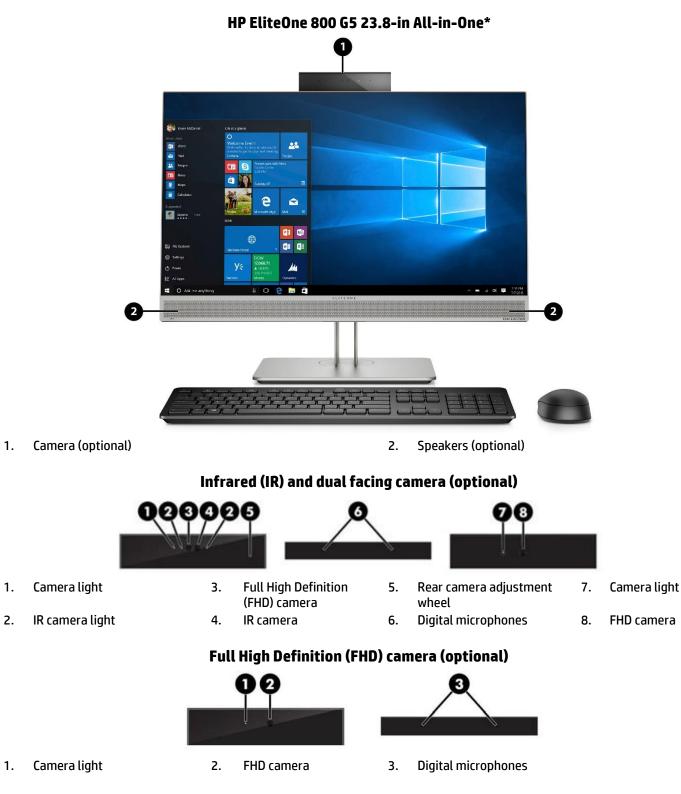
9.

- (2) PCI Express x16 graphics connectors; one wired as an x4(2) PCI Express x1
- (2) internal M.2 SSD storage (2230 or 2280 connector)
- (1) internal M.2 WLAN (2230 connector)

- Not shown Bays
  - (1) 2.5" internal storage drive bay
  - (2) 3.5" internal storage drive bay (convertible to 2.5")
  - (1) 5.25" half-height drive bay
  - (1) 9.5mm slim optical drive bay



Overview



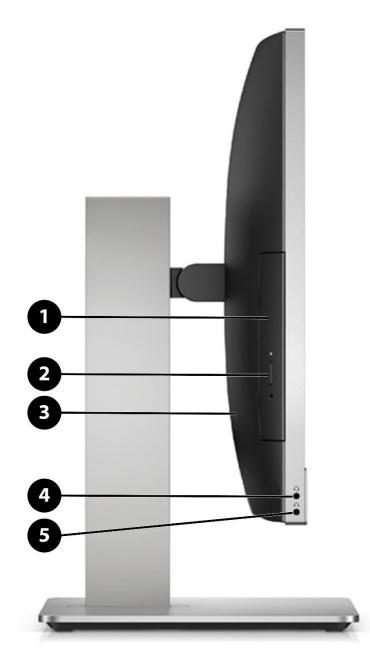
\*Available Options: Touch, Non-Touch, HP Sure View, and Discrete Graphics





Overview

### HP EliteOne 800 G5 23.8-in All-in One



1. Optical disc drive (optional)

Standard lock slot (10 mm)

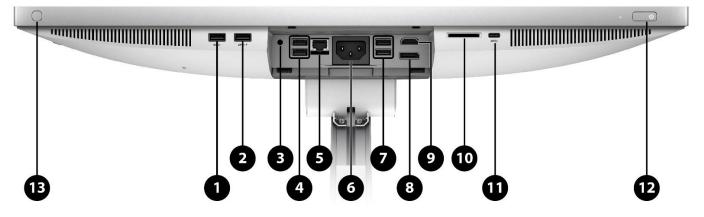
2. Optical disc drive eject button (optional)

- 4. Universal Audio Jack with CTIA headset support
- 4. Headphone connector

3.

#### Overview

HP EliteOne 800 G5 23.8-in All-in-One



#### Bottom components and rear ports (behind security cover)

- 1. USB 3.1 Gen 2 Type-A port
- 2. USB 3.1 Gen 2 Type-A port (charge support up to 5V/1.5A)

(1) internal M.2 PCIe x1 connector for optional wireless NIC

(2) internal M.2 PCIe x4 connector for optional m.2 SSD

- 3. Audio line-out connector
- 4. USB 3.1 Gen 1 Type-A ports (2)
- 5. RJ-45 (network) jack
- 6. Power connector

- 7. USB 3.1 Gen 2 Type-A ports (2) wake capable
- 8. Dual-Mode DisplayPort<sup>™</sup>1.2 (DP++)
- 9. HDMI 2.0a connector
- 10. SD card reader 4.0 (optional)
- 11. USB 3.1 Type-C<sup>™</sup> Gen 2 port (charge support up to 5V/3A)
- 12. Dual-state power button
- 13. Sure View Button (optional)

#### Not shown

#### Slots

Bays

(1) 2.5" internal storage drive bay **VESA** 

Support for VESA 100 mounting system on back of PC chassis (mounting hardware sold separately)





HP EliteDesk 800 G5 and HP EliteOne 800 G5 Business Desktops PCs

Overview

### HP EliteOne 800 G5 23.8-in All-in-One



### **Rear and side components**

1. Fingerprint sensor (optional)

Rear port cover

- 3. Standard lock slot (10 mm)
- 4. Adjustable height stand (optional)

2.

#### Features

#### AT A GLANCE

- Choice of four form factors: Tower, Small Form Factor, Desktop Mini and All-In-One (touch/non-touch)
- HP developed and engineered UEFI V2.6 BIOS supporting security, manageability and software image stability
- Intel<sup>®</sup> Q370 chipset supporting Intel<sup>®</sup> 9<sup>th</sup> and select 8<sup>th</sup> generation Core<sup>™</sup> processors, featuring integrated Intel<sup>®</sup> UHD Graphics and Intel<sup>®</sup> vPro<sup>™</sup> Technology (available with Core i5, Core i7 and Core i9 processors) <sup>1,4</sup>
- Processors up to 95W on TWR, SFF and DM
- Intel<sup>®</sup> Optane<sup>™</sup> Memory H10 with Solid State Storage
- Intel<sup>®</sup> UHD graphics as well as optional discrete graphics configure systems to up to 7 displays (TWR, SFF and DM 35W)<sup>2</sup>
- Intel® Ethernet Connection I219LM GbE LOM integrated network connection
- Intel<sup>®</sup> Wi-Fi 6 + BT5 (802.11AX 2x2)
- DDR4 Synchronous Dynamic Random Access Memory (SDRAM) (Transfer rates up to 2666 MT/s)
- Support for up to three monitors via two standard DisplayPort<sup>™</sup> 1.2 connectors and an optional third video port connector which provides the following choices: HDMI 2.0, VGA, DisplayPort<sup>™</sup> 1.2, or USB Type-C<sup>™</sup> with DisplayPort<sup>™</sup> 1.2 for all platforms; USB Type-C<sup>™</sup> with DisplayPort<sup>™</sup> 1.2 and Power Delivery (PD) from Display for 800 G5 DM 35W (see Ports section for port availability by platform). AiO supports up to two additional monitors via DisplayPort<sup>™</sup> or HDMI connectors.<sup>2</sup>
- Configurable 3rd rear I/O with video port (HDMI 2.0, DisplayPort<sup>™</sup> 1.2, VGA, Type-C<sup>™</sup> with DisplayPort<sup>™</sup> 1.2) or Thunderbolt 3.0 (port on DM, PCIe card on TWR, SFF)
- Configurable AMD<sup>®</sup> Radeon and NVIDA<sup>®</sup> GeForce<sup>®</sup> VR ready discrete graphics on TWR<sup>5</sup>
- Compatibility with HP Mini-In-One 24 Display (800 G5 DM with 100W USB-C +PD option card)
- Models can be configured with multiple data drives in a RAID array
- Skype for Business certified (AiO)
- Audio by Bang & Olufsen (AiO)
- Intel<sup>®</sup> Unite<sup>™</sup> available (AiO, Desktop Mini)
- Intel<sup>®</sup> Unite<sup>™</sup> must be configured at the factory
- EN 60601-1-2: 2015 compliant (AiO)
- Enhanced Security With:
  - HP Sure Click HP Sure Start Gen5 HP Sure Run HP Sure Recover HP Sure View Gen3 (AiO) HP Manageability Integration Kit Gen3 HP BIOSphere Gen5 HP Sure Sense HP Client Security Manager Gen5 Notification with HP Image Assistant Gen3

HP Multi-Factor Authenticate Gen3, features include fingerprint sensor (optional) and IR webcam (optional) both Windows Hello certified (AiO)

- High efficiency energy saving power supply options
- ENERGY STAR<sup>®</sup> certified. EPEAT<sup>®</sup> 2019 registered where applicable. EPEAT <sup>®</sup> registration varies by country. See http://www.epeat.net for registration status by country<sup>6</sup>. Search keyword generator on HP's 3rd party option store for solar generator accessories at http://www.hp.com/go/options.
- CCC, CECP and SEPA Certified (TWR/SFF/DM/AiO)
- CECP Certified (AiO)
- TCO Edge for AiO
- PC chassis and all internal components and modules are manufactured with low halogen content <sup>3</sup>
- Dust filter available for all platforms (except 65W and 95W Desktop Mini, 35W Desktop Mini with Discrete Graphics)
- Protected by HP Services, including limited warranties up to 3-3-3 (terms and conditions vary by country; certain restrictions and exclusions apply); Care Packs available with up to 5 years Next Business Day Onsite Hardware Support
- Compliance with CE (Class B) / FCC (Class B) / UL (UL609501) / CSA (CSA C22.2 No.60950-1-07) / ICES-003 / CCC / VCCI (Class B) / KCC (Class B)



#### Features

1. Multi core is designed to improve performance of certain software products. Not all customers or software applications will necessarily benefit from use of this technology. Performance and clock frequency will vary depending on application workload and your hardware and software configurations. Intel's numbering, branding and/or naming is not a measurement of higher performance

2. DisplayPort<sup>™</sup> multi-stream monitors 'daisy-chained' together.

3. External power supplies, power cords, cables and peripherals are not low halogen. Service parts obtained after purchase may not be low halogen.

4. Some functionality of vPro technology, such as Intel Active management technology and Intel Virtualization technology, requires additional 3rd party software in order to run. Availability of future "virtual appliances" applications for Intel vPro technology is dependent on 3rd party software providers. Compatibility of this generation of Intel vPro technology-based hardware with with future "virtual appliances" is yet to be determined."

5. VR-ready as optional feature, requires specific configuration to support.

6. Based on US EPEAT<sup>®</sup> registration according to IEEE 1680.1-2018 EPEAT<sup>®</sup>. Status varies by country. Visit www.epeat.net for more information.

#### NOTE: See important legal disclosures for all listed specs in their respective features sections

#### **PRODUCT NAME**

HP EliteDesk 800 G5 Tower Business PC HP EliteDesk 800 G5 Small Form Factor Business PC HP EliteDesk 800 G5 Desktop Mini Business PC HP EliteOne 800 G5 23.8-inch All-in-One

#### **OPERATING SYSTEM**

Preinstalled	Windows <sup>®</sup> 10 Pro 64 <sup>1</sup> Windows <sup>®</sup> 10 Pro 64 (National Academic License) <sup>2</sup> Windows <sup>®</sup> 10 Home 64 <sup>1</sup> Windows <sup>®</sup> 10 Home Single Language 64 <sup>1</sup> FreeDos
Web-supported only	Windows <sup>®</sup> 10 Enterprise 64 <sup>1</sup>

1. Not all features are available in all editions or versions of Windows. Systems may require upgraded and/or separately purchased hardware, drivers, software or BIOS update to take full advantage of Windows functionality. Windows 10 is automatically updated, which is always enabled. ISP fees may apply and additional requirements may apply over time for updates. See http://www.windows.com/.

2. Some devices for academic use will automatically be updated to Windows 10 Pro Education with the Windows 10 Anniversary Update. Features vary; see https://aka.ms/ProEducation for Windows 10 Pro Education feature information.

**NOTE:** Your product does not support Windows 8 or Windows 7. In accordance with Microsoft's support policy, HP does not support the Windows<sup>®</sup> 8 or Windows 7 operating system on products configured with Intel and AMD<sup>®</sup> 7th generation and forward processors or provide any Windows<sup>®</sup> 8 or Windows 7 drivers on http://www.support.hp.com

#### CHIPSET

	DM	<u>SFF</u>	TWR	<u>Ai0</u>
Intel® Q370 PCH-H– vPro™	<u>X</u>	<u>X</u>	<u>X</u>	<u>X</u>



### PROCESSORS

Intel® 9 <sup>th</sup> Generation Core™ Processors	DM	<u>SFF</u>	<u>TWR</u>	<u>Ai0</u>
Intel® Core™ i9 9900 Processor with Intel® UHD Graphics 630 (3.1GHz, up to 4.9 GHz with Intel® Turbo Boost,16MB cache, 8 cores) 65W <sup>1,2</sup> Supports Intel® vPro™Technology <sup>3</sup>	X	x	x	x
Intel® Core™ i9 9900K Processor with Intel® UHD Graphics 630 (3.6GHz, up to 5.0 GHz with Intel® Turbo Boost,16MB cache, 8 cores) 95W <sup>1,2</sup> Supports Intel® vPro™Technology <sup>3</sup>	X	x	x	
Intel® Core™ i9 9900T Processor with Intel® UHD Graphics 630 (2.1GHz, up to 4.4 GHz with Intel® Turbo Boost,16MB cache, 8 cores) 35W <sup>1,2</sup> Supports Intel® vPro™Technology <sup>3</sup>	X			
Intel® Core™ i7 9700 processor with Intel® UHD Graphics 630 (3.0 GHz, up to 4.7 GHz with Intel® Turbo Boost, 12 MB cache, 8 cores) 65W <sup>1,2</sup> Supports Intel® vPro™Technology <sup>3</sup>	X	x	x	x
Intel® Core™ i7 9700K Processor with Intel® UHD Graphics 630 (3.6 GHz, up to 4.9 GHz with Intel® Turbo Boost,12MB cache, 8 cores) 95W <sup>1,2</sup> Supports Intel® vPro™Technology <sup>3</sup>	X	x	x	
Intel <sup>®</sup> Core <sup>™</sup> i7 9700T Processor with Intel <sup>®</sup> UHD Graphics 630 (2.0Hz, up to 4.3 GHz with Intel <sup>®</sup> Turbo Boost,12MB cache, 8 cores) 35W <sup>1,2</sup> Supports Intel <sup>®</sup> vPro <sup>™</sup> Technology <sup>3</sup>	X			
Intel® Core™ i5 9600 processor with Intel® UHD Graphics 630 (3.1 GHz, up to 4.8 GHz with Intel® Turbo Boost, 9 MB cache, 6 cores) <sup>1, 2</sup> Supports Intel® vPro™Technology <sup>3</sup>	X	x	x	x
Intel <sup>®</sup> Core <sup>™</sup> i5 9600K processor with Intel <sup>®</sup> UHD Graphics 630 630 (3.7 GHz, up to 4.6 GHz with Intel <sup>®</sup> Turbo Boost, 9 MB cache, 6 cores) 95W <sup>1, 2</sup> Supports Intel <sup>®</sup> vPro <sup>™</sup> Technology <sup>3</sup>	x	x	x	
Intel® Core™ i5 9600T processor with Intel® UHD Graphics 630 (2.3 GHz, up to 3.9 GHz with Intel® Turbo Boost, 9 MB cache, 6 cores) <sup>1, 2</sup> Supports Intel® vPro™Technology <sup>3</sup>	X			
Intel® Core™ i5 9500 processor with Intel® UHD Graphics 630 (3.0 GHz, up to 4.1 GHz with Intel® Turbo Boost, 9 MB cache, 6 cores) <sup>1, 2</sup> Supports Intel® vPro™Technology <sup>3</sup>	х	x	x	x
Intel® Core™ i5 9500T processor with Intel® UHD Graphics 630 (2.2 GHz, up to 3.7 GHz with Intel® Turbo Boost, 9 MB cache, 6 cores) <sup>1, 2</sup> Supports Intel® vPro™Technology <sup>3</sup>	X			
Intel® Core™ i5 9400 processor with Intel® UHD Graphics 630 (2.9 GHz, up to 4.1 GHz with Intel® Turbo Boost, 9 MB cache, 6 cores)	X	x	x	X
Intel® Core™ i5 9400T processor with Intel® UHD Graphics 630 (1.8 GHz, up to 3.4 GHz with Intel® Turbo Boost, 9 MB cache, 6 cores)	X			
Intel® Core™ i5 8400 processor with Intel® UHD Graphics 630 (2.8 GHz, up to 4.0 GHz with Intel® Turbo Boost, 9 MB cache, 6 cores)	X	X	X	X
Intel® Core™ i5 8400T processor with Intel® UHD Graphics 630 (1.7 GHz, up to 3.3 GHz with Intel® Turbo Boost, 9 MB cache, 6 cores)	X			
Intel® Core™ i3 9300 processor with Intel® UHD Graphics 630 (3.7 GHz, 8 MB cache, 4 cores) <sup>1</sup>	X	x	x	x
Intel® Core™ i3 9300T processor with Intel® UHD Graphics 630 (3.2 GHz, 8 MB cache, 4 cores)¹	х			



#### Features

Intel® Core™ i3 9100 processor with Intel® UHD Graphics 630 (3.6 GHz, 6 MB cache, 4 cores) <sup>1</sup>	х	X	X	X
Intel® Core™ i3 9100T processor with Intel® UHD Graphics 630 (3.1 GHz, 6 MB cache, 4 cores) <sup>1</sup>	х			

Intel® 8 <sup>th</sup> Generation Core™ Processors	DM	<u>SFF</u>	<u>TWR</u>	<u>Ai0</u>
Intel <sup>®</sup> Core <sup>™</sup> i7 8700 processor with Intel <sup>®</sup> UHD Graphics 630 (3.2 GHz, up to 4.6 GHz with Intel <sup>®</sup> Turbo Boost, 12 MB cache, 6 cores) <sup>1, 2</sup> Supports Intel <sup>®</sup> vPro™Technology <sup>3</sup>	X	x	x	x
Intel <sup>®</sup> Core <sup>™</sup> i7 8700T processor with Intel <sup>®</sup> UHD Graphics 630 (2.4 GHz, up to 4.0 GHz with Intel <sup>®</sup> Turbo Boost, 12 MB cache, 6 cores) <sup>1, 2</sup> Supports Intel <sup>®</sup> vPro <sup>™</sup> Technology <sup>3</sup>	X			
Intel® Core™ i5 8500 processor with Intel® UHD Graphics 630 (3.0 GHz, up to 4.1 GHz with Intel® Turbo Boost, 9 MB cache, 6 cores) <sup>1,2</sup> Supports Intel® vPro™Technology <sup>3</sup>	X	x	x	x
Intel® Core™ i5 8500T processor with Intel® UHD Graphics 630 (2.1 GHz, up to 3.5 GHz with Intel® Turbo Boost, 9 MB cache, 6 cores) <sup>1,2</sup> Supports Intel® vPro™Technology <sup>3</sup>	X			
Intel® Core™ i3 8100 processor with Intel® UHD Graphics 630 (3.6 GHz, 6 MB cache, 4 cores) <sup>1</sup>	X	x	X	X
Intel® Core™ i3 8100T processor with Intel® UHD Graphics 630 (3.61GHz, 6 MB cache, 4 cores)¹	X			

Intel® Pentium® Processors	DM	<u>SFF</u>	TWR	<u>Ai0</u>
Intel® Pentium® Gold G5420 processor with Intel® UHD Graphics 610 (3.8 GHz, 4 MB cache, 2 cores) <sup>1</sup>	X	x	X	X
Intel® Pentium® Gold G5420T processor with Intel® UHD Graphics 610 (3.2 GHz, 4 MB cache, 2 cores) <sup>1</sup>	X			
Intel® Pentium® Gold G5600 processor with Intel® UHD Graphics 630 (3.9 GHz, 4 MB cache, 2 cores) <sup>1</sup>	X	X	X	X
Intel® Pentium® Gold G5600T processor with Intel® UHD Graphics 630 (3.3GHz, 4 MB cache, 2 cores) <sup>1</sup>	X			
Intel® Pentium® Gold G5620 processor with Intel® UHD Graphics 630 (4.0 GHz, 4 MB cache, 2 cores) <sup>1</sup>	X	x	X	X

Intel® Celeron™ Processors	DM	<u>SFF</u>	<u>TWR</u>	<u>Ai0</u>
Intel® Celeron® G4930 processor with Intel® UHD Graphics 610 (3.2 GHz, 2 MB cache, 2 cores) <sup>1</sup>	х	X	x	x
Intel® Celeron® G4930T processor with Intel® UHD Graphics 610 (3.0 GHz, 2 MB cache, 2 cores) <sup>1</sup>	х			

1: Multi-core is designed to improve performance of certain software products. Not all customers or software applications will necessarily benefit from use of this technology. Performance and clock frequency will vary depending on application workload and your hardware and software configurations. Intel's numbering, branding and/or naming is not a measurement of higher performance.

2. Intel<sup>®</sup> Turbo Boost technology requires a PC with a processor with Intel Turbo Boost capability. Intel Turbo Boost performance varies depending on hardware, software and overall system configuration. See http://www.intel.com/technology/turboboost for more information.

3. Some functionality of vPro technology, such as Intel Active management technology and Intel Virtualization technology, requires additional 3rd party software in order to run. Availability of future "virtual appliances" applications for Intel vPro technology is dependent on 3rd party



### Features

software providers. Compatibility of this generation of Intel vPro technology-based hardware with with future "virtual appliances" is yet to be determined.

### GRAPHICS

Integrated Intel <sup>®</sup> Graphics	DM	<u>SFF</u>	<u>TWR</u>	<u>Ai0</u>	
Intel® UHD Graphics 630 (integrated on 9 <sup>th</sup> gen Core i9/i7/i5/i3, Pentium® Gold G5600, G5500)	X	X	x	х	
Intel® UHD Graphics 610 (integrated on 9 <sup>th</sup> gen Pentium® Gold G5400, Celeron® G4900)	x	x	x	X	

ional Discrete Graphics Solutions	DM	<u>SFF</u>	TWR	<u>Ai0</u>
NVIDIA® GeForce® RTX 2080 8GB FH 3DP HDMI Graphics Card*			X	
NVIDIA® GeForce® RTX 2070 8GB FH 3DP HDMI Graphics Card*			X	
NVIDIA® GeForce® RTX 2070 Super 8GB Graphics Card			X	
NVIDIA® GeForce® RTX 2060 6GB FH Graphics Card*			X	
NVIDIA Quadro P1000 4GB Graphics Card			X	
NVIDIA® Quadro P620 2GB Graphics Card		Х	X	
NVIDIA® Quadro P400 2GB Graphics Card		Х	X	
NVIDIA® GeForce® GT 730 2GB DP DVI Graphics Card		Х	X	
AMD® Radeon™ RX 580 8GB FH 3DP 1HDMI Graphics Card*			X	
AMD® Radeon™ RX 560X 4GB GDDR5**	X			X
AMD® Radeon™ RX 550 4GB 1DP 1HDMI Graphics Card		Х	X	
AMD® Radeon™ R7 430 2GB GDDR5 64bit DP+VGA***		Х	X	
AMD® Radeon™ R7 430 2GB GDDR5 64bit 2DP		Х	X	
AMD® Radeon™ 520 1GB VGA +DP			Х	

\*Requires 500W chassis \*\*Only available on the Touch Version All-in-One \*\*\*Not available in all regions **NOTE:** As of 2019, AMD Radeon™ RX 560 is renamed to AMD Radeon™ RX 560X

lapters and Cables	DM	<u>SFF</u>	<u>twr</u>	<u>Ai0</u>
HP DisplayPort <sup>™</sup> Cable	X	Х	X	Х
HP DisplayPort™ to DVI-D Adapter	X	Х	X	X
HP DisplayPort™ to HDMI 4K Adapter	X	Х	X	Х
HP DisplayPort™ to VGA Adapter	X	Х	X	X
HP USB-C™ to USB 3.0	X	X	X	X
HP USB to Serial Port Adapter	X	Х	X	X
HP USB-C™ to HDMI 4K Adapter	X			
HP DisplayPort to HDMI True 4K Adapter				X
HP DVI Cable				X
HP HDMI Standard Cable Kit (HDMI)				X
HP DVI Cable Kit				X



HP HDMI to VGA Adapter		X
HP UHD USB Graphics Adapter		X

Features

### STORAGE

3.5 inch SATA Hard Disk Drives (HDD)	<u>DM</u>	<u>SFF</u>	<u>TWR</u>	<u>Ai0</u>
500GB 7200RPM 3.5in SATA HDD		X	X	
1TB 7200RPM 3.5in SATA HDD		X	X	
2TB 7200RPM 3.5in SATA HDD		X	X	

2.5 inch SATA Hard Disk Drives (HDD)	DM	<u>SFF</u>	TWR	<u>Ai0</u>
500GB 7200RPM 2.5in SATA HDD	Х	X	X	X
1TB 7200RPM 2.5in SATA HDD	X	X	X	X
2TB 5400RPM 2.5in SATA HDD	Х	X	X	X
500GB 7200RPM 2.5in Self Encrypted OPAL2 SATA HDD*	Х	X	X	X
500GB 7200RPM 2.5in Self Encrypted Federal Information Processing Standard SATA HDD*	X	X	X	X

**NOTE\*:** Storage Drivelock does not work with Self Encrypting or Optane based storage.

nch Solid State Drives (SSD)	DM	<u>SFF</u>	TWR	<u>Ai0</u>
256GB 2.5in SATA Three Layer Cell SSD	Х	X	X	X
512GB 2.5in SATA Three Layer Cell SSD	X	X	X	X
256GB 2.5in SATA Self Encrypted OPAL2 Three Layer Cell SSD*	X	X	X	X
512GB 2.5in SATA Self Encrypted OPAL2 Three Layer Cell SSD*	X	X	X	X
256GB 2.5in SATA Self Encrypted Federal Information Processing Standard SSD*	X	X	X	X
512GB 2.5in SATA Self Encrypted Federal Information Processing Standard SSD*	X	X	X	X

**NOTE\*:** Storage Drivelock does not work with Self Encrypting or Optane based storage.

PCIe NMVe Solid State Drives (SSD)	DM	<u>SFF</u>	<u>TWR</u>	<u>Ai0</u>
256GB M.2 2280 PCIe NVMe SSD	Х	X	X	X
512GB M.2 2280 PCIe NVMe SSD	Х	X	X	X
1TB M.2 2280 PCIe NVMe SSD		X	X	
128GB M.2 2280 PCIe NVMe Three Layer Cell SSD	Х	X	X	X
256GB M.2 2280 PCIe NVMe Three Layer Cell SSD	Х	X	X	X
512GB M.2 2280 PCIe NVMe Three Layer Cell SSD	Х	X	X	X
1TB M.2 2280 PCIe NVMe Three Layer Cell SSD	Х	X	X	X
2TB M.2 2280 PCIe NVMe Three Layer Cell SSD	Х	X	X	X
256GB M.2 2280 PCIe NVMe Self Encrypted OPAL2 Three Layer Cell SSD*	Х	X	X	X
512GB M.2 2280 PCIe NVMe Self Encrypted OPAL2 Three Layer Cell SSD*	Х	X	X	X
256GB Intel® Optane™ Memory H10 with Solid State Storage*	Х	X	X	X
512GB Intel® Optane™ Memory H10 with Solid State Storage*	Х	Х	X	X

**NOTE\*:** Storage Drivelock does not work with Self Encrypting or Optane based storage.



#### Features

Optical Disc Drives	<u>DM</u>	<u>SFF</u>	<u>TWR</u>	<u>Ai0</u>
HP 9.5mm Slim DVD-ROM Drive		X	X	X
HP 9.5mm Slim DVD Writer Drive		X	X	X
HP 9.5mm Slim Blu-Ray Writer Drive		X	X	X

Removable	DM	<u>SFF</u>	<u>TWR</u>	<u>Ai0</u>
SSD 256GB M.2 PCIe NVMe TLC Removable			X	
SSD 512GB M.2 PCIe NVMe TLC Removable			X	
SSD 1TB M.2 PCIe NVMe TLC Removable			X	

Media Card Reader	DM	<u>SFF</u>	<u>TWR</u>	<u>Ai0</u>
SD 4.0 with 5-in-1 Interface (Supports SD, SDXC, SDHC, UHS-I, UHS-II)		Х	х	X

**NOTE:** For hard drives and solid state drives, GB = 1 billion bytes. TB = 1 trillion bytes. Actual formatted capacity is less. Up to 36 GB (for Windows 10) of system disk is reserved for the system recovery software.

#### MEMORY

Memory Type	DM	<u>SFF</u>	TWR	<u>Ai0</u>
DDR4-2666 (Transfer rates up to 2666 MT/s), 64 GB, 2 SODIMM	X			X
DDR4-2666 (Transfer rates up to 2666 MT/s), 128 GB, 4 DIMM		X	X	

emory Configuration	<u>DM</u>	<u>SFF</u>	<u>twr</u>	<u>Ai0</u>
4 GB (1 x 4 GB)	X	X	X	X
8 GB (2 x 4 GB)	X	X	X	X
8 GB (1 x 8 GB)	X	X	X	X
16 GB (2 x 8 GB)	X	X	X	X
16 GB (1 x 16 GB)	X	X	X	X
32 GB (2 x 16 GB)	X	X	X	X
32 GB (4 x 8 GB)		X	X	
32 GB (1 x 32 GB)	X	X	X	X
64 GB (4 x 16 GB)		X	X	
64 GB (2 x 32 GB)	X	X	X	X
128 GB (4 x 32 GB)		X	X	

**NOTE:** For systems configured with more than 3 GB of memory and a 32-bit operating system, all memory may not be available due to system resource requirements. Addressing memory above 4 GB requires a 64-bit operating system.

Memory modules support data transfer rates up to 2666 MT/s; actual data rate is determined by the system's configured processor. See processor specifications for supported memory data rate.

**NOTE:** All memory slots are customer accessible / upgradeable.



#### Features

### **NETWORKING/COMMUNICATIONS**

#### Ethernet (RJ-45)

her	net (RJ-45)	DM	<u>SFF</u>	TWR	<u>Ai0</u>
	Intel <sup>®</sup> I219-LM Gigabit Network Connection LOM (standard)	X	X	X	X
[	Intel® Ethernet I210-T1 PCIe x1 Gb Network Interface Card (optional)		X	X	

reless <sup>1</sup>	DM	<u>SFF</u>	<u>TWR</u>	<u>Ai0</u>
Intel® Wi-Fi 6 AX200 + BT5 (802.11AX 2x2 vPro, supporting gigabit file transfer speed )	X	X	X	x
Intel® Wi-Fi 6 AX200 + BT5 (802.11AX 2x2 non-vPro, supporting gigabit file transfer speed )	X	X	X	x
Intel Wireless-AC 9560 802.11ac 2x2 Wi-Fi + BT5 (vPro, supporting gigabit file transfer speeds)	X	X	X	x
Intel Wireless-AC 9560 802.11ac 2x2 Wi-Fi + BT5 (non-vPro, supporting gigabit file transfer speeds)	X	X	X	x
Realtek RTL8822BE 802.11ac 2x2 Wi-Fi + BT4.2		X	X	X
Realtek RTL8821CE 802.11ac 1x1 Wi-Fi + BT4.2				X

1. Wireless access point and Internet service required and not included. Availability of public wireless access points limited. The specifications for the 802.11ax WLAN are draft specifications and are not final. If the final specifications differ from the draft specifications, it may affect the ability of the PC to communicate with 802.11ax WLAN devices. Wi-Fi 6 requires a wireless router, sold separately, that supports 802.11ax (Wi-Fi 6). Only available in countries where 802.11ax is supported.

### **KEYBOARDS AND POINTING DEVICES**

Keyboards	<u>DM</u>	<u>SFF</u>	TWR	<u>Ai0</u>
HP USB Premium Keyboard	X	X	X	X
HP USB Conferencing Keyboard	X	X	X	X
HP Wireless Collaboration Keyboard	X	X	X	X
HP USB Collaboration Keyboard	X	X	X	X
HP USB and PS/2 Washable Keyboard <sup>1</sup>	X	X	X	X
HP USB Smart Card (CCID) Keyboard	X	X	X	X
HP USB Business Slim Keyboard	X	X	X	X
HP USB Keyboard	X	X	X	X
HP PS/2 Business Slim Keyboard <sup>1</sup>		X	X	
HP Wireless Business Slim Keyboard and Mouse	X	X	X	X
HP USB Business Slim Antimicrobial Keyboard <sup>2</sup>	X	X	X	X
Mouse	DM	<u>SFF</u>	TWR	<u>Ai0</u>
HP PS/2 Mouse <sup>1</sup>		X	X	
HP USB Optical Mouse	X	X	X	X
HP USB Premium Mouse	X	X	X	X
HP USB 1000dpi Laser Mouse	X	X	X	X
HP USB and PS/2 Washable Mouse <sup>1</sup>	X	X	X	X
Antimicrobial USB Mouse <sup>2</sup>	X	X	X	X



Features

HP USB Hardened Mouse <sup>2</sup>	X	X	X	X
HP USB Fingerprint Reader Mouse		X	X	X
HP USB Grey Mouse <sup>2</sup>	X	X	X	X

1. PS/2 port not available on EliteOne 800 G5 AiOs and not available on any EliteDesk 800 G5 DMs

2. Not available in all regions

### SECURITY

	<u>DM</u>	<u>SFF</u>	TWR	<u>Ai0</u>
TPM 2.0 (FW: 7.85) endpoint security controller (Infineon SLB9670) Common Criteria EAL4+ Certified. FIPS 140-2 Level 2 Certified.	x	x	X	x
Solenoid Lock & Intrusion Sensor		X	Х	
Intrusion Sensor for DM/AiO (integrated in the PCA, can be enabled/disabled through BIOS)	X			X
Support for chassis cable lock devices	X (10 mm or smaller)	х	x	x
Support for chassis padlocks devices	X	X	X	
HP Fingerprint Sensor (standard on 800 G5 AiO touch models and optional on non-touch models)				x
SATA port disablement (via BIOS)	X	X	X	X
Serial, USB enable/disable (via BIOS)	X	X	X	X
Intel <sup>®</sup> Identify Protection Technology (IPT) <sup>1</sup>	X	X	X	X
Serial, parallel, USB enable/disable (via BIOS)	X	X	X	X
Optional USB Port Disable at factory (user configurable via BIOS)	X	X	X	X
Removable media write/boot control	X	X	X	X
Power-on password (via BIOS)	X	X	Х	X
Setup password (via BIOS)	X	X	X	Х

1. Models configured with Intel<sup>®</sup> Core<sup>™</sup> processors have the ability to utilize advanced security protection for online transactions. IPT, used in conjunction with participating web sites, provides double identity authentication by adding a hardware component in addition to the usual user name and password. IPT is initialized through an HP Client Security module.



### Features

### PORTS

orts – Standard	DM	<u>SFF</u>	<u>TWR</u>	<u>Ai0</u>
USB 2.0	N/A	2 including 1 fast charging (front); 2 including wake from S4/S5 (rear)	2 including 1 fast charging (front); 2 including wake from S4/S5 (rear)	N/A
USB 3.1 Gen 1	1 front, 2 rear	2 rear	2 rear	2 rear
USB 3.1 Gen 2	1 front, 2 rear	2 front; 2 rear	2 front; 2 rear	4 rear
USB Type-C™ 3.1 Gen 2 (15W)	1 front; 1 rear (option)	1 front; 1 rear (option)	1 front; 1 rear (option)	1 rear
Video	2 DisplayPort <sup>™</sup> 1.2 (rear) 1 Configurable video port (rear) (Choice of DisplayPort <sup>™</sup> 1.2, HDMI <sup>™</sup> 2.0a, VGA, or USB Type-C <sup>™</sup> with alt mode display port and power delivery) For models with discrete graphics: 1 DisplayPort <sup>™</sup> 1.4 (rear)	2 DisplayPort <sup>™</sup> 1.2 (rear) 1 Configurable video port (rear) (Choice of DisplayPort <sup>™</sup> 1.2, HDMI <sup>™</sup> 2.0a, VGA, or USB Type-C <sup>™</sup> with alt mode display or 15W output)	2 DisplayPort <sup>™</sup> 1.2 (rear) 1 Configurable video port (rear) (Choice of DisplayPort <sup>™</sup> 1.2, HDMI <sup>™</sup> 2.0a, VGA, or USB Type-C <sup>™</sup> with alt mode display port or 15W output)	integrated graphics: 1 DisplayPort™ 1.2 (rear) 1 HDMI™ 2.0a (rear) For models with
Audio	1 Headphone (front), 1 Universal Audio Jack with CTIA headset support (front))	1 Headphone (front), 1 Universal Audio Jack with CTIA headset support (front)); 1 Audio-out (rear), 1 Audio-in (rear)	1 Headphone (front), 1 Universal Audio Jack with CTIA headset support (front)); 1 Audio-out (rear), 1 Audio-in (rear)	1 Line out (rear) 1 CTIA UAJ (side) 1Audio out (side
Network Interface	RJ45	RJ45	RJ45	RJ45

I/O Ports – Optional	DM	<u>SFF</u>	<u>TWR</u>	<u>Ai0</u>
Serial (RS-232)	1 (rear)(option)	1 (rear) (option)	1 (rear) (option)	N/A
Serial (RS-232) and PS/2 combination	N/A	1 (rear) (option)	1 (rear) (option)	N/A



#### I/O Ports – Internal Ports DM SFF TWR AiO Internal SATA storage connector(s) N/A 2 3 4 Internal SATA storage connector (Data and 1 N/A N/A N/A Power)

**NOTE**: For Desktop Mini with M.2 Storage config, there will be no SATA drive bracket. If you plan to use or upgrade the storage with any 2.5" SATA drive, please select a DM SATA Drive Bracket (available as both factory configured and after market option).

ts	DM	<u>SFF</u>	TWR	<u>Ai0</u>
M.2 PCIe	(1) M.2 PCIe x1 2230 (for WLAN) (2) M.2 PCIe x4 2280/2230 Combo (for storage)	(1) M.2 PCIe x1 2230 (for WLAN) (2) M.2 PCIe x4 2280/2230 Combo (for storage)	(1) M.2 PCIe x1 2230 (for WLAN) (2) M.2 PCIe x4 2280/2230 Combo (for storage)	(1) M.2 PCIe x1 2230 (for WLAN) (2) M.2 PCIe x4 2280/2230 Combo (for storage)
PCI Express v3.0 x1	N/A	2	2	N/A
PCI Express v3.0 x16 (wired as x4)	N/A	1	1	N/A
PCI Express v3.0 x16	N/A	1	1	N/A

**NOTE:** The TWR can support a single graphics card up to 75W. When configured with dual graphics cards support is limited to 35W for each.

Bays	DM	<u>SFF</u>	TWR	<u>Ai0</u>
5.25" Half Height (External)	N/A	N/A	1	N/A
9mm Slim Optical Disc Drive (ODD)	N/A	1	1	1
SD Card Reader	N/A	1	1	1
2.5" Internal Storage Drive	1	1	1	1
3.5" Internal Storage Drive	N/A	2	2	N/A

SATA 2.5" internal storage drive cannot be selected if 2nd M.2, discrete graphic card, or 95W processor is selected.



### SOFTWARE COMPONENTS AND APPLICATIONS WITH WINDOWS

#### BIOS

HP BIOSphere Gen5<sup>17</sup> HP DriveLock & Automatic DriveLock<sup>20</sup> BIOS Update via Network Master Boot Record Security Power On Authentication HP Secure Erase<sup>18</sup> Absolute Persistence Module<sup>19</sup> RAID Configurations<sup>33</sup> Pre-boot Authentication HP Wireless Wakeup

#### Software

HP Native Miracast Support <sup>15</sup> HP Hotkey Support - CMIT HP Recovery Manager HP JumpStarts HP Privacy Settings HP Setup Integrated OOBE HP Support Assistant <sup>21</sup> HP Noise Cancellation Software HP PC Hardware Diagnostics Windows Buy Office (sold separately) Intel<sup>®</sup> Unite (optional for AiOs and DMs) HP Sure View Gen3 (AiO)

#### **Manageability Features**

HP Driver Packs <sup>22</sup> HP System Software Manager (SSM) HP BIOS Config Utility (BCU) HP Client Catalog HP Image Assistant Gen4 HP Manageability Integration Kit Gen3 <sup>23</sup> Ivanti Management Suite <sup>24</sup> HP Cloud Recovery<sup>39</sup>

#### **Client Security Software**

HP Client Security Suite Gen5<sup>25</sup> including: HP Security Manager <sup>26</sup> (including Credential Manager, HP Password Manager, HP Spare Key) HP Fingerprint Sensor <sup>31</sup> HP Device Access Manager HP Power On Authentication HP Sure Sense Windows Defender <sup>27</sup>



#### **Security Management**

HP Secure Erase<sup>18</sup> TPM 2.0 (FW: 7.85) endpoint security controller (Infineon SLB9670) Common Criteria EAL4+ Certified. FIPS 140-2 Level 2 Certified. SATA 0,1 port disablement (viaBIOS) RAID configurations<sup>33</sup> Serial, USB enable/disable (viaBIOS) Power-on password (viaBIOS) Setup password (viaBIOS) Setup password (viaBIOS) Support for chassis padlocks and cable lock devices Integrated hood sensor HP Sure Click Gen2<sup>38</sup> HP Sure Start Gen5<sup>30</sup> HP Sure Run<sup>35</sup> HP Sure Run<sup>35</sup>

15. Miracast is a wireless technology your PC can use to project your screen to TVs, projectors, and streaming

17. HP BIOSphere Gen5 requires Intel<sup>®</sup> or AMD<sup>®</sup> 9<sup>th</sup> Gen processors. Features may vary depending on the platform and configurations. 18. For the methods outlined in the National Institute of Standards and Technology Special Publication 800-88. Supported on Elite platforms with BIOS version F.03 or higher.

19. Absolute agent is shipped turned off, and will be activated when customers activate a purchased subscription. Subscriptions can be purchased for terms ranging multiple years. Service is limited, check with Absolute for availability outside the U.S. The Absolute Recovery Guarantee is a limited warranty. Certain conditions apply. For full details visit: http://www.absolute.com/company/legal/agreements/computrace-agreement. Data Delete is an optional service provided by Absolute Software. If utilized, the Recovery Guarantee is null and void. In order to use the Data Delete service, customers must first sign a Pre-Authorization Agreement and either obtain a PIN or purchase one or more RSA SecurID

tokens from Absolute Software.

20. Storage Drivelock does not work with Self Encrypting or Optane based storage.

21. HP Support Assistant requires Windows and Internet access.

22. HP Driver Packs not preinstalled, however available for download at http://www.hp.com/go/clientmanagement.

23. HP Manageability Integration Kit can be downloaded from http://www.hp.com/go/clientmanagement.

24. Ivanti Management Suite subscription required.

25. HP Client Security Manager Gen5 requires Windows and is available on select HP Pro and Elite PCs. See product specifications for details.

26. HP Password Manager requires Internet Explorer or Chrome or FireFox. Some websites and applications may not be supported. User may need to enable or allow the add-on / extension in the internet browser.

27. Windows Defender Opt in Windows 10 and internet connection required for updates.

- 30. HP Sure Start Gen5 is available on select HP PCs with Intel processors. See product specifications for availability.
- 31. HP Fingerprint Sensor available on 800 G5 AiO touch models and optional on 800 G5 AiO non-touch models

33. RAID configuration is optional and requires two equivalent hard drives.

34. RAID 1 is pre-installed and functionality will require a second hard drive.

35. HP Sure Run is available on HP Elite products equipped with 8<sup>th</sup> and 9<sup>th</sup> generation Intel® or AMD® processors.

36. HP Sure Recover is available on HP Elite PCs with 8th generation Intel<sup>®</sup> or AMD<sup>®</sup> processors and requires an open, wired network connection. Not available on platforms with multiple internal storage drives, Intel<sup>®</sup> Optane<sup>™</sup>. You must back up important files, data, photos, videos, etc. before use to avoid loss of data.

38. HP Sure Click is available on most HP PCs and supports Microsoft<sup>®</sup> Internet Explorer, Google Chrome, and Chromium<sup>™</sup>. Supported attachments include Microsoft Office (Word, Excel, PowerPoint) and PDF files in read only mode, when Microsoft Office or Adobe Acrobat are installed.

39. HP Cloud Recovery is available for HP Elite and Pro desktops and laptops PCs with Intel® or AMD processors and requires an open, wired network connection. Note: You must back up important files, data, photos, videos, etc. before use to avoid loss of data. Detail please refer to: https://support.hp.com/us-en/document/c05115630.



#### **ENVIRONMENTAL & INDUSTRY**

#### ENERGY STAR<sup>®</sup> certified models available

EPEAT<sup>®</sup> 2019 registered where applicable. EPEAT <sup>®</sup> registration varies by country. See http://www.epeat.net for registration status by country<sup>1</sup>. Search keyword generator on HP's 3rd party option store for solar generator accessories at http://www.hp.com/go/options.

Low halogen (chassis, all internal components and modules)<sup>2</sup>

TAA compliant models available

1. Based on US EPEAT® registration according to IEEE 1680.1-2018 EPEAT®. Status varies by country. Visit www.epeat.net for more information 2. External power supplies, power cords, cables and peripherals are not Low Halogen. Service parts obtained after purchase may not be Low Halogen.

#### UNIT ENVIRONMENT AND OPERATING CONDITIONS

**General Unit Operating Guidelines** 

- Keep the computer away from excessive moisture, direct moisture and the extremes of heat and cold, to ensure that unit is operated within the specified operating range.
- Leave a 10.2 cm (4 in) clearance on all vented sides of the computer to permit the required airflow.
- Never restrict airflow into the computer by blocking any vents or air intakes.
- Do not stack computers on top of each other or place computers so near each other that they are subject to each other's re-circulated or preheated air.
- Occasionally clean the air vents on the front, back, and any other vented side of the computer. Lint, dust and other foreign
  matter can block the vents and limit the airflow.
- If the computer is to be operated within a separate enclosure, intake and exhaust ventilation must be provided on the enclosure, and the same operating guidelines listed above will still apply.

Temperature Range	Operating: 50° to 95° F (10° to 35° C)¹ Non-operating: -22° to 140° F (-30° to 60° C)
Relative Humidity	Operating: 10% to 90% (non-condensing at ambient) Non-operating: 5% to 95% (non-condensing at ambient)
Maximum Altitude (unpressurized)	Operating: 5000m Non-operating: 50000ft (15240 m)

1. Operating temperature is de-rated 1.0 deg C per 300 m (1000 ft) to 3000 m (10,000 ft) above sea level, no direct sustained sunlight. Maximum rate of change is 10 deg C/Hr. The upper limit may be limited by the type and number of options installed.



#### HP EliteDesk 800 Desktop Mini G5 series

HP EliteDesk 800 Desktop		<b>CI</b> •					
Eco-Label Certifications &							
declarations	be labeled with one or more of the	se marks:					
	IT ECO declaration     US ENERGY STAR®						
	• EPEAT <sup>®</sup> 2019 registered where ap						
	http://www.epeat.net for registrat						
	party option store for solar genera	tor accessories at ht	tp://www.hp.co	m/go/options.			
	*Based on US EPEAT® registration acco		2018 EPEAT <sup>®</sup> . Stat	us varies by country. Visit			
	http://www.epeat.net for more info	rmation.					
				<b>-</b> · · · · · · · ·			
System Configuration	The configuration used for the Ene			e Emissions data for the			
F	Desktop model is based on a "Typic	cally configured Des	ктор.				
Energy Consumption							
(in accordance with US	115VAC, 60Hz	230VAC, 5	OHz	100VAC, 50Hz			
ENERGY STAR® test							
method)							
Normal Operation (Short	13.27 W	13.51 V	N	13.11 W			
idle)							
Normal Operation (Long	13.11 W	13.27 \	N	12.88 W			
idle)	-	-					
Sleep	0.75 W	0.81 W		0.75 W			
Off	0.69 W	0.74 W		0.68 W			
	<b>NOTE:</b> Energy efficiency data listed is for an ENERGY STAR <sup>®</sup> certified product if offered within the						
	<b>NUTE:</b> Energy efficiency data listed	I IS FOR AN ENERGY SI	mit certifica pr	ouucen onci cu within the			
	model family. HP computers marke						
		ed with the ENERGY	STAR® Logo are o	compliant with the			
	model family. HP computers marke	ed with the ENERGY ection Agency (EPA)	STAR® Logo are o ENERGY STAR® 9	compliant with the specifications for			
	model family. HP computers marke applicable U.S. Environmental Prot	ed with the ENERGY S ection Agency (EPA) not offer ENERGY ST	STAR® Logo are o ENERGY STAR® s AR® certified co	compliant with the specifications for nfigurations, then energy			
	model family. HP computers marke applicable U.S. Environmental Prot computers. If a model family does	ed with the ENERGY ( ection Agency (EPA) not offer ENERGY ST lly configured PC fea	STAR <sup>®</sup> Logo are o ENERGY STAR <sup>®</sup> AR <sup>®</sup> certified co aturing a hard dis	compliant with the specifications for nfigurations, then energy			
Heat Dissipation*	model family. HP computers marke applicable U.S. Environmental Prot computers. If a model family does efficiency data listed is for a typica	ed with the ENERGY ( ection Agency (EPA) not offer ENERGY ST lly configured PC fea	STAR <sup>®</sup> Logo are o ENERGY STAR <sup>®</sup> AR <sup>®</sup> certified co aturing a hard dis tem.	compliant with the specifications for nfigurations, then energy			
Heat Dissipation* Normal Operation (Short idle)	model family. HP computers marke applicable U.S. Environmental Prot computers. If a model family does efficiency data listed is for a typica power supply, and a Microsoft Wind	ed with the ENERGY ( ection Agency (EPA) not offer ENERGY ST lly configured PC fea dows® operating sys	STAR <sup>®</sup> Logo are of ENERGY STAR <sup>®</sup> AR <sup>®</sup> certified con aturing a hard dis tem. G <b>Hz</b>	compliant with the specifications for nfigurations, then energy sk drive, a high efficiency			
Normal Operation (Short idle)	model family. HP computers marke applicable U.S. Environmental Prot computers. If a model family does efficiency data listed is for a typica power supply, and a Microsoft Wind 115VAC, 60Hz 45 BTU/hr	ed with the ENERGY S section Agency (EPA) not offer ENERGY ST lly configured PC fea dows® operating sys 230VAC, 5 46 BTU/	STAR® Logo are o ENERGY STAR® s AR® certified con aturing a hard dis tem. 6 <b>0Hz</b> hr	compliant with the specifications for nfigurations, then energy sk drive, a high efficiency <b>100VAC, 50Hz</b> 45 BTU/hr			
Normal Operation (Short idle) Normal Operation	model family. HP computers marke applicable U.S. Environmental Prot computers. If a model family does efficiency data listed is for a typica power supply, and a Microsoft Wind <b>115VAC, 60Hz</b>	ed with the ENERGY ( ection Agency (EPA) not offer ENERGY ST lly configured PC fea dows® operating sys 230VAC, 5	STAR® Logo are o ENERGY STAR® s AR® certified con aturing a hard dis tem. 6 <b>0Hz</b> hr	compliant with the specifications for nfigurations, then energy sk drive, a high efficiency <b>100VAC, 50Hz</b>			
Normal Operation (Short idle) Normal Operation (Long idle)	model family. HP computers marke applicable U.S. Environmental Prot computers. If a model family does efficiency data listed is for a typica power supply, and a Microsoft Wind 115VAC, 60Hz 45 BTU/hr 45 BTU/hr	ed with the ENERGY section Agency (EPA) not offer ENERGY ST lly configured PC fea dows® operating sys 230VAC, 5 46 BTU/ 45 BTU/	STAR® Logo are of ENERGY STAR® s AR® certified con aturing a hard dis tem. SOHz hr	compliant with the specifications for nfigurations, then energy sk drive, a high efficiency <b>100VAC, 50Hz</b> 45 BTU/hr 44 BTU/hr			
Normal Operation (Short idle) Normal Operation (Long idle) Sleep	model family. HP computers marke applicable U.S. Environmental Prot computers. If a model family does efficiency data listed is for a typica power supply, and a Microsoft Wind 115VAC, 60Hz 45 BTU/hr 45 BTU/hr 3 BTU/hr	ed with the ENERGY Strection Agency (EPA) not offer ENERGY ST lly configured PC fea dows® operating sys 230VAC, 5 46 BTU/ 45 BTU/ 3 BTU/h	STAR® Logo are o ENERGY STAR® s AR® certified con aturing a hard dis tem. <b>OHz</b> hr hr	compliant with the specifications for nfigurations, then energy sk drive, a high efficiency <b>100VAC, 50Hz</b> 45 BTU/hr 44 BTU/hr 3 BTU/hr			
Normal Operation (Short idle)	model family. HP computers marked applicable U.S. Environmental Prot computers. If a model family does efficiency data listed is for a typical power supply, and a Microsoft Wind 115VAC, 60Hz 45 BTU/hr 45 BTU/hr 3 BTU/hr 2 BTU/hr	ed with the ENERGY Stection Agency (EPA) not offer ENERGY ST lly configured PC fea dows® operating sys <b>230VAC, 5</b> 46 BTU/ 45 BTU/ 3 BTU/ 3 BTU/	STAR® Logo are of ENERGY STAR® of AR® certified con aturing a hard dis tem. 60Hz hr hr hr hr hr	compliant with the specifications for nfigurations, then energy sk drive, a high efficiency <b>100VAC, 50Hz</b> 45 BTU/hr 44 BTU/hr <u>3 BTU/hr</u> 2 BTU/hr			
Normal Operation (Short idle) Normal Operation (Long idle) Sleep	model family. HP computers marke applicable U.S. Environmental Prot computers. If a model family does efficiency data listed is for a typica power supply, and a Microsoft Wind 115VAC, 60Hz 45 BTU/hr 45 BTU/hr 3 BTU/hr 2 BTU/hr NOTE: Heat dissipation is calculate	ed with the ENERGY Stection Agency (EPA) not offer ENERGY ST lly configured PC fea dows® operating sys <b>230VAC, 5</b> 46 BTU/ 45 BTU/ 3 BTU/ 3 BTU/	STAR® Logo are of ENERGY STAR® of AR® certified con aturing a hard dis tem. 60Hz hr hr hr hr hr	compliant with the specifications for nfigurations, then energy sk drive, a high efficiency <b>100VAC, 50Hz</b> 45 BTU/hr 44 BTU/hr <u>3 BTU/hr</u> 2 BTU/hr			
Normal Operation (Short idle) Normal Operation (Long idle) Sleep Off	model family. HP computers marke applicable U.S. Environmental Prot computers. If a model family does efficiency data listed is for a typica power supply, and a Microsoft Wind 115VAC, 60Hz 45 BTU/hr 45 BTU/hr 3 BTU/hr 2 BTU/hr NOTE: Heat dissipation is calculate attained for one hour.	ed with the ENERGY Stection Agency (EPA) not offer ENERGY ST lly configured PC fea dows® operating sys <b>230VAC, 5</b> 46 BTU/ 45 BTU/ 3 BTU/ 3 BTU/	STAR® Logo are of ENERGY STAR® of AR® certified con aturing a hard dis tem. 60Hz hr hr hr hr hr hr hr sured watts, assu	compliant with the specifications for nfigurations, then energy sk drive, a high efficiency <b>100VAC, 50Hz</b> 45 BTU/hr 44 BTU/hr <u>3 BTU/hr</u> 2 BTU/hr uming the service level is			
Normal Operation (Short idle) Normal Operation (Long idle) Sleep Off <b>Declared Noise Emissions</b>	model family. HP computers marke applicable U.S. Environmental Prot computers. If a model family does efficiency data listed is for a typica power supply, and a Microsoft Wind 115VAC, 60Hz 45 BTU/hr 45 BTU/hr 3 BTU/hr 2 BTU/hr NOTE: Heat dissipation is calculate	ed with the ENERGY Stection Agency (EPA) not offer ENERGY ST lly configured PC fea dows® operating sys <b>230VAC, 5</b> 46 BTU/ 45 BTU/ 3 BTU/ 3 BTU/	STAR® Logo are of ENERGY STAR® of AR® certified con aturing a hard dis tem. 60Hz hr hr hr hr hr hr sured watts, asso	compliant with the specifications for nfigurations, then energy sk drive, a high efficiency <b>100VAC, 50Hz</b> 45 BTU/hr 44 BTU/hr <u>3 BTU/hr</u> 2 BTU/hr uming the service level is			
Normal Operation (Short idle) Normal Operation (Long idle) Sleep Off Declared Noise Emissions (in accordance with	model family. HP computers marke applicable U.S. Environmental Prot computers. If a model family does efficiency data listed is for a typica power supply, and a Microsoft Wind 115VAC, 60Hz 45 BTU/hr 45 BTU/hr 3 BTU/hr 2 BTU/hr NOTE: Heat dissipation is calculate attained for one hour.	ed with the ENERGY Stection Agency (EPA) not offer ENERGY ST lly configured PC fea dows® operating sys <b>230VAC, 5</b> 46 BTU/ 45 BTU/ 3 BTU/ 3 BTU/	STAR® Logo are of ENERGY STAR® of AR® certified con aturing a hard dis tem. 60Hz hr hr hr hr hr hr sured watts, asso	compliant with the specifications for nfigurations, then energy sk drive, a high efficiency <b>100VAC, 50Hz</b> 45 BTU/hr 44 BTU/hr <u>3 BTU/hr</u> 2 BTU/hr uming the service level is			
Normal Operation (Short idle) Normal Operation (Long idle) Sleep Off Declared Noise Emissions (in accordance with ISO 7779 and ISO 9296)	model family. HP computers marke applicable U.S. Environmental Prot computers. If a model family does efficiency data listed is for a typica power supply, and a Microsoft Wind 115VAC, 60Hz 45 BTU/hr 45 BTU/hr 3 BTU/hr 2 BTU/hr NOTE: Heat dissipation is calculate attained for one hour. Sound Power (L <sub>WAd</sub> , bels)	ed with the ENERGY Stection Agency (EPA) not offer ENERGY ST lly configured PC fea dows® operating sys <b>230VAC, 5</b> 46 BTU/ 45 BTU/ 3 BTU/ 3 BTU/	STAR® Logo are of ENERGY STAR® of AR® certified con aturing a hard dis tem. 60Hz hr hr hr hr hr hr sured watts, asso	compliant with the specifications for nfigurations, then energy sk drive, a high efficiency <b>100VAC, 50Hz</b> 45 BTU/hr 44 BTU/hr <u>3 BTU/hr</u> <u>3 BTU/hr</u> uming the service level is ound Pressure -pAm, decibels)			
Normal Operation (Short idle) Normal Operation (Long idle) Sleep Off <b>Declared Noise Emissions</b> (in accordance with ISO 7779 and ISO 9296) Typically Configured – Idle	model family. HP computers marked applicable U.S. Environmental Prot computers. If a model family does efficiency data listed is for a typical power supply, and a Microsoft Wind 115VAC, 60Hz 45 BTU/hr 45 BTU/hr 3 BTU/hr 2 BTU/hr NOTE: Heat dissipation is calculated attained for one hour. Sound Power (LwAd, bels) 3	ed with the ENERGY Stection Agency (EPA) not offer ENERGY ST lly configured PC fea dows® operating sys <b>230VAC, 5</b> 46 BTU/ 45 BTU/ 3 BTU/ 3 BTU/	STAR® Logo are of ENERGY STAR® of AR® certified con aturing a hard dis tem. 60Hz hr hr hr hr hr hr sured watts, asso	compliant with the specifications for nfigurations, then energy sk drive, a high efficiency <b>100VAC, 50Hz</b> 45 BTU/hr 44 BTU/hr 3 BTU/hr 2 BTU/hr uming the service level is ound Pressure pAm, decibels) 20			
Normal Operation (Short idle) Normal Operation (Long idle) Sleep Off Declared Noise Emissions (in accordance with ISO 7779 and ISO 9296) Typically Configured – Idle Fixed Disk – Random writes	model family. HP computers marked applicable U.S. Environmental Prot computers. If a model family does efficiency data listed is for a typical power supply, and a Microsoft Wind 115VAC, 60Hz 45 BTU/hr 45 BTU/hr 3 BTU/hr 2 BTU/hr NOTE: Heat dissipation is calculated attained for one hour. Sound Power (LwAd, bels) 3 3.9	ed with the ENERGY Stection Agency (EPA) not offer ENERGY ST lly configured PC fea dows® operating sys 230VAC, 5 46 BTU/ 45 BTU/ 3 BTU/H 3 BTU/H d based on the meas	STAR® Logo are of ENERGY STAR® of AR® certified con aturing a hard dis tem. 50Hz ////////////////////////////////////	compliant with the specifications for nfigurations, then energy sk drive, a high efficiency 100VAC, 50Hz 45 BTU/hr 44 BTU/hr 3 BTU/hr 2 BTU/hr uming the service level is ound Pressure _pAm, decibels) 20 22			
Normal Operation (Short idle) Normal Operation (Long idle) Sleep	model family. HP computers marked applicable U.S. Environmental Prot computers. If a model family does efficiency data listed is for a typical power supply, and a Microsoft Wind 115VAC, 60Hz 45 BTU/hr 45 BTU/hr 3 BTU/hr 2 BTU/hr NOTE: Heat dissipation is calculated attained for one hour. Sound Power (LwAd, bels) 3	ed with the ENERGY S section Agency (EPA) not offer ENERGY ST lly configured PC fea dows® operating sys 230VAC, 5 46 BTU/ 45 BTU/ 3 BTU/ 3 BTU/ d based on the meas sibly extending its us	STAR® Logo are of ENERGY STAR® of AR® certified con aturing a hard dis tem. <b>50Hz</b> hr hr hr hr nr sured watts, asso So (L seful life by seve	compliant with the specifications for nfigurations, then energy sk drive, a high efficiency 100VAC, 50Hz 45 BTU/hr 44 BTU/hr 3 BTU/hr 2 BTU/hr uming the service level is ound Pressure _pAm, decibels) 20 22			
Normal Operation (Short idle) Normal Operation (Long idle) Sleep Off <b>Declared Noise Emissions</b> (in accordance with <b>ISO 7779 and ISO 9296)</b> Typically Configured – Idle Fixed Disk – Random writes	model family. HP computers marke applicable U.S. Environmental Prot computers. If a model family does efficiency data listed is for a typica power supply, and a Microsoft Wind 115VAC, 60Hz 45 BTU/hr 45 BTU/hr 3 BTU/hr 2 BTU/hr NOTE: Heat dissipation is calculate attained for one hour. Sound Power (L <sub>WAd</sub> , bels) 3 3.9 This product can be upgraded, poss features and/or components conta	ed with the ENERGY ST section Agency (EPA) not offer ENERGY ST lly configured PC fea dows® operating sys 230VAC, 5 46 BTU/ 45 BTU/ 3 BTU/I 3 BTU/I d based on the meas sibly extending its us sined in the product r	STAR® Logo are of ENERGY STAR® s AR® certified con aturing a hard dis tem. <b>60Hz</b> hr hr hr hr sured watts, assu So (L seful life by seve may include:	compliant with the specifications for nfigurations, then energy sk drive, a high efficiency <b>100VAC, 50Hz</b> 45 BTU/hr 44 BTU/hr 3 BTU/hr 2 BTU/hr uming the service level is pund Pressure pAm, decibels) 20 22 eral years. Upgradeable			
Normal Operation (Short idle) Normal Operation (Long idle) Sleep Off <b>Declared Noise Emissions</b> (in accordance with <b>ISO 7779 and ISO 9296)</b> Typically Configured – Idle Fixed Disk – Random writes Longevity and Upgrading	model family. HP computers marke applicable U.S. Environmental Prot computers. If a model family does efficiency data listed is for a typica power supply, and a Microsoft Wind 115VAC, 60Hz 45 BTU/hr 45 BTU/hr 3 BTU/hr 2 BTU/hr NOTE: Heat dissipation is calculate attained for one hour. Sound Power (L <sub>WAd</sub> , bels) 3 3.9 This product can be upgraded, poss features and/or components conta Spare parts are available througho production.	ed with the ENERGY Strection Agency (EPA) not offer ENERGY ST lly configured PC fea dows® operating sys 230VAC, 5 46 BTU/ 45 BTU/ 3 BTU/H 3 BTU/H 3 BTU/H d based on the meas sibly extending its us nined in the product r	STAR® Logo are of ENERGY STAR® of AR® certified con aturing a hard dis tem. 60Hz hr hr hr hr hr sured watts, assu seful life by seve may include: od and or for up	compliant with the specifications for nfigurations, then energy sk drive, a high efficiency <b>100VAC, 50Hz</b> 45 BTU/hr 44 BTU/hr 3 BTU/hr 2 BTU/hr uming the service level is pund Pressure pAm, decibels) 20 22 eral years. Upgradeable			
Normal Operation (Short idle) Normal Operation (Long idle) Sleep Off <b>Declared Noise Emissions</b> (in accordance with <b>ISO 7779 and ISO 9296)</b> Typically Configured – Idle Fixed Disk – Random writes Longevity and Upgrading	model family. HP computers marke applicable U.S. Environmental Prot computers. If a model family does efficiency data listed is for a typica power supply, and a Microsoft Wind 115VAC, 60Hz 45 BTU/hr 45 BTU/hr 3 BTU/hr 2 BTU/hr NOTE: Heat dissipation is calculate attained for one hour. Sound Power (L <sub>WAd</sub> , bels) 3 3.9 This product can be upgraded, poss features and/or components conta	ed with the ENERGY Strection Agency (EPA) not offer ENERGY ST lly configured PC fea dows® operating sys 230VAC, 5 46 BTU/ 45 BTU/ 3 BTU/H 3 BTU/H 3 BTU/H d based on the meas sibly extending its us nined in the product r	STAR® Logo are of ENERGY STAR® of AR® certified con aturing a hard dis tem. 60Hz hr hr hr hr hr sured watts, assu seful life by seve may include: od and or for up	compliant with the specifications for nfigurations, then energy sk drive, a high efficiency <b>100VAC, 50Hz</b> 45 BTU/hr 44 BTU/hr 3 BTU/hr 2 BTU/hr uming the service level is pund Pressure pAm, decibels) 20 22 eral years. Upgradeable			
Normal Operation (Short idle) Normal Operation (Long idle) Sleep Off <b>Declared Noise Emissions</b> (in accordance with <b>ISO 7779 and ISO 9296)</b> Typically Configured – Idle Fixed Disk – Random writes Longevity and Upgrading	model family. HP computers marked applicable U.S. Environmental Prot computers. If a model family does efficiency data listed is for a typical power supply, and a Microsoft Wind 115VAC, 60Hz 45 BTU/hr 45 BTU/hr 3 BTU/hr 2 BTU/hr NOTE: Heat dissipation is calculated attained for one hour. Sound Power (Lwad, bels) 3 3.9 This product can be upgraded, pose features and/or components contal Spare parts are available througho production. This battery(s) in this product comp	ed with the ENERGY S section Agency (EPA) not offer ENERGY ST lly configured PC fea dows® operating sys 230VAC, 5 46 BTU/ 45 BTU/ 3 BTU/I 3 BTU/I 3 BTU/I d based on the meas sibly extending its us sibly extending its us ined in the product r	STAR® Logo are of ENERGY STAR® s AR® certified con aturing a hard dis tem. 60Hz hr hr hr hr hr sured watts, assu seful life by seve may include: od and or for up	compliant with the specifications for nfigurations, then energy sk drive, a high efficiency <b>100VAC, 50Hz</b> 45 BTU/hr 44 BTU/hr 3 BTU/hr 2 BTU/hr uming the service level is pund Pressure pAm, decibels) 20 22 eral years. Upgradeable			
Normal Operation (Short idle) Normal Operation (Long idle) Sleep Off Declared Noise Emissions (in accordance with ISO 7779 and ISO 9296) Typically Configured – Idle Fixed Disk – Random writes Longevity and Upgrading	model family. HP computers marked applicable U.S. Environmental Prot computers. If a model family does efficiency data listed is for a typical power supply, and a Microsoft Wind 115VAC, 60Hz 45 BTU/hr 45 BTU/hr 3 BTU/hr 2 BTU/hr NOTE: Heat dissipation is calculate attained for one hour. Sound Power (LwAd, bels) 3 3.9 This product can be upgraded, pose features and/or components contal Spare parts are available througho production. This battery(s) in this product components contal	ed with the ENERGY S section Agency (EPA) not offer ENERGY ST lly configured PC fea dows® operating sys 230VAC, 5 46 BTU/ 45 BTU/ 3 BTU/I 3 BTU/I 3 BTU/I d based on the meas sibly extending its us sined in the product r out the warranty peri ply with EU Directive ot contain:	STAR® Logo are of ENERGY STAR® s AR® certified con aturing a hard dis tem. 60Hz hr hr hr hr hr sured watts, assu seful life by seve may include: od and or for up	compliant with the specifications for nfigurations, then energy sk drive, a high efficiency <b>100VAC, 50Hz</b> 45 BTU/hr 44 BTU/hr 3 BTU/hr 2 BTU/hr uming the service level is pund Pressure pAm, decibels) 20 22 eral years. Upgradeable			
Normal Operation (Short idle) Normal Operation (Long idle) Sleep Off <b>Declared Noise Emissions</b> (in accordance with <b>ISO 7779 and ISO 9296)</b> Typically Configured – Idle Fixed Disk – Random writes	model family. HP computers marked applicable U.S. Environmental Prot computers. If a model family does efficiency data listed is for a typical power supply, and a Microsoft Wind 115VAC, 60Hz 45 BTU/hr 45 BTU/hr 3 BTU/hr 2 BTU/hr NOTE: Heat dissipation is calculated attained for one hour. Sound Power (Lwad, bels) 3 3.9 This product can be upgraded, pose features and/or components contal Spare parts are available througho production. This battery(s) in this product comp	ed with the ENERGY S section Agency (EPA) not offer ENERGY ST lly configured PC fea dows® operating sys 230VAC, 5 46 BTU/ 45 BTU/ 3 BTU/ 3 BTU/ 3 BTU/ d based on the meas sibly extending its us sibly extending its us ined in the product of out the warranty peri ply with EU Directive of contain: nt	STAR® Logo are of ENERGY STAR® s AR® certified con aturing a hard dis tem. 60Hz hr hr hr hr hr sured watts, assu seful life by seve may include: od and or for up	compliant with the specifications for nfigurations, then energy sk drive, a high efficiency <b>100VAC, 50Hz</b> 45 BTU/hr 44 BTU/hr 3 BTU/hr 2 BTU/hr uming the service level is pund Pressure pAm, decibels) 20 22 eral years. Upgradeable			



	Battery size: CR2032 (coin cell)					
	Battery type	: Lithium				
Additional Information	• This product is in compliance with the Restrictions of Hazardous Substances (RoHS) directive - 2011/65/EC.					
	<ul> <li>This HP product is designed to comply with the Waste Electrical and Electronic Equipment (WE</li> </ul>					
	<ul> <li>Directive – 2002/96/EC.</li> <li>This product is in compliance with California Proposition 65 (State of California; Safe Drinking</li> </ul>					
		<ul> <li>This product is in compliance with California Proposition 65 (State of California, Safe Drinking Water and Toxic Enforcement Act of 1986).</li> <li>This product is in compliance with the IEEE 1680 (EPEAT) standard, see <a href="http://www.epeat.net">http://www.epeat.net</a> for registration status by country. Search keyword generator on HP's 3rd party option store for solar</li> </ul>				
		cessories at http://www.hp.com/go/options				
		rts weighing over 25 grams used in the product are marked	d per IS011469 and IS01043.			
		ct contains 0% post-consumer recycled plastic (by wt.)	· · · · · · · · · · · · · · · · · · ·			
		ct is 95.1% recycle-able when properly disposed of at end	of life.			
Packaging Materials	External:	PAPER/Corrugated	322 g			
	Internal:	PLASTIC/EPE (Expanded Polyethylene)	33 g			
		PLASTIC/Polyethylene low density	5 q			
Material Usage	This product	does not contain any of the following substances in exces	5			
		to the HP General Specification for the Environment at				
		hp.com/hpinfo/globalcitizenship/environment/pdf/gse.pd	f):			
	Asbestos					
	<ul> <li>Certain Azo</li> </ul>	Colorants				
	<ul> <li>Certain Bro</li> </ul>	minated Flame Retardants – may not be used as flame ret	ardants in plastics			
	<ul> <li>Cadmium</li> </ul>					
	<ul> <li>Chlorinated</li> </ul>	l Hydrocarbons				
	<ul> <li>Chlorinated</li> </ul>					
	<ul> <li>Formaldehy</li> </ul>					
		ed Diphenyl Methanes				
		nates and sulfates				
	<ul> <li>Lead and Lead</li> </ul>	ead compounds				
		kide Batteries				
		ishes must not be used on the external surface designed to	o be frequently handled or			
	carried by th					
		leting Substances				
		nated Biphenyls (PBBs)				
		nated Biphenyl Ethers (PBBEs)				
		nated Biphenyl Oxides (PBBOs)				
		ated Biphenyl (PCB)				
		ated Terphenyls (PCT)	nil analysising best been			
		hloride (PVC) – except for wires and cables, and certain ret	ail packaging nas been			
		emoved from most applications.				
		2 Substances				
	• Tributyl Tir	ı (TBT), Triphenyl Tin (TPT), Tributyl Tin Oxide (TBTO)				

### Features

Packaging Usage	This product does not contain any of the following substances in excess of regulatory limits (refer to the HP General Specification for the Environment at
	http://www.hp.com/hpinfo/globalcitizenship/environment/pdf/gse.pdf):
	• Asbestos
	Certain Azo Colorants
	• Certain Brominated Flame Retardants – may not be used as flame retardants in plastics
	• Cadmium
	Chlorinated Hydrocarbons
	Chlorinated Paraffins
	• Formaldehyde
	Halogenated Diphenyl Methanes
	Lead carbonates and sulfates
	Lead and Lead compounds
	Mercuric Oxide Batteries
	• Nickel – finishes must not be used on the external surface designed to be frequently handled or
	carried by the user.
	Ozone Depleting Substances
	Polybrominated Biphenyls (PBBs)
	Polybrominated Biphenyl Ethers (PBBEs)
	Polybrominated Biphenyl Oxides (PBBOs)
	Polychlorinated Biphenyl (PCB)
	Polychlorinated Terphenyls (PCT)
	• Polyvinyl Chloride (PVC) – except for wires and cables, and certain retail packaging has been
	voluntarily removed from most applications.
	Radioactive Substances
	Tributyl Tin (TBT), Triphenyl Tin (TPT), Tributyl Tin Oxide (TBTO)
End-of-life Management and Recycling	HP Inc. offers end-of-life HP product return and recycling programs in many geographic areas. To recycle your product, please go to: http://www.hp.com/go/reuse-recycle or contact your nearest HP sales office. Products returned to HP will be recycled, recovered or disposed of in a responsible manner.
	The EU WEEE directive (2002/95/EC) requires manufacturers to provide treatment information for each product type for use by treatment facilities. This information (product disassembly instructions) is posted on the Hewlett Packard web site at: http://www.hp.com/go/recyclers. These instructions may be used by recyclers and other WEEE treatment facilities as well as HP OEM customers who integrate and re-sell HP equipment. Global Citizenship Report
	http://www.hp.com/hpinfo/globalcitizenship/gcreport/index.html
	Eco-label certifications
	http://www8.hp.com/us/en/hp-information/environment/ecolabels.html
	ISO 14001 certificates: http://www.hp.com/hpinfo/globalcitizenship/environment/pdf/PC_GBU_Product_Design_ISO_14K _Certificate.pdf
	and
	http://www.hp.com/hpinfo/globalcitizenship/environment/pdf/cert.pdf

#### HP EliteDesk 800 Small Form Factor G5 series

<b>Eco-Label Certifications &amp;</b>	This product has received or is in the process of being certified to the following approvals and may					
declarations	be labeled with one or more of these marks:					
	IT ECO declaration					
	• US ENERGY STAR <sup>®</sup>					



	• EPEAT <sup>®</sup> 2019 registered where a				
	http://www.epeat.net for registration status by country. Search keyword generator on HP's party option store for solar generator accessories at http://www.hp.com/go/options.				
	*Based on US EPEAT® registration according to IEEE 1680.1-2018 EPEAT®. Status varies by country. Vi http://www.epeat.net for more information.				
System Configuration	The configuration used for the Ene Desktop model is based on a "Typi		ise Emissions data for the		
Energy Consumption (in accordance with US ENERGY STAR® test method)	115VAC, 60Hz	230VAC, 50Hz	100VAC, 50Hz		
Normal Operation (Short idle)	10.78 W	10.98 W	10.905 W		
Normal Operation (Long idle)	9.863 W	10.063 W	9.988 W		
Sleep	1.088 W	1.388 W	1.173 W		
Off	0.602 W	0.599 W	0.601 W		
	<b>NOTE:</b> Energy efficiency data listed model family. HP computers mark applicable U.S. Environmental Prot computers. If a model family does efficiency data listed is for a typica power supply, and a Microsoft Win	ed with the ENERGY STAR® Logo an tection Agency (EPA) ENERGY STAF not offer ENERGY STAR® complian ally configured PC featuring a hard	re compliant with the R® specifications for It configurations, then energy		
Heat Dissipation*	115VAC, 60Hz	230VAC, 50Hz	100VAC, 50Hz		
Normal Operation (Short idle)	15.4926 BTU/hr	15.6294 BTU/hr	15.0138 BTU/hr		
Normal Operation (Long idle)	13.8168 BTU/hr	14.364 BTU/hr	13.5432 BTU/hr		
Sleep	1.2996 BTU/hr	1.4364 BTU/hr	1.2996 BTU/hr		
Off	1.197 BTU/hr	1.2996 BTU/hr	1.1628 BTU/hr		
	<b>NOTE:</b> Heat dissipation is calculate attained for one hour.	ed based on the measured watts, a	ssuming the service level is		
Declared Noise Emissions (in accordance with ISO 7779 and ISO 9296)	Sound Power (L <sub>WAd</sub> , bels)		Sound Pressure (L <sub>pAm</sub> , decibels)		
Typically Configured – Idle	3.2		23		
Fixed Disk–Random writes	3.6		25		
Longevity and Upgrading	This product can be upgraded, possibly extending its useful life by several years. Upgradeable features and/or components contained in the product may include:				
	Spare parts are available throughout the warranty period and or for up to "5" years after the end o production.				
Batteries	This battery(s) in this product com	ply with EU Directive 2006/66/EC			
	Batteries used in the product do no Mercury greater the1ppm by weigh Cadmium greater than 20ppm by v	ht			
	Battery size: CR2032 (coin cell) Battery type: Lithium				



Additional Information	• This produ 2011/65/EC	ct is in compliance with the Restrictions of Hazard	ous Substances (RoHS) directive -			
	<ul> <li>This HP product is designed to comply with the Waste Electrical and Electronic Equipment Directive – 2002/96/EC.</li> <li>This product is in compliance with California Proposition 65 (State of California; Safe Drink</li> </ul>					
	<ul> <li>This product is in compliance with california Proposition 85 (state of california, safe brind Water and Toxic Enforcement Act of 1986).</li> <li>This product is in compliance with the IEEE 1680 (EPEAT) standard, see <a href="http://www.epeatregistration">http://www.epeatregistration</a> status by country. Search keyword generator on HP's 3rd party option store for generator accessories at <a href="http://www.hp.com/go/options">http://www.epeatregistration</a> status by country. Search keyword generator on HP's 3rd party option store for generator accessories at <a href="http://www.hp.com/go/options">http://www.hp.com/go/options</a></li> <li>Plastics parts weighing over 25 grams used in the product are marked per ISO11469 and</li> </ul>					
		• This product contains 0% post-consumer recycled plastic (by wt.)				
		ct is 95.1% recycle-able when properly disposed o				
Packaging Materials	External:	PAPER/Corrugated	1158 g			
	Internal:	PLASTIC/EPE (Expanded Polyethylene)	320 g			
		PLASTIC/Polyethylene low density	28 g			
Material Usage		does not contain any of the following substances	in excess of regulatory limits (refer			
		neral Specification for the Environment at				
		hp.com/hpinfo/globalcitizenship/environment/pd	lf/gse.pdf):			
	<ul> <li>Asbestos</li> </ul>					
	Certain Azo					
		minated Flame Retardants – may not be used as f	lame retardants in plastics			
	Cadmium					
		d Hydrocarbons				
	Chlorinated					
	Formaldeh					
	-	ed Diphenyl Methanes nates and sulfates				
		ead compounds				
		xide Batteries				
		ishes must not be used on the external surface de	signed to be frequently handled or			
	carried by th		signed to be nequently hundled of			
		leting Substances				
		nated Biphenyls (PBBs)				
		nated Biphenyl Ethers (PBBEs)				
		nated Biphenyl Oxides (PBBOs)				
		nated Biphenyl (PCB)				
	Polychlorin	nated Terphenyls (PCT)				
	<ul> <li>Polyvinyl C</li> </ul>	hloride (PVC) – except for wires and cables, and ce	ertain retail packaging has been			
	voluntarily r	emoved from most applications.				
		e Substances				
	<ul> <li>Tributyl Tir</li> </ul>	ו (TBT), Triphenyl Tin (TPT), Tributyl Tin Oxide (TB	ГО)			
Packaging Usage	HP follows t	hese guidelines to decrease the environmental im	pact of product packaging:			
	• Eliminate t materials.	he use of heavy metals such as lead, chromium, m	nercury and cadmium in packaging			
	• Eliminate t	he use of ozone-depleting substances (ODS) in pa	ckaging materials.			
		kaging materials for ease of disassembly.				
		he use of post-consumer recycled content materia	als in packaging materials			
		recyclable packaging materials such as paper and				
		e and weight of packages to improve transportation				
	• Plastic pac	kaging materials are marked according to ISO 114	69 and DIN 6120 standards.			



End-of-life Management and Recycling	HP Inc. offers end-of-life HP product return and recycling programs in many geographic areas. To recycle your product, please go to: http://www.hp.com/go/reuse-recycle or contact your nearest HP sales office. Products returned to HP will be recycled, recovered or disposed of in a responsible manner.
	The EU WEEE directive (2002/95/EC) requires manufacturers to provide treatment information for each product type for use by treatment facilities. This information (product disassembly instructions) is posted on the Hewlett Packard web site at: http://www.hp.com/go/recyclers. These instructions may be used by recyclers and other WEEE treatment facilities as well as HP OEM customers who integrate and re-sell HP equipment. Global Citizenship Report
	http://www.hp.com/hpinfo/globalcitizenship/gcreport/index.html
	Eco-label certifications http://www8.hp.com/us/en/hp-information/environment/ecolabels.html
	ISO 14001 certificates: http://www.hp.com/hpinfo/globalcitizenship/environment/pdf/PC_GBU_Product_Design_ISO_14K
	_Certificate.pdf
	and
	http://www.hp.com/hpinfo/globalcitizenship/environment/pdf/cert.pdf

#### HP EliteDesk 800 Tower G5 series **Eco-Label Certifications &** This product has received or is in the process of being certified to the following approvals and may declarations be labeled with one or more of these marks: • IT ECO declaration US ENERGY STAR<sup>®</sup> • EPEAT® 2019 registered where applicable. EPEAT ® registration varies by country. See http://www.epeat.net for registration status by country. Search keyword generator on HP's 3rd party option store for solar generator accessories at http://www.hp.com/go/options. \*Based on US EPEAT® registration according to IEEE 1680.1-2018 EPEAT®. Status varies by country. Visit http://www.epeat.net for more information. The configuration used for the Energy Consumption and Declared Noise Emissions data for the **System Configuration** Desktop model is based on a Typically Configured Desktop. **Energy Consumption** (in accordance with US 115VAC, 60Hz 230VAC, 50Hz 100VAC, 60Hz **ENERGY STAR® test** method) Normal Operation 15.02 W 14.68 W (Short idle) Normal Operation 14.34 W 13.38 W (Long idle) Sleep 1.20 W 1.11 W Off 0.70 W 0.72 W NOTE: Energy efficiency data listed is for an ENERGY STAR<sup>®</sup> compliant product if offered within the model family. HP computers marked with the ENERGY STAR<sup>®</sup> Logo are compliant with the applicable U.S. Environmental Protection Agency (EPA) ENERGY STAR® specifications for computers. If a model family does not offer ENERGY STAR<sup>®</sup> compliant configurations, then energy efficiency data listed is for a typically configured PC featuring a hard disk drive, a high efficiency power supply, and a Microsoft Windows<sup>®</sup> operating system. **Heat Dissipation\*** 115VAC, 60Hz 230VAC. 50Hz 100VAC, 60Hz Normal Operation (Short 51.3684 BTU/hr 50.2056 BTU/hr 51.0948 BTU/hr idle) Normal Operation (Long 49.0428 BTU/hr 45.7596 BTU/hr 48.2904 BTU/hr idle) Sleep 4.104 BTU/hr 3.7962 BTU/hr 4.275 BTU/hr Off 2.394 BTU/hr 2.4624 BTU/hr 2.3598 BTU/hr NOTE: Heat dissipation is calculated based on the measured watts, assuming the service level is attained for one hour. **Declared Noise Emissions** Sound Power Sound Pressure (in accordance with (L<sub>pAm</sub>, decibels) (LwAd, bels) ISO 7779 and ISO 9296) Typically Configured – Idle 3.2 23 Fixed Disk–Random writes 3.6 26 Longevity and Upgrading This product can be upgraded, possibly extending its useful life by several years. Upgradeable features and/or components contained in the product may include: Spare parts are available throughout the warranty period and or for up to "5" years after the end of production. This battery(s) in this product comply with EU Directive 2006/66/EC Batteries

Batteries used in the product do not contain: Mercury greater the1ppm by weight Cadmium greater than 20ppm by weight



14.94 W

14.12 W

1.25 W

0.69 W

	Battery size: CR2032 (coin cell)			
	Battery type: Lithium			
Additional Information	• This product is in compliance with the Restrictions of Hazardous Substances (RoHS) directive - 2011/65/EC.			
	• This HP product is designed to comply with the Waste Electrical and Electronic Equipment (WEEE)			
	<ul> <li>Directive – 2002/96/EC.</li> <li>This product is in compliance with California Proposition 65 (State of California; Safe Drinking Water and Toxic Enforcement Act of 1986).</li> <li>This product EPEAT® 2019 registered where applicable. EPEAT® registration varies by country. See www.epeat.net for registration status by country. Search keyword generator on HP's 3rd party option store for solar generator accessories at http://www.hp.com/go/options.</li> <li>Plastics parts weighing over 25 grams used in the product are marked per ISO11469 and ISO1043.</li> </ul>			
	• This product contains 0% post-consumer recycled plastic (by wt.)			
	• This product is 95.1% recycle-able when properly disposed of at end of life. *Based on US EPEAT® registration according to IEEE 1680.1-2018 EPEAT®. Status varies by country. Visit			
	http://www.epeat.net for more information.			
Packaging Materials	External:	PAPER/Corrugated	1170 g	
	Internal:	PLASTIC/EPE (Expanded Polyethylene)	378 g	
		PLASTIC/Polyethylene low density	17 g	
Material Usage	This product	does not contain any of the following substances in exce		
	to the HP General Specification for the Environment at			
		hp.com/hpinfo/globalcitizenship/environment/pdf/gse.p	df):	
	<ul> <li>Asbestos</li> <li>Certain Azo Colorants</li> <li>Certain Brominated Flame Retardants – may not be used as flame retardants in plastics</li> <li>Cadmium</li> <li>Chlorinated Hydrocarbons</li> <li>Chlorinated Paraffins</li> <li>Formaldehyde</li> <li>Halogenated Diphenyl Methanes</li> <li>Lead carbonates and sulfates</li> </ul>			
	<ul> <li>Lead and Lead compounds</li> <li>Mercuric Oxide Batteries</li> <li>Nickel – finishes must not be used on the external surface designed to be frequently handled or</li> </ul>			
	carried by th			
		leting Substances		
		nated Biphenyls (PBBs)		
		nated Biphenyl Ethers (PBBEs)		
		nated Biphenyl Oxides (PBBOs)		
		nated Biphenyl (PCB)		
		nated Terphenyls (PCT)	tail packaging has been	
	<ul> <li>Polyvinyl Chloride (PVC) – except for wires and cables, and certain retail packaging has been voluntarily removed from most applications.</li> </ul>			
		emoved from most applications. e Substances		
		r (TBT), Triphenyl Tin (TPT), Tributyl Tin Oxide (TBTO)		
	- moutyt m			



### Features

Packaging Usage	HP follows these guidelines to decrease the environmental impact of product packaging:		
	• Eliminate the use of heavy metals such as lead, chromium, mercury and cadmium in packaging materials.		
	• Eliminate the use of ozone-depleting substances (ODS) in packaging materials.		
	• Design packaging materials for ease of disassembly.		
	<ul> <li>Maximize the use of post-consumer recycled content materials in packaging materials.</li> </ul>		
	• Use readily recyclable packaging materials such as paper and corrugated materials.		
	<ul> <li>Reduce size and weight of packages to improve transportation fuel efficiency.</li> <li>Plastic packaging materials are marked according to ISO 11469 and DIN 6120 standards.</li> </ul>		
	• Plastic packaging materials are marked according to ISO 11469 and DIN 6120 standards.		
End-of-life Management	HP Inc. offers end-of-life HP product return and recycling programs in many geographic areas. To		
and Recycling	recycle your product, please go to: http://www.hp.com/go/reuse-recycle or contact your nearest		
	HP sales office. Products returned to HP will be recycled, recovered or disposed of in a responsible		
	manner.		
	The EU WEEE directive (2002/95/EC) requires manufacturers to provide treatment information for		
	each product type for use by treatment facilities. This information (product disassembly		
	instructions) is posted on the Hewlett Packard web site at: http://www.hp.com/go/recyclers. These		
	instructions may be used by recyclers and other WEEE treatment facilities as well as HP OEM		
	customers who integrate and re-sell HP equipment. Global Citizenship Report		
	http://www.hp.com/hpinfo/globalcitizenship/gcreport/index.html		
	Eco-label certifications		
	http://www8.hp.com/us/en/hp-information/environment/ecolabels.html		
	ISO 14001 certificates:		
	http://www.hp.com/hpinfo/globalcitizenship/environment/pdf/PC_GBU_Product_Design_ISO_14K		
	_Certificate.pdf		
	and http://www.hp.com/hpinfo/globalcitizenship/environment/pdf/cert.pdf		
	http://www.np.com/npinto/globalchizensnip/environment/put/cert.put		

#### HP EliteOne 800 G5 23.8-in All-in-One

Eco-Label Certifications & declarations	1 5 511			
System Configuration	The configuration used for the Energy Consumption and Declared Noise Emissions data for the Desktop model is based on a Typically Configured Desktop.			
Energy Consumption (in accordance with US ENERGY STAR® test method)	115VAC, 60Hz	230VAC, 50Hz	100VAC, 50Hz	
Normal Operation (Short idle)	31.86	31.868	31.626	
Normal Operation (Long idle)	14.466	14.483	14.389	



Sleep	4.049	4.082	3.971	
Off	0.644	0.649	0.623	
	model family. HP computers mar applicable U.S. Environmental Pro computers. If a model family doe	ed is for an ENERGY STAR® compliant ked with the ENERGY STAR® Logo are otection Agency (EPA) ENERGY STAR® s not offer ENERGY STAR® compliant of cally configured PC featuring a hard di ndows® operating system	compliant with the specifications for configurations, then energy	
Heat Dissipation*	115VAC, 60Hz	230VAC, 50Hz	100VAC, 50Hz	
Normal Operation (Short idle)	108.6426	108.6699	107.8447	
Normal Operation (Long idle)	49.3291	49.387	49.0665	
Sleep	13.8071	13.9196	13.5411	
Off	2.196	2.2131	2.1244	
	<b>NOTE:</b> Heat dissipation is calculat attained for one hour.	ted based on the measured watts, ass	uming the service level is	
Declared Noise Emissions (in accordance with ISO 7779 and ISO 9296)	Sound Power (L <sub>WAd</sub> , bels)		ound Pressure L <sub>pAm</sub> , decibels)	
Typically Configured – Idle	2.9 21.0			
Fixed Disk – Random writes	3.7		22.8	
Longevity and Upgrading Batteries Additional Information	This product can be upgraded, possibly extending its useful life by several years. Upgradeable features and/or components contained in the product may include: storage, Memory and processor. Spare parts are available throughout the warranty period and or for up to "5" years after the end of production. This battery(s) in this product comply with EU Directive 2006/66/EC Batteries used in the product do not contain: Mercury greater the1ppm by weight Cadmium greater than 20ppm by weight Battery size: CR2032 (coin cell) Battery type: Lithium			
	<ul> <li>This product is in compliance with the Restrictions of Hazardous Substances (RoHS) directive - 2011/65/EC.</li> <li>This HP product is designed to comply with the Waste Electrical and Electronic Equipment (WEEE) Directive - 2002/96/EC.</li> <li>This product is in compliance with California Proposition 65 (State of California; Safe Drinking Water and Toxic Enforcement Act of 1986).</li> <li>This product is in compliance with the IEEE 1680 (EPEAT) standard, see http://www.epeat.net for registration status by country. Search keyword generator on HP's 3rd party option store for solar generator accessories at http://www.hp.com/go/options</li> <li>Plastics parts weighing over 25 grams used in the product are marked per ISO11469 and ISO1043.</li> <li>This product contains 0% post-consumer recycled plastic (by wt.)</li> <li>This product is 95.1% recycle-able when properly disposed of at end of life.</li> </ul>			
Packaging Materials	External: PAPER/Corrugated			
	PLASTIC/Polyethy			
Material Usage	This product does not contain an to the HP General Specification fo	y of the following substances in exces		



<b></b>	
	• Certain Brominated Flame Retardants – may not be used as flame retardants in plastics
	• Cadmium
	Chlorinated Hydrocarbons
	Chlorinated Paraffins
	• Formaldehyde
	Halogenated Diphenyl Methanes
	Lead carbonates and sulfates
	Lead and Lead compounds
	Mercuric Oxide Batteries
	• Nickel – finishes must not be used on the external surface designed to be frequently handled or
	carried by the user.
	Ozone Depleting Substances     Debuty print of Pipe Pipe Pipe Pipe Pipe Pipe Pipe Pipe
	Polybrominated Biphenyls (PBBs)     Delubrominated Biphenyl Ethors (DBBEs)
	Polybrominated Biphenyl Ethers (PBBEs)     Polybrominated Biphenyl Ovides (PBBCs)
	<ul> <li>Polybrominated Biphenyl Oxides (PBBOs)</li> <li>Polychlorinated Biphenyl (PCB)</li> </ul>
	Polychlorinated Terphenyls (PCT)
	<ul> <li>Polyvinyl Chloride (PVC) – except for wires and cables, and certain retail packaging has been</li> </ul>
	voluntarily removed from most applications.
	Radioactive Substances
	Tributyl Tin (TBT), Triphenyl Tin (TPT), Tributyl Tin Oxide (TBTO)
Packaging Usage	HP follows these guidelines to decrease the environmental impact of product packaging:
	Eliminate the use of heavy metals such as lead, chromium, mercury and cadmium in packaging
	materials.
	• Eliminate the use of ozone-depleting substances (ODS) in packaging materials.
	• Design packaging materials for ease of disassembly.
	• Maximize the use of post-consumer recycled content materials in packaging materials.
	• Use readily recyclable packaging materials such as paper and corrugated materials.
	<ul> <li>Reduce size and weight of packages to improve transportation fuel efficiency.</li> </ul>
	• Plastic packaging materials are marked according to ISO 11469 and DIN 6120 standards.
End-of-life Management and Recycling	HP Inc. offers end-of-life HP product return and recycling programs in many geographic areas. To recycle your product, please go to: http://www.hp.com/go/reuse-recycle or contact your nearest HP sales office. Products returned to HP will be recycled, recovered or disposed of in a responsible manner.
	The EU WEEE directive (2002/95/EC) requires manufacturers to provide treatment information for each product type for use by treatment facilities. This information (product disassembly instructions) is posted on the Hewlett Packard web site at: http://www.hp.com/go/recyclers. These instructions may be used by recyclers and other WEEE treatment facilities as well as HP OEM customers who integrate and re-sell HP equipment. Global Citizenship Report
	http://www.hp.com/hpinfo/globalcitizenship/gcreport/index.html
	Eco-label certifications
	http://www8.hp.com/us/en/hp-information/environment/ecolabels.html
	ISO 14001 certificates:
	http://www.hp.com/hpinfo/globalcitizenship/environment/pdf/PC_GBU_Product_Design_ISO_14K
	_Certificate.pdf
	and
	http://www.hp.com/hpinfo/globalcitizenship/environment/pdf/cert.pdf



#### HP EliteDesk 800 G5 Desktop Mini Business PC

Eco-Label Certifications &		in the process of h	eina certified to	the following approvals and may	
declarations	This product has received or is in the process of being certified to the following approvals and i be labeled with one or more of these marks:				
	• IT ECO declaration				
	<ul> <li>US ENERGY STAR<sup>®</sup></li> <li>EPEAT<sup>®</sup> 2019 registered where applicable. EPEAT<sup>®</sup> registration varies by country. See http://www.epeat.net for registration status by country. Search keyword generator on HP's 3rd party option store for solar generator accessories at http://www.hp.com/go/options.</li> <li>*Based on US EPEAT<sup>®</sup> registration according to IEEE 1680.1-2018 EPEAT<sup>®</sup>. Status varies by country. Visit http://www.epeat.net for more information.</li> </ul>				
System Configuration	The configuration used for the Energy Consumption and Declared Noise Emissions data for the				
	Notebook model is based on a	Typically Configur	ed Notebook.		
Energy Consumption					
(in accordance with US	115VAC, 60Hz	230VAC, 50Hz 100VAC, 60Hz			
ENERGY STAR <sup>®</sup> test	1150AC, 00112	2307AC, 30112		1000770,00112	
method)					
Normal Operation	13.279	13.5	14	13.115	
(Short idle)					
Normal Operation	13.116	13.2	75	12.889	
(Long idle)					
Sleep	0.753	0.81		0.751	
Off		0.69 0.746 0.689 <b>NOTE:</b> Energy efficiency data listed is for an ENERGY STAR <sup>®</sup> compliant product if offered within the			
	model family. HP computers m				
	applicable U.S. Environmental I				
	computers. If a model family does not offer ENERGY STAR <sup>®</sup> compliant configurations, then energy efficiency data listed is for a typically configured PC featuring a hard disk drive, a high efficiency power supply, and a Microsoft Windows <sup>®</sup> operating system.				
Heat Diasia atlant				1000/06 000-	
Heat Dissipation*	115VAC, 60Hz	230VAC,	JUHZ	100VAC, 60Hz	
Normal Operation (Short idle)	45.2814	46.08	327	44.7222	
Normal Operation					
(Long idle)	44.7256	45.2678		43.9515	
Sleep	2.5677	2.7860		2.5609	
Off	2.3529				
011	2.35292.54392.3495 <b>NOTE:</b> Heat dissipation is calculated based on the measured watts, assuming the service level is				
	attained for one hour.				
Declared Noise Emissions			Sound Pressure		
(in accordance with	(L <sub>wAd</sub> , bels)		(L <sub>pAm</sub> , decibels)		
ISO 7779 and ISO 9296)	(LwAd, Dets)			(LpAm, decidets)	
Typically Configured – Idle					
	l				
Fixed Dick - Pandom writes					
Fixed Disk – Random writes	This product can be upgraded a	possibly ovtondin	z ita ugaful lifa h	coveral vears Upgradeable	
	This product can be upgraded,				
Fixed Disk – Random writes Longevity and Upgrading	This product can be upgraded, features and/or components co				
	features and/or components co	ontained in the pro	oduct may include	2:	
	features and/or components co Spare parts are available throu	ontained in the pro	oduct may include		
Longevity and Upgrading	features and/or components co Spare parts are available throu production.	ontained in the pro	oduct may include	e: or up to "5" years after the end of	
Longevity and Upgrading	features and/or components co Spare parts are available throu	ontained in the pro	oduct may include	e: or up to "5" years after the end of	
	features and/or components co Spare parts are available throu production. This battery(s) in this product c	ontained in the pro ghout the warran omply with EU Dir	oduct may include	e: or up to "5" years after the end of	
Longevity and Upgrading	features and/or components co Spare parts are available throu production. This battery(s) in this product co Batteries used in the product do	ontained in the pro ghout the warran omply with EU Dir o not contain:	oduct may include	e: or up to "5" years after the end of	
Longevity and Upgrading	features and/or components co Spare parts are available throu production. This battery(s) in this product c	ontained in the pro ghout the warran omply with EU Dir o not contain: eight	oduct may include	e: or up to "5" years after the end of	



## Features

	Battery size:	CR2032 (coin cell)	
	Battery type		
Additional Information	<ul> <li>This product is in compliance with the Restrictions of Hazardous Substances (RoHS) directi 2011/65/EC.</li> </ul>		zardous Substances (RoHS) directive -
	<ul> <li>This HP product is designed to comply with the Waste Electrical and Electronic Equipment (WEEE) Directive – 2002/96/EC.</li> <li>This product is in compliance with California Proposition 65 (State of California; Safe Drinking Water and Toxic Enforcement Act of 1986).</li> <li>This product is in compliance with the IEEE 1680 (EPEAT) standard, see <a href="http://www.epeat.net">http://www.epeat.net</a> for registration status by country. Search keyword generator on HP's 3rd party option store for solar</li> </ul>		
		cessories at http://www.hp.com/go/options	
		rts weighing over 25 grams used in the produ	
		ct contains 0% post-consumer recycled plasti	
De due din e Matania la		t is 95.1% recycle-able when properly dispos	
Packaging Materials	External:	PAPER/Corrugated	<u>322 g</u>
	Internal:	PLASTIC/EPE (Expanded Polyethylene)	32 g 5 q
Matarial Hasas	This such as	PLASTIC/Polyethylene low density	3
Material Usage		does not contain any of the following substa neral Specification for the Environment at	nces in excess of regulatory limits (refer
		hp.com/hpinfo/globalcitizenship/environmer	nt/ndf/ase ndf):
	• Asbestos		n/pul/gse.pul/.
	Certain Azo	Colorants	
		minated Flame Retardants – may not be used	l as flame retardants in plastics
	• Cadmium	-	·
	<ul> <li>Chlorinated</li> </ul>	l Hydrocarbons	
	Chlorinated		
	<ul> <li>Formaldehyde</li> <li>Halogenated Diphenyl Methanes</li> <li>Lead carbonates and sulfates</li> <li>Lead and Lead compounds</li> <li>Mercuric Oxide Batteries</li> <li>Nickel – finishes must not be used on the external surface designed to be frequently handled or carried by the user.</li> </ul>		
		leting Substances	
		nated Biphenyls (PBBs)	
		nated Biphenyl Ethers (PBBEs)	
	<ul> <li>Polybromir</li> </ul>	nated Biphenyl Oxides (PBBOs)	
		ated Biphenyl (PCB)	
	Polychlorinated Terphenyls (PCT)		
		hloride (PVC) – except for wires and cables, a	nd certain retail packaging has been
		emoved from most applications.	
	Radioactive		
Packaging Usage		<u>ı (TBT), Triphenyl Tin (TPT), Tributyl Tin Oxide</u>	
Fackaying Usaye		nese guidelines to decrease the environment	
	• Eliminate t materials.	he use of heavy metals such as lead, chromiu	m, mercury and cadmium in packaging
	• Eliminate t	he use of ozone-depleting substances (ODS) i	n packaging materials.
	• Design pac	kaging materials for ease of disassembly.	
		he use of post-consumer recycled content ma	aterials in packaging materials.
		recyclable packaging materials such as pape	
	-	e and weight of packages to improve transpo	_
		kaging materials are marked according to ISO	



Features	
End-of-life Management and Recycling	HP Inc. offers end-of-life HP product return and recycling programs in many geographic areas. To recycle your product, please go to: http://www.hp.com/go/reuse-recycle or contact your nearest HP sales office. Products returned to HP will be recycled, recovered or disposed of in a responsible manner.
	The EU WEEE directive (2002/95/EC) requires manufacturers to provide treatment information for each product type for use by treatment facilities. This information (product disassembly instructions) is posted on the Hewlett Packard web site at: http://www.hp.com/go/recyclers. These instructions may be used by recyclers and other WEEE treatment facilities as well as HP OEM customers who integrate and re-sell HP equipment.
	Global Citizenship Report
	http://www.hp.com/hpinfo/globalcitizenship/gcreport/index.html Eco-label certifications
	http://www8.hp.com/us/en/hp-information/environment/ecolabels.html ISO 14001 certificates:
	http://www.hp.com/hpinfo/globalcitizenship/environment/pdf/PC_GBU_Product_Design_ISO_14K _Certificate.pdf
	and
	http://www.hp.com/hpinfo/globalcitizenship/environment/pdf/cert.pdf



## Features

## SERVICE AND SUPPORT

### HP EliteDesk 800 G5 Tower Business PC

On-site Warranty<sup>15</sup>: Three-year (3-3-3) limited warranty delivers three years of on-site, next business day<sup>16</sup> service for parts and labor and includes free support 24 x 7<sup>17</sup>. Three-year onsite and labor are not available in all countries. Service offers terms up to 5 years by choosing an optional HP Care Pack. To choose the right level of service for your HP product, visit HP Care Pack Central: http://www.hp.com/go/cpc.<sup>18</sup>

15. Terms and conditions may vary by country. Certain restrictions and exclusions apply. Other warranty variations may be offered in your region.

16. On-site service may be provided pursuant to a service contract between HP and an authorized HP third-party provider, and is not available in certain countries. Global service response times are based on commercially reasonable best effort and may vary by country.
17. Technical telephone support applies only to HP-configured and third-party HP qualified hardware and software. Toll-free calling and 24 x 7 support may not be available in some countries.

18. Service levels and response times for HP Care Packs may vary depending on your geographic location. Service starts on date of hardware purchase. Restrictions and limitations apply. For details, visit www.hp.com/go/cpc. HP services are governed by the applicable HP terms and conditions of service provided or indicated to Customer at the time of purchase. Customer may have additional statutory rights according to applicable local laws, and such rights are not in any way affected by the HP terms and conditions of service or the HP Limited Warranty provided with your HP Product.

#### HP EliteDesk 800 G5 Small Form Factor Business PC

On-site Warranty<sup>15</sup>: Three-year (3-3-3) limited warranty delivers three years of on-site, next business day<sup>16</sup> service for parts and labor and includes free support 24 x 7<sup>17</sup>. Three-year onsite and labor are not available in all countries. Service offers terms up to 5 years by choosing an optional HP Care Pack. To choose the right level of service for your HP product, visit HP Care Pack Central: http://www.hp.com/go/cpc.<sup>18</sup>

15. Terms and conditions may vary by country. Certain restrictions and exclusions apply. Other warranty variations may be offered in your region.

16. On-site service may be provided pursuant to a service contract between HP and an authorized HP third-party provider, and is not available in certain countries. Global service response times are based on commercially reasonable best effort and may vary by country.
 17. Technical telephone support applies only to HP-configured and third-party HP qualified hardware and software. Toll-free calling and 24 x 7 support may not be available in some countries.

18. Service levels and response times for HP Care Packs may vary depending on your geographic location. Service starts on date of hardware purchase. Restrictions and limitations apply. For details, visit www.hp.com/go/cpc. HP services are governed by the applicable HP terms and conditions of service provided or indicated to Customer at the time of purchase. Customer may have additional statutory rights according to applicable local laws, and such rights are not in any way affected by the HP terms and conditions of service or the HP Limited Warranty provided with your HP Product.



## Features

#### HP EliteDesk 800 G5 Desktop Mini Business PC

On-site Warranty<sup>15</sup>: Three-year (3-3-3) limited warranty delivers three years of on-site, next business day<sup>16</sup> service for parts and labor and includes free support 24 x 7<sup>17</sup>. Three-year onsite and labor are not available in all countries. Service offers terms up to 5 years by choosing an optional HP Care Pack. To choose the right level of service for your HP product, visit HP Care Pack Central: http://www.hp.com/go/cpc.<sup>18</sup>

15. Terms and conditions may vary by country. Certain restrictions and exclusions apply. Other warranty variations may be offered in your region.

On-site service may be provided pursuant to a service contract between HP and an authorized HP third-party provider, and is not available in certain countries. Global service response times are based on commercially reasonable best effort and may vary by country.
 Technical telephone support applies only to HP-configured and third-party HP qualified hardware and software. Toll-free calling and 24 x 7 support may not be available in some countries.

18. Service levels and response times for HP Care Packs may vary depending on your geographic location. Service starts on date of hardware purchase. Restrictions and limitations apply. For details, visit www.hp.com/go/cpc. HP services are governed by the applicable HP terms and conditions of service provided or indicated to Customer at the time of purchase. Customer may have additional statutory rights according to applicable local laws, and such rights are not in any way affected by the HP terms and conditions of service or the HP Limited Warranty provided with your HP Product.

#### HP EliteOne 800 G5 All-in-One Business PC

On-site Warranty<sup>15</sup>: Three-year (3-3-3) limited warranty delivers three years of on-site, next business day<sup>16</sup> service for parts and labor and includes free support 24 x 7<sup>17</sup>. Three-year onsite and labor are not available in all countries. Service offers terms up to 5 years by choosing an optional HP Care Pack. To choose the right level of service for your HP product, visit HP Care Pack Central: http://www.hp.com/go/cpc.<sup>18</sup>

15. Terms and conditions may vary by country. Certain restrictions and exclusions apply. Other warranty variations may be offered in your region.

16. On-site service may be provided pursuant to a service contract between HP and an authorized HP third-party provider, and is not available in certain countries. Global service response times are based on commercially reasonable best effort and may vary by country.
17. Technical telephone support applies only to HP-configured and third-party HP qualified hardware and software. Toll-free calling and 24

x 7 support may not be available in some countries.

18. Service levels and response times for HP Care Packs may vary depending on your geographic location. Service starts on date of hardware purchase. Restrictions and limitations apply. For details, visit www.hp.com/go/cpc. HP services are governed by the applicable HP terms and conditions of service provided or indicated to Customer at the time of purchase. Customer may have additional statutory rights according to applicable local laws, and such rights are not in any way affected by the HP terms and conditions of service or the HP Limited Warranty provided with your HP Product.

## **CERTIFICATION AND COMPLIANCE**

#### **Energy Efficiency Compliance**

ENERGY STAR<sup>®</sup> certified; EPEAT<sup>®</sup> 2019 registered where applicable. EPEAT <sup>®</sup> registration varies by country.See http://www.epeat.net for registration status by country <sup>19</sup>

19. \*Based on US EPEAT® registration according to IEEE 1680.1-2018 EPEAT®. Status varies by country. Visit www.epeat.net for more information.



Technical Specifications – Processors

## PROCESSORS

#### Intel<sup>®</sup> 8th and 9th Generation Core™ Processors

All HP EliteDesk 800 G5 Business PC models featuring this technology include processors that are part of the Intel<sup>®</sup> Stable Image Platform Program (SIPP) designed to ensure the stability promise inherent in the value proposition of the HP EliteDesk and EliteOne 800 G5 Business PC.

Intel<sup>®</sup> Advanced Management Technology (AMT) v12 – An advanced set of remote management features and functionality which provides network administrators the latest and most effective tools to remotely discover, heal, and protect networked client systems regardless of the system's health or power state. AMT 12 includes the following advanced management functions:

- Support for configuration of Intel AMT 12.0 new capabilities
- No reset after provisioning
- Support changes to BIOS table 130
- Support for Microsoft Windows Server 2012 R2
- Support for New Microsoft SQL Server Versions including Standard and Enterprise editions
- Support for Intel SSD Prop 2500 Series
- Support for Intel Enterprise Digital Fence
- The Platform Discovery Utility can now discover these additional Intel products:
- Intel SSD Pro 2500 Series; Enterprise Digital Fence
- Intel Identity Protection Technology with One Time Password; Public Key Infrastructure; Multi Factor Authentication
- Intel Identity Protection Technology with Intel WiGig
- New Profile Editor and Profile Editor Plugin Interface
- New Required Permissions for Solutions Framework

Technical Specifications - Display Panel Specifications

## **DISPLAY PANEL SPECIFICATIONS**

## 23.8" diagonal IPS widescreen WLED backlit anti-glare LCD (1920 x 1080) non-touch or optional touch Projected Capacitive Touch supports up to 10 touch-points

· · · <b>J</b> · · · · · · · · · · · · · · · · · · ·	-F F
Туре	IPS WLED Backlit LCD
Active area (mm)	527.04 x 296.46
Native Resolution (HxV)	1920 x 1080
Refresh Rate	60 Hz @ 1920 x 1080
Aspect ratio	16:9
Pixel pitch (HxV)(mm)	0.2745 x 0.2745
Contrast ratio (typical)	1000:1
Brightness (typical)	250nits
Viewing angle (typical) (HxV)	178°x178°
Backlight lamp life (to half brightness)	30,000 hours minimum
Color support	Up to 16.7 million colors with the use of FRC technology
Color gamut (typical)	NTSC 72%
Anti-glare	Yes*
Response Time	14ms (Typical)
Default color temperature	Warm (6500K)

#### 23.8" diagonal IPS widescreen WLED backlit anti-glare LCD (1920 x 1080) with HP Sure View (optional)

-	-
Туре	IPS WLED Backlit LCD
Active area (mm)	527.04 x 296.46
Native Resolution (HxV)	1920 x 1080
Refresh Rate	60 Hz @ 1920 x 1080
Aspect ratio	16:9
Pixel pitch (HxV)(mm)	0.2745 x 0.2745
Contrast ratio (typical)	1000:1
Brightness (typical)	285 nits (non-Privacy); 400 nits (Privacy)
Viewing angle (typical) (HxV)	178° x 178° (non-Privacy); 80° x 178° (Privacy)
Backlight lamp life (to half brightness)	30,000 hours minimum
Color support	Up to 16.7 million colors with the use of FRC technology
Color gamut (typical)	NTSC 72%
Anti-glare	Yes*
Response Time	14ms (Typical)
Default color temperature	Warm (6500K)

 All performance specifications represent the typical specifications provided by HP's component manufacturers; actual performance may vary either higher or lower.
 For All in One only

Intel<sup>®</sup> HD Graphics (integrated)



## Technical Specifications – Display Panel Specifications

Height - Vertical/Landscape Adjustment	101mm (±2 mm)
Portrait Adjustment	54mm (±2 mm)
Tilt Angle	-5° to +20° (±3°) in landscape and portrait
Rotation (Swivel)	90° (±1°)
Pivot	Clockwise 90°
Height - Vertical Adjustment	178 mm (±2 mm)
Tilt Angle	-5° to +65° (+/-3°)
Rotation (swivel)	360° swivel
	Portrait Adjustment Tilt Angle Rotation (Swivel) Pivot Height - Vertical Adjustment Tilt Angle



## GRAPHICS

## HP EliteDesk 800 G5 Desktop Mini Business PC

Intel <sup>®</sup> HD Graphics (integrated)	
VGA Controller	Integrated
	Multimode capable; supports HDCP, Display Port Audio (2 streams), HBR2 link rates and Multi-
DisplayPort™ 1.2	Stream Technology for a maximum of 3 displays connected to any output controlled by Intel®
	Graphics Supports HDMI 2.0a features
HDMI (optional)	Supports HDCP 2.2
	Supports audio over HDMI
VGA (optional)	VGA output
USB-C <sup>™</sup> DP Alt Mode (optional)	DisplayPort over the optional USB-C™ module
	The actual amount of maximum graphics memory can be >4GB. System memory is allocated
Memory	for graphics as needed using Intel's Dynamic Video Memory Technology (DVMT), to provide an
	optimal balance between graphics and system memory use.
Maximum Color Depth	up to 10 bits/color HEVC 10b Enc/Dec HW
	VP9 10b Dec HW
Graphics/Video API Support	HDR
	Rec. 2020
	DX12
Max. Resolution (VGA)	2048 x 1536@60Hz
Max. Resolution (HDMI)	4096 x 2160@60Hz
Max. Resolution (DP)	4096 x 2160@60Hz
AMD® Radeon™ RX 560X	
Architecture	Discrete GPU
	AMD® GPU drives the integrated panel and all of the graphics output ports
DisplayPort	Multimode capable; supports HDCP, HDR, Display Port Audio (6 streams max), DisplayPort HBR3
	link rates and Multi-Stream Technology for a maximum of 5 displays (including the integrated
	panel and all attached displays)
HDMI	Supports HDMI 2.0b features
	Supports HDCP 2.2, HDR
Memory	4GByte, 128bit wide GDDR5
Maximum Color Depth	up to 12 bits/color
Graphics/Video API Support	DirectX 12
	OpenCL 2.0
	OpenGL 4.5
	AMD® Unified Video Decoder (UVD)
Rear I/O connector	1 DP
Max. Resolution (VGA)	2048 x 1536@60Hz
Max. Resolution (HDMI)	4096 x 2160@60Hz
Max. Resolution (DP)	5120 x 2880@60Hz



## HP EliteDesk 800 G5 Tower Business PC

Intel <sup>®</sup> UHD Graphics (integrated)	
VGA Controller	Integrated
	Multimode capable; supports HDCP, Display Port Audio (2 streams), HBR2 link rates and Multi-
DisplayPort™ 1.2	Stream Technology for a maximum of 3 displays connected to any output controlled by Intel®
	Graphics
	Supports HDMI 2.0a features
HDMI (optional)	Supports HDCP 2.2
	Supports BT2020 and HDR playback (7th Gen processors only)
VGA (optional)	VGA ouput
USB-C™ DP Alt Mode	DisplayPort over the optional USB-C™ module
(optional)	
-	The actual amount of maximum graphics memory can be >4GB. System memory is allocated
Memory	for graphics as needed using Intel's Dynamic Video Memory Technology (DVMT), to provide an
-	optimal balance between graphics and system memory use.
Maximum Color Depth	up to 10 bits/color
-	HEVC 10b Enc/Dec HW
	VP9 10b Dec HW
Graphics/Video API Support	HDR
	Rec. 2020
	DX12
	640x480 60 Hz640x480 67Hz
	640x480 72Hz
	640x480 75Hz
	720x400 70Hz
	800x600 60Hz
	800x600 75Hz
	1024x768 60Hz
34" UHD Supported	1024x768 75Hz
Resolutions and Refresh	1280x960 60Hz
Rates. Other resolutions may	1280x720 60Hz
also work.	1280x1024 60Hz
	1280x1024 75Hz
	1440x900 60Hz
	1440x900 75Hz
	1680x1050 60Hz
	1920x1080 60Hz
	3440x1440 60Hz (Native Resolution)
	3440x1440 30Hz
Max. Resolution (VGA)	2048 x 1536@60Hz
Max. Resolution (HDMI)	4096 x 2160@60Hz
Max. Resolution (DP)	4096 x 2160@60Hz
	_



## NVIDIA® GeForce® GT730 2GB DP DVI PCIe x8 GFX

Engine Clock	902 MHz
Memory Clock	1250 MHz
Memory Size(width)	2 GB (64-bit)
Memory Type	256Mx32 GDDR5
Max. Resolution(DVI)	2560 x 1600 x 30 bpp @ 60Hz (Dual Link)
Max. Resolution(DP)	4096 x 2160 x 24 bpp @ 60 Hz (DP1.2)
Multi Display Support	Up to 2 displays
HDCP Compliance	Yes
Rear I/O connectors(bracket)	DL DVI-I + DP
Cooling(active/passive)	Active fan-sink (Active cooling with dynamic speed)
Total power consumption(W)	35 W
PCB form-factor with bracket	2-pin fan connector for fan sink power/speed control

#### NVIDIA® GeForce® RTX 2060 6 GB Graphics Card

	-
Engine Clock	1680 MHz
Memory Clock	7000 MHz
Memory Size(width)	6 GB(192-bit)
Memory Type	256M x 32 GDDR6
Max. Resolution(DVI)	2560x1600@60Hz
Max. Resolution(HDMI)	4096x2160@60Hz
Max. Resolution(DP)	7680x4320@60Hz
Multi Display Support	3 displays
HDCP Compliance	Yes
Rear I/O connectors(bracket)	DVI+HDMI+DP
Cooling(active/passive)	Active fan-sink (Active cooling with dynamic speed)
Total power consumption(W)	<170W
PCB form-factor with bracket	ATX (Full height) PCB with ATX dual slot bracket

## AMD® Radeon™ RX 550X 4 GB FH PCIe x16

Engine Clock	1183MHz
Memory Clock	6 Gbps
Memory Size(width)	4 GB(128-bit)
Memory Type	GDDR5
Max. Resolution(HDMI)	4096x2160 @ 60Hz
Max. Resolution(DP)	5120x2880 @ 60Hz
Multi Display Support	2 displays
HDCP Compliance	Yes
Rear I/O connectors(bracket)	HDMI, DPx2
Cooling(active/passive)	Active fan-sink (Active cooling with dynamic speed)
Total power consumption(W)	<50W
PCB form-factor with bracket	LP (low profile) PCB with FH/LP bracket



## AMD® Radeon™ RX 580 8GB GDDR5 Graphics Card

Engine Clock	1266 MHz
Memory Clock	4000 MHz
Memory Size(width)	8 GB (256-bit)
Memory Type	256M x 32 GDDR5
Max. Resolution(HDMI)	4096x2160@60Hz
Max. Resolution(DP)	5120x3200@60Hz
Multi Display Support	4 displays
HDCP Compliance	Yes
Rear I/O connectors(bracket)	HDMI + DPx3
Cooling(active/passive)	Active fan-sink (Active cooling with dynamic speed)
Total power consumption(W)	<150W
PCB form-factor with bracket	ATX (Full height) PCB with ATX dual slot bracket

## NVIDIA<sup>®</sup> GeForce<sup>®</sup> RTX 2080 8GB GDDR6

Engine Clock	1710 MHz
Memory Clock	7000 MHz
Memory Size(width)	8GB (256-bit)
Memory Type	256M x 32 GDDR6
Max. Resolution(Virtual Link)	3840 x 2160@60Hz
Max. Resolution(HDMI)	4096 x 2160@60Hz
Max. Resolution(DP)	7680 x 4320@60Hz
Multi Display Support	4 displays
HDCP Compliance	Yes
Rear I/O connectors(bracket)	DPx3 + HDMI + Virtual Link
Cooling(active/passive)	Active fan-sink (Active cooling with dynamic speed)
Total power consumption(W)	<250W
PCB form-factor with bracket	ATX (Full height) PCB with ATX dual slot bracket

## NVIDIA® GeForce® RTX 2070 8GB GDDR6

Engine Clock	1620 MHz
Memory Clock	7000 MHz
Memory Size(width)	8GB (256-bit)
Memory Type	256M x 32 GDDR6
Max. Resolution(Virtual Link)	3840 x 2160@60Hz
Max. Resolution(HDMI)	4096 x 2160@60Hz
Max. Resolution(DP)	7680 x 4320@60Hz
Multi Display Support	4 displays
HDCP Compliance	Yes
Rear I/O connectors(bracket)	DPx2 + HDMI + DVI+Virtual Link
Cooling(active/passive)	Active fan-sink (Active cooling with dynamic speed)
Total power consumption(W)	<210W
PCB form-factor with bracket	ATX (Full height) PCB with ATX dual slot bracket



## NVIDIA® GeForce® RTX 2070 Super 8GB Graphics Card

Engine Clock	1770 MHz
Memory Clock	7000 MHz
Memory Size(width)	8 GB(256-bit)
Memory Type	256M x 32 GDDR6
Max. Resolution(Virtual Link)	3840*2160@60Hz
Max. Resolution(HDMI)	7680x4320@60Hz
Max. Resolution(DP)	5 displays
Multi Display Support	Yes
HDCP Compliance	DPx3 + HDMI + Virtual Link(USB-C)
Rear I/O connectors(bracket)	Active fan-sink (Active cooling with dynamic speed)
Cooling(active/passive)	Total 250W (with USB-C)/215 W (GFX)
Total power consumption(W)	ATX (Full height) PCB with ATX dual slot bracket
PCB form-factor with bracket	1770 MHz

## NVIDIA® Quadro P620 2GB Graphics Card

Engine Clock	1354 MHz
Memory Clock	2500 MHz
Memory Size(width)	2GB (128-bit)
Memory Type	128M x 32 GDDR5
Max. Resolution(DP)	5120x2880@60Hz
Multi Display Support	4 displays
HDCP Compliance	Yes
Rear I/O connectors(bracket)	mDPx4
Cooling(active/passive)	Active fan-sink (Active cooling with dynamic speed)
Total power consumption(W)	<40W
PCB form-factor with bracket	LP PCB with LP bracket

#### NVIDIA® Quadro® P1000 4GB Graphics Card

-	•
Engine Clock	1455 MHz
Memory Clock	2500 MHz
Memory Size(width)	4 GB (128-bit)
Memory Type	256M x 32 GDDR5
Max. Resolution(HDMI)	Not Available
Max. Resolution(DP)	5120x2880@60Hz
Multi Display Support	4 independent displays
HDCP Compliance	Yes, HDCP 2.2
Rear I/O connectors(bracket)	4x mDP 1.4
Cooling(active/passive)	Active fan-sink (Active cooling with dynamic speed)
Total power consumption(W)	47W
PCB form-factor with bracket	Single Slot, Low Profile



### NVIDIA® Quadro P400 2GB Graphics Card

Engine Clock	1252 MHz
Memory Clock	2000 MHz
Memory Size(width)	2GB (64-bit)
Memory Type	256M x 32 GDDR5
Max. Resolution(DP)	5120x2880@60Hz
Multi Display Support	3 displays
HDCP Compliance	Yes
Rear I/O connectors(bracket)	mDPx3
Cooling(active/passive)	Active fan-sink (Active cooling with dynamic speed)
Total power consumption(W)	<30W
PCB form-factor with bracket	LP PCB with LP bracket

## AMD® Radeon™ R7 430 2GB VGA+DP 64bit Graphics Card

Engine Clock	780 MHz
Memory Clock	1100 MHz
Memory Size(width)	2 GB(64-bit)
Memory Type	256M x 32 GDDR5
Max. Resolution(HDMI)	2048x1536
Max. Resolution(DP)	4096x2160@60Hz
Multi Display Support	2 displays
HDCP Compliance	Yes
Rear I/O connectors(bracket)	VGA+DP
Cooling(active/passive)	Active fan-sink (Active cooling with dynamic speed)
Total power consumption(W)	<50W
PCB form-factor with bracket	LP PCB with FH/LP bracket

#### AMD<sup>®</sup> Radeon<sup>™</sup> R7 430 2GB GDDR5 2DP 64 bit Graphics Card

	•
Engine Clock	780 MHz
Memory Clock	1100 MHz
Memory Size(width)	2 GB(64-bit)
Memory Type	256M x 32 GDDR5
Max. Resolution(DP)	4096x2160@60Hz
Multi Display Support	2 displays
HDCP Compliance	yes
Rear I/O connectors(bracket)	DPx2
Cooling(active/passive)	Active fan-sink (Active cooling with dynamic speed)
Total power consumption(W)	<50W
PCB form-factor with bracket	LP PCB with FH/LP bracket



## HP EliteDesk 800 G5 Small Form Factor Business PC

Intel <sup>®</sup> HD Graphics (integrated)		
VGA Controller	Integrated	
	Multimode capable; supports HDCP, Display Port Audio (2 streams), HBR2 link rates and	
DisplayPort™ 1.2	Multi-Stream Technology for a maximum of 3 displays connected to any output controlled by	
	Intel® Graphics	
HDMI (optional)	Supports HDMI 2.0a features Supports HDCP 2.2	
	Supports audio over HDMI	
VGA (optional)	VGA Output	
USB-C <sup>™</sup> DP Alt Mode (optional)	DisplayPort over the optional USB-C™ module	
	The actual amount of maximum graphics memory can be >4GB. System memory is allocated	
Memory	for graphics as needed using Intel's Dynamic Video Memory Technology (DVMT), to provide	
	an optimal balance between graphics and system memory use.	
Maximum Color Depth	up to 10 bits/color	
	HEVC 10b Enc/Dec HW	
Graphics/Video API Support	VP9 10b Dec HW HDR	
arapines/ video Ari Support	Rec. 2020	
	DX12	
Max. Resolution (VGA)	2048 x 1536@60Hz	
Max. Resolution (HDMI)	4096 x 2160@60Hz	
Max. Resolution (DP)	4096 x 2160@60Hz	
AMD® Radeon™ R7 430 2GB VG	A+DP 64bit Graphics Card	
Engine Clock	780 MHz	
Memory Clock	1100 MHz	
Memory Size(width)	1 GB(64-bit)	
Memory Type	256M x 32 GDDR5	
Max. Resolution(HDMI)	2048x1536	
Max. Resolution(DP)	4096x2160@60Hz	
Multi Display Support	2 displays	
HDCP Compliance	Yes	
Rear I/O connectors(bracket)	VGA+DP	
Cooling(active/passive)	Active fan-sink (Active cooling with dynamic speed)	
Total power consumption(W)	<50W	
PCB form-factor with bracket	LP PCB with FH/LP bracket	
AMD® Radeon™ R7 430 2GB GD	·	
Engine Clock	780 MHz	
Memory Clock	1100 MHz	
Memory Size(width)	1 GB(64-bit)	
Memory Type	256M x 32 GDDR5	
Max. Resolution(DP)	4096x2160@60Hz	
Multi Display Support	2 displays	
HDCP Compliance	yes	
Rear I/O connectors(bracket)	DPx2	
Cooling(active/passive)		
cooling(active/passive)	Active fan-sink (Active cooling with dynamic speed)	

h

Total power consumption(W)	<50W
PCB form-factor with bracket	LP PCB with FH/LP bracket

#### NVIDIA® GeForce® GT730 2GB DP DVI PCIe x8 GFX

Engine Clock	902 MHz
Memory Clock	1250 MHz
Memory Size(width)	2 GB (64-bit)
Memory Type	256Mx32 GDDR5
Max. Resolution(DVI)	2560 x 1600 x 30 bpp @ 60Hz (Dual Link)
Max. Resolution(DP)	4096 x 2160 x 24 bpp @ 60 Hz (DP1.2)
Multi Display Support	Up to 2 displays
HDCP Compliance	Yes
Rear I/O connectors(bracket)	DL DVI-I + DP
Cooling(active/passive)	Active fan-sink (Active cooling with dynamic speed)
Total power consumption(W)	35 W
PCB form-factor with bracket	2-pin fan connector for fan sink power/speed control

### AMD® Radeon™ RX550 4 GB PCIe x16

Engine Clock	1183MHz
Memory Clock	6 Gbps
Memory Size(width)	4 GB(128-bit)
Memory Type	GDDR5
Max. Resolution(HDMI)	4096x2160 @ 60Hz
Max. Resolution(DP)	5120x2880 @ 60Hz
Multi Display Support	2 displays
HDCP Compliance	Yes
Rear I/O connectors(bracket)	HDMI, DP
Cooling(active/passive)	Active fan-sink (Active cooling with dynamic speed)
Total power consumption(W)	<50W
PCB form-factor with bracket	LP (low profile) PCB with FH/LP bracket

## AMD Radeon™ 520 1GB Graphics Card

Engine Clock	780 MHz
Memory Clock	1100 MHz
Memory Size(width)	1 GB (32-bit)
Memory Type	256M x 32 GDDR5
Max. Resolution(DP)	2048x1536@60Hz
Multi Display Support	2 displays
HDCP Compliance	Yes
Rear I/O connectors(bracket)	VGA+DP
Cooling(active/passive)	Active fan-sink (Active cooling with dynamic speed)
Total power consumption(W)	<50W
PCB form-factor with bracket	LP PCB with FH/LP bracket



## HP EliteOne 800 G5 23.8-in All-in-One

Intel <sup>®</sup> UHD Graphics (integrated	1)
VGA Controller	Integrated
DisplayPort™ 1.2	Multimode capable; supports HDCP, Display Port Audio (2 streams), HBR2 link rates and Multi- Stream Technology for a maximum of 3 displays (including the integrated panel and all attached displays)
НДМІ	Supports HDMI 2.0a features Supports HDCP 2.2 Supports audio over HDMI The actual amount of maximum graphics memory can be 5 4CP. Sustem memory is allocated
Memory	The actual amount of maximum graphics memory can be >4GB. System memory is allocated for graphics as needed using Intel's Dynamic Video Memory Technology (DVMT), to provide an optimal balance between graphics and system memory use.
Maximum Color Depth	up to 10 bits/color HEVC 10b Enc/Dec HW VP9 10b Dec HW
Graphics/Video API Support	HDR Rec. 2020 DX12
Max. Resolution (VGA)	2048 x 1536@60Hz
Max. Resolution (HDMI)	4096 x 2160@60Hz
Max. Resolution (DP)	4096 x 2160@60Hz
AMD® Radeon™ RX 560X	
Architecture	Discrete GPU AMD® GPU drives the integrated panel and all of the graphics output ports
DisplayPort	Multimode capable; supports HDCP, HDR, Display Port Audio (6 streams max), DisplayPort HBR3 link rates and Multi-Stream Technology for a maximum of 5 displays (including the integrated panel and all attached displays)
HDMI	Supports HDMI 2.0b features Supports HDCP 2.2, HDR
Memory	4GByte, 128bit wide GDDR5
Maximum Color Depth	up to 12 bits/color
Graphics/Video API Support	DirectX 12 OpenCL 2.0 OpenGL 4.5 AMD® Unified Video Decoder (UVD)
Rear I/O connector	1 DP
Max. Resolution (VGA)	2048 x 1536@60Hz
Max. Resolution (HDMI)	4096 x 2160@60Hz
Max. Resolution (DP)	5120 x 2880@60Hz



Technical Specifications – Storage

## STORAGE

500 GB 7200RPM 3.5in SATA HDD		
Capacity	500 GB	
Rotational Speed	7,200 rpm	
Interface	SATA 6.0 Gb/s	
Buffer Size	32 MB	
Logical Blocks	976,773,168	
Seek Time	11 ms (Average)	
Height	1 in/2.54 cm	
Width	Media diameter: 3.5 in/8.89 cm Physical size: 4 in/10.2 cm	
Operating Temperature	41° to 131° F (5° to 55° C)	

**NOTE:** For hard drives and solid state drives, GB = 1 billion bytes. TB = 1 trillion bytes. Actual formatted capacity is less. Up to 36 GB (for Windows 10) of system disk is reserved for the system recovery software.

#### 1 TB 7200RPM 3.5in SATA HDD

1 TB
7,200 rpm
SATA 6 Gb/s
64 MB
1,953,525,168
11 ms (Average)
1 in/2.54 cm
Media diameter: 3.5 in/8.89 cm Physical size: 4 in/10.2 cm 41° to 131° F (5° to 55° C)

**NOTE:** For hard drives and solid state drives, GB = 1 billion bytes. TB = 1 trillion bytes. Actual formatted capacity is less. Up to 36 GB (for Windows 10) of system disk is reserved for the system recovery software.

2 TB 7200RPM 3.5in SATA HDD		
Capacity	2 TB	
Rotational Speed	7,200 rpm	
Interface	SATA 6 Gb/s	
Buffer Size	64 MB	
Logical Blocks	1,953,525,168	
Seek Time	11 ms (Average)	
Height	1.028 in/26.11 mm	
Width (nominal)	4.0 in/101.6 mm	
Operating Temperature	41° to 131° F (5° to 55° C)	



#### 500 GB 7200RPM 2.5in SATA HDD

Capacity	500 GB
Rotational Speed	7,200 rpm
Interface	SATA 6 Gb/s
Buffer Size	32 MB
Logical Blocks	976,773,168
Seek Time	12 ms (Average)
Height	0.267 in/6.8 mm (nominal)
Width (nominal)	2.75 in/70 mm (nominal)
Operating Temperature	41° to 131° F (5° to 55° C)

**NOTE:** For hard drives and solid state drives, GB = 1 billion bytes. TB = 1 trillion bytes. Actual formatted capacity is less. Up to 36 GB (for Windows 10) of system disk is reserved for the system recovery software.

#### 1 TB 7200RPM 2.5in SATA HDD

Capacity	1 TB
Rotational Speed	7,200 rpm
Interface	SATA 6 Gb/s
Buffer Size	32 MB
Logical Blocks	1,953,525,168
Seek Time	12 ms (Average)
Height	0.374 in/9.5 mm (nominal)
Width (nominal)	2.75 in/70 mm (nominal)
Operating Temperature	41° to 131° F (5° to 55° C)

**NOTE:** For hard drives and solid state drives, GB = 1 billion bytes. TB = 1 trillion bytes. Actual formatted capacity is less. Up to 36 GB (for Windows 10) of system disk is reserved for the system recovery software.

#### 2 TB 5400RPM 2.5in SATA HDD

Capacity	2 TB
Rotational Speed	5,400 rpm
Interface	SATA 6 Gb/s
Buffer Size	128 MB
Logical Blocks	3,907,050,336
Seek Time	12 ms (Average)
Height	0.374 in/9.5 mm (nominal)
Width (nominal)	2.75 in/70 mm (nominal)
Operating Temperature	41° to 131° F (5° to 55° C)



### 500 GB 7200RPM 2.5in Self Encrypted OPAL2 SATA HDD

Capacity	500 GB
Architecture	Self-Encrypting (SED) Solid State Drive with SATA interface
Interface	SATA 6 Gb/s
Buffer Size	32 MB
Logical Blocks	976,773,168
Seek Time	12 ms (Average)
Height	0.267 in/6.8 mm (nominal)
Width	2.75 in/70 mm (nominal)
Operating Temperature	41° to 131° F (5° to 55° C)

**NOTE:** For hard drives and solid state drives, GB = 1 billion bytes. TB = 1 trillion bytes. Actual formatted capacity is less. Up to 36 GB (for Windows 10) of system disk is reserved for the system recovery software.

#### 500 GB 7200RPM 2.5in Self Encrypted Federal Information Processing Standard SATA HDD

GB
-Encrypting (SED) Solid State Drive with SATA interface
A 6 Gb/s
IB
773,168
ns (Average)
7 in/6.8 mm (nominal)
in/70 mm (nominal)
to 131° F (5° to 55° C)

**NOTE:** For hard drives and solid state drives, GB = 1 billion bytes. TB = 1 trillion bytes. Actual formatted capacity is less. Up to 36 GB (for Windows 10) of system disk is reserved for the system recovery software.

500 GB 5400RPM 2.5in SATA SSHD	
Capacity	500 GB
Rotational Speed	5,400 rpm
Drive Type	Solid State Hybrid Drive (SSHD) technology with NAND Flash
Interface	SATA 6 Gb/s
Buffer Size	64 MB
NAND Flash	8 GB
Seek Time	12 ms (Average)
Height	0.267 in/6.8 mm (nominal)
Width	2.75 in/70 mm (nominal)
Operating Temperature	41° to 131° F (5° to 55° C)



### 1 TB 5400RPM 2.5in SATA SSHD

Capacity	1 TB
Rotational Speed	5,400 rpm
Drive Type	Solid State Hybrid Drive (SSHD) technology with NAND Flash
Interface	SATA 6 Gb/s
Buffer Size	64 MB
NAND Flash	8 GB
Seek Time	12 ms (Average)
Height	0.374 in/9.5 mm (nominal)
Width	2.75 in/70 mm (nominal)
Operating Temperature	41° to 131° F (5° to 55° C)

**NOTE:** For hard drives and solid state drives, GB = 1 billion bytes. TB = 1 trillion bytes. Actual formatted capacity is less. Up to 36 GB (for Windows 10) of system disk is reserved for the system recovery software.

#### 2 TB 5400RPM 2.5in SATA SSHD

Capacity	2 TB
Rotational Speed	5,400 rpm
Drive Type	Solid State Hybrid Drive (SSHD) technology with NAND Flash
Interface	SATA 6 Gb/s
Buffer Size	128 MB
NAND Flash	8 GB
Seek Time	12 ms (Average)
Height	0.374 in/9.5 mm (nominal)
Width	2.75 in/70 mm (nominal)
Operating Temperature	41° to 131° F (5° to 55° C)

**NOTE:** For hard drives and solid state drives, GB = 1 billion bytes. TB = 1 trillion bytes. Actual formatted capacity is less. Up to 36 GB (for Windows 10) of system disk is reserved for the system recovery software.

#### 128 GB 2.5in SATA Three Layer Cell SSD

Drive Weight	<50g
Capacity	128 GB
Height	7mm
Length	100.45mm
Width	69.85mm
Interface	SATA 3.0 (6Gb/s)
Maximum Sequential Read	Up to 530MB/s
Maximum Sequential Write	Up to 380MB/s
Logical Blocks	250,069,680
Operating Temperature	0° to 70°C (32° to 158°F) [ambient temp]
Features	DIPM; TRIM



Technical Specifications – Storage

## 256 GB 2.5in SATA Three Layer Cell SSD

Drive Weight	<62g
Capacity	256 GB
Height	7mm
Length	100.45mm
Width	69.85mm
Interface	SATA 3.0 (6Gb/s)
Maximum Sequential Read	Up to 530MB/s
Maximum Sequential Write	Up to 450MB/s
Logical Blocks	500,118,192
Operating Temperature	0° to 70°C (32° to 158°F) [ambient temp]
Features	DIPM; TRIM

**NOTE:** For hard drives and solid state drives, GB = 1 billion bytes. TB = 1 trillion bytes. Actual formatted capacity is less. Up to 36 GB (for Windows 10) of system disk is reserved for the system recovery software.

### 512 GB 2.5in SATA Three Layer Cell SSD

Drive Weight	<50g
Capacity	512 GB
Height	7mm
Length	100.45mm
Width	69.85mm
Interface	SATA 3.0 (6Gb/s)
Maximum Sequential Read	Up to 530MB/s
Maximum Sequential Write	Up to 500MB/s
Logical Blocks	1,000,215,216
Operating Temperature	0° to 70°C (32° to 158°F) [ambient temp]
Features	DIPM; TRIM

**NOTE:** For hard drives and solid state drives, GB = 1 billion bytes. TB = 1 trillion bytes. Actual formatted capacity is less. Up to 36 GB (for Windows 10) of system disk is reserved for the system recovery software.

## 256 GB 2.5in SATA Self Encrypted OPAL2 Three Layer Cell SSD

Drive Weight	<50g
Capacity	256 GB
Height	7mm
Length	100.45mm
Width	69.85mm
Interface	SATA 3.0 (6Gb/s)
Maximum Sequential Read	Up to 530MB/s
Maximum Sequential Write	Up to 500MB/s
Logical Blocks	500,118,192
Operating Temperature	0° to 70°C (32° to 158°F) [ambient temp]
Features	DIPM; TRIM; TCG-OPAL2.0 security



## Technical Specifications – Storage

**NOTE:** For hard drives and solid state drives, GB = 1 billion bytes. TB = 1 trillion bytes. Actual formatted capacity is less. Up to 36 GB (for Windows 10) of system disk is reserved for the system recovery software.

### 512 GB 2.5in SATA Self Encrypted OPAL2 Three Layer Cell SSD

Drive Weight	<50g
Capacity	512 GB
Height	7mm
Length	100.45mm
Width	69.85mm
Interface	SATA 3.0 (6Gb/s)
Maximum Sequential Read	Up to 530MB/s
Maximum Sequential Write	Up to 500MB/s
Logical Blocks	1,000,215,216
Operating Temperature	0° to 70°C (32° to 158°F) [ambient temp]
Features	DIPM; TRIM; TCG-OPAL2.0 security

**NOTE:** For hard drives and solid state drives, GB = 1 billion bytes. TB = 1 trillion bytes. Actual formatted capacity is less. Up to 36 GB (for Windows 10) of system disk is reserved for the system recovery software.

#### 256 GB 2.5in SATA Self Encrypted Federal Information Processing Standard SSD

Drive Weight	<40g
Capacity	256 GB
Height	7mm
Length	100.45mm
Width	69.85mm
Interface	SATA 3.0 (6Gb/s)
Maximum Sequential Read	Up to 530MB/s
Maximum Sequential Write	Up to 500MB/s
Logical Blocks	500,118,192
Operating Temperature	0° to 70°C (32° to 158°F) [ambient temp]
Features	DIPM; TRIM; FIPS 140-2 security

## Technical Specifications – Storage

## 512 GB 2.5in SATA Self Encrypted Federal Information Processing Standard SSD

Drive Weight	<45g
Capacity	512 GB
Height	7mm
Length	100.45mm
Width	69.85mm
Interface	SATA 3.0 (6Gb/s)
Maximum Sequential Read	Up to 530MB/s
Maximum Sequential Write	Up to 500MB/s
Logical Blocks	1,000,215,216
Operating Temperature	0° to 70°C (32° to 158°F) [ambient temp]
Features	DIPM; TRIM; FIPS 140-2 security

**NOTE:** For hard drives and solid state drives, GB = 1 billion bytes. TB = 1 trillion bytes. Actual formatted capacity is less. Up to 36 GB (for Windows 10) of system disk is reserved for the system recovery software.

#### 128 GB M.2 2280 PCIe NVMe SSD

Drive Weight	< 10g
Capacity	128GB
Height	2.38mm
Length	80mm
Width	22mm
Interface	PCIE Gen3
Maximum Sequential Read	Up to 1400MB/s
Maximum Sequential Write	Up to 395MB/s
Logical Blocks	250,069,680
Operating Temperature	0° to 70°C (32° to 158°F) [ambient temp]
Features	APST; ASPM L1.2; NVME spec 1.2

**NOTE:** For hard drives and solid state drives, GB = 1 billion bytes. TB = 1 trillion bytes. Actual formatted capacity is less. Up to 36 GB (for Windows 10) of system disk is reserved for the system recovery software.

#### 256 GB M.2 2280 PCIe NVMe SSD

Drive Weight	< 10g
Capacity	256 GB
Height	2.38mm
Length	80mm
Width	22mm
Interface	PCIE Gen3
Maximum Sequential Read	Up to 1600MB/s
Maximum Sequential Write	Up to 780MB/s
Logical Blocks	500,118,192
Operating Temperature	0° to 70°C (32° to 158°F) [ambient temp]
Features	APST; ASPM L1.2; NVME spec 1.2



## Technical Specifications – Storage

**NOTE:** For hard drives and solid state drives, GB = 1 billion bytes. TB = 1 trillion bytes. Actual formatted capacity is less. Up to 36 GB (for Windows 10) of system disk is reserved for the system recovery software.

#### 512 GB M.2 2280 PCIe NVMe SSD

Drive Weight	< 10g
Capacity	512 GB
Height	2.38mm
Length	80mm
Width	22mm
Interface	PCIE Gen3
Maximum Sequential Read	Up to 1600MB/s
Maximum Sequential Write	Up to 860MB/s
Logical Blocks	1,000,215,216
Operating Temperature	0° to 70°C (32° to 158°F) [ambient temp]
Features	APST; ASPM L1.2; NVME spec 1.2

**NOTE:** For hard drives and solid state drives, GB = 1 billion bytes. TB = 1 trillion bytes. Actual formatted capacity is less. Up to 36 GB (for Windows 10) of system disk is reserved for the system recovery software.

#### 1 TB M.2 2280 PCIe NVMe SSD

Drive Weight	< 10g
Capacity	1 TB
Height	2.38mm
Length	80mm
Width	22mm
Interface	PCIE Gen3
Maximum Sequential Read	Up to 1800MB/s
Maximum Sequential Write	Up to 1800MB/s
Logical Blocks	2,000,409,264
Operating Temperature	0° to 70°C (32° to 158°F) [ambient temp]
Features	TRIM; ASPM L1.2

**NOTE:** For hard drives and solid state drives, GB = 1 billion bytes. TB = 1 trillion bytes. Actual formatted capacity is less. Up to 36 GB (for Windows 10) of system disk is reserved for the system recovery software.

#### 128 GB M.2 2280 PCIe NVMe Three Layer Cell SSD

Capacity128 GBHeight2.38mmLength80mm
length 90mm
Length 80mm
Width 22mm
Interface PCIE Gen3x4
Maximum Sequential Read Up to 2800MB/s
Maximum Sequential Write Up to 600MB/s
Logical Blocks 250,069,680



Technical Specifications – Storage

Operating Temperature	0° to 70°C (32° to 158°F) [ambient temp]
Features	APST; ASPM L1.2; NVME spec 1.2

**NOTE:** For hard drives and solid state drives, GB = 1 billion bytes. TB = 1 trillion bytes. Actual formatted capacity is less. Up to 36 GB (for Windows 10) of system disk is reserved for the system recovery software.

#### 256 GB M.2 2280 PCIe NVMe Three Layer Cell SSD

Drive Weight	< 10g
Capacity	256GB
Height	2.38mm
Length	80mm
Width	22mm
Interface	PCIE Gen3x4
Maximum Sequential Read	Up to 2700MB/s
Maximum Sequential Write	Up to 1000MB/s
Logical Blocks	500,118,192
Operating Temperature	0° to 70°C (32° to 158°F) [ambient temp]
Features	APST; ASPM L1.2; NVME spec 1.2

**NOTE:** For hard drives and solid state drives, GB = 1 billion bytes. TB = 1 trillion bytes. Actual formatted capacity is less. Up to 36 GB (for Windows 10) of system disk is reserved for the system recovery software.

#### 512 GB M.2 2280 PCIe NVMe Three Layer Cell SSD

Drive Weight	< 10g
Capacity	512 GB
Height	2.38mm
Length	80mm
Width	22mm
Interface	PCIE Gen3x4
Maximum Sequential Read	Up to 2900MB/s
Maximum Sequential Write	Up to 1100MB/s
Logical Blocks	1,000,215,216
Operating Temperature	0° to 70°C (32° to 158°F) [ambient temp]
Features	APST; ASPM L1.2; NVME spec 1.2

**NOTE:** For hard drives and solid state drives, GB = 1 billion bytes. TB = 1 trillion bytes. Actual formatted capacity is less. Up to 36 GB (for Windows 10) of system disk is reserved for the system recovery software.

#### 1 TB M.2 2280 PCIe NVMe Three Layer Cell SSD

Drive Weight	< 10g
Capacity	1 TB
Height	2.38mm
Length	80mm
Width	22mm
Interface	PCIE Gen3x4



## Technical Specifications – Storage

Maximum Sequential Read	Up to 3480MB/s
Maximum Sequential Write	Up to 3037MB/s
Logical Blocks	2,000,409,264
Operating Temperature	0° to 70°C (32° to 158°F) [ambient temp]
Features	TRIM; ASPM L1.2

**NOTE:** For hard drives and solid state drives, GB = 1 billion bytes. TB = 1 trillion bytes. Actual formatted capacity is less. Up to 36 GB (for Windows 10) of system disk is reserved for the system recovery software.

#### 256 GB M.2 2280 PCIe NVMe Self Encrypted OPAL2 Three Layer Cell SSD

Drive Weight	< 10g
Capacity	256 GB
Height	2.38mm
Length	80mm
Width	22mm
Interface	PCIE Gen3x4
Maximum Sequential Read	Up to 2700MB/s
Maximum Sequential Write	Up to 1000MB/s
Logical Blocks	500,118,192
Operating Temperature	0° to 70°C (32° to 158°F) [ambient temp]
Features	APST; ASPM L1.2; NVME spec 1.2; TCG-OPAL2 security

**NOTE:** For hard drives and solid state drives, GB = 1 billion bytes. TB = 1 trillion bytes. Actual formatted capacity is less. Up to 36 GB (for Windows 10) of system disk is reserved for the system recovery software.

#### 512 GB M.2 2280 PCIe NVMe Self Encrypted OPAL2 Three Layer Cell SSD

Drive Weight	< 10g
Capacity	512 GB
Height	2.38mm
Length	80mm
Width	22mm
Interface	PCIE Gen3x4
Maximum Sequential Read	Up to 2900MB/s
Maximum Sequential Write	Up to 1100MB/s
Logical Blocks	1,000,215,216
Operating Temperature	0° to 70°C (32° to 158°F) [ambient temp]
Features	APST; ASPM L1.2; NVME spec 1.2; TCG-OPAL2 security



### 256GB Intel® Optane™ Memory H10 with Solid State Storage

Drive Weight	< 10g
Capacity	256 GB
Height	2.38mm
Length	80mm
Width	22mm
Interface	PCIE Gen3
Maximum Sequential Read	Up to 1450MB/s
Maximum Sequential Write	Up to 500MB/s
Logical Blocks	500,118,192
Operating Temperature	0° to 70°C (32° to 158°F) [ambient temp]
Features	TRIM; ASPM L1.2

**NOTE:** For hard drives and solid state drives, GB = 1 billion bytes. TB = 1 trillion bytes. Actual formatted capacity is less. Up to 36 GB (for Windows 10) of system disk is reserved for the system recovery software.

#### 512 GB Intel<sup>®</sup> PCIe<sup>®</sup> NVMe<sup>™</sup> QLC + 32 GB Intel<sup>®</sup> Optane<sup>™</sup>

Drive Weight	< 10g
Capacity	512 GB
Height	2.38mm
Length	80mm
Width	22mm
Interface	PCIE Gen3x4
Maximum Sequential Read	Up to 2400MB/s
Maximum Sequential Write	Up to 1300MB/s
Logical Blocks	1,000,215,215
Operating Temperature	0° to 70°C (32° to 158°F) [ambient temp]
Features	TRIM; ASPM L1.2

**NOTE:** For storage drives, GB = 1 billion bytes. TB = 1 trillion bytes. Actual formatted capacity is less. Up to 30 GB (for Windows 10) is reserved for system recovery software. Not available with eMMC Base Units. Intel® Optane™ SSD is sold separately. Intel® Optane™ SSD system acceleration does not replace or increase the DRAM in your system. Available for HP commercial desktops and notebooks and for select HP workstations and requires a SATA HDD, 7th Gen or higher Intel® Core™ processor or Intel® Xeon® processor E3-1200 V6 product family or higher, BIOS version with Intel® Optane™ supported, Windows 10 version 1703 or higher, M.2 type 2280-S1-B-M connector on a PCH Remapped PCIe Controller and Lanes in x2 or x4 configuration with B-M keys that meet NVMeTM Spec 1.1, and an Intel® Rapid Storage Technology (Intel® RST) 15.5 driver.

### HP 9.5mm Slim DVD-ROM Drive

Height	9.5 mm height
Orientation	Either horizontal or vertical
Interface type	SATA/ATAPI
Dimensions (W x H x D)	5.04 x 0.37 x 5.0 in (128 x 9.5 x 127 mm) without bezel
Weight (max)	Up to 0.31 lb (140g) without bezel
Read Speeds	DVD+R/-R/+RW/ -RW/+R DL /-R DL Up to 8X DVD-ROM Up to 8X CD-ROM, CD-R Up to 24X CD-RW Up to 24X
Access time (typical reads, including settling)	Random: DVD-ROM: 170 ms (typical), CD-ROM: 170 ms (typical) Full stroke: DVD-ROM: 320 ms (typical), CD-ROM: 320 ms (typical)
Power	Source Slimline SATA DC power receptacle DC Power Requirement 5 VDC ± 5%-100 mV ripple p-p DC Current 5 VDC (< 1000 mA typical, 1600 mA maximum)
Environmental conditions (operating - non-condensing)	Temperature 41° to 122° F (5° to 50° C) Relative Humidity 10% to 80% Maximum Wet Bulb Temperature 84° F (29° C)

#### HP 9.5mm Slim DVD Writer Drive

Height	9.5 mm height
Orientation	Either horizontal or vertical
Interface type	SATA/ATAPI
Disc recording capacity	Up to 8.5 GB DL or 4.7 GB standard
Dimensions (W x H x D)	5.04 x 0.37 x 5.0 in (128 x 9.5 x 127 mm) without bezel
Weight (max)	0.31 lb (140 g)
Write Speeds	DVD-R DL - Up to 6X DVD+R - Up to 8X DVD+RW - Up to 8X DVD+R DL - Up to 6X DVD-R - Up to 6X DVD-RW - Up to 6X CD-R - Up to 24X CD-RW - Up to 10X DVD-RW, DVD+RW - Up to 8X
Read Speeds	DVD-R DL, DVD+R DL - Up to 8X DVD+R, DVD-R - Up to 8X DVD-ROM DL, DVD-ROM - Up to 8X CD-ROM, CD-R - Up to 24X CD-RW - Up to 24X
Access time (typical reads, including settling) Power	Random DVD-ROM: 170 ms (typical), CD-ROM: 170 ms (typical) Full Stroke DVD-ROM: 320 ms (typical), CD-ROM: 320 ms (typical) Stop Time 6 seconds (typical) Source Slimline SATA DC power receptacle DC Power Requirement 5 VDC ± 5%-100 mV ripple p-p DC Current 5 VDC (< 1000 mA typical, 1600 mA maximum)



## Technical Specifications – Storage

Environmental conditions	Temperature 41° to 122° F (5° to 50° C)
(operating - non-condensing)	Relative Humidity 10% to 80%
	Maximum Wet Bulb Temperature 84° F (29° C)

## HP 9.5mm Slim Blu-Ray Writer Drive

HP 9.5000 Still Blu-Kay Will			
Height	9.5 mm height		
Orientation	Either horizontal or vertical		
Interface type	SATA/ATAPI		
Disc recording capacity	Up to 128 GB QL, 100 GB TL, 50 GB DL or 25 GB standard SL		
Dimensions (W x H x D)	5.04 x 0.37 x 5.0 in (128 x 9.5 x 127 mm) without bezel		
Weight (max)	0.29 lb (132 g)		
Write Speeds	BD-R SL/DL Up to 6X BD-R TL/QL Up to 4X BD-R Up to 6X		
	BD-RE Up to 2X		
	DVD-R Up to 8X		
	DVD-RW Up to 6X		
	DVD+R Up to 8X		
	DVD+RW Up to 8X DVD-RAM Up to 5X		
	CD-R Up to 24X		
	CD-RW Up to 10X		
Read Speeds	BD-ROM Up to 6X		
-	BD-R Up to 6X		
	BD-RE SL/DL Up to 6X		
	BD-RE TL Up to 4X		
	DVD-ROM Up to 8X DVD-R Up to 8X		
	DVD-RW Up to 8X		
	DVD+R Up to 8X		
	DVD+RW Up to 8X		
	BDMV (AACS Compliant		
	Disc)		
	Up to 6x/2x (Read/Play)		
	DVD-RAM Up to 5x DVD-Video (CSS		
	Compliant Disc)		
	Up to 8x/4x (Read/Play)		
	CD-R/RW/ROM Up to 24x		
	CD-DA (DAE) Up to 24X/10X (Read/Play)		
Access time (typical reads, including settling)	Random BD-ROM: 205 ms (typical), DVD-ROM: 185 ms (typical), CD-ROM: 165 ms (typical) Full Stroke BD-ROM: 350 ms (typical), DVD-ROM: 345 ms (typical),		
setting/	CD-ROM: 340 ms (typical)		
Power	Source Slimline SATA DC power receptacle		
	DC Power Requirement 5 VDC ± 5%-100 mV ripple p-p DC Current 5 VDC -1200 mA typical, 2000 mA maximum		
Environmental conditions	Temperature 41° to 122° F (5° to 50° C)		
(operating - non-condensing)	Relative Humidity 10% to 80%		
	Maximum Wet Bulb Temperature 84° F (29° C)		



## **NETWORKING AND COMMUNICATIONS**

Intel® i219LM 10/100/100	0 Integrated NIC		
Connector	RJ-45		
System Interface	PCI (Intel proprietary) + SMBus		
Data rates supported	10 Mbit/s operation (10BASE-T; IEEE 802.3i; IEEE 802.3 clauses 13-14)		
	100 Mbit/s operation (100BASE-TX; IEEE 802.3u; IEEE 802.3 clauses 21-30)		
	1000 Mbit/s operation (1000BASE-T; IEEE 802.3ab; IEEE 8023 clauses 40)		
	Auto-Negotiation (Automatic Speed Selection)		
	Full Duplex Operation at all Speeds, Half Duplex operation at 10 and 100 Mbit/s		
IEEE Compliance	IEEE 802.1p QoS (Quality of Service) Support		
	IEEE 802.1q VLAN support		
	IEEE 802.3x Flow Control (IEEE 802.3 clauses 31-32; configurable)		
	IEEE 802.3az EEE (Energy Efficient Ethernet)		
Performance	TCP/IP/UDP Checksum Offload (configurable)		
	Protocol Offload (ARP & NS)		
	Large send offload and Giant send offload		
	Receiving Side Scaling		
	Jumbo Frame 9K		
Power consumption	Cable Disconnetion: 25mW		
	100Mbps Full Run: 450mW		
	1000bp Full Run: 1000mW		
	WoL Enable(S3/S4/S5): 50mW		
	WoL Disable(S3/S4/S5): 25mW		
Power Management	ACPI compliant – multiple power modes		
	Situation-sensitive features reduce power consumption		
	Advanced link down power saving for reducing link down power consumption		
Management Interface	Auto MDI/MDIX Crossover cable detection		
IT Manageability	Wake-on-LAN from standby and hibernation (Magic Packet and Microsoft Wake-Up Frame); Wake-on-LAN from off (Magic Packet only)		
	PXE 2.1 Remote Boot		
	Statistics Gathering (SNMP MIB II, Ethernet-like MIB, Ethernet MIB (802.3x, clause 30))		
	Comprehensive diagnostic and configuration software suite		
	Virtual Cable Doctor for Ethernet cable status		



Security & Manageability	Intel® vPro™ support with appropriate Intel® chipset components

Intel® i210 10/100/1000	NIC		
Connector	RJ-45		
System Interface	PCI (Intel proprietary) + SMBus		
Data rates supported	10 Mbit/s operation (10BASE-T; IEEE 802.3i; IEEE 802.3 clauses 13-14)		
	100 Mbit/s operation (100BASE-TX; IEEE 802.3u; IEEE 802.3 clauses 21-30)		
	1000 Mbit/s operation (1000BASE-T; IEEE 802.3ab; IEEE 8023 clauses 40)		
	Auto-Negotiation (Automatic Speed Selection)		
	Full Duplex Operation at all Speeds, Half Duplex operation at 10 and 100 Mbit/s		
IEEE Compliance	IEEE 802.1p QoS (Quality of Service) Support		
	IEEE 802.1q VLAN support		
	IEEE 802.3x Flow Control (IEEE 802.3 clauses 31-32; configurable)		
	IEEE 802.3az EEE (Energy Efficient Ethernet)		
Performance	TCP/IP/UDP Checksum Offload (configurable)		
	Protocol Offload (ARP & NS)		
	Large send offload and Giant send offload		
	Receiving Side Scaling		
	Jumbo Frame 9K		
Power consumption	Cable Disconnetion: 25mW		
	100Mbps Full Run: 450mW		
	1000bp Full Run: 1000mW		
	WoL Enable(S3/S4/S5): 50mW		
	WoL Disable(S3/S4/S5): 25mW		
Power Management	ACPI compliant – multiple power modes		
Management	Situation-sensitive features reduce power consumption		
	Advanced link down power saving for reducing link down power consumption		
Management Interface	Auto MDI/MDIX Crossover cable detection		

IT Manageability	Wake-on-LAN from standby and hibernation (Magic Packet and Microsoft Wake-Up Frame); Wake-on-LAN from off (Magic Packet only)	
	PXE 2.1 Remote Boot	
	Statistics Gathering (SNMP MIB II, Ethernet-like MIB, Ethernet MIB (802.3x, clause 30))	
	Comprehensive diagnostic and configuration software suite	
	Virtual Cable Doctor for Ethernet cable status	
Security & Manageability	Intel® vPro™ support with appropriate Intel® chipset components	

Intel Wi-Fi 6 AX200 + BT5 (80)	2.11ax 2x2, vPro, supporting gigabit file transfer speeds) vPro		
Wireless LAN Standards	IEEE 802.11a		
	IEEE 802.11b		
	IEEE 802.11g		
	IEEE 802.11n		
	IEEE 802.11ac		
	IEEE 802.11ax		
	IEEE 802.11d		
	IEEE 802.11e		
	IEEE 802.11h		
	IEEE 802.11i		
	IEEE 802.11k		
	IEEE 802.11r		
	IEEE 802.11v		
Interoperability	Wi-Fi certified		
Frequency Band	802.11b/g/n/ax		
	• 2.402 – 2.482 GHz		
	802.11a/n/ac/ax		
	• 4.9 – 4.95 GHz (Japan)		
	• 5.15 – 5.25 GHz		
	• 5.25 – 5.35 GHz		
	• 5.47 – 5.725 GHz		
	• 5.825 – 5.850 GHz		
Data Rates	• 802.11b: 1, 2, 5.5, 11 Mbps		
	• 802.11g: 6, 9, 12, 18, 24, 36, 48, 54 Mbps		
	• 802.11a: 6, 9, 12, 18, 24, 36, 48, 54 Mbps		
	• 802.11n: MCS 0 ~ MCS 15, (20MHz, and 40MHz)		
	• 802.11ac: MCS0 ~ MCS9, (1SS, and 2SS) (20MHz, 40MHz, ,80MHz & 160MHz)		
	• 802.11ax : MCS0 ~ MCS11, (1SS and 2SS) (20MHz, 40MHz, ,80MHz & 160MHz)		
Modulation	Direct Sequence Spread Spectrum		
	OFDMA, BPSK, QPSK, CCK, 16-QAM, 64-QAM, 256-QAM		
Security <sup>1</sup>	• IEEE and WiFi compliant 64 / 128 bit WEP encryption for a/b/g mode only		
	AES-CCMP: 128 bit in hardware		
	802.1x authentication		
	• WPA, WPA2: 802.1x. WPA-PSK, WPA2-PSK, TKIP, and AES.		
	WPA2 certification		
	• IEEE 802.11i		
	• WAPI		
Network Architecture	Ad-hoc (Peer to Peer)		
Models	Infrastructure (Access Point Required)		
Roaming	IEEE 802.11 compliant roaming between access points		
Output Power <sup>2</sup>	• 802.11b: +18.5dBm minimum		
	• 802.11g: +17.5dBm minimum		

	000.44	N	
	• 802.11a: +18.5dE		
		4GHz): +15.5dBm minimum	
	• 802.11n HT40(2.4GHz): +14.5dBm minimum		
		iHz): +15.5dBm minimum	
		iHz): +14.5dBm minimum	
	• 802.11ac VHT80(5GHz): +11.5dBm minimum		
		)(5GHz): +11.5dBm minimum	
		D(5GHz) : +10dBm minimum	
Power Consumption	Transmit mode2.0 W		
	Receive mode 1.6 W     Idle mode (PSP) 180 mW (WLAN Associated)		
		(WLAN unassociated)	
	Connected Standl     Dadie disabled 0		
<b>.</b>	Radio disabled 8		
Power Management		ss compliant power management	
	802.11 compliant p		
Receiver Sensitivity <sup>3</sup>		93.5dBm maximum	
	802.11b, 11Mbps :		
		: -86dBm maximum	
		s : -72dBm maximum	
	802.11n, MCS07 : -		
	802.11n, MCS15 : -		
	802.11ac, MCS0 : -		
	802.11ac, MCS9 : -		
	-	IT40): -59dBm maximum	
		/HT160): -58.5dBm maximum	
Antenna type	High efficiency anto	enna with spatial diversity, mounted in the display enclosure	
	T		
		al band 2.4/5 GHz antennas are provided to the card to support WLAN	
Paulue Paulue		ons and Bluetooth communications	
Form Factor	PCI-Express M.2 Mi		
Dimensions	Type 2230: 2.3 x 22	2.0 x 30.0 mm	
Weight	Type 2230: 2.8g		
Operating Voltage	3.3v +/- 9%		
Temperature	Operating	14° to 158° F (–10° to 70° C)	
	Non-operating	-40° to 176° F (-40° to 80° C)	
Humidity	Operating	10% to 90% (non-condensing)	
	Non-operating	5% to 95% (non-condensing)	
Altitude	Operating	0 to 10,000 ft (3,048 m)	
	Non-operating	0 to 50,000 ft (15,240 m)	
HP Integrated Module with B	uetooth <sup>®</sup> 4.0/4.1/4	I.2/5.0 Wireless Technology	
Bluetooth <sup>®</sup> Specification	4.0/4.1/4.2/5.0 Com		
Frequency Band			
		2402 to 2480 MHz	
Number of Available Channels		Legacy : 0~79 (1 MHz/CH) BLE : 0~39 (2 MHz/CH)	
Data Rates and Throughput	Legacy : 3 Mbps data	a rate; throughput up to 2.17 Mbps	
	BLE : 1 Mbps data rate; throughput up to 0.2 Mbps		
	Legacy : Synchronous Connection Oriented links up to 3, 64 kbps, voice channels. Legacy : Asynchronous Connection Less links 2178.1 kbps/177.1 kbps asymmetric (3-DH5) or 864 kbps symmetric (3-EV5)		
Transmit Power	The Bluetooth® component shall operate as a Class II Bluetooth® device with a maximum		
	transmit power of +	4 dBm for BR and EDR.	



Power Consumption	Peak (Tx) 330 mW		
•	Peak (Rx) 230 mW		
	Selective Suspend 17 mW		
Range	Legacy Up to 33 ft (10 m)		
_	BLE Up to 99 ft (30 m)		
Bluetooth® Software Supported Link Topology	Microsoft Windows Bluetooth® Software		
Power Management	Microsoft Windows ACPI, and USB Bus Support		
Certifications	FCC (47 CFR) Part 15C, Section 15.247 & 15.249		
	ETS 300 328, ETS 300 826		
	Low Voltage Directive IEC950		
	UL, CSA, and CE Mark		
Bluetooth Profiles Supported	BT4.1-ESR 5/6/7 Compliance		
	LE Link Layer Ping		
	LE Dual Mode		
	LE Link Layer		
	LE Low Duty Cycle Directed Advertising		
	LE L2CAP Connection Oriented Channels		
	Train Nudging & Interlaced Scan		
	BT4.2 ESR08 Compliance		
	LE Secure Connection- Basic/Full		
	LE Privacy 1.2 –Link Layer Privacy		
	LE Privacy 1.2 –Extended Scanner Filter Policies		
	LE Data Packet Length Extension		
	FAX Profile (FAX)		
	Basic Imaging Profile (BIP)2		
	Headset Profile (HSP)		
	Hands Free Profile (HFP)		
	Advanced Audio Distribution Profile (A2DP)		
Security & Manageability	Intel® vPro™ support with appropriate Intel® chipset components		

Intel Wi-Fi 6 AX200 + BT5 (8	02.11ax 2x2, non-vPro, supporting gigabit file transfer speeds) non-vPro	
Wireless LAN Standards	IEEE 802.11a	
	IEEE 802.11b	
	IEEE 802.11g	
	IEEE 802.11n	
	IEEE 802.11ac	
	IEEE 802.11ax	
	IEEE 802.11d	
	IEEE 802.11e	
	IEEE 802.11h	
	IEEE 802.11i	
	IEEE 802.11k	
	IEEE 802.11r	
	IEEE 802.11v	
Interoperability	Wi-Fi certified	
Frequency Band	802.11b/g/n/ax	
	• 2.402 – 2.482 GHz	
	802.11a/ac/ax	
	• 4.9 – 4.95 GHz (Japan)	
	• 5.15 – 5.25 GHz	
	• 5.25 – 5.35 GHz	
	• 5.47 – 5.725 GHz	
	• 5.825 – 5.850 GHz	



Data Rates	• 802.11b: 1, 2, 5.5			
		, 18, 24, 36, 48, 54 Mbps		
		, 18, 24, 36, 48, 54 Mbps		
		MCS 15, (20MHz, and 40MHz)		
	• 802.11ac : MCS0 ~ MCS9, (1SS, and 2SS) (20MHz, 40MHz, ,80MHz & 160MHz)			
Modulation	Direct Sequence Sp	•		
	OFDM, BPSK, QPSK, CCK, 16-QAM, 64-QAM, 256-QAM			
Security <sup>1</sup>		npliant 64 / 128 bit WEP encryption for a/b/g mode only		
	• AES-CCMP: 128 b			
	802.1x authentication			
		WPA, WPA2: 802.1x. WPA-PSK, WPA2-PSK, TKIP, and AES.		
		WPA2 certification		
	• IEEE 802.11i			
	WAPI	1		
Network Architecture	Ad-hoc (Peer to Pe	-		
Models		ess Point Required)		
Roaming		iant roaming between access points		
Output Power <sup>2</sup>	• 802.11b : +18.5d • 802.11g : +17.5d			
	• 802.11g : +17.5d			
		4GHz) : +15.5dBm minimum		
		4GHz) : +14.5dBm minimum		
		GHz) : +15.5dBm minimum		
		GHz) : +14.5dBm minimum		
		<ul> <li>802.11ac VHT80(5GHz) : +11.5dBm minimum</li> <li>802.11ac VHT160(5GHz) : +11.5dBm minimum</li> </ul>		
Power Consumption	Transmit mode2.			
· · · · · · · · · · · · · · · · · · ·	Receive mode 1.6 W     Idle mode (PSP) 180 mW (WLAN Associated)			
	• Idle mode 50 mW	• Idle mode 50 mW (WLAN unassociated)		
	Connected Stand	by 10mW		
	Radio disabled 8	Radio disabled 8 mW		
Power Management	ACPI and PCI Express compliant power management			
	802.11 compliant power saving mode			
Receiver Sensitivity <sup>3</sup>	802.11b, 1Mbps : -93.5dBm maximum			
		-84dBm maximum		
		802.11a/g, 6Mbps : -86dBm maximum		
		802.11a/g, 54Mbps : -72dBm maximum		
		802.11n, MCS07 : -67dBm maximum		
		802.11n, MCS15 : -64dBm maximum		
	-	802.11ac, MCS0 : -84dBm maximum		
		802.11ac, MCS9 : -59dBm maximum		
Antenna type	High efficiency ant	enna with spatial diversity, mounted in the display enclosure		
		al band 2.4/F CUs antennas and any ideal to the sound to support MUAN		
	Two embedded dual band 2.4/5 GHz antennas are provided to the card to support W			
Form Foston		MIMO communications and Bluetooth communications		
Form Factor Dimensions	PCI-Express M.2 MiniCard Type 2230: 2.3 x 22.0 x 30.0 mm			
		2.0 x 30.0		
Weight	Type 2230: 2.8g			
Operating Voltage	3.3v +/- 9%	$14^{\circ}$ to $150^{\circ}$ E ( $10^{\circ}$ to $70^{\circ}$ C)		
Temperature	Operating Non-operating	14° to 158° F (–10° to 70° C)		
u.midit.	Non-operating	-40° to 176° F (-40° to 80° C)		
Humidity	Operating 10% to 90% (non-condensing)			
	Non-operating 5% to 95% (non-condensing)			



Altitude	Operating	0 to 10,000 ft (3,048 m)		
	Non-operating	0 to 50,000 ft (15,240 m)		
HP Integrated Module with Blue	1			
Bluetooth <sup>®</sup> Specification	4.0/4.1/4.2/5.0 Co	•		
Frequency Band	2402 to 2480 MHz			
Number of Available Channels	Legacy : 0~79 (1 MHz/CH)			
	BLE : 0~39 (2 MHz/CH)			
Data Rates and Throughput         Legacy : 3 Mbps data rate; throughput up to 2.17 Mbps				
		rate; throughput up to 0.2 Mbps		
	Legacy : Asynchroi	Legacy : Synchronous Connection Oriented links up to 3, 64 kbps, voice channels. Legacy : Asynchronous Connection Less links 2178.1 kbps/177.1 kbps asymmetric (3-DH5) or 864 kbps symmetric (3-EV5)		
Transmit Power	The Bluetooth® component shall operate as a Class II Bluetooth® device with a maximum transmit power of +4 dBm for BR and EDR.			
Power Consumption	Peak (Tx) 330 mW Peak (Rx) 230 mW Selective Suspend 17 mW			
Range	Legacy Up to 33 ft (10 m) BLE Up to 99 ft (30 m)			
Bluetooth® Software Supported Link Topology	Microsoft Windows Bluetooth® Software			
Power Management	Microsoft Windows ACPI, and USB Bus Support			
Certifications	tions FCC (47 CFR) Part 15C, Section 15.247 & 15.249			
	ETS 300 328, ETS 300 826			
	Low Voltage Directive IEC950			
UL, CSA, and CE Mark				
Bluetooth Profiles Supported	BT4.1-ESR 5/6/7 C			
	LE Link Layer Ping LE Dual Mode			
	LE Link Layer			
	LE Low Duty Cycle Directed Advertising			
	LE L2CAP Connection Oriented Channels			
Train Nudging & Interlaced Scan BT4.2 ESR08 Compliance		iterlaced Scan		
	LE Secure Connection- Basic/Full			
LE Privacy 1.2 –Link Layer Privacy LE Privacy 1.2 –Extended Scanner Filter Policies LE Data Packet Length Extension				
	FAX Profile (FAX)	וויינוו בגנפווטוטוו		
	Basic Imaging Profile (BIP)2			
	Headset Profile (HSP)			
	Hands Free Profile (HFP)			
	Advanced Audio Distribution Profile (A2DP)			

Intel Thunder Peak 9260 802.11a/b/g/n/ac (2x2) WiFi and Bluetooth® 5.0 Combo vPro	
Wireless LAN Standards	IEEE 802.11a
Wilcless EAN Standards	IEEE 802.11bsd
	IEEE 802.11g
	IEEE 802.11n
	IEEE 802.11ac
	IEEE 802.11d
	IEEE 802.11e
	IEEE 802.11h
	IEEE 802.11i
	IEEE 802.11k
	IEEE 802.11r
	IEEE 802.11v
Interoperability	Wi-Fi certified
Frequency Band	802.11b/g/n
Frequency Bund	• 2.402 – 2.482 GHz
	802.11a/n/ac
	• 4.9 – 4.95 GHz (Japan)
	• 5.15 – 5.25 GHz
	• 5.25 – 5.35 GHz
	• 5.47 – 5.725 GHz
	• 5.825 – 5.850 GHz
Data Rates	• 802.11b: 1, 2, 5.5, 11 Mbps
	• 802.11g: 6, 9, 12, 18, 24, 36, 48, 54 Mbps
	• 802.11a: 6, 9, 12, 18, 24, 36, 48, 54 Mbps
	• 802.11n: MCS 0 ~ MCS 15, (20MHz, and 40MHz)
	• 802.11ac: MCS0 ~ MCS9, (1SS, and 2SS) (20MHz, 40MHz, ,80MHz & 160MHz)
Modulation	Direct Sequence Spread Spectrum
	OFDMA, BPSK, QPSK, CCK, 16-QAM, 64-QAM, 256-QAM
Security <sup>1</sup>	<ul> <li>IEEE and WiFi compliant 64 / 128 bit WEP encryption for a/b/g mode only</li> </ul>
	AES-CCMP: 128 bit in hardware
	• 802.1x authentication
	<ul> <li>WPA, WPA2: 802.1x. WPA-PSK, WPA2-PSK, TKIP, and AES.</li> </ul>
	WPA2 certification
	• IEEE 802.11i
	• WAPI
Network Architecture	Ad-hoc (Peer to Peer)
Models	Infrastructure (Access Point Required)
Roaming	IEEE 802.11 compliant roaming between access points
Output Power <sup>2</sup>	• 802.11b: +18.5dBm minimum
	• 802.11g: +17.5dBm minimum
	• 802.11a: +18.5dBm minimum
	• 802.11n HT20(2.4GHz): +15.5dBm minimum
	• 802.11n HT40(2.4GHz): +14.5dBm minimum
	• 802.11n HT20(5GHz): +15.5dBm minimum
	• 802.11n HT40(5GHz): +14.5dBm minimum
	• 802.11ac VHT80(5GHz): +11.5dBm minimum
Dowor Concurrentian	• 802.11ac VHT160(5GHz): +11.5dBm minimum
Power Consumption	• Transmit mode2.0 W
	Receive mode 1.6 W     Idle mode (DSD) 180 mW (WI AN Accessized)
	Idle mode (PSP) 180 mW (WLAN Associated)
	Idle mode 50 mW (WLAN unassociated)     Connected Standby 10mW
	Connected Standby 10mW     Radio disabled 8 mW



Power Management	ACPI and PCI	Express compliant power management
i owei management		liant power saving mode
Receiver Sensitivity <sup>3</sup>		bps : -93.5dBm maximum
Receiver Sensitivity		Abps : -84dBm maximum
		Mbps : -86dBm maximum
		4Mbps : -72dBm maximum
		507 : -67dBm maximum
		S15:-64dBm maximum
		CSO : -84dBm maximum
		CS9 : -59dBm maximum
Antenna type		cy antenna with spatial diversity, mounted in the display enclosure
	Two embedd	ed dual band 2.4/5 GHz antennas are provided to the card to support WLAN
		inications and Bluetooth communications
Form Factor	PCI-Express	
Dimensions		.3 x 22.0 x 30.0 mm
Weight	Type 2230: 2	
Operating Voltage	3.3v +/- 9%	
Temperature	Operating	14° to 158° F (–10° to 70° C)
	Non-	-40° to 176° F (-40° to 80° C)
	operating	
Humidity	Operating	10% to 90% (non-condensing)
	Non-	5% to 95% (non-condensing)
	operating	
Altitude	Operating	0 to 10,000 ft (3,048 m)
	Non-	0 to 50,000 ft (15,240 m)
	operating	
HP Integrated Module with Bluetoo		2/5.0 Wireless Technology
Bluetooth <sup>®</sup> Specification	4.0/4.1/4.2/5.	0 Compliant
Frequency Band	2402 to 2480	MHz
Number of Available Channels	Legacy : 0~79	(1 MHz/CH)
	BLE : 0~39 (2 I	
Data Rates and Throughput	Legacy : 3 Mbp	os data rate; throughput up to 2.17 Mbps
	BLE : 1 Mbps d	ata rate; throughput up to 0.2 Mbps
		nronous Connection Oriented links up to 3, 64 kbps, voice channels.
		chronous Connection Less links 2178.1 kbps/177.1 kbps asymmetric (3-DH5) or
	864 kbps sym	
Transmit Power		® component shall operate as a Class II Bluetooth® device with a maximum
		er of +4 dBm for BR and EDR.
Power Consumption	Peak (Tx) 330	
	Peak (Rx) 230	
	Selective Susp	
Range	Legacy Up to 3	
	BLE Up to 99 f	
Bluetooth® Software Supported		dows Bluetooth® Software
Bluetooth° Software Supported Link Topology		
Power Management	Microsoft Win	dows ACPI, and USB Bus Support
Certifications		Part 15C, Section 15.247 & 15.249
	ETS 300 328,	
	-	Directive IEC950
	UL, CSA, and C	
Bluetooth Profiles Supported		5/7 Compliance
1	LE Link Layer I	ring



Headset Profile (HSP) Hands Free Profile (HFP)
FAX Profile (FAX) Basic Imaging Profile (BIP)2
LE Data Packet Length Extension
LE Privacy 1.2 – Entre Layer Privacy LE Privacy 1.2 – Extended Scanner Filter Policies
LE Secure Connection- Basic/Full LE Privacy 1.2 –Link Layer Privacy
BT4.2 ESR08 Compliance
Train Nudging & Interlaced Scan
LE L2CAP Connection Oriented Channels
LE Low Duty Cycle Directed Advertising
LE Dual Mode LE Link Layer

	02.11a/b/g/n/ac (2x2) WiFi and Bluetooth® 5.0 Combo Non vPro
Wireless LAN Standards	IEEE 802.11a
	IEEE 802.11b
	IEEE 802.11g
	IEEE 802.11n
	IEEE 802.11ac
	IEEE 802.11d
	IEEE 802.11e
	IEEE 802.11h
	IEEE 802.11i
	IEEE 802.11k
	IEEE 802.11r
	IEEE 802.11v
Interoperability	Wi-Fi certified
Frequency Band	802.11b/g/n
	• 2.402 – 2.482 GHz
	802.11a/ac
	• 4.9 – 4.95 GHz (Japan)
	• 5.15 – 5.25 GHz
	• 5.25 – 5.35 GHz
	• 5.47 – 5.725 GHz
	• 5.825 – 5.850 GHz
Data Rates	• 802.11b: 1, 2, 5.5, 11 Mbps
	• 802.11g: 6, 9, 12, 18, 24, 36, 48, 54 Mbps
	• 802.11a: 6, 9, 12, 18, 24, 36, 48, 54 Mbps
	• 802.11n: MCS 0 ~ MCS 15, (20MHz, and 40MHz)
	<ul> <li>802.11ac : MCS0 ~ MCS9, (1SS, and 2SS) (20MHz, 40MHz, ,80MHz &amp; 160MHz)</li> </ul>
Modulation	Direct Sequence Spread Spectrum
	OFDM, BPSK, QPSK, CCK, 16-QAM, 64-QAM, 256-QAM
Security <sup>1</sup>	• IEEE and WiFi compliant 64 / 128 bit WEP encryption for a/b/g mode only
-	• AES-CCMP: 128 bit in hardware
	802.1x authentication
	<ul> <li>WPA, WPA2: 802.1x. WPA-PSK, WPA2-PSK, TKIP, and AES.</li> </ul>
	WPA2 certification
	• IEEE 802.11i
	• WAPI
Network Architecture	Ad-hoc (Peer to Peer)
Models	Infrastructure (Access Point Required)



Roaming	IEEE 802.11 compl	iant roaming between access points	
Output Power <sup>2</sup>	• 802.11b : +18.5d		
-	• 802.11g : +17.5d	Bm minimum	
	• 802.11a : +18.5d	Bm minimum	
	• 802.11n HT20(2.4	4GHz) : +15.5dBm minimum	
	• 802.11n HT40(2.4	4GHz) : +14.5dBm minimum	
	• 802.11n HT20(50	GHz) : +15.5dBm minimum	
	• 802.11n HT40(50	GHz) : +14.5dBm minimum	
	• 802.11ac VHT80(	(5GHz) : +11.5dBm minimum	
	• 802.11ac VHT160	D(5GHz) : +11.5dBm minimum	
Power Consumption	• Transmit mode2.	0 W	
	Receive mode 1		
		80 mW (WLAN Associated)	
	<ul> <li>Idle mode 50 mW</li> </ul>	/ (WLAN unassociated)	
	Connected Stand	by 10mW	
	Radio disabled 8		
Power Management		ss compliant power management	
		power saving mode	
Receiver Sensitivity <sup>3</sup>	· · ·	93.5dBm maximum	
	802.11b, 11Mbps : -84dBm maximum		
		: -86dBm maximum	
		s : -72dBm maximum	
	802.11n, MCS07 : -		
	802.11n, MCS15 : -		
	802.11ac, MCS0 : -		
-	802.11ac, MCS9 : -		
Antenna type	High efficiency ant	enna with spatial diversity, mounted in the display enclosure	
	To a such a data data.		
		al band 2.4/5 GHz antennas are provided to the card to support WLAN ions and Bluetooth communications	
Form Factor	PCI-Express M.2 M		
Dimensions	Type 2230: 2.3 x 2		
Weight		2.0 / 30.0 11111	
Operating Voltage	3.3v +/- 9%	Type 2230: 2.8g	
Temperature	Operating	14° to 158° F (–10° to 70° C)	
remperature	Non-operating	$-40^{\circ}$ to 176° F (-40° to 80° C)	
Humidity	Operating	10% to 90% (non-condensing)	
numurty	Non-operating	5% to 95% (non-condensing)	
Altitude	Operating	0 to 10,000 ft (3,048 m)	
ALLIUUC	Non-operating	0 to 50,000 ft (15,240 m)	
	non-operating		

HP Integrated Module with Bluetooth® 4.0/4.1/4.2/5.0 Wireless Technology	
Bluetooth <sup>®</sup> Specification	4.0/4.1/4.2/5.0 Compliant
Frequency Band	2402 to 2480 MHz
Number of Available Channels	Legacy : 0~79 (1 MHz/CH) BLE : 0~39 (2 MHz/CH)
Data Rates and Throughput	Legacy : 3 Mbps data rate; throughput up to 2.17 Mbps
	BLE : 1 Mbps data rate; throughput up to 0.2 Mbps
	Legacy : Synchronous Connection Oriented links up to 3, 64 kbps, voice channels. Legacy : Asynchronous Connection Less links 2178.1 kbps/177.1 kbps asymmetric (3-DH5) or 864 kbps symmetric (3-EV5)
Transmit Power	The Bluetooth® component shall operate as a Class II Bluetooth® device with a maximum transmit power of +4 dBm for BR and EDR.

Power Consumption	Peak (Tx) 330 mW
	Peak (Rx) 230 mW
	Selective Suspend 17 mW
Range	Legacy Up to 33 ft (10 m)
	BLE Up to 99 ft (30 m)
Bluetooth® Software Supported Link Topology	Microsoft Windows Bluetooth® Software
Power Management	Microsoft Windows ACPI, and USB Bus Support
Certifications	FCC (47 CFR) Part 15C, Section 15.247 & 15.249
	ETS 300 328, ETS 300 826
	Low Voltage Directive IEC950
	UL, CSA, and CE Mark
Bluetooth Profiles Supported	BT4.1-ESR 5/6/7 Compliance
	LE Link Layer Ping
	LE Dual Mode
	LE Link Layer
	LE Low Duty Cycle Directed Advertising
	LE L2CAP Connection Oriented Channels
	Train Nudging & Interlaced Scan
	BT4.2 ESR08 Compliance
	LE Secure Connection- Basic/Full
	LE Privacy 1.2 –Link Layer Privacy
	LE Privacy 1.2 –Extended Scanner Filter Policies
	LE Data Packet Length Extension
	FAX Profile (FAX)
	Basic Imaging Profile (BIP)2
	Headset Profile (HSP)
	Hands Free Profile (HFP)
	Advanced Audio Distribution Profile (A2DP)

Realtek RTL8822BE 802.11a	Realtek RTL8822BE 802.11ac 2x2 Wi-Fi + BT4.2	
Wireless LAN Standards	IEEE 802.11a	
	IEEE 802.11b	
	IEEE 802.11g	
	IEEE 802.11n	
	IEEE 802.11ac	
	IEEE 802.11d	
	IEEE 802.11e	
	IEEE 802.11h	
	IEEE 802.11i	
	IEEE 802.11k	
	IEEE 802.11r	
	IEEE 802.11v	
Interoperability	Wi-Fi certified	
Frequency Band	802.11b/g/n	
	• 2.402 – 2.482 GHz	
	802.11a/n/ac	
	• 4.9 – 4.95 GHz (Japan)	
	• 5.15 – 5.25 GHz	
	• 5.25 – 5.35 GHz	
	• 5.47 – 5.725 GHz	
	• 5.825 – 5.850 GHz	

Data Rates	• 802.11b: 1, 2, 5.5, 11 Mbps	
	• 802.11g: 6, 9, 12, 18, 24, 36, 48, 54 Mbps	
	• 802.11a: 6, 9, 12, 18, 24, 36, 48, 54 Mbps	
	• 802.11n: MCS 0 ~ MCS 15, (20MHz, and 40MHz)	
	• 802.11ac : MCS0 ~ MCS9, (1SS, and 2SS) (20MHz, 40MHz, ,80MHz & 160MHz)	
Modulation	Direct Sequence Spread Spectrum	
	BPSK, QPSK, CCK, 16-QAM, 64-QAM, 256-QAM	
Security <sup>1</sup>	<ul> <li>IEEE and WiFi compliant 64 / 128 bit WEP encryption for a/b/g mode only</li> </ul>	
	AES-CCMP: 128 bit in hardware	
	802.1x authentication	
	WPA, WPA2: 802.1x. WPA-PSK, WPA2-PSK, TKIP, and AES.	
	WPA2 certification	
	• IEEE 802.11i	
	• WAPI	
Network Architecture	Ad-hoc (Peer to Peer)	
Models	Infrastructure (Access Point Required)	
Roaming	IEEE 802.11 compliant roaming between access points	
Output Power <sup>2</sup>	• 802.11b: +14dBm minimum	
	• 802.11g: +12dBm minimum	
	• 802.11a: +12dBm minimum	
	• 802.11n HT20(2.4GHz): +12dBm minimum	
	• 802.11n HT40(2.4GHz): +12dBm minimum	
	• 802.11n HT20(5GHz): +10dBm minimum	
	• 802.11n HT40(5GHz): +10dBm minimum	
	• 802.11ac VHT80(5GHz): +10dBm minimum	
Power Consumption	Transmit mode2.0 W	
	Receive mode 1.6 W	
	Idle mode (PSP) 180 mW (WLAN Associated)	
	Idle mode 50 mW (WLAN unassociated)     Connected Standby 10mW	
	Connected Standby 10mW     Dedia disabled 0 mW	
Day	Radio disabled 8 mW	
Power Management	ACPI and PCI Express compliant power management	
	802.11 compliant power saving mode	
Receiver Sensitivity <sup>3</sup>	802.11b, 1Mbps: -93.5dBm maximum	
	802.11b, 11Mbps: -84dBm maximum	
	802.11a/g, 6Mbps: -86dBm maximum	
	802.11a/g, 54Mbps: -72dBm maximum 802.11n, MCS07: -67dBm maximum	
	802.11n, MCS15: -64dBm maximum 802.11ac, MCS0: -84dBm maximum	
	802.11ac, MCS9: -59dBm maximum	
Antenna type	High efficiency antenna with spatial diversity, mounted in the display enclosure	
Antenna type	הישה בהוכובווכץ מחנבווהם שונה באמנומו טועפרכונץ, הוסטחנפט וח נוופ טובאנמץ פווכנטבערפ	
	Two embedded dual band 2.4/5 GHz antennas are provided to the card to support WLAN	
	MIMO communications and Bluetooth communications	
Form Factor	PCI-Express M.2 MiniCard	
Dimensions	Type 2230 : 2.3 x 22.0 x 30.0 mm	
Weight	Type 2230 : 2.8g	
Operating Voltage	3.3v +/- 9%	
Temperature	Operating 14° to 158° F (-10° to 70° C)	
11	Non-operating         -40° to 176° F (-40° to 80° C)           Operating         10% to 20% (non-condension)	
Humidity	Operating 10% to 90% (non-condensing)	
	Non-operating 5% to 95% (non-condensing)	
Altitude	Operating 0 to 10,000 ft (3,048 m)	
	Non-operating 0 to 50,000 ft (15,240 m)	



Bluetooth <sup>®</sup> Specification	tooth® 4.0/4.1/4.2 Wireless Technology 4.0/4.1/4.2 Compliant
Frequency Band	2402 to 2480 MHz
Number of Available Channels	Legacy : 0~79 (1 MHz/CH)
Number of Available Chamilets	BLE : 0~39 (2 MHz/CH)
Data Rates and Throughput	Legacy : 3 Mbps data rate; throughput up to 2.17 Mbps
	BLE : 1 Mbps data rate; throughput up to 0.2 Mbps
	Legacy : Synchronous Connection Oriented links up to 3, 64 kbps, voice channels Legacy : Asynchronous Connection Less links 2178.1 kbps/177.1 kbps asymmetric (3-DH5) or 864 kbps symmetric (3-EV5)
Transmit Power	The Bluetooth® component shall operate as a Class II Bluetooth® device with a maximum transmit power of +4 dBm for BR and EDR.
Power Consumption	Peak (Tx) 330 mW
	Peak (Rx) 230 mW
	Selective Suspend 17 mW
Electrical Interface	USB 2.0 compliant
Bluetooth® Software Supported Link Topology	Microsoft Windows Bluetooth® Software
Power Management Certifications	Microsoft Windows ACPI, and USB Bus Support
	ETS 300 328, ETS 300 826
	Low Voltage Directive IEC950
fortifications	UL, CSA, and CE Mark
Certifications	FCC (47 CFR) Part 15C, Section 15.247 & 15.249 ETS 300 328, ETS 300 826
	Low Voltage Directive IEC950
	UL, CSA, and CE Mark
Bluetooth Profiles Supported	BT4.1-ESR 5/6/7 Compliance
	LE Link Layer Ping
	LE Dual Mode
	LE Link Layer
	LE Low Duty Cycle Directed Advertising
	LE L2CAP Connection Oriented Channels
	Train Nudging & Interlaced Scan BT4.2 ESR08 Compliance
	LE Secure Connection- Basic/Full
	LE Privacy 1.2 –Link Layer Privacy
	LE Privacy 1.2 –Extended Scanner Filter Policies
	LE Data Packet Length Extension
	FAX Profile (FAX)
	Basic Imaging Profile (BIP)2
	Headset Profile (HSP)
	Hands Free Profile (HFP) Advanced Audio Distribution Profile (A2DP)
	חטימוונכט אטטוט טוסנווטטוו דו טוונע (אבטד)

Realtek 802.11a/b/g/n/ac (1x1) WiFi and Bluetooth® 4.2 Combo	
Wireless LAN Standards	IEEE 802.11a
	IEEE 802.11b
	IEEE 802.11g
	IEEE 802.11n
	IEEE 802.11ac
	IEEE 802.11d
	IEEE 802.11e
	IEEE 802.11h



	IEEE 802.11i
	IEEE 802.11k
	IEEE 802.11r
Interoperability	IEEE 802.11v Wi-Fi certified
Frequency Band	802.11b/g/n
	• 2.402 – 2.482 GHz
	802.11a/n/ac
	• 4.9 – 4.95 GHz (Japan)
	• 5.15 – 5.25 GHz
	• 5.25 – 5.35 GHz
	• 5.47 – 5.725 GHz
Data Datas	• 5.825 – 5.850 GHz
Data Rates	• 802.11b: 1, 2, 5.5, 11 Mbps
	• 802.11g: 6, 9, 12, 18, 24, 36, 48, 54 Mbps
	• 802.11a: 6, 9, 12, 18, 24, 36, 48, 54 Mbps
	• 802.11n: MCS 0 ~ MCS 15, (20MHz, and 40MHz)
	• 802.11ac : MCS0 ~ MCS9, (1SS, and 2SS) (20MHz, 40MHz, and 80MHz)
Modulation	Direct Sequence Spread Spectrum
<b>a</b> 1	BPSK, QPSK, CCK, 16-QAM, 64-QAM, 256-QAM
Security <sup>1</sup>	• IEEE and WiFi compliant 64 / 128 bit WEP encryption for a/b/g mode only
	AES-CCMP: 128 bit in hardware
	802.1x authentication
	WPA, WPA2: 802.1x. WPA-PSK, WPA2-PSK, TKIP, and AES.
	WPA2 certification
	• IEEE 802.11i
	• WAPI
Network Architecture	Ad-hoc (Peer to Peer)
Models	Infrastructure (Access Point Required)
Roaming	IEEE 802.11 compliant roaming between access points
Output Power <sup>2</sup>	• 802.11b : +14dBm minimum
	• 802.11g : +12dBm minimum
	• 802.11a : +12dBm minimum
	• 802.11n HT20(2.4GHz) : +12dBm minimum
	• 802.11n HT40(2.4GHz) : +12dBm minimum
	• 802.11n HT20(5GHz) : +10dBm minimum
	• 802.11n HT40(5GHz) : +10dBm minimum
<b>.</b>	802.11ac VHT80(5GHz) : +10dBm minimum
Power Consumption	Transmit mode2.0 W     Descrive mode
	Receive mode 1.6 W
	Idle mode (PSP) 180 mW (WLAN Associated)
	Idle mode 50 mW (WLAN unassociated)
	Connected Standby 10mW     Dadie disabled 9 mW
Dowor Management	Radio disabled 8 mW      ACDL and BCL Express compliant power management
Power Management	ACPI and PCI Express compliant power management
Dessiver Constitutes	802.11 compliant power saving mode
Receiver Sensitivity <sup>3</sup>	802.11b, 1Mbps : -93.5dBm maximum
	802.11b, 11Mbps : -84dBm maximum
	802.11a/g, 6Mbps : -86dBm maximum
	802.11a/g, 54Mbps : -72dBm maximum
	802.11n, MCS07 : -67dBm maximum
	802.11n, MCS15 : -64dBm maximum
	802.11ac, MCS0 : -84dBm maximum
	802.11ac, MCS9 : -59dBm maximum
Antenna type	High efficiency antenna.



	Ono omboddod du	al band 2 4/5 GHz antonna is provided to the card to support WI AN	
	One embedded dual band 2.4/5 GHz antenna is provided to the card to support WLAN communications and Bluetooth communications		
Form Factor	PCI-Express M.2 MiniCard		
Dimensions	Type 2230 : 2.3 x 2		
Weight	Type 2230 : 2.8q		
Operating Voltage	3.3v +/- 9%		
Temperature	Operating 14° to 158° F (–10° to 70° C)		
	Non-operating	-40° to 176° F (-40° to 80° C)	
Humidity	Operating	10% to 90% (non-condensing)	
-	Non-operating	5% to 95% (non-condensing)	
Altitude	Operating	0 to 10,000 ft (3,048 m)	
	Non-operating	0 to 50,000 ft (15,240 m)	
HP Integrated Module with Blue	tooth <sup>®</sup> 4.0/4.1/4.2	Wireless Technology	
Bluetooth <sup>®</sup> Specification	4.0/4.1/4.2 Complia	ant	
Frequency Band	2402 to 2480 MHz		
Number of Available Channels	Legacy : 0~79 (1 Mł	Hz/CH)	
	BLE : 0~39 (2 MHz/(		
Data Rates and Throughput	Legacy : 3 Mbps dat	a rate; throughput up to 2.17 Mbps	
		ate; throughput up to 0.2 Mbps	
		us Connection Oriented links up to 3, 64 kbps, voice channels	
		ous Connection Less links 2178.1 kbps/177.1 kbps asymmetric (3-DH5) or	
	864 kbps symmetri		
Transmit Power	The Bluetooth® component shall operate as a Class II Bluetooth® device with a maximum		
		4 dBm for BR and EDR.	
Power Consumption	Peak (Tx) 330 mW		
	Peak (Rx) 230 mW		
	Selective Suspend	17 mW	
Electrical Interface	USB 2.0 compliant		
Bluetooth <sup>®</sup> Software Supported	Microsoft Windows Bluetooth® Software		
Link Topology			
Power Management	Microsoft Windows ACPI, and USB Bus Support		
Certifications	ETS 300 328, ETS 300 826		
	Low Voltage Directi		
	UL, CSA, and CE Mar		
Bluetooth Profiles Supported	BT4.1-ESR 5/6/7 Co		
	LE Link Layer Ping		
	LE Dual Mode		
	LE Link Layer		
	LE Low Duty Cycle [	Directed Advertising	
	LE L2CAP Connectio	on Oriented Channels	
	Train Nudging & Int		
	BT4.2 ESR08 Comp		
	LE Secure Connection- Basic/Full		
	LE Privacy 1.2 –Link		
		ended Scanner Filter Policies	
	LE Data Packet Length Extension		
	FAX Profile (FAX)		
	Basic Imaging Profi Headset Profile (HS		
	Hands Free Profile (HS		
		tribution Profile (A2DP)	
	riavancea Audio Dis		



# I/O DEVICES

HP Con	ferencing Keyboard		
1.	Function Keys	6.	End/Decline a Call
2.	F11 Lync or Skype for Business Contact list[1]	7.	Answer a Call
3.	F12 Lync or Skype for Business Calendar[2]	8.	Microphone Mute
4. Share Screen		9.	Volume Up/Down
5. Stop Webcam		10.	Audio Mute
	oft Lync 2013, or Skype for Business, or Microsoft Outlook 2013 Contac oft Lync 2013, or Skype for Business, or Microsoft Outlook 2013 Calend		

HP USB Premium Keyboar	d			
Physical Characteristics	Keys	104, 105 layout (depending upon country)		
	Dimensions (L x W x H)	17.04 x 5.55 x 0.52 in (433 x 141 x13.2 mm)		
	Weight	1.54 lb. (698g)		
	Operating voltage	5 VDC, +/-5%		
	Power consumption	35mA (All LED on)		
Electrical	System interface	USB Type A plug connector		
Electricat	ESD	Contact Discharge: 8 KV Air Discharge: 15 KV		
	EMI - RFI	Conforms to FCC rules for a Class B computing device		
	Microsoft <sup>®</sup> PC 99 - 2001	Functionally compliant		
	Keycaps	Low-profile design		
	Switch actuation	60±10g nominal peak force with tactile feedback		
	Switch life	10 million keystrokes (Life tester)		
Mechanical	Switch type	Contamination-resistant switch membrane		
	Key-leveling mechanisms	For all double-wide and greater-length keys		
	Cable length	6 ft. (1.8 m)		
	Microsoft PC 99 - 2001	Mechanically compliant		
	Acoustics	43-dBA maximum sound pressure level		
	Operating temperature	50° to 122° F (10° to 50° C)		
	Non-operating temperature	-22° to 140° F (-30° to 60° C)		
	Operating humidity	10% to 90% (non-condensing at ambient)		
	Non-operating humidity	20% to 80% (non-condensing at ambient)		
Environmental	Operating shock	40 g, six surfaces		
	Non-operating shock	80 g, six surfaces		
	Operating vibration	2-g peak acceleration		
	Non-operating vibration	4-g peak acceleration		
	Drop (out of box)	26 in (66 cm) on carpet, six-drop sequence		
	Drop (in box)	30 in (76.2 cm) on concrete, 16-drop sequence		
Approvals	UL, FCC, CE Mark, TUV GS, VCCI, BSMI, C-Tick, KC			
Ergonomic compliance	TUVGS	TUVGS		
Kit contents	Keyboard, QSP			
Warranty Card	Product Notice			



Skylab USB Wired Keyboa	rd		
	Keys	104, 105, 106, 107, 109 layout (depending upon country)	
Physical Characteristics	Dimensions (L x W x H)	171.97 x 68.35 x 8.27 in (436.8± 1.5 x 137.6± 1.0 x 21.0± 1.0 cm)	
	Weight	1.32 lb. (0.6± 0.08 kg)	
	Operating voltage	4.4-5.25VDC	
	Power consumption	50-mA maximum (with 5 VDC power supplied and three LEDs ON)	
Electrical	System interface	USB	
	ESD	Contact Discharge: 2, 4,6,8KV Air Discharge: 2, 4, 8,10,12.5KV	
	EMI - RFI	Conforms to FCC rules for a Class B computing device	
	Keycaps	Low-profile design	
	Switch actuation	60±10g nominal peak force with tactile feedback	
	Switch life	10 million keystrokes (Life tester)	
Mechanical	Switch type	Contamination-resistant switch membrane	
	Key-leveling mechanisms	For all double-wide and greater-length keys	
	Cable length	6 ft. (1.8 m)	
	Microsoft PC 99 - 2001	Mechanically compliant	
	Acoustics	43-dBA maximum sound pressure level	
	Operating temperature	50° to 122° F (10° to 50° C)	
	Non-operating temperature	Minus 30 degrees to 60 degrees Celsius	
	Operating humidity	10% to 90% (non-condensing at ambient)	
	Non-operating humidity	20% to 80% (non-condensing at ambient)	
Environmental	Operating shock	40 g, six surfaces	
	Non-operating shock	80 g, six surfaces	
	Operating vibration	2-g peak acceleration	
	Non-operating vibration	4-g peak acceleration	
	Drop (out of box)	26 in (66 cm) on carpet, six-drop sequence	
	Drop (in box)	30 in (76.2 cm) on concrete, 16-drop sequence	
Approvals	UL, FCC, CE Mark, TUV GS, VCCI	UL, FCC, CE Mark, TUV GS, VCCI, BSMI, C-Tick, KC	
Ergonomic compliance	ANSI HFS 100, ISO 9241-4, and	I TUVGS	
Kit contents	Keyboard, Installation Guide, V	Keyboard, Installation Guide, Warranty card, Safety and Comfort Guide	

HP USB Premium Mouse	
<b>Dimensions</b> (H x L x W)	4.21 x 2.64 x 1.52 in (107 x 67 x 38.7 mmm)



Weight	0.19lb (90g)	
Environmental	Operating temperature	50° to 122°F (10° to 50° C)
	Non-operating temperature	-22° to 140°F (-30° to 60° C)
	Operating humidity	10% to 90% (non-condensing at ambient)
	Non-operating humidity	20% to 80% (non-condensing at ambient)
	Operating shock	50 g, 6 surfaces
	Non-operating shock	80 g, 6 surfaces
	Operating vibration	2 g peak acceleration
	Non-operating vibration	4 g peak acceleration
Electrical	Operating voltage	5 VDC, +/-5%
	Power consumption	12mA
Mechanical	Connector	USB 2.0
	Туре	3D mouse (3 keys and wheel)
	Resolution	800, 1200, 1600 DPI
	Sensor	Pixart PAN3606DL
Tracking speed	Tracking acceleration	8G(max), 1G=9.8m/s2
	Cable length	6 ft. (1.8 m)
	Color	Jack Black
Regulatory approvals	Compliant	UL, FCC, CE Mark, TUV GS, VCCI, BSMI, C-Tick, KC

HP USB Mouse			
<b>Dimensions</b> (H x L x W)	37mm x 115mm x ccc	ccccc62.9mm	
Weight	90 +10g/- 5 g	90 +10g/- 5 g	
Color	Black	Black	
Connector	USB	USB	
	Resolution	800 DPI sensitivity	
Mechanical	Buttons	Two primary buttons and clickable scroll wheel	



Technical Specifications – Audio/Multimeda

## AUDIO/MULTIMEDIA

#### HP EliteDesk 800 G5 Tower Business PC

Туре	Integrated
HD Stereo Codec	Conexant CX20632
Audio I/O Ports	Front: 1 - Headset connector supports a CTIA style headset and is re-taskable as a Line-in, Line- out, Microphone-in or Headphone-out port 1 - Headphone port Rear: 1 - Line-out 1 - Line-in which is retaskable as a Microphone Input All ports are 3.5mm and support stereo
Internal Speaker Amplifier	2W class D mono amplifier for the internal speaker only. External speakers must be powered
Multi-streaming Capable	Playback multi-streaming can be enabled in the audio control panel to allow independent audio streams to be sent to/from the front and rear jacks or integrated speaker.
Sampling	Independent sampling rates for DAC's and ADC's; supports resolutions from 16 to 24-bit; 44.1 kHz to 192 kHz for DAC and 44.1 kHz to 96 kHz for ADC
Wavetable Syntheses	Yes - Uses OS soft wavetable
Analog Audio	Yes
# of Channels on Line-Out	Stereo (Left & Right channels)
Internal Speaker	Yes

#### HP EliteDesk 800 G5 Small Form Factor Business PC

Туре	Integrated
HD Stereo Codec	Conexant CX20632
Audio I/O Ports	Front: 1 - Headset connector supports a CTIA style headset and is re-taskable as a Line-in, Line- out, Microphone-in or Headphone-out port 1 - Headphone port Rear: 1 - Line-out 1 - Line-in which is retaskable as a Microphone Input All ports are 3.5mm and support stereo
Internal Speaker Amplifier	2W class D mono amplifier for the internal speaker only. External speakers must be powered
Multi-streaming Capable	Playback multi-streaming can be enabled in the audio control panel to allow independent audio streams to be sent to/from the front and rear jacks or integrated speaker.
Sampling	Independent sampling rates for DAC's and ADC's; supports resolutions from 16 to 24-bit; 44.1 kHz to 192 kHz for DAC and 44.1 kHz to 96 kHz for ADC
Wavetable Syntheses	Yes - Uses OS soft wavetable
Analog Audio	Yes
# of Channels on Line-Out	Stereo (Left & Right channels)
Internal Speaker	Yes



# Technical Specifications – Audio/Multimeda

#### HP EliteDesk 800 G5 Desktop Mini Business PC

Integrated
Conexant CX20632
Front: 1 - Headset connector supports a CTIA style headset and is re-taskable as a Line-in, Line- out, Microphone-in or Headphone-out port 1 - Headphone port
2W class D mono amplifier for the internal speaker only. External speakers must be powered
Playback multi-streaming can be enabled in the audio control panel to allow independent audio streams to be sent to/from the front and rear jacks or integrated speaker.
Independent sampling rates for DAC's and ADC's; supports resolutions from 16 to 24-bit; 44.1 kHz to 192 kHz for DAC and 44.1 kHz to 96 kHz for ADC
Yes - Uses OS soft wavetable
Yes
Stereo (Left & Right channels)
Yes

#### HP EliteOne 800 G5 23.8-in All-in-One Bang & Olufcon Audio

Bang & Olufsen Audio	
Туре	Integrated
HD Stereo Codec	Conexant CX5001
	Side headset connector supports a CTIA style headset and is re-taskable as a Line-in, Line-out, Microphone-in or Headphone-out port
	Side headphone connector supports a headphone connections
Audio I/O Ports	Rear line out connector
AUUIO I/O POILS	All ports are 3.5mm and support stereo
Internal Speaker Amplifier	2W per channel class D stereo amplifier for the internal speakers only
Multi-streaming Capable	Playback multi-streaming can be enabled in the audio control panel to allow independent audio streams to be sent to/from the front and rear jacks or integrated speakers.
Sampling	Independent sampling rates for DAC's and ADC's; supports resolutions from 16 to 24-bit; 44.1 kHz to 192 kHz for DAC and 44.1 kHz to 96 kHz for ADC
Wavetable Syntheses	Yes – Uses OS soft wavetable
Analog Audio	Yes
# of Channels on Line-Out	Stereo (Left & Right channels)
Internal Speaker	Yes - Stereo

Technical Specifications – Integrated Webcam and Microphone

## **INTEGRATED WEBCAM AND MICROPHONE**

Integrated Webcam and Microphone

Optional integrated 2 MP Full HD RGB webcam & microphone; maximum resolution of 1920 x 1080 Optional integrated 2 MP Full HD RGB dual-facing webcam with IR sensor (user-facing) & microphone; maximum resolution of 1920 x 1080

NOTE: All HP devices which carry the Bang & Olufsen brand are custom-tuned with Bang & Olufsen's acoustical engineers for precise sound experience in business use.

#### INTEGRATED FINGERPRINT SENSOR

Sensor type: Touch Fingerprint matching: Performed on device Anti-Spoofing: Yes Windows Hello Support: Yes Encryption: On sensor FIPS Compliant: No



Technical Specifications – Power

## POWER

# HP EliteDesk 800 G5 Tower Business PC

#### **Unit Environment and Operating Conditions**

Temperature Range	Operating: 5°C ~45°C Non-Operating: -40°C ~66°C
Relative Humidity	Operating 5% to 90% relative humidity at max inlet temperature Non-Operating 5% to 90% relative humidity at max inlet temperature
Maximum Altitude (unpressurized)	Operating: 5000m Non-operating: 50,000 ft. (15240 m)

# HP EliteDesk 800 G5 SFF Business PC

#### **Unit Environment and Operating Conditions**

Temperature Range	Operating: 5°C ~45°C Non-Operating: -40°C ~66°C
Relative Humidity	Operating 5% to 90% relative humidity at max inlet temperature Non-Operating 5% to 90% relative humidity at max inlet temperature
Maximum Altitude (unpressurized)	Operating: 5000m Non-operating: 50,000 ft. (15240 m)

## HP EliteDesk 800 G5 Desktop Mini Business PC (35W)

#### **Unit Environment and Operating Conditions**

Temperature Range	Operating: 5°C ~35°C Non-Operating: -40°C ~66°C
Relative Humidity	Operating 5% to 90% relative humidity at max inlet temperature Non-Operating 5% to 90% relative humidity at max inlet temperature
Maximum Altitude	Operating: 5000m
(unpressurized)	Non-operating: 50,000 ft. (15240 m)

#### HP EliteDesk 800 G5 Desktop Mini Business PC (65W)

#### **Unit Environment and Operating Conditions**

Temperature Range	Operating: 5°C ~35°C Non-Operating: -40°C ~66°C
Relative Humidity	Operating 5% to 90% relative humidity at max inlet temperature Non-Operating 5% to 90% relative humidity at max inlet temperature
Maximum Altitude (unpressurized)	Operating: 5000m Non-operating: 50,000 ft. (15240 m)

## HP EliteDesk 800 G5 Desktop Mini Business PC (95W) Unit Environment and Operating Conditions

Temperature Range	Operating: 5°C ~35°C Non-Operating: -40°C ~66°C
Relative Humidity	Operating 5% to 90% relative humidity at max inlet temperature Non-Operating 5% to 90% relative humidity at max inlet temperature
Maximum Altitude (unpressurized)	Operating: 5000m Non-operating: 50,000 ft. (15240 m)



# Technical Specifications – Power

#### HP EliteOne 800 G5 23.8-in All-in-One

#### **Unit Environment and Operating Conditions**

Temperature Range	Operating: 5°C ~45°C Non-Operating: -40°C ~66°C
Relative Humidity	Operating 5% to 90% relative humidity at max inlet temperature Non-Operating 5% to 90% relative humidity at max inlet temperature
Maximum Altitude (unpressurized)	Operating: 5000m Non-operating: 50,000 ft. (15240 m)

	DM	SFF	TWR	AiO
External Power Supplies	65W EPS, 88% average efficiency at 115V & 89% at 230Vac 90W EPS, 88% average efficiency at 115V & 89% at 230Vac 150W EPS, 88% average efficiency at 115V & 89% at 230Vac	N/A	N/A	N/A
80 PLUS Gold	N/A	N/A	500W active PFC / 80 PLUS Gold 87/90/87% efficient at 20/50/100% load (115V)	180W active PFC / 80 PLUS Gold* 87/90/87% efficient at 20/50/100% load (115V) *Available on models with integrated graphics
80 PLUS Platinum		250W active PFC / 80 PLUS Platinum 90/92/89% efficient at 20/50/100% load (115V) 91/93/90% efficient at 20/50/100% load (230V)	250W active PFC / 80 PLUS Platinum 90/92/89% efficient at 20/50/100% load (115V) 91/93/90% efficient at 20/50/100% load (230V)	210W active PFC / 80 PLUS Platinum* 90/92/89% efficient at 20/50/100% load (115V) 91/93/90% efficient at 20/50/100% load (230V) *Available on models with discrete graphics
Operating Voltage Range	90Vac~264Vac	90Vac~264Vac	90Vac~264Vac	90Vac~264Vac
Rated Voltage Range	100Vac~240Vac	100Vac~240Vac	100Vac~240Vac	100Vac~240Vac
Rated Line Frequency	50HZ~60HZ	50HZ~60HZ	50HZ~60HZ	50HZ~60HZ
Operating Line Frequency	47HZ~63HZ	47HZ~63HZ	47HZ~63HZ	47HZ~63HZ
Rated Input Current	65W≦1.6A 90W≦1.2A 150W≦2.2A	250W≦3A	500W≦6A 250W≦3A	210W≦3A 180W≦2.5A
Rated Input Current with Energy Efficient* Power Supply	65W≦1.6A 90W≦1.2A 150W≦2.2A	250W≦3A	500W≦6A 250W≦3A	210W≦3A 180W≦2.5A
DC Output	+19.5VV	+12V	+12V	+12V

SFF

TWR



# Technical Specifications – Power

2102)microamps of leakage current at 120 Vac with the ground wire disconnected, as required for Non-patient Electrical Appliances and Equipment used in a patient care facility or that contact patients in normal use. Per section 10.3.5.1.microamps of leakage current at 120 Vac with the ground wire disconnected, as required for Non-patient Electrical Appliances and Equipment used in a patient care facility or that contact patients in normal use. Per section 10.3.5.1.microamps of leakage current at 120 Vac with the ground wire disconnected, as required for Non-patient Electrical Appliances and Equipment used in a patient care facility or that contact patients in normal use. Per section 10.3.5.1.microamps of leakage current at 120 Vac with that contact patients in normal use. Per section 10.3.5.1.microamps of leakage current at 120 Vac with that contact patients in normal use. Per section 10.3.5.1.microamps of leakage current at 120 Vac with the ground wire intact with normal polarity, as required for Non-patient Electrical Appliances and Equipment used in a patient care facility or that contact patients in normal use. Per section 10.3.5.1.microamps of leakage current at 120 Vac with with normal polarity, as required for Non-patient the ground wire intact with normal polarity, as required for Non-patient the ground wire intact that contact patients in normal use. Per section 10.3.5.1.microamps of leakage current at 120 Vac with with normal polarity, as required for Non-patient the ground wire intact that contact patients in normal use. Per section 10.3.5.1.microamps of leakage current at 120 Vac with with normal polarity, as required for Non-patient <th></th> <th></th> <th></th> <th></th> <th></th>					
Current at 120 Vac with the ground wire disconnected, as required for Non-patient 			Less than 500	Less than 500	Less than 500
the ground wire disconnected, as required for Non-patient Electrical Appliances and Equipment used in a patient care facility or that contact patients in normal use. Per section 10.3.5.1.the ground wire disconnected, as required for Non-patient Electrical Appliances and Equipment used in a patient care facility or that contact patients in normal use. Per section 10.3.5.1.the ground wire disconnected, as required for Non-patient Electrical Appliances and Equipment used in a patient care facility or that contact patients in normal use. Per section 10.3.5.1.the ground wire disconnected, as required for Non-patient Less than 100 microamps of leakage current at 120 Vac with the ground wire intact with normal polarity, as required for Non-patient Electrical Appliances and Equipment used in a patient care facility or that contact patients in normal use. Per section 10.3.5.1.the ground wire that contact patients in normal use. Per section 10.3.5.1.the ground wire intact with normal polarity, as required for Non-patient Electrical Appliances and Equipment used in a patient care facility or that contact patients in normal use. Per section 10.3.5.1.the ground wire intact with normal polarity, as required for Non-patient Electrical Appliances and Equipment used in a patient care facility or that contact patients in normal use. Per section 10.3.5.1.the so ond that contact patients in normal use. Per section 10.3.5.1.the ground wire intact trequired for Non-patient Electrical Appliances and Equipment used in a patient care facility or that contact patients in normal use. Per section 10.3.5.1.the groune wire intact trequired for Non-patient Electrical Applianc	2102)				
disconnected, as required for Non-patient Electrical Appliances and Equipment used in a patient care facility or that contact patients in normal use. Per section 10.3.5.1.disconnected, as required for Non-patient Electrical Appliances and Equipment used in a patient care facility or that contact patients in normal use. Per section 10.3.5.1.disconnected, as required for Non-patient Electrical Appliances and Equipment used in a patient care facility or that contact patients in normal use. Per section 10.3.5.1.disconnected, as required for Non-patient Electrical Appliances and Equipment used in a patient care facility or that contact patients in normal use. Per section 10.3.5.1.disconnected, as required for Non-patient Electrical Appliances and Equipment used in a patient care facility or that contact patients in normal use. Per section 10.3.5.1.disconnected, as required for Non-patient in the ground wire intact with normal polarity, as required for Non-patient Electrical Appliances and Equipment used in a patient care facility or that contact patients in normal use. Per section 10.3.5.1.disconnected, as required for Non-patient Electrical Appliances and Equipment used in a patient care facility or that contact patients in normal use. Per section 10.3.5.1.disconnected, as required for Non-patient Electrical Appliances and Equipment used in a patient care facility or that contact patients in normal use. Per section 10.3.5.1.disconnected, as required for Non-patient Electrical Appliances and Equipment used in a patient care facility or that contact patients in normal use. Per section 10.3.5.1.disconnected, as required for Non-patient Electrical Appliance					
required for Non-patient Electrical Appliances and Equipment used in patient care facility or that contact patients in normal use. Per section 10.3.5.1. Less than 100 microamps of leakage current at 120 Vac with the ground wire intact with normal polarity, as required for Non-patient the ground wire intact with normal polarity, as required for Non-patient the ground wire intact with normal polarity, as and Equipment used in a patient care facility or that contact patients in normal use. Per section 10.3.5.1. Less than 100 microamps of leakage current at 120 Vac with the ground wire intact with normal polarity, as required for Non-patient Electrical Appliances and Equipment used in a patient care facility or that contact patients in normal use. Per section 10.3.5.1. Less than 100 microamps of leakage current at 120 Vac with the ground wire intact with normal polarity, as required for Non-patient Electrical Appliances and Equipment used in a patient care facility or that contact patients in normal use. Per section 10.3.5.1.required for Non-patient equired for Non-patient electrical Appl		5	2	3	
Electrical Appliances and Equipment used in a patient care facility or that contact patients in normal use. Per section 10.3.5.1.Electrical Appliances and Equipment used in a patient care facility or that contact patients in normal use. Per section 10.3.5.1.Electrical Appliances and Equipment used in a patient care facility or that contact patients in normal use. Per section 10.3.5.1.Electrical Appliances and Equipment used in a patient care facility or normal use. Per section 10.3.5.1.Electrical Appliances and Equipment used in a patient care facility or normal use. Per section 10.3.5.1.Electrical Appliances and Equipment used in a patient care facility or microamps of leakage current at 120 Vac with the ground wire intact with normal polarity, as required for Non-patient Electrical Appliances and Equipment used in a patient care facility or that contact patients in normal use. Per section 10.3.5.1.Electrical Appliances and Equipment used in a patient care facility or that contact patients in normal use. Per section 10.3.5.1.Electrical Appliances and Equipment used in a patient care facility or that contact patients in normal use. Per section 10.3.5.1.Electrical Appliances and Equipment used in a patient care facility or that contact patients in normal use. Per section 10.3.5.1.Electrical Appliances and Equipment used in a patient care facility or that contact patients in normal use. Per section 10.3.5.1.Electrical Appliances and Equipment used in a patient care facility or that contact patients in normal use. Per section 10.3.5.1.Electrical Appliances and Equipment used in a patient care facility or that contact patients in normal use. Per s		-	-	-	-
and Equipment used in a patient care facility or that contact patients in normal use. Per section 10.3.5.1. Less than 100 microamps of leakage current at 120 Vac with the ground wire intact with normal polarity, as required for Non-patient Electrical Appliances and Equipment used in a patient care facility or that contact patients in normal use. Per section 10.3.5.1. Less than 100 microamps of leakage current at 120 Vac with the ground wire intact with normal polarity, as required for Non-patient Electrical Appliances and Equipment used in a patient care facility or that contact patients in normal use. Per section 10.3.5.1.and Equipment used in a patient care facility or that contact patients in normal use. Per section 10.3.5.1.Appliances and Equipment used in a patient care facility or that contact patients in normal use. Per section 10.3.5.1.Appliances and Equipment used in a patient care facility or that contact patients in normal use. Per section 10.3.5.1.Appliances and Equipment used in a patient care facility or that contact patients in normal use. Per section 10.3.5.1.Appliances and Equipment used in a patient care facility or that contact patients in normal use. Per section 10.3.5.1.Appliances and Equipment used in a patient care facility or that contact patients in normal use. Per section 10.3.5.1.Appliances and Equipment used in a patient care facility or that contact patients in normal use. Per section 10.3.5.1.Appliances and Equipment used in a patient care facility or that contact patients in normal use. Per section 10.3.5.1.Appliances and Equipment used in a patient care facility or that contact patients in normal use. Per					
patient care facility or that contact patients in normal use. Per section 10.3.5.1. Less than 100 microamps of leakage current at 120 Vac with the ground wire intact with normal polarity, as required for Non-patient Electrical Appliances and Equipment used in a patient care facility or that contact patients in normal use. Per section 10.3.5.1. Less than 100 microamps of leakage current at 120 Vac with the ground wire intact with normal polarity, as required for Non-patient Electrical Appliances and Equipment used in a patient care facility or that contact patients in normal use. Per section 10.3.5.1. Less than 100 microamps of leakage current at 120 Vac with the ground wire intact with normal polarity, as required for Non-patient Electrical Appliances and Equipment used in a patient care facility or that contact patients in normal use. Per section 10.3.5.1.patient care facility or that contact patients in normal use. Per section and Equipment used in a patient care facility or that contact patients in normal use. Per section 10.3.5.1.patient care facility or that contact patients in normal use. Per section 10.3.5.1.Equipment used in a patient care facility or that contact patients in normal use. Per section 10.3.5.1.Power Supply FanN/A70mm variable speed70mm variable speedN/APower Cord length6.0 ft. (1.83 m)6.0 ft. (1.83 m)6.0 ft. (1.83 m)6.0 ft. (1.83 m)Bitternal Power AdapterExternal power supplyInternal power supplyInternal power supplyDimensions650%: 113.5mm x 55mm x 30mm 150W: 130mm x 80mm x 40mm165mm x 95mm x 73mm500W: 165mm x 95mm x 73mm <th></th> <th>Electrical Appliances</th> <th>Electrical Appliances</th> <th>Electrical Appliances</th> <th>patient Electrical</th>		Electrical Appliances	Electrical Appliances	Electrical Appliances	patient Electrical
that contact patients in normal use. Per section 10.3.5.1. Less than 100 microamps of leakage current at 120 Vac with the ground wire intact with normal polarity, as required for Non-patient Electrical Appliances and Equipment used in a patient care facility or that contact patients in normal use. Per section 10.3.5.1. Less than 100 microamps of leakage current at 120 Vac with the ground wire intact with normal polarity, as required for Non-patient Electrical Appliances and Equipment used in a patient care facility or that contact patients in normal use. Per section 10.3.5.1.that contact patients in normal use. Per section 10.3.5.1.patient care facility or that contact patients in normal use. Per section 10.3.5.1.Power Supply FanN/A70mm variable speed70mm variable speedN/APower Cord length6.0 ft. (1.83 m)6.0 ft. (1.83 m)6.0 ft. (1.83 m)6.0 ft. (1.83 m)External Power AdapterExternal power supplyInternal power supplyInternal power supplyInternal power supplyDimensions65W: 113.5mm x 55mm x 30mm 150W: 160mm x 80mm x 40mm165mm x 95mm x 73mm500W: 165mm x 95mm x 73mm500W: 165mm x 95mm x 73mm500W: 165mm x 95mm x 19.52mm					
normal use. Per section 10.3.5.1. Less than 100 microamps of leakage current at 120 Vac with the ground wire intact with normal polarity, as required for Non-patient Electrical Appliances and Equipment used in a patient care facility or that contact patients in normal use. Per section 10.3.5.1. Less than 100 microamps of leakage current at 120 Vac with the ground wire intact with normal polarity, as required for Non-patient Electrical Appliances and Equipment used in a patient care facility or that contact patients in normal use. Per section 10.3.5.1.normal use. Per section 10.3.5.1 Less than 100 microamps of leakage current at 120 Vac with the ground wire intact with normal polarity, as required for Non-patient Electrical Appliances and Equipment used in a patient care facility or that contact patients in normal use. Per section 10.3.5.1.normal use and Equipment used in a patient care facility or that contact patients in normal use. Per section 10.3.5.1.N/AN/APower Supply FanN/A70mm variable speed70mm variable speedN/APower Cord length6.0 ft. (1.83 m)6.0 ft. (1.83 m)6.0 ft. (1.83 m)6.0 ft. (1.83 m)External Power AdapterExternal power supplyInternal power supplyInternal power supplyInternal power supplyDimensions65W: 113.5mm x 55mm x 30mm n 50W: 132mm x 57mm x 30mm 150W: 160mm x 80mm x 40mm165mm x 95mm x 73mm500W: 165mm x 95mm x 73mm500W: 165mm x 95mm x 73mm135mm x 100mm x 19.52mm		patient care facility or	patient care facility or	patient care facility or	Equipment used in a
10.3.5.1. Less than 100 microamps of leakage current at 120 Vac with the ground wire intact with normal polarity, as required for Non-patient Electrical Appliances and Equipment used in a patient care facility or that contact patients in normal use. Per section10.3.5.1. Less than 100 microamps of leakage current at 120 Vac with the ground wire intact with normal polarity, as required for Non-patient Electrical Appliances and Equipment used in a patient care facility or that contact patients in normal use. Per section 10.3.5.1.10.3.5.1. Less than 100 microamps of leakage current at 120 Vac with the ground wire intact with normal polarity, as required for Non-patient Electrical Appliances and Equipment used in a patient care facility or that contact patients in normal use. Per section 10.3.5.1.10.3.5.1.normal use. Per section patient Electrical Appliances and Equipment used in a patient care facility or that contact patients in normal use. Per section 10.3.5.1.normal use. Per section normal use. Per section normal use. Per section 10.3.5.1.Power Supply FanN/A70mm variable speed70mm variable speedN/APower cord length6.0 ft. (1.83 m)6.0 ft. (1.83 m)6.0 ft. (1.83 m)6.0 ft. (1.83 m)6.0 ft. (1.83 m)External Power AdapterExternal power supplyInternal power supplyInternal power supplyInternal power supplyDimensions65W: 113.5mm x 55mm x 30mm 150W: 160mm x 80mm x 40mm16Smm x 95mm x 73mm500W: 165mm x 135mm x 100mm x 135mm135mm x 100mm x 135mm		that contact patients in	that contact patients in	that contact patients in	patient care facility or
Less than 100 microamps of leakage current at 120 Vac with the ground wire intact with normal polarity, as required for Non-patient Electrical Appliances and Equipment used in a patient care facility or that contact patients in normal use. Per section 10.3.5.1.Less than 100 microamps of leakage current at 120 Vac with the ground wire intact with normal polarity, as required for Non-patient Electrical Appliances and Equipment used in a patient care facility or that contact patients in normal use. Per section 10.3.5.1.Less than 100 microamps of leakage current at 120 Vac with the ground wire intact with normal polarity, as required for Non-patient Electrical Appliances and Equipment used in a patient care facility or that contact patients in normal use. Per section 10.3.5.1.Less than 100 microamps of leakage current at 120 Vac with the ground wire intact with normal polarity, as required for Non-patient Electrical Appliances and Equipment used in a patient care facility or that contact patients in normal use. Per section 10.3.5.1.Less than 100 microamps of leakage current at 120 Vac with the ground wire intact with normal polarity, as required for Non-patient Electrical Appliances and Equipment used in a patient care facility or that contact patients in normal use. Per section 10.3.5.1.Less than 100 microamps of leakage current at 120 Vac with the ground wire intact with normal polarity, as required for Non-patient tace facility or that contact patients in normal use. Per section 10.3.5.1.Less than 100 microamps of leakage current at 120 Vac with the ground wire intact with normal polarity, as required for Non-patient section 10.3.5.1.Less than 100 microamp		normal use. Per section	normal use. Per section	normal use. Per section	that contact patients in
microamps of leakage current at 120 Vac with the ground wire intact with normal polarity, as required for Non-patient Electrical Appliances and Equipment used in a patient care facility or that contact patients in normal use. Per section 10.3.5.1.microamps of leakage current at 120 Vac with the ground wire intact with normal polarity, as required for Non-patient Electrical Appliances and Equipment used in a patient care facility or that contact patients in normal use. Per section 10.3.5.1.microamps of leakage current at 120 Vac with the ground wire intact with normal polarity, as required for Non-patient Electrical Appliances and Equipment used in a patient care facility or that contact patients in normal use. Per section 10.3.5.1.microamps of leakage current at 120 Vac with the ground wire intact with normal polarity, as required for Non-patient Electrical Appliances and Equipment used in a patient care facility or that contact patients in normal use. Per section 10.3.5.1.Less than 100 microamps of leakage current at 120 Vac with the ground wire intact with normal polarity, as required for Non-patient Electrical Appliances and Equipment used in a patient care facility or that contact patients in normal use. Per section 10.3.5.1.Less than 100 microamps of leakage current at 120 Vac with the ground wire intact with normal polarity, as required for Non-patient electrical Appliances and Equipment used in a patient care facility or that contact patients in normal use. Per section 10.3.5.1.Less than 100 microamps of leakage current at 120 Vac with that contact patients in normal use. Per section 10.3.5.1.Power cord length6.0 ft. (1.83 m)6.0 ft. (1.8		10.3.5.1.	10.3.5.1.	10.3.5.1.	normal use. Per section
current at 120 Vac with the ground wire intact with normal polarity, as required for Non-patient Electrical Appliances and Equipment used in a patient care facility or that contact patients in normal use. Per section 10.3.5.1.current at 120 Vac with the ground wire intact with normal polarity, as required for Non-patient Electrical Appliances and Equipment used in a patient care facility or that contact patients in normal use. Per section 10.3.5.1.microamps of leakage current at 120 Vac with the ground wire intact with normal polarity, as required for Non-patient Electrical Appliances and Equipment used in a patient care facility or that contact patients in normal use. Per section 10.3.5.1.microamps of leakage current at 120 Vac with the ground wire intact with normal polarity, as required for Non-patient Electrical Appliances and Equipment used in a patient care facility or that contact patients in normal use. Per section 10.3.5.1.microamps of leakage current at 120 Vac with the ground wire intact with normal polarity, as required for Non-patient Electrical Appliances and Equipment used in a patient care facility or that contact patients in normal use. Per section 10.3.5.1.Power Supply FanN/A70mm variable speed70mm variable speedN/APower Cord length6.0 ft. (1.83 m)6.0 ft. (1.83 m)6.0 ft. (1.83 m)6.0 ft. (1.83 m)External Power AdapterExternal power supplyInternal power supplyInternal power supplyDimensions65W: 113.5mm x 55mm x 30mm 150W: 160mm x 80mm x 40mm73mm50W: 165mm x 95mm x 73mm50W: 165mm x 95mm x 140mm x 73mmDimensions<		Less than 100	Less than 100	Less than 100	10.3.5.1.
the ground wire intact with normal polarity, as required for Non-patient Electrical Appliances and Equipment used in a patient care facility or that contact patients in normal use. Per section 10.3.5.1.the ground wire intact with normal polarity, as required for Non-patient Electrical Appliances and Equipment used in a patient care facility or that contact patients in normal use. Per section 10.3.5.1.the ground wire intact with normal polarity, as required for Non-patient Electrical Appliances and Equipment used in a patient care facility or that contact patients in normal use. Per section 10.3.5.1.the ground wire intact with normal polarity, as required for Non-patient patient care facility or that contact patients in normal use. Per section 10.3.5.1.the ground wire intact with normal polarity, as required for Non-patient patient care facility or that contact patients in normal use. Per section 10.3.5.1.the ground wire intact with normal polarity, as required for Non-patient patient care facility or that contact patients in normal use. Per section 10.3.5.1.the ground wire intact with normal polarity, as required for Non-patient patient care facility or that contact patients in normal use. Per section 10.3.5.1.the ground wire intact with normal polarity, as required for Non-patient patient care facility or that contact patients in normal use. Per section 10.3.5.1.the ground wire intact with normal polarity, as required for Non-patient patient care facility or that contact patients in normal use. Per section 10.3.5.1.the ground wire intact with normal polarity, as required for Non-patient patient care facility or that contact patients in ormal use. Per section <b< th=""><th></th><th>microamps of leakage</th><th>microamps of leakage</th><th>microamps of leakage</th><th>Less than 100</th></b<>		microamps of leakage	microamps of leakage	microamps of leakage	Less than 100
with normal polarity, as required for Non-patient Electrical Appliances and Equipment used in a patient care facility or that contact patients in normal use. Per section 10.3.5.1.with normal polarity, as required for Non-patient Electrical Appliances and Equipment used in a patient care facility or that contact patients in normal use. Per section 10.3.5.1.with normal polarity, as required for Non-patient Electrical Appliances and Equipment used in a patient care facility or that contact patients in normal use. Per section 10.3.5.1.with normal polarity, as required for Non-patient Electrical Appliances and Equipment used in a patient care facility or that contact patients in normal use. Per section 10.3.5.1.with normal use. Per section 10.3.5.1.Mathematical patient care facility or that contact patients 10.3.5.1.with norm		current at 120 Vac with	current at 120 Vac with	current at 120 Vac with	microamps of leakage
required for Non-patient Electrical Appliances and Equipment used in a patient care facility or that contact patients in normal use. Per sectionrequired for Non-patient Electrical Appliances and Equipment used in a patient care facility or that contact patients in normal use. Per sectionrequired for Non-patient Electrical Appliances and Equipment used in a patient care facility or that contact patients in normal use. Per sectionrequired for Non-patient Electrical Appliances and Equipment used in a patient care facility or that contact patients in normal use. Per sectionrequired for Non-patient Equipment used in a patient care facility or that contact patients in normal use. Per sectionwith normal polarity, as required for Non- patient care facility or that contact patients in normal use. Per sectionrequired for Non-patient Equipment used in a patient care facility or that contact patients in normal use. Per sectionwith normal polarity, as required for Non- patient care facility or that contact patients in normal use. Per section 10.3.5.1.with normal polarity, as required for Non- patient care facility or that contact patients in normal use. Per section 10.3.5.1.Power Supply FanN/A70mm variable speed70mm variable speedN/APower AdapterExternal power supplyInternal power supplyInternal power supplyInternal power supplyDimensions65W: 113.5mm x 55mm x 30mm 150W: 160mm x 80mm x x 40mm165mm x 95mm x 73mm500W: 165mm x 95mm x 73mm135mm x 100mm x 19.52mmDimensions65W: 1100mm x 80mm x x 40mm1000mm x 80mm x x 40mm1000mm x 10000000000		the ground wire intact	the ground wire intact	the ground wire intact	current at 120 Vac with
Electrical Appliances and Equipment used in a patient care facility or that contact patients in normal use. Per section 10.3.5.1.Electrical Appliances and Equipment used in a patient care facility or that contact patients in normal use. Per section 10.3.5.1.Electrical Appliances and Equipment used in a patient care facility or that contact patients in normal use. Per section 10.3.5.1.Electrical Appliances and Equipment used in a patient care facility or that contact patients in normal use. Per section 10.3.5.1.Electrical Appliances and Equipment used in a patient care facility or that contact patients in normal use. Per section 10.3.5.1.Electrical Appliances and Equipment used in a patient care facility or that contact patients in normal use. Per section 10.3.5.1.Electrical Appliances and Equipment used in a patient care facility or that contact patients in normal use. Per section 10.3.5.1.Electrical Appliances and Equipment used in a patient care facility or that contact patients in normal use. Per section 10.3.5.1.Electrical Appliances and Equipment used in a patient care facility or that contact patients in normal use. Per section 10.3.5.1.Power Supply FanN/A70mm variable speed70mm variable speedN/APower AdapterExternal power supplyInternal power supplyInternal power supplyDimensions65W: 113.5mm x 55mm 30mm 150W: 160mm x 80mm x 40mm165mm x 95mm x 73mm500W: 165mm x 95mm 73mmDimensions65W: 1100mm x 80mm x 40mm100mm x 73mm 250W: 165mm x 95mm 73mm100mm x 73mm 73mm		with normal polarity, as	with normal polarity, as	with normal polarity, as	the ground wire intact
and Equipment used in a patient care facility or that contact patients in normal use. Per section 10.3.5.1.and Equipment used in a patient care facility or that contact patients in normal use. Per section 10.3.5.1.and Equipment used in a patient care facility or that contact patients in normal use. Per section 10.3.5.1.and Equipment used in a patient care facility or that contact patients in normal use. Per section 10.3.5.1.and Equipment used in a patient care facility or that contact patients in normal use. Per section 10.3.5.1.patient care facility or that contact patients in normal use. Per section 10.3.5.1.patient care facility or that contact patients in normal use. Per section 10.3.5.1.patient care facility or that contact patients in normal use. Per section 10.3.5.1.patient care facility or that contact patients in normal use. Per section 10.3.5.1.patient care facility or that contact patients in normal use. Per section 10.3.5.1.patient care facility or that contact patients in normal use. Per section 10.3.5.1.patient care facility or that contact patients in normal use. Per section 10.3.5.1.patient care facility or that contact patients in normal use. Per section 10.3.5.1.patient care facility or that contact patients in normal use. Per section 10.3.5.1.patient care facility or that contact patients in normal use. Per section 10.3.5.1.patient care facility or that contact patients in normal use. Per section 10.3.5.1.patient care facility or that contact patients in normal use. Per section 10.3.5.1.patient care facility or that contact patients in patient care facility or that contact patients in normal		required for Non-patient	required for Non-patient	required for Non-patient	with normal polarity, as
patient care facility or that contact patients in normal use. Per section 10.3.5.1.patient care facility or that contact patients in normal use. Per section 10.3.5.1.patient care facility or that contact patients in normal use. Per section 10.3.5.1.Appliances and Equipment used in a patient care facility or that contact patients in normal use. Per section 10.3.5.1.Appliances and Equipment used in a patient care facility or that contact patients in normal use. Per section 10.3.5.1.Appliances and Equipment used in a patient care facility or that contact patients in normal use. Per section 10.3.5.1.Power Supply FanN/A70mm variable speed70mm variable speedN/APower cord length6.0 ft. (1.83 m)6.0 ft. (1.83 m)6.0 ft. (1.83 m)6.0 ft. (1.83 m)External Power AdapterExternal power supplyInternal power supplyInternal power supplyInternal power supplyDimensions65%: 113.5mm x 55mm x 30mm 150W: 160mm x 80mm x 40mm165mm x 95mm x 73mm500W: 165mm x 95mm x 250W: 165mm x 95mm x 73mm135mm x 100mm x 19.52mm		Electrical Appliances	Electrical Appliances	Electrical Appliances	required for Non-
that contact patients in normal use. Per section 10.3.5.1.that contact patients in normal use. Per section 10.3.5.1.that contact patients in normal use. Per section 10.3.5.1.Equipment used in a patient care facility or that contact patients in normal use. Per section 10.3.5.1.Equipment used in a patient care facility or that contact patients in normal use. Per section 10.3.5.1.Equipment used in a patient care facility or that contact patients in normal use. Per section 10.3.5.1.Equipment used in a patient care facility or that contact patients in normal use. Per section 10.3.5.1.Equipment used in a patient care facility or that contact patients in normal use. Per section 10.3.5.1.Equipment used in a patient care facility or that contact patients in normal use. Per section 10.3.5.1.Equipment used in a patient care facility or that contact patients in normal use. Per section 10.3.5.1.Equipment used in a patient care facility or that contact patients in normal use. Per section 10.3.5.1.Equipment used in a patient care facility or that contact patients in normal use. Per section 10.3.5.1.Equipment used in a patient care facility or that contact patients in normal use. Per section 10.3.5.1.Equipment used in a patient care facility or that contact patients in normal use. Per section 10.3.5.1.Equipment used in a patient care facility or that contact patients in normal use. Per section 10.3.5.1.Equipment used in a patient care facility or that contact patients in normal use. Per section 10.3.5.1.Power Cord length6.0 ft. (1.83 m)6.0 ft. (1.83 m)6.0 ft. (1.83 m)6.0 ft. (1.83 m)10 ft.		and Equipment used in a	and Equipment used in a	and Equipment used in a	patient Electrical
normal use. Per section 10.3.5.1.normal use. Per section 10.3.5.1.normal use. Per section 10.3.5.1.patient care facility or that contact patients in normal use. Per section 10.3.5.1.Power Supply FanN/A70mm variable speed70mm variable speedN/APower cord length6.0 ft. (1.83 m)6.0 ft. (1.83 m)6.0 ft. (1.83 m)6.0 ft. (1.83 m)External Power AdapterExternal power supplyInternal power supplyInternal power supplyInternal power supplyDimensions65W: 113.5mm x 55mm x 30mm y 0W: 132mm x 57mm x 30mm 150W: 160mm x 80mm x 40mm165mm x 95mm x 73mm50W: 165mm x 95mm x 73mm50W: 165mm x 95mm x 73mm135mm x 100mm x 19.52mm		patient care facility or		patient care facility or	Appliances and
10.3.5.1.10.3.5.1.10.3.5.1.that contact patients in normal use. Per section 10.3.5.1.Power Supply FanN/A70mm variable speed70mm variable speedN/APower cord length6.0 ft. (1.83 m)6.0 ft. (1.83 m)6.0 ft. (1.83 m)6.0 ft. (1.83 m)External Power AdapterExternal power supplyInternal power supplyInternal power supplyInternal power supplyDimensions65W: 113.5mm x 55mm x 30mm 90W: 132mm x 57mm x 30mm 150W: 160mm x 80mm x 40mm165mm x 95mm x 73mm500W: 165mm x 95mm a 250W: 165mm x 95mm a 73mm135mm x 100mm x 19.52mm		that contact patients in	that contact patients in	that contact patients in	Equipment used in a
Power Supply FanN/A70mm variable speed70mm variable speedN/APower cord length6.0 ft. (1.83 m)6.0 ft. (1.83 m)6.0 ft. (1.83 m)6.0 ft. (1.83 m)External Power AdapterExternal power supplyInternal power supplyInternal power supplyDimensions65W: 113.5mm x 55mm x 30mm 150W: 160mm x 80mm x 40mm165mm x 95mm x 73mm500W: 165mm x 140mm x 73mm 250W: 165mm x 95mm x 73mm135mm x 100mm x 19.52mm		normal use. Per section	normal use. Per section	normal use. Per section	patient care facility or
Power Supply FanN/A70mm variable speed70mm variable speedN/APower cord length6.0 ft. (1.83 m)6.0 ft. (1.83 m)6.0 ft. (1.83 m)6.0 ft. (1.83 m)External Power AdapterExternal power supplyInternal power supplyInternal power supplyInternal power supplyDimensions65W: 113.5mm x 55mm x x 30mm 90W: 132mm x 57mm x 150W: 160mm x 80mm x 40mm165mm x 95mm x 73mm500W : 165mm x 250W : 165mm x 95mm x 73mm135mm x 100mm x 19.52mm		10.3.5.1.	10.3.5.1.	10.3.5.1.	that contact patients in
Power Supply FanN/A70mm variable speed70mm variable speedN/APower cord length6.0 ft. (1.83 m)6.0 ft. (1.83 m)6.0 ft. (1.83 m)6.0 ft. (1.83 m)External Power AdapterExternal power supplyInternal power supplyInternal power supplyInternal power supplyDimensions65W: 113.5mm x 55mm x 30mm 90W: 132mm x 57mm x 30mm 150W: 160mm x 80mm x 40mm165mm x 95mm x 73mm500W : 165mm x 140mm x 73mm 250W : 165mm x 95mm x 73mm135mm x 100mm x 19.52mm					normal use. Per section
Power cord length6.0 ft. (1.83 m)6.0 ft. (1.83 m)6.0 ft. (1.83 m)6.0 ft. (1.83 m)External Power AdapterExternal power supplyInternal power supplyInternal power supplyInternal power supplyDimensions65W: 113.5mm x 55mm x 30mm 90W: 132mm x 57mm x 30mm 150W: 160mm x 80mm x 40mm165mm x 95mm x 73mm500W: 165mm x 140mm x 73mm 250W: 165mm x 95mm x 73mm135mm x 100mm x 19.52mm					10.3.5.1.
External Power AdapterExternal power supplyInternal power supplyInternal power supplyInternal power supplyDimensions65W: 113.5mm x 55mm x 30mm 90W: 132mm x 57mm x 30mm 150W: 160mm x 80mm x 40mm165mm x 95mm x 73mm500W : 165mm x 140mm x 73mm 250W : 165mm x 95mm x 73mm135mm x 100mm x 19.52mm	Power Supply Fan	N/A	70mm variable speed	70mm variable speed	N/A
Dimensions         65W: 113.5mm x 55mm x 30mm 90W: 132mm x 57mm x 30mm 150W: 160mm x 80mm x 40mm         165mm x 95mm x 73mm         500W : 165mm x 140mm x 73mm 250W : 165mm x 95mm x 73mm         135mm x 100mm x 19.52mm	Power cord length	6.0 ft. (1.83 m)			
x 30mm 90W: 132mm x 57mm x 30mm 150W: 160mm x 80mm x 40mm	External Power Adapter	External power supply	Internal power supply	Internal power supply	Internal power supply
90W: 132mm x 57mm x 30mm 150W: 160mm x 80mm x 40mm	Dimensions	65W: 113.5mm x 55mm	165mm x 95mm x	500W : 165mm x	135mm x 100mm x
30mm 150W: 160mm x 80mm x 40mm		x 30mm	73mm	140mm x 73mm	19.52mm
150W: 160mm x 80mm x 40mm		90W: 132mm x 57mm x		250W : 165mm x 95mm	
x 40mm		30mm		x 73mm	
		150W: 160mm x 80mm			
		x 40mm			
	Total Cord Length	6.0 ft. (1.83 m)			

# QuickSpecs

# Technical Specifications – Power

The harmonic input current requirements must be met under the following operating conditions:

Load Requirements: 50% and 100%

Input Voltage: 230Vac/50Hz.

For active power factor correction the power factor at 50% &100% loads shall be greater than 0.9 over the entire nominal input voltage range (100-127VAC and 200-240VAC).

Condition	Standard Efficiency	82/85/82%	85/88/85%	87/90/87%	90/92/89%	Input Voltage
10% of Rated Load	-	75%	81%	84%	84%	115Vac/60HZ
20% of Rated Load	-	82%	85%	87%	90%	115Vac/60HZ
50% of Rated	-	85%	88%	90%	92%	115Vac/60HZ
Load	PF>0.9	PF>0.9	PF>0.9	PF>0.9	PF>0.95	
100% of Rated	70%	82%	85%	87%	89%	115Vac/60HZ
Load	PF>0.9	PF>0.9	PF>0.9	PF>0.9	PF>0.9	230Vac/50HZ



Technical Specifications – Weights and Dimensions

## **WEIGHTS & DIMENSIONS**

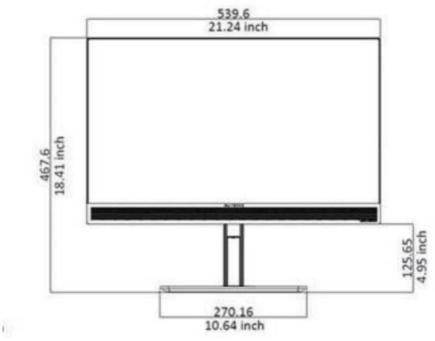
	DM	SFF	TWR	AiO
Chassis (W x D x H)	6.97 x 6.89 x 1.35 in 177x175x34mm	13.3 x 12.13 x 3.94 in 338 x 308 x 100 mm	6.1 x 14.6 x 14.4 in 154 x 370 x 365 mm	See table below.
System Volume	63.4 cu in 1.05L	63.4 cu in 10.4 L	1269 cu in 20.8 L	See table below.
System Weight	2.31 lb 1.05 kg	13.5 lb 6.13 kg	21.74 lb 9.86 kg	See table below.
Max Supported Weight (desktop orientation)	0	77 lb 35 kg	77 lb 35 kg	See table below.
Stand Dimensions	160x117x18.5mm	151.8x200x37.2mm	N/A	See table below.
Packaging (W x D x H)	19.57 x 5.04 x 8.78 in 497 x128 x223mm	15.71 x 19.65 x 9.06 in 399 x 499 x 230 mm	11.77 x 18.82 x 20.35 in 299 x 478 x 517 mm	See table below.
Shipping Weight	2.95 kg 6.49 lb	9 kg 19.82 lb	11.34 kg 24.98 lb	See table below.
Multipack Packaging (10 units)	20.28x16.54x25 in 515x420x636 mm			
Palletization Profile	18-units per layer 5 or 6 layers max depending on details of air freight 90 or 108 units per pallet depending on details of air freight 45.354 x 39.13 x 57.80 in, 1152 x 994 x 1468 mm (include pallet)	1200*1000*2438 mm (include the pallet)	8 units per layer 4 layers ax 32 units per pallet 1200*1000*2203 mm (include the pallet)	10-units per layer 4-layers max 40-units per pallet (sea) 1200 x 1000 x 2470 mm



Technical Specifications – Weights and Dimensions

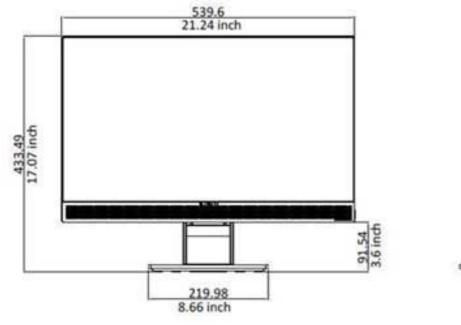
# **STANDS AND DIMENSIONS**

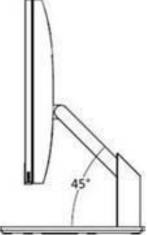
#### HP EliteOne G5 AIO Adjustable Height Stand





#### HP EliteOne G5 AIO Recline Stand





# Technical Specifications – Weights and Dimensions

## **ALL-IN-ONE WEIGHTS AND DIMENSIONS**

#### Weight with Touch Panel

Product Weight Unboxed	Without Stand 13.29 lbs. 6.03kg	Adjustable Height Stand 19.24 lbs. 8.73kg	Recline Stand 21.12lbs 9.58kg
Shipping Weight Boxed	Without Stand 20.64-21.15lbs 9.4-9.45kg	Adjustable Height Stand 26.68 lbs. 12.1kg	Recline Stand 28.66-28.88 lbs. 13-13.1kg
Shipping Weight Pallet	Without Stand (10units) 233.73lbs 106kg	Adjustable Height Stand (10units) 293.21lbs 133 kg	Recline Stand (10units) 313.06lbs 142kg

## Weight without Touch Panel

Product Weight Unboxed	Without Stand 13.51-13.62 lbs. 6.13-6.18kg	Adjustable Height Stand 19.46-19.68lbs 8.93 kg	Recline Stand 21.34-21.44 lbs. 9.68-9.73kg
Shipping Weight Boxed	Without Stand 20.86-21.06lbs 9.5-9.55kg	Adjustable Height Stand 26.89-27.12 lbs. 12.2-12.3 kg	Recline Stand 28.88lbs 13.1kg
Shipping Weight Pallet	Without Stand 21.2 x 2.12 x 13.46 in 539.6 x 53.8 x 341.79 mm	Adjustable Height Stand 0 degrees 21.2 x 7.1 x 18.4 in 539.6 x 180.28 x 467.7 mm	Recline Stand 0 degrees 21.2 x 10.3 x 10.63 in 539.6 x 261.8 x 269.98 mm

#### Dimensions (W x D x H)

Product	Without Stand	Adjustable Height	Recline Stand
Dimensions	21.2 x 2.12 x 13.46 in	Stand 0 degrees	0 degrees
	539.6 x 53.8 x 341.79	21.2 x 7.1 x 18.4 in	21.2 x 10.3 x 10.63 in
	mm	539.6 x 180.28 x 467.7	539.6 x 261.8 x
		mm	269.98 mm

#### **Shipping Dimensions**

Shipping	Without Stand	Adjustable Height	Recline Stand
Dimensions	27.17 x 10.08 x	Stand	27.17 x 10.08 x
Boxed	21.46(H) in	27.17 x 10.08 x	26.22(H) in
	690 x 256 x 545(H)	26.22(H) in	690 x 256 x 666(H)
	mm	690 x 256 x 666(H)	mm
		mm	
Shipping	Without Stand	Adjustable Height	Recline Stand
Dimensions	(10 units)	Stand (10 units)	(10 units)
Pallet	47.24 x 39.37 x	47.24 x 39.37 x	47.24 x 39.37 x
	24.02(H) in	28.94(H) in	28.94(H) in
	1200 x 1000 x 610(H)	1200 x 1000 x 735(H)	1200 x 1000 x 735(H)
	mm	mm	mm



Technical Specifications – Miscellaneous Features

## **MISCELLANEOUS FEATURES**

#### **Management Features**

- Advanced Configuration and Power Management Interface (ACPI). Allows the system to wake from a low power mode. Controls system power consumption, making it possible to place individual cards and peripherals in a low-power or powered-off state without affecting other elements of the system.
- Intel<sup>®</sup> Wired for Management support; industry wide initiative to make Intel<sup>®</sup> architecture based PCs, servers and mobile computers more inherently manageable out-of-the-box and over the network
- Dual State Power Button; acts as both an on/off button and a suspend-to-sleep button

#### **Serviceability Features**

- Dual colored power LED on front of computer to indicate either normal or fault condition
- Diagnostic LED Explanation Table:
  - Power LED will blink red 2 to 5 times, then blink white 2 or more times, then repeat (with beep tones for each blink initially):
    - 2 red + 2 white User must provide file for BIOS recovery (USB storage typically)
    - 2 red + 3 white User must enter a key sequence to proceed with recovery by policy
    - 2 red + 4 white BIOS recovery is in progress
    - 3 red + 2 white Memory could not be initialized
    - 3 red + 3 white Graphics adaptor could not be found
    - 3 red + 4 white Power supply failure / not connected
    - 3 red + 5 white Processor not installed
    - 3 red + 6 white Current processor does not support an enabled feature
    - 4 red + 2 white Processor has exceeded its temperature threshold / system thermal shutdown
    - 4 red + 3 white System internal temperature has exceeded its threshold
    - 5 red + 2 white System controller firmware is not valid
    - 5 red + 3 white System controller detected BIOS is not executing
    - 5 red + 4 white BIOS could not complete initialization / PCA failure
    - 5 red + 5 white System controller rebooted the system after a health or recovery timer triggered
- HP PC Hardware Diagnostics UEFI:
  - This utility enables hardware level testing outside the operating system on many components. The diagnostics can be invoked by pressing F2 at POST, and is available as a download from HP Support
- System/Emergency ROM
- Flash ROM
- CMOS Battery Holder for easy replacement
- Flash Recovery with Video Configuration Record Software5 Aux Power LED on System PCA
- Processor ZIF Socket for easy Upgrade
- Over-Temp Warning on Screen (Requires IM Agents)
- Clear Password Jumper
- DIMM Connectors for easy Upgrade
- Clear CMOS Button
- NIC LEDs (integrated) (Green & Amber)
- Dual Color Power and HD LED To Indicate Normal Operations and Fault Conditions
- Color coordinated cables and connectors
- Tool-less Hood Removal
- Front power switch
- System memory can be upgraded without removing the system board or any internal components
- Tool-less Hard Drive, CD & Diskette Removal (For MT, SFF, and DM only)
- Green Pull Tabs, and Quick Release Latches for easy Identification



# Technical Specifications – Miscellaneous Features

Additional Features	Description
Tower Orientation	Product can be oriented as either a desktop (horizontal) or a tower (vertical) for MT, SFF, and DM only
Drive Lock	Implementation of the industry standard ATA Security feature set. When enabled, it prevents software access to user data on the drive until one or two user-defined passwords are provided.
Boot Sectors Protection	MBR and GPT sectors of the hard drive are critical to booting the operating system. By saving the MBR or GPT data (depending on the how the OS was installed), the BIOS will be able to monitor for changes and allow the user to override them with the backup copy at boot-up.
Drive Protection System	DPS Access through F10 Setup during Boot
	A diagnostic hard drive self- test. It scans critical physical components and every sector of the hard drive for physical faults and then reports any faults to the user
	Running independently of the operating system, it can be accessed through a Windows-based diagnostics utility or through the computer's setup procedure. It produces an evaluation on whether the hard drive is the source of the problem and needs to be replaced
	The system expands on the Self-Monitoring, Analysis, and Reporting Technology (SMART), a continuously running systems diagnostic that alerts the user to certain types of failures
SMART Technology (Self-Monitoring, Analysis and Reporting Technology)	Allows hard drives to monitor their own health and to raise flags if imminent failures were predicted
SMART I - Drive Failure Prediction	Predicts failures before they occur. Tracks fault prediction and failure indication parameters such as re-allocated sector count, spin retry count, calibration retry count
SMART II - Off-Line Data Collection	By avoiding actual hard drive failures, SMART hard drives act as "insurance" against unplanned user downtime and potential data loss from hard drive failure
SMART III - Off-Line Read Scanning with Defect Reallocation	IOEDC: I/O Error Detection Circuitry
SMART IV - End-to-End CRC for bard drives	Detects arrays in Paad/Write buffars on HDD casha PAM

SMART IV - End-to-End CRC for hard drives Detects errors in Read/Write buffers on HDD cache RAM



# QuickSpecs

Technical Specifications – After Market Options

# **AFTER MARKET OPTIONS**

Graphics Solutions	DM	<u>SFF</u>	TWR	<u>Ai0</u>	Part Number
AMD® Radeon™ RX 550X 4GB LP Display Port Card		X			5LH79AA
AMD® Radeon™ R7 430 2GB 2 Display Port Card		X	X		5JW82AA
AMD® Radeon™ R7 430 2GB Display Port VGA 64bit Card (China Only)		X	X		5JW81AA
NVIDIA GeForce GT730 DP 2GB PCIe x8 GFX		X	X		Z9H51AA
HP DisplayPort To HDMI True 4k Adapter	X	X	X	X	2JA63AA
HP DVI Cable Kit	X	X	X	X	DC198A
HP HDMI Standard Cable Kit	X	X	X	X	T6F94AA
HP DisplayPort Cable Kit	X	X	X	X	VN567AA
HP DisplayPort To VGA Adapter	X	X	X	X	AS615AA
HP DisplayPort To DVI-D Adapter	X	X	X	X	FH973AA

Desktop Mini Accessories	DM	<u>SFF</u>	MT	<u>Ai0</u>	Part Number
HP Desktop Mini G3 Port Cover Kit	X				1ZE52AA
HP G4 Mini 2.5-inch SATA Drive Bay Kit	X				3TK91AA
HP Desktop Mini LockBox V2	X (95W and discrete GPU skus not supported)				3EJ57AA
HP Desktop Mini DVD-Writer ODD Expansion Module	X (Either one)				K9Q83AA
HP Desktop Mini I/O Expansion Module	A (Either one)				K9Q84AA
HP Desktop Mini Security/Dual VESA Sleeve v2	X (95W and discrete GPU skus not supported)				2JA32AA
HP Desktop Mini Security/Dual VESA Sleeve v2 with Power Supply Holder	X (95W and discrete GPU skus not supported)				7DB36AA
HP B300 PC Mounting Bracket	X				2DW53AA
HP B300 PC Mounting Bracket with Power Supply Holder	X				7DB37AA
HP B500 PC Mounting Bracket	X				2DW52AA
HP Desktop Mini Vertical Chassis Stand	X				G1K23AA
HP DM VESA Power Supply Holder Kit v2	X				7DB38AA
HP Quick Release Bracket 2	X			Х	6KD15AA
HP Single Monitor Arm	X			Х	BT861AA



# Technical Specifications – After Market Options

Data Storage Drives	<u>DM</u>	<u>SFF</u>	<u>TWR</u>	<u>Ai0</u>	<u>Part</u> <u>Number</u>
HP 256GB SATA TLC Non-SED Solid State Drive	X (95W and discrete GPU skus not supported, cannot use in conjunction with Thunderbolt 3 and Fiber NIC and any Fiber NIC option card)	x	x	x	P1N68AA
HP PCIe NVME TLC 256GB SSD M.2 Drive	X	X	X	Х	1CA51AA
HP PCIe NVME TLC 512GB SSD M.2 Drive	X	X	X	Х	X8U75AA
HP PCIe NVME TLC 512GB SSD PCIe Drive		X	X		Z4L70AA
HP 500GB 7200PRM SATA 6.0Gb/s 3.5" Hard Drive		x	X		QK554AA
HP 1TB 7200rpm SATA 6Gb/s 3.5" Hard Drive		x	X		QK555AA
HP 500GB SATA 6Gb/s 7200 HDD		X	X		LQ036AA
HP 1TB SATA 6Gb/s 7200 HDD		X	X		LQ037AA
HP 3.5" Removable SATA HDD Frame/Carrier			X		RY102AA
HP 9.5mm G3 800/600 Tower DVD-Writer (need to be confirmed)			X		1CA52AA

Input Devices	DM	<u>SFF</u>	TWR	<u>Ai0</u>	<u>Part</u> Number
	<u> </u>	x	x		
HP USB (Grey) SmartCard CCID Keyboard	<u> </u>	<u> </u>	<u> </u>		J7H70AA
HP USB Antimicrobial Business Slim Keyboard and Mouse (China Only)		x	x	x	Z9H50AA
HP USB Business Slim CCID SmartCard Keyboard	X	X	Х	X	Z9H48AA
HP USB Business Slim (Grey) Keyboard (EMEA Only)	Х	X	Х	X	Z9H49AA
HP USB Business Slim Keyboard	Х	X	Х	X	N3R87AA
HP USB Business Slim Keyboard and Mouse and Mousepad		X	Х	X	T4E63AA
HP USB Collaboration Keyboard	X	X	Х		Z9N38AA
HP USB Conferencing Keyboard				X	K8P74AA
HP USB Keyboard	X	X	X	X	QY776AA
HP USB Keyboard and Mouse Healthcare Edition	X	X	Х	X	1VD81AA
HP USB Premium Keyboard	X	X	X	X	Z9N40AA
HP USB PS/2 Washable Keyboard & Mouse	X	X	X	X	BU207AA
HP Wireless Business Slim Keyboard and Mouse	X	X	X	X	N3R88AA
HP Wireless Collaboration Keyboard	X	X	X		Z9N39AA
HP Wireless Premium Keyboard		X	X	X	Z9N41AA
HP PS/2 Business Slim Keyboard		X	X		N3R86AA
HP USB Grey v2 Mouse (EMEA only)	X	X	X	Х	Z9H74AA
HP USB Premium Mouse	X	X	X	X	1JR32AA
HP PS/2 Mouse		X	X		QY775AA
HP USB 1000dpi Laser Mouse	X	X	X	X	QY778AA



# QuickSpecs

# Technical Specifications – After Market Options

HP USB Hardened Mouse	X	X	X	X	P1N77AA
HP USB Mouse	X	Х	X	X	QY777AA

System Memory	DM	<u>SFF</u>	TWR	<u>Ai0</u>	<u>Part</u> <u>Number</u>
HP 4GB DDR4-2666 DIMM		Х	X		3TK85AA
HP 8GB DDR4-2666 DIMM		Х	X		3TK87AA
HP 16GB DDR4-2666 DIMM		Х	X		ЗТК8ЗАА
HP 4GB DDR4-2666 SODIMM	X			X	3TK86AA
HP 8GB DDR4-2666 SODIMM	X			X	3TK88AA
HP 16GB DDR4-2666 SODIMM	X			X	3TK84AA

Multimedia Devices	DM	<u>SFF</u>	<u>TWR</u>	<u>Ai0</u>	<u>Part</u> <u>Number</u>
HP Business Headset v2	X	Х	X	X	T4E61AA
HP S101 Speaker Bar	X	X	X		5KC42AA

Security Devices	<u>DM</u>	<u>SFF</u>	<u>TWR</u>	<u>Ai0</u>	<u>Part</u> <u>Number</u>
HP Business PC Security Lock v3 Kit		X	X		3XJ17AA
HP 800 G3 (SFF) Solenoid Lock and Intrusion Sensor		x			1CA50AA
HP Dual Head Keyed Cable Lock		X	X		T1A64AA
HP Keyed Cable Lock 10mm	X	X	X	X	T1A62AA
HP Master Keyed Cable Lock 10mm		X	X	X	T1A63AA

Stands and Accessories	DM	<u>SFF</u>	TWR	<u>Ai0</u>	<u>Part Number</u>
HP ProOne G4 Height Adjustable Stand				X	4CX34AA



# Technical Specifications – After Market Options

I/O Devices	DM	<u>SFF</u>	TWR	<u>Ai0</u>	<u>Part</u> <u>Number</u>
HP DisplayPort Port Flex IO	X (discrete GPU skus not supported)				ЗТК72АА
HP Fiber NIC (100Mbps) Port Flex IO	X (95W and discrete GPU skus not supported)				ЗТК7ЗАА
HP HDMI Port Flex IO (400/600/800)	<b>X</b> (discrete GPU skus not supported)	х	x		3TK74AA
HP Thunderbolt 3.0 Port Flex IO	X (95W and discrete GPU skus not supported)				ЗТК77АА
HP Thunderbolt 3.0 PCIe Card		X	Х		4CX35AA
HP Type-C™ USB 3.1 Gen2 Port Flex IO	X (discrete GPU skus not supported)	х	x		3TK78AA
HP Type-C USB 3.1 Gen2 Port with 100W PD Flex IO	X (95W and discrete GPU skus not supported)				6VF54AA
HP VGA Port Flex IO	<b>X</b> (discrete GPU skus not supported)	х	x		ЗТК80АА
HP Serial Port Flex IO	<b>X</b> (discrete GPU skus not supported)				3TK76AA
HP Internal Serial Port (600/705/800)		X	Х		3TK82AA
HP PCIe x1 Parallel Port Card		X	X		N1M40AA

#### **NOTE:** For more detail on HP I/O Devices please refer to the HP FLEX IO Option Cards QuickSpecs. URL is: http://h20195.www2.hp.com/v2/GetDocument.aspx?docname=c06042607

Communication Devices	<u>DM</u>	<u>SFF</u>	<u>TWR</u>	<u>Ai0</u>	<u>Part</u> <u>Number</u>
Intel® 9260 802.11ac non-vPro™ PCIe x1 Card		x	X		ЗТК89АА
Realtek 8822BE 802.11ac PCIe x1 Card		X	X		3TK90AA

Intel® Optane Memory	<u>DM</u>	<u>SFF</u>	<u>TWR</u>	<u>Ai0</u>	<u>Part</u> <u>Number</u>
Intel® Optane Memory 16GB (Cache)	X	X	X	X	1WV97AA



# Change Log

#### © Copyright 2020 HP Development Company, L.P.

The information contained herein is subject to change without notice. The only warranties for HP products are set forth in the express limited warranty statements accompanying such products. Nothing herein should be construed as constituting an additional warranty. HP shall not be liable for technical or editorial errors or omissions contained herein. Microsoft and Windows are registered trademarks or trademarks of Microsoft Corporation in the U.S. and/or other countries. Intel, Celeron, Core, Pentium are registered trademarks or trademarks of Intel Corporation in the U.S. and/or other countries. Bluetooth<sup>®</sup> is a trademark of its proprietor, used by HP, Inc. under license. USB Type-C<sup>™</sup> and USB-C<sup>™</sup> are trademarks of USB Implementers Forum. NVIDIA, GeForce and NVS are trademarks and/or registered trademarks of NVIDIA Corporation in the U.S. and other countries. AMD and Radeon are trademarks of Advanced Micro Devices, Inc. ENERGY STAR is a registered trademark owned by the U.S. Environmental Protection Agency. DisplayPort<sup>™</sup> and the DisplayPort<sup>™</sup> logo are trademarks owned by the Video Electronics Standards Association (VESA<sup>®</sup>) in the United States and other countries.

Date	Version History	Action	Description of Change	
July 11, 2019	From v1 to v2	Update	Environmental tables for DM/SFF updated	
July 19, 2019	From v2 to v3	Update	DM rear call outs image updted	
			AMO section updated	
July 31, 2019	From v3 to v4	Update	Weights and dimensions table updated	
			TPM description updated	
			Typo in 2TB M.2 SSD description corrected	
August 15, 2019	From v4 to v5	Update	NOTE added in AMO section under I/O Devices	
August 20, 2019	From v5 to v6	Update	Cable lock slot upgraded to Standard	
			Intel <sup>®</sup> Core™ i5 8500 made able to DM	
September 17, 2019		Update	Note added to Graphics	
September 20, 2019		Update	Intel® Wi-Fi 6 AX200 corrected	
October 2, 2019	From v8 to v9	Update	RTX 2080, RTX 2070, RTX 2060 names corrected	
October 8, 2019	From v9 to v10	Update	Second bullet added to At a Glance section	
October 15, 2019	From v10 to v11	Update	HP ProOne 600/400 G4 VESA Plate removed from AMO	
October 18, 2019	From v11 to v12	Update	AiO call outs re-arranged for back and side images, adding	
			Standard lock slot	
October 31, 2019	From v12 to v13	Update	EPEAT references updated / Power Factor table added to Power Supply / 256 GB M.2 2280 PCIe NVMe SSD added to Storage	
November 20, 2019	From v13 to v14	Update	AMD Radeon 520 1GB DP/VGA added to Graphics	
November 26, 2019	From v14 to v15	Update	AMD <sup>®</sup> Radeon™ RX 550X 4GB LP Display Port Card set only for	
			SFF in AMO / and NVIDIA® Quadro P620 2GB Graphics Card set	
			for SFF in Graphics section	
January 24, 2020	From v15 to v16	Update	AMO section updated	
February 3, 2020	From v16 to v17	Update	HP Fiber NIC (100Mbps) Port Flex IO- AMO Section Update	
February 19, 2020	From v17 to v18	Update	Drivelock note and disclaimer added	
			SFF Enviromental data corrected	
February 26, 2020	From v18 to v19	Update	Processor I7-9700 specs corrected	
March 3, 2020	From v19 to v20	Update	Core i5-9400, Core i5-9400T, Core i5-8400, Core i5-8400T	
			processors, and "Removable" in Storage section added.	
March 4, 2020	From v20 to v21	Update	NVIDIA GeForce RTX2070 Super 8GB and NVIDIA Quadro P1000	
			4GB added	
April 15, 2020	From v21 to v22	Update	SFF Chassis dimensions format corrected	
June 16, 2020	From v22 to v23	Update	TPM function specs in Security and Security Management	
			(Software)sections updated	
August 4, 2020	From v23 to v24	Correction	HP Type-C USB 3.1 Gen2 Port with PD Flex IO in AMO section	

