

## **PN-L803CA** AQUOS BOARD<sup>®</sup> Interactive Display System

## Smart, Fluid and Built for Impact: Sharp AQUOS BOARD Display with a Featherlight Touch



# AQUOS BOARD®

Sharp delivers a breakthrough in capacitive touch-panel technology: the new PN-L803CA AQUOS BOARD interactive displa conventional whiteboard. The PN-L803CA display revolutionizes the way you collaborate with colleagues or classmates. It a same time. Now, whether in the boardroom or the classroom, you can share your message with more precision than ever.



## Intuitive Input Experience

#### Simultaneous Writing for Up to Four People

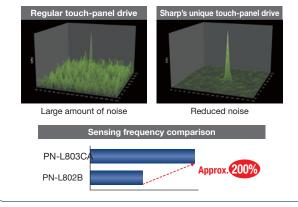
The PN-L803CA display lets you capture ideas at the moment of creation. Recognizing up to 10 touch points, it allows up to four people to write at the same time with a finger or touch pen. Each pen boasts a thin 3.5 mm tip that makes it easier to add detailed notes that remain legible when printed out.



Note: Two touch pens are bundled with the PN-L803CA display.

#### Featherlight Touch for Precise and Smooth Operation

Say goodbye to unintended input and writing errors. Thanks to the PN-L803CA display's precise position detection, only intentional input from fingers and touch pens appears on the display. Employing Sharp's original capacitive touch technology, which achieves high sensitivity and precision by reducing the noise level to one-eighth that of conventional models, the PN-L803CA display eliminates unwanted noise to deliver a clear onscreen signal.



#### Sharp Touch Viewer

Sharp Touch Viewer<sup>1</sup> is a touch-operated onscreen user interface that lets you easily manipulate different types of files, including Microsoft<sup>®</sup> Office applications, videos and Web pages. Being able to simultaneously open and handle a variety of file types allows you to have more active meetings.

<sup>1</sup> Available for download via included download application.

#### Sharp Pen Software™

#### A Fluid, Smart and Responsive Interface

The new touch pen links with Sharp Pen Software to help you write with an uninterrupted flow. Furthermore, you can use the included eraser to delete unwanted content without switching functions, just as you would with a regular whiteboard.



#### **Display, Write and Share Information**

In overlay mode, you can write onscreen annotations directly onto photos, videos, PDFs, and documents such as Microsoft<sup>®</sup> Excel<sup>®</sup>, Word, and PowerPoint<sup>®</sup>. Text and graphics written on the board can be stored in USB memory<sup>2</sup> or sent directly via email to selected recipients.

Note: Documents displayed in the background of the board during overlay mode cannot be accessed directly.

<sup>2</sup> Saved as PDF, BMP, JPEG, or PNG files.

#### **Handwriting Recognition**

The PN-L803CA display features a handwriting recognition<sup>3</sup> function that converts selected onscreen handwriting into standard text. It can also automatically recognize and reproduce handwritten shapes such as circles, triangles and squares. This convenient function makes it easy to utilize onscreen content to make a legible record of your meeting or lesson.

<sup>3</sup> Works with languages supported by Sharp Pen Software.

#### **Presentation Support Tool**

Sharp Pen Software links smoothly with the PowerPoint application<sup>4</sup>. During slideshow presentations, you can perform various control operations, such as returning to a previous slide without using a right-click.

<sup>4</sup> Compatible applications: Microsoft PowerPoint 2007/2010/2013



#### **Multi Board Function**

Up to three PN-L803CA display units can be connected and used to display sequential pages that can be navigated by swiping side to side. With the Multi Board function<sup>5</sup>, meeting participants are better able to grasp the overall flow of a presentation.

<sup>5</sup> Requires a compatible version of Sharp Pen Software. Check with your local Sharp authorized dealer/representative for details. Only one PN-L803CA display unit can be operated at a time. y system with a featherlight touch. Using this interface is so intuitive and responsive that it feels like writing on a Illows you to display and freely annotate a huge variety of documents, with up to four people able to write onscreen at the



### Smartly Designed for Easy Connectivity

#### **Touch-Operated Onscreen Display**

Pressing the Touch Menu button brings up an onscreen menu that lets you easily switch input sources, change volume level, or turn the touchscreen function on and off, all from the front of the PN-L803CA display and all without the need for a remote controller.



Power button Touch Menu button

#### Front Facing USB Port

For increased convenience when the panel is mounted on a wall, the PN-L803CA display features a USB input on the front that connects to the PC on the back of the unit. Now there's no need to reach around the back of the monitor when you want to connect a peripheral device. Note: The PC is sold separately



#### **Installation of Web Cameras**

The PN-L803CA display supports installation of a Web camera in any one of seven positions\*, giving you the flexibility to find the optimal setup to match your room layout and seating arrangements.



\* The camera mount cannot be attached in the bottom-center position when the tray is attached To attach the camera mount there, it is necessary to remove the tray mount fitting

#### A Variety of Input and Output Terminals

The PN-L803CA display comes standard-equipped with a wealth of input and output terminals, located on the side and bottom of the monitor, to enable easy connection with a wide variety of equipment.

#### **MFP Connectivity**

Documents and color images scanned from a compatible Sharp MFP can be imported directly to the Pen Software for display on the PN-L803CA display. For added convenience, image data shown onscreen-including notations-can be saved to a PC or sent directly to an MFP for printout.

#### Work Smarter with SHARP Display Connect

SHARP Display Connect\*1 software supports effective and multifaceted communication. By enabling connection with mobile devices\*2, SHARP Display Connect facilitates interactive presentations, lively discussions and paperless meetings in both business and educational settings.

- SHARP Display Connect enables the following interactive functions on the PN-L803CA display and mobile devices connected via wireless LAN:
- Sharing of onscreen content
- Transfer of files
- · Interactive onscreen writing and drawing
- Remote control of the PN-L803CA display from mobile devices
- Up to 50 mobile devices\*1\*3 can be connected simultaneously.
- Files can be transferred between mobile devices even if they are not connected to the PN-L803CA display.
- Users can capture onscreen images and save them on their mobile devices to make personally annotated memos.
- SHARP Display Connect also connects two AQUOS BOARD displays on the same network (intranet, VPN, etc.) to enable larger-scale interactive communications.
- LCD monitor: PN-L803CA display used with bundled software CD-ROM: Max. 50



- \*1 The number of connectable mobile devices depends on the host OS and the accompanying Windows® End-User License Agreement: Windows 7: Max. 20; Windows 10: Max. 50
- \*2 OS requirements
- PCs: Windows 7, Windows 10; Tablets: Windows 7, Windows 10, Android<sup>™</sup>, iOS<sup>®</sup>; Smartphones: Android, iOS
- \*3 Connecting 26 or more mobile devices requires at least two LAN access points.

#### Other Value-Adding Functions

- · Multiple displays can be wall mounted together
- Streamlined design incorporating rounded corners
- Thin, lightweight, and fully flat screen
- Built-in speakers
- Anti-glare film to minimize reflections



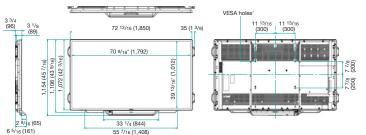
Streamlined design

#### **Specifications**

Model Name		PN-L803CA
Installation		Landscape / Portrait
LCD Panel		80" widescreen (80" diagonal) UV2A*1 LCD
	Max. Resolution	1,920 x 1,080 pixels
	Max. Display Colors (approx.)	1.06 billion colors
	Pixel Pitch (H x V)	0.923 x 0.923 mm
	Max. Brightness (average)*2	
	Contrast Ratio	4,000 : 1
	Viewing Angle (H/V)	 176°/176° (CR ≧ 10)
	Active Screen Area (W x H) (approx.)	69 <sup>3</sup> / <sub>4</sub> " x 39 <sup>1</sup> / <sub>4</sub> "
	Response Time	4 ms (grey to grey, avg.)
	Backlight	LED, full array
Touchscreen	Touch Technology	_ Capacitive touch technology
	PC Connection Port	USB 2.0 (type B) x 2
	Power Supply	Supplied from main unit
	Multi Touch	10 points
	Protection Glass	Thickness: Approx. 3.8 mm*3 Shock resistance: 130 cm*4
Touch Pen	Communication	Wireless communication method (capacitive touch technology)
	Function Button	Yes
Computer Input	Video	Analog RGB (0.7 Vp-p) [75Ω], DisplayPort 1.1a
	Synchronization	Horizontal/vertical separation (TTL: positive/negative), Sync on green (D-sub 15-pin only), Composite sync (TTL: positive/negative)
	Plug & Play	VESA DDC2B
	Power Management	VESA DPMS
Video Color System		NTSC (3.58 MHz, 4.43 MHz), PAL, PAL60, SECAM
Input Terminals*5		PC analog: Mini D-sub 15-pin x 2*6, HDMI (HDCP and 1080p compatible, PC/AV signal compatible) x 3, 3.5 mm-diameter mini stereo jack x 2, Video x 1*6, Component video x 1*6, DisplayPort (HDCP compatible, PC signal compatible) x 1, RS-232C x 1*7*8
Output Terminals*5		3.5 mm-diameter mini stereo jack x 1, DisplayPort (HDCP compatible) x 1
Input/Output Terminals*5		LAN port (10Base-T/100Base-TX) x 1
Speaker Output	Built-in	10 W + 10 W
	External	10 W + 10 W (6Ω)
Mounting		VESA (4 points), 600 x 400 mm pitch, M6 screw
Power Supply		- 100V – 240V AC, 50/60 Hz
Power Consumption		280 W
Environmental Conditions	Operating Temperature	5°C to 35°C
	Operating Humidity	20% to 80% RH (no condensation)
Dimensions (W x D x H) (approx.) (display only)		72 <sup>13</sup> /16 <sup>°</sup> x 3 <sup>3</sup> /4 <sup>°</sup> x 42 <sup>3</sup> /16 <sup>°</sup>
Weight (approx.)		169.8 lbs
Main Accessories		AC power cord, remote control unit, battery (AA size) x 2, set-up manual, blank sticker, cable clamps x 7, camera mount, USB cable (3.0 m). USB extension cable (1.8 m), eraser, pen tray, touch pen (with function button) x 2, pen adapter, touch pen battery (AAA size) x 2, SHARP Display Connect software CD-ROM, RS-232C conversion cable (3.5 mm-diameter mini stereo jack) x 1

\*1 UVA stands for Ultraviolet-induced Multi-domain Vertical Alignment, a photo-alignment technology that ensures uniform alignment of liquid crystal molecules. \*2 Brightness depends on input mode and other picture settings. Brightness level will decrease slightly over the lifetime of the product. Due to the physical limitations of the equipment, it is not possible to maintain a precisely constant level of brightness. \*3 Including A6 film on the front and AR film on the back. \*4 Approximate distance at which the glass panel can withstand the impact of a 500-gram iron ball dropped on its center. \*5 Use a commercially available connection cable for PC and other video connections. \*6 Analog PC, video and component video connections require conversion cable is min D-sub 15-pin jack. \*7 Requires the bundled RS-232C conversion cable. \*8 Only command control.

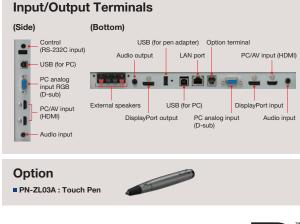
#### **Dimensions**



Units: inch (mm)

Screen dimensions \* To use the VESA-standard mounting bracket, use M6 screws that are 8 to 10 mm plus the thickness of the bracket.

Windows <sup>®</sup> PC System Requirements		
PC	PC/AT compatible machine with USB 2.0 port and screen resolution of 1,920 x 1,080 (CD-ROM drive required for installation)	
CPU	Intel <sup>®</sup> Celeron 1.6GHz, or AMD Sempron™ 1.6GHz or higher (Intel Core™ 2 Duo 2.8GHz, or AMD AthIon™ II x 2 2.8GHz or higher recommended)	
OS	Windows 7 (32-bit/64-bit), Windows 8.x (32-bit/64-bit), Windows 10 (32-bit/64-bit)	
Memory	2GB or more	
Hard disk	200MB or more free space (additional space required for saving data)	





Design and specifications are subject to change without notice. Sharp, AQUOS BOARD and Sharp Pen Software are trademarks or registered trademarks of Sharp Corporation. Windows is either a registered trademark of Microsoft Corporation in the US and/or other countries. Android is a trademark of Google Inc. IOS is a registered trademark of Cisco in the U.S. and other countries and is used under license. DisplayPort and the DisplayPort Compliance Logo are trademarks owned by the Video Electronics Standards Association in the US and other countries. The terms HDMI, High-Definition Multimedia Interface and the HDMI logo are trademarks of registered trademarks of HDMI Licensing Administrator, Inc. Intel, Intel Core, and Celeron are trademarks of Ince Corporation in the US and/or other countries. Sempron and Athlon are trademarks or registered trademarks of their respective owners. All screen images appearing in this brochure are simulated.



SHARP ELECTRONICS CORPORATION 100 Paragon Drive, Montvale, NJ 07645 1-800-BE-SHARP • www.sharpusa.com