

Comparison of Interest in Physics At +2 Level of Students Scoring Below 80% and Above 80 % Marks at SSC in Maharashtra

Arjun Jadhav S^{1*,} Vandana Nalawade S²

¹Assistant Teacher, Kisan Veer Jr. College, Wai. India ²Principal, Azad College of Education, Satara, India

Citation: Arjun Jadhav S, Vandana Nalawade S. Comparison of Interest in Physics At +2 Level of Students Scoring Below 80% and Above 80 % Marks at SSC in Maharashtra. Int Clinc Med Case Rep Jour. 2024;3(2):1-10.

Received Date: 03 February, 2024; Accepted Date: 05 February, 2024; Published Date: 07 February, 2024

*Corresponding author: Arjun Jadhav S, Assistant teacher, Kisan Veer Jr. College, Wai. India

Copyright: © Arjun Jadhav S, Open Access 2024. This article, published in Int Clinc Med Case Rep Jour (ICMCRJ) (Attribution 4.0 International), as described by http:// creativecommons.org/licenses/by/4.0/.

ABSTRACT

The present study aims to compare interest in physics at +2 level of students scoring below 80 % and Above 80 % Marks at SSC in Maharashtra. At +2 level in science stream physics is the most important subject. It plays major role in different competitive examinations. Physics is compulsory subject for all examinations. There are different examinations at national level i.e. NEET, JEE (mains and advance). At state level MHT-CET is held for engineering, agriculture and pharmacy admissions. For students at this stage they feel that physics is challenging subject. To achieve the success in competitive examinations students must obtain good score in physics. Our main aim is to increase the interest of students in physics. **Keywords:** Physics; Students; Maharashtra;

INTRODUCTION

At higher secondary level i.e +2 level the age group of students is very sensitive. They have number of attractions in this age group. Due to that they not concentrate on their study. As compared to other subjects i.e. chemistry, mathematics, biology they feels physics is difficult subject. In physics there are some concepts from chemistry, electronics, mathematics and geography. Students must know the basic things from other subject and they have to utilize the knowledge of other subjects for understanding physics.

To measure the interest in Physics researcher developed an interest inventory for Physics, and used it to determine interest.

Objectives of the Study

For the present study following are the objectives of study.

- 1) To compare the interest of students scoring below 80 % and above 80 % marks at SSC in Maharashtra.
- 2) To compare the interest of students scoring below 80 % and above 80 % marks at SSC in Maharashtra as per their Parents income / financial condition.



Sample

For current study researcher selected population from three Tahsils (Wai, Khandala & Koregaon) from Satara disrtrict by random sampling method. From these three Tahsils he visited 11 junior colleges. The XII Std Science students from these colleges were selected randomly.

Table	1.	(Number	of students)
-------	----	---------	--------------

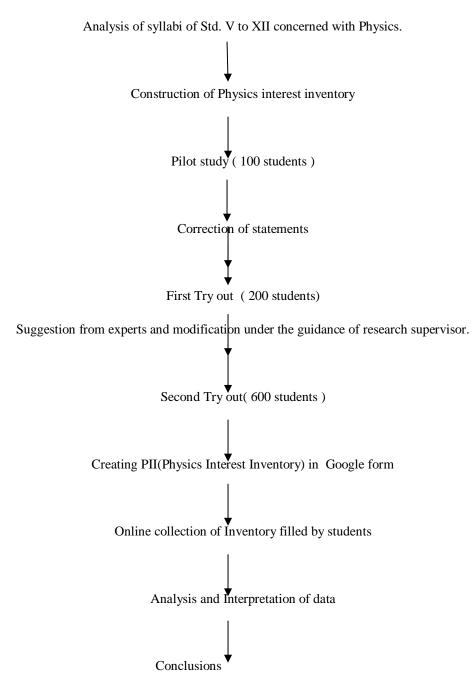
Taluka	Sr.No.	Name of Jr. College	Number of students	Total Number of students
	1	Kisan Veer Jr. College, Wai	451	
	2	Kanya shala & Jr. College, Wai	08	
	3	K.B.P. Jr. College, Wai	71	545
Wai	4	Mahatma Gandhi Jr. College, Panchwad	11	
	5	Swarajya public school Jr. college, Bhuinj	04	
	6	Dnyansawardhini Jr. College, Shirval	47	
Khandala	7	Rameshwar Vidyalaya & Jr. College, Wing	12	121
	8	Rajendra Jr. College, Khandala	62	
	9	M.K. Mane Jr. College, Deur	49	
Koregaon	10	V.D.P. Jr. College, Rahimatpur	32	119
	11	B.V.M. Jr. College, Wagholi	38	
		Total	785	785

Out of these total 785 students 635 students are from rural background and 150 students are from urban background. The number of male and female students is 350 and 435 respectively. From the students total 147 English medium, 205 Marathi medium, 431 Semi-English and 2 Urdu medium have their medium of study upto 10 th level. As per financial condition is concerned the annual income of parents is as below. Rs 0 - 1,00,000, 683 students ,Rs 1,00,001 -2,50,000 , 49 students , Rs 2,50,001 - 8,00,000, 39 students and above Rs 8,00,000, 14 students. 357 students have their 10 th percentage below 80 % and 428 students have their 10 th percentage above 80 %.

Data Collection Procedure

For measuring the interest in Physics researcher adopted the following procedure.





As per above flow chart initially researcher studied all syllabus from std V th to XII th related with physics. Researcher himself is working in Kisan Veer Jr. college, Wai at +2 level as an assistant teacher in physics. Then he constructed Physics Interest Inventory (PII) containing 145 statements. The option for the statements are Like(L), Indifferent (I) and Dislike (D). Then he conducted pilot study of PII on 100 students. After discussion with experts & students researcher made some corrections. Then he conducted the first try out on 200 students from Shirval, Tal- Khandala & Wai, Tal- Wai of Satara district. He analysed the result and by taking opinion of students, teachers and experts he modified the interest inventory. Then he developed the Google form of it. Then from three Tahsils namely Wai, Khandala and Koregaon of Satara district he conducted the survey in 11 Junior colleges. Total 785 students participated. Then in analysis he allotted 1 mark for Like(L), 0 mark for Indifferent(I)



and -1 mark for Dislike(D). After that he calculated the physics interest scores of all students by using Microsoft Excel.

Then for analysis of data by using Microsoft Excel researcher compared the scores of of students scoring below 80 % and above 80 % marks at SSC in Maharashtra.

- i) Schools of the students.
- ii) Financial condition of the parents.

Analysis Of Data

Researcher used average scores of students with above attributes. In addition to that He prepared Graphs i.e. Pie diagram, Bar Graphs & Histograms.

Table 2:

(Table showing No of students scoring below 80 % and above 80 % marks & Avg. score of Interest in Physics for same students as per their schools)

			No. of	No. of	Avg.Score	Avg.Score
Taluka	Sr.No.	Name of Jr. College	Students	Students	of Students	of Students
			Below 80	80% &	Below 80%	80% &
			%	above		above
	1	Kisan Veer Jr. College, Wai	199	252	65.73	83.53
	2	Kanya shala & Jr. College, Wai	01	07	55.00	104.29
	3	K.B.P. Jr. College, Wai	35	36	53.94	81.61
	4	Mahatma Gandhi Jr. College, Panchwad	08	03	87.63	65.67
Wai	5	Swarajya public school Jr. college, Bhuinj	02	02	44.00	98.50
	7	Dnyansawardhini Jr. College, Shirval	11	36	87.73	84.47
Khandala	8	Rameshwar Vidyalaya & Jr. College, Wing	07	05	77.57	82.60
	9	Rajendra Jr. College, Khandala	36	26	75.25	78.62
	10	M.K. Mane Jr. College, Deur	28	21	73.75	104.33



	11	V.D.P.	Jr.	College,	11	21	60.73	9.81
		Rahimatpu	ır					
Koregaon								
	12	B.V.M.	Jr.	College,	19	19	75.47	82.47
		Wagholi						
		Total			357	428	67.78	84.75

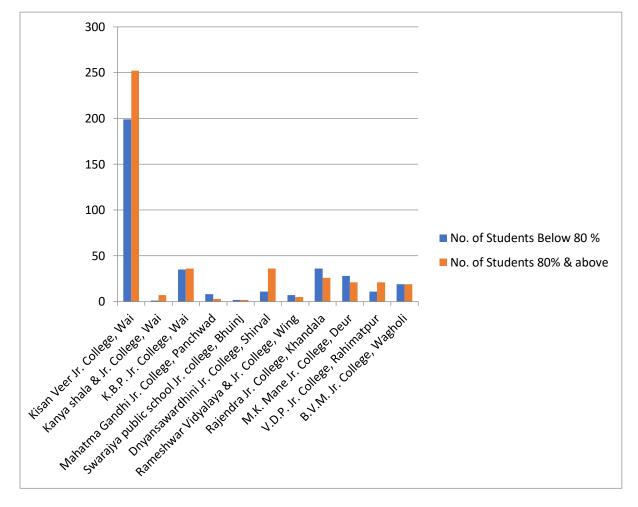


Figure 1. Graph showing No of students scoring below 80 % and above 80 % marks & Avg. score of Interest in Physics for same students as per their schools



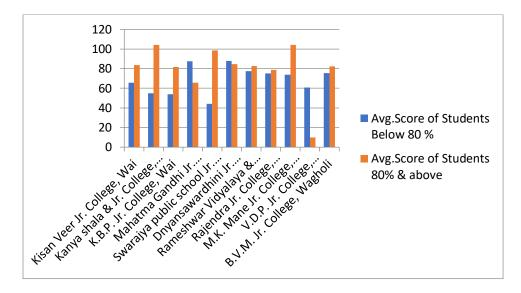


Figure 2. Graph showing Average score of students scoring below 80 % and above 80 % marks as per their schools.

By observing or calculating the averages he observed following scores.

Table 3. The average scores students scoring below 80 % and above 80 % marks at SSC are as below.

-	Below 80 %	80% & above	Total
No. of students	357	428	785785
Average Score	67.78	84.75	77.03

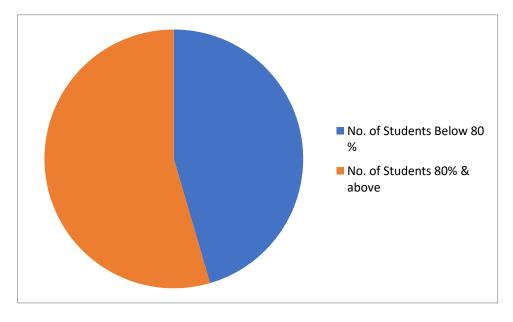


Figure 3. Graph showing No. of students scoring below 80 % and above 80 % marks.



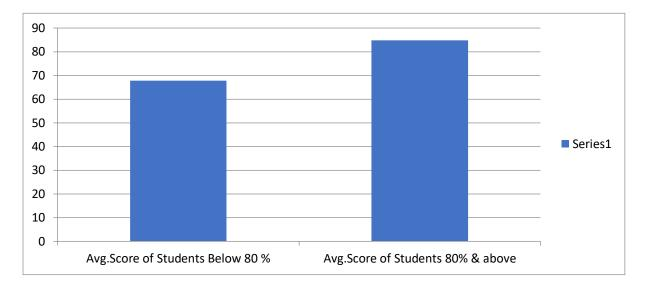


Figure 4. Graph showing Average score of students scoring below 80 % and above 80 % marks.

Table 4.

(Table showing No of students scoring below 80 % and above 80 % marks at SSC & Avg. score of Interest in Physics as per their parents income level)

			No. of	No. of	Avg.Score	Avg.Score
Sr.No.	Financial condition	of	Students	Students	of Students	of Students
Parents	Farents			80% & above	Below 80 %	80% & above
1	0 – 1 Lakhs		312	371	67.78	85.31
2	1 – 2.5 Lakhs		21	28	85.57	74.71
3	2.5 – 8 Lakhs		16	23	43.13	72.09
4	Above 8 Lakhs		8	6	7.13	90.00
Total		357	428	67.78	84.75	



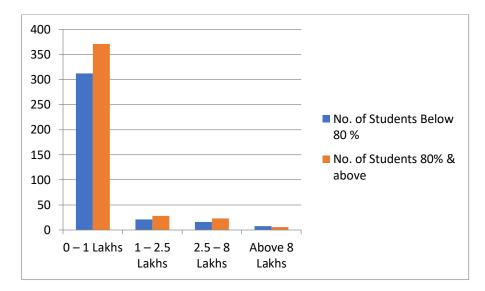


Figure 5. Graph showing No. of students scoring below 80 % and above 80 % marks with their parents annual income.

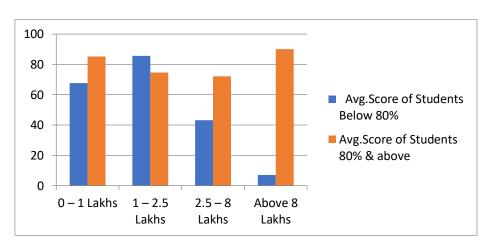


Figure 6. Graph showing Average score of students scoring below 80 % and above 80 % marks with their parents annual income.

 Table 5.
 (Table showing the average scores for students considering the income level of parents

i.e. 0 – 1 Lakh, 1 – 2.5 Lakh, 2.5 – 8 Lakh & above 8 Lakh .)

-	0-1 Lakhs	1-2.5	2.5 – 8 Lakhs	Above 8	Total
		Lakhs		Lakhs	
No. of students	683	49	39	14	785
Average Score	77.30	79.37	72.00	69.57	77.03



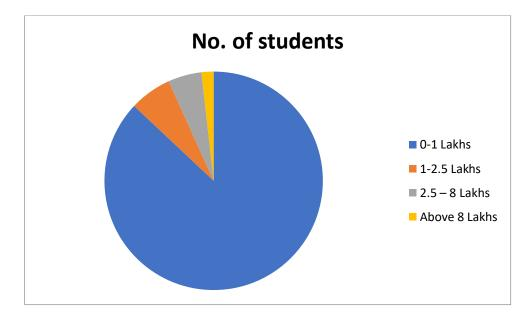


Figure 7. Graph showing Total no. of students scoring below 80 % and above 80 % marks with their parents annual income.

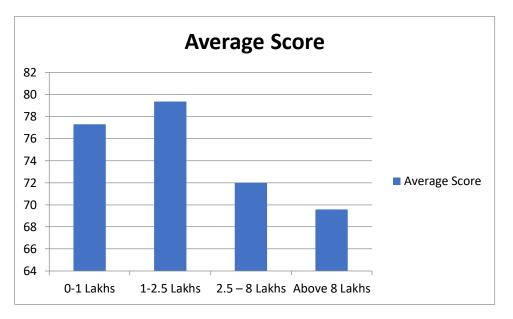


Figure 8. Graph showing Average score of students scoring below 80 % and above 80 % marks with their parents annual income.

CONCLUSIONS

- i) The students whose parent income is in between 1 2.5 Lakhs (Avg. 79.37) have more interest in Physics as compared to other students.
- ii) The students whose parents income is above 8 Lakhs (Avg.69.57) have less interest in physics as compared to other students.
- iii) The students whose score is 80 % and above it (Avg. 84.75) have more interest in Physics.
- iv) The students whose score is below 80 % (Avg. 67.78) have less interest in Physics.

REFERENCES

Int Clinc Med Case Rep Jour (ICMCRJ) 2023 | Volume 3 | Issue 2



- 1) Kothari C. Research Methodology. New age international, Mumbai 1990.
- 2) Kumar R. Research Methodology. New Delhi. Sage Publication 2011.
- 3) Bhandarkar K. Statistics in Education (made easy). Hyderabad. Neelkamal publications 2006.
- 4) M Phill Desertation. Jadhav V. Preperation and standardization of an interest inventory for Educational Technology 1998.
- 5) Sali VZ. Thesis. Construction and standardization of unit tests in physics for pupils of standard VIII. 1998.