1980 WORKSHEET: Drive shipments

Manufacturer EMM Date 3/17/80 DENNY KEASLER

N.

								Forecast						
	Cumulative shipments year end, 1978		1979 net shipments			1980 1981					198	1983		
	U.S.	Non-US	WW	<u>U.S.</u>	Non-US	WW	US	WW	US	WW	US	WW	<u>_US</u> _	WW
GROUP: 3/2						0								
TOTAL units (000)								-		-			-	
Captive units (000)							_		-				-	
PCM units (000)									-					
PCM AUP (\$000)												-		
OEM units (000)									-	-				
OEM AUP (\$000)									·			110	RA	TUN
GROUP: FIXED												Vi	-10.	
TOTAL units (000)							-			_				
Captive units (000)							-				—	1 <u>0000000</u>		-
PCM units (000)		1		1										
PCM AUP (\$000)													-	-
OEM units (000)	1.													
OEM AUP (\$000)							-		-					
GROUP: CART LIZ													20	5-0
TOTAL units (000)						2.5			-				200	1306-2400
Captive units (000)													—	_210/140h
PCM units (000)	_													
PCM AUP (\$000)						-	-			-				The states
OEM units (000)	_			90	_10	2.5	)	1647			-			-
OEM AUP (\$000)						2.962		3,3						-

1980 WORKSHEET: MISCELLANEOUS DATA FOR 1979

Manufac	turer E	MM	312		
Date _	3/17/80	DENNY	KESSLER	_	

10

35

50

5

GROUP: CHUT

( )

8%

Non-captive drives sold as subsystems (%)

Service and parts (% of disk drive revenues)

75-: 600 =

Jenny Fessler 3/17/80 EM Bergel god div. new grod. Algord YE 79 monthy sale thus mind 80 Alery -

1979 DISK/TREND INTERVIEW CHECKLIST	Manufacturer EALA Date 3/6/79
<pre> Specifications worksheets Shipment worksheets Misc. data worksheets</pre>	Price lists JIM MOORCOMED Catalog pages Additional contacts
Drive licensees Geographical area	Sales Sales history Outlook

Major customers

PUESSY DATA TERMINARS ZILOR UNIVAE - MLPS

Outside purchases -- unique/critical parts Sbartog of So wild disks is a current public for wedge division

312 - cart interfore, car fungrade - reduced maintenance, no bead alignments Major advantages, own drives

General	ANT THES ENOT YET	- IN PRODUCTION
V.C. BIZEWOLVE TO	CMD? YEST 316 MIX	? - June/Juny FCS
WINCH ? NO 8 INCH? NO		
0,000, 10		

Net sales FY ending	<u>1977</u>	<u>1978</u>
Company net sales		
Company net income		

1979 WORKSHEET: Drive shipments

2

2

3

Manu	fa	C	tu	re	r	
		-			•	

facturer <u>FMM</u> Date <u>3/16/79</u>

		Cumula	tive shipm	ents				Forecast			1
		yea	r end, 197	7	and the second se	net shipme	State of the local division of the local div	1979	1980	1981	1982
	GROUP: CATET 212	U.S. LAB	Non-US	WW	<u>U.S.</u>	Non-US	WW	<u>US</u> <u>WW</u>	<u>US WW</u>	<u>US WW</u>	<u>US</u> <u>WW</u>
203-1	TOTAL units (000)										
20%-1	Captive units (000)	-									
303-1 -2	PCM units (000) PCM AUP (\$000)	1		-	_		_				
306 -1	OEM units (000) OEM AUP (\$000)	<u>_7.8</u>	1.0	10.8	2.0	.4	2.4 3.2	85% 3.0- 3.3 5/08-3100	<u> </u>		
-	GROUP: $CA12T > 12$ TOTAL units (000)	2-MB									
	76 Captive units (000)	-									
316	PCM units (000) PCM AUP (\$000)	-					_				
	OEM units (000) OEM AUP (\$000)	=	1				<u> </u>	<u>99% ,7</u>		·	
163	GROUP: FIXED 2 30 TOTAL units (000)	MB									
105	Captive units (000)										
	PCM units (000) PCM AUP (\$000)				-						
	OEM units (000) OEM AUP (\$000)	1.3	.3	1.6			,150	<u> </u>			

### 1979 WORKSHEET: MISCELLANEOUS DATA FOR 1978

Manufacturer	EXIMA	
Date	3/16/79	

25-90\_\_\_\_\_

10\_\_\_\_\_

5\_\_\_\_\_

15%

	CAR
GROUP:	-

U.S. distribution channels for non-captive disk drives

Mainframe computer manufacturers

Mini/micro computer manufacturers

System OEMs/systems houses

Independent peripherals suppliers

Direct to end user/retail dealers

Non-captive drives sold as subsystems (%)

Service and parts (% of disk drive revenues)

1978 WORKSHEET: Drive shipments

Ze

2

Manufacturer: EMM Date: 4/4/78

								· · · · ·	Foreca			the second			
		Cumula	tive ship r end, 1	pments )76	1977	net ship	menta	197	the second se	19	the second second		80	1 martine	81
		1000	Non-US	WW		Non-US	WW	AGR	US	AGR	US 1/2	AGR	US A	AGR	US
	GROUP: CART 212 MB														
103-2	Captive units (000)													-	
06-1	PCM units (000)														-
06-2	OEM units (000)	8.9	.9	9.8	.940	020	.990	1730	2000	HAN'S					
303-2	PCM AUP (\$000)														
1- 206	PCM ALP ( \$000)	_													
2-30	0EM AUP (\$000)				-		2.8	3,2							
	GROUP: CART > 12 MB	F	es YI	7.8											
12-25	Captive units (000)						-								
12-50	PCM units (000)														
12-76	OEM units (000)						-	,2/0							
	PCM AUP (\$000)														
	FCM ALP (\$000)							. Inter							
	0281 AUP (\$000)						-	404.5						-	
	GROUP: SMD														
42	Captive units (000)				a state	-									
	PCM units (000)							_	_	_	_				
	OEM units (000)														
	PCM AUP (\$000)		-		the second second							_		-	
	PCM ALP (\$000)		Landan			Linking						-			
	0EH AUP (\$000)				-	-	-	-		_					

	-		
1978	WORKSHEET:	Drive	shipments

103

Manufacturer: EtaM Date: <u>4/4/58</u>

							Forecast			
	Cumulative shipments			-		1978	1979	1980	1981	
		r end, 19	WW	and the second se	shipments -US WW	AGR US	AGR US	AGR US	AGR US	
GROUP: FIXED C12MB	the second se	Non-US		U.S. Non		-ff		- <u>-</u>	- <u>f-</u> -	
Captive units (000)	-		Name of Street, or other							
PCM units (000)										
OES units (000)	1.0	.3	1.3	.280	290	.1/0				
PCM AUP (\$000)										
PCM ALP (\$000)					Martin State					
0EM AUP (\$000)					1750					
GROUP:										
Captive units (000)										
PCM units (000)										
0EM units (000)										
PCM AUP (\$000)										
PCM ALP (\$000)										
0121 AUP (\$000)										
GROUP:										
Captive units (000)										
PCM units (000)										
OEM units (000)					- Canalis !					
PCM AUF (\$000)							· · · · · ·			
PCM ALP (\$000)										
0.E21 AUP (\$000)										

Manufacturer	Etilg	0
Date4 /	1/78	

------

10

2 \_\_\_\_\_

60 \_\_\_\_\_

28

0

-----

DISA	<
CAR	T

GROUP:

### U.S. distribution channels for non-captive disk drives

Mainframe computer manufacturers

Mini/micro computer manufacturers

System OEMs/systems houses

Independent peripherals suppliers

Direct to end user/retail dealers

Non-captive drives sold as subsystems (%)

Service and parts (% of disk drive revenues) 0

30%

4/4/78 FRAM - JACK MCLAUSHLIN V.C. BROWN - BOUGHT NON-EXCLUSIVE MES. RIGHTS. PLANS TO PRODUCE 2,000 DRIVES IN NERT 5 YEARS EMM CATET. DRIVE CUSTOMERS: HONEYWER (1977) PLESSY XYLODIC V-C. BROWN EUROPEAN DISTRIBUTOR: TALLY 312 - EXPERT FCS 4/78 - PLAN TO INCREASE CAPACITIES TO MATCH PHOENIX /HUNTER - ATTEMPTING TO SELECT CUSTOMENS WITH APPROPRIATE GROWTH PROFILE: SLOW - STARTING BROWTH CURVE, SO EANING CAN PROVIDE PROPER SUPPORT - 2250 SPINDLES IN 1978 TRIDENT - PHASING OUT SUBSYSTEMUS - CART: PHASING OUT 312: WILL EMPHASIZE WINCH - NEXT PROGRAM: COULD DEVELOP OR BUY LICENSE MEDIA: DEMM MEDIA OPERATION WILL ASSEMBLE 312 CHATRIDGE (2) WINCH, HDA SOURCE UNKNOWN UNTIL PLANS ARE FIRM - BUT IT'S ASSUMED THAT HOA ASSY WILL BE INTERNOL. DYSAN 13 CURRENT Source FOR 312 DISKS

35.00	and in
man	nura

Date: Z/23/77

.

							Fore			east			
		tive shi		1076	net shipm	onto			1978	19		19	
	and the local division of the	r end, 1 Non-US	WW	U.S.	and the second se	WW	AGR	US	AGR US	AGR	US	AGR	US
GROUP: DEK CART		Taga											
Captive units (000)						ile 9							-
End user AUP (\$)							-				-		_
Non-captive units (000)	MOSTRY		8750	100 %		100004113	0		+26/30				
OEM AUP (\$)													
End user AUP (\$)													
End user ALP (\$)													
GROUP: EIXED (103)													
Captive units (000)							-			-			
End user AUP (\$)													
Non-captive units (000)	×-105724		650	100%		80 UNITS	-						
OEM AUP (\$)										-			
End user AUP (\$)													
End user ALP (\$)								-					
GROUP: SMD								im					
Captive units (000)							Loui	NAL-					
End user AUP (\$)													-
Non-captive units (000)										-			
OEM AUP (\$)							-						
End user AUP (\$)													
End user ALP (\$)							_			-			

### DISTRIBUTION CHANNEL SUMMARY U.S. NON-CAPTIVE DISK DRIVES:

Includes U.S. public sales or leases by U.S. or non-U.S. drive manufacturers only; does not include shipments or internally manufactured drives by computer manufacturers or system OEMs to end users.

	1976 U.S. net shipments	Forecast			
Distribution channel	Units (000) %	1977	1978 _%	19 <b>7</b> 9	1980 %

Medium/large scale computer mfgrs

Mini/micro computer manufacturers

20/30%

System OEMs/system houses

Independent peripherals suppliers

Direct to end user

Total



EMM - JACK MCLAUSTUN

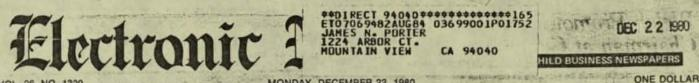
SMD: XI ODER 412 (BD 50) - AUKILATELE TO TAKE ORDERS NOW, BUT NOT PUSHING IT.

NEW: MODEL 312 - UP TO 72 MB

	DISKS	DATH SURFACES
F:	3	5
R:	1	2

2/23/77

4444 BPI 370 TPI TRANSFER RATE 388 KS/SCE SCAMPATE SCRUG SURFACE 3330 HEADS/AUCUA ANNOUNCE: 4/77 DELIVERY: LATE 4077



VOL. 26. NO. 1320

MONDAY, DECEMBER 22, 1980

## FCC Deregulation Plan Exempts Bell, WU, Independents

By M.J. RICHTER WASHINGTON - With an eye toward reducing regulatory costs, the Federal Communications Commission last week proposed to back off from regulation of all common carrier service except those of AT&T and the independent telephone companies and Western Union's telex and TWX. Suggesting that market dominance was determined by the ability to control both access to facilities and prices, the FCC concluded there may be little justification for government regulation of specialized common carriers, resale firms, domestic satellite carriers, resellers of domestic satellite services and miscellaneous carriers.

services and miscellaneous carriers. Should the FCC eventually adopt its own proposal, companies such as MCI and Southern Pacific, ITT's Domestic Tran-smission Systems, Graphnet, RCA Global Communications, and Western Union's satellite ventures, American Satellite and Eastern Microwave, would be freed of virtually all government regulation.

In related action also aimed at replacing government regulation with market forces,

the commission last week formally adopted its earlier Second Computer Inquiry ruling which allows AT&T to provide terminal equipment and enhanced services through a separate subsidiary (EN, April 14).

Early last month, acting on petitions for reconsiderations, the FCC rebuffed staff recommendations, the Fee Feedred staff recommendations by orally voting to ex-clude GTE from the structural separation requirement (EN, Nov. 3) which was originally proposed.

Last week's adoption of official language See FCC, Page 8



TAKING THE BOSS TO LAUNCH: Henry Hockheimer, president of Ford Aerospace & Communications, right, is momentarily distracted as he enters the launch area at Cape Canaveral with his boss, Philip Caldwell, Ford chairman. The two executives attended the first launch of the Intersat-5 global communications satellite built by the Ford subsidiary.



Price/Performance Write for New Catalog SIMPSON ELECTRIC COMPANY

853 Dundee Ave., Elgin, IL 60120 (112) 697-2260 • Telex 72-2416 (See Simpson ad on page 32)

## **127-PIECE TERMINAL ORDER Rules** Against Supplier For Pre-Empting Distributor

By JEFF MOAD

SAN FRANCISCO - A federal judge has ruled illegal the attempt by a peripherals manufacturer to pre-empt one of its distributors on a 127-piece terminal order by qualifying the account as an OEM and offering a lower counter-bid

According to the ruling, Applied Digital Data Systems was found guilty of interference with the business of distributor Consolidated Data Terminals Corp., and has been ordered to pay CDT \$655,544.50 in damages. The ruling could set a precedent in small computer and

peripherals' supplier/distributor relationships, which are seriously strained by charges of price aggressiveness and saturation distribution in the present soft market. U.S. District Court Judge Daniel H. Thomas, in a ruling

which followed a week-long trial here in September, found that ADDS "wrongfully interfered with CDT's economic relationship with Intel" when, in June, 1978, ADDS readjusted its bid on over 100 terminals to be purchased by Intel and won the order, which had initially been awarded to CDT, a dis-tributor of ADDS Regent 100 and Regent 200 terminals.

CDT became an authorized non-exclusive distributor of ADDS terminals in 1976. The company dropped the ADDS products in July, 1978, just after it lost the Intel order to ADDS and added Televideo and Hazeltine terminals to its catalog.

Judge Thomas, in his ruling, said the June, 1978, order by Intel was for 127 terminals for internal use. The order attracted bids from CDT, ADDS and other companies, but the See COURT, Page 34

## **Estimate \$3B** Orders In U.S. NTT Accord

#### By JACK ROBERTSON

WASHINGTON - The U.S. and Japan late last week signed a bilateral agreement opening up Nippon Telephone & Telegraph (NTT) procurements to foreign competition — which departing U.S. Trade Representative Reubin Askew estimated would make \$3.3 billion in purchases available to American telecommunication firms.

The complex agreement puts \$1.5 billion in NTT purchases mostly for routine items - under the legal conditions of the international GATT Code on Government Procurement.


Mr. Askew said the remaining \$1.8 billion is covered by the separate U.S.-Japanese bilateral pact, involving mainline telephone switching, computing and transmission equipment. Because this gear is not under the GATT code, however, the Japanese pledged to follow open buying practices "consistent with the GATT government code."

The agreement included several specific procurement steps for NTT to take when dealing with U.S. telecommunications companies

• NTT will issue in a timely manner an RFP on any poten-tial purchase of the sophisticated telecommunication equipment, covering the nature and quantity of product, delivery date, information on supplemental procurement documents, economic and technical requirements, and assurance that firms which qualify will be considered for follow-on procurements

 U.S. firms responding to the RFP will be provided ade-quate documents to form the basis of their proposals, with criteria for selection and award of contracts spelled out, including any factors for compatibility with existing systems, quality control and stable supply. • Competing firms will have

no fewer than 30 days See U.S.-JAPAN, Page 4



By IRA SAGER SAN JOSE, Calif. -Electronic Memories & Magnetics Corp. last week sold off its Computer Products division to a group of employes who will split the division into two companies. The Computer Products

division, which was purchased for an undisclosed amount of cash by an employe group headed by the division's general manager Ed Farris, will be divided into a leasing firm and a service and support company. Both firms will handle the entire range of See EM&M, Page 6



### Information

processing/continued

worth of this equipment, including ruggedized versions of an Intel Corp. board microcomputer. Taylor sees his business rising to \$70 million annually by 1985 as defense spending rises and computers move on to factory floors and other such industrial locations as oil drilling rigs.

But history may be repeating itself for EMAM. The company has run into a problem with its ruggedized computers that resembles those that got it into trouble with its high-growth businesses in the first place. It was hit with a patent infringement suit from Digital Equipment Corp. (DEC). That action delayed for two years the marketing of a ruggedized version of the PDP-11 minicomputer. "We didn't think DEC would care," says Taylor.

EM&M settled the case by signing a licensing agreement with DEC last spring, agreeing to pay royalties for using the computer. The agreement also limits sales to military markets, squelching EM&M's plans to sell the minicomputer for industrial applications. Taylor figures that he still will make his sales goal in this business. And at least one outsider believes that he may have a chance. "High growth is just not their style," says consultant Porter, but "there are tens of thousands of unglamorous companies in the U. S. Maybe it's plausible for EM&M to be one of them."

## Northern Telecom's U.S. albatross

When Northern Telecom Ltd. swooped down in 1978 and purchased Sycor Inc. and Data 100 Corp., the acquisition of the two U. S. computer terminal companies seemed to be the perfect strategy to propel the big Canadian maker of telecommunications equipment to the forefront of the emerging U. S. market for automated office equipment. But a steady stream of management defections has decimated these organizations (BW-Jan. 28), and, rather than being an easy way into the U. S. marketplace, the two companies have turned into a heavy drag on profits.

Just how large a profit drain was made clear when Northern Telecom reported on July 25 that its second-quarter earnings had dived 98% to a mere \$616,760 from \$26.9 million in the corresponding quarter last year. On top of that, revenues, which have risen at a compound rate of 17.7% over the past five years, grew only 5.7% to \$482.1 million in the quarter.

Surprised. To some degree, Northern is experiencing the same recessionary pressures that have caused lower secondquarter earnings throughout the telecommunications industry. Net income slumped 20% to \$133 million at General Telephone & Electronics Corp., and United Telecommunications Inc. reported earnings off 7% to \$43.7 million. But the magnitude of Northern Telecom's slide made it apparent that more than the state of the economy was involved. Indeed, the company had been warning of a poor second quarter but admits that even it was surprised by the bad results.

The major source of these disappointments was Northern Telecom Systems Corp., which had absorbed both Sycor and Data 100. Heading the list of problems at the U. S. subsidiary is continuing management turnover, which began two years ago at the time of the acquisitions. Marcelo A. Gumucio recently took over as the subsidiary's fourth president in two years after Leonard N. Mackenzie terminated his 16-month stint to join General Automation Inc. as president.

Sales at Northern Telecom Systems are not showing much signs of life either. Last year sales of existing prod-

ucts were flat, and efforts to create an "office of the future" product line fell by the wayside. Corporate executives concede that terminal sales in the quarter just ended were way below expectations.

Souring the outlook for any fast turnaround on profits at the U.S. subsidiary is a new leasing policy that eliminates third-party leasing, a practice in which Northern was paid for equipment going out on lease and a leasing company financed such customers. Now Northern says that it plans to finance its own leases. That can only hurt short-term profits, because the income from leases will be spread over several years. At the same time, Northern will be forced to put a lot of capital up front.

At the request of the new U.S. management team, Northern Telecom has also written off obsolete equipment and inventories at its U.S. operations. While this contributed to the second-quarter profit decline, it should mean higher earnings in the immediate quarters ahead.

Worthless goodwill. The only other major write-off expected sometime soon is a large portion of some \$90 million in goodwill and other assets from the Data 100 and Sycor acquisitions that Northern Telecom has carried on its books since it acquired the two companies. Goodwill represents the difference between the amount paid for a company and the book value of its assets—essentially the price paid for its reputation. Because of the manifold problems at Northern Telecom Systems, many analysts believe that this goodwill is rapidly becoming worthless.

Northern, in fact, had hinted that it might take this write-off in the second quarter. But industry analysts speculate that the company decided to wait because taking it now would have meant a loss for the quarter. The move, however, is not far off, they believe. "The decision is being thrust at them because if the assets are not being carried at true book value, it's the company's obligation to reduce them," says William R. Becklean,

Gumucio: Battling Northern Telecom Systems' profit woes.



INFORMATION PROCESSING

## Ontel Melds U.S., Int'l Mktg. Roles

WOODBURY, N.Y. — Ontel Corp., seeking to expand both its domestic and international sales and marketing activities, has coordinated those functions under marketing vice-president Edward J. Heinze.

Heinze, until recently Ontel's domestic sales vice-president, now assumes additional international sales and marketing responsibilities formerly held by Frank Kirby, Ontel's previous international marketing vicepresident.

Kirby, who was promoted to senior vice-president for business development, now is responsible for planning and implementing strategic corporate activities, with primary emphasis on overall business expansion.

Both Heinze and Kirby report to Ontel president David Ophir. Additionally, Ontel has established three new sales and mar-

lished three new sales and marketing positions, each reporting to Heinze.

Douglas Wagner, former Boston branch manager, was named

### Vance Reelected To IBM's Board

ARMONK, N.Y. — Cyrus R. Vance, former U.S. Secretary of State, has been reelected to IBM's board, increasing the number of corporate directors to 22.

Vance was a member of the board from June, 1969, until December, 1976. He became Secretary of State in January, 1977, and resigned that post last April.

He currently is a partner in the law firm Simpson, Thatcher & Bartlett, New York, and recently was elected a member of The New York Times' board of directors.

### Decision Data Taps Nat'l Sales Director

S

d

10

渴地

1n nd

ay tly

:01

-05

10-

es

1d

ndy has

ick

ter

T as

nsi-

the

rdi-

ties

ige,

hir-

HORSHAM, PA. — Decision Data Computer Corp. has promoted former national product manager Joseph T. Simone to the newly created position of national sales director.

Simone is now responsible for the entire field sales operation for North America.

Simone reports to marketing vice-president Kenneth R. Whitehouse, who formerly held those responsibilities.

Simone's previous duties have been assumed by Herb Dusinberre, product marketing director.

Asst. VP Of Mktg.

Named At Reynolds DAYTON, OHIO – Reynolds & Reynolds Co.'s Professional Systems Division, Walnut Creek, Calif., has named Douglas E. Strasser to the new assistant vicepresident of marketing post.

Previously sales manager for the firm's Business Systems Division, Strasser is now responsible for product development, advertising, promotion and trade shows. national sales manager, assuming some of Heinze's previous domestic sales responsibilities. Brian Stephens becomes gen-

eral manager of Ontel's international sales and marketing organization, Ontel International Ltd. He had been European sales manager. David Schiffer, former inter-

national sales manager, was appointed international market ing manager. Both Stephens and Schiffer assume duties previously held by Kirby. Ontel also said it has opened

Ontel also said it has opened seven domestic branch offices, a central European office headquartered in London and added nine systems and software technicians at the firm's headquarters here, in order to provide a higher level of customer support to Ontel's OEM customer base. Electronic Memories & Magnetics Names Peripherals Division GM

SAN 10SE, CALIF. – Electronic Memories & Magnetics Corp.'s Peripheral Products Division has named Denman D. Kessler general manager, replacing Roger Evans who left EM&M to become terminals product manager at Plessey Peripheral Systems, Inc.

Former national sales manager

for the division, Kessler is now responsible for sales, manufacturing, accounting and marketing.

He reports to vice-president Ed Farris.

The division will not fill Kessler's previous position immediately, it was noted.

XEROX

THE NO. IN THE WAY NO.



A printer isn't much good if it can't do the job when it's needed.

That's why Diablo doesn't just design printers that work. We design printers that keep on working. You can count on them to work overtime from the moment they leave the factory. In fact, they can literally go to work right from the carton.

Diablo offers the widest range of reliable printers and options to give you the flexibility you need. Which stands to reason. After all, we pioneered the daisy wheel technology and we're still the leader in it.

So if you've got a job for a hard-working printer, we've got a hard-working printer for the job.

**Diablo Systems** 

Circle Reader Service No. 041

Cing a further in might the

ting and XEBOX® are trademarks of XEBOX CORPORATION

### Wang Plans 1st Image Printer Shipment No Buyers Found, EM&M

### By GEOFF LEWIS

LOWELL, Mass. - Wang Laboratories, Inc., said it will ship the first production model of its Image Printer by the end of the month a year after the originally scheduled shipment date, and after a variety of modifications to the original design. The printer, which uses a fiber optic

ine primer, which uses a fiber optic imaging technique to transfer test from a CRT to a plain paper copier mechanism, was introduced in December, 1978, and was slated for customer deliveries the following March. According to Thomas E. Turner, Wang's marketing manager for graphic systems, deliveries slipped as the company "went through a long learning cycle" with two unfamiliar technologies - fiber optics and copiers.

As a result, the firm has thus far only delivered machines to four "beta test" customer sites. The machines, each of which is supported by a duplicate unit at a nearby Wang office, have un-dergone a number of modifications and adjustments aimed at perfecting the non-impact printing technique and improving reliability. The improve-ments have been incorporated in production models which are scheduled

to start reaching customers next month at a rate of four to six units a month, Wang said

WP Quality The main hurdle Wang has had to overcome in bringing the printer to market is understood to be deriving the required print quality for word process-ing. The printing mechanism itself is based on the Ubix plain paper copier manufactured by Konishiroku Photo of Japan and marketed in the U.S. by Royal Business Machines under the name Royfax. The first modification Wang made

was to ahandon the convenience copier feature with which the machine was in-Continued on Page 43 SAN JOSE, Calif. -- Negotiations between Electronic Memories & Magnetics Corp. and several companies in-terested in acquiring EM&M's Peripheral Products division here have fallen through, and EM&M officials last week said the operation will be substantially closed down by the end of February.

Will Shut Peripherals Unit

EM&M had said late last summer it would close the disk drive operation by this month if no buyer could be found. The division is understood to have had annual sales of about \$7.7 million

According to EM&M finance vice-

and the to the

1220

formatte at

-15-1-5-1-1

12/16/20 14

210.23175

- DATS ROS

San States

a states

Ethina.

10000

Same and the

ne 159 VH

WELFOR

auto de

2 / 15 Mar

一百百百

53.5 Mars

+55164

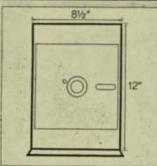
When diskettes went doubledensity, and later double-sided, drive manufacturers tried to adapt their

original single-sided technology. But at MFE, we saw that the old technology would simply be stretched to its limits. It was time to start again.

So based on where diskettes already were, and where they were headed in the future, we designed an entirely new disk drive from the ground up. For totally new levels of precision.

And the results are dramatic. Our drive not only handles doublesided diskettes with ease, it even anticipates still greater disk densities-such as double-track and quad-density designs.

### SMALLER IS BETTER.



The smaller package is a more stable base for high density disks.

We started with the packaging scheme

If you lay a standard 8" diskette on top of the MFE drive, you'll discover that the drive is barely larger than the diskette itself. It actually approaches the theoretical minimum size for a drive.

By keeping internal dimensions small, we achieved the tightest mechanical tolerances of any drive on the market. For example, only 3.4" separate the disk spindle from the stepper capstan, a reduction of 54% over the largest selling drive. And the baseplate, on which everything else is built, is a full 21/2" to 3" shorter. So no moving part in the drive moves further than it has to. And since we were designing from

scratch, we made the entire drive

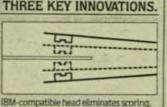
APRIL PROPERTY.

Colorado

Catal Contract

modular. You can get to all the important components easily and remove them without scraping your knuckles or taking apart the drive. The new packaging alone yielded

significant improvements. But we went much further



Both heads move when unloaded.

To handle the double-sided problems we designed a true IBM-compatible head, including tunnel erase. Both heads, when unloaded, move completely away from the diskette surface, eliminating any head or media wear. We introduced a unique half-step positioning motor that drastically reduces error tolerances in track regis tration. Because the motor takes 154 steps per diskette side, instead of the usual 77, it operates far more smoothly and more accurately. In fact, it is 31/2 times more accurate than the largest selling drive. And it's designed to be able to handle twice the number of

tracks per inch. 3. Finally, we developed an optional DC brushless motor. In one stroke, we reduced speed variation of the disk spindle from 2% to a mere 0.4%. We decreased power consumption by 30 watts, and increased drive efficiency by

> The DC brushless motor makes speed control 5 times more accurate than conven tional drives.

an incredible 60-80%. And the DC motor runs so cool, you may even be able to mount multiple drives without. a fan

### A NEW GENERATION.

The MFE drive is the only second generation double-sided drive, built from the ground up for higher precision. and more reliable performance.

Where other companies have reached the end of their technology, we're just beginning.

And you can get our advanced design in single-sided versions, as well as double-sided.

### WE'RE SHIPPING NOW.

In volume. From manufacturing facilities in the U.S. and Europe.

If you'd like a complete demon stration, call toll-free 800-258-3884.

And we'll show you the next generation of floppy disk drives.

(If you're outside the continental U.S. call the appropriate office listed below.)

U.S. Headquarters: MFE Corporation, Salem, NH 03079, Tel. (603) 893-1921, TELEX 947477. West Coast Sales Office: Irvine, CA, Tel. (714) 851-0281.

European Headquarters: MFE Limited. West Lothian, Scotland, Tel. (0589) 410242, TELEX 727827. U.K. Sales Office: MFE Limited, Colnbrook, England, Tel. (02812) 5941. TELEX 848039.

MFE has worldwide distribution. In Europe, contact MFE Products Sa. Vevey, Switzerland, Tel. 021/52 80 40, TELEX 451173, for the distributor nearest you.



「日本かれ」のことと」「日

THE TO VIDE A LOD AND TO STATE

こので、このではないないで、こので、

to the state of the second state

the suble of a state of the state of the

VERE MILE SHEETS THE PROPERTY SHE

president Raymond C. Lawhon, the disk drive manufacturing facility, which grew out of Caelus Memories, purchased by EM&M in 1969, will produce only spare parts for installed disk drives after Feb. 29. He said the facility is expected to have a staff of from 15 to 20. Mr. Lawhon said the division had about 200 employes when purchased by EM&M.

Mr. Lawhon said talks with other companies interested in buying the Peripheral Products division broke off when "no satisfactory conditions could be agreed to." He would not identify any of the companies in-volved in the talks, but sources have indicated that Plessey was among them. Mr. Lawhon said the talks broke off not over financial disagree-ments but because none of the interested companies could fit Peripheral Products division

roducts into their own lines. Mr. Lawbon said the San Jose division will continue to produce disk drives until the end of February, and would either sell the division's customers placed large last orders when notified last year that EM&M would either sell the division or close it (EN, Aug. 27, 1979). Mr. Lawhon said the decision either

to sell or close the division resulted from EM&M's realization that a substantial research and development in-vestment would be required to keep the disk drive operation competitive. Mr. Lawhon said John Barworth

has been named general manager of the Peripheral Products division to replace Roger Evans who recently

Peripheral Products who recently left the company. Caelus Memories, the disk pack company which was split from Peripheral Products division, recent-ly was sold to North American Corp. (FN Date 34 1070) (EN. Dec. 24, 1979).

### Find Ampex Guilty Of Patent Fraud; \$100KtoMemorex

SAN JOSE, Calif. - Ampex Corp. has been ordered by a U.S. District Court judge here to return to Memorex Corp. a \$100,000 license fee, paid by Memorex on an invalid patent in 196

Judge William A. Ingram found Anpex guilty of licensing fraud and misrepresentation to the U.S. Pateni Office on a patent, known as the Talley patent, on magnetic tape coating materials. The judge also found that Ampex violated two separate Memorex patents on disk drive head and arm assemblies.

The suit originally was filed by Ampex in November, 1974. Ampex at that time charged Memorex with pa-tent infringement. Ampex later dis-claimed the patent in question. The suit then reverted to counter charges brought by Memory. brought by Memorex.

The Memorex patents, which Judge Ingram ruled were violated by Ampen included one known as Applequist involving disk recording arm as-semblies and the Higgins-Massaro patent involving disk drive head positioning mechanism.

Memorex officials said the patents and licenses involved in the suit were all in previous-generation devices such as the Memorex 600 line of disk drives

KESLER ENNY P LAUBHTIN:

1

### PERIPHERALS/DATA COMMUNICATIONS -

17,500-Sq.-Ft. Facility Leased by Imlac Corp.

quarters, along with administrative, engineering and marketing staffs, the firm said.

Imlac, a subsidiary of Hazeltine Corp., makes computer graphics ter-

## Caelus Media Sold to No. American

By JEFF MOAD

SAN JOSE, Calif. - Caelus Media Products, formerly a subsidiary of Electronic Memories & Magnetics Corp., has been sold to North American Corp., a New York-based peripherals leasing company, it was learned.

The cash transaction, which has been completed, followed an un-solicited offer by North American in October. Terms of the deal have not

· 小教师 汗

been released. Caelus Media Products refurbishes and sells OEM disk packs and disk cartridges. Its fellow subsidiary, Caelus Peripherals, remains under the EM&M banner. EM&M, however, has said it is looking for a buyer. If a

### Verbatim Sees 2d-Ouarter Net Off

SUNNYVALE, Calif. — Verbatim Corp. said low sales volume and a severe quality control problem will push down the profit for the second quarter ending Dec. 31 "substantially lower" than both the previous and

lower than both the previous and year-ago quarters. Verbatim, which makes disk and tape media, said it received fewer orders than anticipated for its older line of single-sided diskettes and more orders than it could fill for its birth or the single-side disketter line.

higher-capacity diskettes line. Wiley L. Carter, vice-president of where the staff of the production of the finance, said the company has taken steps to shift its production to the higher-density products and expects that its order rates and profit figures will recover by the end of the current fineal wars. fiscal year.

"Assuming no reduction in current "Assuming no reduction in current order rates and a continuation of cur-rent operating performance, profils for the fiscal year will be above those of the prior year." Mr. Carter said. "Verbatim earned \$2.3 million, or 17 the abase for fixed 1075 For the

\$1.70 a share, for fiscal 1978. For the at or a snare, for fiscal 1978. For the first quarter ended Sept. 30, the com-pany reported a profit of 30 cents a share; for last year's second quarter, earnings amounted to 36 cents a share

Mr. Carter also said a problem with faulty material supplied for diskette jacket liners had a "severe effect" on second-quarter earnings

### Fujitsu, Amdahl Eye Mktg. Deal

#### **Continued From Page 18**

Siemens. The 2806 is about a year old. Fujitsu owns an estimated 26.7 per cent of Amdahl's outstanding com-mon stock and is a supplier to Amdahl for the latter's 470 line of IBM-

or the latter s to me of abor compatible computers. Amdahl's interest in developing a communications product line was documented earlier this year when the company made an unsuccessful bid for Comten, a maker of data com-munications computer systems even munications computer systems even-tually acquired by NCR. Amdahi's recent abortive merger

discussions with Memorex were also said by observers to have offered Amdahl a communications processor product potential, in addition to data storage peripherals. Memores markets two front-end communications processors. Sources said Fujitsu has informally

talked to other U.S. companies about marketing the 2806 in this country but

marketing the 2006 in time country out the Japanese firm has apparently set-tled on negotiating with Amdahl. Beyond the obvious compatibility of a communications processor product line with Amdahl's current line of large-scale computers, sources said Amdahl is being pushed to consider directly entering the communications market by the probability that IBM will increase communications capability in its anticipated H-Series, the next line of large-scale IBM computers

employes, up from about 40 a year ago, according to Mr. Good. According to EM&M vice-president

Edward Farris, Jr., the offer from Edward Farris, Jr., the offer from North American Corp. cama after Roger Evans, EM&M general manager at Caelus, left to Join Pies-sey Ltd. as a new product manager. According to Mr. Farris, "We weren't looking to sell the subsidiary, but the North American offer was too good to two down." turn down.

president, Martin Suverman, nas saiu Caelus Media Products will continue to operate relatively independently. Mr. Good said Caelus plans to reduce its dependence on OEMs and to beef up its manufacture of 80-, to 300-megabyte disk packs.

According to Mr. Good, who re-mains at Caelus, North American president, Martin Silverman, has said


NEEDHAM, Mass. - Imlac Corp. said it has leased a 17,500-square-foot building near its headquarters, here. The new facility will house manu-facturing operations, which have been at the 40,000-square-foot head-

Sankyo Stands Tall.

minals

### Sankyo's FMC-100 Ultra-Mini Floppy Disk Type Transport with Controller.

Not only does the FMC-100 stand tall over the others, it is designed to really perform. As FMC-100 accepts an ultra-mini floppy disk sheet, it has a memory capacity of 8K bytes (1 track). Yet, it has a price only 1/6 that of what you



For more information, please write to Sankyo at the address below:

Sankyo Sankyo Seiki Mig. Co., Ltd. Data System Div. 17-2, 1-chome, Sh Minato-ku, Tokyo 105, Japan. Tel: (03) 502-3711 TELEX: J 29548 ELECTRONIC NEWS, MONDAY, DECEMBER 24, 1979

Memorex Sees Profit Sag In Qtr.; Cites 'Soft' Orders

12

SANTA CLARA, Calif. — Citing pricing pressures, production problems and inflationary cost increases, Memores chairman and chief executive Robert C. Wilson last week said the company will report a fourth-quarter, 1979, profit sharp-ly lower than the \$12.4 million profit reported this time last year.

Mr. Wilson said Memorex' fourth quarter will show a profit, but net earnings will be "less than half" of the \$7.1 million profit reported last quarter. Memorex' current problems will continue to plague the company

buyer cannot be found by the end of February, the Caelus Periperals operation will be closed, EM&M has said (EN, Aug. 27). Caelus Media Products and Caelus Peripherals became a part of EM&M

in 1970. North American Corp. is privately-held.

According to Caelus Media director of operations, Pern Good, the sub-

in 1980, he said. Memorex' fourth quarter ends this month. Results are expected in January, a spokesman said.

In addition to pricing pressures and production problems, Memorex blamed "softness in orders for con-sumer products" for the anticipated poor showing. Memorex officials were not available last week to detail the product areas that have been squeezed by pricing pressures and which consumer products ex-perienced a softness in orders.

Memorex sources last week, however, said production and planning problems have plagued the Memorex 3650 and 3652 disk drive products. Responsibility for the 3650, a 317-megabyte drive introduced 2 a 117-megabyte drive introduced 2 years ago, has shifted from the Media group to the Large Storage Systems group, now headed by James Simpson, who is understood to be working to smooth out production production. Simpson, who is understand to be working to smooth out production problems. The 3652 is the double-denaity version of the 3650, introduced about 6 months ago. Sources said deliveries of both systems are below expectations.

Also behind schedule, according to sources, is the relatively new 3770 disk cache, based on Fairchild-made CCDs. Soon after introduction of the

disk cache, Fairchild raised its CCD prices instead of lowering them, which had been expected at Memorex, sources said. Also cutting into the 3770's business, according to

into the 3770's business, according to sources, have been IBM's main memory price cuts. Mr. Wilson predicted similar disap-pointing 1979 earnings results last Ju-ly, blaming. "IBM's aggressive ac-tions," which he said had reduced prices and "caused customers to delay purchase decision." Mr. prices and caused customers to delay purchase decisions." Mr. Wilson in July said Memorex was "unlikely" to meet an earlier predic-tion of a 25 per cent increase in 1979 net income

At that time, Memores officials blamed IBM's spring 15-per cent price cut on its 3350 disk drives and on some controllers. Memorex subse-

quently cut its own prices. Sources said Memores' soft con-sumer products orders probably referred to its consumer tape and

referred to its consumer tape and commercial video tape lines. Mr. Wilson said that "actions are being taken to address all of these matters, although it is expected that they will continue to impact the com-pany in 1980." No company officials were available to say what actions are being taken. are being taken.

Mr. Wilson also said "International order rates for equipment and worldwide demand for computer media products continue to be strong -JM

## I/O Spec Protesters Fear Monopoly Loss: Commerce

WASHINGTON - The Commerce Department has charged that four-mainframe manufacturers were challenging implementation of federal I/O standards because they would no longer have "absolute monopoly" over sales to the federal government of peripheral devices used with their computers.

government of perspheral device In papers filed in federal court here, the department acknowledged that the standards will have an un-deniable — "indeed, intended" — im-pact on the four major computer manufacturers and other firms by making more connective the overnamaking more competitive the govern-ment's procurement of automatic

data processing equipment. As reported (EN, Dec. 3) the department, which said it expects a quick resolution of the case, has asked the court to dismiss the suit filed by Sperry, Hone Control Data. Honeywell, Burroughs and

Meanwhile, in a related action,

# Judge John G. Penn scheduled a hearing Jan. 3 on the department's motion to dismiss. The judge also slated another hearing Jan. 19 for the companies to designate the kind of documents they will request in sup-port of their demand for summary indemeet.

Despite the companies' claims that the standards are anti-competitive and outdated, government attorneys contend that the standards will actually open up the federal market for manufacturers of peripheral devices.

sidiary expects to report revenues of \$5 million in 1979, a significant increase over previous years. The sub-sidiary currently has about 60

## **EMM Officer Turns Around Caelus Operation**

tronic Memories and Magnetics Corp. (EMM) have been pumping new life into its Caelus division by reorganizing or eliminating unprofitable product lines.

Involved in the founding of Caelus Memories in the 1960s, EMM became committed to the disk drive and disk media business by purchasing Caelus in 1971. More than three years ago, EMM assigned the operation to Vice-President Ed Farris with a charter: make it profitable or get rid of it. Farris has a reputation for turning around some "doubtful" properties.

Prior to Farris' arrival, the Caelus drive operation had not moved with the changing market and lost out on the growth experienced by some of its competitors. Upon taking over, Farris established separate divisions and profit-and-loss status for the disk drive operation (now Peripherals Products Division) and the media operation (Media Products Division). He then evaluated three possible courses of action for the drive division:

· See what the market would bring for the operation and sell if the price was right.

 Make the changes necessary to make it profitable.

· Close it down if neither of the other keeping and dropped them. options were feasible.

time EMM associate known at the company as an austere operations manager. Together they evaluated the operation and started making changes.

ENCINO, Calif.- Managers at Elec- They pared down the general and administrative management, cutting out a layer they felt they could do without. Wolff then started making changes in the manufacturing operation, designing a more efficient, streamlined plant to increase output without increasing labor content and introducing some assembly techniques. Concurrently, he took a careful look at the inventory that was being carried and made reductions and changes.

### Sale to Ball

EMM had a separate R&D facility which was developing a specialized disk drive (compatible with the California Computer Products, Inc. Trident). This represented a significant overhead cost to the division.

Farris sold R&D and the product line to Ball Computer Products. Ball needed the product for its systems operation and couldn't wait for a startup operation to get off the ground; EMM needed the reduction in overhead costs.

Wolff found that in order to survive in a market dominated by a few suppliers, he had to improve the quality of product to ensure competitive pricing and a reasonable delivery. He found several products that weren't worth

Growth also became dependent on Farris brought in Fred Wolff, a long- having the latest generation of product. Farris made a detailed market study and then got the corporation to back his development of a new genera- riety of terminals. The contract is valtion of drives in 1977 for delivery in ued at between \$280,000 and

DO VOLLOLIALIEV2

### 1978.

These drives will increase the company's product capacity range to 76M bytes. They use up to three fixed disks and a removable cartridge. Wolff is projecting volume shipments in late 1978.

EMM has attracted a cross-section of customers - from large OEMs to small, highly specialized systems houses. Another EMM division, Commercial Memory Products, has taken delivery of a number of drives for its small business system (the System 800).

### **Bottom Line Moves Up**

As a result of all these moves, the bottom line in fiscal 1977 showed a net profit of about 8% on revenues of more than \$4 million for the Peripheral Products Division.

Farris is very bullish for 1978. With the backlog in disk drives, he could almost double revenues in a year, he said.

He also noted the company is shipping drives at a record rate. "We feel that we're in a position to become aggressive in our marketplace. We've got the products, production capacity and commitment to make it all work profitably," he added.

However, he doesn't rule out the possibility of selling out if the right price were offered. "You have to look at each deal on its own merit," he pointed out.

Three divisions once on the "doubtful" list now report to Farris. They are all profitable, representing collectively about 30% of the company's 1977 revenues and a significant contribution to the bottom line.

## Contracts

MSI Data Corp. has received an order from Data Systems Corp. for 200 Source 6600 data entry terminals. The order is valued at approximately \$750,000.

Beehive International has signed a two-year contract with Western Union Data Services Co., Inc. to supply a va\$2,000,000 depending on the number of terminals ordered.

Imlac Corp. has received an OEM agreement in excess of \$400,000 from Hughes Aircraft Co., Industrial Products Divison, Carlsbad, Calif., for interactive computer display systems. The systems will be used in the Hughes AM-1 automatic marking system for the garment manufacturing industry.

Heath Co., Benton, Harbor, Mich., has opened a sman business computer operation. This week, **Heath Data Systems** plans to introduce two systems, one based on the **Intel** 8080 and the other on Digital Equipment's LSI-11. The first is priced at approximately \$2,200, while the second, consisting of several components, is to carry a \$6,200 tag. Unlike many of Heath's other products, however, the small business machines will not be offered in kit form.

Declining sales of its word processing systems have prompted Wordplex to largely dismantle its Westlake Village, Calif., marketing operation. Reportedly, after the firm was taken over by AES Data Ltd. last year, AES' parent company Canada Development Corp. moved to eliminate Wordplex's fledgling direct sales force and shifted marketing support operations to Lanier. Lanier is a part-owner of AES and markets the Wordplex systems in the U.S. Meanwhile, in Montreal, AES' vice-president of marketing Robert Karp left early this month when his contract was not renewed.

IBM is remaining mum on further details of its software integration problems which have pushed backed delivery of its System/38 small business computer. "Frankly, we're in a no comment position and we're referring all calls to public relations," said G. Glenn Henry, programming manager for the System/38 in Rochester, Minn. Asked if the company planned to release any information in the near future, Mr. Henry said he doubted it.

## EM&M Will End Disk Unit Through Sale or Shutdown

ENCINO, Calif. — Electronic Memories & Magnetics Corp. late last week said it is negotiating to sell its disk drive operations to an unidentified company but if it is unable to sell that part of the business, it will close its San Jose, Calif., plants by March, 1980.

Edward Farris, Jr., corporate vicepresident and general manager of the Computer Products division, Hawthorne, Calif., said EM&M currently is negotiating with a privatelyheld firm to sell the disk drive operation.

Mr. Farris said "active discus-

sions" have been under way for "about 2 weeks," but he would not identify the firm until it had set terms with its banks. He did say, however, the suitor "is an American company involved in the general industry but not in the rotating head field and it is not Plessey."

He said EM&M expected to know, by the end of September, whether the deal would go through.

"If this one doesn't develop and we can't find another buyer, we will close down as of Feb. 29, 1980," Mr. Farris said.

Continued on Page 32

this year under the university's prime contract with the U.S. Department of Energy, Cray said. The laboratory does energy and defense research, and was the site of the first Cray-I computer, which was later upgraded to 1-megaword size, Cray said.

Cray vice-president of finance John Carlson said the firm had a letter of intent from Sandia Laboratories for the cancelled installation of the \$6.5 million Cray-IB system in the fourth quarter of 1979 under its prime contract with the Department of Energy. It hadn't been decided whether the system would be leased or purchased.

The DOE rejected the proposed contract with Cray for containing specifications that weren't precise, Mr. Carlson said, adding that he didn't know what specifications were involved.

Cray president John Rollwagen said the loss of the fourth-quarter Sandia installation "will not have a significant impact on the company's 1979 results." Cray has experienced higher-than-expected revenues this year from the outright sale of systems rather than anticipated leasing, leaving it in a good cash position, the firm said earlier (EN, July 30).

It will be 6 to 9 months before the results of the rebidding on the Sandia Laboratories contract are known, Mr. Carlson said. Cray will try to book a replacement Cray-1 contract for the fourth quarter, but it isn't likely that can be done, he added.

### Italy Gets Amdahl CPU

TURIN, Italy — Amdahl Corp. has installed a 470-V/5 mainframe at Fiat Auto Spa, here, which will be used for handling production and distribution of cars.

The \$2.4 million machine will run with several IBM computers to match production to demand so auto dealers can order specific models or features in a minimum of time, according to Tarcisio Zucca, chief of the firm's information systems operation. must purchase their present CPUs by Oct. 31, 1979 and a machines to IBM by June 3 order to receive the trade-in a IBM explained.

Industry observers last the plan as "very significan that IBM has more to gain trade-in policy than from the because of the larger numbble customers.

The allowance is calcula sliding scale ranging from 1 if the trade-in is made on Ji 7.3 per cent if made on June said the allowance is to be the purchase price of the ne long as it is not more than 5 of the new purchase price. is determined as of the day of

## DEC ParesV

By ERIC LU MAYNARD, Mass. half its allocation on it has angered its distri

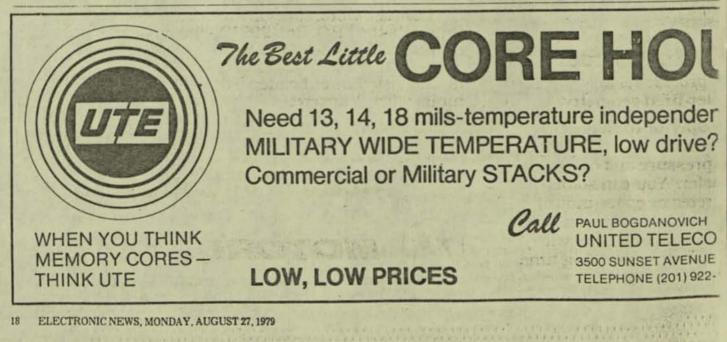
Distributors who had place for 500 or more terminals, to contract and discount all DEC, now receive 20 termonth instead of the 40 they ting until a few weeks ago. This is the successor to the V which was phased out of plast year.

"I think DEC didn't fore plosion of the market," sa minals distributor, who ask name not be used. "I thin poor planning on their par

DEC declined to give figures, but said ther problems in manufacturin

In addition, DEC has ad production to its plant in que, N.M., and sources said turn the plant into its peripherals display man facility.

A reporter's calls to Tony product manager for the V recently moved from P



### PERIPHERALS/DATA COMMUNICATIONS

## Datapoint Adds Terminal, Printer

SAN ANTONIO, Texas — Datapoint has added a CRT terminal and a 160character-per-second matrix printer for its Datashare time-sharing business computers.

The 8200 Datastation can be used to replace the earlier 3600 CRT terminal and uses an RS-232C interface and the manufacturer's 9462 multiport communications adaptor to transmit data at speeds up to 9,600 bits per second. It has a 1,920-character display with five by seven dot matrix characters and includes a 55-key typewriter

### EM&MWillDivest

### **Continued From Page 18**

Affected are the Peripheral Products and Media Products divisions, in adjoining buildings in San Jose. Roger Evans resigned as general manager of the two unprofitable divisions last week. His position is being filled by Mr. Farris. The sale was prompted by EM&M's

decision that disk drive production "is not really in line with the direction of the corporation," Mr. Farris stated. keyboard and an 11-key numeric pad. Features include 10 programmable function keys that can be used for brightness control, tab/cursor positioning and program branching, the manufacturer said. It supports a variety of printers ranging in speed between 80 cps and 340 lines per minute and lists for \$1,450. Threeyear lease pricing is \$47 a month, with shorter leases available, Datapoint noted.

The manufacturer has also added the Model 9622 160-cps printer designed to replace earlier 80- and 160-cps Freedom printers. It is available with both parallel and serial interfaces. The parallel version lists for \$2,745 or \$88 monthly on a 3-year lease and the serial version is \$2,495 with a lease available only when used with Datapoint's 1500 distributed processor.

The printers, Models 9621 and 9622, respectively, are priced at \$1,850 and \$1,795 each in quantities of 50. Both use a nine by nine dot matrix and produce lower-case descending letters and underlines, the manufacturer said.

## Honeywell Offers Its 1st Har

WALTHAM, Mass. — Honeywell last week came out with a new cartridge module disk drive for its full line of Level 6 small computers, repriced the previous disk line and increased the disk capacity of the machines.

The new disk, manufactured by Honeywell's Magnetic Peripherals, Inc. joint venture, comes in two models offering 26 megabytes (13 fixed and 13 removable) and 80 megabytes (13 removable and 67 fixed), Honeywell said. The unit is frontloading, unlike the top-loading cartridge disk previously offered with the Level 6 line.

The firm also said it would discontinue marketing 33 and 128-megabyte drives previously offered as "mass storage units." Also withdrawn is a five-megabyte disk whose entry-level positions will be filled by a 10megabyte (five fixed and five removable) cartridge disk.

The company said the price of the 10-megabyte disk has been lowered to \$11 500, from \$12,700.

The new disk is priced at \$14,000 for the 26-meg version and \$20,000 for the



### **SEPTEMBER 10, 1979**

The record growth of microcomputer-based processing systems and small business systems is opening new opportunities for the manufacturers of mass storage.

Disk and tape drive suppliers are building new technologies into their products and incorporating new marketing tactics, as competition becomes fierce. Independent peripherals suppliers are racing to keep up with the demand—in an effort to position themselves for future competitive markets.

In this editorial newsprint feature, Electronic News will take a close look at independent disk and tape suppliers, catering to the end-user, as compared with the OEM suppliers, who have the systems builder in mind.

As independents move ahead with plug-compatible products, the OEM suppliers are busy selling floppy disks, 8-inch hard disk products, and tape drives offering new levels of recording density.

EN will also focus on an exciting new challenge from the semiconductor houses—the so-called solid-state disk. Using bubble memories, charged coupled devices and standard MOS BAM, new products are

80-meg version. Del rently under way.

Honeywell said ti disks for the Leve repriced so that the p disk includes a Me which previously c purchase tag.

As a result, the 67 storage unit is now \$2 \$25,000, and the 256-r is \$33,000, down fr prices apply only to and larger CPUs, the that cartridge modu available on the Mo lower net prices.

The restriction of

### DEC Par Continued Fi

ecutive who ask anonymous.

"It's a phenomena mand continues as s than in the past," sa president of Nationa munications Corp., 1

"It's a very good much in demand would give a da Loonam, president sociates, Minneapol

But a DEC spokes minal production "meeting all the codenied there were a problems.

Earlier this year, VT-100 was interru while DEC was una supply of video contr sources said DEC ar make the chips itse turned the job over nyvale, Calif.

According to one s were misplaced and delayed further; H Chalmers, termins manager, said: "Ar we had with Signet chips was a probl winter and was respring."

To satisfy deman which uses a 13: screen, compared screens on most o CRTs, distributors

## Pertec 01

Continued From purchased.

The agreement Philips will not incr tage of ownership for third party seeks tender.

Currently, there at lion shares of Per standing.

On completion of which requires ap boards of directors agencies. Phillips w

### Electronic Neue 9404022222PR12YM 50ELF070224 1919 PERS MONDAY, DECEMBER 10, 1979 25, NO. 1266 Une DOLLAR

## N.A. Philips Battles Dealers Over Computer Withdrawal

By GARY SLUTSKER NEW YORK — A year after it quietly took a \$10 million loss on its small business computer operation and exited from the market, North American Philips faces damages of more than \$20 million in a breach of contract suit in Federal District Court, here.

The suit, brought by 13 former agent dealers of Philips office computers, charges Philips Business Systems, Inc., with breaching its contracts with them and alleges the subsidiary's parents, North American Philips Corp. and N.V. Philips, induced it to cancel its agreements with its dealer distributors. The suit, filed in District Court for the

Southern District of New York, is in the pretrial discovery stage before Judge Charles S. Haight, Jr.

The dealers, which accounted for about half of Philips' 4,000 small business system installations in the U.S., claim in their complaint that their contracts, some of which extended to 1982, were suddenly cancelled in November, 1978

At that time, Philips Business Systems transferred software support and

maintenance of systems installed by its direct sales branch offices - about 2,000 units - to Pertec Computer Corp. (EN, Nov. 20, 1978).

Faced with no outlet for its parent's products in this country, North American Philips began merger negotiations with Pertec and made an unsuccessful bid to acquire 41 per cent of the California peripherals firm. Observers saw the bid as a sign North American Philips wants to re-enter the U.S. computer business though recently it declined to better a higher bid from Triumph Adler, a See N.A. PHILIPS, Page 12

## loyd's Sees PU Losses t \$340M

#### By JOHN BYRNE

ONDON (FNS) - Lloyd's .ondon expects to lose \$340 lion on computer leasing irance, the firm said last k in a rare disclosure that owed by several days Itel's cation that it might seek million in claims.

spokesman for Lloyd's ied, however, that the inance underwriter's projecis were connected with 's intentions.

loyd's estimate ulated for Lloyd's in a ly by First National Bank Boston - represents a 45 cent increase in liability r a previous \$234 million that Lloyd's initially exted on computer leasing. first estimate was made ly this year by Toplis & ding, loss adjusters

loyd's said the liability esate was revised after a re detailed examination of stracts and other docunts by First National Bank Boston, which was commis-See LLOYD'S, Page 37



BUBBLING OVER: H. Dean Toombs, vice-president and head of Texas Instruments' Advanced Front End Prototype Center and magnetic bubble operations (left), and James A. Hutchby, technical program chairman for the International Electron Devices Meeting, respond to off-camera greetings in the lobby of the Washington Hilton last week before the start of sessions. Other photos and a story on the meeting appear on Page 66.

## Jury Finds AT&T Blocked Rival's Interconnect Sales; Assess Damages Today

### By JACK ROBERTSON

BRIDGEPORT, Conn. - A federal court jury here has found AT&T, Western Electric and Southern New England Telephone Co. (SNET) guilty of antitrust violations in blocking competitive sales of interconnect equipment - and will assess damages at a hearing today. The jury found AT&T guilty of six monopolistic practices in

violation of the Sherman and Clayton Acts - anticompetitive pricing, marketing, advertising and introduction of new products, and use of its utility function and protective coupler to bar rival products.

The antitrust suit was brought in 1975 by East Hartford, Conn.-tased Northeastern Telephone Co., a supplier of independent PBX and key telephone sets. The interconnect firm charged that AT&T's predatory practices barred it from sell-ing equipment to customers of SNET, which is 17.6 per cent owned by AT&T.

The same charges on a national scale have been made by the Justice Department in its antitrust suit against AT&T

The antitrust ruling against AT&T, its supply arm and SNET affiliate, comes in the wake of two other adverse federal court rulings in separate antitrust cases in Philadelphia and Iowa.

As reported, a Philadelphia federal appeals court rejected AT&T arguments that the carrier's regulated utility status exempted it from antitrust laws, and ordered an antitrust suit brought by Essential Communications to go forward (EN, Nov. 19). An Iowa federal district court recently also ruled that AT&T and its affiliates had no immunity from antitrust laws

A spokesman for Southern New England Telephone last

## The SCOPE of the th bson uct Line Can't Be tched!

Quality I Reliability Price/Performance Write for New Catalog SON ELECTRIC COMPANY Dundes Ave., Elgin, IL 60120 112 697-2260 • Telex 72-2416

## EM&M, Plessey Cross-Sue; Ex-Itel President Claim Disk Pact Breaches

### By JOHN VERITY

NEW YORK - A dispute over manufacturing and supply of disk drives has embroiled Electronic Memories & Magnetics and Plessey Peripheral Systems, Inc., in a legal battle in which the two firms have sued each other for damages exceeding \$10 million.

Plessey sued EM&M for failure to deliver disk drives covered by a 1977 OEM agreement, and for failure to deliver sufficient design details for Plessey to make its own drives. Plessey has asked for damages of at least \$2.25 million.

EM&M, in a cross-complaint filed late last week, has denied Plessey's allegations and asked for exemplary damages of \$10 million and compensatory damages of \$4.5 million, plus legal expenses

According to Plessey's suit, it ordered some 750 of EM&M's Model 206 and 306 disk drives - at between \$2,390 and \$2,570 under the 1977 OEM deal, and amended that deal in July, 1978, to See EM&M, Page 40

Buying Digital Sci.

· SAN DIEGO - Peter Redfield, deposed president and chief executive of lossplagued Itel, is acquiring Digital Scientific, San Diego-based small computer manufacturer that initially designed the IBM-compatible processor which eventually was made by National Semiconductor and marketed by Itel until the past summer.

A letter of intent was ex-ecuted which will give Mr. Redfield all Digital Scientific's preferred stock and at least 90 per cent of its common stock, in exchange for an See FORMER, Page 36



90

is

V

-55

ïK

ΓI

ed

S.

lly

W

ce

or

M

or.

te

include the granting by EM&M of rights and technical assistance for Plessey to build the drives itself. Plessey claimed, in its suit filed Nov. 5, that EM&M began delivering technical details for manufacturing the drives, but that in April of this year EM&M refused to deliver additional, required documents,

According to Plessey's suit, it ordered some 750 of EM&M's Model 206 and 306 disk drives — at between \$2,590 and \$2,570 — under the 1977 OEM deal, and amended that deal in July, 1978, to include the granting by EM&M of rights and technical as-sistance for Bluesse is, build drives itself. Plessey to build the drives itself. Plessey claimed, in its suit filed Nov. 5, that EM&M began delivering technical details for manufacturing the drives, but that in April of this year EM&M refused to deliver additional, required docu-

Because of EM&M's alleged lack of Decause of EMACM's alleged lack of cooperation, Plessey claimed, it has been unable to develop its own disk manufacturing capability, and has therefore been unable to take advan-tage of the "significant financial and other resources" it has devoted to the project

Plessey, the suit continued, was further hurt by EM&M actions when the latter company disclosed in August this year that it would cease August this year that it would cease disk manufacturing early next year if it could not find a buyer for it is San Jose disk operation (EN, Aug. 27). Plessey claimed it tried un-successfully to buy the EM&M disk works and encountered difficulty with

works and encountered difficulty with some of its customers who were uncer-tain of Piessey's ability to deliver the EM4M drives in the future. Piessey claimed in its suit that certain disk drive orders were cancelled. despite its ef-forts to stand behind the product. Piessey in September, 1978, then began withholding money from EM4M because, the suit claimed, deliveries were behind schedule as covered by the original OEM agree-ment. Piessey claimed it lost profits because of its termination of the OEM agreement with EM4M. agreement with EMAM

Answering the Plessey suit, EM4M Answering the remove and Last weeks said its opponent "wrongfully, maliciously and un-justifiably cancelled its remaining outstanding orders for diak drives" and refused to pay EM&M more than \$1 million for drives previously-ordered and delivered. ordered and delivered. The firm also alleges that it assured

### IBM, State Farm Contract for 200 Special Echos

BLOOMINGTON, III. - State Farm Mutual Automobile Insurance Co. has contracted with IBM General Systems division for small business computers to be installed at agencies throughout the U.S.

the U.S. The deal involves specially-designed computers, designated Echo Systems and based on a processor which IBM characterized as a Series/1 "derivative." At least 200 systems have been ordered for pilot installations scheduled to begin in October, 1980. Neither IBM nor State Farm would disclose the value of the contract, but the insurance company noted that it has 13.500 agents who will be eligible to lease Echo Systems at prices ranging between \$635 and \$300 monthly. Con-figurations will be built around proces-sors with 128K bytes of system memory sors with 128K bytes of system memory and will include from one to five CRT terminals, one 13.9-megabyte disk drive, a 256K-byte flooppy disk drive and a serial printer. The terminals are customized version's of IBM's recentlyintroduced Teletype-compatible CRTs, the manufacturer said.

The processors will be equipped with spacially-designed IBM operating ystem which supports PL/1 program-

Constitute of the second s

ELECTRONIC NEWS, MONDAY, DECEMBER 10, 1979

12

10

Plessey it would fulfill its committ-ments for disk drives. EM&M defended itself by calling Plessey's complaint "uncertain" and not con-

nuing "any recognizable claim." EM&M also filed a cross-complaint which claimed that Plessey owes it \$1.044 million, and that Plessey has

refused to pay any of that sum. EM&M's complaint also asks for ex-emplary damages of \$10 million, callemplary damages of all million, can-ing Plessey's alleged breach of con-tract "intentional, willful, in bad faith, malicious and intended ex-clusively to injure EM&M."

The disputed EM&M disk drives," the Models 206 and 306, are 14-inch the Models 206 and 306, are 14-inch drives offering capacities ranging up to 12 megabytes, of which six megs are removable. Plessey has packaged the drives with controllers compati-ble with various models of Digital Equipment's PDP-II small computer family.

## Wyly's Founder Is Sued by SEC

### Continued From Page 26

vested in Data Transmission Co., a data communications business, which Wyly Corp. began in 1969, and which is currently being liquidated in

bankruptcy proceedings, the suit said. The company, in an effort to get back 7% per cent debentures due 1995, in September, 1977 registered with the commission 3.81 million shares of common stock, the suit said.

Mr. Shea, the suit stated, offered to tender \$2 million face amount of the company's debentures on the condi-tion that he was paid double the consideration Wyly Corp. had offered other securities holders.

The commission said that Messrs Shea and Wyly also agreed that Mr. Shea would be retained as a "consultant" to assist the company in an antitrust claim against AT&T

Mr. Shea later backed out of this agreement and other agreements in which Mr. Vaughan also was involved, the suit said. However, a let-ter from Mr. Shea's attorney to the Company referring to the arrange-ment was opened by a director who turned the letter over to the SEC, the

Following an SEC investigation, Mr. Wyly took a leave of absence from the company, and in February, 1979, resigned as both officer and director of Wyly Corp.

suit said.

The SA4000 Fixed Disk Drive. The SA4000 Series of rigid disk drives are the newest line of low cost mass storage products from Shugart. Our floppy disk drives have been the industry standard for years, and now our fixed disk drives are setting new standards of their own. Like the lowest cost per megabyte in their

capacity range so you can have up-todate Winchester storage at a price that won't bite into your system profits. That means real dollars and cents savings to help keep your system competitive. SA4000 drives are avail-

able in capacity ranges that are just right for most systems too – 14.5 and 29 megabytes (unfor-matted). And when you design our drives into your system, you can be sure you've got a system architecture that's compatible with IBM S/32, S/34 and Series 1 fixed/floppy architecture.

# The head in cost per

Winchester Technology and Two Configurations, Shugart fixed disk drives use industry-proven Winchester head and media technology to preserve your data in its own safe, sealed environ-ment. The model SA4004, with 14.5 megabyte capacity, utilizes one disk and four heads. The SA4008, 29 mbyte version, has two disks and eight heads. Eight optional fixed heads are available to give you an additional 144 kbytes (unformatted) of head-per-track storage for applications such as indexed files or table look-up. The SA4000 Series offers an easy upgrade too. Keep your floppys for I/O and system back-up. Add our rigid disk drives for the additional capacity and throughput you need to upgrade your operating systems and mass storage.

COMPUTERWORLD

## To Broaden Media Offerings **EMM** to Acquire Group/3 From Informatics

HAWTHORNE, Calif. - Electronic Memories & Magnetics Corp. (EMM) has agreed to acquire Group/3 from Informatics, Inc.

The move is an extension of the firm's commitment to the media business and enables EMM to supply a broader range of media products, a spokesman said.

Group/3 sales and marketing will be guide, the firm has expanded into the

moved here to EMM's facility while manufacturing and distribution will be handled in San Jose, where EMM's Media Products Division is based.

In fulfilling its growth requirements, EMM has emphasized guaranteed satisfaction to its media customers, the spokesman added.

By letting customer needs be its



Anderson Jacobson, a leading manufacturer of data communications products, would like to introduce you to our new minicomputer, the AJ System 1500. And we need your expermulti-terminal system that is fully expandable

- AJ field service available in selected areas of the United States
- . Flanny or hard dial austama

flexible diskette market from disk packs and cartridges.

Thus users are able to "fill their data storage and retrieval media needs from one source," according to Roger Evans, general manager of the Media Products Division.

EMM's involvement in the media business began in 1969 when it acquired Caelus Memories, Inc., a maker of disks. The Caelus line now includes over 150 versions of disks and diskettes.

In 1976, the firm sold part of its media operation to Univac, which enables it to purchase coated disks to its specifications from a variety of sources 'at a cost less than we could coat the disk ourselves," Evans said.

### **Profitable Step**

This action substantially improved EMM profit and cash generation. "The division has the manufacturing capability necessary to support its commitment to the media business. The future will be approached on a controlled basis with continuing emphasis on product quality and customer service," Evans said.

"We plan for a full line of media products and computer supplies. Our intent is to stay very close to the computer room and those supplies required to support computer operations," he added.

EMM's emphasis will be to serve and expand its media customer base, develop media business within the memory customer base and pursue new accounts.

### Areas of Expansion

Heaviest revenue impact in 1977 comes from IBM compatible products predominantly in the 3330 Model I and Model II areas. According to Evans, "areas in which we are expanding include non-IBM compatible disk packs and cartridges, flexible diskettes and customer service including cleaning, verification and refurbishing of media regardless of original manufacturer or type."

EMM provides both sales and lease in addition to a refurbishment service. Again, EMM has stood by the old cliche of "what's good for our customers is good for us." Leasing has turned out to be extremely profitable for the company and the company has developed a strong lease base in media as well as 360/370 add-on memories.

"Since we had the resources to cater to our customers' needs, it was quite easy to offer various financial plans sale or lease," Evans said.

Customer-owned packs can be returned to the San Jose facility for refurbishment - about 15% of the business. This combination provides for a balanced operation.

## **Intel Splits Micro Division**

Corp. said it has split its microcom- will include all systems and boardnutar division into a commonante divi

SANTA CLARA, Calif. - Intel was head of the single division, and loval microcommuter products

## Report Motorola Semicon Reorganizing Marketing

### Continued From Page One

group director of world marketing, according to informed sources.

Also reporting to Mr. Pistorio under the new organization are said to be Robert Brown, as national sales manager; Ted Jaros as marketing/applications manager and Douglas Powell with responsibility for market research.

years ago (EN, June 30, 1975), when the

semiconductor group set up the six

market segment areas - computer, con-

sumer, federal, industrial, distributor,

systems engineering - and the two

Motorola observers had been ex-

pecting the reorganization ever since

Mr. Pistorio arrived here. According to

one Motorola source, Mr. Pistorio was

brought in because of a lack of harmony

between domestic and overseas

SEATT

regional posts.

marketing activities.

Mr. Brown had been consumer segment marketing manager while Mr. Powell had been marketing manager for the computer business segment. Mr. Jaros was sales manager for the eastern region.

Mr. Brown assumes the duties formerly handled by Mr. Jaros and western regional sales manager Hal Mumma.

According to sources, Mr. Mumma's name does not appear on the new organization charts, which are not completely finalized.

In addition, Motorola is also reportedly consolidating its number of sales regions from seven to four. The sales regions were Northwest, Northeast, Southeast, mid-Atlantic, Mid-Central, East Central and South Central. The new set-up is not yet clear.

The moves are being made by Mr. Pistorio who was brought in from Motorola-Europe last June over Mr. Thompson.

Mr. Pistorio confirmed reports he was reorganizing and that "Mr. Thompson's role would be changed," but he would not elaborate.

Mr. Thompson, asked if his Marketing group, currently with six market segments and two regional sales directors reporting to him, was being restructured, said "It would be totally inappropriate for me to comment." He would neither confirm nor deny the restructuring.

Meanwhile, when reached at an industry meeting last Thursday night in Palo Alto, Mr. Thompson said a "change in my responsibilities was coming up shortly." He added that he had been instructed not to discuss the matter.

When Mr. Mumma was asked last week what his new post would be under the new group, he said "No announcement has come out. It hasn't been finalized and I haven't been informed of things." He declined further comment. EM&M Buying Group/3 From Informatics in Cash Deal =

HAWTHORNE, Calif. — Electronic Memories & Magnetics said last week it is acquiring Group/3, a distributor of disk drive media products and other supplies to users of IBM System/3 and other small computers.

EM&M is buying the operation from Informatics for an undisclosed amount of cash.

Sales and marketing will be moved from Group/3's Canoga Park location, to EM&M's media products division here. Distribution will be handled at the division's manufacturing plant in San Jose, formerly called Caelus Memories.

Although EM&M had sold its coating of raw disk media operation to Univac/ISS (EN, Dec. 29, 1975), the company has continued to assemble disk packs from components supplied by Memorex, Control Data and others.

This production will be enlarged to include packs for smaller computers, according to Roger Evans, general manager fo the media division. The agreement in principle to acquire Group/3 confirms earlier reports (Data Topics, Nov. 14).

EM&M previously concentrated on selling disk packs and cartridges to larger computer users. "Group/3 has been a supplier of a broader range of media products than EM&M," said Mr. Evans.

Group/3 has more than 4,000 active customers, according to EM&M, including System/3, Digital Equipment, Data General, General Automation and other computer users.

Its products include floppy disk media, software packages, reel-to-reel tape, computer furniture and printer ribbons in addition to packs and cartridges.

Group/3 started as an IBM System/3 users group, but ended that status when Informatics purchased it in 1974.

Bill Leeds, former general manager of

Group/3, becomes a consultant to EM&M, but on a short-term basis.

Edward Farris, vice-president and general manager of EM&M's computer products group which includes media products and end-user memory sales, said the company also has started operating service vans, beginning in the Cleveland and Los Angeles areas.

"If the operation proves successful, next year we will add more vans," he said last week. The van service operation also reports to Mr. Evans.

### Macdonald Awarded OBE

DETROIT — Ray W. Macdonald, retiring chairman and chief executive of Burroughs, has been awarded the rank of Honorary Commander of the Most Excellent Order of the British Empire by Queen Elizabeth, according to the British Embassy in Washington, D.C.

12 900 and 25,800 eq. ft now renting



## DISK CARTRIDGES AND PACKS FOR COMPUTERS, MINICOMPUTERS AND TERMINAL SYSTEMS

2315

5440

1316

2316

3336

### **Disk Cartridges**

The EMM/Caelus CMI is compatible with the IBM 2315 cartridge and leading independents such as DEC, HP, DIABLO, BURROUGHS, and FOUR PHASE.

The EMM/Caelus CMIII is compatible with the IBM 5440 disk cartridge and leading independents such as NCR, DIABLO, UNIVAC, SANDERS and WANG.

### **Disk Packs**

The EMM/Caelus CMVI disk pack is compatible with the IBM 1316 pack, providing 7.25 million 8-bit bytes of storage.

The EMM/Caelus CMXI is compatible with the IBM 2316 pack, records information on each disk surface in a 200-track format and can store 29.17 million 8-bit bytes.

The CMXI DD pack is compatible with the "doubledensity" version of the IBM 2316 pack, providing a 400track format and capacity for 58.34 million 8-bit bytes.

The EMM/Caelus CMCX Disk Pack is compatible with the IBM 3336 pack which is designed for use on 3330 Direct Access Storage Facilities and equivalent disk drive units.


The CMCX has a storage capacity of up to 100 million 8-bit bytes. The CXDD disk pack stores up to 1.6 billion bits (200 million bytes) on 19 recording surfaces, with a 20th used for servo information identifying each track. CAELUS MEDIA

When ordering, please indicate product description and product number.

PRODUCT	DESCRIPTION	NUMBER
СМІ	FRONT LOADING DISK CARTRIDGES	
	Low Density, 8 sector, IBM-compatible	SAI/700
	High Density, 8 sector	SAI/701
	High Density, 12 sector	SAI/703
	High Density, 16 sector	SAI/706
	High Density, 24 sector	SAI/708
	High Density, 32 sector	SAI/709
	High Density, 32 sector, w/write lockout	SAI/803
	Double Density (200 TPI), 32 sector, w/write lockout	SAI/945
CMIII	TOP LOADING DISK CARTRIDGES	
	Standard (1 index slot), IBM-compatible	SAI/146
	Single sector	SAI/814
	14 sector	SAI/795
	16 sector	SAI/796
	24 sector	SAI/797
CMXI	DISK PACK	
	Standard (1 index slot), IBM-compatible	SAI/816
	14 sector	SAI/819
	20 sector	SAI/711
	32 sector	SAI/749
CMXI DD	Standard (1 index slot), IBM-compatible	SAI/137
CMCX	Standard IBM-compatible	SAI/919-0
CMCX DD	Standard IBM-compatible	SAI/163
*CMXII	The EMM/Caelus CMXII Disk Pack is designed to be com- patible with the "100 megabyte, 11-high" type drives found on many of today's non-IBM systems. The actual data ca- pacity of the CMXII Disk Pack is in the 117 megabyte range in a nominal 406 track format.	041/000
	Compatible with Century Data 225 Disk Drives	SAI/966

Ask your representative for other Compatible Drives

\*Not Pictured





Computer Products Division 967 Mabury Road, San Jose, California 95133 Phone (408) 298-7080

## DISK CARTRIDGES AND DISK PACKS FOR MINICOMPUTER AND TERMINAL SYSTEMS





### CAELUS CMI DISK CARTRIDGE

The EMM/Caelus CMI is compatible with the IBM 2315 cartridge, has two recording surfaces, and accommodates a minimum 30,000 head loadings.

The CMI cartridge is available in lowdensity 12-million bits and high-density 24-million bits. The CMI-LD (lowdensity cartridge) has a single disk and is compatible with the IBM 2315. It is designed for operation on the IBM 2310, IBM 1810 and equivalent drives, and the Caelus CD11, CDD22 and 201 disk cartridge drives.

The CMI-HD (high-density cartridge) also has a single disk and is used as the storage medium for Caelus CD22, CDD44, 203 and similar high-density disk cartridge drives.

Index notch and eight sectors are standard, but various notch configurations are available. Both the low and high-density cartridges are supplied with identical, non-removable covers which protect the single magnetic disk.

### CMI SPECIFICATIONS

All physical and electrical characteristics meet or exceed those specified by the American National Standards Institute, and those published by IBM.

Number of Recording Disks:

Number of Recording Surfaces: Two

### Sectoring:

Nickel-plated cast aluminum alloy sector hub with one index slot; and either 0, 8, 12, 14, 16, 24, or 32 sector slots.

Number of Cylinders: 200 cylinders plus 3 alternates.

Bit Packing Density: Low Density (LD) = 1100 bits per inch. High Density (HD) = 2200 bits per inch.

Storage Capacity: Low Density (LD) = 12 million bits.High Density (HD) = 24 million bits.

### **Durability:**

The disk coating is capable of at least 30,000 head loadings with no deterioration in cartridge performance and will not chip, scrape or peel.

### EMM/Caelus makes disk cartridges for more than 57 minicomputers. The listing faces this page.

### Cover:

Non-flammable, unbreakable and dust-proof Lexan® cover. Resistant to disk pack cleaning fluids.

Temperature:

Operating: 50°F to 120°F.

Disk Cartridge Dimensions: Height: 1.43 inches Diameter: 15.00 inches (with cover)


### **Shipping Container Dimensions:**

Height: 6 inches Width: 19¼ inches Depth: 19¼ inches

Weight:

4 pounds (with cover) 8.5 pounds (shipping weight)

\*Lexan Is a registered trademark of the General Electric Co.




## MINICOMPUTERS AND TERMINAL SYSTEMS USING EMM/CAELUS CARTRIDGES AND PACKS

Basic/Four Bendix Bunker-Ramo Burroughs **Business Computers** Centronics Data Computer CII Cincinnati Milacron **Computer Automation Control Data** Cummin's Allison Data 100 Data General Datacraft Datapoint **Digital Computer Controls Digital Equipment Digital Scientific Electronic Processors** Electronics Associates Entrex

1881

Four-Phase Fujitsu **General Automation** GRI GTE Hewlett-Packard Hitachi Honeywell IBM Infoton Intel Interdata Linolex Lockheed Matsushita Microdata Mitsubishi Modular National Cash Register Nippon

Norsk Olivetti Philips Prime Quantel Raytheon **Raytheon Data Systems** Sanders Data Systems Siemens Sperry Univac Sycor Systems Tektronix **Texas Instruments** The Braegan Corp. Varian Data Video Systems Westinghouse Westinghouse Canada Xerox



The EMM/Caelus CMXI is compatible with the IBM 2316 pack. records information on each disk surface in a 200-track format and can store 29.17 million 8-bit bytes.

The CMXI Disk Pack, compatible with IBM's 2316, is designed for use on 2314 **Direct Access Storage Facilities and** equivalent disk drive units, such as the IBM 5445 System 3 Disk storage.

A 200-cylinder format is standard for recording information on each disk surface. Three additional cylinders are also standard for use as alternate cylinders. All packs are tested and certified for conventional 100 TPI (IBM-compatible) use.

\*Lexan is a registered trademark of the General Electric Co.

### **CMXI SPECIFICATIONS**

All physical and electrical characteristics meet or exceed those specified by the American National Standards Institute, and those published by IBM.

### Number of Recording Disks:

Eleven

Number of Recording Surfaces: Twenty

### **Disk Substrate:**

High quality, micro-finished aluminum substrate of specially selected memory disk alloy. Specifically heat treated for dynamic stability and flatness. Proprietary processes result in superior substrate-resin adhesion.

### **Disk Coating:**

An IBM licensed coating formulation that has many years of field proven history to insure long life expectancy.

### Surface Smoothness:

All finished disks subjected to low flying head tests to assure freedom from head-to-disk interference.

### Maximum Bunout-

12 mils total indicated runout.

### Top Cover Disk:

Protective disk mounted on top of pack. Substrate material and coating formulation compatible with recording disk

### Sector Disk:

Provided with one slot which identifies starting of home address area. (Special sector disks available on request.)

### **Disk Pack Balance:**

Dynamically balanced within 4 inch/grams, dual plane.

### **Disk Clamping Force:**

35 (+10, -5) inch/pound torque on each of six assembly clamping bolts to prevent disk shifting.

### Covers:

Non-flammable, unbreakable and dust-proof Lexan\* top and bottom covers with superior strength and environmental durability.


DISK Pack	Dimensions:
(with cove	rs)
Height:	6 inches
Diameter:	15 inches

**Disk Pack Weight:** 15 pounds Net Shipping: 21.5 pounds

### (with shipping container)

Height: 10 inches 21% inches 21% inches

Width: Depth:



The EMM/Caelus CMIII is compatible with the IBM 5440 disk cartridge, features a minimum of 30,000 head loadings and has two recording surfaces.

The CMIII cartridge is a single magnetic disk enclosed between a fixed top and bottom cover. It also has a removable bottom dust cover. Compatible with IBM's 5440 cartridge, it is designed to operate on the IBM 5444 Drive (System 3), Caelus 300 Series and equivalent drives.

Maximum data storage varies with the type of drive, number of cylinders and data formatting. When the CMIII is used on EMM/Caelus 300 Series Drives, maximum storage capacity is 24 million bits (3 million bytes) on the two recording surfaces. Data is written on 200 cylinders with an additional three cylinders available as alternate cylinders or as test tracks.

### **CMIII SPECIFICATIONS**

All physical and electrical characteristics meet or exceed those specified by the American National Standards Institute, and those published by IBM.

#### Number of Recording Disks:

One

**CAELUS CMIII** 

DISK CARTRIDGE

### Number of Recording Surfaces: Two

### Sectoring:

Nickel-plated cast aluminum alloy sector hub with one index slot; and either 0, 8, 12, 14, 16, 24, or 32 sector slots. (One index slot and zero sector slots are IBM-compatible.)

### Number of Cylinders:

Nominally, 200 + 3 alternates (100 tpi). Compatible with IBM 5444 Drive (Models 1, 2, or 3).

### **Durability:**

The disk coating is capable of at least 30,000 head loadings with no deterioration in cartridge performance and will not chip, scrape or peel.

\*Lexan is a registered trademark of the General Electric Co.

#### Covers:

Non-flammable, unbreakable and dust-proof Lexan® top and bottom covers. Resistant to disk pack cleaning fluids.

### Temperature:

Operating: 50°F to 120°F.

### Disk Cartridge Dimensions:

Height: 2.40 inches Diameter: 15.01 inches (w/covers)

### **Shipping Container Dimensions:**

Height: 7 inches Width: 19¼ inches Depth: 19¼ inches

### Weight:

5.5 pounds (with covers) 10.0 pounds (shipping weight)

EMM/Caelus makes disk cartridges for more than 57 minicomputers. The listing is on the back of this page.



## MINICOMPUTERS AND TERMINAL SYSTEMS USING EMM/CAELUS CARTRIDGES AND PACKS

Basic/Four Bendix Bunker-Ramo Burroughs **Business Computers Centronics Data Computer** CII Cincinnati Milacron **Computer** Automation **Control** Data Cummin's Allison Data 100 Data General Datacraft Datapoint **Digital Computer Controls Digital Equipment Digital Scientific Electronic Processors Electronics Associates** Entrex

00

Four-Phase Fujitsu **General Automation** GRI GTE Hewlett-Packard Hitachi Honeywell IBM Infoton Intel Interdata Linolex Lockheed Matsushita Microdata Mitsubishi Modular National Cash Register Nippon

Norsk Olivetti Philips Prime Quantel Raytheon **Raytheon Data Systems** Sanders Data Systems Siemens Sperry Univac Sycor Systems Tektronix **Texas Instruments** The Braegan Corp. Varian Data Video Systems Westinghouse Westinghouse Canada Xerox

When ordering, please indicate product description and product number.

PRODUCT	DESCRIPTION	NUMBER							
СМІ	FRONT LOADING DISK CARTRIDGES								
	Low Density, 8 sector, IBM-compatible								
	Low Density, 12 sector	. SAI/704							
	Low Density, 16 sector	. SAI/705							
	Low Density, 24 sector	. SAI/707							
	Low Density, 32 sector	. SAI/710							
	High Density, 8 sector	. SAI/701							
	High Density, 12 sector	. SAI/703							
	High Density, 16 sector	. SAI/706							
	High Density, 24 sector	. SAI/708							
	High Density, 32 sector	. SAI/709							
	High Density, 32 sector, w/write lockout	. SAI/803							
	Double Density (200 TPI), 32 sector, w/write lockout	. SAI/945							
CMIII	TOP LOADING DISK CARTRIDGES								
	Standard (1 index slot), IBM-compatible	. SAI/952							
	Single sector	. SAI/814							
	8 sector	. SAI/793							
	12 sector	. SAI/794							
	14 sector	. SAI/795							
	16 sector	. SAI/796							
	24 sector	. SAI/797							
СМХІ	DISK PACK								
	Standard (1 index slot), IBM-compatible	. SAI/816							
	14 sector	. SAI/819							
	20 sector	. SAI/711							
	32 sector	. SAI/749							

**REPRESENTED BY:** 

ORDERING INFORMATION

CAELUS MEMORIES

A Division of Electronic Memories & Magnetics Corporation / 967 Mabury Road, San Jose, California 95133 / Phone (408) 298-7080



### FEATURES

24, 48, OR 96 MILLION BITS STORAGE
 TOP LOADING DISK CARTRIDGE
 40 MILLISECOND ACCESS TIME
 AUTOMATIC BRUSH CLEANING CYCLE
 CLEAN AIR FILTRATION SYSTEM
 UNIVERSAL POWER SUPPLY
 TEMPERATURE COMPENSATED
 VOICE COIL HEAD POSITIONING



The Series 300 disk drives approach "big" drives in storage capacity, yet are only 8¼ inches high! Daisy-chain four drives and you have up to 384 million bits storage capacity. This big storage capacity along with big features like new faster access times make the 300 Series a big value at small system prices!

Faster access times mean faster throughput. Caelus has cut the average access time nearly in half—from 60 to 40 milliseconds. Data reliability of 1 x 10<sup>12</sup> provides performance with unsurpassed value.

The 300 Series interface with all commonly used mini-



### CHARACTERISTICS

The series 300 disk drive contains a clean air filtration system that allows it to operate virtually error-free in almost any environment: office, assembly area, manufacturing, laboratory, you name it. The system circulates air through a 500-square-inch filter removing particles down to 0.3 microns.

### Model 303

The 303/1 Disk Cartridge Drive utilizes a single removable CMIII (5440 type) magnetic disk cartridge with mass random access storage of 3 million 8-bit bytes. In all other respects, the 303/1 is identical to the 303/2. As an add-on feature, the storage capacity of a 303/1 can be doubled onsite to 6 million bytes by the addition of a single fixed disk.

The Model 303/2 Disk Cartridge Drive has two disks which provide a total mass random access storage of 6 million 8-bit bytes. One disk is fixed, ideally suited for storage of system residence or other program data. The second disk is a removable Caelus CMIII Disk Cartridge (5440 type). This disk cartridge is mounted and removed from the top of the drive similar to System 3 drives.

### ACCESSORIES

- Clean air replacement filter for clean air filtration system.
- Replacement cleaning brushes for brush cleaning system.
- Cleaning kit that includes all items required to clean heads and disks.
- DTU-1A Standard Drive Test Unit mounted in briefcase. Provides the controls and indicators for head positioning and checking read/write operations of the drive.
- DTU-2 hand-sized Test Unit used for head positioning. and activating read and write enable.
- Fixed Disk Conversion Kit for upgrading in the field to a dual disk drive.
- Fixed Disk Replacement Kit contains the disk, nylon glove, retaining rings and instructions for replacing the fixed disk.
- Tool Kit contains all tools required for drive parts replacement.

computers. In fact, you can interchange the 300 series with any Caelus disk drive (Model 103, 203, 206, 303 or 306) without worrying about special interfaces, controllers, or software. This allows an infinite number of combinations to achieve the required storage.

Operation is simple too! There are only two switches: "main power" and "start/stop." A "write inhibit" function prevents accidental writing over data, and a safety interlock prevents removal of a disk cartridge while the drive is running.



### Model 306

The Model 306/1 uses a Caelus CMIII (5440 type) removable disk cartridge, with 200-track per-inch (TPI) capacity, to provide storage of 6 million 8-bit bytes. The 306/2 doubles the storage capacity to 12 million bytes by using the same top-loading CMIII cartridge and adding a 200-tpi fixed disk. For even greater flexibility, the fixed disk can be added to the 306/1 drive on-site at any time. This allows addition of storage capacity as required to meet system growth and added applications.

An important feature is Dynamic Temperature Compensation that allows ready condition to occur in less than 15 minutes. The average ready condition is reached in less than 3 minutes.

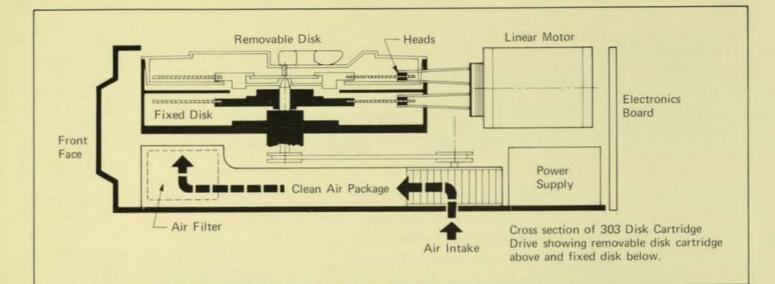
### OPTIONS

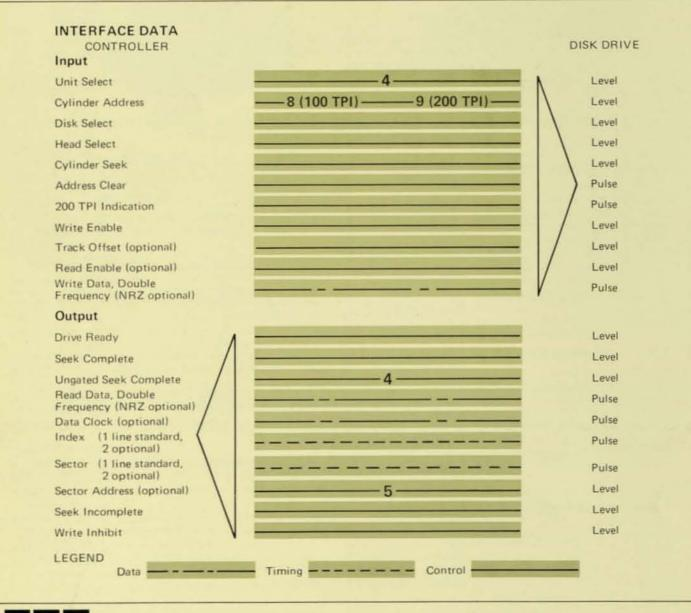
- Data Formatting Option Boards—various board configurations available to accept double frequency or NRZI input data, and provide double frequency or NRZI output data and clock. Sector counting output also available.
- Daisy-chain operation allows up to four drives to be connected to operate in serial (daisy-chain) configuration. Interconnecting cables and terminator block available.
- Input/Output connector or cable with connector available.
- Sector Formatting for handling up to 48 sector formats on removable and optional fixed disk.
- Special Interfaces adapt the 303 drive to operate with most common controllers which have been designed to interface with other drives.
- Four index/sector lines can be provided to monitor index and sector data from the two disks.
- 2400-rpm operation and a data transfer rate of 2.5 MHz.
- Automatic address clear for resetting address counter upon receipt of illegal address.
- 50-Hz Line Frequency accommodated with a simple pulley change.
- Special Paint and Name Plates—available on quantity orders.

#### SPECIFICATIONS

Storage Capacity:	303/1: 24 million bi 303/2: 48 million bi		
Disk Configuration:	303/1 or 306/1:	One Disk - CMIII removable ca	rtridge,
	303/2 or 306/2:	3 or 6 million bytes. Two Disks – One CMIII remova 3 or 6 million bytes. One Fixed Disk, 3 or 6 million b	
Cartridge:	removable disk car	Model CMIII – All disks 14 in tridge enclosed in a Lexan® d to assure proper operator loadin	ust cover. The cartridge is
Disk Rotational Speed:	1500 rpm ±2% (240	0 rpm optional).	
Data Transfer Rate:	1.5885 MHz (2.5 MI	Hz optional).	
Mean Time Between Failure:	4000 hours minimum	m.	
Mean Time to Repair:	30 minutes,		
Periodic Maintenance:		ating conditions using a Caelus Cl ce is limited to semi-annual he er.	
Head Positioning System:	Voice coil (linear n Model 306 is temper	notor) with closed loop servo u rature compensated.	tilizing optical positioning.
Optical Detent Assembly:		ce eliminates wear and all adjust of 204 or 408 tracks on the disk.	
Access Time: (including head settling time)	Track-to-Track: Average: Maximum:	Model 303/303FA 14/9 milliseconds 60/35 milliseconds 85/60 milliseconds	Model 306 11 milliseconds 40 milliseconds 70 milliseconds
Air Filtration:	All drive air passed t greater than 0.3 m 25 cubic feet per mi	through a 500-square-inch filter to icrons. The disks are purged w nute.	o remove particles ith filtered air at a rate of
Data Reliability:	Recoverable (soft) e Unrecoverable (hard	rrors: 1 x 10 <sup>10</sup> I) errors: 1 x 10 <sup>12</sup>	
Power Requirements:	120 volts ±10%, 60 a transformer tap ch	) Hz ±1%. Voltages from 100v ange. (50 Hz optional)	to 240v can be selected by
Electronic Packaging:	TTL compatible.		
Operational Environment:	: Temperature Range: 50°F to 104°F. Relative Humidity: 10 to 80% at a wet bulb temperature of 85°F.		ature of 85°F.
Brush-cleaning Cycle:	Replaceable brushes sweep each disk to remove dust or loose contamination during start-up cycle and prior to loading the heads.		
Emergency Head Retraction:	The heads automatically retract to their "home" position in case of a line power failure.		position in case of a line
Safety Interlock:		ocked" into position preventing or during a line power failure. The ly in place.	
Shipping or Storage Environment:	Temperature Range Relative Humidity:	: -40°F to 150°F. 10 to 90%.	
Physical Dimensions:	Width: 17,60 inc Depth: 26,50 inc		

<sup>®</sup>Lexan - Registered trademark of the General Electric Company

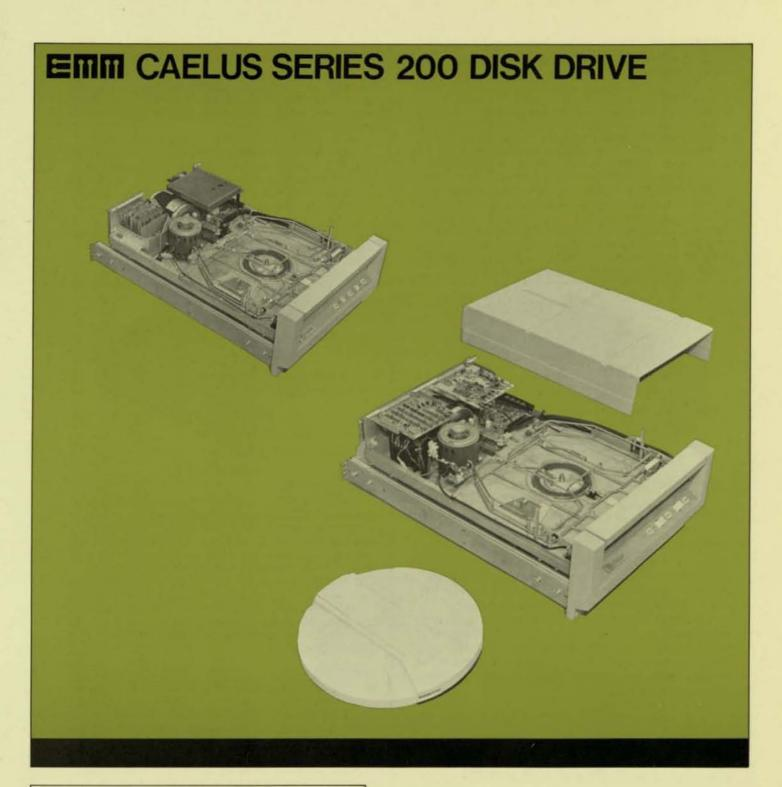




## Electronic Memories & Magnetics Corporation


1015 Timothy Drive / San Jose, California 95133 / Telephone (408) 298-7080

DS-DD300-176-5M



#### FEATURES

- □ 24, 48, OR 96 MEGABIT STORAGE
- □ FRONT LOADING DISK CARTRIDGE
- LOW POWER CONSUMPTION
- □ 40 MILLISECOND ACCESS TIME
- U VOICE COIL HEAD POSITIONING
- TEMPERATURE COMPENSATED
- OPTICAL DETENT
- CLEAN AIR FILTRATION SYSTEM



The front-loading 200 Series is big in performance and design flexibility, has significantly faster access times and up to 96 million bit storage capacity; yet, it's small in size (only 8% inches high!) and small in price too, when compared feature for feature with the competition.

Faster access times mean faster throughput. In the design of the 200 Series, Caelus has cut the average access time nearly in half – from 60 to 40 milliseconds. Data reliability of  $1 \times 10^{12}$  provides performance with unsurpassed value.

The 200 Series interfaces with all commonly used minicomputers and is designed to provide total system storage capacities up to 384 million bits by daisy-chaining up to four drives. In fact, you can interchange any 200 Series with any Caelus disk drive (Model 103, 203, 206, 303 or 306) without worrying about special interfaces, controllers or software. This allows an infinite number of combi-



#### CHARACTERISTICS

#### Model 203

The 203/1 Disk Cartridge Drive uses the single removable CMI-HD magnetic disk cartridge with mass random access storage of 24 million bits. In all other respects, the 203/1 is identical to the 203/2. As an add-on feature, the storage capacity of the 203/1 can be doubled on site to 48 million bits with the field addition of the single fixed disk.

The 203/2 Disk Cartridge Drive has two disks which provide a total mass random access storage of 48 million bits. One disk is fixed, ideally suited for storage of system residence or other program data. The second disk is the removable Caelus CMI-HD (2315 type) cartridge that offers infinite off-line storage.

#### ACCESSORIES


- Clean air replacement filter for clean air filtration system.
- Cleaning Kit that includes all items required to clean heads and disks.
- DTU-1A Standard Drive Test Unit mounted in briefcase. Provides the controls and indicators for head positioning and checking read/write operations of the drive.
- DTU-2 hand-sized Test Unit used for head positioning, and activating read and write enable.
- Fixed Disk Conversion Kit for upgrading the 203/1 or 206/1 to a 203/2 or 206/2.
- Fixed Disk Replacement Kit contains the disk, nylon glove, retaining rings and instructions for replacing the fixed disk.
- Tool Kit contains all tools required for drive parts replacement.

nations to achieve the exact amount of storage required.

The 200 Series is simple to operate, too! There are only two switches: "main power" and "start/stop." A "write inhibit" function prevents accidental writing over data, and a safety interlock prevents removal of a disk cartrides while the drive is running.

A clean air filtration system, similar to that used in large drives, allows the Caelus 200 Series to operate virtue error-free in almost any environment: office, assembly area, manufacturing, laboratory, you name it. The syste circulates air through a 500-square-inch filter removing particles larger than 0.3 microns.

Reliability, economy and ease of maintenance added Caelus' experience in designing and manufacturing drive make the 200 Series a value-packed member of our drive family.



#### Model 206

The Model 206/1 utilizes the advanced 200-trackper-inch (TPI)(2315 type) Caelus CMI disk cartridge to provide storage of 6 million 8-bit bytes. Model 206/2 doubles the storage capacity to 12 million bytes by using the same front-loading CMI cartridge along with a 200-to fixed disk. The fixed disk can be added to the unit in minutes on-site. Thus, storage capacity can be added in stages as system growth and added applications dictate.

An important feature is Dynamic Temperature Compensation that allows ready condition to occur in less than 15 minutes. The average ready condition is reached in less than 3 minutes.

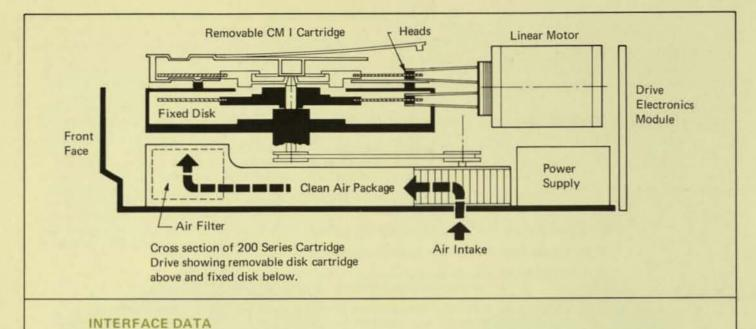
#### OPTIONS


- Data Formatting Option Boards—various board configurations available to accept double frequency or NRZI input data, and provide double frequency or NRZI output data and clock. Sector counting output also available.
- Daisy-chain operation allows up to four drives to be connected to operate in serial (daisy-chain) configuration. Interconnecting cables and terminator block available.
- Input/Output connector or cable with connector available.
- Sector Formatting for handling up to 48 sector formats on removable and optional fixed disk.
- Special interfaces adapt the 200 Series drive to operate with most common controllers which have been designed to interface with other drives.
- Four index/sector lines can be provided to monitor and sector data from the two disks.
- 2400-rpm operation and a data transfer rate of 2.5 MHz.
- Automatic address clear for resetting address counter upon receipt of illegal address.
- 50-Hz Line Frequency accommodated with a simple pulley change.
- Special Paint and Name Plates available on quantity orders.

#### TECHNICAL SPECIFICATIONS

CONTRAC OF CONTRACTION	·		
Storage Capacity:	203/1: 24 million bi 203/2: 48 million bi		
Disk Configuration:		One Disk - CMI-HD remov	vable cartridge,
		3 or 6 million 8-bit bytes. Two Disks – One CMI-HD 3 or 6 million 8-bit bytes. One fixed disk, 3 or 6 milli	
Cartridge:	2315 type, Caelus M in a Lexan® dust com		s 14 inches in diameter enclosed
Disk Rotational Speed:	1500 rpm ±2% (2400	0 rpm optional).	
Data Transfer Rate:	1.5885 MHz (2.5 Mł	Hz optional).	
Data Reliability:	Recoverable (soft) e Unrecoverable (hard	rrors: 1 x 10 <sup>10</sup> ) errors: 1 x 10 <sup>12</sup>	
Head Positioning System:	Voice coil (linear mo Model 206 is temper		utilizing optical positioning.
Optical Detent Assembly:		e eliminates wear and all ad to any of 204 or 408 tracks	
Access Time: (including head settling time)	Track-to-Track Average: Maximum:	Model 203/203FA 14/9 milliseconds 60/35 milliseconds 85/60 milliseconds	Model 206 11 milliseconds 40 milliseconds 70 milliseconds
Safety Interlock:	damage while in ope	ked" into position preventi ration during a line power f artridge properly in place.	ng accidental operator ailure. The drive will
Air Filtration:	All drive air passed t greater than 0.3 mic 25 cubic feet per mi	hrough a 500-square-inch fi rons. The disks are purged v nute.	Iter to remove particles vith filtered air at a rate of
Power Requirements:	120 volts ±10%, 60 H by a transformer tap	Hz ±1%. Voltages from 1000 change. (50 Hz optional).	v to 240v can be selected
Electronic Packaging:	TTL compatible.		
Operational Environment:	Temperature Range: Relative Humidity:	50°F to 104°F 10 to 80% with maxi temperature of 85°F	mum wet bulb
Emergency Head Retraction:	The heads automatic power failure.	ally retract to the "home"	position in case of a line
Mean Time Between Failure:	4000 hours minimur	n.	
Mean Time to Repair:	30 minutes		
Periodic Maintenance:	Under normal operate equivalent, periodic and an annual service	ting conditions using a Cael maintenance is limited to se a of the air filter.	us CMI-HD cartridge or mi-annual head cleaning
Shipping or Storage Environment:	Temperature Range: Relative Humidity:	-40°F to 150°F 10 to 90%	
Physical Dimensions:	Width: 17.60 in Depth: 26.50 in		cartridge)

<sup>®</sup>Lexan - Registered trademark of the General Electric Company





#### COMPUTER PRODUCTS DIVISION

#### **Electronic Memories & Magnetics Corporation**

1015 Timothy Drive / San Jose, California 95133 / Telephone (408) 298-7080

# DISK EXECUTIVE SUMMARY



COMMERCIAL MEMORY PRODUCTS ELECTRONIC MEMORIES & MAGNETICS CORP.

**Emm** is a \$100 million NYSE listed company that does business in a wide range of computer OEM markets. It was founded in 1961, and has since established itself as a major supplier of memory to industry, and a leader in technological innovation. EMM made a major financial committment to vertical integration, providing a high level of control in its manufacturing process. The result: exceptional performance and reliability.

EMM manufactures its own memory cores and NMOS Static RAMs that are utilized in a wide range of memories, including several military products. EMM is one of the largest producers of NMOS RAM in the U.S., and manufacturer of the fastest static RAMs available. EMM produces, under the Caelus brand name, an entire line of disk drives that are sold as OEM products, and integrated with our microcomputers.

Military and commercial microcomputers and a full line of minicomputer add-in memories are other products produced by EMM. Our microcomputers cover the spectrum from low-end OEM systems, to completely standalone units for business and scientific applications. The company also manufactures a full line of IBM 360/370 add-on memories for the end-user market.

EMM is financially sound and technologically innovative and we're committed to computer solutions. We have the resources. We have the technology. We have the experience to meet your needs.



## DISK EXECUTIVE SUMMARY

The Disk Executive System (DEX) provides necessary support for Enhanced BASIC and assembly language programming. The support is divided into three categories, each of which uses the I/O subsystem of DEX. The three categories are system commands, debug commands, and file commands. DEX can support up to 40 Mbytes of memory. DEX completely frees the user from tedious disk bookkeeping and I/O operations to provide a significant boost to programmer efficiency and system throughput. The commands shown below do not describe the qualifiers to each command, which provide great flexibility. Examples in the I/O section, however, are typical of all commands.

#### SYSTEM COMMANDS

System commands enable assembly language program editing, assembling, and loading.

2, 2	COMMAND	USE
Province in succession	В	Bootstraps DEX into memory.
	R	Reads a named program into memory with
		offset, if desired.
	J	Assign physical I/O devices to logical I/O
		devices.
	W	Writes a named program to a disk file.
	E	Allows editing of a named disk file.
	А	Assembles a named disk file.

Files may be either hex or binary, but they must be specified. The load address of a file is made an integral part of the file by DEX. Upon loading a program, DEX displays the load address for execution.



## DEBUG COMMANDS

Debug commands provide for control of the CPU and memories to aid assembly language programming.

COMMAND	USE
D	Displays a block of memory.
S	Change a value in memory.
x	Examine and, if desired, modify the contents
and the second	of any CPU register.
I.	Examine and, if desired, modify the contents
	of an I/O register.
F	Fill a block of memory with a specified byte.
М	Move a block of memory to a new location.
Н	Provides the hex sum and difference of two
A State State State State	inputted values.
G	Go to a specified memory location and exe-
	cute. Allows the setting of breakpoints.

### FILE COMMANDS

File commands provide for disk support. They also provide for the generation of paper tapes and listings.

COMMAND	USE
С	Display the disk file catalog.
N	Rename a disk file.
Т	Transfer a hex disk file to a new disk file.
U	Transfer a binary disk file to a new disk file.
٧	List a file.
Р	Write a disk sector.
G	Read a disk sector.



In managing named disk files, DEX generates all necessary catalog information as well as address pointers. DEX does not necessarily write a file contiguously. This non-contiguous write is done to maximize packing density on the disk. Each disk allocation unit points to the next allocation unit in the file.

#### I/O SUPPORT

DEX supports four logical I/O devices, each of which can be several different physical devices. This allows great flexibility in use. I/O services are available to user programs via CALL commands.

## FILE FUNCTIONS

The following file functions are provided by the I/O subsystem and are available to the user:

	FUNCTION	USE
	CREATE	Establish a disk file.
_	OPEN	Open a disk file for use.
	READ	Access the next record in a file.
	WRITE	Write the next record in a file.
	GET	Get the next character from a record.
	PUT	Write the next character to a record.
	CLOSE	Close a disk file.

N

### PERIPHERALS SUPPORTED

Character by character I/O services are provided for:

_		
245	Console input	
	Console output	
	Reader input	
	Punch output	
	List output	
	devices.	ces, the I/O system recognizes four logical I/O
	LOGICAL DEVICE CODE	DEVICE
	C	Logical console device, input and output.
	R	Logical reader device, input only.
	Р	Logical punch device, output only.
	L	Logical list device, output only.
	These physical devices are	ces plus a "null" device are supported by DEX. e:
	PHYSICAL DEVICE CODE	STANDARD
	T	Teletype (ASR-33).
	C	TTY compatible CRT (Lear Siegler ADM-3A).
	L	Line printer (Centronics 700).
	Р	Paper tape reader/punch (REMEX 5120).
	Dn	Disk drives 0 through 15 (Caelus 203 or 206).

Physical devices may be dynamically assigned to logical devices as follows:

Null (no input or output).

LOGICAL DEVICE	PHYSICAL DEVICES
C	T, C, Batch*
R	T, P, Dn, N
Р	T, P, Dn, N
L	T, C, L, Dn, N

\*Batch defines the logical console device to also be the R and L devices.



## EX COMMAND STRUCTURE

Some examples of the use of DEX commands are presented here to demonstrate the flexibility and ease of use of the software.

List ASCII file "ABC" on the CRT

V ABC,/C

List ASCII file "ABC" on the line printer,

V ABC

Load binary program "DEMO"

RB, DEMO,0 (User)

4DB7 (DEX prints start address)

Execute "DEMO"

G4DB7

Assemble file "SOURCE" to file "OBJECT" and save the assembly listing on the disk as "LIST."

A SOURCE, OBJECT, LIST

Transfer binary file "OBJECT" to the fixed disk.

T OBJECT, OBJECT/D1



#### COMMERCIAL MEMORY PRODUCTS

A Division of Electronic Memories & Magnetics Corp., 12621 Chadron, Hawthorne, California 90250 · Phone: (213) 644-9881

# ENHANCED BASIC SUMMARY



COMMERCIAL MEMORY PRODUCTS ELECTRONIC MEMORIES & MAGNETICS CORP.

# Enhanced BASIC Summary

Enhanced BASIC is a powerful, commercially oriented version of BASIC\*, designed for the EMM SYSTEM 800 standalone computer system. While commercially oriented, Enhanced BASIC retains a complete scientific math library, double precision accuracy and the ability to CALL specialized assembly language subroutines. Enhanced BASIC is supported by a disk executive system (DEX) that provides both sequential and random access disk file operations, as well as formatted and unformatted I/O to the peripherals.

\*BASIC is a trademark of Dartmouth College.

## STRING FUNCTIONS

Enhanced BASIC can manipulate strings up to 255 characters in length. A highly sophisticated set of string commands are provided.

COMMAND	FUNCTION
+	Concatenate strings
LEFT\$	Select the n leftmost characters
RIGHT\$	Select the n rightmost characters
MID\$	Select n characters within a string
STR\$	Converts the numeric argument into a
	string
VAL	Converts the string argument into a number
ASC	Returns the ASCII numeric value of the
	first character of the string argument
CHR\$	Returns the ASCII equivalent of a numeric
	value

## LOGICAL OPERATORS

Enhanced BASIC has a complete set of logical and relational operators that allow complex logical decisions in single statements. Including logical statements within a logical statement is allowed and greatly enhances the sophistication of the software.

_	OPERATOR	FUNCTION
	A = B	If A equals B
	<>	If A is not equal to B
	>	If A is greater than B
	<	If A is less than B
	>=	If A is greater than or equal to B
	<=	If A is less than or equal to B
	AND	If two or more expressions are TRUE
	OR	If one of several expressions is TRUE
	NOT	If negated expression is TRUE
	THEN	If the results of the operator(s) are TRUE,
		do what follows
	ELSE	If the results of the operator(s) are FALSE,
		do what follows

The following complex statement indicates the scope of Enhanced BASIC:

5 IF A = B THEN (IF A = C THEN PRINT "A = C" ELSE PRINT "A < >C" ELSE

PRINT "A<>B"

## BOOLEAN ALGEBRA

Additionally, the AND, OR, and NOT can be used for Boolean operations and bit manipulation. For example, 4 OR 2 = 6. Since 4 in binary is 100 and 2 is 10, the OR'd result is binary 110 or 6.

### I/O

Enhanced BASIC provides both formatted and unformatted input/output. Formatted input is done using READ and DATA statements with data part of the program. Type conversion is done, if possible, to minimize type mismatch errors. Unformatted input is done from the CRT using the INPUT statement. As many variables as desired may be input in free format with appropriate type conversion done.

Full Hollerith capability is available in the INPUT and all forms of the PRINT command to make headings and prompt messages simple. The PRINT and LPRINT statements do normal tabbed BASIC output to the CRT and line printer respectively. Tabbing may be easily suppressed. The PRINT USING and LPRINT USING statements create a FORTRAN FORMAT statement type



of formatted output. Although the total list of controls for formatted output are too numerous to list, the following examples demonstrate the sophistication of the PRINT USING:

CON	CHARACTER	EXAMPLE	PRINTED OUTPUT	
1	PRINT "!	';A\$	G	
	where A\$	= "GEORGE"		
/bb/	PRINT "/b	b/!";A\$	bbbbG	
# ar	nd PRINT "#	##.###";A	b12.527	
	where A =	12.52739		
	PRINT "#	###,.#";A	1,932.6	
	where A =	1932.557		

In the examples a "b" represents a blank space.

#### PRECISION

Enhanced BASIC has a comprehensive computational set of instructions and functions as well as excellent precision. The range of values allowed are:

_	TYPE	RANGE
	STRING	0 to 255 CHARACTERS
	INTEGER	- 32768 to + 32767
	SINGLE PRECISION	6 DIGITS, EXPONENT of 10 to the ± 38th
		POWER
	DOUBLE PRECISION	16 DIGITS, EXPONENT of 10 to the ± 38th
		POWER

Number types may be changed dynamically during execution.

### MATRIX OPERATIONS

Enhanced BASIC will allow matrices, both string and numeric, of up to 255 dimensions. Dimensions may be changed dynamically during program execution. No implied matrix operations are provided; however, the powerful FOR loop capability makes matrix manipulation easy to handle.



#### FOR LOOPS

FOR loops may use any evaluatable expression for each index, and can be nested indefinitely. The expression may evaluate as an integer or real number. Real number stepping is provided for in Enhanced BASIC.

### **UNCTIONS AND CAPABILITIES**

Mathematical capabilities and the library functions are too numerous to completely list here. Some examples are:

OPERATOR/FUNCTION	USE
Λ	Exponentiation
•	Multiplication
1	Division
1	Integer division
SWAP	Exchanges the values of two variables
MOD	Modulo division
IFGOTO	Conditional branching
ONGOTO	Branches to the I'th line number in a list
	based on the value of an expression
IFGOSUB	Jump to subroutine
ONGOSUB	Jump to subroutine
ABS	Absolute value
RND	Random number generator
SIN	Sine
COS	Cosine
EXP	Naperian exponentiation
SQR	Square root
LOG	Common logarithm

-

## GENERAL FEATURES

Enhanced BASIC has a comprehensive set of system and editing commands to simplify program development and debugging. Some of these commands are:

COMMAND	USE
RUN n	Start execution at line number n
LIST	List a specified range of lines. LLIST de-
	fines the line printer
DELETE	Delete a specified range of lines
TRON	Turns on a trace flag
EDIT	Enters edit mode
1	Inserts characters
D	Deletes characters
S	Finds a specified string
С	Changes characters
REM	Remarks
DEF FN	User defined function
INP	Reads a byte from a non-standard I/O port
OUT	Writes a byte to a non-standard I/O port
PEEK	Reads a byte from a specified memory
	location
POKE	Writes a byte to a specified memory lo-
	cation

## DISK FILE OPERATIONS

Enhanced BASIC has the capability for both sequential and random disk files. All files are accessed by name and may be either binary packed or ASCII. Several utility commands are available:

COMMAND	USE
SAVE	Saves a source file on disk
LOAD	Reads and executes a source file from
	disk



COMMAND	USE	
KILL	Deletes any disk file	
MERGE	Merges two disk files	
NAME	Renames disk files	
		the second se

## SEQUENTIAL FILES

Sequential files are read and written from the disk as if it were the CRT. After opening a file as sequential, an INPUT statement, with the file number preceding the variable list, will read the file. In the same manner, a PRINT command will write a file. The PRINT USING command will generate a formatted file including Hollerith fields. An entire record may be associated with a single string variable through the LINE INPUT command. End of file detection allows a jump out of an INPUT loop.

### RANDOM FILES

Random file operations allow for the reading or writing of a specified single record of a file. The generation of the record pointer must be done in the using program. The record pointer specifies the lth record: Record 12, Record 117, etc. The Disk Executive System does all the addressing necessary to retrieve or write this record.

All random disk I/O operations are done through a 256 byte buffer. Simple commands are given to load and format the buffer. The buffer is always a string variable.

COMMAND	FUNCTION
PUT	Write the buffer to a file and record
GET	Load the buffer from a file and record
FIELD	Associates strings with the buffer. Similar
	to a FORTRAN FORMAT statement. Allows
	character by character association of the
	buffer and any set of string variables
MKIS	Converts an integer to a string
MKS\$	Converts a single precision number to a
	string
MKD\$	Converts a double precision number to a
	string
CVI	Converts a string to an integer

FUNCTION
Converts a string to a single precision
number
Converts a string to a double precision
number
Loads a variable to the buffer left justified
Loads a variable to the buffer right justified

## DIAGNOSTICS

To complete the Enhanced BASIC package, a comprehensive set of plain English diagnostics and error messages are supplied. For example, if you try and delete (KILL) a non-existent disk data file, Enhanced BASIC will print "FILE NOT FOUND."



COMMERCIAL MEMORY PRODUCTS

A Division of Electronic Memories & Magnetics Corp., 12621 Chadron, Hawthorne, California 90250 · Phone: (213) 644-9881

# OEM PRICE LIST NOVEMBER 1976



COMMERCIAL MEMORY PRODUCTS ELECTRONIC MEMORIES & MAGNETICS CORP.

**Emm** is a \$100 million NYSE listed company that does business in a wide range of computer OEM markets. It was founded in 1961, and has since established itself as a major supplier of memory to industry, and a leader in technological innovation. EMM made a major financial committment to vertical integration, providing a high level of control in its manufacturing process. The result: exceptional performance and reliability.

EMM manufactures its own memory cores and NMOS Static RAMs that are utilized in a wide range of memories, including several military products. EMM is one of the largest producers of NMOS RAM in the U.S., and manufacturer of the fastest static RAMs available. EMM produces, under the Caelus brand name, an entire line of disk drives that are sold as OEM products, and integrated with our microcomputers.

Military and commercial microcomputers and a full line of minicomputer add-in memories are other products produced by EMM. Our microcomputers cover the spectrum from low-end OEM systems, to completely standalone units for business and scientific applications. The company also manufactures a full line of IBM 360/370 add-on memories for the end-user market.

EMM is financially sound and technologically innovative and we're committed to computer solutions. We have the resources. We have the technology. We have the experience to meet your needs.



#### SYSTEM 800

MODEL NUMBER	DESCRIPTION	PURCHASE PRICE
S800	Computer, Microprogrammed CPU with 8080 Instruction Set, and includes:	\$14,500.00
	1) CPU option pack with power monitor and auto restart, automatic program load ROM, main-	
	tenance control panel, direct memory access (DMA) bus, vectored priority interrupt logic,	
	real-time clock, and precision crystal 110 to 9600 baud serial controller.	
	2) 32,768 bytes static semiconductor memory, RAM-450NSEC cycle.	
	3) 24-line, 80-character console video display with ASCII keyboard and cable (9600 baud).	
	4) Serial matrix printer, 60 CPS, 10 characters per inch, up to 132 characters per line with	
	printer controller and cable. Character formation is with a 7 X 9 matrix,	
	5) 5.0 megabyte cartridge disk system, moving head (including one cartridge disk) with 2.5M	
	bytes of removable and 2.5M bytes of fixed disk storage, with controller for four disk drives	
	and one interconnect disk cable.	
	6) Office environment desk enclosure with all electronics mounted and power distribution, 60	
	inch by 32 inch work space.	
	7) Disk operating system software with commercial Enhanced BASIC.	

### SYSTEM 800 OPTIONS

MODEL NUMBER	DESCRIPTION	PURCH	ASE PRICE
8101	Additional 32,768 bytes of static semiconductor memory, RAM-450NSEC cycle. See Note 2.	\$	985.00
8199	Extended memory addressing, required for memory capacity above 65,536 bytes.		395.00
8411	Bi-directional print option for serial matrix printer (doubles effective print speed).		350.00
8513/8520	Additional 5 megabytes cartridge disk drive and interconnect cable. Maximum four per controller.		4,495.00
8601	Four port serial I/O controller RS-232 compatible with selectable baud rates from 110-9600 baud.		550.00
8815	Office environment desk enclosure compatible with S800 desk enclosure for mounting two addi-		500.00
	tional disk drive subsystems.		



#### SYSTEM 80

MODEL NUMBER	DESCRIPTION	PULSASE PRICE
S80	Disk based processing system with applicable software. System includes:	8,525.00
	1) CPU, Microprogrammed with 8080 Instruction Set, option pack with power monitor and	
	auto restart, automatic program load ROM, control console, direct memory access (DMA)	
	bus, vectored priority interrupt logic, real-time clock, and precision crystal 110 to 9600	
	baud serial controller.	
	2) 32,768 bytes static semiconductor memory, RAM-450NSEC cycle.	
	3) 5.0 megabyte cartridge disk system, moving head (including one cartridge disk) with 2.5M	
	bytes of removable and 2.5M bytes of fixed disk storage, with controller for four 5M byte	
	cartridge disk drives and one interconnect disk cable.	
	4) 7 inch chassis and power supply for 19 inch rack with 12 card slot capacity (two large slots	
	and four I/O slots available for customer I/O).	
	5) Disk Executive System software.	

7 ...

1

#### **MEMORY OPTIONS**

MODEL NUMBER	DESCRIPTION	pus"	PRICE
8101	16,384 byte core memory module (650NSEC cycle)	A REAL PROPERTY IN	25.00
8102	32,768 byte core memory module (650NSEC cycle)		65.00
8103	65,536 byte core memory module (850NSEC cycle)	and the second second	50.00
8111	16,384 byte static semiconductor memory module (450NSEC cycle)		35.00
8112	32,768 byte static semiconductor memory module (450NSEC cycle)	11	280.00
8113	65,536 byte static semiconductor memory module (450NSEC cycle)	2,	265.00
8121	16,384 byte high speed static semiconductor memory module (180NSEC cycle)	1,	325.00
8122	32,768 byte high speed static semiconductor memory module (180NSEC cycle)	2,	025.00

#### **DISPLAY OPTIONS**

MODEL NUMBER	DESCRIPTION	PURCHASE PRICE
8310	24-line, 80-character video display with ASCII keyboard and baud rate up to 19,200 baud. Allows	\$ 1,920.00
	full or half duplex operation. All options are switch selectable.	
8300	Asynchronous line controller with two EIA RS232-C I/O ports. Full duplex operation with jumper	375.00
	selectable baud rates to 9600 baud and full character buffering. Requires one I/O slot.	
8320	Interconnect cable (25 ft.) between line controller and video display/keyboard.	50.00
8301	Same as 8300 with four EIA RS232-C I/O ports.	550.00



#### **DISK OPTIONS**

MODEL NON SER	DESCRIPTION	PURCHASE PRICE
8513	5 megabyte cartridge disk system, moving head with 2.5M bytes of removable and 2.5M bytes of	\$ 4,500.00
	fixed disk storage. Includes disk drive power supply, power cable, and terminator. 19 inch rack	
	mountable.	
8516	10 megabyte cartridge disk system, moving head with 5M bytes of removable and 5M bytes of	5,800.00
	fixed disk storage. Includes disk drive power supply, power cable, and terminator. 19 inch rack	
	mountable.	
8500	Controller for 5 and 10 megabyte disk drives. Requires one large chassis slot and supports four	950.00
	disk drives. Data transfer via DMA channel at 200,000 bytes per second.	
8530	Disk cartridge for 5 megabyte cartridge disk drive.	200.00
8540	Disk cartridge for 10 megabyte cartridge disk drive.	250.00
8520	Daisy chain or disk drive controller cable.	250.00

#### PRINTERS

MODE	DESCRIPTION	PURCHASE PRICE
8410	Serial matrix printer, 60 CPS, 10 characters per inch, up to 132 characters per line. Character for-	\$ 2,225.00
	mation is with a 7 X 9 matrix. Fully buffered.	
8400	Printer controller for serial printer with ASCII interface, character buffer, and parallel data trans-	300.00
_	fer. Requires one I/O slot.	
8420	Interconnect cable (25 ft.) between printer and controller.	75.00
8411	Bi-directional print option for serial matrix printer. Printer automatically seeks fastest direction to	350.00
_	print next line based on termination position of current line. When printing full 132 character lines	1
	this option will effectively double the through put.	

#### **CPU OPTIONS**

MODEL NUMBER	DESCRIPTION	PURCH	ASE PRICE
8001	Microprogrammed microprocessor with 8080 instruction set. Processor has 7 accumulators, hard-	\$	995.00
	ware stack register, programmed I/O, 8-level priority interrupt and DMA, and direct addressing to	į	
	65,536 bytes. Microprocessor cycle time is 175NSEC.		
8002	Option pack includes, real-time clock, programmer console, RS 232 or TTY current loop serial I/O,		285.00
	power monitor and auto restart, and automatic program load ROM. (Mounting is on CPU board		
	and is not field installable).		
8199	Extended memory addressing option provides for addressing memory from 65,536 bytes to 1,048,-		395.00
	576 bytes and extends DMA addresses to 20 bits.		



#### I/O OPTIONS

MODEL NUMBER	DESCRIPTION	PURCHA	SE I
8600	Asynchronous serial controller with two EIA RS232-C I/O ports. Full- or half-duplex operation	\$	3
	with jumper selectable baud rates (75, 110, 134.5, 150, 300, 600, 1200, 2400, 4800, 9600) with full		
	character buffering. Requires one I/O slot.		
8601	Same as model 8600 except has four EIA RS232-C I/O ports.		£
8602	General purpose programmable parallel I/O controller. 48 TaL compatible I/O lines which can	ř.	4
	be software configured for 8, 16, or 24 bit parallel I/O. Allows for data transfers to 100,000 bytes	6	
	per second.		
8801	General purpose wiring board with assortment of 14, 16, and 24 pin sockets.		2'
8802	Extender board for large card.		27
8803	Extender board for small I/O card.		1

#### ENCLOSURES, POWER SUPPLIES, & MISC. OPTION

MODEL NUMBER	DESCRIPTION	PURCHAI	SF.
8811	Electronic chassis with mother board and connectors for six (6) large card slots. Mounting pro-	\$	6
	vided for power supply option. Chassis is 7 inches by 18.75 inches by 15.7 inches and is 19-inch		
	rack mountable.		T.
8812	Auxiliary I/O card cage with mounting for five (5) small I/O cards. Card cage mounts on rear of		10
	7" electronic chassis and provides for power and ground. Card cage is 5.25 inches deep.		
8813	Power supply for one 7" chassis and auxiliary I/O card cage. Power supply mounts in 7" chassis		670.0
	and provides 37 amps at $+5V$ , 14 amps at $+15V$ , and 4 amps at $-15V$ . The power supply is 21.25		
	inches deep.		
8616	Office environment desk enclosure for mounting 7" chassis, auxiliary I/O card cage, and disk		920.00
	drive. Provides for 59 inch by 32 inch work space.		
8815	Auxiliary desk enclosure for mounting two additional disk drives.		795.00



#### SOFTWARE OPTIONS

MODEL NUM	DESCRIPTION	PURCH	ASE PRICE
8901	Standalone Operating System for minimum standalone non-disk systems includes:	\$	50.00
	1) Standalone monitor.		
	2) Relocatable Assembler.		
	3) Source Editor.		
	4) Linking Loader.		
8902	Disk Executive System (DEX) provides for file management of disk files as well as all systems	1	250.00
-	I/O. Requires 32K bytes of memory, CPU, 5M byte disk and video display/keyboard.		
8903	BASIC, standalone, requires 16K bytes of memory, CPU, and video display/keyboard.		250.00
8904	Disk Executive System (DEX) with Enhanced Commercial BASIC. Requires 32K bytes of memory,		500.00
	CPU, 5 Mbyte disk and video display/keyboard.		

#### NOTES:

- Note 1 Any of the optional model numbered equipment may be ordered with a System 800.
- Note 2 The System 80 and 800 semiconductor memory board may contain either 32K or 64K bytes. The 32K expansion option will be accomplished by EM at the factory. Field expansion will be shipped as a kit of chips for customer installation.
- Note 3 All memory modules require our large chassis slot.

#### OEM DISCOUNT SCHEDULE

The following discount schedule is based on unit prices of the November 1976 price list. The percentage discount applies only on achieved quantity (Stair-step). As each quantity level is reached, the corresponding discount will apply. The term is one year from date of first purchase order.

QUANTITY	% DISCOUNT	
1	0	
2-4	5	
5-9	10	
10-24	15	
25-49	20	
50-up	Consult Factory	



#### COMMERCIAL MEMORY PRODUCTS


A Division of Electronic Memories & Magnetics Corp., 12621 Chadron, Hawthorne, California 90250 · Phone: (213) 644-9881





EMM'S 312 DISK DRIVES AS FIRST SEEN AT THE 1977 NATIONAL COMPUTER CONFERENCE. 25-76 MEGABYTES FIXED AND REMOVABLE MEDIA.





EMM'S 312 DISK DRIVES AS FIRST SEEN AT THE 1977 NATIONAL COMPUTER CONFERENCE. 25-76 MEGABYTES FIXED AND REMOVABLE MEDIA.







# **OEM Bottom Line Benefits**

**Price Drop Proper Capacity Faster Delivery Spare Parts** No Warm-up **Standardization** 

# **Proven Technology**

Proven technology is the key. This EMM 312 is a self-contained, random access storage unit. It has an integral power supply, logic chassis and clean air system. Our 312 uses one, two or three fixed disks plus a removable cartridge. Its fixed disk assembly uses only one dedicated servo surface. And its disk cartridge uses one of its surfaces for servo. All operator controls are on the front panel for easy access.

# Price Drop 41/2 to 1

Cost per million 8-bit bytes (Mbyte) is a typical measure of value. And compared to 200 track-perinch (tpi) drives, our 312 gives you a 41/2 to 1 price drop per Mbyte.

# Capacity from 25 to 305 Mbytes

Choose what's right for you. Not what's 'near'. 312 capacity goes from 25.46 to 305 Mbytes, 312s usually sell with three fixed platters at 76.41 Mbytes. But you may order it with one or two fixed platters, or daisy chain up to four drives for 305 Mbytes. When you later increase capacity, there's nothing to redesign. Not even the cabinet.

# **On Time Planned Delivery**

Fast delivery is something you've undoubtedly waited for and anguished over - unless you've ordered from us during the past two years. Our record over the past year is 95% on time deliveries. Nobody else equals this record.

# **Spare Parts Overnight**

If you've waited for delivery from others, you could wait longer for spares. Not from us. Our spares ship in less than 30 days, and overnight on special request.

# **Faster Service**

Time drags, even for resident servicemen, when components are not accessible. 312 components "blossom" with hinged power supply and card cage. Nothing is hidden.

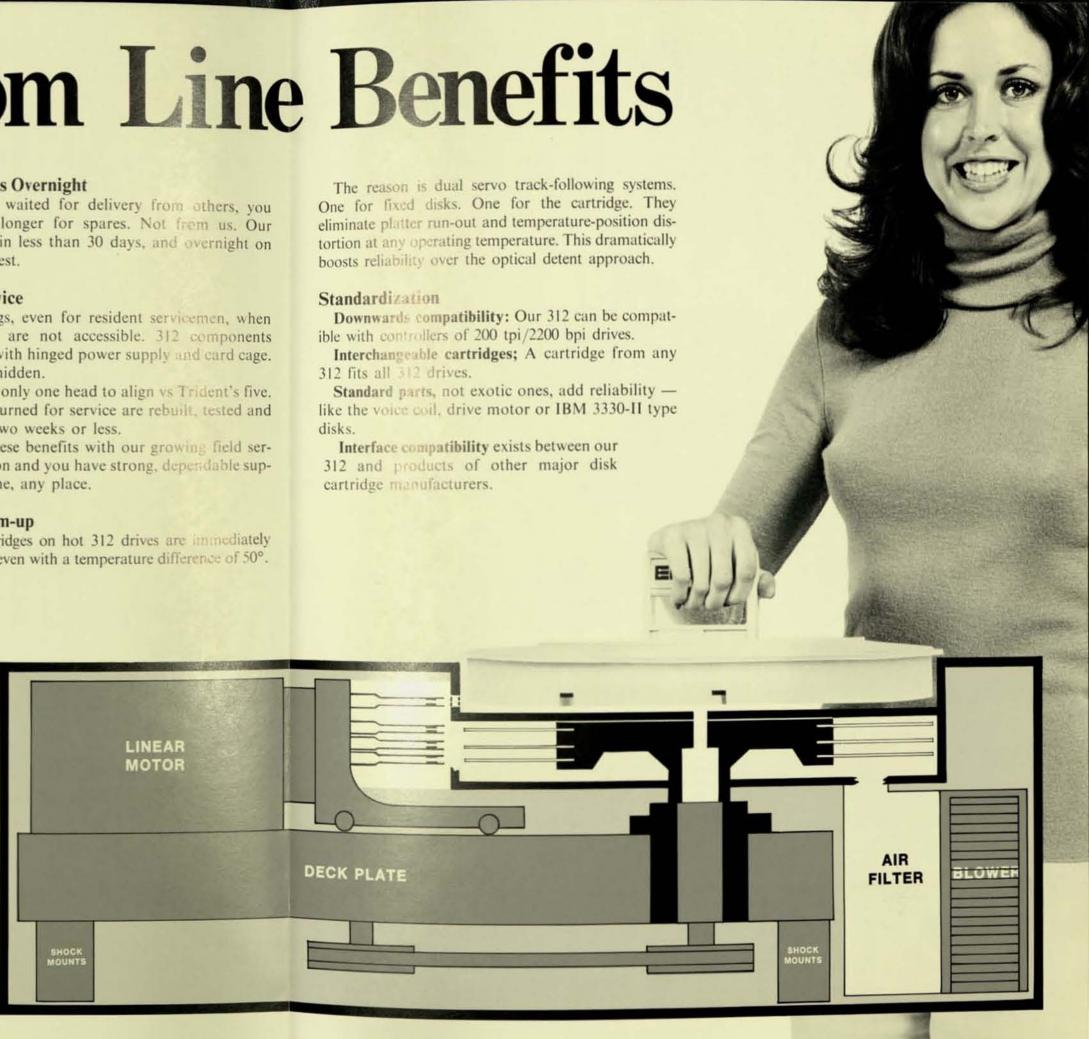
312s have only one head to align vs Trident's five. Drives returned for service are rebuilt, tested and shipped in two weeks or less.

Couple these benefits with our growing field service operation and you have strong, dependable support any time, any place.

# Zero Warm-up

Cold cartridges on hot 312 drives are immediately addressable, even with a temperature difference of 50°.

ible with controllers of 200 tpi/2200 bpi drives.



# Reliability. The Whole Ball Game.

# **Continental Design**

Conservative design, proven parts, special features, better construction, could describe a Cadillac or Continental. 312s are built with their design philosophy. Without their price tag.

Each design consideration previously mentioned inherently and deliberately adds to our 312's reliability, as do those which follow.

# **Rugged Construction**

Rugged construction continues with the deck plate casting. It's small and ridgid, with only one level of very simple machining. This gives superior accuracy over multi-level castings.

Our casting floats on shock mounts inside the 312's metal frame. So critical components are isolated from outside forces.

# Super Cooling

Super cooling forces filtered air through the electronics, power supply and disk areas, then efficiently exhausts out the back. This purges the unit and increases reliability.

# **Easy Interfaces**

With our modular design, read/write and logic functions are on separate boards, servo functions on another, etc. This gives you flexibility for different interfaces, by replacing a single board.

In data formatting, write data is synchronous with the write clock. It's received in NRZ format from the controller. It's precompensated and internally encoded to MFM format prior to writing. Data is transmitted to the controller in NRZ as well.

# **Future Products**

Our 312 begins a new product series; all modular, with the same interfaces and commonality of spare parts. We stand behind each of our products. Being multinational with eleven divisions and subsidiaries, we can't afford not to.

# **Bottom Line Benefits**

Bottom line benefits are just that: EMM product benefits which enhance your profit picture. Your fiscal year's end will tell the tale. But don't wait till then to evaluate the 312. Capitalize on it now. Contact our marketing department for technical specifications, for your nearest EMM sales engineer, for a customer evaluation unit, or, of course, for placing your order.



### ELECTRONIC MEMORIES & MAGNETICS CORPORATION 1015 Timothy Drive, San Jose, California 95133, Telephone: (408) 298-7080

### Capacity

3 fixed, 1 cartridge: 76.41 Mbytes 2 fixed, 1 cartridge: 50.92 Mbytes 1 fixed, 1 cartridge: 25.46 Mbytes

Fixed Disks: IBM 3330-II

#### Cartridge

5440 type, with 3330-II disk Rotation Speed: 2400 rpm

Transfer Rate: 5 MHz

### Maintenance

Preventive maintenance is recommended every 6 mo. Mean time between failures: 4500 hrs. Mean time to repair: 30 min.

### **Head Positioning**

Continuous track-following servo controlled linear motor

### Access Time

Track-to-track: 10 ms Average: 45 ms Maximum: 65 ms

Density Tracks per inch: 370 Recording density: 4680 bpi

Controls & Indicators Start/stop switch, ready indicator, write protect switch/indicator

Power

All international single phase voltages & frequencies available

### Environment

Operating temp: 50°F (10°C) to 105°F (41°C) with max gradient of 12°F (11.1°C) per hr. Shipping temp: -40°F (-40°C) to 150°F (65°C) Humidity: 5% to 95% noncondensing

### Reliability

Recoverable (soft) errors: 1×10<sup>er</sup> Unrecoverable (hard) errors: 1×10<sup>er</sup>

Electronic Packaging TTL compatible

### Physical (overall)

Height: 10.3" (26.16 cm) Width: 17.5" (44.45 cm) Length: 31.0" (78.74 cm) Weight: 100 lbs (45.36 Kg)

### OPTIONS

Daisy Chain up to 4 drives, 1/O cables, terminator boards

Soft Sectoring to 128 sectors

Controller Interfaces to most common controllers 50 Hz Line Frequency

Special Paint & name plates on quantity orders Mounting: rack or desk top





### EMM ENHANCES DISK PRODUCT LINE

SAN JOSE, California, May 27 - EMM's Peripheral Products Division has introduced a combination fixed and removable media disk storage system for use by midi, mini and microcomputer manufacturers and users.

The product designated EMM 312 has capacities of 25M-, 50M-, and 76 megabytes of fixed and removable storage. Multiple units can attain a capacity of up to 305 megabytes of storage. The EMM 312 has a data transfer rate of 5 MHz, and an average access time of 35 milliseconds.

EMM in its existing products is using IBM 3330 equivalent technology in very large disk files. "It is this technology that is being used in our 312," said Fred Wolff, division general manager. Wolff continued, "product using this technology has been manufactured since early 1975 and attained a proven quality and reliability record. With minor modifications it is this technology that will apply to our 312 disk file. Volume in this type of product has grown steadily over the last two years and customer acceptance of this technology was the prime reason for it being selected in our new family of disk products. In 1976 we were able to maintain a 95% on-time delivery record, with the average deliveries being specified by customers at 30 days."

As in the EMM family of 200 TPI products, it is not necessary for an EMM 312 user to go through any periods of warm-up. Users may apply a cold cartridge on a hot drive and immediately address either disk or cartridge. The ability of this product to operate over a 50° temperature variance is another characteristic.

More ...

EMM ENHANCES DISK PRODUCT LINE Page 2.

The EMM Model 312 is a self-contained random access storage unit with power supply, logic chassis and clean air system as an integral part of the unit. Options exist for the use of two or three fixed disks plus a removable disk cartridge. The fixed portion of the disk requires only one dedicated servo surface and requires only one surface of the cartridge for servo writing. For convenience, all operator controls are on the front panel. EMM's Model 312 will be offered in rack mount or desk top configurations and will be interface compatible with products of other major disk cartridge manufacturers.

The family of 312 products is completely field upgradable to a maximum of 76 megabytes of storage.

The EMM 312 (three fixed disks plus one cartridge receiver) sells for \$6,400 in single unit quantities. Volume prices are available on request. Evaluation units are scheduled for November deliveries.

A prototype, in full dress, will be at the NCC Booth 1493.

-000-

CONTACT: H. Jack McLaughlin (408) 298-7080 (Photos Enclosed)

### TECHNICAL SUPPLEMENT

### EMM'S ENHANCED 312 DISK SYSTEM

Zero Warm-up is a function of the 312's dual servo trackfollowing systems. One for fixed disks. One for the cartridge. Because a head follows its intended track (instead of ridgidly opposing it at a right angle) problems from platter run-out are eliminated.

And because 312 heads use no external reference for positioning (optical detent), temperature differences do not affect accurate head position or operation at any operating temperature.

Only One Head Alignment: There's only one head to align, vs Trident's five heads. This is done by simply applying a CE pack to the removable media's top surface.

<u>3330 Technology</u>: Disks are interchangeable IBM 3330-II's disks, with 5440 cartridges at 12.73M bytes per surface. Fixed disks are double sided, oxide coated IBM 3330-II types.

### Other Specifications:


305.0M bytes;	4-drive daisy chain, optional
76.4M bytes;	3 fixed, 1 cartridge
50.9M bytes;	2 fixed, 1 cartridge
25.5M bytes;	1 fixed, 1 cartridge
2400 rpm	Rotation Speed
370	Tracks Per Inch
4680 bpi	Recording Density
50 Hz	Line Frequency, optional
Soft Sectoring	up to 128 sectors

###



# FEATURES

24, 48, OR 96 MILLION BITS STORAGE
 TOP LOADING DISK CARTRIDGE
 40 MILLISECOND ACCESS TIME
 AUTOMATIC BRUSH CLEANING CYCLE
 CLEAN AIR FILTRATION SYSTEM
 UNIVERSAL POWER SUPPLY
 TEMPERATURE COMPENSATED
 VOICE COIL HEAD POSITIONING



The Series 300 disk drives approach "big" drives in storage capacity, yet are only 8% inches high! Daisy-chain four drives and you have up to 384 million bits storage capacity. This big storage capacity along with big features like new faster access times make the 300 Series a big value at small system prices!

Faster access times mean faster throughput. Caelus has cut the average access time nearly in half-from 60 to 40 milliseconds. Data reliability of 1 x 10<sup>12</sup> provides performance with unsurpassed value.

The 300 Series interface with all commonly used mini-



### CHARACTERISTICS

The series 300 disk drive contains a clean air filtration system that allows it to operate virtually error-free in almost any environment: office, assembly area, manufacturing, laboratory, you name it. The system circulates air through a 500-square-inch filter removing particles down to 0.3 microns.

#### Model 303

The 303/1 Disk Cartridge Drive utilizes a single removable CMIII (5440 type) magnetic disk cartridge with mass random access storage of 3 million 8-bit bytes. In all other respects, the 303/1 is identical to the 303/2. As an add-on feature, the storage capacity of a 303/1 can be doubled onsite to 6 million bytes by the addition of a single fixed disk.

The Model 303/2 Disk Cartridge Drive has two disks which provide a total mass random access storage of 6 million 8-bit bytes. One disk is fixed, ideally suited for storage of system residence or other program data. The second disk is a removable Caelus CMIII Disk Cartridge (5440 type). This disk cartridge is mounted and removed from the top of the drive similar to System 3 drives.

### ACCESSORIES

- Clean air replacement filter for clean air filtration system.
- Replacement cleaning brushes for brush cleaning system.
- Cleaning kit that includes all items required to clean heads and disks.
- DTU-1A Standard Drive Test Unit mounted in briefcase, Provides the controls and indicators for head positioning and checking read/write operations of the drive.
- Fixed Disk Conversion Kit for upgrading in the field to a dual disk drive.
- Fixed Disk Replacement Kit contains the disk, retaining rings and instructions for replacing the fixed disk.
- Tool Kit contains all tools required for drive parts replacement.

computers. In fact, you can interchange the 300 series with any Caelus disk drive (Model 103, 203, 206, 303 or 306) without worrying about special interfaces, controllers, or software. This allows an infinite number of combinations to achieve the required storage.

Operation is simple too! There are only two switches: "main power" and "start/stop." A "write inhibit" function prevents accidental writing over data, and a safety interlock prevents removal of a disk cartridge while the drive is running.



#### Model 306

The Model 306/1 uses a Caelus CMIII (5440 type) removable disk cartridge, with 200-track per-inch (TPI) capacity, to provide storage of 6 million 8-bit byter. The 306/2 doubles the storage capacity to 12 million bytes by using the same top-loading CMIII cartridge and accing a 200-tpi fixed disk. For even greater flexibility, the fixed disk can be added to the 306/1 drive on-site at any time. This allows addition of storage capacity as required to meet system growth and added applications.

An important feature is Dynamic Temperature Compensation that allows ready condition to occur in less than 15 minutes. The average ready condition is reached in less than 3 minutes.

### OPTIONS

- Data Formatting Option Boards—various board configurations available to accept double frequency or NRZI input data, and provide double frequency or NRZI output data and clock. Sector counting output also available.
- Daisy-chain operation allows up to four drives to be connected to operate in serial (daisy-chain) configuration. Interconnecting cables and terminator block available.
- Input/Output connector or cable with connector available.
- Sector Formatting for handling up to 48 sector formats on removable and optional fixed disk.
- Special Interfaces adapt the 303 drive to operate with most common controllers which have been designed to interface with other drives.
- Four index/sector lines can be provided to monitor index and sector data from the two disks.
- 2400-rpm operation and a data transfer rate of 2.5 MHz.
- Automatic address clear for resetting address counter upon receipt of illegal address.
- 50-Hz Line Frequency accommodated with a simple pulley change.
- Special Paint and Name Plates—available on quantity orders.

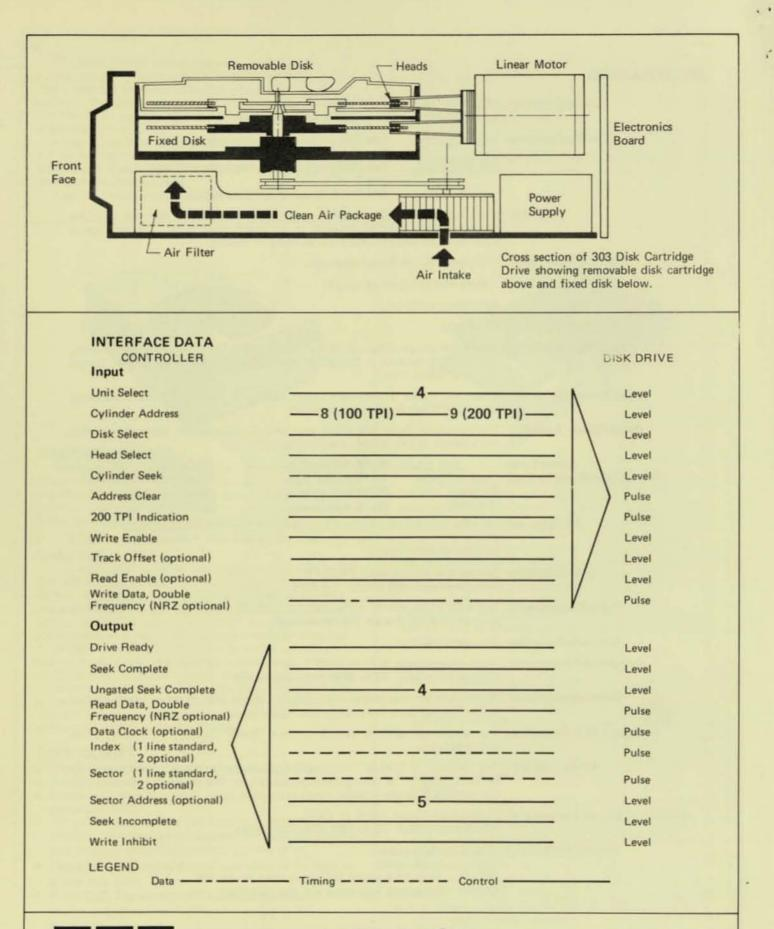
# SPECIFICATIONS

	Storage Capacity:	303/1: 24 million b 303/2: 48 million b	its. its.	306/1: 48 million bits 306/2: 96 million bits	
	Disk Configuration:	303/1 or 306/1:	One	Disk - CMIII removable	cartridge,
		303/2 or 306/2:	3 or Two	6 million bytes. Disks - One CMIII remo	vable cartridoe
		3 or 6 million bytes.			
	Contrident	5440 have 6 day		Fixed Disk, 3 or 6 million	
	Cartridge:	removable disk car	tridge	el CMIII – All disks 14 e enclosed in a Lexan® ssure proper operator load	inches in diameter with the dust cover. The cartridge is ing.
	Disk Rotational Speed:	1500 rpm ±2% (240	0 rpn	n optional).	
	Data Transfer Rate:	1.5885 MHz (2.5 M	Hz op	tional).	
	Mean Time Between Failure:	4000 hours minimu	m.		
	Mean Time to Repair:	30 minutes.			
	Periodic Maintenance:	Under normal operation	ating	conditions using a Caelus	CMIII cartridge or equivalent,
			ce is		head cleaning and an annual
	Head Positioning System:	Voice coil (linear motor) with closed loop servo utilizing optical positioning. Model 306 is temperature compensated.			
	Optical Detent Assembly:	Electro-optical device eliminates wear and all adjustments. Accurately locates and locks on to any of 204 or 408 tracks on the disk.			
	Access Time:	T. I. T. I.	the second se	el 303/303FA	Model 306
	(including head settling time)	Average:		2 milliseconds 0 milliseconds	12 milliseconds 40 milliseconds
		Maximum:	95/7	0 milliseconds	70 milliseconds
	Air Filtration:	All drive air passed through a 500-square-inch filter to remove particles greater than 0.3 microns. The disks are purged with filtered air at a rate of 25 cubic feet per minute.			
	Data Reliability:	Recoverable (soft) errors: 1 x 10 <sup>10</sup> Unrecoverable (hard) errors: 1 x 10 <sup>12</sup>			
	Power Requirements:	120 volts $\pm 10\%$ , 60 Hz $\pm 1\%$ . Voltages from 100v to 240v can be selected by a transformer tap change. (50 Hz optional)			
	Electronic Packaging:	TTL compatible.			
	Operational Environment:	Temperature Range: 50°F to 104°F. Relative Humidity: 10 to 80% (non-condensing).			
	Brush-cleaning Cycle:	Replaceable brushes sweep each disk to remove dust or loose contamination during start-up cycle and prior to loading the heads.			
	Emergency Head Retraction:	The heads automatically retract to their "home" position in case of a line power failure.			
	Safety Interlock:	The cartridge is "locked" into position preventing accidental operator damage while in operation or during a line power failure. The drive will start only with the cartridge properly in place.			
Ship	ping or Storage Environment:	Temperature Range: Relative Humidity:	-40° 10 to	F to 150°F. 90% (non-condensing).	
	Physical Dimensions:				
		Width: 17.60 inch Depth: 26 or 27.	nes 5 inch	nes (less front face) Mode	1 306
		Weight: 84 pound	s (less	slides and disk cartridge	

\*Lexan - Registered trademark of the General Electric Company

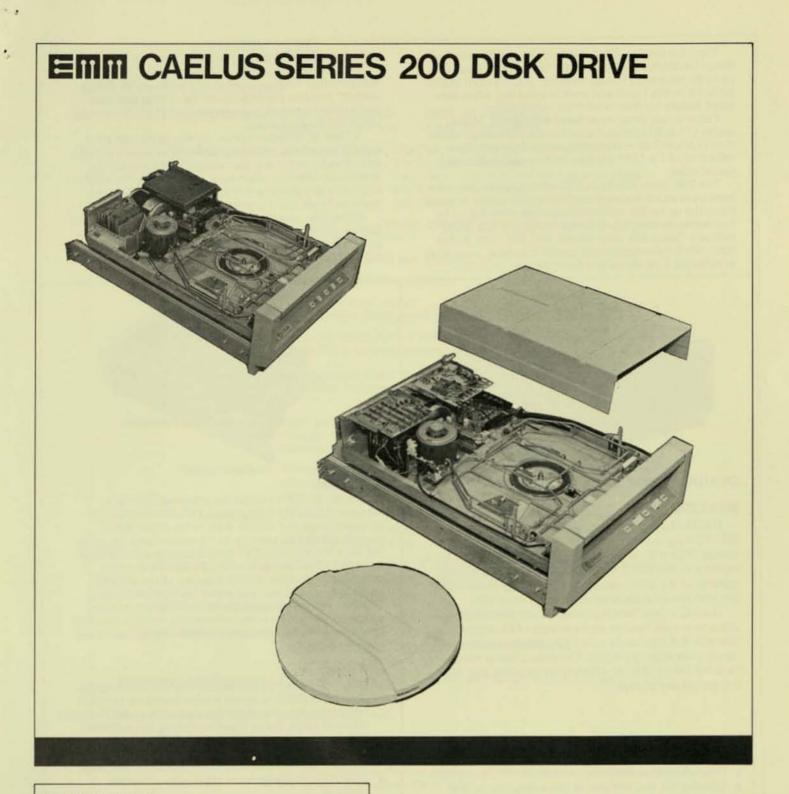
-

. .



# PERIPHERAL PRODUCTS A Division of Electronic Memories & Magnetics Corporation

1015 Timothy Drive/San Jose, California 95133/Telephone (408) 298-7080



# FEATURES

- □ 24, 48, OR 96 MEGABIT STORAGE
- □ FRONT LOADING DISK CARTRIDGE
- LOW POWER CONSUMPTION
- □ 40 MILLISECOND ACCESS TIME
- □ VOICE COIL HEAD POSITIONING
- TEMPERATURE COMPENSATED
- D OPTICAL DETENT
- CLEAN AIR FILTRATION SYSTEM



The front-loading 200 Series is big in performance and design flexibility, has significantly faster access times and up to 96 million bit storage capacity; yet, it's small in size (only 8¼ inches high!) and small in price too, when compared feature for feature with the competition.

Faster access times mean faster throughput. In the design of the 200 Series, Caelus has cut the average access time nearly in half – from 60 to 40 milliseconds. Data reliability of  $1 \times 10^{12}$  provides performance with unsurpassed value.

The 200 Series interfaces with all commonly used minicomputers and is designed to provide total system storage capacities up to 384 million bits by daisy-chaining up to four drives. In fact, you can interchange any 200 Series with any Caelus disk drive (Model 103, 203, 206, 303 or 306) without worrying about special interfaces, controllers or software. This allows an infinite number of combi-



### CHARACTERISTICS

### Model 203

The 203/1 Disk Cartridge Drive uses the single removable CMI-HD magnetic disk cartridge with mass random access storage of 24 million bits. In all other respects, the 203/1 is identical to the 203/2. As an add-on feature, the storage capacity of the 203/1 can be doubled on site to 48 million bits with the field addition of the single fixed disk.

The 203/2 Disk Cartridge Drive has two disks which provide a total mass random access storage of 48 million bits. One disk is fixed, ideally suited for storage of system residence or other program data. The second disk is the removable Caelus CMI-HD (2315 type) cartridge that offers infinite off-line storage.

### ACCESSORIES


- Clean air replacement filter for clean air filtration system.
- Cleaning Kit that includes all items required to clean heads and disks.
- DTU-1A Standard Drive Test Unit mounted in briefcase. Provides the controls and indicators for head positioning and checking read/write operations of the drive.
- Fixed Disk Conversion Kit for upgrading the 203/1 or 206/1 to a 203/2 or 206/2.
- Fixed Disk Replacement Kit contains the disk, retaining rings and instructions for replacing the fixed disk.
- Tool Kit contains all tools required for drive parts replacement.

nations to achieve the exact amount of storage required. The 200 Series is simple to operate, too! There are only

two switches: "main power" and "start/stop." A "write inhibit" function prevents accidental writing over data, and a safety interlock prevents removal of a disk cartridge while the drive is running.

A clean air filtration system, similar to that used in large drives, allows the Caelus 200 Series to operate virtually error-free in almost any environment: office, assembly area, manufacturing, laboratory, you name it. The system circulates air through a 500-square-inch filter removing particles larger than 0.3 microns.

Reliability, economy and ease of maintenance added to Caelus' experience in designing and manufacturing drives make the 200 Series a value-packed member of our drive family.



#### Model 206

The Model 206/1 utilizes the advanced 200-trackper-inch (TPI)(2315 type) Caelus CMI disk cartridge to provide storage of 6 million 8-bit bytes. Model 206/2 doubles the storage capacity to 12 million bytes by using the same front-loading CMI cartridge along with a 200-tpi fixed disk. The fixed disk can be added to the unit in minutes on-site. Thus, storage capacity can be added in stages as system growth and added applications dictate.

An important feature is Dynamic Temperature Compensation that allows ready condition to occur in less than 15 minutes. The average ready condition is reached in less than 3 minutes.

### OPTIONS

- Data Formatting Option Boards—various board configurations available to accept double frequency or NRZI input data, and provide double frequency or NRZI output data and clock. Sector counting output also available.
- Daisy-chain operation allows up to four drives to be connected to operate in serial (daisy-chain) configuration. Interconnecting cables and terminator block available.
- Input/Output connector or cable with connector available.
- Sector Formatting for handling up to 48 sector formats on removable and optional fixed disk.
- Special interfaces adapt the 200 Series drive to operate with most common controllers which have been designed to interface with other drives.
- Four index/sector lines can be provided to monitor and sector data from the two disks.
- 2400-rpm operation and a data transfer rate of 2.5 MHz.
- Automatic address clear for resetting address counter upon receipt of illegal address.
- 50-Hz Line Frequency accommodated with a simple pulley change.
- Special Paint and Name Plates available on quantity orders.

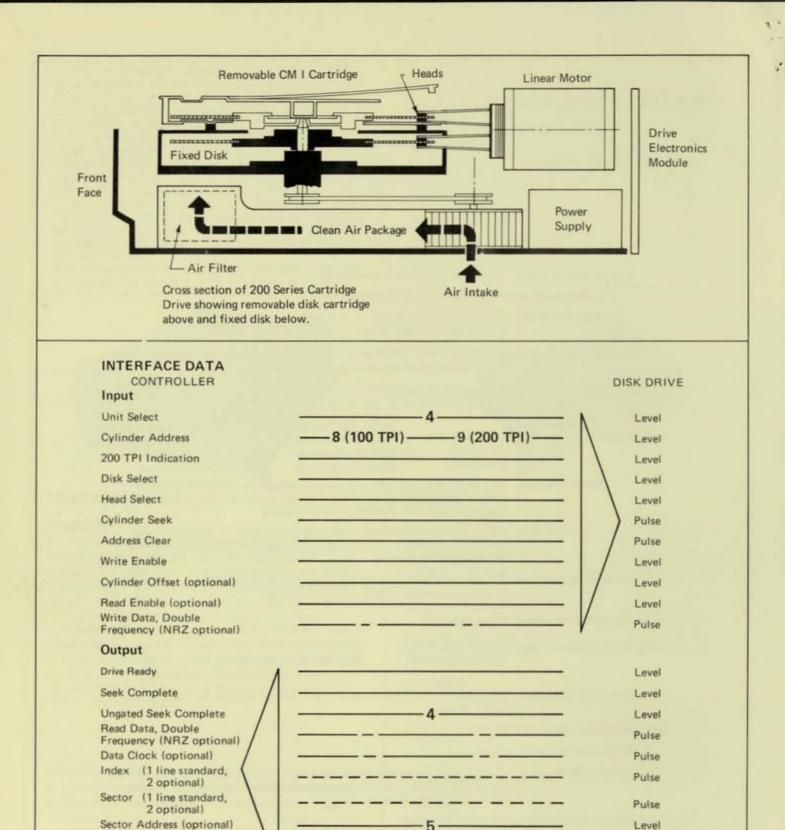
TECHNICAL SPECIFICATIONS

1

•

	-		
Storage Capacity:	203/1: 24 million bi 203/2: 48 million bi		
Disk Configuration:	203/1 and 206/1:	One Disk - CMI-HD removabl	le cartridge,
	203/2 and 206/2:	3 or 6 million 8-bit bytes. Two Disks – One CMI-HD ren 3 or 6 million 8-bit bytes. One fixed disk, 3 or 6 million	
Cartridge:	2315 type, Caelus I in a Lexan® dust con	Model CMI-HD - All disks 14 ver,	4 inches in diameter enclosed
Disk Rotational Speed:	1500 rpm ±2% (240)	0 rpm optional).	
Data Transfer Rate:	1.5885 MHz (2.5 MHz	Hz optional).	
Data Reliability:	Recoverable (soft) en Unrecoverable (hard		
Head Positioning System:	Voice coil (linear mo Model 206 is temper	otor) with closed loop servo uti ature compensated.	lizing optical positioning.
Optical Detent Assembly:		e eliminates wear and all adjust to any of 204 or 408 tracks on	
Access Time: (including head settling time)	Track-to-Track Average: Maximum:	Model 203/203FA 16/12 milliseconds 60/40 milliseconds 95/70 milliseconds	Model 206 12 milliseconds 40 milliseconds 70 milliseconds
Safety Interlock:	The cartridge is "locked" into position preventing accidental operator damage while in operation during a line power failure. The drive will start only with the cartridge properly in place.		
Air Filtration:	All drive air passed through a 500-square-inch filter to remove particles greater than 0.3 microns. The disks are purged with filtered air at a rate of 25 cubic feet per minute.		
Power Requirements:	120 volts $\pm$ 10%, 60 Hz $\pm$ 1%. Voltages from 100v to 240v can be selected by a transformer tap change. (50 Hz optional).		
Electronic Packaging:	TTL compatible.		
Operational Environment:	Temperature Range: Relative Humidity:	50°F to 104°F 10 to 80% (non-condensi	ing)
Emergency Head Retraction:	The heads automatically retract to the "home" position in case of a line power failure.		
Mean Time Between Failure:	4500 hours minimum.		
Mean Time to Repair:	30 minutes		
	Under normal operating conditions using a Caelus CMI-HD cartridge or equivalent, periodic maintenance is limited to semi-annual head cleaning and an annual service of the air filter.		
Shipping or Storage Environment:	Temperature Range: Relative Humidity:	-40°F to 150°F 10 to 90% (non-condensi	ing)
	Width: 17.60 inc Depth: 26 or 27.		

<sup>®</sup>Lexan - Registered trademark of the General Electric Company



- Timing ---- Control -

EMM PERIPHERAL PRODUCTS

----

**Electronic Memories & Magnetics Corporation** 

Seek Incomplete

Data -

Write Inhibit

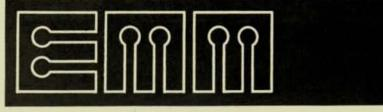
LEGEND

1015 Timothy Drive / San Jose, California 95133 / Telephone (408) 298-7080

DS-DD200-4/76-5M

Level

Level



# CAELUS 100 SERIES DISK DRIVE




### □ 24 MILLION BITS STORAGE

- DUST PROOF SEALED ENCLOSURE WITH FILTERED, RECIRCULATED AIR FLOW
- COMPACT DESIGN 5¼ INCHES HIGH WITH POWER SUPPLY
- VOICE COIL SERVO RAMP HEAD LOADING
- OPTICAL DETENT
- □ LOW POWER CONSUMPTION

The Caelus 100 Series Drive is a sealed, fixed disk drive that provides on-line memory for general purpose mini-computers and intelligent terminals. This convenient, reliable drive does not require operator controls, operator adjustments or preventive maintenance.

The 100 Series is totally self-contained within a sealed, dust-proof enclosure that is only 5¼ inches high, lending itself to rack, console or table top operation in almost any attitude or position. The sealed enclosure keeps the drive dust free under even the most adverse operating environments, virtually eliminating the most common cause of drive failure, i.e. head-to-disk interference due to contaminants. Cleaning of heads and other preventive maintenance practices are recommended on a yearly basis.

Human operating errors have also been eliminated by the absolute simplicity of the 103 Drive no operating controls or indicators. Just plug it in and let it run. All of these features contribute to a designed reliability of 4500 hours (MTBF) without failure.



### CHARACTERISTICS

The Fixed Disk Drive is a high performance, economical drive capable of storing 24 million data bits (3 million bytes) utilizing a single fixed magnetic disk and movable read/write heads. Data is recorded at 2200 bits per inch at a transfer rate of 1.5 MHz on 204 data tracks per each of the two disk surfaces.

The 100 Series Disk Drives are plug compatible with the frontloading 200 Series and the toploading 300 Series Disk Cartridge Drives. Controller and interface requirements for the entire Caelus family of drives are identical. Single configuration or mixed daisy chaining of up to four drives is accomplished without the need for non-standard interface cables, etc.

The integral power supply contains a multi-tap transformer that permits the drive to be field adapted to all standard international line voltages. Line frequency of 50 Hz is optional at no additional charge.

### ACCESSORIES

 DTU-1A Drive Test Unit mounted in an attache case. Provides the controls and indicators for head positioning and checking read/write operations of the drive.

### OPTIONS

w R 10

0

D

D 10 In Se

Se 311 U

- · Daisy-chain operation allows up to four drives to be connected to operate in serial (daisy-chain) configuration. Interconnecting cables and terminator block available.
- with connector available.
- Sector formatting for handling up to 32 sector formats.
- Special interfaces adapt the 103 Drive to operate with most

INTERFACE DATA

common controllers which have been designed to interface with other drives.

• 50-Hz line frequency accommodated with a simple pulley change.

DISK DRIVE

Level

 Input/Output connector or cable
 Special name plates available on quantity orders.

# SPECIFICATIONS

D

£

R Ň F

P

C

P

0

F

I

SPECIFICATIONS	
Storage Capacity:	3,000,000 data bytes (24 million bits); 7,500 data bytes per track.
Number of Tracks:	204 per surface.
Number of Sectors:	Index plus 24 sector marks standard, others optional.
Disk Rotational Speed:	1500 rpm ±2% (±1% line frequency deviation).
Data Transfer Rate:	1588.5 kHz at 1500 rpm.
Access Time: including head settling) Track-to-Track: Average Random: Maximum:	25 milliseconds maximum 75 milliseconds. 125 milliseconds (204 tracks).
Data Reliability:	Recoverable (soft) errors: 1 x 10 <sup>10</sup> Unrecoverable (hard) errors: 1 x 10 <sup>12</sup>
lead Positioning System:	Voice coil (linear motor) with closed loop servo utilizing a linear position transducer and electro-optical detent.
mergency Head Retraction	Heads automatically retract to home positio in case of line power failure.
Aean Time Between ailure:	4500 hours minimum
eriodic Maintenance:	Cleaning of heads and disk, and other minor preventive maintenance practices are recommended on a yearly schedule.
Cooling:	Convection.
ower Requirements:	117 volts ±10%, 60 Hz ±1%,
	Voltages from 100v to 240v are selectable by taps on the power transformer. (50 Hz optional).
Operating Environment: Temperature Range: Relative Humidity:	50°F to 100°F. 10 to 80% (non-condensing).
hipping and Storage	
Temperature Range: Relative Humidity:	-40°F to 150°F 10 to 90% (non-condensing)
hysical Dimensions: Depth:	25.50 inches (less I/O cover).
Height: Width:	5.25 inches
Weight:	17.50 inches (less slide). 33 pounds (less slides)

# CONTROLLER Input Unit Select C

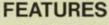
Cylinder Address		Level
Fixed Head Select (optional)		Level
Head Select		Level
Cylinder Seek		Pulse
+5 Volts (termination voltage)		Level
Write Enable		Level
Read Enable (optional)		Level
Write Data, Double Frequency (NRZ optional)		Pulse
Output		
Drive Ready	1	Level
Seek Complete	/	Level
Read Data Double Frequency (NRZ optional)		Pulse
Data Clock (optional)		Pulse
Index		Pulse
Sector		Pulse
Seek Incomplete		Level
Illegal Address	٧	Level
LEGEND		
Data 1	Timing Control	

- 4 ---

# **PERIPHERAL PRODUCTS** A Division of Electronic Memories & Magnetics Corporation

1015 Timothy Drive/San Jose, California 95133/Telephone (408) 298-7080

# EMM 2003 DISK SUB-SYSTEM



- 6 24 MEGABYTES OF STORAGE
- IRIS & RDOS COMPATIBLE
- LOW POWER CONSUMPTION
- COMPLETE DATA ERROR CHECKING
- SIMPLE INSTALLATION
- COMPATIBLE TO ALL DATA GENERAL COMPUTERS



The EMM 2003 DISK SUB-SYSTEM is a 6 megabyte capacity CAELUS Disk Drive coupled with a DC-220 Controller which is compatible to all Data General and Data General emulating computers.

Transparent to RDOS and compatible to IRIS software packages this sub-system offers a reliable cost-effective alternative to other available drive systems used on the NOVA, Eclipse Series, DCC-116 and Keronix computers.

As part of the EMM 2003 DISK SUB-SYSTEM, the CAELUS 203 moveable head disk drive has proven to be one of the most relaible performers in the CAELUS family – over 3000 have been delivered. The Caelus 203 is totally self-contained, supplied with chassis slides for rack mounting and features an integral power supply.

Utilizing advanced techniques, the DC-220 Controller has a single board embedded design which plugs into a single slot in the computer and connects with the disk drive through the rear of the computer using the standard back-plane panel. The DC-220 is capable of controlling 4 single-platter drives.

The EMM 2003 DISK SUB-SYSTEM is fully integrated, tested and shipped with a factory warranty.



### CAELUS 203 DISK DRIVE

### CHARACTERISTICS

The fixed Disk Drive is a high performance, economical drive capable of storing 48 million data bits (6 Million Bytes) utilizing a single fixed magnetic disk and moveable read/write heads. Data is recorded at 2200 bits per inch at a transfer rate of 1.5 MHz on 204 data tracks per each of the four disk surfaces.

8¼ inches high, it lends itself to rack, console or table top operation. Single configuration or mixed daisy chaining of up to four drives is accomplished without the need for non-standard interface cables, etc.

The integral power supply contains a multi-tap transformer that permits the drive to be field adapted to all standard international line voltages. Line frequency of 50 Hz is optional at no additional charge.

### ACCESSORIES

DTU-1A Drive Test Unit, mounted in an attache case, provides the controls and indicators for head positioning and checking read/write operations of the drive.

# SPECIFICATIONS

Storage Capacity: 6,000,000 data bytes (48 million bits); 7,500 data bytes per track. Number of Tracks: 204 per surface. Number of Sectors: Index plus 12 sector marks **Disk Rotational Speed:** 1500 rpm ± 2% (± 1% line frequency deviation). Data Transfer Rate: 1588.5 kHz at 1500 rpm. Access Time (Including head settling) Track-to-Track: 16 milliseconds maximum Average Random: 60 milliseconds Maximum: 95 milliseconds (204 tracks) Data Reliability: Recoverable (soft) errors T x 1010 Head Positioning System: Voice coil (linear motor) with closed loop **Emergency Head** Retraction in case of the line power failure. Mean Time Between 4000 hours minimum Failure: Periodic Maintenance: Changing of air filter, cleaning of heads and Cooling Forced Air. 117 volts ± 10%, 60 Hz ± 1%, 2 amps (standard) **Power Requirements: Operating Environment:** 50° to 105° F Temperature Range: **Relative Humidity:** of 85\* F

Shipping and Storage Environment: Temperature Range: **Relative Humidity:** 

**Physical Dimensions:** Length: Rack Depth: Rack Height: Width: Rack Width: Weight: .....

Unrecoverable (hard) errors; 1 x 10 12

servo utilizing an electro-optical detent.

Heads automatically retract to home position

disk, and other minor preventive maintenance practices are recommended on a yearly schedule.

Voltages from 100v to 240v are selectable by taps on the power transformer, (50 Hz optional).

10 to 80% at a maximum wet bulb temperature

40° F to 150° F 10 to 90% (non-condensing)

30 inches (less I/O cover). 2.8 inches.

- 8.75 inches minimum 17.75 inches (less slide).
- 19 inches (with slide).
- 90 pounds (less slides).

# DC-220 DISK CONTROLLER CHARACTERISTICS

The DC-220 provides advanced capabilities at a minimum cost. By employing the latest IC's and IC technology, the DC-220 is able to do more than other disk controllers; single-board embedded design saves the cost of non-essential cabinetry and utilizes only one card slot inside the computer.

The DC-220 performs automatic SEEK as part of the read/write operation. The seek operation need not be issued seperately since it is performed automatically simply by issuing a DOA for the drive stipulating the desired track, and then issuing the read/write command with start pulse. Address verification formatting is standard as a validity check on drive seeking and complete data error checking is included.

A comprehensive diagnostic program is supplied with the sub-system and tests all the unique features of the DC-220 and insures compatibility with the standard Data General operating systems under dynamic operating conditions.

### SOFTWARE

The DC-220 is totally compatible with the IRIS system produced by Educational Data Systems. The Controller is compatible with the Data General RDOS operating system, and it operates transparent to the Data General driver,

### SPECIFICATIONS

### COMMAND SET

The following functions are performed on command by the computer-stored program.

- Write (1 to 16 256-word sectors)
- Read (1 to 16 256-word sectors)
- Seek (1 of 203 cylinder address) .
- Restore (position heads at cylinder zero)
- Select drive 0, 1, 2, 3

### **READ STATUS**

- Read write done
- Seek done units 0, 1, 2, 3
- Seeking on drive 0, 1, 2, 3
- Selected disk ready .
- Seek error
- End error
- Address error
- Check word error
- Data late error
- Buffer address
- Selected drive .
- Selected surface ٠
- Next sector to be operated on .
- Number of sectors to be processed

COMPUTER PRODUCTS DIVISION **Electronic Memories & Magnetics Corporation** 

1015 Timothy Drive / San Jose, California 95133 / Telephone (408) 298-7080

# EMM 1000 DISK SUB-SYSTEM

# FEATURES

- COST EFFECTIVE ALTERNATIVE TO FLOPPY DISCS
- 3 MEGABYTES OF STORAGE
- IRIS & RDOS COMPATIBLE
- LOW POWER CONSUMPTION
- COMPLETE DATA ERROR CHECKING
- SIMPLE INSTALLATION
- COMPATIBLE TO ALL DATA GENERAL COMPUTERS

The EMM 1000 DISK SUB-SYSTEM is a 3 megabyte capacity CAELUS Disk Drive coupled with a DC-220 Controller which is compatible to all Data General and Data General emulating computers.

Transparent to RDOS and compatible to IRIS software packages this sub-system offers a reliable cost-effective alternative to the floppy disk drive systems used on the NOVA, Eclipse Series, DCC-116 and Keronix computers.

As part of the EMM 1000 DISK SUB-SYSTEM, the CAELUS 103 moveable head fixed disk drive has proven to be one of the most reliable performers in the CAELUS family — over 1000 have been delivered. The Caelus 103 is totally self-contained within a sealed, dust-proof enclosure, does not require operator controls, adjustments or preventive maintenance and features an integral power supply.

Utilizing advanced techniques, the DC-220 Controller has a single board embedded design which plugs into a single slot in the computer and connects with the disk drive through the rear of the computer using the standard back-plane panel. The DC-220 is capable of controlling 4 single-platter drives.

The EMM 1000 DISK SUB-SYSTEM is fully integrated, tested and shipped with a factory warranty.



### CAELUS 103 DISK DRIVE

### CHARACTERISTICS

The fixed Disk Drive is a high performance, economical drive capable of storing 24 million data bits (3 Million Bytes) utilizing a single fixed magnetic disk and moveable read/write heads. Data is recorded at 2200 bits per inch at a transfer rate of 1.5 MHz on 204 data tracks per each of the two disk surfaces.

5¼ inches high, it lends itself to rack, console or table top operation. Single configuration or mixed daisy chaining of up to four drives is accomplished without the need for non-standard interface cables, etc.

The integral power supply contains a multi-tap transformer that permits the drive to be field adapted to all standard international line voltages. Line frequency of 50 Hz is optional at no additional charge,

### ACCESSORIES

DTU-1A Drive Test Unit, mounted in an attache case, provides the controls and indicators for head positioning and checking read/write operations of the drive.

#### SPECIFICATIONS

S

NN

DA

D

14

F.

R

Fi Pi

C

P

0

E

3,000,000 data bytes (24 million bits); 7,500 data bytes per track;
204 per surface.
Index plus 12 sector marks
1500 rpm ± 2% (± 1% line frequency deviation),
1588.5 kHz at 1500 rpm.
24 milliseconds maximum 75 milliseconds
125 milliseconds (204 tracks)
Recoverable (woff) errors: 1 x 1010
Unincoverable (hard) errors: 1 x 10 <sup>-12</sup>
Voice coil (linear motor) with closed loop
servo utilizing a linear position transducer
and electro-optical detent.
Heads automatically retract to home position
in case of the line power failure.
4000 hours minimum.
Changing of air filter, cleaning of heads and
disk, and other minor preventive maintenance practices are recommended on a yearly schedule.
Convection,
117 volts ± 10%, 60 Hz ± 1%, 2 amps (standard)
Voltages from T00v to 240v are selectable by taps
on the power transformer, (50 Hz optional).
50° to 100° F
10 to 80% at a maximum wet bulb temperature
of 85" F
time and the second
40° F to 150° F 10 to 90% (non-condensing)
10 10 land menotrasticandi
25.75 inches (lets I/O cover).
28.50 inches
5,25 inches minimum,
17,50 inches (less slide),
17,75 inches (with slide).
33 pounds (less slides)

### DC-220 DISK CONTROLLER CHARACTERISTICS

The DC-220 provides advanced capabilities at a minimum cost. By employing the latest IC's and IC technology, the DC-220 is able to do more than other disk controllers; single-board embedded design saves the cost of non-essential cabinetry and utilizes only one card slot inside the computer.

The DC-220 performs automatic SEEK as part of the read/write operation. The seek operation need not be issued seperately since it is performed automatically simply by issuing a DOA for the drive stipulating the desired track, and then issuing the read/write command with start pulse. Address verification formatting is standard as a validity check on drive seeking and complete data error checking is included.

A comprehensive diagnostic program is supplied with the sub-system and tests all the unique features of the DC-220 and insures compatibility with the standard Data General operating systems under dynamic operating conditions,

### SOFTWARE

The DC-220 is totally compatible with the IRIS system produced by Educational Data Systems. The Controller is compatible with the Data General RDOS operating system, and it operates transparent to the Data General driver.

### SPECIFICATIONS

### COMMAND SET

The following functions are performed on command by the computer-stored program.


- · Write (1 to 16 256-word sectors)
- Read (1 to 16 256-word sectors)
- Seek (1 of 203 cylinder address)
- Restore (position heads at cylinder zero)
- · Select drive 0, 1, 2, 3

### **READ STATUS**


- · Read write done
- Seek done units 0, 1, 2, 3
- Seeking on drive 0, 1, 2, 3
- Selected disk ready
- Seek error
- End error
- Address error
- Check word error
- Data late error
  Buffer address
- Selected drive
- Selected surface
- Guieutou surrace
- Next sector to be operated on
- Number of sectors to be processed

# Electronic Memories & Magnetics Corporation

1015 Timothy Drive / San Jose, California 95133 / Telephone (408) 298-7080



# CAELUS 100 SERIES DISK DRIVE




### □ 24 MILLION BITS STORAGE

- DUST PROOF SEALED ENCLOSURE WITH FILTERED, RECIRCULATED AIR FLOW
- □ COMPACT DESIGN 5¼ INCHES HIGH WITH POWER SUPPLY
- VOICE COIL SERVO RAMP HEAD LOADING
- OPTICAL DETENT
- □ LOW POWER CONSUMPTION

The Caelus 100 Series Drive is a sealed, fixed disk drive that provides on-line memory for general purpose mini-computers and intelligent terminals. This convenient, reliable drive does not require operator controls, operator adjustments or preventive maintenance.

The 100 Series is totally self-contained within a sealed, dust-proof enclosure that is only 5½ inches high, lending itself to rack, console or table top operation in almost any attitude or position. The sealed enclosure keeps the drive dust free under even the most adverse operating environments, virtually eliminating the most common cause of drive failure, i.e. head-to-disk interference due to contaminants. No external air flow is required, the air within the drive being circulated and filtered. Changing of the air filter, cleaning of heads and other preventive maintenance practices are recommended on a yearly basis.

Human operating errors have also been eliminated by the absolute simplicity of the 103 Drive – no operating controls or indicators. Just plug it in and let it run. All of these features contribute to a designed reliability of 4000 hours (MTBF) without failure.



### CHARACTERISTICS

The Fixed Disk Drive is a high performance, economical drive capable of storing 24 million data bits (3 million bytes) utilizing a single fixed magnetic disk and movable read/write heads. Data is recorded at 2200 bits per inch at a transfer rate of 1.5 MHz on 204 data tracks per each of the two disk surfaces. The addition of optional fixed heads on one data track per

surface provides rapid access to 127,000 bits of data that are frequently addressed,

The 100 Series Disk Drives are plug compatible with the frontloading 200 Series and the toploading 300 Series Disk Cartridge Drives. Controller and interface requirements for the entire Caelus family of drives are identical. Single configuration or mixed daisy chaining of up to four drives is accomplished without the need for non-standard interface cables, etc.

The integral power supply contains a multi-tap transformer that permits the drive to be field adapted to all standard international line voltages. Line frequency of 50 Hz is optional at no additional charge.

### ACCESSORIES

 DTU-1A Drive Test Unit mounted in an attache case. Provides the controls and indicators for head positioning and checking read/write operations of the drive.

#### **OPTIONS**

In U. C Fi 10 14 C +5 lts W R 10

- Daisy-chain operation allows up to four drives to be connected to operate in serial (daisy-chain) configuration. Interconnecting cables and terminator block available.
- Input/Output connector or cable with connector available.
- · Sector formatting for handling up to 32 sector formats.
- Special interfaces adapt the 103 Drive to operate with most

 DTU-2 hand-sized Drive Test Unit used for head positioning and activating read and write enable.

common controllers which have been designed to interface with other drives.

- 50-Hz line frequency accommodated with a simple pulley change
- · Special name plates available on quantity orders.
- · Fixed heads providing 127K bits of data.

#### SPECIFICATIONS

Storage Capacity:	3,000,000 data bytes (24 million bits); 7,500 data bytes per track.
Number of Tracks:	204 per surface.
Number of Sectors:	Index plus 24 sector marks standard, others optional.
Disk Rotational Speed:	1500 rpm $\pm 2\%$ ( $\pm 1\%$ line frequency deviation).
Data Transfer Rate:	1588.5 kHz at 1500 rpm.
Access Time: (including head settling) Track to Track: Average Random Maximum:	24 milliseconds maximum, 75 milliseconds, 125 milliseconds (204 tracks),
Data Reliability:	Recoverable (soft) errors: 1 x 10 <sup>10</sup> Unrecoverable (hard) errors: 1 x 10 <sup>12</sup>
Head Positioning System:	Voice coil (linear motor) with closed loop servo utilizing a linear position transducer and electro-optical detent.
Emergency Head Retraction:	Heads automatically retract to home position in case of line power failure.
Mean Time Between Failure:	4000 hours minimum.
Periodic Maintenance:	Changing of air filter, cleaning of heads and disk, and other minor preventive maintenance practices are recommended on a yearly schedule.
Cooling:	Convection.
Power Requirements:	117 volts $\pm 10\%$ , 60 Hz $\pm 1\%$ , 2 amps (standard). Voltages from 100v to 240v are selectable by taps on the power transformer. (50 Hz optional).
Operating Environment: Temperature Range: Relative Humidity:	50°F to 100°F. 10 to 80% at a maximum wet bulb temperature of 85°F.
Shipping and Storage Environment: Temperature Range: Relative Humidity	40°F to 150°F. 10 to 90% (non-condensing).
Physical Dimensions: Length Rack Depth: Rack Height: Width: Rack Width: Weight:	25.75 inches (less 1/0 cover). 28.50 inches. 5.25 inches minimum. 17.50 inches (less slide). 17.75 inches (with slide). 33 pounds (less slides).

INTERFACE DATA CONTROLLER

W DI

### 0

D Se R DI D to In Se Sé

113

LE D


### DISK DRIVE

put		
it Select	4	Level
linder Address		Level
ked Head Select ptional)		Level
ad Select		Level
linder Seek		Pulse
Volts mination voltage)		Level
ite Enable		Level
ad Enable ationall		Level
ite Data, buble Frequency RZ optional)		Pulse
Itput		
ive Ready		Level
ek Complete		Level
ad Data suble Frequency RZ optional)		Pulse
ta Clock Stional)		Pulse
iex		Pulse
ctor \		Pulse
ek Incomplete		Level
rgal Address		Level
GEND		
ita <u> </u>	ming Contro	H

ETTT CAELUS MEMORIES A Division of Electronic Memories & Magnetics Corporation

967 Mabury Road, San Jose, California 95133 / Telephone: (408) 298-7080 / Mail Address: P.O. Box 6297, San Jose, California 95150

# EMM 3003 DISK SUB-SYSTEM



- 6 24 MEGABYTES OF STORAGE
- IRIS & RDOS COMPATIBLE
- LOW POWER CONSUMPTION
- COMPLETE DATA ERROR CHECKING
- SIMPLE INSTALLATION
- COMPATIBLE TO ALL DATA GENERAL COMPUTERS

The EMM 3003 DISK SUB-SYSTEM is a 6 megabyte capacity CAELUS Disk Drive coupled with a DC-220 Controller which is compatible to all Data General and Data General emulating computers.

Transparent to RDOS and compatible to IRIS software packages this sub-system offers a reliable cost-effective alternative to the other disk drive systems used on the NOVA, Eclipse Series, DCC-116 and Keronix computers.

As part of the EMM 3003 DISK SUB-SYSTEM, the CAELUS 303 moveable head fixed disk drive has proven to be one of the most reliable performers in the CAELUS family – over 4000 have been delivered. The Caelus 303 is totally self-contained, supplied with chassis slides for rack mounting and features an integral power supply.

Utilizing advanced techniques, the DC-220 Controller has a single board embedded design which plugs into a single slot in the computer and connects with the disk drive through the rear of the computer using the standard back-plane panel. The DC-220 is capable of controlling 4 single-platter drives.

The EMM 3003 DISK SUB-SYSTEM is fully integrated, tested and shipped with a factory warranty.



### CAELUS 303 DISK DRIVE

### CHARACTERISTICS

The fixed Disk Drive is a high performance, economical drive capable of storing 48 million data bits (6 Million Bytes) utilizing a single fixed magnetic disk and moveable read/write heads. Data is recorded at 2200 bits per inch at a transfer rate of 1.5 MHz on 204 data tracks per each of the four disk surfaces.

8% inches high, it lends itself to rack, console or table top operation. Single configuration or mixed daisy chaining of up to four drives is accomplished without the need for non-standard interface cables, etc.

The integral power supply contains a multi-tap transformer that permits the drive to be field adapted to all standard international line voltages. Line frequency of 50 Hz is optional at no additional charge.

### ACCESSORIES

DTU-1A Drive Test Unit, mounted in an attache case, provides the controls and indicators for head positioning and checking read/write operations of the drive.

204 per surface.

### SPECIFICATIONS

Storage Capacity:

Number of Tracks: Number of Sectors:

Disk Rotational Speed:

Data Transfer Rate:

Access Time: (Including head settling)

Track-to-Track: Average Random: Maximum:

Data Reliability:

Head Positioning System:

Emergency Head Retraction: Mean Time Between Failure: Periodic Maintenance:

renous manuenance.

Cooling: Power Requirements:

Operating Environment: Temperature Range: Relative Humidity:

Shipping and Storage Environment: Temperature Range:

Relative Humidity:

Physical Dimensions: Length: Rack Depth: Rack Height: Width: Rack Width: Weight: 1588.5 kHz at 1500 rpm. 16 milliseconds maximum 60 milliseconds 95 milliseconds (204 tracks)

6,000,000 data bytes (48 million bits);

1500 rpm ± 2% (± 1% line frequency deviation).

7,500 data bytes per track.

Index pius 12 sector marks

Recoverable (soft) errors 1 x 1010 Unrecoverable (hard) errors 1 x 10 12

Voice coil (linear motor) with closed loop servo utilizing an electro-optical detent.

Heads automatically retract to home position in case of the line power failure. 4000 hours minimum

Changing of air filter, cleaning of heads and

disk, and other minor preventive maintenance practices are recommended on a yearly schedule.

### Forced Air.

117 volts  $\pm$  10%, 60 Hz  $\pm$  1%, 2 amps (standard) Voltages from 100v to 240v are selectable by taps on the power transformer, (50 Hz optional),

50° to 105°F 10 to 80% at a maximum wet bulb temperature of 85° F

40° F to 150° F 10 to 90% (non-condensing)

30 inches (less I/O cover).

- 2.8 inches. 8.75 inches minimum.
- 17.75 inches (lets slide). 19 inches (with slide).
- 90 pounds (less slides).

### DC-220 DISK CONTROLLER CHARACTERISTICS

The DC-220 provides advanced capabilities at a minimum cost. By employing the latest IC's and IC technology, the DC-220 is able to do more than other disk controllers; single-board embedded design saves the cost of non-essential cabinetry and utilizes only one card slot inside the computer.

The DC-220 performs automatic SEEK as part of the read/write operation. The seek operation need not be issued seperately since it is performed automatically simply by issuing a DOA for the drive stipulating the desired track, and then issuing the read/write command with start pulse. Address verification formatting is standard as a validity check on drive seeking and complete data error checking is included.

A comprehensive diagnostic program is supplied with the sub-system and tests all the unique features of the DC-220 and insures compatibility with the standard Data General operating systems under dynamic operating conditions,

### SOFTWARE

The DC-220 is totally compatible with the IRIS system produced by Educational Data Systems. The Controller is compatible with the Data General RDOS operating system, and it operates transparent to the Data General driver.

### SPECIFICATIONS

### COMMAND SET

The following functions are performed on command by the computer-stored program.


- Write (1 to 16 256-word sectors)
- Read (1 to 16 256-word sectors)
- Seek (1 of 203 cylinder address)
- Restore (position heads at cylinder zero)
- Select drive 0, 1, 2, 3

### READ STATUS

- Read write done
- Seek done units 0, 1, 2, 3
- Seeking on drive 0, 1, 2, 3
- Selected disk ready
- Seek error
- End error
- Address error
- Check word error
- Data late error
- Buffer address
- Selected drive
- Selected surface
- · Next sector to be operated on
- Number of sectors to be processed

# Electronic Memories & Magnetics Corporation

1015 Timothy Drive / San Jose, California 95133 / Telephone (408) 298-7080



The newest member of the Caelus Family of removable pack disk drives, the EMM Caelus 412, has been designed to meet the most demanding requirements of the OEM systems designer. Incorporating exsisting technology with advanced disk file techniques, EMM's Caelus 412 is designed for multi-terminal systems, real time processors and most minicomputers that require random access, high speed mass storage in excess of 50 megabytes. The EMM Caelus 412 features state of the art technology and hardware in the form of modular pull-out electronic components, edge connected PC boards, hinged electronic chassis and hinged deck plate, all geared for easy maintenance. The EMM Caelus 412's high efficiency filter system, designed and developed to meet stringent industry requirements, is one more feature that assures data reliability.

The EMM Caelus 412 uses a disk pack consisting of 3336-11 type components, manufactured by its own Media Operations, featuring a 370 TPI, 4040 BPI format. With a capacity equivalent to or greater than the IBM 3340, the Caelus 412 represents to users a significant savings in cost-per-bit of storage. It offers higher data tracking accuracy over temperature extremes with its track following servo system than disk drives using external reference servo systems with temperature compensation, thereby improving data integrity and insuring compatibility and pack interchangeability.

At rapidly increased data rates, interface integrity is of the utmost importance. The EMM Caelus 412 solves this problem by encoding your NRZ data for use in the drives, and then decoding the data within the unit so that NRZ is returned over the interface. The lack of analog circuitry in your controller not only decreases the cost, but substantially increases its reliability.

# EMM CAELUS 412 DESCRIPTION & SPECIFICATIONS

# TOP LOADING/CAPABLE OF RACK OR DESK TOP MOUNTING

DISK PACK (TRIDENT COMPATIBLE)

5 Surfaces + 1 Servo Surface 2 Cover Disks IBM 3336 Compatible Hardware

STORAGE CAPACITY - 50 MEGABYTES (8 Bits/Byte)

Number of Cylinders	-	815
Tracks Per Inch	-	370
Bytes Per Track	-	13,440 (Unformatted)
Bits Per Inch	-	4040

DATA TRANSFER RATE – 6.45 MEGAHERTZ

### PERFORMANCE CHARACTERISTICS


Pack Rotational Speed	-	3600 RPM
Access Times:		
Track to Track	-	6 Milliseconds
Maximum Length	-	50 Milliseconds
Average Access		
Time	-	30 Milliseconds
Recording Method	-	MFM bit serial with write pre- compensation
Start Time	-	20 seconds
Stop Time	-	20 seconds
DATA RELIABILITY		
Recoverable Errors	-	1 × 10 <sup>10</sup>
Unrecoverable Errors	-	1 x 10 <sup>12</sup>
RELIABILITY		
MTBF	-	> 2500 Hours
MTTR	-	<1.5 Hours
PMT	-	0.5 Hours /1000 Operating Hours
Service Life	-	5 Years or 30,000 Hours

CONTROLS & INDICATOR:	5	
Start/Stop Switch		
Read Only Switch		
Fault Reset Switch		
Ready Indicator		
Read Only Indicator		
Fault Indicator		
• INTERFACE - ALL I/O S	IGN/	ALS DIGITAL
(TRIDENT COMP	ATIE	SLE)
Control & Address Lines		Single Ended Open Collector
Clock & Data Lines		
EXTERNAL DIMENSIONS		
Overall Length	-	30 Inches
Height	-	10.5 Inches
Width	-	17.25 Inches
Weight	-	185 Pounds
ENVIRONMENTAL CONDI	TION	IS
Operating Temperature	_	60° E to 90° E
Humidity		10% to 80% noncondensing
Altitude	_	-1000 feet to +6000 feet
• POWER SUPPLY (SELF COM	IAT	NED)
Input Voltages	-	115 ± 15% VAC, 60HZ, 1 Ø
	-	
	-	225 ± 15% VAC, 50HZ, 1 Ø
• OPTIONS		
Deak Mount Kit		

Rack Mount Kit NRZ Data Interface

# Electronic Memories & Magnetics Corporation

967 Mabury Road, San Jose, California 95133 / Telephone (408) 298-7080



The newest member of the Caelus Family of removable pack disk drives, the EMM Caelus 412, has been designed to meet the most demanding requirements of the OEM systems designer. Incorporating exsisting technology with advanced disk file techniques, EMM's Caelus 412 is designed for multi-terminal systems, real time processors and most minicomputers that require random access, high speed mass storage in excess of 50 megabytes. The EMM Caelus 412 features state of the art technology and hardware in the form of modular pull-out electronic components, edge connected PC boards, hinged electronic chassis and hinged deck plate, all geared for easy maintenance. The EMM Caelus 412's high efficiency filter system, designed and developed to meet stringent industry requirements, is one more feature that assures data reliability.

The EMM Caelus 412 uses a disk pack consisting of 3336-11 type components, manufactured by its own Media Operations, featuring a 370 TPI, 4040 BPI format. With a capacity equivalent to or greater than the IBM 3340, the Caelus 412 represents to users a significant savings in cost-per-bit of storage. It offers higher data tracking accuracy over temperature extremes with its track following servo system than disk drives using external reference servo systems with temperature compensation, thereby improving data integrity and insuring compatibility and pack interchangeability.

At rapidly increased data rates, interface integrity is of the utmost importance. The EMM Caelus 412 solves this problem by encoding your NRZ data for use in the drives, and then decoding the data within the unit so that NRZ is returned over the interface. The lack of analog circuitry in your controller not only decreases the cost, but substantially increases its reliability.

# EMM CAELUS 412 DESCRIPTION & SPECIFICATIONS

# TOP LOADING/CAPABLE OF RACK OR DESK TOP MOUNTING

DISK PACK (TRIDENT COMPATIBLE)

5 Surfaces + 1 Servo Surface 2 Cover Disks IBM 3336 Compatible Hardware

STORAGE CAPACITY - 50 MEGABYTES (8 Bits/Byte)

Number of Cylinders	-	815
Tracks Per Inch	-	370
Bytes Per Track	-	13,440 (Unformatted)
Bits Per Inch	-	4040

DATA TRANSFER RATE – 6.45 MEGAHERTZ

### PERFORMANCE CHARACTERISTICS

Г

R

Pack Rotational Speed	-	3600 RPM
Access Times:		
Track to Track	-	6 Milliseconds
Maximum Length	-	50 Milliseconds
Average Access		
Time	-	30 Milliseconds
Recording Method	-	MFM bit serial with write pre- compensation
Start Time	-	20 seconds
Stop Time	-	20 seconds
ATA RELIABILITY		
Recoverable Errors	-	1 × 10 <sup>10</sup>
Unrecoverable Errors	-	1 x 10 <sup>12</sup>
ELIABILITY		
MTBF	_	> 2500 Hours
MTTR	_	<1.5 Hours
PMT	-	0.5 Hours /1000 Operating Hours
Service Life	_	

CONTROLS & INDICATORS	S	
Start/Stop Switch		
Read Only Switch		
Fault Reset Switch		
Ready Indicator Read Only Indicator		
Fault Indicator		
and the second second second second		
<ul> <li>INTERFACE – ALL I/O S (TRIDENT COMP.</li> </ul>		
	-	Single Ended Open Collector
Clock & Data Lines	-	Differential, ± 0.6 Volts
EXTERNAL DIMENSIONS		
Overall Length	-	30 Inches
Height	-	10.5 Inches
Width	-	THE THOMAS
Weight	-	185 Pounds
ENVIRONMENTAL CONDITION	TION	IS
Operating Temperature	-	60° F to 90° F
Humidity	-	10% to 80% noncondensing
Altitude	-	-1000 feet to +6000 feet
• POWER SUPPLY (SELF CON	ITAI	NED)
Input Voltages	-	115 ± 15% VAC, 60HZ, 1.0
	-	215 ± 15% VAC, 60HZ, 1 Ø
		205 1 150 MAC 50117 1 4

225 ± 15% VAC, 50HZ, 1 Ø

OPTIONS

Rack Mount Kit NRZ Data Interface

# Electronic Memories & Magnetics Corporation

967 Mabury Road, San Jose, California 95133 / Telephone (408) 298-7080

# EMM Disk Drives 3 to 12 MB Series



- 1 ju

# Turn-key drives with a new twist.

# Four Versions

Four versions of the same random access storage unit provide attractive computer system advantages. Your basic choices are 100 or 200 track-per-inch (tpi) units, and front or top cartridge access.

After selecting your track density, storage from 3 to 12 megabytes is a matter of ordering your drives with or without a fixed disk. And you may daisy chain up to four drives. So you are assured the configuration you want, with the capacity you require.

The difference between our 100 and 200 tpi drives is slight: heads and one pc board. Upgrade kits may be sent to you. Or we'd be happy to upgrade them when the time comes.

# They're Turn-Key

They're turn-key because our prices include everything for immediate operation. Some manufacturers charge extra for an integral power supply. slides, terminator boards, and phase lock loop. With us, they're standard.

# The New Twist

The new twist is an EMM exclusive. We solved the universal track registration problem when manufacturers upgrade 100 tpi drives to 200 tpi. The solution is "Dynamic Temperature Compensation". This lets you run a cold cartridge on a hot drive in 90 seconds (typical), and still maintain hard and soft error specifications. Actual testing with a 60°F cartridge in a 105°F drive shows 41/2 minutes before operation. Other such drives make you wait 15 minutes or longer. They have only steady state compensation, which we employ as well.

Continuous Dynamic Temperature Compensation uses "thermistors" at the base plate and cartridge area to sense temperature deltas and to dictate head compensation of  $\pm 600$  microinches. That's reliability.

# **Superior Track Registration**

Superior track registration is also the benefit of our stronger base plate castings. Compared to other drives, you'll notice improved MTBF and better error ratio. Our castings reduce adverse effects of torque and other distortion. It's more built-in EMM reliability.

# Compatibility

Compatibility with other major disk drive manufacturers is plug-to-plug, scrambler cable and controller compatibility. It's a big plus for add-ons and replacements.

# **26 Inch Rack Mounts**

26 inch rack mount units are also available. And you don't need to modify a thing.

# Lower Cost of Ownership

Lower cost of ownership results from our modular electronics approach. We use small, quick-access printed circuit boards. Read/write and logic functions are on separate boards, interface functions on another, etc. Each board plugs into a mother board for a clean design, with minimal harnesses and connectors. This lowers mean time to repair by simplifying trouble shooting. And changing interfaces can be easy as swapping a board, or merely using jumpers on your existing board. This ends the big board puzzle, and cost.

# **Our Track Record**

Our track record exceeds 12,000 EMM drives of this type out there humming along. IDC's 1977 report on the OEM storage market states, "The OEM market was born in 1969 when Caelus Memories, a media supplier, (now EMM with eleven multinational divisions and subsidiaries) announced and shipped the first independent cartridge drives . . ." Last year, 95% of our shipments were on-time. Usually within 30 days.

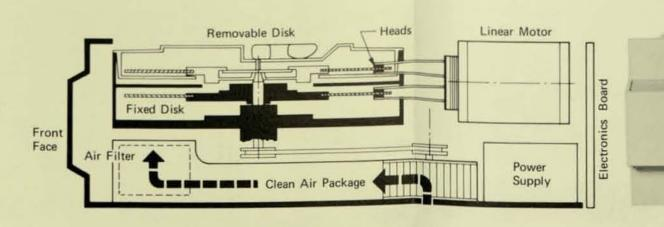
# **OEM** Contracts

OEM contracts, of course, enjoy low unit pricing. Included is a full week of comprehensive training for your service, quality, and engineering people. Curriculum is thorough, with complete documentation and hands-on experience. A video tape for post training reference is available. We're the only manufacturer to provide the video tape advantage.

# The Clincher

The clincher is spare parts support. Top OEM service managers want to stock spare parts-even before the first disk drive enters their territory. With us, you have that security. Your EMM sales engineer will assist you.

Contact our marketing department for technical specifications, for your nearest EMM sales engineer, for a customer evaluation unit, or, of course, for placing your order. EMM user references furnished as appropriate.





# EMM Disk Drives: 3 to 12 MB Series

### Capacity & Configuration: Front or Top Cartridge Access Drives

Capacity & Configuration:	Front or Top Cartridge Access Drives		
	100 tpi200 tpiNo Fixed Disk3 megabytes6 megabytesOne Fixed Disk6 megabytes12 megabytes		
Cartridge:	Front Access Top Access 2315 Type 5440 Type		
Disk Rotation Speed:	1500 rpm ±2% (2400 rpm optional)		
Data Transfer Rate:	1.5885 MHz (2.5 MHz optional)		
Data Reliability:	Recoverable (soft) errors: $1 \times 10^{10}$ Unrecoverable (hard) errors: $1 \times 10^{12}$		
Head Positioning System:	Voice coil linear motor with closed loop servo using optical positioning. 200 tpi drives have dual temperature compensation.		
Optical Detent Assembly:	Electro optical device eliminates wear and all adjustments. Accurately locates and locks on to any track on the disk.		
Access Time:	(including head settling time) Track-to-track: 12 milliseconds Average: 40 milliseconds Maximum: 70 milliseconds		
Safety Interlock:	The cartridge is "locked" into position preventing accidental operator damage while in operation during a line power failure. The drive will start only with the cartridge properly in place.		
Air Filtration:	All drive air passes through a 500-square- inch filter to remove particles greater than 0.3 microns. The disks are purged with filtered air at the rate of 25 cubic feet per minute.		
Power Requirements:	All international single phase voltages and frequencies are available.		
<b>Operational Environment:</b>	Temperature Range: 50°F (10°C) to		
	104°F (40°C) Relative Humidity: 10 to 80% noncondensing		
Shipping Environment:	Temperature Range: -40°F (-40°C) to 150°F (65°C) Relative Humidity: 10 to 90%		
	noncondensing		
Emergency Head Retraction:	The heads will automatically retract to the "home" position in case of a line power failure.		

Mean Time Between Failure: 4500 hours minimum

Mean Time to Repair: 30 minutes

### **Periodic Maintenance:**

Under normal operating conditions, periodic maintenance is limited to semiannual head cleaning and an annual service of the air filter.

### **Physical Dimensions:**

Height: 8.75 inches (22.2 cm) Width: 17.60 inches (44.7 cm) Depth: 27.50 inches (69.9 cm) less front face Weight: 84 lbs. (38.1 Kg.) less slides & cartridge Short Cabinet: 26 inches (66 cm)

### ACCESSORIES

- · Replacement air filter
- Replacement cleaning brushes
- Cleaning kit for heads and disks

 Fixed disk conversion kit for field upgrades to a dual disk drive.

### **OPTIONS**

Data formatting option boards: various board configurations available to accept double frequency or NRZ input data, and provide double frequency or NRZ output data and clock.

- Daisy chain up to four drives with interconnecting cables and terminator block.
- · Sectoring up to 48 sectors.
- Interfaces to most common controllers.
- Scrambler cables emulating various drives.
- · 50 Hz line frequency
- Special paint and name plates.



1015 Timothy Drive, San Jose, California 95133, Telephone (408) 298-7080

Ted Gettelman Account Representative CAELUS MEDIA





# 100 SERIES FIXED DISK DRIVE

The 100 Series Fixed disk drives provide on-line memory for general purpose minicomputers and intelligent terminals. The unit is sealed, contains an internal clean air system, and does not require operator controls, operator adjustments, or preventative maintenance.

#### Specifications

Capacity

Number of tracks Number of sectors

Disk Rotational Speed

Data transfer rate

Access time: (Including head setting) Track-to-track Average Random Maximum

Power Operating temperature Dimensions Weight

#### track 204 per surface Index plus 24 sector marks standard, others optional

7,500 data bytes per

24 million bits

1500 rpm ±2% (±1% line frequency deviation)

1588.5 KHz @ 1500 rpm

24 milliseconds max 75 milliseconds 125 milliseconds (204 tracks) 117V, 60 Hz


50°F to 100°F 27.75 x 5.25 x 17.5 inches 33 pounds

# 200 SERIES DISK DRIVES

The 200 series front loading disk cartridge drives interface with all commonly used minicomputers and are designed for mounting in standard 19-inch rack, console, or desk. Outstanding features include low power, high speed, and clean air filtration system.

pecifications	Model 203-1	Model 203-2	Model 206-1	Model 206-2
Capacity	24 million bits	48 million bits	48 million bits	96 million bits
Configuration	one disk	two disks	one disk.	two disks
Disk Rota- tional speed	1500 rpm ±1	2%, 2400 rpm o	ptional	_
Data Transfer rate	15885 MHz, 2.5 MHz optional			
Access time track to track Average Maximum	14 milliseconds 60 milliseconds 85 milliseconds		35 mill	seconds seconds iseconds
Power	120V, BOHz, 100V - 240V, 50Hz optional			_
Operating temperature	50°F to 104°F		-	•
Dimensions	8.75 x 17.60 x 26.5 mches			_
Weight	84 pounds			






# 300 SERIES DISK DRIVES

The 300 series top loading disk cartridge drives were designed for the small-tomedium business, scientific, manufacturing, communications, and general purpose computer user. These units incorporate many of the major features found in the more costly 2311/2314 type disk files. The Series 300 drives interface with all commonly used minicomputers.

Specifications	Model 303-1	Model 303-2	Model 316-1	Model 306-2
Capacity	24 million bits	48 million bits	48 million bits	96 million bits
Configuration	one disk	two disks	one disk	two disks
Disk Rota- tional speed	1500 rpm ±2%, 2400 rpm optional			
Data transfer rate	1.5885 MHz, 2.5 MHz optional			
Access time track-to-track Average Maximum	14 milliseconds 60 milliseconds 85 milliseconds		9 milliseconds 35 milliseconds 80 milliseconds	
Power	1207, 834x, 1007 - 2407, 50Hz optional			
Operating temperature	50°F to 104°F			
Dimensions	8.75 x 17.60 x 26.50 inches			
Weight	75 pounds			





### CAELUS CMVI DISK PACK

The Caelus CMVI is a 6-high magnetic disk pack designed for operation on all 1311/2311 compatible drive units. Consistent, highly reliable, CMVI's are assured by rigid internal inspections at all critical manufacturing

points and extensive tests performed after each manufacturing and assembly stage. The substrate preparation and precise control of disk coating (whose formulation has over five years of field proven performance) provide durable and long lasting disk recording surfaces.



### CAELUS CMCX DISK PACK

The Caelus CMCX Disk Pack is compatible with the IBM 3336 pack which is designed for use on 3330 Direct Access Storage Facilities and equivalent disk drive units.

The CMCX has a storage capacity of up to 100 million 8-bit bytes.

Each disk surface within the pack can contain up to 404 primary tracks with an additional seven tracks available as alternates. Track density is a maximum of 4040 bits per inch.

Using specially developed proprietary techniques, Caelus precisely records all rotational position sensing and track location information on the servo surface of the CMCX. This information provides the electrical and physical reference for all other recording surfaces in the pack, thus assuring complete compatibility of the CMCX with the 3330 System.



### CAELUS CMXI DISK PACK

The Caelus CMXI Disk Pack is compatible with IBM's 2316 pack which is designed for use on 2314 Direct Access Storage Facilities and equivalent disk drive units. It has a storage capacity of 29.17

million 8-bit bytes or 58.35 million packed decimal digits.

-

Information is recorded on each disk surface in a 200-track format. Three additional tracks are provided as alternates for each recording surface.





The CMI disk cartridge is available with two storage capacities: 11-million bits (low-density cartridge) and 22-million bits (high-


density cartridge).

The low-density cartridge (CMI-LD) contains a single disk and is compatible with the IBM 2315 cartridge. It is designed for operation on the IBM 2310, IBM 1810 and equivalent drives, and the Caelus CD11, CD22, and 200 series disk cartridge drives.

The high-density cartridge (CMI-HD) also contains a single disk and is used as the storage medium for Caelus CD22, CDD44, 200 Series and similar high-density disk cartridge drives.

Various sector notch configurations are available. Index notch and eight sectors are supplied as standard. Both the high- and low-density cartridges are supplied with identical, nonremovable covers which protect the single magnetic disk.

When ordering, the number of sectors are specified as part of the model number. For example, the low-density cartridge with eight sectors is identified as CMI-LD8.



Caelus' CMIII Disk Cartridge is a single magnetic disk enclosed between a fixed top dust cover and a removable bottom dust

cover. It is compatible with IBM's 5440 Disk Cartridge and is designed to operate on the IBM 5444 Drive (System 3), Caelus 300 Series type disk cartridge drives, and equivalent drives.

The CMIII features a "locking" cover handle that permits the cartridge to be easily mounted on top-loading drives. Positive locking action assures proper seating when the cartridge is installed on the drive spindle and secures the bottom cover in place for dust-free storage.

Maximum data storage varies with the type of drive, number of cylinders and data formatting. When the CMIII is used on the Caelus 300 Series Drives, maximum storage capacity is 24 million bits (3 million bytes) on the two recording surfaces. Data is written on 200 cylinders with an additional three cylinders available as alternate cylinders or as test tracks.

The EMM Micromemory 3650/30, 40, and 50 are Processor Storage Systems offered for use on IBM 360 Models 30, 40 and 50. Several improved features provide advantages over previous series of similar models



The EMM Micromemory 3650/65 is a functionally equivalent plug compatible high speed core storage module for the System 360, Model 65 computer. Due to the utilization of advanced design and manufacturing techniques, configurations of the Micromemory system above 262,144 bytes require less than one-fourth the floor space of the IBM 2365 memory.

The Micromemory 3650/65 is available in cabinet configurations containing either 262,144 bytes or 524,288 bytes. Each configuration may be attached to any of up to eight ports now available from EMM for 2065 processors. Total system memory capacity is available from 262,144 bytes to 4,194,304 bytes in 262,144 byte increments.

### BASIC CORE STORAGE MODULE.

Either one or two core storage modules each containing 262,144 bytes are included in one cabinet. Each basic module is comprised of 16 memory boards each containing 16,384 bytes.

SYSTEM INTERFACE MODULE. The system interface module is comprised of nine logic cards to perform storage protection, addressing, error checking, signal timing and data control functions. This module accepts commands from the central processing unit and synchronizes them with the Micromemory 3650/65.

TEST MODULE (optional) The test module is composed of one logic card and the test panel. The test panel is comprised of a series of manual switches, which control test operations while the Micromemory is either off-line or on-line with the

### computer. Associated with these switches are lights which display address and data information. While off-line, patterns of various types may be written into memory, read back and compared. Due to the highly

organized structure of the memory unit, maintenance problems are normally diagnosed off-line. Additionally, information may be written into the Micromemory from the central processor and then read out visually on the test panel to verify data and address transfers.

POWER MODULE. The power module includes power supply units and power supply control cards for each memory. This power system includes voltage sequencing which prevents the loss of stored information when power is shut down by accident or intentionally. A logical power interlock is included which allows



power to remain on in the Micromemory when off in the central processor.

### AVAILABLE MODELS

#### CPU MODEL 2065

Micromemory Model	Capacity/Port*	
3650/65-2	262,144	
3650/65-4	524,288	

\*Up to eight ports are available from EMM for the 2065 CPU.

# MICROMEMORY 3650/65 DISK CARTRIDGES CMI CMIII DISK PACKS CMVI CMCX CMXI

The EMM Micromemory 3650/30, 40, and 50 are Processor Storage Systems offered for use on IBM 360 Models 30, 40 and 50. Several improved features provide advantages over previous series of similar models of compatible memory systems. Included in these features are modularity, reliability, ease of maintenance, flexibility, compactness, and simplicity of installation. The above features result from a design concept



The EMM Micromemory 3650/165 is a processor storage system offered for use on System 370, Model 165 computers. The 3650/165 is functionally equivalent to IBM 3360 models 4 and 5 with the added feature of allowing model changes to be easily installed at the customer's site.

The 3650/165 is available in two basic memory configurations with capacities of 262,144 and 524,288 bytes. These basic configurations are then combined to achieve the total required storage capacity. Total processor storage capacity is available from 524,288 bytes to 3,145,728 bytes.

1 3

### FUNCTIONAL MODULES

BASIC CORE STORAGE MODULE.

Each core storage module is comprised of the memory boards required to store data under control of the System Interface Module. Since each memory board contains all of the elements required to store 16,384 bytes and each BCS Module supports up to 16 memory boards, the maximum BCS Module capacity is 262,144 bytes. Up to two BCS Modules are contained on a single Cabinet which requires 35% less floor space than the corresponding IBM unit. A 524,288-byte unit utilizes two full BCS Modules.



SYSTEM INTERFACE MODULE. The System Interface Module is comprised of seven logic cards. The logic cards provide the signal timing and data control functions required to guarantee that the Micromemory 3650/165 is precisely compatible with the 370/165 computer mainframe.

POWER MODULE. Each Basic Core Storage Module is provided with its own Power Module which supplies the specific voltages and currents required to operate the memory cards. The System Interface Module also is equipped with a Power

> Module for the same purpose. This power system includes a voltage sequencing feature which prevents the loss of stored information when

power is turned off either by accident or intentionally.

### AVAILABLE MODELS

CPU MODEL 3165

Micromemory Model	Capacity	
3650/165-4	262,144 bytes	
3650/165-5	524,288 bytes	

MICROMEMORY 3650/165 MICROMEMORY 3650/65 DISK CARTRIDGES CMI CMIII DISK PACKS CMVI CMCX CMXI The EMM Micromemory 3650/30, 40, and 50 are Processor Storage Systems offered for use on IBM 360 Models 30, 40 and 50. Several improved features provide advantages over previous series of similar models of compatible memory systems. Included in these features are modularity, reliability, ease of maintenance, flexiblity, compactness, and simplicity of installation. The above features result from a design concept which divides the total memory system into only three (3) functional modules.

individual 260 computer system



The EMM Micromemory 3650/155 is a processor storage system offered for use on System 370, Model 155 computers. The 3650/155 is functionally equivalent to IBM 3360 Models 1 and 3 with the added feature of allowing model changes to be easily installed at the customer's site.

The 3650/155 is available in two basic memory configurations with capacities of 262,144 and 524,288 bytes. These basic configurations are then combined to achieve the total required storage capacity. Total processor storage capacity is available from 262,144 bytes to 2,097,152 bytes.

BASIC CORE STORAGE MODULE. Each core storage module is comprised of the memory boards required to store data under control of the System Interface Module. Since each memory board contains all of the elements required to store 16,384 bytes and each BCS Module supports up to 16 memory boards, the maximum BCS Module capacity is 262,144 bytes. Up

to two BCS Modules are contained in a single cabinet which requires 35% less floor space than the corresponding IBM unit. A 524,288-byte unit utilizes two full BCS Modules.

8

+

SYSTEM INTERFACE MODULE. The System Interface Module is comprised of five logic cards and three auxiliary memory cards. The logic cards provide the signal timing and data control functions required to guarantee that the Micromemory 3650/155 is precisely compatible with the 370/155 computer mainframe. The auxiliary memory cards provide the 8192 bytes of "local storage" required by the 370/155 system design.

POWER MODULE. Each Basic Core Storage Module is provided with its own Power Module which supplies the specific voltages and currents required to operate the memory cards. The System Interface Module also is equipped with a Power Module for the same purpose. This power system includes a voltage sequencing feature which prevents the loss of stored information when power is turned off either by accident or intentionally.

MICROMEMORY 3650/155 MICROMEMORY 3650/165 MICROMEMORY 3650/65 DISK CARTRIDGES CMI CMIII DISK PACKS CMVI CMCX CMXI



#### AVAILABLE MODELS CPU MODEL 3155\*

Micromemory	Model
3650/155	1
3650/155	3

Capacity 262,144 bytes 524,288 bytes

\*All processor upgrades required to support EMM memory are provided by EMM. The EMM Micromemory 3650/30, 40, and 50 are Processor Storage Systems offered for use on IBM 360 Models 30, 40 and 50. Several improved features provide advantages over previous series of similar models of compatible memory systems. Included in these features are modularity, reliability, ease of maintenance, flexiblity, compactness, and simplicity of installation. The above features result from a design concept which divides the total memory system into only three (3) functional modules.

CORE STORAGE MODULE. Each Core Storage Module is comprised of the memory boards required to store data under control of the System Interface Module. Each memory board contains all of the elements required to store 16,384 bytes and each Core Storage Module supports up to sixteen (16) memory boards. Variations in the total capacity of a memory system are accomplished through the simple addition or deletion of memory boards. This allows complete flexibility in establishing capacities which can vary from 16,384 to 262,144 bytes all contained in a single enclosure. Larger capacities are accomplished by combining Processor

Storage Systems. Physical size of the individual enclosure is approximately one quarter the size of other compatible systems.

SYSTEM INTERFACE MODULE. The System Interface Module is comprised of a maximum of two (2) logic cards and one (1) auxiliary memory card. The logic cards provide the signal timing and data control functions required to guarantee that the Micromemory 3650 is precisely compatible with the 360 computer main frame to which it is attached. The auxiliary memory cards provide "local storage" as required by the individual 360 computer system. A System Interface Module is provided with each Micromemory 3650 regardless of its storage capacity and compatibility with specific 360 models is established completely by the types of the System Interface Module cards installed. This facilitates model changes through simple logic card exchanges.

POWER MODULE. Each Core Storage Module is provided with its own power module which supplies the specific voltages and currents required to operate the memory cards. The System Interface Module is also equipped with a power

module for the same purpose. This power system includes a voltage sequencing feature which prevents the loss of stored information when power is turned off either by accident or intentionally.

USER BENEFITS. The Micromemory 3650 modularity insures complete flexibility in both capacity and model type and allows both types of changes to be accomplished in the field. The reduced number of printed circuit boards simplifies wiring and provides increased reliability while insuring ease of maintenance. The reduced physical



size saves floor space and the top of the enclosure may be used as additional working surface. All system components are contained within the EMM cabinet thus reducing installation time. In summary, extensive user benefits are provided by a modern design based on proven EMM products.

### CAPACITY RANGE, Bytes

	From	То
Model 30	16,384	262,144
Model 40	32,768	458,752
Model 50	131,072	1,048,576

MICROMEMORY 3650/30/40/50 MICROMEMORY 3650/155 MICROMEMORY 3650/165 MICROMEMORY 3650/65 DISK CARTRIDGES CMI CMIII DISK PACKS CMVI CMCX CMXI



A Division of Electronic Memories & Magnetics Corporation

12624 Daphne Avenue • Hawthorne, California 90250 • (213) 644-9881