

SPECIALTIES

3 4 4 5	DROP-IN CUP END AND WALL ACCESSORIES	3	EPOXY SINKS
6 8 9	18-GAUGE 20-GAUGE 22-GAUGE ACCESSORIES	6	STAINLESS STEEL SINKS
		10	POLYMER SINKS
11 11 12 13 14 15	BALL VALVES NEEDLE VALVES WATER VALVES LABORATORY FAUCETS LABORATORY FAUCET ACCESSORIES STANDARD FAUCETS STANDARD FAUCET ACCESSORIES	11	SERVICE FITTINGS
		17	ELECTRICAL FITTINGS
		18	APPARATUS ASSEMBLIES
		19	PEGBOARDS
		20	SAFETY STATIONS
		21	METAL SAFETY CABINETS
		23	WOODEN SAFETY CABINETS

SAFETY EQUIPMENT

©2020 STEVENS INDUSTRIES, INC. ALL RIGHTS RESERVED. Due to continuing product development, Stevens reserves the right to change specifications without notice.

26

26

26

26

GERMICIDAL CABINET

GOGGLES

SPILL CONTROL STATION

FIRE BLANKET IN CABINET

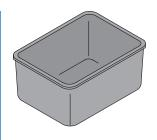


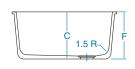


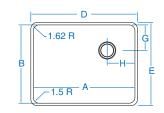


EPOXY SINKS SPECIALTIES

DROP-IN RECTANGULAR EPOXY SINKS



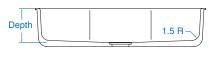




			Dimensions (in)							
Model #	Outlet		Inside			Outside		Ou	Outlet	
		Α	В	С	D	E	F	G	Н	
52D03C	Center	12.0	8.0	5.8	13.6	9.6	6.8	4.0	6.0	
52D05	Corner	14.0	10.0	6.2	15.6	11.6	7.2	3.5	3.5	
52D10	Corner	16.0	8.0	6.8	17.6	9.6	7.8	4.0	3.5	
52D20	Corner	16.0	16.0	7.5	17.6	17.6	8.5	3.5	3.5	
52D25	Corner	18.0	15.0	7.9	19.6	16.6	8.9	3.5	3.5	
52D30	Corner	18.0	15.0	11.0	19.6	16.6	11.9	3.5	3.5	
52A55	Corner	25.0	15.0	4.8	26.6	16.6	5.8	3.5	3.5	
52D55	Corner	25.0	15.0	10.0	26.6	16.6	11.0	4.5	4.5	
52D65C	Center	35.5	19.5	9.8	37.1	21.2	10.8	9.8	17.8	

DROP-IN HEXAGONAL EPOXY SINK

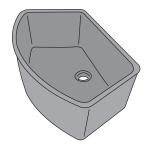





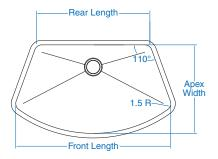
/		Width
(100-	
	(TYP)	
	Length —	

		Inside Dimensions (in)				
Model #	Outlet	Length	Width	Depth		
52DH20C	Center	30.0	26.0	6.9		

DROP-IN ELLIPTICAL EPOXY SINK







		Inside Dimensions (in)					
Model #	Outlet	Rear Length	Front Length	Front Radius	Apex Width	Depth	
52D99	Center	23.0	32.1	R26	18.0	10	



EPOXY SINKS SPECIALTIES

ROUND CUP EPOXY SINK



	Dimensions (in)					
Model #	Inside				Outside	
	L	W	D	L	W	D
52TS07	6.0	6.0	6.0	7.4	7.4	11.4

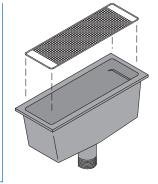
OVAL CUP EPOXY SINK



		Dimensions (in)						
Model #		Inside						
	L	L W D L W						
52CS4R	5.7	2.7	3.7	7.5	4.5	8.3		
52TS12	8.8							

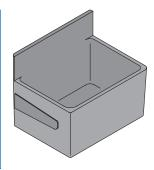
RECTANGULAR CUP EPOXY SINK

Includes stainless steel screen.



		Dimensions (in)					
Model #		Inside Outside					
	L	W	D	L W D			
52TS18	13.6	13.6 4.4 5.4 15.2 6.0 9.9					

END AND WALL EPOXY SINK

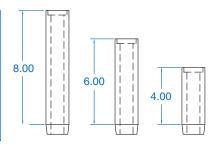


		Dimensions (in)				
Model #	Outlet					
		L	W	D	Back Splash	
52E46	Corner	22.0	13.6	12.6	3.8	

EPOXY SINKS SPECIALTIES

END STRAINER/ OVERFLOW

With top disc strainer/beehive.



52POE4 4" Overflow 52POE6 6" Overflow 52POE8 8" Overflow

OUTLET/ STOPPER

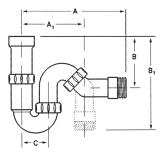




52SO3R Outlet **52PSS2** Stopper

UNIVERSAL TRAP

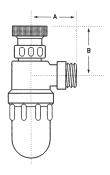
"P" or "S" configuration.



			Dimensions (in)						
Model #	Inlet	Outlet	Α	A1	Е	3	В	1	C
					MIN	MAX	MIN	MAX	
52P91	1 1/2 NPS	1 1/2 NPT	9 1/8	6	2 1/2	7 1/4	5 3/4	10 1/2	2 1/2

BOTTLE TRAP

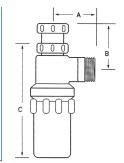
Made of polyolefin material. Conforms to ASTM #F1412-92.



			Dim	nensions (in)		
Model #	Inlet	Outlet	Α	В		
				MIN	MAX	
52P96	1 1/2 NPS	1 1/2 NPT	3	3	7 1/4	

ANTI-SYPHON BOTTLE TRAP

Anti-syphon action.



		Dimensions (in)				
Model #	Size	A B C				
			MIN	MAX		
52P95	1 1/2	3 2 4 1/4 7 3/8				



CUSTOM SINGLE BOWL

18-GA./304 ALLOY

Specify faucet hole punching required, per illustrations shown on page 8.



	Ove	erall Sink Size	(in)	Bowl S	ize (in)	
Model #	W	Н	D	W	D	Outlet
	(left to right)	(bowl depth)	(front to back)	(left to right)	(front to back)	
52SL1515AGR	15	6	15	12	9	3 1/2
52SL1613AGR	13	7 1/2	16	10	10	3 1/2
52SL1617AGR	17	7 1/2	16	14	10	3 1/2
52SL17519AGR	19	7 1/2	17 1/2	16	11 1/2	3 1/2
52SL1815AGR	15	7 1/2	18	12	12	3 1/2
52SL1921AGR	21	7 1/2	19	18	14	3 1/2

CUSTOM DEEP SINGLE BOWL

18-GA./304 ALLOY

Specify faucet hole punching required, per illustrations shown on page 8.



	Ove	erall Sink Size	(in)	Bowl S		
Model #	W	Н	D	W	D	Outlet
	(left to right)	(bowl depth)	(front to back)	(left to right)	(front to back)	
52SLX1617AGR	17	10	16	14	10	3 1/2
52SLX1815AGR	15	9	18	12	12	3 1/2
52SLX1921AGR	21	10 1/2	19	18	14	3 1/2

CUSTOM ADA SINGLE BOWL

18-GA./304 ALLOY

Specify faucet hole punching required, per illustrations shown on page 8.



	Ove	Overall Sink Size (in)			Bowl Size (in)				
Model #	w	specify depth in 1/2" increments	D	W	D	Outlet			
	(left to right)	(bowl depth)	(front to back)	(left to right)	(front to back)				
52SLADA1613AGR	13	4 1/2 - 6 1/2	16	10	10	3 1/2			
52SLADA1617AGR	17	4 1/2 - 6 1/2	16	14	10	3 1/2			
52SLADA17519AGR	19	4 1/2 - 6 1/2	17 1/2	16	11 1/2	3 1/2			
52SLADA1815AGR	15	4 1/2 - 6 1/2	18	12	12	3 1/2			
52SLADA1921AGR	21	4 1/2 - 6 1/2	19	14	18	3 1/2			

CUSTOM DOUBLE BOWL

18-GA./304 ALLOY

Specify faucet hole punching required, per illustrations shown on page 8.



	Ove	erall Sink Size	(in)	Bowl S		
Model #	W	Н	D	W	D	Outlet
	(left to right)	(bowl depth)	(front to back)	(left to right)	(front to back)	
52DL1829AGR	29	7 1/2	18	12	12	3 1/2
52DL1925AGR	25	7 1/2	19	10	14	3 1/2
52DL1933AGR	33	7 1/2	19	14	14	3 1/2

CUSTOM DEEP DOUBLE BOWL

18-GA./304 ALLOY

Specify faucet hole punching required, per illustrations shown on page 8.



	Ove	erall Sink Size	(in)	Bowl S		
Model #	W	Н	D	W	D	Outlet
	(left to right)	(bowl depth)	(front to back)	(left to right)	(front to back)	
52DLX1829AGR	29	9	18	12	12	3 1/2
52DLX1933AGR	33	10 1/2	19	14	14	3 1/2

CUSTOM ADA DOUBLE BOWL

18-GA./304 ALLOY

Specify faucet hole punching required, per illustrations shown on page 8.



	Ove	Overall Sink Size (in)			Bowl Size (in)		
Model #	W (left to right)	specify depth in 1/2" increments H (bowl depth)	D (front to back)	W (left to right)	D (front to back)	Outlet	
52DLADA1829AGR	29	4 1/2 - 6 1/2	18	12	12	3 1/2	
52DLADA1925AGR	25	4 1/2 - 6 1/2	19	10	14	3 1/2	
52DLADA1933AGR	33	4 1/2 - 6 1/2	19	14	14	3 1/2	



CUSTOM SINGLE BOWL

20-GA./304 ALLOY

Specify faucet hole punching required, per illustrations shown below.



	Ove	erall Sink Size	(in)	Bowl S		
Model #	W	Н	D	W	D	Outlet
	(left to right)	(bowl depth)	(front to back)	(left to right)	(front to back)	
52SL1515BGR	15	6	15	12	9	3 1/2
52SL1617BGR	17	7	16	14	10	3 1/2
52SL17519BGR	19	7	17 1/2	16	11 1/2	3 1/2
52SL1921BGR	21	7	19	18	14	3 1/2

CUSTOM DOUBLE BOWL

20-GA./304 ALLOY

Specify faucet hole punching required, per illustrations shown below.



	Ove	erall Sink Size	(in)	Bowl S		
Model #	W	Н	D	W	D	Outlet
	(left to right)	(bowl depth)	(front to back)	(left to right)	(front to back)	
52DL1829BGR	29	7	18	12	12	3 1/2
52DL1925BGR	25	7	19	10	14	3 1/2
52DL1933BGR	33	7	19	14	14	3 1/2

Faucet Hole Punching Options - Single Bowl Sinks

(1) hole, centered



(2) holes on 4" centers



Specify faucet hole punching required by adding the appropriate number code.

- -1 for (1) hole, centered
- -2 for (2) holes on 4" centers
- -3 for (3) holes on 4" centers

For example:

specify 52SL1515BGR-3 for 52SL1515BGR sink with 3 holes on 4" centers

(3) holes on 4" centers

0 0 0

Faucet Hole Punching Options - Double Bowl Sinks

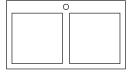
Specify faucet hole punching required by adding the appropriate number code.

- -1 for (1) hole, centered
- -2 for (2) holes on 4" centers
- -3 for (3) holes on 4" centers
- -4 for (4) holes on 4" centers

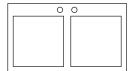
For example:

specify 52DL1829BGR-3 for 52DL1829BGR sink with 3 holes on 4" centers

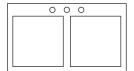
(1) hole, centered



(2) holes on 4" centers



(3) holes on 4" centers



(4) holes on 4" centers

0 0	0	0	
	0 0		



SINGLE BOWL

22-GA. STAINLESS STEEL

Specify faucet hole punching required, per illustrations on page 8.



	Ov	erall Sink Size ((in)	Bowl S		
Model #	W	Н	D	W	D	Outlet
	(left to right)	(bowl depth)	(front to back)	(left to right)	(front to back)	
5211516	15	5 1/8	15	12	10	3 1/2
5211719	17	6 1/8	19	14	14	3 1/2

DOUBLE BOWL

22-GA. STAINLESS STEEL

Specify faucet hole punching required, per illustrations on page 8.



	Ov	erall Sink Size ((in)	Bowl S		
Model #	W	Н	D	W	D	Outlet
	(left to right)	(bowl depth)	(front to back)	(left to right)	(front to back)	
5223319	33	6 1/4	19	14	14	3 1/2
5222519	25	6 1/4	19	10	14	3 1/2

DRAIN FITTING

ADA offset drain. Stainless steel cup strainer with removable basket. 11/2" OD chrome plated brass offset.



52JADA35 Drain Fitting

STRAINER

Stainless steel cup strainer with removable basket. Basket fitted with rubber stopper. 11/2" OD chrome plated 4" tailpiece.



52J35 Strainer

DOUBLE BOWL WASTE CONNECTION

Continuous waste for double compartment sink. 1 1/2" OD chrome plated, with slip fitting at center outlet. Specify dimensions centerline to centerline of drain openings.



52J52S Double Bowl Waste Connection

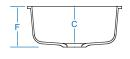


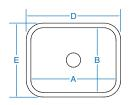


RECTANGULAR SINGLE BOWL

POLYMER INTEGRAL UNDER-MOUNT

Available in White, Soft White and Creme.



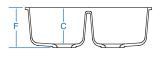


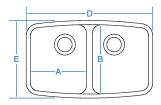
		Bowl Size (in)		Ov	erall Sink Size	(in)	
Model #	Α	В	С	D	E	F	Outlet
	(left to right)	(front to back)	(bowl depth)	(left to right)	(front to back)	(depth)	
52K160	20 3/4	15 3/4	9	23	18	9 7/8	3 9/16

EQUAL DOUBLE BOWL

POLYMER INTEGRAL UNDER-MOUNT

Available in White, Soft White and Creme.



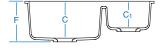


	Bowl Size (in)			Overall Sink Size (in)			
Model #	Α	В	C	D	E	F	Outlet
	(left to right)	(front to back)	(bowl depth)	(left to right)	(front to back)	(depth)	
52K130	13 11/16	16 15/16	8 7/8	30 7/8	18 15/16	9 3/4	3 9/16

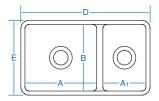
OFFSET DOUBLE BOWL

POLYMER INTEGRAL UNDER-MOUNT

Available in White, Soft White and Creme.



10 1/2



	Large Bowl Size (in)		Overall Sink Size (in)				
Model #	Α	В	С	D	E	F	Outlets
	(left to right)	(front to back)	(bowl depth)	(left to right)	(front to back)	(depth)	
52K140	17 1/2	16 1/4	9	31 1/2	18 1/4	9 7/8	3 9/16
	Small Bowl Size (in)						
	A ₁	В	C ₁				
	(left to right)	(front to back)	(bowl depth)				

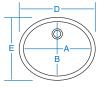
6 1/2

OVAL VANITY

POLYMER INTEGRAL UNDER-MOUNT

Available in White, Soft White and Creme.





16 1/4

	Bowl Size (in)		Overall Sink Size (in)				
Model #	A	В	С	D	E	F	Outlet
	(left to right)	(front to back)	(bowl depth)	(left to right)	(front to back)	(depth)	
52V130	16 1/2	13	5 3/8	18 1/2	15	7 1/4	1 3/4



BALL VALVES

- · Forged brass with polished chrome finish
- Serrated hose end
- Chrome plated brass ball and molded TFE seals
- On/off control of air, gas and vacuum
- Working pressure up to 75 PSI
- Chrome plated forged lever handle
- 3/8" IPS mounting shank

BALL VALVE

AIR/GAS/VACUUM **PANEL MOUNT**

Specify index code by using symbol shown below as a suffix to model numbers (e.g., 52200 AIR).



52200 52201

Standard, Single Valve Standard, Double Valve 90° wye

52203V

Vandal Resistant, Single Valve

52204V

Vandal Resistant, Double Valve 90°wye

NEEDLE VALVES

- Integral serrated hose end
- Floating S.S. needle and integral brass seat
- 3/8" NPT inlet
- Chrome plated forged four-arm handle
- Regulated control for pressures up to 150 PSI

NEEDLE VALVE

AIR/GAS/VACUUM PANEL MOUNT

Specify index code by using symbol shown below as a suffix to model numbers (e.g., 52216 AIR).



52216 K 52217

Standard, Single Valve Standard, Double Valve 90° wye

BALL VALVE

AIR/GAS/VACUUM **DECK MOUNT**

Specify index code by using symbol shown below as a suffix to model numbers (e.g., 52206 AIR).



O- 52206 O 52207

Standard, Single Valve Standard, Double Valve

-()- 52208

Standard, Double Valve

52209

O- 52211V

Vandal Resistant, Single

Q 52212V

Vandal Resistant, Double

-O- 52213V

Vandal Resistant, Double Vandal Resistant, Quad

52214V

Standard, Quad Valve Valve Valve 90° Valve 180°

Valve

NEEDLE VALVE

AIR/GAS/VACUUM **DECK MOUNT**

Specify index code by using symbol shown below as a suffix to model numbers (e.g., 52221 AIR).



O- 52221 **C** 52222 Standard, Single Valve Standard, Double Valve

()- 52223

Standard, Double Valve

∑ 52224

Standard, Quad Valve

STANDARD	INDEX	LETTER	
INDEXING	COLOR	COLOR	SYMBOL
Air	Orange	Black	AIR
Cold Water	Green	White	CW
Deionized Water	White	Black	DI
Distilled Water	White	Black	DW
Gas	Blue	White	GAS
Hot Water	Red	White	HW
Oxygen	Lt. Green	Black	OXY
Vacuum	Yellow	Black	VAC

Specify index code for color-coded discs by using symbols shown as a suffix to model numbers (e.g., 52200 GAS).





WATER VALVE

DECK MOUNT

Pure water valve. Single outlet straight valve. 3/8" IPS mounting shank. Tin-lined for distilled, deionized or reverse osmosis water.



52236 52237

Single Valve
Double Valve 180°

WATER VALVE

OVERHEAD MOUNT

Overhead mount water valve assembly. Turret base with inlet and outlet at 90°. 3/8" IPS mounting shank. Serrated hose end. Forged brass handle.



52238

Single Valve

WATER VALVE

OVERHEAD MOUNT

Overhead mount double water valve assembly. 3/8" IPS mounting shank. Serrated hose ends. Forged brass handles.



52239

39 Double Valve



LABORATORY FAUCETS

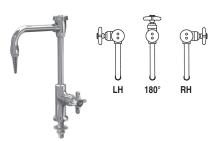
- Faucet bodies: Cast brass with chrome plated finish
- Outlets: 3/8" IPS female with removable ten serration hose end
- Valves: Self-contained renewable with replaceable stainless steel
- Faucets provided with brass four-arm handles with color-coded index discs
- Faucets assembled and factory tested

SINGLE SERVICE **FAUCET**

VACUUM BREAKER DECK MOUNT

Deck mounted for hot or cold water. 6" rigid gooseneck. Integral vacuum breaker. 1/2" IPS with 1/2" OD slipjoints.

Specify index code by using symbol shown on page 11 as a suffix to model numbers (e.g., 52260-6 HW).



52260-6	Standard LH
52261-6	Standard 180°
52262-6	Standard RH
52260-6WB	Standard LH / Wrist Blade
52261-6WB	Standard 180° / Wrist Blade

52262-6WB Standard RH / Wrist 52264V-6 Vandal Resistant LH 52265V-6 Vandal Resistant 180° 52266V-6 Vandal Resistant RH 52264V-6WB Vandal Resistant LH / Wrist Blade

52265V-6WB Vandal Resistant 180° / Wrist Blade

52266V-6WB Vandal Resistant RH / Wrist Blade

PURE WATER FAUCET

DECK MOUNT

Deck mounted for distilled, deionized or reverse osmosis water. Body and gooseneck dipped in liquid tin to coat all interior surfaces. Forged brass with polished chrome plated finish. Self-contained renewable unit with replaceable stainless steel seat. Valve has self-closing control. White nylon four-arm handle with color-coded index disc. 6" rigid gooseneck in right hand configuration. 3/8" IPS male shank. Removable serrated hose end.



52235 Standard

Specify index code by using symbol shown on page 11 as a suffix to model numbers (e.g., 52235 DW).

MIXING FAUCET

VACUUM BREAKER DECK MOUNT

Deck mounted for hot and cold water. 6" rigid gooseneck. Integral vacuum breaker. 1 3/16" male shank with two 1/2" OD slipjoints.

Specify index code by using symbol shown on page 11 as a suffix to model numbers (e.g., 52244-6 HW).



52244-6 52244-6WB 52246V-6

Standard Standard / Wrist Blades Vandal Resistant 52246V-6WB Vandal Resistant / Wrist Blades

SINGLE SERVICE **FAUCET**

VACUUM BREAKER **PANEL MOUNT**

Panel mounted for hot or cold water. 6" rigid/ swing gooseneck. Integral vacuum breaker. 1/2" IPS with 1/2" OD slipjoints.

Specify index code by using symbol shown on page 11 as a suffix to model numbers (e.g., 52268-6 HW).



52268-6 52269-6 52268-6WB Standard LH Standard RH Standard LH / Wrist Blade

52269-6WB

Standard RH / Wrist Blade

MIXING FAUCET

SWING SPOUT DECK MOUNT

Deck mounted for hot and cold water. 9" swing spout. 1 3/16" male shank with two 1/2" OD slipjoints.

Specify index code by using symbol shown on page 11 as a suffix to model numbers (e.g., 52248-9 HW).



52248-9 52248-9WB

Standard

Standard / Wrist Blades



DOUBLE SERVICE FAUCET

DECK MOUNT

Deck mounted for hot or cold water. Two ball valves for either gas, air or vacuum. 6" rigid gooseneck. 3/8" IPS inlets.

Specify index code by using symbol shown on page 11 as a suffix to model numbers (e.g., 52286-6 HW).



52286-6 Integral Vacuum Breaker

HEAVY DUTY DOUBLE SERVICE FAUCET

DECK MOUNT

Deck mounted for hot or cold water. 1/2" heavy wall brass pipe riser. Two ball valves for either gas, air or vacuum. 3/8" IPS inlets.

Specify index code by using symbol shown on page 11 as a suffix to model numbers (e.g., 52291 HW).



52291 52293V

Inline Vacuum Breaker Vandal Resistant / Inline Vacuum Breaker

DOUBLE SERVICE FAUCET

DECK MOUNT

Deck mounted for hot or cold water. One ball valve for either gas, air or vacuum. 6" rigid gooseneck. One plug on opposite side. 3/8" IPS inlets.

Specify index code by using symbol shown on page 11 as a suffix to model numbers (e.g., 52288-6 HW).



52288-6 Integral Vacuum Breaker

MIXING FAUCET

PANEL OR CURB MOUNT

Panel or curb mount for hot and cold water. 8" rigid/swing convertible gooseneck. 3/8" IPS female union inlets. 8" inlet centers.

Specify index code by using symbol shown on page 11 as a suffix to model numbers (e.g., 52277-8 HWCW).



52277-8

Integral Vacuum Breaker

52277-8WB

Integral Vacuum Breaker / Wrist Blades

4" WRIST BLADE HANDLE

4" wrist blade handle with index discs for water faucets.

Specify index code by using HW or CW as a suffix to model number (HW for Hot Water; CW for Cold Water (e.g., 522WB HW).



522WB 4" Wrist Blade Handle

VACUUM BREAKER

Faucet vacuum breaker mounts between outlet gooseneck end and removable serrated hose connection.



522FV

Vacuum Breaker

AERATOR

Anti-splash aerator can be used in lieu of serrated hose connection.



522AR Aerator



STANDARD FAUCETS

- · Single lever and handle models
- · Available models with spray
- · Swing spouts and gooseneck designs
- · Typical for applications with stainless steel sinks
- Chrome finishes

SINGLE LEVER FAUCET

Chrome finish. Chrome lever handle. Swivel spout. No spray. 8" centers.



52311 Single Lever Faucet

DOUBLE LEVER GOOSENECK FAUCET

Chrome finish. Chrome lever handles. No spray. 8" centers.



52316 Double Lever Gooseneck Faucet

SINGLE LEVER FAUCET WITH SPRAY

Chrome finish. Chrome lever handle. Swivel spout. Integral black side spray. 8" centers.



52312 Single Lever Faucet with

DOUBLE LEVER GOOSENECK FAUCET WITH SPRAY

Chrome finish. Chrome lever handles. White side spray. 8" centers.



Double Lever Gooseneck Faucet with Spray

BAR FAUCET

Chrome finish. Chrome lever handles. 4" centers.



52313 Bar Faucet



BLADE HANDLE VANITY FAUCET

Chrome finish. Chrome blade handles. No popup drain assembly. 4" centers.



52320 Blade Handle Vanity Faucet

SINGLE LEVER VANITY FAUCET WITH POP-UP DRAIN

Chrome finish. Chrome lever handle. With popup drain assembly. 4" centers.



52319 Single Lever Vanity Faucet with Pop-Up Drain

BLADE HANDLE VANITY FAUCET WITH POP-UP DRAIN

Chrome finish. Chrome blade handles. With pop-up drain assembly. 4" centers.



52321 Blade Handle Vanity Faucet with Pop-Up Drain

DRAIN WITH FLAT STRAINER

Chrome plated brass drain with flat grid strainer. 1 1/2" OD chrome plated tailpiece, 4" long.



52J15FS Drain with Flat Strainer

DRAIN WITH FLAT STRAINER

Chrome plated brass drain with flat strainer. 1 1/2" OD chrome plated brass tailpiece, 4" long.



52J35FS Drain with Flat Strainer



ELECTRICAL FITTINGS SPECIALTIES

ELECTRICAL FITTINGS

- Pedestal boxes with wrinkle black epoxy finish
 3/4" IPS mounting shanks
 Grey duplex outlet and grey GFI duplex
 Stainless steel cover plates


		20 AMP, 125V STRAIGHT BLADE	20 AMP, 125V STRAIGHT BLADE
		(DUPLEX)	(GFI)
SINGLE GANG FLUSH MOUNT	(duplex shown)	52366D (1) Duplex (1)	52366C (1) GFI
DOUBLE GANG FLUSH MOUNT	(duplexes shown)	52368D (2) Duplexes (3) (3) (4) (4) (4) (4) (4) (4) (4) (4) (4) (4	52368G (1) GFI (1) Duplex
SINGLE GANG SINGLE FACE PEDESTAL		52370D (1) Duplex	52370C (1) GFI
	:0	Vandal Resistant (1) Duplex	52371G Vandal Resistant (1) GFI
DOUBLE GANG SINGLE FACE PEDESTAL		52373D (2) Duplexes (3) (7) (7)	52373C (1) GFI (1) Duplex
		Vandal Resistant (2) Duplexes	Vandal Resistant (1) GFI (1) Duplex
SINGLE GANG DOUBLE FACE PEDESTAL		52376D (2) Duplexes (**)	52376G (1) GFI (1) Duplex
	: 0	52377D Vandal Resistant (2) Duplexes	Vandal Resistant (I) GFI (I) Duplex
DOUBLE GANG DOUBLE FACE PEDESTAL		52379D (4) Duplexes (5) (6) (7) (7)	52379G (1) GFI (3) Duplexes
		Vandal Resistant (4) Duplexes	Vandal Resistant (1) GFI (3) Duplexes



APPARATUS ASSEMBLIES SPECIALTIES

3/4" HORIZONTAL APPARATUS RODS

3/4" aluminum horizontal rods with rounded ends.



3/4" VERTICAL APPARATUS RODS

3/4" aluminum vertical rods with tapered end.



3/4" ROD CLAMP

Aluminum. For 3/4" diameter horizontal rods.



522C1 3/4" Rod Clamp

3/4" SURFACE MOUNT BURETTE SOCKET

Satin aluminum finish rod socket with tapered bore and radiused top for surface mounting on countertop. For 3/4" diameter vertical rods.



522SB 3/4" Surface Mount Burette Socket

3/4" RECESSED BURETTE SOCKET

Satin aluminum finish rod socket with tapered bore and flat top for recess mounting in countertop. For 3/4" diameter vertical rods.



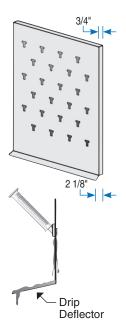
522RB 3/4" Recessed Burette Socket



PEGBOARDS SPECIALTIES

STAINLESS STEEL PEGBOARD WITH DRIP DEFLECTOR

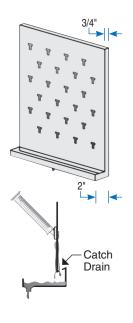
Includes wall bracket and 6" pegs.



MODEL#	SIZE (W x H)	# PEGS
B2430	24" x 30"	32
B3030	30" x 30"	50
B3630	36" v 30"	50

STAINLESS STEEL PEGBOARD WITH DRIP TROUGH AND CATCH DRAIN

Includes wall bracket and 6" pegs.



MODEL#	SIZE (W x H)	# PEGS
V1824	18" x 24"	15
V2424	24" x 24"	20
V2430	24" x 30"	32
V2436	24" x 36"	40

EPOXY PEGBOARD

1" BLACK



Pegboard with Stainless Steel Drip Trough

PEGBOARD ONLY

PLOBOARD	PEGBOARD ONLY				
MODEL#	MODEL#	W	Н	# PEGS	
unfinished back	finished back				
52P1824	52P1824FB	18	24	21	
52P2424	52P2424FB	24	24	28	
52P2430	52P2430FB	24	30	39	
52P3030	52P3030FB	30	30	46	
52P3630	52P3630FB	36	30	60	
52P3636	52P3636FB	36	36	68	

PEGBOARD WITH STAINLESS STEEL DRIP TROUGH

1 2000, 1110	VVIIII SIAIIVEES	<u> </u>	71111 1110	70011
MODEL#	MODEL#	W	Н	# PEGS
unfinished back	finished back			
52P1824T	52P1824TFB	18	24	21
52P2424T	52P2424TFB	24	24	28
52P2430T	52P2430TFB	24	30	39
52P3030T	52P3030TFB	30	30	46
52P3630T	52P3630TFB	36	30	60
52P3636T	52P3636TFB	36	36	68



SAFETY STATIONS SPECIALTIES

EYE/FACE WASH DECK MOUNTED 90° AUTOFLOW™

APPLICATION:
AutoFlow™ eye/face
wash for mounting on
counter next to sink.
Water flow is activated
by swinging the spray
head assembly out over
sink.

CONSTRUCTION: Polished chrome plated brass.

MOUNTING: Unit is mounted on right (52FE774) or left (52FE774LH) side of sink.

SPRAY HEAD ASSEMBLY: Two FS-PlusTM spray heads. Each head has a "flip top" dust cover, internal flow control and filter to remove impurities from the water flow.

VALVE:

1/2" IPS brass plugtype valve with O-ring seals. Swinging spray head assembly from storage to operational position opens orifice and activates water flow. Unit remains in operation until spray head assembly is swung back into the storage position.

STRAINER:

Unit is furnished with in-line strainer to protect valve and spray heads from debris in water line.

SUPPLY: 1/2" NPT female inlet.

SIGN: Furnished with universal identification sign.

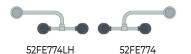


52FE774LH Eye/Face Wash Deck Mounted 90° AutoFlow™ - Left Mounted

52FE774

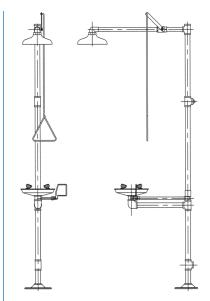
Eye/Face Wash Deck Mounted 90° AutoFlow™

- Right Mounted



ADA ACCESSIBLE BARRIER FREE EYE/FACE WASH AND SHOWER

- ADA accessible barrier free eye/face wash and shower
- Complies with all requirements for minimum knee clearance, maximum height and reach and minimum distance from obstructions
- 4 spray heads with shallow pattern bowl to enhance accessibility
- Fully assembled and water tested prior to shipment



52GBF1909

ADA Accessible Barrier Free Eye/Face Wash and Shower



METAL SAFETY CABINETS SPECIALTIES

FLAMMABLE LIQUID

Before purchasing any flammable liquid storage cabinet, familiarize yourself with all local and state codes from the appropriate agencies having jurisdiction in your area.

STAND-ALONE/ STACKABLE BASE



- · 30-Gallon
- · Manual Doors
- · Lever Handle

Model #	Description	Exterior Dimensions	Capacity	Color
52121FY	Stand-Alone/Stackable	43"W x 44"H x 18"D	30 gallons	Yellow
	Base Cabinet			

- · 30-Gallon
- · Self-Closing
- · Lever Handle

Model #	Description	Exterior Dimensions	Capacity	Color
52122FY	Stand-Alone/Stackable Base Cabinet	43"W x 44"H x 18"D	30 gallons	Yellow

STAND-ALONE



- · 45-Gallon
- Manual Doors
- · Lever Handle

Model #	Description	Exterior Dimensions	Capacity	Color
52125FY	Stand-Alone Cabinet	43"W x 65"H x 18"D	45 gallons	Yellow

- · 45-Gallon
- · Self-Closing
- · Lever Handle

Model #	Description	Exterior Dimensions	Capacity	Color
52126FY	Stand-Alone Cabinet	43"W x 65"H x 18"D	45 gallons	Yellow

UNDER-COUNTER/ STAND-ALONE



- · 22-Gallon
- · Manual Doors
- · Lever Handle

Model #	Description	Exterior Dimensions	Capacity	Color
52133FY	Under-Counter/Stand-Alone	35"W x 35"H x 22"D	22 gallons	Yellow

UNDER-COUNTER/ STAND-ALONE



- 12-Gallon
- · Manual Door
- · Lever Handle

Model #	Description	Exterior Dimensions	Capacity	Color
52129FY	Under-Counter/Stand-Alone	23"W x 35"H x 18"D	12 gallons	Yellow
	Cabinet		-	



METAL SAFETY CABINETS SPECIALTIES

ACID / CORROSIVES

Before purchasing any chemical storage cabinet, familiarize yourself with all local and state codes from the appropriate agencies having jurisdiction in your area.

STAND-ALONE/ STACKABLE BASE



- · 30-Gallon
- · Manual Doors
- · Lever Handle

Model #	Description	Exterior Dimensions	Capacity	Color
52121AB	Stand-Alone/Stackable	43"W x 44"H x 18"D	30 gallons	Blue
	Base Cabinet			

- · 30-Gallon
- · Self-Closing
- · Lever Handle

Model #	Description	Exterior Dimensions	Capacity	Color
52122AB	Stand-Alone/Stackable	43"W x 44"H x 18"D	30 gallons	Blue
	Base Cabinet			

STAND-ALONE



- · 45-Gallon
- · Manual Doors
- · Lever Handle

Model #	Description	Exterior Dimensions	Capacity	Color
52125AB	Stand-Alone Cabinet	43"W x 65"H x 18"D	45 gallons	Blue

- · 45-Gallon
- · Self-Closing
- · Lever Handle

Model #	Description	Exterior Dimensions	Capacity	Color
52126AB	Stand-Alone Cabinet	43"W x 65"H x 18"D	45 gallons	Blue

UNDER-COUNTER/ STAND-ALONE



- · 22-Gallon
- · Manual Doors
- · Lever Handle

Model #DescriptionExterior DimensionsCapacityColor52133ABUnder-Counter/Stand-Alone
Cabinet35"W x 35"H x 22"D22 gallonsBlue



WOODEN SAFETY CABINETS SPECIALTIES

FLAMMABLES / ACID

Before purchasing any flammable liquid or chemical storage cabinet, familiarize yourself with all local and state codes from the appropriate agencies having jurisdiction in your area.

BENCH FLAMMABLES CABINET



- · Constructed of 1" multi-ply, exterior-grade plywood.
- Meets all applicable OSHA and NFPA #30 standards for the storage of flammable liquids.
- · Convenient and safe storage of small quantities on the laboratory bench.
- · Cabinet floor constructed as a 2" liquid-tight trough.
- · One fully-adjustable shelf.

Model #DescriptionExterior DimensionsCapacityColorSC8021Bench Flammables Cabinet16¾"W x 21¼"H x 15¾"D4 gallonsYellow

BENCH ACID CABINET



- · Wood construction-no metal-no rust or corrosion.
- · Constructed of 1" multi-ply, exterior-grade plywood.
- · Sized for convenient storage of corrosive chemicals on the laboratory bench.
- · Painted with multiple coats of chemical-resistant paint.
- · Cabinet floor constructed as a 2" liquid-tight trough.

Model #DescriptionExterior DimensionsCapacityColorSC8063Bench Corrosives Cabinet16¾"W x 21¼"H x 15¾"D5 x 2.5 liter
16 x 500 mLBlue



ACID CABINET CONSTRUCTION



Unique, entirely wooden hinge assembly eliminates common problem of hinge deterioration.



Unique polypropylene lock assembly. Padlock and two keys furnished with cabinet.



Top recessed to include a liquid-tight polypropylene tray. Tray will hold 11 liters (3 gallons) of spilled liquid. Use this top tray as a dispensing area.



Cabinet floor constructed as a 2" liquid-tight trough to contain spillage.



WOODEN SAFETY CABINETS SPECIALTIES

FLAMMABLES / ACID

Before purchasing any flammable liquid or chemical storage cabinet, familiarize yourself with all local and state codes from the appropriate agencies having jurisdiction in your area.

STAK-A-CAB SAFETY STORAGE CABINETS



SC1460, SC2060, SC1860 Stak-A-Cabs with SC1861 Stand

- · Constructed of 1" thick, multi-ply plywood and finished with chemical-resistant paint.
- · Organize all laboratory chemicals in a space no larger than a standard flammables cabinet.
- · Customize a chemical storage center for special storage needs.
- · All cabinets constructed to meet and exceed all applicable NFPA and OSHA standards.

STAK-A-CAB CABINETS

All units 47"W x 18"H x 18"D

Model #	Description	Capacity	Color
SC1360	Stak-A-Cab Acid Cabinet	22 x 2.5 Liter	Blue
SC1460	Stak-A-Cab Corrosives Cabinet	22 x 2.5 Liter	Blue
SC1860	Stak-A-Cab Flammables Cabinet	16 x 1 Gallon	Yellow
SC2060	Stak-A-Cab Combination Acid/Flammables Cabinet	Flammable: 8 x 1 Gallon Corrosive: 10 x 2.5 Liter	Gray

STAK-A-CAB STANDS

All units 461/2"W x 45/8"H x 173/4"D

Model #	Description	Color
SC1461	Stak-A-Cab Floor Stand for Acid Cabinet	Blue
SC1861	Stak-A-Cab Floor Stand for Flammables Cabinet	Yellow
SC2061	Stak-A-Cab Floor Stand for Acid/Flammables Cabinet	Gray

JUMBO STACKING CABINETS



- Constructed of 1" thick, multi-ply, exterior-grade plywood.
- Finished with easily identified chemical-resistant paint.
- Organize both flammable and corrosive liquids in a space no larger than a standard cabinet.
- · Individual cabinets may be placed under the work surface.
- Design as a stand-alone or stack up to two units high.
- All cabinets meet or exceed all applicable OSHA and NFPA standards.
- · All cabinets have a liquid-tight, 2" trough to contain accidental spills.

All units 30"W x 325/8"H x 181/2"D

Model #	Description	Capacity	Color
SC8080	Jumbo Stacking Flammables Cabinet	18 x 1 Gallon	Yellow
SC8081	Jumbo Stacking Acid Cabinet	24 x 2.5 Liter	Blue
SC8082	Jumbo Stacking Corrosives Cabinet	24 x 2.5 Liter	Blue



WOODEN SAFETY CABINETS **SPECIALTIES**

FLAMMABLES / ACID

Before purchasing any flammable liquid or chemical storage cabinet, familiarize yourself with all local and state codes from the appropriate agencies having jurisdiction in your area.

COMBINATION ACID/ FLAMMABLES CABINETS



ACID SIDE:

- · Wooden hinge assembly.
- · Polypropylene hasp assembly.
- 10" corrosive label for easy identification.
- Cabinet floor constructed as 2" liquid-tight trough.
- · Color: Light Gray

FLAMMABLES SIDE:

- · Continuous metal hinge.
- · Metal locking assembly.
- · Adjustable shelf.
- 10" flammable label for easy identification.
- · Cabinet floor constructed as 2" liquid-tight trough.
- · Color: Light Gray

Capacity

			Oupo	ioity
Model #	Description	Exterior Dimensions	Corrosive	Flammable
SC2036	Combination Acid/Flammables Cabinet, Partially Lined	35"W x 351/2"H x 22"D	18 x 2.5 Liter	12 x 1 Gallon
SC2048	Combination Acid/Flammables Cabinet, Partially Lined	47"W x 351/2"H x 22"D	24 x 2.5 Liter	16 x 1 Gallon

ACID CABINETS



- Constructed of 1" thick, high density, multi-ply plywood.
- Finished with multiple coats of chemical-resistant paint.
- Cabinets have a liquid-tight 2" trough to contain accidental spills.
- Fasteners used are plastic-even the few screws used are nylon.
- Wooden door handle.
- · Word "ACID" printed in 6" red letters.
- · 4 leveling feet included.

Model # SC8051	Description Acid Cabinet, Interior Fully Lined with Polypropylene (floor, interior walls, interior top, and top tray)	Exterior Dimensions 31"W x 365/8"H x 20"D	Bottle Capacity 30 x 2.5 Liter or 90 x 500 mL
SC8041	Acid Cabinet, Interior Partially Lined with Polypropylene (floor, shelf, and top tray)	31"W x 365/8"H x 20"D	30 x 2.5 Liter or 90 x 500 mL

FLAMMABLES CABINETS



		Approx.	interior	EXICIO
odel#	Description	Capacity	Dimensions	Dimensions
C7021	Floor Flammables Cabinet, 1 Adjustable	18 Gallon	217/8"W x 34"H x 21"D	237/8"W x 365/8"H x 237/8"D

Shelf 45-Gallon Flammables Cabinet, 2 Adjustable

Shelves

45 Gallon 41"W x 42"H x 151/8"D 43"W x 445/8"H x 18"D

Evtorior



SPECIALTIES

GERMICIDAL CABINET



For sanitizing and storage of safety glasses or goggles. Holds 48 glasses or 40 goggles. Cycle controlled by timer. Pilot light confirms UV lamp in use. Shuts off automatically if double doors are open. Doors interlocked with tamper-resistant latches. Wall- or shelf-mountable with 7' grounded electrical cord. 24-gauge white enameled lockable steel cabinet. Germicidal lamp. No assembly required. Goggles/Glasses not included. Dimensions: 24 1/2"W x 32"H x 9 1/2"D.

52192 Germicidal Cabinet

ADVANTAGE GOGGLE



UV-absorbing polycarbonate lens. Tinted flexible body. Adjustable headband. Indirect vent. Fits over most prescription eyewear. Replaceable lens. Meets ANSI Z87.1-2003 Standards. CUL Certified to meet CAN/CSA-Z94.3 Standards. (direct vent model depicted at left)

52194 Advantage Goggle

CHEMICAL SPLASH GOGGLE



Clear UV-absorbing polycarbonate lens. Soft, clear goggle body. Indirect vents top and bottom. Fits over most prescription eyewear. Meets ANSI Z87.1-2003 Standards. CUL Certified to meet CAN/CSA-Z94.3 Standards.

52196 Chemical Splash Goggle

SPILL CONTROL STATION



For easy clean-up of emergency spills. Universal spill control pillows absorb and contain all types of acid, caustic, solvent or oil. Special pillows for hydrofluoric acid. Includes:

- 10 standard spill pillows
- 15 sorbent pads
- · 2 pairs of gloves
- · 15 hazardous waste bags and ties

52186 Spill Control Station

- · 2 hydrofluoric spill pillows
- · 2 Total Body Saranex "Tyvek" coveralls
- · 2 chemical splash goggles

FIRE BLANKET IN CABINET



Fire-retardant 65"x84" wool blanket. Useful for general first aid and other emergencies. Heavy 22-gauge red steel cabinet with drop down door. Colorful "Stop, Drop and Roll" technique graphics.

52188 Fire Blanket in Cabinet