




LINEAR SYSTEMS	10
DURASTRIP Select	16
PROFILES	22
Drivers e Controller	32
LED LAMPS Accent Lighting	46
LED LAMPS Diffused Lighting	94
Drivers	121
TRADITIONAL SOURCES	122
Info Tech	139
Photometrics	144
Index	147
Sales Conditions	151



Is Duralamp different to other companies of the lighting world? We believe so. We know we are the only company in Italy that can count on 35 years of experience during which time we have developed our best skill: the R&D of 'luminous products'. Our competence in handling sources, project design choices, selecting and purchasing individual LED chips, choosing components from which we expect longer life spans, to the materials of light fixture bodies and optics - has given us with the ability to get the balance right between quality and price and to provide high-level technical advice with our products, where required. For this reason and due to Group synergies, Duralamp has been able to offer a 'turnkey' service on important projects in various parts of the world. It is these very experiences - planning, procedural, productive - that Duralamp puts into their work every day. We believe that every project, no matter how large or small is important to our customers and as a result to us too.



3F Filippi TARGETTI

3F Filippi and Targetti, two companies that have shaped the history of lighting in Italy, are now embarking on a new venture with an ambitious common goal: to be the sole partner for lighting professionals and designers looking for quality solutions for all their project requirements. By combining their respective expertise in technical and architectural lighting the two brands together provide a complete portfolio of products that proudly take Made in Italy technology to more than 50 countries worldwide.

Today the 3F Filippi-Targetti Group can meet and satisfy any kind of design and project requirements. Our partners can choose from a huge selection of products and solutions; from high-tech and functional products from the 3F Filippi catalogue to indoor and outdoor architectural lighting fixtures designed by Targetti, right up to a wide range of LED lamps and fixtures form the Duralamp brand.









UNIVERSAL PROFILE

NEW TOOLS for a complete project.

page 22/27

TUBOLED FOOD

INDISPENSABLE in the retail sector.

page 48

DECO LED UP

New power: 7W

page 50/52

PAR56 FULL-GLASS

For IMMERSION and OUTDOOR use.

page 98









TECNO VINTAGE FILAMENT

NEW CODES IN ALL VERSIONS, including G9 and R7s.

page 54/63 page 88 page 90

HIGH POWER ELLIPSOIDAL

REPLACES discharge lamps!

page 72

R7s

new SMD versions.

page 89

COMPLEMENTARY TO THE LAMPS

TRACK PROJECTOR with E27.

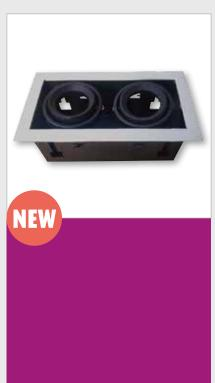
page 97

COMPLEMENTARY TO THE LAMPS

RECESSED LUMINAIRE for 2 GU10 lamps.

page 116





INDEX

LINEAR SYSTEMS

10



14 DURASTRIP SELECT IP65



30 PROFILES FLEX



16 DURASTRIP SELECT IP20



32 DRIVERS FOR STRIP



18 DURASTRIP RGB



34 CONTROLLERS: DALI; 1-10V; DMX



20 DURASTRIP HIVOLT



38 WALL TOUCH DIMMERS



22 Universal Profiles



39 DIMMER TOUCH



28 PROFILES

LED SOURCES

LAMPS FOR DIFFUSED LIGHTING



46 TUBOLED VB



47 TUBOLED LL6 50.000H



48 TUBOLEDFOOD



50 DECO LED UP



54 TECNO VINTAGE TRANSPARENT



TECNO VINTAGE MATT



61 TECNO VINTAGE OPAL



62 TECNO VINTAGE AMBER



63 TECNO VINTAGE DECORATIVE



66 DECO LED A60 EVO 220°



67 TRIPACK



68 DECO LED A50 - A60 EVO 330°



69 DECO LED A67



72 ELLIPSOIDAL HIGH POWER



73 DECO LED HIGH POWER



74 GLOBE 95 AND GLOBE 120



76 Tenderera



77 E27 SUSPENSION CABLE



77 DECO LED SENSOR AND SENSOR PIR



80 ANTI-INSECTES



81 GOCCIA COLOR



82 DECO LED PING BALL



83 STARGAZER



84 CATENARIA



DECO LED T26



DECO LED BIPIN G4



DECO LED G9



LINEAR R7S 330



LINEAR R7S

90



DURADISK LED



DECOLED LINO



93 DURALUX LED S

INDEX

LAMPS FOR ACCENT LIGHTING



94 REFLECT-LED



95 VINTAGE PAR20, PAR30, PAR38



96 PAR20-30-38 WITH COLOR FILTERS



97 SPOT-V E27



98 PAR56 WHITE LIGHT



99 PAR56 WHITE LIGHT



100 PAR56 LED COLOR CHANGER



101 102 MR11 MR16 - P VINTAGE



102 MR16 - PAR16



103 XSPOT



104 Multi Gu10



105 MULTI 100 WIDE



107 MR16 SIRIUS-P 12V



108 PAR16 SIRIUS-P 220V



109 Multi Hf



111 Matrix



112 MATRIX CTA-DIM



113 ZKRR - ORIENTABLE RECESSABLE RING WITH OPTICS



114 ZK4 - RECESSABLE RING IP20 AND IP68



115 ZK4 - RECESSABLE RING IP20



116 ZKR2



118 DR111 - WF



119 DR111 LED SF



121 TRANSFORMERS

HALOGEN LAMPS AND TRANSFORMERS







124 G9



125 Linear R7S



126 TRANSFORMERS

INCANDESCENT LAMPS



127 PAR56



127 LOW VOLTAGE



128 Special Use

COMPACT FLUORESCENT LAMPS, CIRCULAR AND LINEAR



129 COMPACT



132 Durafly



132 MINI T5



133 CIRCULAR



133 T8 - T5



135 STARTER

DICHARGE LAMPS



METAL HALIDE



138 HIGH PRESSURE SODIUM





LINEAR SYSTEMS

FUNCTIONAL AND DECORATIVE LIGHTING: winning solutions with the Duralamp range



POWER CHOICE

CHOICE OF COLOR TEMPERATURE FOR OUTDOOR AND INDOOR

5W/m--> 25W/reel --> 550 lumen/m 12W/m--> 60W/reel --> 1150 lumen/m 24W/m--> 96W/reel --> 2200 lumen/m

2700K 3000K 4000K 6000K RGB

IP20 **IP65**



For **CUSTOM CUTS** or factory wiring, contact the sales force. TO BE COMPLETED with the available profiles.

DURASTRIP SELECT bear the **CE MARKING** which means that they meet the quality standards required by European Directives and are UL certified as well. UL certification is a Quality and Safety mark that is required to use products in the United States and in countries where the same safety standards are applied.









The universal profiles are indicated with both IP20 and IP65 strips (the connector remains outside the profile).

FLEXIBLE PROFILES IN PMMA:

they follow curved surfaces and offer an important protection to the strips.



All DURASTRIP SELECT are dimmable from 0-100%. The light effects that can be produced by varying the light intensity contribute in a decisive way to creating pleasant environments, with a different usability depending on the time of day. The following can be used with DURASTRIP SELECT:





DALI systems DMX systems Analogical and digital lighting control systems A ZKCDA controller CASAMBI compatible

DURASTRIP SELECT IP65

Complete with IP68 / 68 Male/Female wire on 2 sides, length 15 cm. Maximum current for style power supply 4A

power supply.

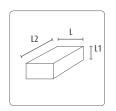


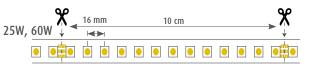


In case of fixing with double-side tape, we recommend you adequately degrease the surface where the strip is to be placed.

art.	W	lm	K	N° Led		L	L1	L2	8011905	
05U272405EX	25	490/m	2700	300	120°	11	5	5000	848859	20
05U272412EX	60	1075/m	2700	300	120°	13	5	5000	848866	20
05U272424EX*	96	1980/m	2700	480	120°	13	5	4000	848880	20
05U302405EX	25	505/m	3000	300	120°	11	5	5000	848873	20
05U302412EX	60	1130/m	3000	300	120°	13	5	5000	848897	20
05U302424EX*	96	2040/m	3000	480	120°	13	5	4000	848903	20
05U402405EX	25	545/m	4000	300	120°	11	5	5000	848910	20
05U402412EX	60	1180/m	4000	300	120°	13	5	5000	848927	20
05U402424EX*	96	2180/m	4000	480	120°	13	5	4000	848934	20
05U652405EX	25	545/m	6000	300	120°	11	5	5000	863234	20
05U652412EX	60	1180/m	6000	300	120°	13	5	5000	863227	20
05U652424EX*	96	2180/m	6000	480	120°	13	5	4000	902636	20

^{*} We recommend using this item with aluminium profiles to optimise heat dissipation.









Accessory KIT for DURASTRIP SELECT IP65



art	Description	L	80119058		
KT05EX-FC	DRS-SELECT IP65 Female connector (5 pcs)	64	48941	1	



art	Description	L	80119058		
KT05EX-FMC	DRS-SELECT IP65 Male-female connectors (5 pcs)	68	48958	1	



art	Description	L	80119058		
KT05EX-2FMC	DRS-SELECT IP65 Female connector with 2 male output (2 pcs)	21	49108	1	



art	Description	L	80119058		
KT05EX-3FMC	DRS-SELECT IP65 Female connector with 3 male output (2 pcs)	23	48965	1	



art	Description	80119058		
KT05EX-CK	DRS-SELECT IP65 Cutting kit (10 end caps + silicone + 10 clips)	48989	1	

DURASTRIP SELECT IP20

NB

Free wires. Max current for single power supply: 4A. 96W strip is packaged in 4 meters rolls.

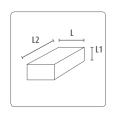


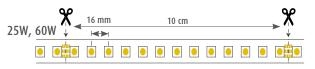


In case of fixing with double-side tape, we recommend you adequately degrease the surface where the strip is to be placed.

art.	W	lm	K	N° Led		L	L1	L2	8011905	
05U272405IN	25	500/m	2700	300	120°	8	2,3	5000	848996	40
05U272412IN	60	1100/m	2700	300	120°	10	2,3	5000	849009	40
05U272424IN*	96	2040/m	2700	480	120°	10	2,3	4000	849016	40
05U302405IN	25	520/m	3000	300	120°	8	2,3	5000	849023	40
05U302412IN	60	1160/m	3000	300	120°	10	2,3	5000	849030	40
05U302424IN*	96	2100/m	3000	480	120°	10	2,3	4000	849047	40
05U402405IN	25	560/m	4000	300	120°	8	2,3	5000	849054	40
05U402412IN	60	1210/m	4000	300	120°	10	2,3	5000	849061	40
05U402424IN*	96	2250/m	4000	480	120°	10	2,3	4000	849078	40
05U652405IN	25	560/m	6000	300	120°	8	2,3	5000	862817	40
05U652412IN	60	1210/m	6000	300	120°	10	2,3	5000	862824	40
05U652424IN*	96	2250/m	6000	480	120°	10	2,3	4000	902643	40

^{*} We recommend using this item with aluminium profiles to optimise heat dissipation.







Accessory KIT for DURASTRIP SELECT IP20



art	Description	80119058		
KT05IN-CON	DRS-SELECT IP20 Connector (5 pcs) for 25W strip	49085	1	
KT05IN-CON-HP	DRS-SELECT IP20 Connector (5 pcs) for 60W/96W strip	49139	1	



art	Description	L	80119058		
KT05IN-JUN	DRS-SELECT IP20 Junction between 2 strips (5 pcs) for 25W strip	33,5	49092	1	
KT05IN-JUN-HP	DRS-SELECT IP20 Junction between 2 strips (5 pcs) for 60W strip	33,5	49146	1	



art	Additional cut and mount kit for Strip IP20	80119058		
KT7500	For STRIP 96W (8 terminal blocks, 4 terminal blocks with 15 cm wire, 12 silicone fixing bridges with screws)	34401	1	

DURASTRIP RGB







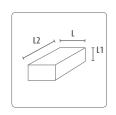
IP20

art.	W	W/m	N° LED		L	L1	L2	 		
05URGB2411IN	55	11 •••	300	120°	8	2	5000	935351	1	

IP65										
art.	W	W/m	N° LED		L	L1	L2	8011905		
05URGB2411EX	55	11 •••	300	120°	10	4	5000	935344	1	



For further details on other connection configurations see the connection diagrams on the following pages.







DURASTRIP HIVOLT

4000K

DURASTRIP HiVolt



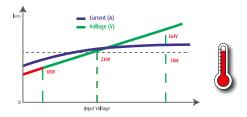
CONFIGURATION OF THE "CUSTOM MADE" PRODUCTHere are the necessary specifications to define the "custom made" HiVOLT DURASTRIP, complete with cable and plug. The following elements must be defined

- 1. Existing product code
- 2. Length of strip segment. The requested length must take into account the cutting spacing of 20 cm, max 50m single feed.



ENCODING SYSTEM FOR PROJECT PLANNING

art.	Strip length (cm)	art.
• 07U27HVE12	1560	= 07U27HVE121560
Strip lenght (exclu	uding cables) 15,60 m	Please consider an addictional cut and components (1,5m wire, fuse, Schuko plug, cut fee) fixed fee beside the cost of the single piece.
DuraStrip HiVolt 2	700K 12W/m	schuko piug, cut lee) haed lee beside tile cost of tile siligie piece.



Voltage fluctuations may affect product brightness. The stated data refer to values measured at 230Vac.

When the temperature returns to normal the strip automatically returns to its normal state of operation by offering the best performance.

All rules realtive to safety see the website.

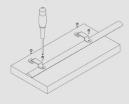
SINGLE FEED MAXIMUM LENGTH: **50 METRES**



MAINS VOLTAGE, NO POWER SUPPLY NEEDED



EASY MOUNTING: IT CAN BE FIXED WITH FIXING BRIDGES.



DURASTRIP HiVolt

TYPF

Mains voltage strip Supplied upon project at the required length.

CHARACTERISTICS

70 LED per metre; 12W per metre; choice of white light colors. Color accuracy within 3 steps of MacAdam. Light and color uniformity along the entire strip.

NB

Up to 50 metres on a single feed.


The HiVolt IP65 strips are supplied ready for installation with a 1.50 m long cable (black color) equipped with a Schuko plug (full-collar Schuko IP44). It is recommended to order the mounting clips considering 4 clips per meter. Any special requests can be specified in the project modules.

In addition to the value of the goods ordered be considered for every single piece the cost of cutting and installation components (including 1.5m cord, fuse, Schuko plug, cutting services).





DIMMABILITY: DIMMABLE WITH dmx DIMMER CODE ZKCDMX-HV





art.	W	lm	K		N° Led	L	L1		
07U27HVE12	12/m	1150/m	2700	110°	70/m	16	8	per metre*	
07U30HVE12	12/m	1200/m	3000	110°	70/m	16	8	per metre*	
07U40HVE12	12/m	1280/m	4000	110°	70/m	16	8	per metre*	

^{*} Add a fixed processing cost for every piece ordered





art.	W	lm	K		N° Led	L	L1	
07U27HVU12	12/m	1150/m	2700	110°	70/m	16	8	per metre*
07U30HVU12	12/m	1200/m	3000	110°	70/m	16	8	per metre*
07U35HVU12	12/m	1280/m	3500	110°	70/m	16	8	per metre*

^{*} Add a fixed processing cost for every piece ordered



art.	Accessory KIT for DURASTRIP HiVolt	
KTHVCL	Set mounting clip for HiV strip (10pcs)	1



art.	Dimmer DMX for DURASTRIP HiVolt		
ZKCDMX-HV	Can be used with ZKTPC; 300W/CH	1	

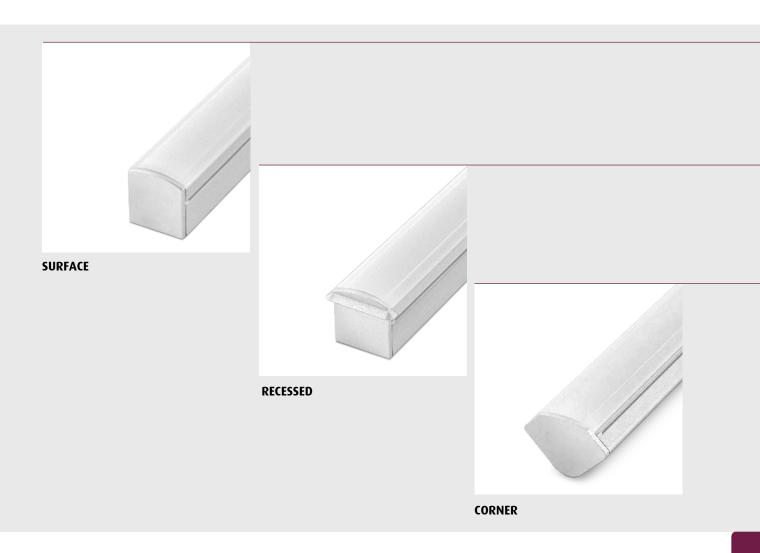


PROFILES

Universal

Universal profiles are the most practical and versatile solutions to house LED strips **IP20** and **IP65** up to 18 mm in width in the most common installations: surface, recessed and corner. Equipped with a compartment to accommodate cables they make allow for easier and 'cleaner' installations.

The corner version is very versatile: thanks to two very small brackets it can become a surprising suspended profile with a very thin blade of light!





SURFACE PROFILES: PRAP-U

CHARACTERISTICS

Aluminium profile for surface installation. It houses both IP20 and IP68 strips up to 18 mm in width. Equipped with a compartment to accommodate cables.

CAN BE USED WITH LED STRIPS WITH A MAXIMUM WIDTH:

18 mm.

MATERIALS

6063 Aluminium profile with a white PC screen.

ACCESSORIES INCLUDED

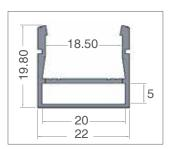
Every 2 metre bar is complete with 1 set of end caps (with and without holes) and 1 set of mounting clips.

ASSEMBLY

Surface. Equipped with a compartment to pass cables through.

PACKAGE

Supplied in packages of 5 bars, each one measuring 2 meters, complete with screen and accessories. Replacement accessories available with a separate code. Screens with different beam openings, spot, flood and asymmetrical available to replace the standard screen the profile is equipped with.





The universal profile has a compartment to pass cables through.



	Art.	Description	L1	Н	L	8011905	
NEW	PRAP-U	profile complete with PC screen and accessories	22	19,8	2000	933036	1/5



Art.	Description	 		
OR-DEV	Set of Steel Supports For Profiles	844004	1	



Art.	Description	8011905		
KTORDEV-U	Set of Aluminium Mounting Heads For PPRAP-U Profiles.	931728	1	





art	Description	8011905		
KTPRAP-UEC	5 + 5 silver colour end caps	913748	1	
KTPRU-CL	5 sets of clips for PRAP-U + PRIN-U	933111	1	

RECESSED PROFILES: PRIN-U

CHARACTERISTICS

Aluminium profile for recessed installation. Houses both IP20 and IP68 strips up to 18 mm in width. Equipped with a compartment to accommodate cables.

CAN BE USED WITH LED STRIPS WITH A MAXIMUM WIDTH:

18 mm.

MATERIALS

6063 Aluminium profile with a white PC screen.

ACCESSORIES INCLUDED

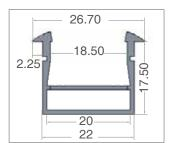
Every 2 metre bar is complete with 1 set of end caps (with and without holes) and 1 set of mounting clips.

ASSEMBLY

Recessed. Equipped with a compartment to pass cables through.

PACKAGE

Supplied in packages of 5 bars, each one measuring 2 meters, complete with screen and accessories. Replacement accessories available with a separate code. Screens with different beam openings, spot, flood and asymmetrical available to replace the standard screen it is equipped with.





art	Description	L1	Н	L	8011905		
PRIN-U	profile complete with PC screen and accessories	26,50	22,30	2000	933043	1/5	



art	Description	8011905		
KTPRIN-UEC	5 + 5 silver colour end caps	933104	1	
KTPRU-CL	5 sets of clips for PRAP-U + PRIN-U	933111	1	

PRAN-U CORNER PROFILE

CHARACTERISTICS

Aluminium profile for surface or suspension installation with special brackets and cables. Houses both IP20 and IP68 strips up to 18 mm in width. Equipped with a compartment to accommodate cables.

CAN BE USED WITH LED STRIPS WITH A MAXIMUM WIDTH:

18 mm.

MATERIALS

6063 Aluminium profile with a white PC screen.

ACCESSORIES INCLUDED

Every 2 metre bar is complete with 1 set of end caps (with and without holes) and 1 set of mounting clips.

ASSEMBLY

Surface. Equipped with a compartment to pass cables through.*

PACKAGE

Supplied in packages of 5 bars, each one measuring 2 meters, complete with screen and accessories. Replacement accessories available with a separate code. Screens with different beam openings, spot, flood and asymmetrical available to replace the standard screen it is equipped with.



* This profile can be suspension mounted by using the steel slides and suspension cable kit that are available with a separate code. The slides can also act as blocks to join two adjacent profiles.

	art	Description	L	8011905	
NEW	PRAN-U	profile complete with PC screen and accessories	2000	933029	1/5



ACCESSORIES FOR PRAP-U, PRIN-U, PRAN-U



Art.	Description	L	8011905	
PRU-LENS	replacement lenses for universal profiles 120°	2000	933050	1/5
Art.	Description	L	8011905	
PRULENS30	optional SPOT lens for universal profiles	2000	933067	1/5
Art.	Description	L	8011905	
PRULENS60	optional FLOOD lens for universal profiles	2000	933074	1/5
Art.	Description	L	8011905	
PRULENSASYM	optional ASYMMETRICAL lens for universal profiles	2000	933128	1/5

The universal profile can house strips up to 18 mm in width. To house IP65 or IP68 strips the connectors remain outside the profile.

IP65
HIVOLT

IP68
RGB
RGBW

ALUMINIUM PROFILES FOR DURASTRIP IP20

TYPE

Extruded aluminium profiles for DURASTRIP.

CHARACTERISTICS

Aluminium profiles allow for a more stable installation, in case of linear installations.

Recommended for indoor and outdoor applications and for high power strips in order to better heat dissipation.

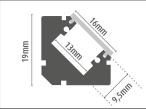


RECESSED

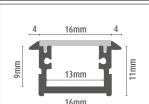
art	Mounting	L	80119058		
PRAN20-2M*	Corner mounting 45° - for IP20	2000	52702	5	
PRIN20-2M*	Recessed mounting - for IP20	2000	52719	5	
PRAP20-2M*	Surface mounting - for IP20	2000	52696	5	
KTPRAN20*	Kit caps and clips for mounting angle 45° - for IP20	-	34845	1	
KTPRIN20*	Kit caps and clips for mounting recessed - for IP20	-	34838	1	
KTPRAP20*	Kit caps and clips for mounting surface - for IP20	-	34821	1	

45° CORNER

PROFILES IP20



L=2000 mm Mounting kit KTPRAN20: 10 clips, 5 end caps without hole + 5 end caps with hole for the cable.



Recessed mounting.

Corner mounting - 45°

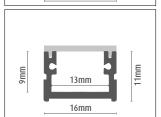
aluminium-colored.

Anodized aluminium rigid profile complete with white diffuser plastic cover, aluminium-colored.

Anodized aluminium rigid profile complete with white diffuser plastic cover,

L=2000 mm

Mounting kit KTPRIN20: 10 clips, 10 end caps without hole.



Surface mounting.

Anodized aluminium rigid profile complete with white diffuser plastic cover, aluminium-colored.

L=2000 mm

Mounting kit KTPRAP20: 10 clips, 5 end caps without hole + 5 end caps with hole for the cable.



ON SURFACE





^{*} To be discontinued

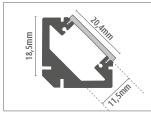


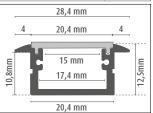
art	Mounting	L	 		
PRAN68-2M*	Corner mounting 45° - for IP68	2000	52733	5	
PRIN68-2M*	Recessed mounting - for IP68	2000	52726	5	
PRAP68-2M*	Surface mounting - for IP68	2000	52740	5	
KTPRAN68*	Kit caps and clips for mounting angle 45° - for IP68	-	34814	1	
KTPRIN68*	Kit caps and clips for mounting recessed - for IP68	-	34807	1	
KTPRAP68*	Kit caps and clips for mounting surface - for IP68	-	34791	1	

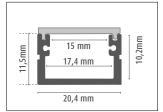
^{*} To be discontinued

IP68 strip connector shall be installed outside the profile.

PROFILES IP68







Corner mounting - 45°

Anodized aluminium rigid profile complete with white diffuser plastic cover, aluminium-colored. L=2000 mm

Mounting kit KTPRAN68: 10 clips,

5 end caps without hole + 5 end caps with hole for the cable.

Recessed mounting.

Anodized aluminium rigid profile complete with white diffuser plastic cover, aluminium-colored.

L=2000 mm

Mounting kit KTPRIN68: 10 clips, 10 end caps without hole.

Surface mounting.

Anodized aluminium rigid profile complete with white diffuser plastic cover, aluminium-colored.

L=2000 mm

Mounting kit KTPRAP68: 10 clips, 5 end caps without hole + 5 end caps with hole for the cable.







ADJUSTABLE SUPPORTS FOR PROFILES





SET OF TWO STEEL ADJUSTABLE SUPPORTS	111111111111111111111111111111111111111	
art	80119058	
OR-DEV	44004 1	
SET OF TWO ALUMINIUM BRACKETS FOR PRAP68-2M PROFILES.		
art	80119058	
OR-DEVKT68	44028 1	

FLEXIBLE PROFILES: PRAPFLEX

CHARACTERISTICS

Flexible extruded PMMA highly resistant profile with a white diffusing cover. Can be used to follow curved lines; minimum curve diameter 43 cm

CAN BE USED WITH LED STRIPS WITH MAXIMUM WIDTH:

12 mm.

INSTALLATION

Surface installation. Attach using the clips provided.

ACCESSORIES INCLUDED

Installation kit included 5 mt.: 10 steel clips, 5 side caps without hole and 5 side caps with holes for cabling. Installation kit included 20 mt.: 40 steel clips, 20 side caps without hole and 20 side caps with holes for cabling.

PACKAGE

Available in two different lengths: L=5m or L=20m Spare accessories available with separate code





art.	Description	L1	Н	L	8011905		
PRAPFLEX5	flexible PMMA profile and accessories	18	11,50	5000	844714	1	
PRAPFLEX20	flexible PMMA profile and accessories	18	11,50	20000	844721	1	



art	Description	8011905		
PRAPFLEX-EC	5+5 PC end caps	933494	1	



art	Description	8011905		
PRAPFLEX-CL	5 sets of metal clips	933463	1	

FLEXIBLE PROFILES: PRAPFLEXVERT

CHARACTERISTICS

Flexible extruded PMMA highly resistant profile with a white diffusing cover. PRAPFLEXVERT places the strip in a vertical position to the base for 'wall washer' lighting. Can be used to follow curved lines; minimum curve diameter 43 cm.

CAN BE USED WITH LED STRIPS WITH MAXIMUM WIDTH:

12 mm.

INSTALLATION

Surface installation. Attach using the clips provided.

ACCESSORIES INCLUDED

Installation kit included 5 mt.: 10 steel clips, 5 side caps without hole and 5 side caps with holes for cabling. Installation kit included 20 mt.: 40 steel clips, 20 side caps without hole and 20 side caps with holes for cabling.

PACKAGE

Available in lengths of 20 m. Spare accessories available with separate code.





art.	Description	L1	Н	L	8011905		
PRAPFLEX20-VERT	flexible PMMA profile and accessories	10	18,50	20000	852474	1	



art	Description	 		
PRAPFLEXVERT-EC	5+5 PC end caps	933470	1	



art	Description	 		
PRAPFLEXVERT-CL	5 sets of metal clips	933487	1	

(1 set for every 5 meters is recommended)

DURASTRIP DRIVERS

DRIVERS ONLY FOR DURASTRIP

CHARACTERISTICS

SELV equivalent; protection device in case of short circuit or overload in the secondary circuit. 24V drivers have loose wires connection and are TUV marked. 60W and 100W SL drivers are fit for use inside aluminium profiles where indicated.





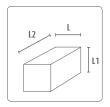




















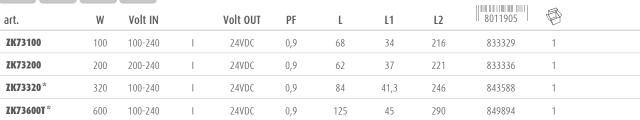


art.	W	Volt IN		Volt OUT	PF	L	L1	L2	80119058		
ZK7360	60	200-240	II	24V DC	0,9	30	17	305	39581	1	
ZK73100-SL	100	200-240	II	24V DC	0,9	30	18,5	320	43915	1	









^{*} Possibility to control output voltage.









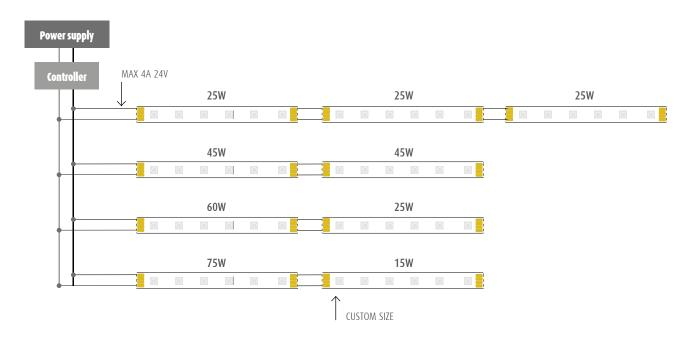
art.	W	Volt IN		Volt OUT	PF	L	L1	L2	80119058		
ZK73150-D	150	200-240	I	24VDC	0,95	260	78	45	51316	1	

CONNECTION DIAGRAM



ELECTRICAL CONNECTION: CONNECTIONS IN SERIES OR PARALLEL

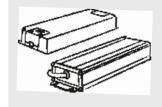
strip power	L	connection	driver	note
75 W	5 m	-	100 W	
75 W	10 m	Parallel	200 W	Each 5 m must be installed in parallel
75W	20m	Parallel	320W	
60 W	5 m	-	100 W	
60 W	10 m	Parallel	200 W	Each 5 m must be installed in parallel
60 W	20m	Parallel	320W	
40 W/45 W	10 m	Series	100 W	
40 W/45 W	15 m	Parallel	200 W	Each 10 m must be installed in parallel
40 W/45 W	35m	Series and Parallel	320W	
25W	15 m	Series	100 W	
25W	20 m	Parallel	100 W	Each 15 m must be installed in parallel
25W	60m	Series and Parallel	320W	



For further details on other connection configurations see the connection diagrams on the following pages.







WE RECOMMEND TO USE THE POWER SUPPLIES FOR LED SOURCES INDICATED IN THE CATALOGUE.

CONTROL INTERFACE TO BE USED WITH DURASTRIP

Dimming and control systems can be used to improve the ambient aspect: they help creating special, different, soft and always lively atmospheres. Moreover, they have an important function of energy saving: by varying the emission and/or activating/deactivating the system or appliances, they allow optimising the presence of solar lighting.

DALI CONTROLLER FOR DURASTRIP white light

art.	Max current (A)	Volt OUT	Volt IN	Connection	IP	L1	L2	L3	80119058		
ZKCDA		12-24Vpc								1	

²⁻channel controller.

1-10V CONTROLLER for DURASTRIP white light

art.	Max current (A)	Volt OUT	Volt IN	Connection	IP	L1	L2	L3	80119058		
ZKC1-10	10	12-24Vpc	12-24Vpc	Screw	20	168	51	23	33374	1	

It can be used with all White light Durastrips.



DALI INTERFACE

The DALI (Digital Addressable Lighting Interface) is a digital protocol interfacing with the power supplies. It is widely used in the lighting field as it provides visible benefits compared to the 1-10V analog control technology (it is essentially a flexible, digital control that allows addressing the single appliances).

The DALI protocol allows defining appliance units and managing the lighting sceneries, to create the right lighting of an ambient according to its use. Different lighting sceneries can be configured and enabled using a simple key, without involving the system wiring.

The DALI protocol is more simple and economic compared to the integrated management systems of a building (building management).

A DALI network can control up to 64 appliances/lamps.



1-10V DIMMING INTERFACE

The 1-10V luminous intensity control system

runs with analog technology: 1 corresponds to 0% and 10 to 100% of the lamp emission.

The intensity can be adjusted by using the linear curve or logarithmic curve and it is the simplest system to install. The connection is carried out by 2 polarity wires placed between the power supply and controller. It can be used with active or passive control systems.

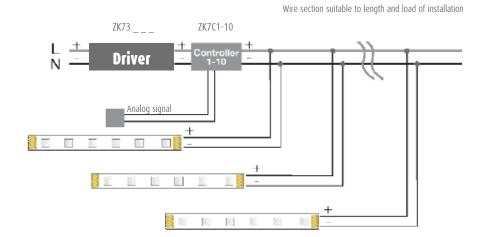
How to use DURASTRIP with our controllers? Here		DURASTRIP 24VDC
the indications of maximum power.	ZKCDA	240W/CH
the indications of maximum power.	ZKC1-10	240W



DURASTRIP WIRING DIAGRAMS

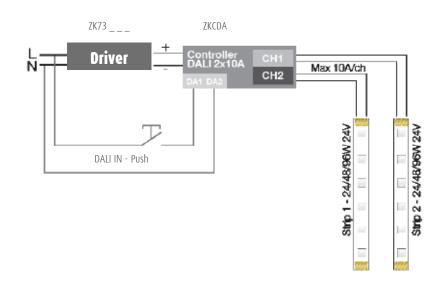
DURASTRIP

CONTROLLERS: 1-10V scheme



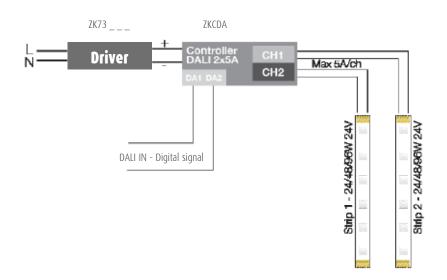
DURASTRIP

CONTROLLERS:
DALI scheme (Push)



DURASTRIP

CONTROLLERS: DALI Scheme



CONTROL INTERFACE TO BE USED WITH DURASTRIP

DMX CONTROLLER FOR DURASTRIP RGB (or white on 3 channels)

art.	Max current (A)	Volt OUT	Volt IN	Connection	IP	L1	L2	L3	80119058		
ZKCDMX-R*	5/CH	12-24Vpc	12-24Vpc	RJ45/Screw	20	178	42	33	38795	1	

It can be used with all Durastrip RGB, and white.

DMX 4 CHANNELS CONTROLLER FOR DURASTRIP RGB+WHITE (or 4 channels)

art.	Max current (A)	Volt OUT	Volt IN	Connection	IP	L1	L2	L3	80119058		
ZKCDMXW	5/CH	12-24Vpc	12-24Vpc	Screw	20	168	51	22	38942	1	

Can be used with Durastrip RGB+white.

Connection diagrams are available at www.duralamp.it (in the product datasheet).

PWM signal repeater for 4 channels white light strips

art.	Max current (A)	Volt OUT	Volt IN	Connection	IP	L1	L2	L3	80119058		
ZKREP-4CH	5/CH	24V @ 480W	12-36Vpc	Screw	20	178	46	22	62701	1	
ZKREP-4CH-IP	5/CH	24V @ 480W	12-36Vpc	Screw	67	181	74	38	62718	1	





DMX INTERFACE

DMX512, which abbreviation is DMX (Digital MultipleX), is a communication protocol mainly used to control lighting (even LED type), from computers or control units. It is normally used to control colored lighted or white lighted appliances (RGB) with variable temperature.

.....

Thanks to the high transmission speed of the data, the DMX allows making dynamic and even complex sceneries. A DMX network consists in 512 channels; the number of appliances that can be controlled cannot be defined beforehand, as it depends on how many DMX channels each appliance uses. E.g., if every appliance of the DMX network uses 3 DMX channels, the network can contain 170 appliances.

ZKCDMX-R code version: Equipped with RJ45 connector for DMX signal, complete with looping system and remote sensor with plug (20 cm cable). It can be used in a traditional way or with remote control included in the packaging (signal distance 10 mt in free air).

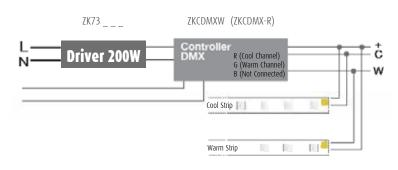
How to use DURASTRIP with our controllers? Here		DURASTRIP 24VDC
the indications of maximum power.	ZKCDMX	144W/CH
are indications of moximum power.	ZKCDMX-R / ZKCDMXW	120W/CH



^{*} Version with RI45 connector, which can be used in a traditional way or with remote control included in the package.

DURASTRIP

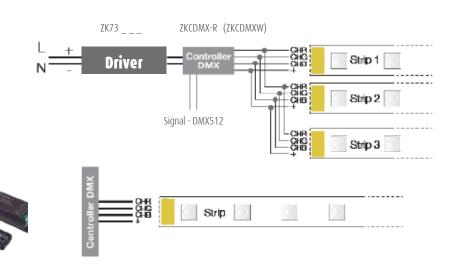
CONTROLLERS: DMX scheme linear system



Example of of strip secondary unit

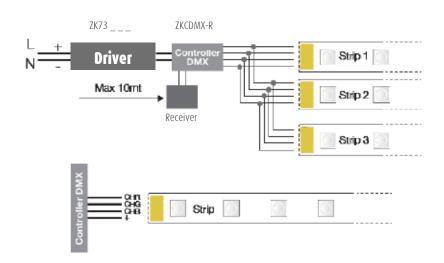
DURASTRIP

CONTROLLERS: DMX Scheme



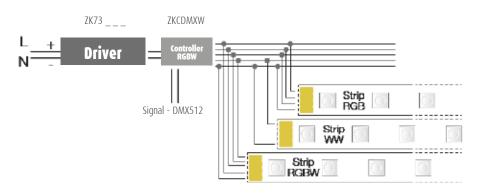
DURASTRIP

CONTROLLERS: DMX IR Scheme



DURASTRIP RGBW

CONTROLLER RGB+W (Cod. ZKCDMXW)



WALL TOUCH DIMMER - DMX

TYPE

Dimmers for DURASTRIP white, for DURASTRIP CTC, DURASTRIP RGB and RGB+white.

CHARACTERISTIC

external interface in tempered glass with high touch sensibility, immediate response to touch and control precision. 4 zones can be controlled separately or synchronised. Conforms with

protocol DMX512(1990). Can be used with ZKCDMX, ZKCDMX-R, ZKCDMXW. Dimmer's driver included in the box (220-240Vac / 5Vdc).

Easy installation and intuitive use.



DMX WALL TOUCH DIMMER FOR WHITE LIGHT DURASTRIP

art.	Input Voltage	Number of DMX channels	Number of areas	Number of scenes	L1	L2	L3	80119058		
ZKTPC-DIM	5Voc	4	4	4	86	86	10	39635	1	

Each channel can have 256 levels of light variation and 4 favourite scenes can be saved.

DMX WALL DIMMER FOR CTC EFFECT

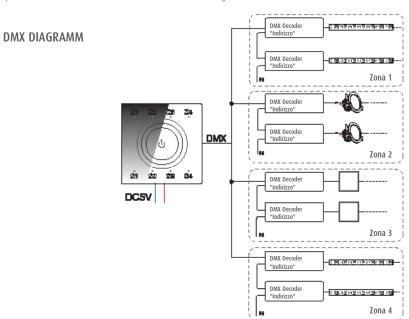
art.	Input Voltage	Number of DMX channels	Number of areas	Number of scenes	L1	L2	L3	80119058		
ZKTPC-CTC	5Vpc	8	4	3	86	86	10	39642	1	

Each channel can have 256 levels of light variation and 3 favourite scenes can be saved.

DMX WALL TOUCH DIMMER FOR RGB - RGBW DURASTRIP

art.	Input Voltage	Number of DMX channels	Number of areas	Number of scenes	L1	L2	L3	80119058		
ZKTPC-RGBW	5Vpc	16	4	4	146	106	10	39659	1	

[&]quot;Memory" function: the last color level chosen is recalled when the light is switched back on; 4 favourite scenes can be saved. Simultaneous or sychronous control of the RGB colors and white. 36 setting modes.



[&]quot;Memory" function: the last color temperature chosen is recalled when the light is switched back on again; 3 scenes can be saved.

[&]quot;Memory" function: the last color temperature chosen is recalled when the light is switched back on again; 3 scenes can be saved.

WALL MOUNTED TOUCH PAD DALI DIMMER

TYPE

Dimmers for DURASTRIP white. Conforms with DALI protocol IEC60929/IEC62386. Can be used with ZKCDA. Standby energy consumption <0.1W. Intuitive use.



PLUG AND PLAY!



DALI CONTROL PANEL: external interface in tempered glass with high touch sensibility, immediate response to touch and control precision. For wall recessed mounting.

art.	L1	L2	L3	80119058		
DALI-ZKTPC	86	86	10	44134	1	



Controller DALI master

art.	80119058	
DALI-MASTER	44141 1	



DALI bus power

art.	80119058
DALI-BUS	44158 1



DALI group control switch: maximum 4 groups; step and continuous dimming; powered by a DALI bus; used like a normal light switch.

art.	80119058
DALI-SW-GRP	44165 1



DALI scene control switch: maximum 4 scenes can be selected; powered by a DALI bus; is used like a normal light switch.

art.	80119058
DALI-SW-SCE	44172 1



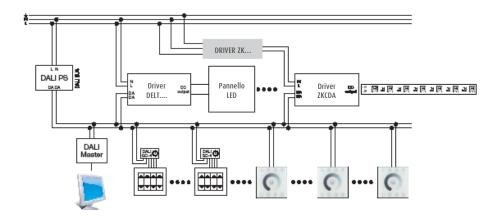
2 or 3 key switch for the DALI group control switch

art.	80119058
DALI-EXT-SW2	44745 1
DALI-EXT-SW3	44189 1

DURASTRIP WIRING DIAGRAMS

DURASTRIP

WALL MOUNTED TOUCH PAD DALI DIMMER



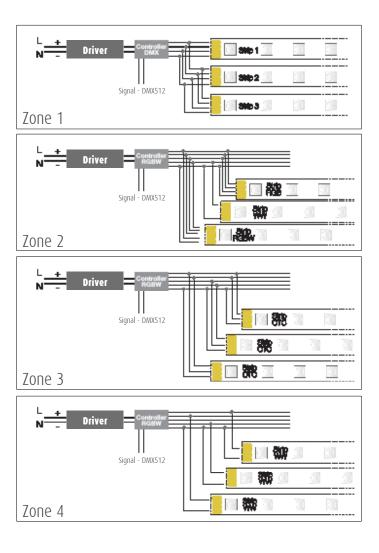
DURASTRIP

DIMMER TOUCH






Max power indications for the use of DURASTRIP with the controllers.





DURASTRIP HIVOLT

4000K





LED SOURCES



TUBOLED 50000h

6400K

TUBOLED VB 25.000h

Efficiency: up to 106 lm/W

Warranty: 2 years

Body material: white glass. Standard G13 base, classic look.

Package: single.

Commercial and residential installations, in private garages,

Excellent light uniformity and colour

distribution.

PF 0,5

TUBOLED LL6 50.000h

Efficiency: up to 140 lm/W

Warranty: 5 years

Body material: transparent glass filled with tri-phosphor powder.

Standard G13 base, modern look flush with the tube.

Package: industrial pack of 10pcs that can be sold separately.

TOP installations: projects with a focus on performance.

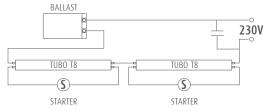
Installations with intense 24h use, in public car parks, offices,

libraries...

Thanks to its long product life it can be used where lamp replacement is difficult.

PF 0,9: does not need power factor correction even in large installations.

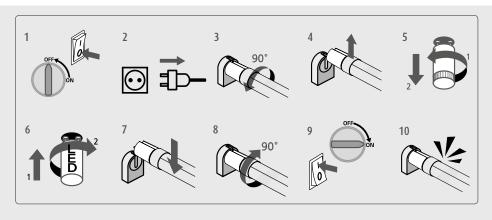
Up to 2800 lumens of light output for a consumption of only 24W!



230V (S)(S) FAKE STARTER FAKE STARTER

MOUNTING TUBOLED GLASS AND TUBOLED 50.000h: REPLACING FLUORESCENT TUBES IN EXISTING SYSTEMS

- Existing luminaries equipped with electromagnetic reactor: equipped with thermal protection: direct replacement of the tube + replace the starter with the supplied device/starterWithout thermal protection: disconnection from power supply is recommended. Mains feed without any
 - If the fixture is equipped with one reactor which feeding two tubes, exclude the reactor and feed the tubes directly to the mains.
- Existing luminaries equipped with electronic power supply: disconnect power supply; do not use any starter. Mains feed.
- FOR USE WITH MAINS SUPPLY 230V, WITHOUT POWER SUPPLY:
- Connect the pin side "INPUT" indicated on the tube to the mains.
- 3.2 Do not connect anything on the opposite side; do not use any starter.
- DO NOT USE IN "IN SERIES" INSTALLATIONS.
- Installation with fluorescent tubes connected in series: the LED tubes can not be connected in
- 4.1) Clear power supply and the starter of each fluorescent tube; connect LED tubes in parallel directly to the mains voltage.





This lamp can be used at 50 Hz or 60 Hz



This lamp cannot be used for emergency lighting



LED replacing 'starter'



For use in dry environments or inside duly protected fixtures.

TUBOLED GLASS VB 25.000 h

TYPE

Wide lighting distribution curve.

CHARACTERISTICS

Replacing 18W, 36W and 58W T8 tubes: high energy saving.

Immediate switch on, no flickering or buzzes. Great flux maintenance.

MATERIAL

Glass body; plastic lamp cap except for the 90cm tubes which have aluminium caps.

APPLICATIONS

Laboratories, production areas, garages, service corridors, commercial installations.





USAGE INFORMATION

Do not use with dimmers. In case fluorescent tubes must be replaced, follow the simple assembly instructions indicated. See instruction on the website. Do not use in installations in series.

art.	W	W Fluo		lm	K	PF		Ø	L	80119058		
L18830VB	9	18	G13	1010	3000	0,50	330°	28	604	45414	10	
L18840VB	9	18	G13	1060	4000	0,50	330°	28	604	45438	10	
L18860VB (1)	9	18	G13	1080	6400	0,50	330°	28	604	45452	10	
L36830VB	18	36	G13	1980	3000	0,50	330°	28	1200	45476	10	
L36840VB	18	36	G13	2050	4000	0,50	330°	28	1200	45490	10	
L36860VB	18	36	G13	2090	6400	0,50	330°	28	1200	45513	10	
L58830VB	24	58	G13	2380	3000	0,50	330°	28	1500	45575	10	
L58840VB	24	58	G13	2500	4000	0,50	330°	28	1500	45551	10	
L58860VB	24	58	G13	2550	6400	0,50	330°	28	1500	45537	10	
art.	W	W Fluo		lm	K	PF		Ø	L	80119058		
L30830VB2	16	36	G13	1690	3000	0,50	330°	28	900	55673	10	
L30840VB2	16	36	G13	1730	4000	0,50	330°	28	900	55697	10	
L30860VB2	16	36	G13	1770	6400	0,50	330°	28	900	55710	10	



TUBOLED LL6 50.000 h

EFFICIENCY

Up to140 lm/W

CHARACTERISTICS

Great light uniformity and distribution PF 0.9

MATERIAL

White glass body.

MR

Laboratories, production areas, garages, service corridors, commercial installations.





USAGE INFORMATION

Do not use with dimmers. In case fluorescent tubes must be replaced, follow the simple assembly instructions indicated. See instruction on the website. Do not use in installations in series.

art.	W		lm	K	PF		Ø	L	80119058		
L18830LL6	10	G13	1200	3000	0,90	300°	28	600	62138	10	
L18840LL6	10	G13	1250	4000	0,90	300°	28	600	62152	10	
L18860LL6	10	G13	1300	6400	0,90	300°	28	600	62176	10	
L36830LL6	18	G13	2200	3000	0,90	300°	28	1200	62190	10	
L36840LL6	18	G13	2250	4000	0,90	300°	28	1200	62213	10	
L36860LL6	18	G13	2300	6400	0,90	300°	28	1200	62237	10	
L58830LL6	20	G13	2700	3000	0,90	300°	28	1500	62251	10	
L58840LL6	20	G13	2750	4000	0,90	300°	28	1500	62275	10	
L58860LL6	20	G13	2800	6400	0,90	300°	28	1500	62299	10	

Packed like fluorescent tubes; 10pcs pack.







2700K YE

YE

'Enhanced' yellow: improves the perception of products with warm colours. Typically used on counters selling bread and pastries.

3800K RE

RE

'Enhanced' red: makes the goods on display on butchers and delicatessen counters appear fresh and appetising.

8000K WE

WE

'Enhanced' white: improves the perception of products and reinforces contrast. Improves the visual experience in bridal shops or on fish and vegetable counters, in the printing industry and aquariums.

TUBOLED FOOD

TYPE

T8 LED tubes for special applications.

CHARACTERISTICS

Products with calibrated spectrums to improve visual perception of goods in different product sectors.

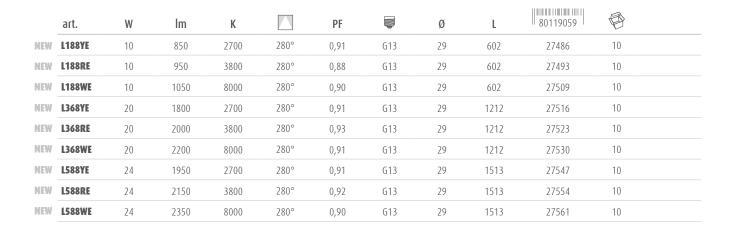
MATERIAL

White glass body, plastic plug.

APPLICATIONS

The retail food, baked goods and hospitality industries.





DECO LED UP ROUND - E14

TYPE

Immediate retro-fit of incandescent lamps up to 60W, perfect replacement of opal incandescent lamps, no more available on the European market.

CHARACTERISTICS

Uniformly diffused lighting on the axes.

OPENING/BEAM

240° - Antiglare opal finish of the lamp cover.

MATERIAL

The body of the lamp is in termoconductive material to optimise heat dissipation. Ultralight cover.





	art.		W		lm	K		Ø	L	8011905		
NEW	CP377WF (2)		7	E14	790	3000	240°	45	80±3	922733	10	
NEW	CP377NF ⁽²⁾		7	E14	800	4000	240°	45	80±3	922740	10	
NEW	CP377CF (2)		7	E14	810	6400	240°	45	80±3	922757	10	
	CP456WWF		6,4	E14	650	2700	240°	45	80±3	852139	10	
	CP456WF		6,4	E14	650	3000	240°	45	80±3	846084	10	
	CP456NF (1)		6,4	E14	680	4000	240°	45	80±3	846107	10	
	CP456CF (1)		6,4	E14	700	6400	240°	45	80±3	846121	10	
	CP4535WF		5,3	E14	470	3000	240°	45	80±3	836078	10	
	CP4535NF		5,3	E14	485	4000	240°	45	80±3	837693	10	
	CP4535CF		5,3	E14	500	6400	240°	45	80±3	837709	10	
	CP4535WWD	•	5,3	E14	470	2700	240°	45	80±3	845964	10	
	L017WW		3,2	E14	270	2700	240°	45	80±3	845872	10	
	L017W		3,2	E14	270	3000	240°	45	80±3	836436	10	
	L017N		3,2	E14	280	4000	240°	45	80±3	836962	10	
	L017C (1)		3,2	E14	290	6400	240°	45	80±3	836979	10	

^{*} Can be used with TRIAC leading edge dimmers. Dimmers' list on www.duralamp.it

DECO LED UP ROUND - E27

TYPE

Immediate retro-fit of incandescent lamps up to 60W, perfect replacement of opal incandescent lamps, no more available on the European market.

CHARACTERISTICS


Uniformly diffused lighting on the axes.

OPENING/BEAM

240° - Antiglare opal finish of the lamp cover.

MATERIAL

The body of the lamp is in termoconductive material to optimise heat dissipation. Ultralight cover.





art.		W		lm	K		Ø	L	80119058	
CP456WW7F		6,4	E27	650	2700	240°	45	80±3	52207	10
CP456W7F		6,4	E27	650	3000	240°	45	80±3	47388	10
CP456N7F (1)		6,4	E27	680	4000	240°	45	80±3	47425	10
CP456C7F ⁽¹⁾		6,4	E27	700	6400	240°	45	80±3	47401	10
CP4535W7F		5,3	E27	470	3000	240°	45	80±3	36085	10
CP4535N7F		5,3	E27	485	4000	240°	45	80±3	37716	10
CP4535C7F		5,3	E27	500	6400	240°	45	80±3	37723	10
CP4535WW7D	•	5,3	E27	470	2700	240°	45	80±3	45995	10
L140WW		3,2	E27	270	2700	240°	45	80±3	45902	10
L140W		3,2	E27	270	3000	240°	45	80±3	36474	10
L140N		3,2	E27	280	4000	240°	45	80±3	36986	10
L140C (1)		3,2	E27	290	6400	240°	45	80±3	36993	10

 $[\]mbox{\ensuremath{^{\#}}}$ Can be used with TRIAC leading edge dimmers. Dimmers' list on www.duralamp.it

DECO LED UP CANDLE - FLAME

TYPE

Immediate retro-fit of incandescent lamps up to 60W, perfect replacement of opal incandescent lamps, no more available on the European market.

CHARACTERISTICS

Uniformly diffused lighting on the axes.

OPENING/BEAM

240° - Antiglare opal finish of the lamp cover.

MATERIAL

The body of the lamp is in termoconductive material to optimise heat dissipation. Ultralight cover.





	art.	W		lm	K		Ø	L	8011905		
NEW	CC377WF	7	E14	790	3000	240°	37	106	922702	10	
NEW	CC377NF	7	E14	800	4000	240°	37	106	922719	10	
NEW	CC377CF	7	E14	810	6400	240°	37	106	922726	10	
	CC376WF	6,4	E14	650	3000	240°	37	103±3	843151	10	
	CC376NF (1)	6,4	E14	680	4000	240°	37	103±3	846060	10	
	CC376CF (1)	6,4	E14	700	6400	240°	37	103±3	843168	10	
	CC3735WF	5,3	E14	470	3000	240°	37	103±3	836092	10	
	CC3735NF	5,3	E14	485	4000	240°	37	103±3	837730	10	
	CC3735CF	5,3	E14	500	6400	240°	37	103±3	837747	10	
	L037WW	3,2	E14	270	2700	240°	37	103±3	845933	10	
	L037W	3,2	E14	270	3000	240°	37	103±3	836498	10	
	L037N	3,2	E14	280	4000	240°	37	103±3	837006	10	
	L037C (1)	3,2	E14	290	6400	240°	37	103±3	837013	10	



L151W	3,2	E14	270	3000	220°	37	133±3	36948	10	











DECOLED UP

4000K



The state of the art power pack incorporated into the body manages and compensates for voltage variations on the network to ensure constant power supply to the LED filaments.

This design creates glow "sticks" to identify with the old fashioned incandescent lamps that are identified as extremely resistant "filaments".





TRANSPARENTThe same bulbs and light effect as incandescent lamps .



OPALA completely white bulb that does not show the filaments.



MATT
The same bulb and finish as incandescent lamps: available with 2700K and 2200K



 AMBER

Bulb with a pleasant amber colour; 'Soft filaments' version for lovely curves for atmospheric lighting effects.



MIRROR TOP
An extremely decorative
and anti-glare globe that
has been updated with LED
technology

TYPE

Range of lamps "filament LED": micro-led sources - that optimise thermal management - are positioned on a glass support and completely covered with phosphor powder that unifies, amplifies and diffuses the light.

CHARACTERISTICS

Excellent colour maintenance and are light constant over time.

MATERIAL

Glass bulb

NB

Do not use with dimmers except if otherwise indicated.



















TRANSPARENT GLS

	art.		photo	W		lm	K		Ø	L	8011905		
	LF0541W (1)		1	2,5	E27	250	2700	320°	60	105	862428	10	
	LF0542W (1)		2	6	E27	660	2700	320°	60	105	841409	10	
	LF0543W (1)		3	7	E27	806	2700	320°	60	105	841416	10	
	LFA60827-D (1)	O *	3	8	E27	1055	2700	320°	60	105	861728	10	
NEW	LFA600827 (1)		3	8	E27	1055	2700	320°	60	105	922573	10	
NEW	LFA671227 (1)		4	12	E27	1521	2700	320°	67	118	922672	10	
NEW	LFA671227-D	0*	4	12	E27	1350	2700	320°	67	118	922689	10	

^{*} Can be used with TRIAC leading edge dimmers. Dimmers' list on www.duralamp.it







TRANSPARENT GLS

	art.	photo	W		lm	K		Ø	L	8011905		
NEW	LF2A6007W ⁽¹⁾	3	7	E27	806	2700	320°	60	105	929985	10	
NEW	LF2A6007N (1)	3	7	E27	806	4000	320°	60	105	929077	10	
NEW	LF2A6007C (1)	3	7	E27	806	6400	320°	60	105	929084	10	

















TRANSPARENT ROUND

art.	photo	W		lm	K		Ø	L	8011905		
LFG453W	1	2,5	E27	250	2700	320°	45	78	863258	10	
LFP454 ⁽¹⁾	2	4	E14	470	2700	320°	45	78	844578	10	
 LFP450627	3	6	E14	806	2700	320°	45	85	922528	10	







TRANSPARENT ROUND

	art.	photo	W		lm	K		Ø	L	8011905		
NEW	LF2P454W	4	4	E14	470	2700	320°	45	75	929992	10	
NEW	LF2P454W7	5	4	E27	470	2700	320°	45	75	930004	10	
NEW	LF2P454N	4	4	E14	470	4000	320°	45	75	929091	10	
NEW	LF2P454N7	5	4	E27	470	4000	320°	45	75	929114	10	
NEW	LF2P454C	4	4	E14	470	6400	320°	45	75	929107	10	
NEW	LF2P454C7	5	4	E27	470	6400	320°	45	75	929121	10	













TRANSPARENT CANDLE

	art.	photo	W		lm	K		Ø	L	8011905		
	LFC374	1	4	E14	470	2700	320°	35	100	844585	10	
NEW	LFC370627 ⁽¹⁾	1	6	E14	806	2700	320°	37	105	922511	10	







TRANSPARENT CANDLE

	art.	photo	W		lm	K		Ø	L	8011905		
NEW	LF2C374W (1)	1	4	E14	470	2700	320°	35	100	930011	10	
NEW	LF2C374W7 (1)	2	4	E27	470	2700	320°	35	100	930028	10	
NEW	LF2C374N (1)	1	4	E14	470	4000	320°	35	100	929138	10	
NEW	LF2C374N7 (1)	2	4	E27	470	4000	320°	35	100	929151	10	
NEW	LF2C374C (1)	1	4	E14	470	6400	320°	35	100	929145	10	
NEW	LF2C374C7 (1)	2	4	E27	470	6400	320°	35	100	929169	10	







TRANSPARENT FLAME

art.	photo	W		lm	K		Ø	L	8011905		
LFF374	3	4	E14	470	2700	320°	35	120	844592	10	

















TRANSPARENT T9

art.	photo	W		lm	K		Ø	L	8011905		
FLT90527	1	5	E27	550	2700	320°	30	138	849559	10	







TRANSPARENT T32

	art.	photo	W		lm	K		Ø	L	8011905		
NEW	LFT320627	2	6	E27	600	2700	320°	32	300	922535	10	







TRANSPARENT ST64

	art.	photo	W		lm	K		Ø	L	8011905		
	FLST640527 ⁽¹⁾	3	5	E27	550	2700	320°	65	142	849511	10	
	FLST640727 (1)	4	7	E27	820	2700	320°	65	142	849535	10	
NEW	LFST640827	4	8	E27	1055	2700	320°	64	142	922610	10	
NEW	LFST641127	5	12	E27	1521	2700	320°	64	142	922658	10	
NEW	LFST641127-D	^ * 5	12	E27	1350	2700	320°	64	142	922665	10	

 $[\]ensuremath{^{*}}$ Can be used with TRIAC leading edge dimmers. Dimmers' list on www.duralamp.it









TRANSPARENT GLOBES

	art.	photo	W		lm	K		Ø	L	80119058		
	LF0337W (1)	1	6	E27	660	2700	320°	95	138	841454	10	
NEW	LFG950727 ⁽¹⁾	2	7	E27	806	2700	320°	95	140	922559	10	
NEW	LFG950827 (1)	2	8	E27	1055	2700	320°	95	140	922597	10	
NEW	LFG950827-D (1)	^ * 2	8	E27	1055	2700	320°	95	140	922603	10	
	LF0437W (1)	3	6	E27	660	2700	320°	125	175	841461	10	
	LFG1257 ⁽¹⁾	3	7	E27	820	2700	320°	125	175	844615	10	
NEW	LFG1251127 (1)	4	12	E27	1521	2700	320°	125	172	922634	10	
NEW	LFG1251127-D	^ * 4	12	E27	1350	2700	320°	125	172	922641	10	

^{*} Can be used with TRIAC leading edge dimmers. Dimmers' list on www.duralamp.it



		15000l L70	n	MATT GLS									
	art.		photo	W		lm	K		Ø	L	8011905		
	LFA606-F		1	6	E27	660	2700	320°	60	105	844486	10	
	LFA607-F (1)		1	7	E27	820	2700	320°	60	105	844493	10	
	LFA60722 (1)	•	1	7	E27	670	2200	320°	60	105	844752	10	
EW	LFA600827-F (1)		1	8	E27	1055	2700	320°	60	105	922627	10	
FW	LFΔ671227-F		2	12	E27	1521	2700	320°	67	118	927660	10	

Can be used with TRIAC leading edge dimmers. Dimmers' list on www.duralamp.it

d	19 91	
	1 3	
		$-/\infty$
	4	



MATT ROUND

art.	photo	W		lm	K		Ø	L	8011905		
LFP454-F (1)	3	4	E14	470	2700	320°	45	78	844509	10	
LFP45422	* 3	4	E14	340	2200	320°	45	78	844769	10	

10	
1	



MATT CANDLE

art.	photo	W		lm	K		Ø	L	8011905		
LFC374-F (1)	4	4	E14	470	2700	360°	35	100	844516	10	

111	
3.77	
140	





15000h

MATT FLAME

art.	photo	W		lm	K		Ø	L	8011905		
LFF374-F (1)	5	4	E14	470	2700	320°	35	120	844523	10	







MATT GLOBE

art.	photo	W		lm	K		Ø	L	8011905		
LFG956-F	6	6	E27	600	2700	320°	95	138	844530	10	
LFG1257-F (1)	7	7	E27	800	2700	320°	125	175	844547	10	
LFG125722 (1)	* 7	7	E27	670	2200	320°	125	176	844776	10	

 $^{^{*}}$ Can be used with TRIAC leading edge dimmers. Dimmers' list on www.duralamp.it



	15000h L70	OPAL RO	UND								
art.	photo	W		lm	K		Ø	L	8011905		
LG453W	1	3	E14	250	2700	330°	44,5	73	846930	10	

	15000h L70	OPAL CAN	NDLE							_	
art.	photo	W		lm	K		Ø	L	 		
LG373W	2	3	E14	250	2700	330°	35	99	846893	10	

		15000h L70	OPAL GLS									
	art.	photo	W		lm	K		Ø	L	8011905		
	LG6090W	3	7	E27	806	2700	320°	60	105	846916	10	
NEW	LG6090W-D (1)	* 3	7	E27	806	2700	320°	60	105	922542	10	

 $[\]ensuremath{^*}$ Can be used with TRIAC leading edge dimmers. Dimmers' list on www.duralamp.it















AMBER GLS

,	art.	photo	W		lm	K		Ø	L	8011905		
	LFA603AM	1	4	E27	130	2200	320°	60	108	861667	10	
NEW	LFA6004AM	2	4	E27	400	2200	320°	60	105	922467	10	
NEW	LFA6007AM	2	7	E27	600	2200	320°	60	105	922566	10	







AMBER ST64

art.	photo	W		lm	K		Ø	L	8011905		
LFST6405AM	3	4	E27	200	2200	320°	65	148	861674	10	







AMBER GLOBE

art.	photo	W		lm	K		Ø	L	8011905		
LFG9505AM	4	4	E27	200	2200	320°	95	138	861698	10	
LFG12005AM	4	4	E27	250	2200	320°	125	175	861681	10	











	art.	photo	W		lm	K		Ø	L	8011905	4	
NEW	LFA6004CU (1)	1	4	E27	400	2600	180°	60	105	922498	10	
NEW	LFA6004G (1)	2	4	E27	400	2600	180°	60	105	922481	10	
NEW	LFA6004S (1)	3	4	E27	400	2600	180°	60	105	922474	10	







MIRROR TOP GLOBE

art.	photo	W		lm	K		Ø	L	8011905		
LFG95S	4	5,5	E27	600	2700	180°	95	138	861704	10	
LFG120S	5	5,5	E27	600	2700	180°	125	175	861711	10	

TECNO VINTAGE

Soft filament





TECNO VINTAGE

Dimmable

DECO LED A60 EVO 220°

Led lamps with SMD technology and high efficiency chip.

CHARACTERISTICSWide choice of powers and color temperature.

Termoconductive material body; antiglare opal finish of the lamp cover.

NB

Do not use with dimmers except if otherwise indicated.











art.	W		lm	K		Ø	L	80119058		
DA6080W	9	E27	806	3000	220°	60	109	49887	10	
DA6080N	9	E27	823	4000	220°	60	109	49931	10	
DA6080C	9	E27	831	6400	220°	60	109	49955	10	
DA6010W	12	E27	1055	3000	220°	60	118	49979	10	
DA6010N	12	E27	1077	4000	220°	60	118	49993	10	
DA6010C	12	E27	1087	6400	220°	60	118	50012	10	
DA6015W	15	E27	1521	3000	220°	60	118	50036	10	
DA6015N	15	E27	1552	4000	220°	60	118	50050	10	
DA6015C	15	E27	1567	6400	220°	60	118	50074	10	
DA6020W*	18	E27	2000	3000	220°	60	123	49856	10	
DA6020N*	18	E27	2040	4000	220°	60	123	49863	10	
DA6020C*	18	E27	2060	6400	220°	60	123	49870	10	

art.	W		lm	K		Ø	L	80119058		
DA6012W-D	12	E27	1055	2700	220°	60	116	61186	10	

Can be used with TRIAC leading edge dimmers. Dimmers' list on www.duralamp.it



TRIPACK

TYPE

LED lamps in convenient 3-piece packs.

CHARACTERISTICS

The same quality as other lamps, optimised packaging.









1 1 1 1/0									
art.	W		lm	K	Ø	L	80119058	B	
CND57W-3	5,7	E14	470	3000	37	100	52849	6	
CND57N-3	5,7	E14	485	4000	37	100	52818	6	
CND57C-3	5,7	E14	500	6400	37	100	52788	6	

20000h L70									
art.	W		lm	K	Ø	L	80119058		
CP57W-3	5,7	E14	470	3000	45	79	52962	6	
CP57N-3	5,7	E14	485	4000	45	79	52993	6	
CP57C-3	5,7	E14	500	6400	45	79	53020	6	
CP57W7-3	5,7	E27	470	3000	45	77	52870	6	
CP57N7-3	5,7	E27	485	4000	45	77	52900	6	
CP57C7-3	5.7	E27	500	6400	45	77	52931	6	

15000h L70 art.	W		lm	К	Ø	L		6	
A6013W-3	13	E27	1050	3000	60	118	62855	6	
A6013N-3	13	E27	1085	4000	60	118	62879	6	
A6013C-3	13	E27	1100	6400	60	118	62831	6	



DECO LED A50 - A60 EVO 330°

TYPE

Led lamps with SMD technology and high efficiency chip.

CHARACTERISTICS

Immediate retro-fit of incandescent lamps up to 75W, perfect replacement of opal incandescent lamps, no more available on the European market.

MATERIAL

 $\label{thm:conductive material body; antiglare opal finish of the lamp cover.$

NB

Do not use with dimmers except if otherwise indicated.







art.	W		lm	K		Ø	L	80119058		
DA60A001W	6	E27	600	2700	330°	50	92	55949	10	
DA60A002W	8	E27	806	2700	330°	60	108	55826	10	
DA60A003W	10	E27	1050	2700	330°	60	116	55918	10	



Can be used with TRIAC leading edge dimmers. Dimmers' list on www.duralamp.it



A67 EVO HIGH POWER

TYPE

Led lamps with SMD technology and high efficiency chip.

CHARACTERISTICS

Immediate retro-fit of incandescent lamps up to 150W, perfect replacement of opal incandescent lamps, no more available on the European market.

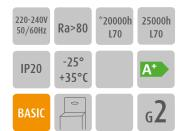
MATERIAL

Termoconductive material body; antiglare opal finish of the lamp cover.

NB

Do not use with dimmers except if otherwise indicated.











art.	W		lm	K		Ø	L	80119058		
DA7015WD*	15	E27	1550	2700	200°	67	127	43434	10	
A6725WW-D	22	E27	2452	2800	200°	67	143	54904	10	

Can be used with TRIAC leading edge dimmers. Dimmers' list on www.duralamp.it







DECOLED EVO 330°

3000K

ELLIPSOIDAL HIGH POWER

TYPE

Range of high power LED lamps with SMD technology and high efficiency chips. The ellipsoidal shape and the 4200k light colour are reminiscent of discharge lamps that these replace.

CHARACTERISTICS

Innovative technological solution: the ballast has been separated into two parts to create a wide cooling zone and ensure long life. It is equipped with an E27 cap and and E40 adapter. PF- 0.9

MATERIAL


Thermally conductive plastic body and dissipator; opal polycarbonate anti-glare screen.

APPLICATIONS

Can be used outdoor inside special fixtures.

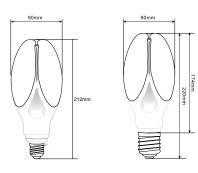
NB

Not to be used with dimmers. It can be used in closed fixtures.





	art.	W		lm	K		Ø	L	8011905		
NEW	L3040HP3	30	E27/E40	3000	4000	300°	90	212/220	927394	10	
NEW	L4040HP3	40	E27/E40	4000	4000	300°	90	212/220	927400	10	





DECO LED HIGH POWER

TYPE

Range of high power LED lamps with SMD technology and high efficiency chip.

CHARACTERISTICS

Flux up to 8600 lumes to replace also discharge lamps. PF $0.95\sim97$.

MATERIAL

Metal body and heat sink for excellent thermal management. Opal diffuser for antiglare effect.

APPLICATIONS

Suitable for outdoor use inside special fixtures.

NR

Do not use with dimmers.







In order to replace discharge lamps with Deco Led High Power: make sure the fitting is suitable for direct feeding from the mains.

art.	W		lm	K		Ø	L	80119058		
L3030HP	30	E27	2850	3000	200°	100	185	43472	10	
L3040HP	30	E27	2900	4000	200°	100	185	43489	10	
L3064HP	30	E27	3000	6400	200°	100	185	43496	10	
L4030HP	40	E27	3800	3000	200°	119	213	43595	10	
L4040HP	40	E27	3850	4000	200°	119	213	43502	10	
L4064HP	40	E27	4000	6400	200°	119	213	43519	10	

Lamps suitable for installation and use in residential, commercial and light industrial environments, in systems with "Category I" of impulse withstand in compliance with CEI EN 64-8 / 4 (IEC 60364-4-44).

art.	W		lm	K		Ø	L	80119058		
L5040HP2	50	E40	4650	4000	200°	118	231	60790	10	
L5064HP2	50	E40	4800	6400	200°	118	231	60776	10	
L9040HP2	90	E40	8350	4000	200°	139	270	60806	6	
L9064HP2	90	E40	8600	6400	200°	139	270	60783	6	

In case of installation in public areas, it is advisable to use overvoltage surge protection. The HP2 models are designed to withstand voltage peaks up to 6KV.



GLOBO 95

TYPE

Opal globe with new generation LED sources made with SMD technology and high efficiency chips.

CHARACTERISTICS

A lamp created to meet general lighting requirements and obtain significant energy saving at the same time.

MATERIAL

Thermoconductive polymers with aluminum inserts.

NB

Do not use with dimmers.





+35°C ASIC G2

Excellent light emission, which can replace a 80W incandescent globe or a 20W energy saving fluorescent lamp.

art.	W		lm	K		Ø	L	80119058		
DG257W	12	E27	1100	3000	240°	95	135	44363	10	
DG257N	12	E27	1130	4000	240°	95	135	44370	10	
DG257C	12	E27	1150	6400	240°	95	135	44387	10	
DG357W	14	E27	1300	3000	240°	95	135	44394	10	
DG357N	14	E27	1340	4000	240°	95	135	44400	10	
DG357C	14	E27	1370	6400	240°	95	135	44417	10	



GLOBO 120

TYPF

Opal globe with new generation LED sources made with SMD technology and high efficiency chips.

CHARACTERISTICS

A lamp created to meet general lighting requirements and obtain significant energy saving at the same time.

MATERIAL

Thermoconductive polymers with aluminum inserts.

NB

Do not use with dimmers.





Excellent light emission, which can replace a 125W incandescent globe or a 30W energy saving fluorescent lamp.

	art.	W		lm	K		Ø	L	8011905		
	DG457W	14	E27	1300	3000	240°	120	159	844424	10	
	DG457N	14	E27	1340	4000	240°	120	159	844431	10	
	DG457C	14	E27	1370	6400	240°	120	159	844448	10	
	DG557W	18	E27	1800	3000	240°	120	159	844455	10	
	DG557N	18	E27	1850	4000	240°	120	159	844462	10	
	DG557C	18	E27	1900	6400	240°	120	159	844479	10	
NEW	DG657W	22	E27	2350	3000	240°	120	159	913717	10	
NEW	DG657N	22	E27	2400	4000	240°	120	159	913694	10	
NEW	DG657C	22	E27	2450	6400	240°	120	159	913670	10	



TENDERERA

TYPE

Circular shape LED lamp.

CHARACTERISTICS

The new generation circoline has made a leap forward from the aesthetic point of view: Tenderera is a lamp that does not need any fitting!

OPENING/BEAM

Beam angle: 180° diffuses light evenly, precisely where needed.

MATERIAL

Body impact-resistant plastic, easy to clean.

NB

Can be completed with suspension wire, ceiling cap and E27 socket.





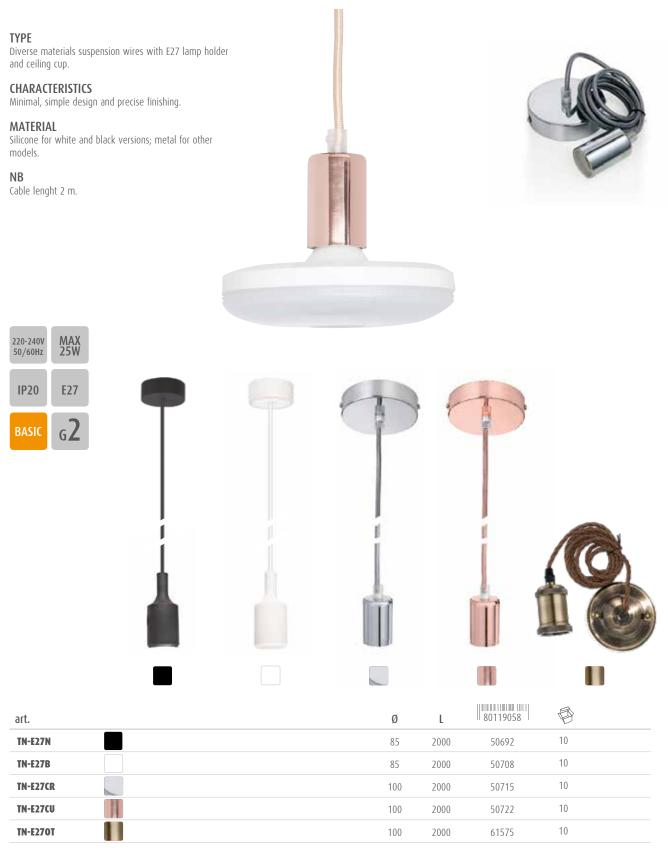
art.	W		lm	K		Ø	L		80119058		
TN20BW	20	E27	1700	3000	180°	150	80	65	50395	10	
TN20BN	20	E27	1790	4000	180°	150	80	65	50418	10	
TN20BC	20	E27	1880	6400	180°	150	80	65	50432	10	
TN30BW	30	E27	2400	3000	180°	200	101	65	50456	10	
TN30BN	30	E27	2500	4000	180°	200	101	65	50470	10	
TN30BC	30	E27	2620	6400	180°	200	101	65	50494	10	







SUSPENSION CABLES WITH E27 LAMP HOLDER AND CEILING CUP





DECO LED SENSOR

TYPF

LED lamp with a built-in double twilight sensor.

CHARACTERISTICS

With an automatic ON/OFF switch it remains lit from dusk to dawn with very low energy consumption. Double sensor to improve sensitivity and to ensure it does not turn off at the wrong time.

MATERIAL

Body and cover in plastic material.

APPLICATIONS

Suitable for use in transparent, clear outdoor globes.

NB

Keep this lamp away from incandescent light sources that could interfere with the correct functioning of the light sensor.



A lamp that turns ON automatically to be used in areas that are not frequented often, ideal in gardens and entrance ways to improve personal safety.



art.	W		lm	K		Ø	L	80119058		
A6512N-SR	12	E27	1190	4000	270°	65	124	43144	10	



DECO LED SENSOR PIR

TYPE

LED lamps with integrated twilight and motion sensor

CHARACTERISTICS

When the light goes off it activates on standby and only turns on only when the PIR sensor detect motion.

Standby power consumption: <0,5W.

MATERIAL

Body and cover in plastic material.

NB

Do not use with dimmers.

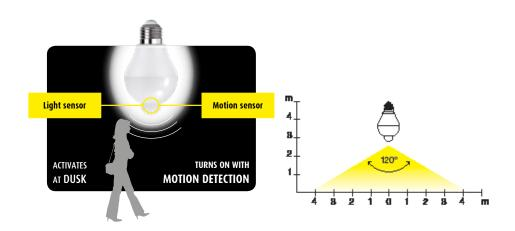




Used in corridors, bathrooms, etc to ensure that the light is not left on by accident.

Detection angle of motion sensor: 120°. Recommended installation height: 2-4 m.

art.	W		lm	K		Ø	L	80119058		
A6006N-PIR	6	E27	400	4000	220°	96	105	43854	10	





ANTI-INSECTS GLS

TYPE

LED lamp with SMD technology with chip defined on a specific wavelength of the spectrum.

CHARACTERISTICS

The ANTIS-INSECT model has the characteristics not to attract insects and finds a privileged application in open spaces (terraces, patios, etc.).

MATERIAL

Shockproof (techno polymer) bulb.

APPLICATIONS

For indoor or outdoor use inside duly protected fittings or Catenaria.

NB

Do not use with dimmers.





The Anti-Insects lamp emits light at a wavelength not perceptible by insects, normally attracted by the light of the lamps.



art.	W		K		Ø	L	80119058		
LA60AI	7	E27	1700	270°	55	108	60868	25	

Lamp for special use



COLOR GLS

TYPF

LED lamp with SMD technology with chip defined on a particular wavelength of the spectrum.

CHARACTERISTICS

Classic shapes for immediate retro-fit of incandescent lamps in any decorative applications and festoons.

MATERIAL

Polycarbonate housing.

APPLICATIONS

Can be used indoors or outdoors in duly protected devices or Catenaria.

NB

Do not use with dimmers.





art.	W		Color nm		Ø	L	80119058		
LA55R	6	E27	663 nm	200°	55	107	43533	25	
LA55G	6	E27	521 nm	200°	55	107	43540	25	
LA55B	6	E27	450 nm	200°	55	107	43557	25	
LA55Y	6	E27	585 nm	200°	55	107	43564	25	

Lamps for special use



PING BALL

Range of LED lamps with SMD technology and color bulb.

CHARACTERISTICS

Classic shapes for immediate retro-fit of incandescent lamps in any decorative applications and festoons.

Impact-resistant globe, extremely resistant: these lamps can "bounce" if they fall on the floor.

For indoor or outdoor use inside duly protected fittings or Catenaria.

NB

Do not use with dimmers.





Available in white light and 4 classic colors. The RGB version features a fading color loop, for pleasant coloring effects.





PLASTIC COVERING: IT BOUNCES BUT NEVER BREAKS!

art.	W		lm		K	Ø	L	80119058	
L140PWW* (1)	0,7	E27	40		2700	45	69	62978	10
L140PW* (1)	0,8	E27	20		6000	45	69	36566	10
L140PW-B22* (1)	0,5	B22	20		5800	45	69	36702	10
L140PB	0,5	E27	-		460nm	45	69	36573	10
L140PB-B22	0,5	B22	-		460nm	45	69	36719	10
L140PR	0,8	E27	-		635nm	45	69	36580	10
L140PR-B22	0,5	B22	-		635nm	45	69	36726	10
L140PY	0,8	E27	-		585nm	45	69	36597	10
L140PY-B22	0,5	B22	-		585nm	45	69	36733	10
L140PG	0,8	E27	-		525nm	45	69	36603	10
L140PG-B22	0,5	B22	-		525nm	45	69	36740	10
L140PRGB	0,5	E27	-	A	-	45	69	36610	10
L140PRGB-B22	0,5	B22	-	A	-	45	69	36757	10



STARGAZER - G19

TYPE

Decorative LED G19 Globe .

CHARACTERISTICS

Extremely bright effect thanks to the peculiar spatial arrangement of 5 LED sources inside the 60mm transparent bulb. Warm color temperature, ideal for cozy environments. Extremely low energy consumption.

MATERIAL

Glass bulb.

NR

Available with E27and E26 base; upon Project also with GU10 base.

























art.	W		lm	K		Ø	L	80119058		
ST27-G19	0,6	E27	20	220	00 300°	60	83	43816	10	
120V 50/60Hz 5000 L5										

art.	W		lm	K		Ø	L	80119058		
ST5-G19	0,6	E26	20	2200	300°	60	83	42956	10	



CATENARIA

TYPF

Long run conductive cable with 24 factory attached lamp holders.

CHARACTERISTICS

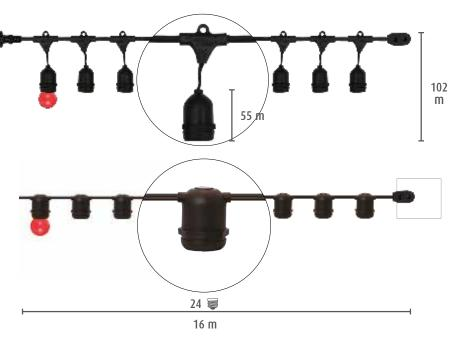
Two different models: with lamp holder on the cable or with pendant. Lampholders are fitted with IP44 protection rings.

APPLICATIONS

Widely used for festoons indoor and outdoor garden lighting decoration, patio umbrella lighting, etc. Suggested lamps PING BALL, Color GLS or Stargazer lamp.

NB

Factory prepped outdoor IP44 Schuko socket for Europe, US plug or end prep wiring options for the USA. Cannot be connected in series.





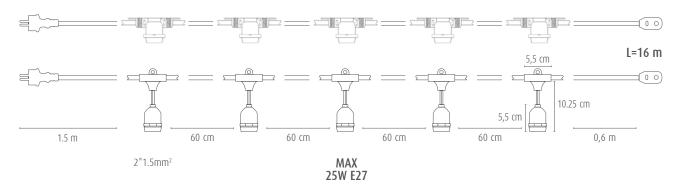


art.	W max 🅃	W max Tot	N# 		L	80119058		
CLE2724	25	670	24	E27	16 m	43823	4	
120V AC								
CLE2624*	25	600	24	E26	16 m	43830	4	

^{*} Avaialble upon order also with GU10 lampholder.



^{*} Avaialble upon order also with GU10 lampholder.



CATENARIA IN SERIES VERSION

TYPE

Long run conductive cable with 15 factory attached lamp holders.

CHARACTERISTICS

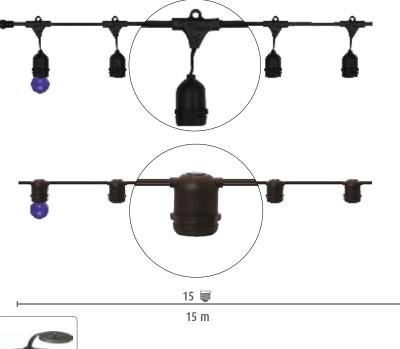
Two different models: with lamp holder on the cable or with pendant. The 15 lamp holder sockets can be linked in series. Lampholders are fitted with IP44 protection rings.

APPLICATIONS

Widely used for festoons indoor and outdoor garden lighting decoration, patio umbrella lighting, etc. Suggested lamps PING BALL, Color GLS or Stargazer lamp.

NB

Only Catenaria with 15 lamp holders can be connected in serie with the IP44 Schuko plug and socket on the sides.



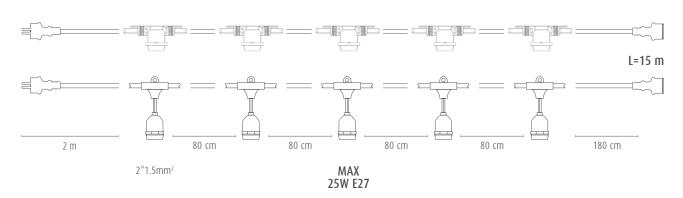




Catenaria with 15 lamp holders can be connected consecutively up to a maximum length of 45 metres.



art.	W max 🅃	W max Tot	N# 🥃		L	 		
CLE2715	25	370	15	E27	15 m	56144	4	
CLE2715-S	25	370	15	E27	15 m	56168	4	



T26

TYPE

Range of small LED lamps with SMD technology.

CHARACTERISTICS

Classic shapes for immediate retro-fit of incandescent lamps in specific applications: traditional chandeliers, bracket lamp, small fittings.

NB

Do not use with dimmers.





220-240V 50/60Hz	Ra>80	15000h L70
()		

,									
art.	W		lm	K	Ø	L	80119058		
L0121-B*	2	E14	120	2700	26	57	49160	10	
L0121-C* (1)	2	E14	150	3000	23	50	50609	10	

10-15V AC/DC 50/60Hz	15000h L70								
art.	W		lm	K	Ø	L	80119058		
L0121ELV	2	E14	130	2700	26	57	36931	10	

10-24V 50/60Hz Ra>60	20000h L70								
art.	W		lm	K	Ø	L	80119058		
L0122ELV	1,5	E14	70	2400	23	60	43625	10	



DECO LED BIPIN G4

TYPE

G4 working at 12V AC/DC.

CHARACTERISTICS

Same applications as halogen G4 bulbs, available with side or vertical pins for OEM lamps, and the Prisma version for visible applications. Extremely small size: suitable for use in very small fittings, suspensions or many arms chandeliers.

Very low heat emission.


MATERIAL

Item code 01943SIL has a silicone sleeve.

NB

Do not use with dimmer.





USAGE INFORMATION

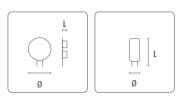
Compatible with 12V AC output electromagnetic transformers and with drivers for LEDs and with constant current drivers. Do not use with dimmers. Do not use these items with electronic transformers for halogen lamps.



art.	W		lm	K		Photo	Ø	L*	80119058		
01948SLD ⁽¹⁾	2,3	G4	200	2800	120°	1	35	9,3	36122	10	
01947TLD	3	G4	220	2800	270°	2	22	35	34173	10	

15000h L70 PRO											
art.	W		lm	K		Photo	Ø	L	80119058		
01943SIL (1)	1,5	G4	160	3000	200°	3	10	38	62459	10	
01949PC ⁽¹⁾	2,5	G4	250	2700	200°	4	16	48	62510	10	

01943SIL: can be used with Duralamp LED DELT20A-12 for max. 10 lamps; with 01949PC code max 5 lamps.



*Pin dimensiones excluded

DECO LED G9

TYPE

G9 lamps working at mains.

CHARACTERISTICS

Direct replacement of G9 halogen lamps. Pleasant decorative design, suitable also in fittings where the lamp is visible. Extremely small size: suitable for use in very small fittings, suspensions or many arms chandeliers.

NB

Do not use with dimmer.







^{**} To be used inside closed fixtures.







^{*} Can be used with triac dimmers, Dimmers' list on www.duralamp.it

LINEAR ERRE7s 330°

TYPE

Linear LED lamp with a 330° light emission and offset lamp caps.

CHARACTERISTICS

The particular position of the lamp caps allows these lamps to be inserted into all fixtures with R7s lampholders.

MATERIAL

Thermoconductive polymers.

NB

Explosion proof glass not necessary. Cannot be used with dimmers, except if differently specified.





The absence of UV and infrared rays that cause discoloration of goods make this lamp preferable to a halogen lamp, especially in commercial applications.

	art.	W		lm	K	PF		Ø	L	8011905	
NEW	L2971W	8,2	R7s	1055	2700	0,55	330°	29	78	922764	10
NEW	L2971N	8,2	R7s	1055	4000	0,55	330°	29	78	922771	10
NEW	L2972W	11,5	R7s	1521	2700	0,55	330°	29	118	922788	10
NEW	L2972N	11,5	R7s	1521	4000	0,55	330°	29	118	922795	10
NEW	L2973W	14,5	R7s	2000	2700	0,9	330°	29	118	922801	10
NEW	L2973N	14,5	R7s	2000	4000	0,9	330°	29	118	922818	10

	art.	W		lm	К	PF		Ø	L	8011905	B	
NEW	L2973W-D	* 15	R7s	2000	2700	0,9	330°	29	118	922825	10	

 $[\]mbox{\ensuremath{^{\circ}}}$ Can be used with triac dimmers, Dimmers' list on www.duralamp.it









LINEAR R7s

TYPE

Linear LED lamp with a phosphor coated filament.

Dimensions like those of halogen lamps and 320° light emission for immediate replacement of traditional lamps.

CHARACTERISTICS

Particularly small diameter, easy to insert into fixtures with R7s lampholders. Warm and welcoming light colour and big energy savings.

MATERIAL

Glass.

NB

Blast resistant glass not required.



District Committee on the



The absence of UV and infrared rays that cause discoloration of goods make this lamp preferable to a halogen lamp, especially in commercial applications.

	art.	W		lm	K		Ø	L	8011905	(4)	
NEW	LF1970W (1)	4	R7s	450	2700	320°	14	78	930561	10	
NEW	LF1980W	8	R7s	800	2700	320°	14	118	930585	10	

DURADISK LED

TYPE

GX53 LED lamp with matt screen.

CHARACTERISTICS

Compactness and flexibility of use. No problem of contact with wood due to heat.

MATERIAL

Body and screen in plastic material.

INSTALLATIONRecessed in shelves, under-cabinet, walkways, etc ...

art.

DK05WW

DK05NW

Do not use with dimmer.









7

GX53

600

4000

150°

W		lm	K		Ø	L ₁	L ₂	80119058		
7	GX53	580	3000	150°	75	28	16	41942	10	

28

16

39079

10

75



DECOLED LINO S19

TYPE

Led version of the S19 socket incandescent lamp: more efficient and more energy saving.

CHARACTERISTICS

Typically used in bathroom mirrors the retrofit LED version allows for cost optimisation and reduces relamping.

MATERIAL

Shatterproof heat resistant plastic body.

NB

Do not use with dimmers.





art.	W		lm	K		Ø	L	80119058		
LS1930	9	S19	823	2700	300°	37	310	43137	10	



DURALUX LED S

TYPE

Directly retrofit of fluorescent lamps with G23 base.

CHARACTERISTICS

No need to modify the fixture already wired for fluorescents.

MATERIAL

Plastic body: increased safety for users.

NR

Do not use with dimmers.



DIRECT RETROFIT





art.	W		lm	K		Ø	L	 		
L2002	7	G23	640	2700	360°	33	164	48309	10	
L2003	7	G23	640	4000	360°	33	164	48415	10	
L2004	9	G23	930	2700	360°	33	232	48385	10	
L2005	9	G23	930	4000	360°	33	232	48347	10	



REFLECT-LED

TYPE

LED lamp with SMD technology and the same shape as the Reflectors R39, R50, R63, R80 and R90.

CHARACTERISTICS

Immediate replacement of incandescent decorative lamps. Warm light ideal for residential and hospitality environments.

MATERIAL

Shock-resistant thermoconductive material.

NB

Do not use with dimmers.





















art.	W		lm	cd	K		Ø	L	80119058		
L615WB (1)	3	E14	260	75	2700	120°	39	67	47012	10	
L645WB	6	E14	480	140	2700	120°	50	86	46794	10	
L636WB	9	E27	690	190	2700	120°	63	105	46817	10	
L758WB	12	E27	1000	280	2700	120°	80	117	46770	10	
L915WB	15	E27	1300	470	2700	120°	90	117	46831	10	



VINTAGE PAR20, PAR30, PAR38

TYPE

PAR20,30 and PAR38 lamps produced with the same material and shape of halogen lamps.

CHARACTERISTICS

Retrofit of halogen lamps: the absence of frontally emitted heat avoids the discoloration of the illuminated objects. The Vintage range includes even PAR16 and MR16, see page.

MATERIAL

Glass.

APPLICATIONS

Commercial or residential installations with particular attention to the areduction of heat, cause of goods' discoloration.

NR

Do not use with dimmers.





PAR20 VINTAGE

	I AKZU VIIVIAU	_								_	
art.	W		lm	cd	K		Ø	L	80119058		
L7205W	8	E27	750	1100	3000	40°	64	84	49269	10	
7	PAR30 VINTAG	E									
L7206W	12	E27	970	1300	3000	40°	95	84	49290	10	
Ψ	PAR38 VINTAG	E									
L7207W	18	E27	1500	2000	3000	40°	121	125	49320	10	



See also Vintage MR16 e PAR16, page 102





PAR20, PAR30, PAR38 IP65

TYPE

PAR20,30 and PAR38 IP65, for use in wet and outdoor environments in suitable fixtures.

CHARACTERISTICS

PAR38 IP65 FC: thanks to the possibility of applying coloured filters they can be used to emphasize particular characteristics of the objects to be lit.

MATERIAL

Thermoconductor material.

APPLICATIONS

Commercial or residential installations with particular attention to the areduction of heat, cause of goods' discoloration.

NB

Do not use with dimmers.





Using LED lamps provides significant advantages compared to CFL both in terms of improved optical control as well as from the point of view of luminous effect. The richer spectrum and the increased flux of the LED lamps used compared to CFL ensures better rendering of the filtered colours.



PAR20

FARZU											
art.	W		lm	cd	K		Ø	L	80119058		
L7105W	6,5	E27	577	966	3000	38°	63	89	48767	10	
L7105	6,5	E27	577	966	4000	38°	63	89	46671	10	
PAR30											
L7106W	10,5	E27	960	2160	3000	26°	95	116	48798	10	
L7106	10,5	E27	960	2160	4000	26°	95	116	46695	10	
PAR38											
L868	15	E27	1350	2100	4000	40°	121	135	43526	4	
L868W	15	E27	1350	2100	3000	40°	121	135	48828	4	



TRACK MOUNTING FITTING FOR REPLACEABLE LAMP

TYPE

Adjustable fitting complete with adaptor for track mounting and E27 lampholder.

CHARACTERISTICS

Satisfies the needs of those who prefer a track-mounted luminaire for replaceable lamps.

Can be used with Eurostandard Plus tracks as well as with other brands': Staff, Nordlux, Nordic, Global, Nuco etc. Adjustable from +90° to -90° on the vertical plane and 350° on the horizontal plane.

Suitable for PAR38 lamps: see the list of lamps that can be fitted. Max 30W.

MATERIALS

Die-cast painted aluminium body, white color; steel adjustable arm.

MONTING

Mounting on an electrical track in 3 phases; fixtures equipped with a safety lock to fix to the tracks.














CAN BE USED WITH PAR20 L7105, L7105W; **PAR30** L7106W, L7106; **PAR38** L868W, L868; **REFLECTLED**: L758WB, L915WB: **A60**: DA6020W, A6725WW.



PAR56 LED WHITE LIGHT

TYPE

PAR56 for external and underwater applications.

CHARACTERISTICS

Max depth underwater: 1 m; recommended minimum depth 45cm.

Can be used as a retrofit to traditional PAR56.

MATERIAL

Glass body

Material resistant to chlorine and swimming pool additives.

NR

NEW

Operating Voltage: 12V AC 50Hz (electromagnetic transformer).

M4 screw terminal.

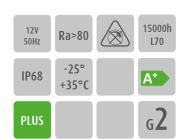
APPLICATIONS

For swimmingpools, fountains and external applications. Max depth underwater: 1 m.



UNDERWATER AND OUTDOOOR





art.	W	lm	K		Ø	L	8011905		
12PAR56CWGL	20	1850	6500	120°	177	102	927417	6	

PAR56 LED WHITE LIGHT

TYPE

LED PAR56 For swimming pools, fountains and SUBMERSIBLE applications ONLY.

CHARACTERISTICS

Max depth underwater: 1 m; recommended minimum depth 45cm.

Can be used as a retrofit to traditional PAR56.

MATERIAL

AISI 316 Stainless steel body and polycarbonate cover.

Material resistant to chlorine and swimming pool additives.

NB

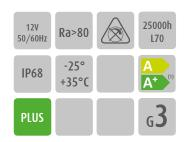
Operating Voltage: 12V DC or 12V AC 50/60Hz (electromagnetic transformer).
M4 screw terminal.

APPLICATIONS

For underwater applications inside suitable fittings.







art.	W	lm	K		Ø	L	 		
12PAR56CW26	26	1700	6000	120°	177	102	50791	20	
12PAR56CW35	35	2600	6000	120°	177	102	50807	20	
12PAR56CW70 (1)	70	6000	6000	120°	177	102	50814	20	
12PAR56CW70 (1)	70	6000	6000	120°	177	102	50814	20	

PAR56 LED COLOR CHANGER - 12VAC

TYPE

PAR56 white light emission or colore changer; for external and underwater applications.

CHARACTERISTICS

The lamp can be adjusted to 14 different colour settings. The lamp can be turned on and off from the lamp's normal on/off switch. Rapid on/off clicks can change the sequency. It is also possible to control the lamps via a receiver and a remote control.

For external and underwater applications inside suitable fittings. Do not install this lamp contact with stainless steel.

MATERIAL

Plastic and aluminum body. Equipped with a silicon gasket to ensure perfect adhesion to the watertight device.

APPLICATIONS

For swimmingpools, fountains and external applications. Max depth underwater: 1 m.

NB

Operating Voltage: 12VAC, 50Hz (electromagnetic transformer). Screw terminals.



UNDERWATER AND OUTDOOOR





OPERATION FROM THE ON/OFF SWITCH OR WITH RADIO CONTROLLER + RECEIVER

The radio remote control needs an externally positioned receiver (out of the water) to control the lamps.

art.	W		Ø	L	80119058		
12PAR56LED	20	2x15°	177	110	26215	6	

Receiver and remote control for LED PAR56

One remote control can activate only one receiver. Each receiver can control 4 lamps distributed on two parallel outputs.

If it is necessary to drive higher loads, it is necessary to insert a suitable contactor between the receiver and the remote control lamps. The maximum distance between the remote control and the receiver is 80-100 meters in free air conditions without obstructions.

The remote control works with a 3V CR2032 type lithium battery, provided.



art	80119058	
RCT00001	30410	1



art	L	L1	L2	80119058	E	
RCV00001	91	70	50	30427	1	



MR11

TYPE

Retrofit for MR11 halogen lamps.

CHARACTERISTICS

Unique design of the heat sink improves the efficiency of heat dissipation.

MATERIAL

Aluminium body.

NB

Do not use with dimmers.



2W = 20W





USAGE INFORMATION

Compatible with 12V AC output electromagnetic transformers and with drivers for LEDs and with constant current drivers. Do not use with dimmers. Do not use these items with electronic transformers for halogen lamps.

art.	W		lm	cd	K		Ø	L	80119058		
L1211W	2	GU4	140	360	3000	30°	35	36	39086	10	

Can be used with Duralamp LED power supplies: DELT15A-12 MAX 2 lamps DELT20A-12 MAX 4 lamps



MR16 - PAR16 VINTAGE

MR16 and PAR16: same material and shape of halogen lamps.

CHARACTERISTICS

High efficiency last generation sources.

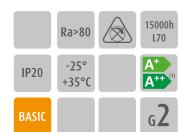
MATERIAL

Glass body.

NB

Do not use with dimmers.





USAGE INFORMATION

Compatible with 12V AC output electromagnetic transformers and with drivers for LEDs and with constant current drivers. Do not use with dimmers. Do not use these items with electronic transformers for halogen lamps.

art.	W		lm	cd	K		Ø	L	80119058		
L1215W (1)	5	GU5,3	440	780	3000	38°	50	48	49375	10	

Can be used with Duralamp LED power supplies: DELT15A-12 MAX 2 lamps DELT20A-12 MAX 3 lamps



art.	W		lm	cd	K		Ø	L	80119058		
L1214W	5	GU10	400	850	3000	38°	50	53	49344	10	
L1212NW	5	GU10	400	850	3000	30°	50	53	37884	10	



XSPOT

TYPE

New generation LED lamps with COB technology.

CHARACTERISTICS

Super spot lens for very concentrated, beams. High efficiency dichroic effect faceted PMMA refractor for concentrated, clean beams.

MATERIAL

Thermally conductive compartment for housing the electronic components: optimization of heat dissipation and greater safety for the user.

NB

12V

Can be used with a dimmer, see tables.







AC/DC											
art.	W		lm	cd	K		Ø	L	80119058		
272701-D	7,5	GU5,3	500	6360	2700	10°	50	48	61018	10	

Dimmable with magnetic TRIAC leading edge dimmers.

220-240V 50/60Hz											
art.	W		lm	cd	K		Ø	L	80119058		
272702-D ⁽¹⁾	7,5	GU10	500	6360	2700	10°	50	58	61025	10	

Dimmable with magnetic dimmers, TRIAC leading edge.



MULTI GU10

TYPE

New generation LED lamps with COB technology.

CHARACTERISTICSThe lens is specially designed to obtain directionality of light, a clean beam and lower glare effect.

MATERIAL

Thermally conductive compartment for housing the electronic components: optimization of heat dissipation and greater safety for the user.

NB

Do not use with dimmers.





art.	W		lm	cd	K		Ø	L	80119058		
28530SP	6	GU10	500	820	3000	38°	50	55	47807	10	
28540SP	6	GU10	507	830	4000	38°	50	55	47821	10	
28560SP	6	GU10	520	850	6000	38°	50	55	47845	10	
28830SP	9	GU10	870	950	3000	50°	50	55	47869	10	
28840SP	9	GU10	880	960	4000	50°	50	55	47883	10	
28860SP ⁽¹⁾	9	GU10	900	980	6000	50°	50	55	47906	10	



MULTI100 WIDE

TYPE

New generation LED lamps with SMD technology.

CHARACTERISTICSMatt diffusing cover; very wide light beam suitable for diffused lighting.

MATERIAL

Thermally conductive compartment for housing the electronic components: optimization of heat dissipation and greater safety for the user.

NB

Do not use with dimmers.





art.	W		lm	cd	K		Ø	L	80119058		
28527	5,5	GU10	440	170	3000	100°	50	55	36030	10	
28540	5,5	GU10	450	175	4000	100°	50	55	45759	10	
28560 ⁽¹⁾	5,5	GU10	460	170	6000	100°	50	55	36047	10	
28627	7	GU10	560	210	3000	100°	50	55	39093	10	
28640	7	GU10	570	215	4000	100°	50	55	45780	10	
28660	7	GU10	590	210	6000	100°	50	55	39109	10	
28727	8	GU10	650	300	3000	100°	50	55	43175	10	
28740	8	GU10	660	305	4000	100°	50	55	45810	10	
28760	8	GU10	680	315	6000	100°	50	55	43410	10	



SIRIUS-PWith recessed ring P65
ZKR65TG



SIRIUS-P

TYPE

MR16 lamp using high efficiency COB technology.

CHARACTERISTICS

A larger, new look reflector for better optical control.

MATERIAL

PLUS

Thermoconductive polymers.

NB

Do not use with dimmers.







A powerful lamp which allows replacement of a 75W halogen offering an energy saving of more than 92%.

Compatible with 12V AC output electromagnetic transformers and with constant voltage drivers for LEDs. Do not use this item with electronic transformers for halogen lamps.

art.	W		lm	cd	K		Ø	L	80119058		
39630P	6	GU5,3	510	725	3000	38°	50	52	47999	10	
39640P	6	GU5,3	520	750	4000	38°	50	52	48019	10	
39660P (1)	6	GU5,3	530	775	6000	38°	50	52	48033	10	

Can be used with Duralamp LED power supplies: DELT15A-12 MAX 2 lamps DELT50A-12 MAX 6 lamps



SIRIUS-P

TYPE

MR16 lamp using high efficiency COB technology.

CHARACTERISTICS

A larger, new look reflector for better optical control.

MATERIAL

Thermoconductive polymers.

NB

Do not use with dimmers.

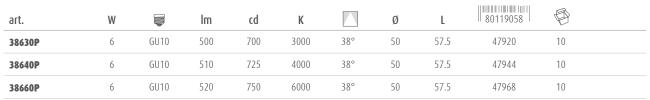




DIMMABILITY

38630PD is dimmable with TRIAC leading edge.







art.	W		lm	cd	K		Ø	L	 		
38630PD	6	GU10	500	700	3000	38°	50	57.5	48118	10	

Can be used with TRIAC leading edge dimmers. Dimmers' list on www.duralamp.it





art.	W		lm	cd	K		Ø	L	80119058		
28530SPHF	6	GU5,3	450	650	3000	38°	50	52	61421	10	
28530HF	6	GU5,3	440	500	3000	100°	50	52	60097	10	





MATRIX

TYPE

LED lamp using high efficiency last generation LED and SMD technology.

CHARACTERISTICS

Unique design of the heat sink improves the efficiency of heat dissipation.Polycarbonate optics with a diffused surface for a smooth effect.

MATERIAL

Aluminium body.

NB

Perfect for immediately replacing dichroic lamps where powered by an electromagnetic transformer.





PROJECT WARRANTY

The products range TOP benefit also of the guarantee on service life and performance.

The guarantee can be requested on individual projects and / or installations.

USAGE INFORMATION

Compatible with 12V AC output electromagnetic transformers and with drivers for LEDs.
Can be used with transformers for halogen lamps.



art.	W		lm	cd	K	PF		Ø	L	80119058		
PJ537D55	7,5	GU5,3	590	1092	3000	0,9	38°	50	50	34333	10	

Can be used with DALI, ZKCDA and ZKC1-10 controllers. Can be used with dimmers as indicated on the website.

220-240V 50/60Hz	50000h L70											
art.	W	-	lm	cd	K	PF		Ø	L	80119058		
PJ107NW	7,5	GU10	560	940	4000	0,92	38°	50	58	36429	10	

Can be used With TRIAC DIMMERS. Dimmers' list on www.duralamp.it



MATRIX CTA-DIM

TYPE

MR16 and PAR16 with CTA-DIM technology: the color temperature varies with the intensity of light.

CHARACTERISTICS

CTA-DIM technology perfectly emulates the color tones of halogens; when dimmed it gradually transforms a bright soft tone color, at its highest colour temperature, to a warm flame colour tone at its lowest temperature (2800K to 1800K CCT).

While dimming it keeps very high color rendering, from Ra98 when not dimmed to Ra85 at 1800K. Same dimensions of halogen lamps for a perfect replacement.

MATERIAL

Aluminum alloy body with unique thermal management design.





CTA-DIM by dimming the light intensity, CTA lamps also change the color temperature down to 1800K: a "very warm" light for particularly welcoming atmospheres.

DIMMABILITY

Dimming 100-0% with leading and trailing edge dimmers (see datasheet on the website).



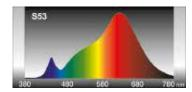


Matrix with 24° opening beam is available upon request.



art.	W		lm	cd	K	PF		Ø	L	80119058		
PJ107CTA*	7	GU10	380	580	1800/2800	0,9	38°	50	58	39901	10	





ZKRR RECESSABLE RING: ADJUSTABLE AND WITH OPTIONAL OPTICS

TYPE

Recessed orientable ring with interchangeable optional optics for MR16, PAR16 lamps and Module.

CHARACTERISTICS

The recessed ring, that allows an orientation of the source of 20°, can be fitted (snap on) with metal optics that can modify the lighting output by offering punctual or antiglare solutions.

MATERIALS

Body and optics in painted metal body.

MOUNTING

Equipped with springs for quick installation.








The possibility to easily change the beam usign the beam shapers, allows to obtain different effects with the same fixture: ideal in retail spaces.

The ZKRR ring mounts the lamp in a recessed position of 4 cm

art.		Photo	Ø	L	80119058		
ZKRR	Adjustable recessed ring - White color	A	90	53	44059	10	

To be completed with the wired lampholders code T053 and T010.



art.		Photo	Ø	Ø1	L	L1	80119058		
ZK001	Spot effect beam shaper	1	90	68,5	53	36,7	44066	10	
ZK002	Wide beam shaper	2	90	68,5	53	36,7	44073	10	
ZK003	Side beam shaper	3	90	68,5	53	36,7	44080	10	
ZK004	Wall washer	4	90	68,5	53	36,7	44097	10	





Ø 78 mm ± 2 mm

ZK RECESSABLE RINGS: FIXED IP65 AND ORIENTABLE IP20

TYPE

Recessed orientable ring with interchangeable optional optics for MR16, PAR16 lamps and Module. IP20 orientable version and IP65 fixed version.

CHARACTERISTICS

The same ring declined in two versions to fulfill different installation needs in the same environments. Ring for recessed installation of MR16 / PAR16 lamps complete with front screen.

MATERIALS

Painted metal body.

MOUNTING

Equipped with springs for quick installation.



IP65 ADJUSTABLE 30° IP20







art.		Ø/L1	L	80119058		
ZKRTB	Round white ring	90	33	36801	10	
ZKRTG	Round grey ring	90	33	36818	10	
ZKRQB	Square white ring	90	33	36825	10	
ZKRQG	Square gray ring	90	33	36832	10	



IP65

art.		Ø/L1	L	80119058		
ZKR65TB	IP65 Round white ring	90	33	36849	10	
ZKR65TG	IP65 Round gray ring	90	33	36856	10	
ZKR65QB	IP65 Square white ring	90	33	36863	10	
ZKR65QG	IP65 Square gray ring	90	33	36870	10	





Ø 72 mm \pm 2 mm



ZKR65TB



ZKR65TG





ZKR65QB

ZKR65QG

ZK RECESSABLE RING: IP20 FIXED

TYPE

Ring for recessed installation of MR16/PAR16 lamps, IP20.

CHARACTERISTICS

The spring type lamp holder allows this recessed mounting ring to be used with any type of lamp fitted with a front closure.

MATERIALS

White painted metal body.

MOUNTING

Equipped with springs for quick installation. To be completed with the wired lampholders code T053 and T010.

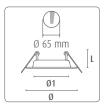


IP20





art.	Ø1	Ø	L	 		
ZKRTB2	51	78	26	61483	10	





Ø 65 mm ± 2 mm





art.		80119058		
T053	Kit lampholder GU5,3 + terminal block	34388	4	
art.		80119058		
T010	Kit lampholder GU10 + terminal block	34371	4	

MULTI-OPTIC RECESSED FIXTURE

TYPE

Rectangular recessed fixture for two adjustable GU10 lamps.

CHARACTERISTICS

Widely used in retail installations, it meets the needs of those who prefer a recessed ceiling luminaire for replaceable lamps.

It offers the advantage of multidirectionality and adjustability of the light beam from + 15 ° to -15 ° in the vertical plane. Houses PAR16 lamps. Max 30W.

MATERIALS

Body in black painted aluminum with silver color frame.

MOUNTING

Recessed with the special galvanized aluminum springs. Complete with GU10 lamp holder.







	art.	L1	L2	L3	8011905	
NEW	ZKR2-ST	107	202	110	935269	1







TUBOLED

DR111 - WF

TYPE

LED AR111.

CHARACTERISTICS

Reflector Effect: coverage of the light source makes these lamps similar to traditional halogen sources they are intended to replace.

MATERIAL

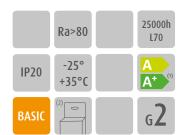
High reflectance metal reflector. Lightness is an important feature of this product: ideal for use on any type of ceiling or fitting.

APPLICATIONS

Professional directional lighting: ideal for use in shops and in areas where accent lighting is required.







*CAUTION

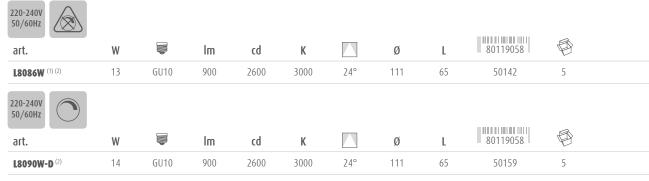
Item 08083 can only be used with an electronic transformer with AC 50/60Hz output.

USAGE INFORMATION

Compatible with 12V AC 50/60Hz output electromagnetic transformers. Do not use this item with electronic transformers for halogen lamps. Do not use with dimmers. Can be used with Duralamp's drivers for LED: maximum load should not exceed 55% of the rated power of the transformer.



art.	W		lm	cd	K		Ø	L	80119058		
08083*	13	G53	850	2000	3000	24°	111	65	44202	5	
L8085N	13	G53	1000	2300	4000	24°	111	65	50128	5	
L8084W	13	G53	950	7300	3000	12°	111	65	50135	5	



Can be used with TRIAC leading edge dimmers. Dimmers' list on www.duralamp.it





DR111 - SF

TYPE

LED AR111.

CHARACTERISTICS

The size of this lamp is exactly that of halogen lamps and therefore it can be easily used in the same appliances.

MATFRIA

High reflectance metal reflector. Thermoresistant plastic base and optics.

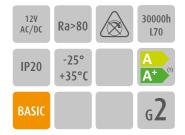
APPLICATIONS

Professional Directional Lighting: ideal for use in shops and in environments where accent lighting is required.









USAGE INFORMATION

Compatible with 12V AC output electromagnetic transformers. Do not use this item with electronic transformers for halogen lamps. Do not use with dimmers. Can be used with Duralamp's drivers for LED: maximum load should not exceed 55% of the rated power of the transformer.

art.	W	\$	lm	cd	K		Ø	L	80119058		
08072	15	G53	1200	2300	3000	30°	111	48	43861	50	
08073 ⁽¹⁾	15	G53	1250	2350	4000	30°	111	48	43878	50	

Can be used with Duralamp's drivers for LED DELT50A-12 MAX 2 lamps

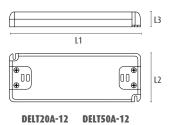




TRANSFORMERS CONSTANT VOLTAGE OUTPUT ELECTRONIC LED POWER SUPPLY

NOTE

It is advisable not to charge the driver more than 55% of its power in order to consider the in-rush current of LED lamps.







art.	W	Volt OUT	Volt IN	L1	L2	L3		80119058		
DELT20A-12	20	12V _{DC}	220-240V	154	50	22	59	34616	10	
DELT50A-12	50	12Vpc	220-240V	185	64	22	274	33343	10	





TRADITIONAL SOURCES

HALOGEN LAMPS

Low voltage and mains supply halogen lamps.

CHARACTERISTICS

Excellent colour rendering, low cost, wide diffusion and easy to use. In addition to energy classes that reflect the limitations of the technology used that is now totally replaceable by more efficient LED models.

NB

For the power supply see page 95



HP MR16 Ø51 - HP High Performance















art.	W	lm	K	cd			Ø	L		8011905	0	
01270HP	25	295	3000	994	36°	GU5,3	51	45	В	835958	20	
01266HP	35	520	3000	1687	36°	GU5,3	51	45	В	835965	20	
01269HP	50	717	3000	1869	36°	GU5,3	51	45	В	835972	20	













RI	r	Ш	N	(
art				

art.	W	lm	K		Ø	L	Ē	8011905	唇
1D1904CH	18	205	3000	G9	15	43	C	833435	10
1D1902CH	28	370	3000	G9	15	43	C	830144	10
1D1903CH	42	625	3000	G9	15	43	C	830182	10

HALOGEN LAMPS



LINEAR J - MULTISPIRE WELDED















art.	W	lm	K		Ø	L	Ţ	8011905	1
01974-ES	80	1380	3000	R7s-15	10	78	С	827731	25
01982-ES	80	1380	3000	R7s-15	10	118	C	828905	25
01975-ES	120	2220	3000	R7s-15	10	78	C	827748	25
01983-ES	120	2220	3000	R7s-15	10	118	C	828301	25
01976-ES	160	3085	3000	R7s-15	10	118	C	828295	25
01990-ES	160	3085	3000	R7s-15	10	78	C	833947	25
01977-ES	230	4650	3000	R7s-15	10	118	C	827755	25
01987-ES	400	8550	3000	R7s-15	10	118	C	827762	25



LINEAR J Standard













art.	W	lm	K		Ø	L	Ē	8011905	4
01988	1000	19100	3000	R7s-15	10	189	C	173425	25
01989	1500	29200	3000	R7s-15	10	254	C	173456	25

TRANSFORMER FOR 12V HALOGEN LAMPS

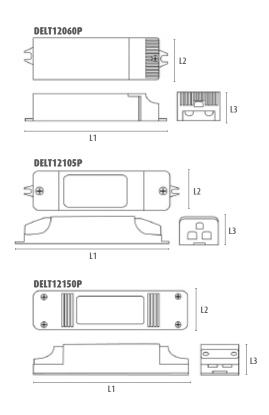
TYPE

Indipendent electronic Transformers for very low voltage halogen lamp: heat resistant polycarbonate body; protection against short circuit: electronic auto reset.

CHARACTERISTICS

Power factor: 0.99. Operating at 50-60Hz. Secondary: 11.5V. Efficiency: 95%. Working temperature: -17°C / 40°C. Dimming: this product is suitable for dimming with the trailing edge phase controdimmers. Cod DELT12060P is TÜV certificate. Fulfilled standards: EN 55015; EN 61000-3-2 EN 61000-3-3; EN 61347; EN61547

art.	W	Volt	Volt OUT	Volt IN	L1	L2	L3		8011905		
DELT12060P	20-60	230	11,5	230	107	33	23	65	826475	25	
DELT12105P	35-105	230	11,5	230	149	27	39	108	826451	25	
DELT12150P	50-150	220-240	11,5	220-240	180	46	36	230	826468	25	



INCANDESCENT LAMPS

TYPE

Incandescent lamps.

CHARACTERISTICS

The majority of incandescent lamps have been banned by European directives. Only a few remain such as special purpose lamps - for use under water, in refrigerators and ovens and very low voltage lamps.



PAR56 FOR SWIMMINGPOOL



1000h

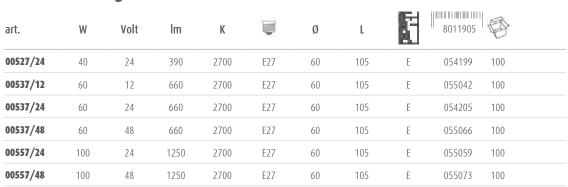
360°



Available also in LED version white white and Color Changer with remote control. * Special use lamp: use only inside suitable fittings. Max underwater depth: 1mt.



Extra low voltage GLS



INCANDESCENT LAMPS



Pygmy











art.	W	lm	K		Ø	L	E	8011905	4	
00120*	15	70	2700	E14	25	57	Е	018276	25	
00121**	15	80	2700	E14	25	57	Е	022082	25	

^{*} Special use lamp, for ovens 300°.
* * Special use lamp, for refrigerators.



olar











I	U	b	0
a	rt.		

art.	W	lm	K		Ø	L		8011905	4
00108	11	58	2700	E14	17	55	Е	030148	25
00127	15	80	2700	B15d	17	57	Е	819316	10

Special use lamp, for sewing machine.



Tubolare











art.	W	lm	K		Ø	L		8011905	图	
1DTC40FC*	40	280	2700	F14	25	85	F	040130	25	

^{*} Special use lamp, for ovens 300°.

TYPF

Compact, circular and linear fluorescent lamps.

CHARACTERISTICS

The best fluorescent and triphosphorous powders for maximum light colour control and light emission over time, good colour rendering and the excellent luminous efficiency. A wide reliable range for installation in professional contexts such and home environments.



DURALUX S

	-71									
art.	W	lm	K	Ra		Ø	L	Ē	8011905	
02007	9	600	2700	>80	G23	34	167	А	051945	50
02008	11	900	2700	>80	G23	34	237	А	051952	50
02002	9	600	3000	>80	G23	34	167	А	190538	50
02003	9	600	4000	>80	G23	34	167	А	190521	50
02004	11	900	3000	>80	G23	34	237	А	190569	50
02005	11	900	4000	>80	G23	34	237	А	190552	50
02065	9	600	6000	>80	G23	34	167	А	801212	50
02066	11	900	6000	>80	G23	34	237	А	801229	50

Base: G23 - 2 Pins with built-in starter - Ra>80 Available also in LED version.











DURALUX D

art.	W	lm	K	Ra		Ø	L		8011905	1
02018	18	1200	2700	>80	G24d-2	40	153	В	051969	50
02019	26	1720	2700	>80	G24d-3	40	172	В	051976	50
02014	18	1200	3000	>80	G24d-2	40	153	В	190651	50
02016	26	1720	3000	>80	G24d-3	40	172	В	190682	50
02013	13	900	4000	>80	G24d-1	40	138	А	190613	50
02015	18	1200	4000	>80	G24d-2	40	153	В	190644	50
02017	26	1720	4000	>80	G24d-3	40	172	В	190675	50
02069	18	1200	6000	>80	G24d-2	40	153	В	801250	50
02070	26	1620	6000	>80	G24d-3	40	172	В	801267	50

Base G24d - 2 Pins with built-in starter - Ra>80



DURALUX D/E









art.	W	lm	K	Ra		Ø	L	5	8011905	0
02024	18	1200	3000	>80	G24q-2	40	146	А	190774	50
02026	26	1720	3000	>80	G24q-3	40	165	Α	190804	50
02025	18	1200	4000	>80	G24q-2	40	146	А	190767	50
02027	26	1720	4000	>80	G24q-3	40	165	А	190798	50
02073	18	1200	6000	>80	G24q-2	40	146	Α	801304	50
02074	26	1620	6000	>80	G24q-3	40	165	В	006532	50

Base G24q - 4 Pins - Ra>80



DURALUX T



art.	W	lm	K	Ra		Ø	L		8011905	
1D079783	18	1200	3000	>80	GX24d-2	49	123	В	806392 10	
1D077483	26	1800	3000	>80	GX24d-3	49	138	А	806446 10	
1D079784	18	1200	4000	>80	GX24d-2	49	123	В	806408 10	
1D077484	26	1800	4000	>80	GX24d-3	49	138	А	806453 10	

Base: GX24d - 2 Pins with built-in starter - Ra>80 - Suitable for electromagnetic ballast



DURALUX T/E









art.	W	lm	K	
1D079883	18	1200	3000	

art.	W	lm	K	Ra		Ø	L	Ē	8011905	0
1D079883	18	1200	3000	>80	GX24q-2	49	116	А	806415	10
1D080083	26	1800	3000	>80	GX24q-3	49	131	А	806460	10
1D080183	32	2400	3000	>80	GX24q-3	49	147	А	806484	10
1D080383	42	3200	3000	>80	GX24q-4	49	168	А	806507	10
1D079884	18	1200	4000	>80	GX24q-2	49	116	А	806439	10
1D080084	26	1800	4000	>80	GX24q-3	49	131	А	806477	10
1D080184	32	2400	4000	>80	GX24q-3	49	147	А	806491	10
1D080384	42	3200	4000	>80	GX24q-4	49	168	А	806514	10

Base: GX24q - 4 Pins - Ra>80 - Suitable for electronic ballast





art.	W	lm	K	Ra		Ø	L		8011905	1	
1D1018K3	18	1200	3000	>80	2G11	43	228	А	041564	10	
1D1024K3	24	1800	3000	>80	2G11	43	320	Α	041519	10	
1D1036K3	36	2900	3000	>80	2G11	43	415	А	041526	10	
1D1018K4	18	1200	4000	>80	2G11	43	228	Α	041571	10	
1D1024K4	24	1800	4000	>80	2G11	43	320	А	041588	10	
1D1036K4	36	2900	4000	>80	2G11	43	415	А	041595	10	

Base: 2G11 - 4 Pins - Ra>80 - Suitable for electromagnetic or electronic ballast.

DURALUX L/E



art.	W	lm	K	Ra		Ø	L	Ē	8011905	
1D0777K3	55	4650	3000	>80	2G11	43	542	А	041618 10	
1D0777K4	55	4650	4000	>80	2G11	43	542	А	041632 10	

Base: 2G11 - 4 Pins - Ra>80 - Suitable for electronic ballast



DURAFLY



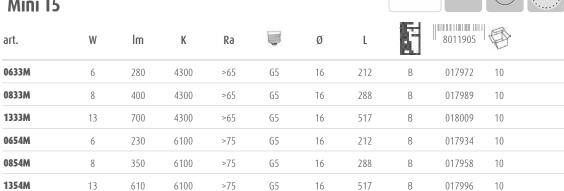
10000h

W	lm	K	Ra		L	Н		8011905	•
10	650	2700	>80	GR10q	90		А	048440 20)
16	1060	2700	>80	GR10q	132	135	А	046590 20)
16	1060	2700	>80	GR8	132	135	В	046583 20)
21	1350	2700	>80	GR10q	132	135	А	046651 20)
28	2050	2700	>80	GR10q	200	200	А	046682 20)
10	650	4000	>80	GR10q	90	90	Α	048457 20)
16	1060	4000	>80	GR10q	132	135	А	046613 20)
16	1060	4000	>80	GR8	132	135	В	046606 20)
21	1350	4000	>80	GR10q	132	135	А	046675 20)
28	2050	4000	>80	GR10q	200	200	А	046699 20)
38	2700	4000	>80	GR10q	200	200	А	046712 10)
	10 16 16 21 28 10 16 16 21 28	10 650 16 1060 16 1060 21 1350 28 2050 10 650 16 1060 21 1350 28 2050	10 650 2700 16 1060 2700 16 1060 2700 21 1350 2700 28 2050 2700 10 650 4000 16 1060 4000 16 1060 4000 21 1350 4000 28 2050 4000	10 650 2700 >80 16 1060 2700 >80 16 1060 2700 >80 21 1350 2700 >80 28 2050 2700 >80 10 650 4000 >80 16 1060 4000 >80 16 1060 4000 >80 21 1350 4000 >80 28 2050 4000 >80	10 650 2700 >80 GR10q 16 1060 2700 >80 GR10q 16 1060 2700 >80 GR8 21 1350 2700 >80 GR10q 28 2050 2700 >80 GR10q 10 650 4000 >80 GR10q 16 1060 4000 >80 GR10q 16 1060 4000 >80 GR8 21 1350 4000 >80 GR10q 28 2050 4000 >80 GR10q	10 650 2700 >80 GR10q 90 16 1060 2700 >80 GR10q 132 16 1060 2700 >80 GR8 132 21 1350 2700 >80 GR10q 132 28 2050 2700 >80 GR10q 200 10 650 4000 >80 GR10q 90 16 1060 4000 >80 GR10q 132 16 1060 4000 >80 GR8 132 21 1350 4000 >80 GR10q 132 28 2050 4000 >80 GR10q 200	10 650 2700 >80 GR10q 90 16 1060 2700 >80 GR10q 132 135 16 1060 2700 >80 GR8 132 135 21 1350 2700 >80 GR10q 132 135 28 2050 2700 >80 GR10q 200 200 10 650 4000 >80 GR10q 90 90 16 1060 4000 >80 GR10q 132 135 16 1060 4000 >80 GR8 132 135 21 1350 4000 >80 GR10q 132 135 21 1350 4000 >80 GR10q 200 200	10 650 2700 >80 GR10q 90 A 16 1060 2700 >80 GR10q 132 135 A 16 1060 2700 >80 GR8 132 135 B 21 1350 2700 >80 GR10q 132 135 A 28 2050 2700 >80 GR10q 200 200 A 10 650 4000 >80 GR10q 90 90 A 16 1060 4000 >80 GR10q 132 135 A 16 1060 4000 >80 GR8 132 135 B 21 1350 4000 >80 GR10q 132 135 A 28 2050 4000 >80 GR10q 200 200 A	10 650 2700 >80 GR10q 90 A 048440 20 16 1060 2700 >80 GR10q 132 135 A 046590 20 16 1060 2700 >80 GR8 132 135 B 046583 20 21 1350 2700 >80 GR10q 132 135 A 046651 20 28 2050 2700 >80 GR10q 200 200 A 046682 20 10 650 4000 >80 GR10q 90 90 A 048457 20 16 1060 4000 >80 GR10q 132 135 A 046613 20 16 1060 4000 >80 GR8 132 135 B 046606 20 21 1350 4000 >80 GR10q 132 135 A 046675 20 28 2050 4000 >80 GR10q 200 200 <td< th=""></td<>

DURAFLY lamps are all available in blister pack only.
GR10q socket, 4 pin versions: can be used with light dimmers if equipped with suitable electronic ballast.



Mini T5



Can be used with light dimmers if equipped with special electronic ballast.



T9 Triphosphor Circular



art.	W	lm	K	Ra		Ø	L	A.	8011905	1	
2284T	22	1435	4100	>80	G10q	208	29	А	818142	12	
3284T	32	2415	4100	>80	G10q	300	29	А	818166	12	
4084T	40	3160	4100	>80	G10q	400	29	А	818180	12	
2286T	22	1360	6500	>80	G10q	208	29	Α	818159	12	
3286T	32	2245	6500	>80	G10q	300	29	А	818173	12	
4086T	40	2950	6500	>80	G10q	400	29	А	818197	12	

29 mm. - Base 4 pin G10q

T9 Triphosphor Circular DOUBLE PACK











art.	K	Ra		8011905	图
3222/84 set	4100	>80	G10q	828721	12
3222/86 set	6500	>80	G10q	828738	12

Triphosphor T8









art.	W	lm	K	Ra		Ø	L		8011905	P
1883T	18	1350	3000	>80	G13	26	590	А	018047	25
3683T	36	3350	3000	>80	G13	26	1200	А	018085	25
5883T	58	5200	3000	>80	G13	26	1500	А	018122	25
1584T	15	1050	4000	>80	G13	26	438	А	829872	25
1884T	18	1350	4000	>80	G13	26	590	А	018030	25
3084T	30	2400	4000	>80	G13	26	895	А	818135	25
3684T	36	3350	4000	>80	G13	26	1200	А	018078	25
5884T	58	5200	4000	>80	G13	26	1500	А	018115	25
1586T	15	1050	6500	>80	G13	26	438	А	828356	25
1886T	18	1300	6500	>80	G13	26	590	А	018023	25
3086T	30	2400	6500	>80	G13	26	895	А	818128	25
3686T	36	3250	6500	>80	G13	26	1200	А	018061	25
5886T	58	5000	6500	>80	G13	26	1500	А	018108	25

Ø 26 mm. - Base: G13 Available also in LED version.

DFH Triphosphor T5

art.	W	lm	K	Ra		Ø	L	Ē	8011905	P
1483FH	14	1230	3000	>80	G5	16	549	A+	322847	25
2183FH	21	1910	3000	>80	G5	16	849	A+	322878	25
2883FH	28	2640	3000	>80	G5	16	1149	A+	322908	25
3583FH	35	3320	3000	>80	G5	16	1449	A+	322939	25
1484FH	14	1230	4000	>80	G5	16	549	A+	322830	25
2184FH	21	1910	4000	>80	G5	16	849	A+	322861	25
2884FH	28	2640	4000	>80	G5	16	1149	A+	322892	25
3584FH	35	3320	4000	>80	G5	16	1449	A+	322922	25

24000h

DFQ Triphosphor T5

art.	W	lm	K	Ra		Ø	L		8011905	•
4983FQ	49	4320	3000	>80	G5	16	1449	A+	823153 25	
4984FQ	49	4320	4000	>80	G5	16	1449	A+	823856 25	

Ø 16 mm. - Base: G5 - For electronic ballast

 $[\]emptyset$ 16 mm. - Base: G5 - For electronic ballast



STARTER



art.			W	Ø	L	8011905	
AST-480	220 ÷ 240V		4 ÷ 65	20	37	810696 250	
AST-480S	220 ÷ 240V		4 ÷ 65	20	37	805258 250	
AST-422S	110 ÷ 130V	220 ÷ 240V	4 ÷ 22	20	37	805241 250	

With capacitor

Table of use

		FOR LINEAR LAMPS										FOR DURALUX L	
art	Connection 230V	W	W	W	W	W	W	W	W	W	W	W	
		4	10	15	18	22	30	38	36	58	18	36	
		6	13	16	20		32		40	65	24		
		8											
AST-480S SUPER	single	•	•	•	•	•	•	•	•	•	•	•	
AST-480 Standard	single	•	•	•	•	•	•	•	•	•			
AST-422S Series*	in series	•		•	•	•							

*Also for 110-130V single circuit

DISCHARGE LAMPS

TYPE

Discharge lamps.

CHARACTERISTICS

Product reliability: this is what the entire range of Duralamp discharge lamps has in common. Used in technical and professional installations where relamping is often difficult, discharge lamps must be lamps you can depend upon.

NB

The HYPERCOLOR range with ceramic burners: excellent control of colour uniformity, colour rendering and colour stability over time.



HyperColor G12 - Ceramic burner

art.	W	lm	K	Ra		Ø	L	E	8011905	1	
DU-01122	35	3400	3000	>84	G12	30	100	A+	826598	12	
DU-01123	70	6200	3000	>80	G12	30	100	A+	826604	12	
DU-01125	70	6300	4200	>90	G12	30	100	A+	826611	12	
DU-01124*	150	14000	3000	>80	G12	30	105	A+	826628	12	

Working with external ballast and ignitor - European production * Lifetime: 12000 hours



HyperColor G8,5 - Ceramic burner

		•									
art.	W	lm	K	Ra		Ø	L		8011905	图	
DU-01128*	35	3400	3000	>84	G8,5	14,5	85	A+	826574	12	
DU-01129*	70	6200	3000	>80	G8,5	14,5	85	A+	356301	12	

Working with external ballast and ignitor - European production

Lifetime: 15000 hours



HDI-TS - Metal halide

1101 13	Micto	1 110110									
art.	W	lm	K	Ra		Ø	L	Ī	8011905	4	
1D001100	70	5500	3000/WDL	>65	RX7s	23	121	А	041687	10	
1D001110	70	5500	4200/NDL	>65	RX7s	23	121	А	041700	10	
1D001101	150	12700	4200/NDL	>65	RX7s	26	138	А	041717	10	
1D001111	150	12700	3000/WDL	>65	RX7s	26	138	А	041694	10	

DISCHARGE LAMPS



HDI-T G12 - Metal halide









art.	W	lm	K	Ra		Ø	L		8011905	图	
1D120NDL	70	5000	4200/NDL	>65	G12	30	100	А	041786	12	
1D120WDL	70	5000	3000/WDL	>65	G12	30	100	А	041762	12	
1D121NDL	150	12000	4200/NDL	>65	G12	30	105	А	041793	12	
1D121WDL	150	12000	3000/WDL	>65	G12	30	105	А	041779	12	

Clear tubular, working with external ballast and ignitor



HDI-T E40 - Metal halide









art.	W	lm	K	Ra		Ø	L	E	8011905	图	
1D139NDL*	400	34000	4200/NDL	>65	E40	63	280	А	041854	12	

Clear tubular, working with external ballast and ignitor * Compatible also with 750 - 1000V ignitor.



HDI-E/C Metal halide











art.	W	lm	К	Ra		Ø	L		8011905	图	
1D134NDL	100	8000	4200/NDL	>65	E27	58	145	А	042004	12	
1D135NDL	150	12500	4200/NDL	>65	E27	58	145	А	042011	12	

Clear Elliptical, working with ballast and external ignitor

DISCHARGE LAMPS



HDS - High Pressure sodium - Tubolar



art.	W	lm	K	Ra		Ø	L	T	8011905	1	
1DSD070T	70	6500	2000	>20	E27	39	155	A+	042257	12	
1DSD100T	100	10000	2000	>20	E27	39	160	A+	805562	20	
1DSD100TT	100	10000	2000	>20	E40	47	211	A+	812133	20	
1DSD150T	150	16500	2000	>20	E40	46	211	A+	042264	12	
1DSD250T	250	31250	2000	>20	E40	47	255	A+	042271	12	
1DSD400T	400	54000	2000	>20	E40	47	285	A+	042288	12	

Clear tubular, working with external ballast and ignitor



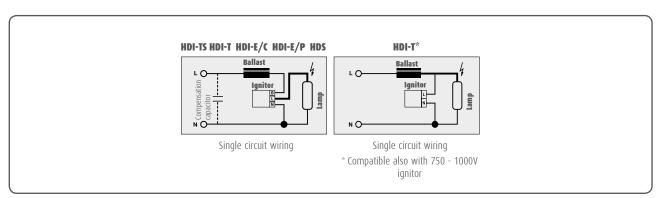
HDS - High Pressure sodium - Elliptical

- Ø		
QI.	24000h	360°

art.	W	lm	K	Ra		Ø	L		8011905	1	
1DSD070E	70	6400	2000	>20	E27	55	148	A+	042295	12	
1DSD100E	100	9500	2000	>20	E27	62	155	A+	809188	20	
1DSD150E	150	16300	2000	>20	E40	90	211	A+	042301	12	
1DSD400E	400	52000	2000	>20	E40	122	275	A+	045463	12	

Powdered Elliptical, working with ballast and external ignitor

Wiring diagram fror discharge lamps



TECHNICAL DATA

PRODUCT CATEGORY KEY

BASIC	Ideal products for markets of consumers who desire a LED product and are seeking the most convenient solution in terms of its cost.
PLUS	Articles with outstanding performance and the best quality-price ratio, the best solution for the majority of applications.
PRO	Products for specific applications and top-level features, especially appreciable by industry professionals.
ТОР	High quality products dedicated to specifiers. They enjoy the PROJECT GUARANTEE: performance and durability guaranteed on design specifications.
PROJECT	The articles identified as PROJECT are high-tech articles. Stock is often limited to a few demonstration items and production is activated for specific projects and quantities.

LED WARRANTY SPECIFICATIONS KEY Warranties on all LED fixtures and LED lamps:

G2	Up to 2 years (4000h/year)*	*4000h = 11h a day x 365 days. Without limitations on the duration of use for the first year, provided the observance of the installation conditions.
G 3	Up to 3 years (4000h/year)*	*4000h = 11h a day x 365 days. Without limitations on the duration of use for the first year, provided the observance of the installation conditions.
64 G	Full Guarantee 4 years (24h/24h)	h24, provides Total Warranty! The winning element for great projects.
h24 G 5	Full Guarantee 5 years (24h/24h)	h24, Total Warranty up to 5 years use!

The specific guarantee that each item enjoys is clearly indicated in the catalog and is subject to compliance to the limitations of use. For details, refer to www.duralamp.it or contact the sales force.

KEY

TABLE PAGES KEY

W	Rated watts for lamps or fixtures
V	Lamp or fixture voltage
lm	Lumen: unit of measurement of the flux emitted by a lamp or fixture. In the case of DURALAMP'S fixtures it indicates the real emission of the fixture in stable conditions. This data is the same used in the photometrics for lighting calculations.
К	K= Kelvin colour temperature indicated in Kelvin.
COLOUR NM	Colour in nanometres, unit of spatial measurement of wavelengths of visible/invisible radiation.
	Lamp cap
PF	Power Factor
	Beam opening
Ø/L1/L2/L3	Diameter and other dimensions expressed in mm except where otherwise indicated.
	Weight of single item article in grams (except where otherwise indicated)
	Minimum packaging: complying with packaging quantities when ordering speeds orders and ensures greater safety of goods.
	Class I Fixture- Fixture with protective earthing
	Class II Fixture – Fixture with double insulation, no earthing required
	Class III Fixture – Low voltage fixture, no earthing required
	Can be used in the open air, in open fixtures and without protective glass
	Only use in fixtures fitted with protective glass
STOP	Elimination of UV rays.
	Do not cover with insulating material
	Can be used with a dimmer. A list of compatible dimmers is found in individual product files on the web site.
	Not to be used with a dimmer.
(360°)	Adjustable
UGRXX	UGRxx: Indicates the degree of glare: the lower the number, the lower the glare
Ra>XX	Colour Rendering Index
XX000h	Operating life in hours indicated as L70 or L50, always measured at 25° room temperature AT. The lifespan is modified substantially with a rise in temperature.

LX0

Operating life of a LED fixture or lamp maintaining the indicated flux: L70= 70% flux; L50= 50% flux.

IK08

IK Code, International Protection Marking, classifies and rates the degree of protection for light fixtures against external mechanical impact.

IK01 0,15 Joule

IK02 0,20 Joule

IK03 0,35 Joule

IK04 0,5 Joule

IK05 0,7 Joule

IK06 1,00 Joule

IK07 2,00 Joule

IK08 5,00 Joule

IK09 10,00 Joule

IK10 20,00 Joule

IPXX

IP Code, International Protection Marking, classifies and rates the degree of protection for light fixtures against the intrusion of solid particles (first number) and water (second number).

IP20 protected against solid objects up to \emptyset 12 mm.

IP23 protected against solid objects up to Ø 12 mm and sprays of water.

IP40 protected against solid objects over Ø 1 mm.

IP43 protected against solid objects over Ø 1 mm and sprays of water.

IP44 protected against solid objects over Ø 1 mm and splashed water.

IP54 protected against dust and splashed water.

IP55 protected against dust and low pressure jets of water.

IP65 Totally protected against dust and low pressure jets of water.

IP66 Totally protected against dust and strong jets of water.

IP67 Totally protected against dust and temporary immersion.

IP68 Totally protected against dust and immersion in water (with an indication of the permitted depth in metres).

IPVI IPVO

IP rating of the internal housing side (VI) and Optic side IP rating (VO)

All measurements are expressed in mm except where expressly indicated.



Available on order: the message "Available on order" often appears in the catalogue. We've added it to offer our customers the broadest choice option. Careful though: if an article is available "on order", it means that it is not readily available in stock and only minimum quantities are available for purchase. We therefore recommend that you contact sales for further details.







CERTIFIED QUALITY

All Duralamp products are CE marked, ie they comply with all applicable European Directives. The UL mark is issued after certification of the product by third parties such as UL, an independent, non-governmental and non-profit organisation whose mission is to ensure that products conform to standards set by ANSI, the American National Standards Institute. UL certification is therefore a Quality and Safety mark and is required for products to be used in the United States and countries that make reference to the same standards.

The EAC mark is the Euroasian Conformity mark required for exporting products to the Customs Union of Russia, Belarus, Armenia, Kazakhstan, Kyrgyzstan. It is comparable to the CE mark and refers to the declaration of compliancy to the technical standards required by the Eurasian Customs Union.

CERTIFIED COMPANY



Targetti operate under ISO 9001, an international reference standard for quality management of all company processes.

TECHNICAL ANALYSIS

lm

FLUX AND EFFICIENCY

Luminous Flux and Efficiency represent the key information for the evaluation of the performance of a product. What do they represent exactly? Luminous flux represents the emission of the LED source, that is the total amount of light produced by the light source. Efficiency represents the ration between the emission and the power absorbed by the source, that is the total amount of emitted light divided per the energy consumed by the LED source. Nowadays there is not a sole way of publishing these data, each company on the market makes its own choice. This means that catalogues of different companies publish different kinds of information, ranging from the data declared by LED producers to values referable to the LED source in peculiar conditions, but also to values that take into account the "loss" due to reflectors, lenses, drivers and so onln general, the most reliable data is the value measured on the fixtue in its effective usage conditions. In order to let our customers have a clearer idea of the declared data, Duralamp specifies for each LED fixte both its effective flux/efficiencvalues and the values directly referable to the source, as declared by the producer. The purpose of this methodic choice is to simplify the understanding of the data, and, consequently, to provide our customer the immediate possibility of comparison among Duralamp lighting fixtues and those by other brands. The rapid technical progress of LED sources results in continuous changes in terms of luminous flux and, consequently, efficacy. The information provided by the catalogue should therefore be referred to the date of publication - for regularly updated information please visit the site web.

L70

LED LIFESPAN

L80B10

LED lamps, unlike traditional lamps do not suddenly stop working but gradually decrease their initial flow unless there are defects or electric shocks. A LED lamp is considered to be no longer functioning it reaches 70% of their initial flow (L70). Life tests are performed following standard IES LM-80. The life span of LED lamps is strongly influenced by the lamps operating temperature once they are installed in fixtures. Duralamp fixtures are designed to have a very low LED operating temperature to ensure the lamps have a very long lifespan.

According to the IEC / PAS 62717 standard, the useful life of a LED can be defined with an additional parameter, for example 50'000h L80B10, meaning the period of time (50'000h) in which 10% (B10) of the LED products of the same type has gradually fallen below 80% of the initial nominal flux.

Tc

TEMPERATURE AND PERFORMANCE

The working temperature of a LED source has a significant effect on its useful life, maintenance of luminous flux and efficiency. Correct temperature management, i.e. thermal management of the power in use is a crucial factor in ensuring the performance and reliability of products.

The main characteristic to determine reliability of a product and consistency of performance is measuring the junction temperature (Tj), that can be measured indirectly as luminous flux and the useful life are linked to this parameter. Tj values between 60°C and 90°C allow you to have products with high reliability, performance and estimated lifespans that adhere to market demands. Careful attention must be paid when reading the declared data given that LED manufacturers provide data on the flux at a temperature of Tj 25°C, a condition that is not physically possible for normal use where the LED source is turned on and tested in a fraction of a second and does not produce any heat. Duralamp products are measured and characterised for thermal stability to provide real data on everyday use for the catalogue and users. Well-designed fixtures that ensure proper dissipation also ensure constant flow, colour and spectrum parameters as well as reliability and durability in the declared lifespan.



COLOUR CONSISTENCY

LED lamps have extensive production tolerances in relation to chromaticity. For years Duralamp has only used lamps with colour consistency that is measured using the MacAdam Ellipse system. This allows for absolute repeatability of the colour characteristics compared to the binning based system. LED lamps used by Duralamp are at least 3-steps of MacAdam (3SDCM).

Ra

COLOR RENDERING INDEX CRI or Ra

The colour rendering index CRI indicates the ability of a light source to reveal colours faithfully. Lighting a coloured object with two sources with different CRI will reveal different colours depending on the source used. It is important not to confuse the CRI with data relating to the colour temperature of a source (expressed in K); two sources with the same colour temperature can have different colour rendering indexes. The CRI strongly influences the efficiency of a LED source and many times lighting designers have to choose between the quality and quantity of light.

The LED sources that are fitted in products in the Duralamp collection normally have a colour rendering index that reaches CRI 85. In some case there are also sources with a high colour rendering index (CRI>95).

TM30

New TM30 Standard - a more precise color definition

It is evident that a single index is not sufficient to completely characterize the color rendering of a source.

The TM-30 is the method by which we group together well-known evaluation systems, organized in a systematic way, with the introduction of two other different indexes, the Fidelity Index Rf (which indicates the fidelity of color rendering) and the Gamut Index Rg (used to evaluate the increase or decrease in saturation), in turn accompanied by a form of graphic representation.

Furthermore the method evaluates the illuminant on 99 samples (CES) that reflect the colors of the leaves, flowers, skin tones, paintings, etc. so as to extend our ability to establish its specific rendering.

UGR

UGR (Unified Glare Rating) is a unified factor in the international field developed by the CIE (International Commission on Illumination) to evaluate direct discomfort glare due to the use of lighting products. In the European Standard relating to indoor workplaces UNI EN 12464-1, the UGR varies from a minimum value of 10 (no glare) to a maximum value of 30 (considerable glare). The lower the value the lower the glare. The UGR value needs to be calculated because it takes into account the size and characteristics of the environment, the background luminance (ceiling, wall, etc), the luminance of light fixtures and the position of the latter in relation to the observation point.

UGR classification applications

- <13 imperceptible
- -16 perceptible technical drawings
- -19 perceptible reading, writing, schools, offices, working on a pc
- -22 perceptible industry and crafts
- -25 uncomfortable raw industrial jobs
- -28 uncomfortable railway tracks, warehouses
- >28 intolerable

PHOTOMETRICS KEY

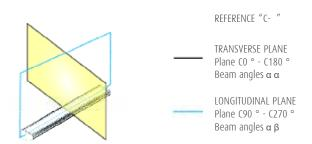
Photometric measurements were taken at the Duralamp Photometric Laboratory. These measurements are performed at a room temperature equal to 25±1 °C as required by UNI EN 13032-1 - Light and lighting - Measurement and presentation of photometric data of lamps and luminaries - Part 1.

The photometric values quoted are dependent on the optical system to which they relate, and from the light source used. In order to improve its production, the Company reserves the right to change these optical systems and consequently relative photometric data without notice.

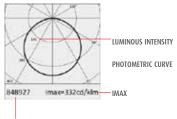
For ease of use, the photometric curve present within this catalogue is shown and explained below.

On the web site www.duralamp.it the special section "INFO TECH /Eulumdat" provides all the photometric data in ldt. format that is also given on every product datasheet.

The photometric curves shown in this catalogue are compiled according to the "C-" international reference system, where the CO-C180 plane is perpendicular to the fixtues and the C90-C270 plane is parallel to the fixtues, as depicted in the figue. For symmetrical and rotationally symmetric fixtues therefore, a single curve is used.



POLAR DYAGRAM



1	1		PHOTOMETRIC CURVI
848927	mae=3320	d/klm	IMAX
PHOTOMETRIC (ODE: these	are the	

last 6 digits of the item's barcode

4000K R	a90 —	KELVIN - IRC/Ra
Fixture Power	12W -	FIXTURE POWER
Source Flux	1180lm -	LED FLUX
Fixture Flux	1180lm -	FIXTURE FLUX
Efficacy	98lm/W-	EFFICACY
Imax	391cd -	IMAX

H(m)	D(m)	Emax(lx)	
	118*-		— BEAM ANGLE
1	3.31	391	DISTANCE FROM THE PLAN (m)
2	6.61	98	
3	9.92 -	43	Ø LUMINOUS CONE (m)
4	13.23	24	, ,
5	16.53	16 -	MAX ILLUMINATION (lx)
			MAX ILLUMINATION (IX)

All Duralamp luminaires have integrated LED sources that cannot be separated: therefore the source flux and the luminaire flux show the same value.

PHOTOMETRICS

05U402405IN

DURASTRIP SELECT

7	180	4000	K	H(m)	D(m)	Emax(b)
/		Ra90)		116	
100		Fixture Power	5W	1	3.20	189
V	1 1/	Source Flux	560lm	2	6.39	47
126		Fixture Flux	560lm	3	9.59	21
4	N. A.	Efficacy	112lm/W	4	12.78	12
849054	lmax=337cd/klm	imax	189cd	5	15.98	8

05U402412IN

183	110	27008	9	H(m)	D(m)	Emax(b)
		Ra90			116	
1300	XI.	Fixture Power	12W	1	3.18	373
\mathcal{M}	1/	Source Flux	1098im	2	6.36	93
120		Fixture Flux	1098im	3	9.54	41
io/	N.	Efficacy	92lm/W	4	12.71	23
849009 In	nax=339cd/klm	lmax	373cd	5	15.89	15

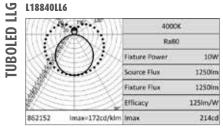
05U402424IN

1	100	40008		H(m)	D(m)	Emax(b)
1		Ra90			118"	
100		Fixture Power	24W	1	3.31	746
M		Source Flux	2250im	2	6.61	187
2300		Fixture Flux	2250/m	3	9.92	83
2	— ×	Efficacy	94lm/W	4	13.23	47
848927	lmax=332cd/klm	Imax	746cd	5	16.53	30

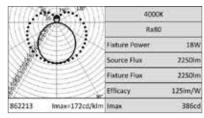
07U40HVE12



L18840LL6



L36840LL6



L58840LL6

30.0	4000	K
	RaBO	1
	Fixture Power	20W
	Source Flux	2750lm
	Fixture Flux	2750lm
	Efficacy	137im/W
862275 Imax=172cd/klm	Imax	472cd

L3040HP

DECO LED HIGH POWER



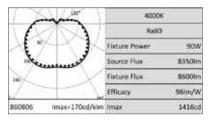
L4040HP

	4000K		H(m)	D(m)	Emax(b)
	Ra80			157*	
XXX	Fixture Power	40W	1	10.04	659
in I	Source Flux	3850lm	2	20.08	165
	Fixture Flux	3850(m)	3	30.12	73
	Efficacy	96lm/W	4	40.16	41
843502 lmax=175cd/klm	lmax	673cd	5	50.20	26

L5040HP2

7	40008	4	H(m)	D(m)	Emax(lx)
	Ra80			159*	
X(100)	Fixture Power	SOW	1	10.59	865
333	Source Flux	4650lm	2	21.18	216
100	Fixture Flux	4650lm	3	31.78	96
	Efficacy	93lm/W	4	42.37	54
860790 Imax=195cd/klm	lmax	906cd	5	52.96	35

L9040HP2



L2971N

R75 330°

199	340	2700	κ .
X. 19		RaSC)
1:		Fixture Power	8W
1		Source Flux	1055im
100		Fixture Flux	1055/m
Z	100	Efficacy	129lm/W
	lmax=110cd/klm	lmax	117cd

L2972N

199	1947	2700K	
14.5		RaSC)
10		Fixture Power	12W
130	ANI!	Source Flux	1520lm
150		Fixture Flux	1520/m
1	100	Efficacy	132im/W
88	lmax=110cd/klm	lmax	168cd

L2973N

150	341	4000	K
1	· · · ·	RaBO)
1 14		Fixture Power	15W
1	A.	Source Flux	2000lm
100		Fixture Flux	2000lm
1	12	Efficacy	138/m/W
	imax=110cd/kim	Imax	221cd

272701-D

701	130"	27008		H(m)	D(m)	Emax(lx)
	V	Ru80			13*	
****	\\ \ <u>\</u>	Fixture Power	8W	1	0.22	6367
		Source Flux	500lm	2	0.44	1592
12000	-	Fixture Flux	532lm	3	0.67	707
o.	×	Efficacy	71lm/W	4	0.89	398
861018 Imax=12	733cd/klm	lmax	6367cd	5	1.11	255

272702-D

700	199	27008	5	H(m)	D(m)	Emax(b)
		Ra80			13.	
6000		Fixture Power	8W	1	0.22	6367
		Source Flux	500lm	2	0.44	1592
12006	-	Fixture Flux	532lm	3	0.67	707
×	W	Efficacy	71im/W	4	0.89	398
861025 Imax	12733cd/klm	lmax	6367cd	5	1.11	255

PHOTOMETRICS

28830SP

MULTI GU10

750/	138	3000K		H(m) D1(m) D2(m)Emaxi				
1	V	Ra80			55*	45*		
- M		Fixture Power	9W	1	1.04	0.84	939	
1000		Source Flux	870lm	2	2.08	1.67	235	
1000		Fixture Flux	870lm	3	3.11	2.51	104	
	W	Efficacy	97im/W	4	4.15	3.35	59	
847869 Imax=	1080cd/klm	lmax	940cd	5	5.19	4.18	38	

	110	30008		H(m)	D(m)	Emax(b)
	1	Ra80			35*	
100		Fixture Power	6W	1	0.62	816
\/	VVV	Source Flux	500lm	2	1.25	204
1600	V	Fixture Flux	500lm	3	1.87	91
/_	1	Efficacy	83lm/W	4	2.49	51
847807	Imax=1632cd/klm	lmax	816cd	5	3.12	33

		3000		H(m)	D(m)	Emax(b)
		Ra80			93*	
1		Fixture Power	8W	1	2.10	277
1		Source Flux	650lm	2	4.21	69
300		Fixture Flux	650lm	3	6.31	31
1	\smile	Efficacy	81lm/W	4	8.41	17
843175	lmax=426cd/klm	lmax	277cd	5	10.51	11

♀ 38630P

S
\simeq
S

1		3000	5	H(m)	D(m)	Emax(lx)
	\cap	Ru80		30"		
800	1	Fixture Power	6W	1	0.54	805
	$\mathbb{U} \times \mathbb{Z}$	Source Flux	500lm	2	1.09	201
1800	V	Fixture Flux	500lm	3	1.63	89
io C	1	Efficacy	83lm/W	4	2.17	50
847920 1	max=1610cd/klm	lmax	805cd	5	2.72	32

₩ 28530HF

_
_
5
=
=
2

7	110	300	3000K Ru80		D(m)	Emax(lx)
/		Ras			104*	
10	44	Fixture Power	6W	1	2.56	177
V		Source Flux	440fm	2	5.12	44
m/\		Fixture Flux	440fm	3	7.69	20
il.	T .	ar Efficacy	73lm/W	4	10.25	11
860097	lmax=402cd/	ldm Imax	177cd	5	12.81	7

≥ PJ537CTA

- 1	
(2
ĺ	=
i	4
	2
•	

		1,55		H(m)	D(m)	Emax(b)
		Ra90			42*	
· · · · · · · · · · · · · · · · · · ·	W	Fixture Power	8W	1	0.78	870
\sim	1	Source Flux	550lm	2	1.55	218
1600		Fixture Flux	550lm	3	2.33	97
*	N	Efficacy	73lm/W	4	3.11	54
843069 Imax=1582c	d/klm	Imax	870cd	5	3.88	35

08083



1	120	3000K		H(m) D1(m) D2(m)Emax(lx				
	A	R#80			19*	20°		
1000	411	Fixture Power	12W	1	0.34	0.35	3338	
\/		Source Flux	850lm	2	0.69	0.70	834	
1000	1/	Fixture Flux	850lm	3	1.03	1.05	371	
×-	-	Efficacy	71lm/W	4	1.37	1.40	209	
844202	lmax=3943cd/klm	lmax	3352cd	5	1.72	1.76	134	

28530SP

7	30008	9	H(m)	D(m)	Emax(b)
	Ra80			35"	
100 A 1 A 1	Fixture Power	6W	1	0.62	816
	Source Flux	500lm	2	1.25	204
1006	Fixture Flux	500lm	3	1.87	91
× / ×	Efficacy	83lm/W	4	2.49	51
847807 Imax=1632cd/klm	lmax	816cd	5	3.12	33

28640

		40008	5	H(m)	D(m)	Emax(b)
/		Ra80			101*	
for		Fixture Power	7W	1	2.42	226
V	-1/2	Source Flux	570lm	2	4.85	57
100		Fixture Flux	570lm	3	7.27	25
W/	- W	Efficacy	81lm/W	4	9.70	14
845780	lmax=397cd/klm	lmax	226cd	5	12.12	9

39630P

1	IM.	3000		H[m]	D(m)	Emax(br)
\wedge	V	Ra80			28*	
100/4		Fixture Power	6W	1	0.50	861
\/ \		Source Flux	510lm	2	0.99	215
1600		Fixture Flux	388lm	3	1.49	96
1	- Je	Efficacy	65lm/W	4	1.98	54
847999 Imax	-1689cd/klm	Imax	861cd	5	2.48	34

28530SPHF

7	138	30008		H(m)	D1(m)	D2(m)	Emax(b)
	\wedge	Ra80			42*	47"	
500		Fixture Power	6W	1	0.77	0.88	589
\/		Source Flux	450lm	2	1.54	1.76	147
1206	1	Fixture Flux	450lm	3	2.31	2.64	65
	W	Efficacy	75lm/W	4	3.08	3.52	37
861421	lmax=1317cd/klm	lmax	593cd	5	3.85	4.40	24

PJ107NW

1	100	4000	(H(m)	D(m)	Emax(b)
		Ra85			38"	
800	411	Fixture Power	8W	1	0.68	935
1		Source Flux	560lm	2	1.36	234
1600	V	Fixture Flux	560lm	3	2.04	104
4	1	Efficacy	75lm/W	4	2.72	58
836429	lmax=1669cd/klm	Imax	935cd	5	3.41	37

L8085N

14	4000		H(m)	D(m)	Emax(b)
	Ra80			26°	
1000	Fixture Power	13W	1	0.45	2318
	Source Flux	1000lm	2	0.91	579
2000	Fixture Flux	1000lm	3	1.36	258
is de	Efficacy	77lm/W	4	1.81	145
850128 Imax=2318cd/kim	lmax	2318cd	5	2.27	93

INDEX

1D120NDL	137	1DSD400T	138	01266HP	124	3084T	133
1D120WDL	137	1DTC40FC	128	01269HP	124	3086T	133
1D121NDL	137	05U272405EX	14	01270HP	124	3222/84 set	133
1D121WDL	137	05U272405IN	16	1333M	132	3222/86 set	133
1D134NDL	137	05U272412EX	14	1354M	132	3284T	133
1D135NDL	137	05U272412IN	16	1483FH	134	3286T	133
1D139NDL	137	05U272424EX	14	1484FH	134	3583FH	134
1D0777K3	131	05U272424IN	16	1584T	133	3584FH	134
1D0777K4	131	05U302405EX	14	1586T	133	3683T	133
1D1018K3	131	05U302405IN	16	1883T	133	3684T	133
1D1018K4	131	05U302412EX	14	1884T	133	3686T	133
1D1024K3	131	05U302412IN	16	1886T	133	4084T	133
1D1024K4	131	05U302424EX	14	01943SIL	87	4086T	133
1D1036K3	131	05U302424IN	16	01947TLD	87	4983FQ	134
1D1036K4	131	05U402405EX	14	01948SLD	87	4984FQ	134
1D001100	136	05U402405IN	16	01949PC	87	5883T	133
1D001101	136	05U402412EX	14	01974-ES	125	5884T	133
1D001110	136	05U402412IN	16	01975-ES	125	5886T	133
1D001111	136	05U402424EX	14	01976-ES	125	07113	88
1D1902CH	124	05U402424IN	16	01977-ES	125	05URGB2411IN	18
1D1903CH	124	05U652405EX	14	01982-ES	125	05URGB2411EX	18
1D1904CH	124	05U652405IN	16	01983-ES	125	08072	119
1D10104P	132	05U652412EX	14	01987-ES	125	08073	119
1D10114P	132	05U652412IN	16	01988	125	08083	118
1D10142P	132	05U652424EX	14	01989	125	28527	105
1D10162P	132	05U652424IN	16	01990-ES	125	28530HF	109
1D10164P	132	07U27HVE12	21	02002	129	28530SP	104
1D10172P	132	07U27HVU12	21	02003	129	28530SPHF	109
1D10184P	132	07U30HVE12	21	02004	129	28540	105
1D10224P	132	07U30HVU12	21	02005	129	28540SP	104
1D10244P	132	07U35HVU12	21	02007	129	28560	105
1D10284P	132	07U40HVE12	21	02008	129	28560SP	104
1D10294P	132	12PAR56CW26	99	02013	129	28627	105
1D10394P	132	12PAR56CW35	99	02014	129	28640	105
1D077483	130	12PAR56CW70	99	02015	129	28660	105
1D077484	130	12PAR56CWGL	98	02016	129	28727	105
1D079783	130	12PAR56LED	100	02017	129	28740	105
1D079784	130	00108	128	02018	129	28760	105
1D079883	130	00120	128	02019	129	28830SP	104
1D079884	130	00121	128	02024	130	28840SP	104
1D080083	130	00127	128	02025	130	28860SP	104
1D080084	130	00527/24	127	02026	130	30012PAR56FL	127
1D080183	130	00537/12	127	02027	130	38630P	108
1D080184	130	00537/24	127	02065	129	38630PD	108
1D080383	130	00537/48	127	02066	129	38640P	108
1D080384	130	00557/24	127	02069	129	38660P	108
1DSD070E	138	00557/48	127	02070	129	39630P	107
1DSD070T	138	0633M	132	02073	130	39640P	107
1DSD100E	138	0654M	132	02074	130	39660P	107
1DSD100T	138	0833M	132	2183FH	134	272701-D	103
1DSD100TT	138	0854M	132	2184FH	134	272702-D	103
1DSD150E	138	00871	96	2284T	133	A6006N-PIR	79
1DSD150T	138	00872	96	2286T	133	A6013C-3	67
1DSD250T	138	00874	96	2883FH	134	A6013N-3	67
1DSD400E	138	00876	96	2884FH	134	A6013W-3	67

INDEX

A6512N-SR	78	DA6012W-D	66	KT05IN-CON-HP	17	L188YE	49
A6725WW	69	DA6015C	66	KT05IN-JUN	17	L368RE	49
A6725WW-D	69	DA6015N	66	KT05IN-JUN-HP	17	L368RE	49
AST-422S	135	DA6015W	66	KT7500	17	L368WE	49
AST-480	135	DA6020C	66	KTHVCL	21	L368WE	49
AST-480S	135	DA6020N	66	KTLP-SP	26	L368YE	49
CC376CF	52	DA6020W	66	KTORDEV-U	24	L368YE	49
CC376NF	52	DA6080C	66	KTPRAN20	28	L588RE	49
CC376WF	52	DA6080N	66	KTPRAN68	29	L588RE	49
CC377CF	52	DA6080W	66	KTPRAN-UCL	26	L588WE	49
CC377NF	52	DA7015WD	69	KTPRAN-UEC	26	L588WE	49
CC377WF	52	DALI-BUS	39	KTPRAN-US	26	L588YE	49
CC3735CF	52	DALI-EXT-SW2	39	KTPRAP20	28	L588YE	49
CC3735NF	52	DALI-EXT-SW3	39	KTPRAP68	29	L615WB	94
CC3735WF	52	DALI-MASTER	39	KTPRAP-UEC	24	L636WB	94
CLE2624	84	DALI-SW-GRP	39	KTPRIN20	28	L645WB	94
CLE2624S	84	DALI-SW-SCE	39	KTPRIN68	29	L758WB	94
CLE2715	85	DALI-ZKTPC	39	KTPRIN-UEC	25	L868	96
CLE2715-S	85	DELT20A-12	121	KTPRU-CL	24	L868W	96
CLE2724	84	DELT50A-12	121	KTPRU-CL	25	L915WB	94
CND57C-3	67	DELT12060P	126	L017C	50	L1211W	101
CND57N-3	67	DELT12105P	126	L017N	50	L1212NW	102
CND57W-3	67	DELT12150P	126	L017W	50	L1214W	102
CP57C-3	67	DG257C	74	L017WW	50	L1215W	102
CP57C7-3	67	DG257N	74	L037C	52	L2002	93
CP57N-3	67	DG257W	74	L037N	52	L2003	93
CP57N7-3	67	DG357C	74	L037W	52	L2004	93
CP57W-3	67	DG357N	74	L037WW	52	L2005	93
CP57W7-3	67	DG357W	74	L0121-B	86	L2971N	89
CP377CF	50	DG457C	75	L0121-C	86	L2971W	89
CP377NF	50	DG457N	75	L0121ELV	86	L2972N	89
CP377WF	50	DG457W	75	L0122ELV	86	L2972W	89
CP456C7F	51	DG557C	75	L140C	51	L2973N	89
CP456CF	50	DG557N	75	L140N	51	L2973W	89
CP456N7F	51	DG557W	75	L140PB	82	L2973W-D	89
CP456NF	50	DG657C	75	L140PB-B22	82	L3030HP	73
CP456W7F	51	DG657N	75	L140PG	82	L3040HP	73
CP456WF	50	DG657W	75	L140PG-B22	82	L3040HP3	72
CP456WW7F	51	DK05NW	91	L140PR	82	L3064HP	73
CP456WWF	50	DK05WW	91	L140PR-B22	82	L4030HP	73
CP4535C7F	51	DU-01122	136	L140PRGB	82	L4040HP	73
CP4535CF	50	DU-01123	136	L140PRGB-B22	82	L4040HP3	72
CP4535N7F	51	DU-01124	136	L140PW	82	L4064HP	73
CP4535NF	50	DU-01125	136	L140PW-B22	82	L5040HP2	73
CP4535W7F	51	DU-01128	136	L140PWW	82	L5064HP2	73
CP4535WF	50	DU-01129	136	L140PY	82	L7105	96
CP4535WW7D	51	FLST640527	58	L140PY-B22	82	L7105W	96
CP4535WWD	50	FLST640727	58	L140W	51	L7106	96
DA60A001W	68	FLT90527	58	L140WW	51	L7106W	96
DA60A002W	68	KT05EX-2FMC	15	L151W	52	L7115	88
DA60A003W	68	KT05EX-3FMC	15	L188RE	49	L7116	88
DA60A003W-D	68	KT05EX-CK	15	L188RE	49	L7117	88
DA6010C	66	KT05EX-FC	15	L188WE	49	L7118	88
DA6010N	66	KT05EX-FMC	15	L188WE	49	L7205W	95
DA6010W	66	KT05IN-CON	17	L188YE	49	L7206W	95

L7207W	95	LF1980W	90	PJ107NW	111	ZKCDMX-R	36
L8084W	118	LF7117-D	88	PJ537CTA	112	ZKCDMXW	36
L8085N	118	LF7117P	88	PJ537D55	111	ZKR2-ST	116
L8085N	146	LFA603AM	62	PRAN20-2M	28	ZKR65QB	114
L8086W	118	LFA606-F	60	PRAN68-2M	29	ZKR65QG	114
L8090W-D	118	LFA607-F	60	PRAN-U	26	ZKR65TB	114
L9040HP2	73	LFA6004AM	62	PRAP20-2M	28	ZKR65TG	114
L9064HP2	73	LFA6004CU	63	PRAP68-2M	29	ZKREP-4CH	36
L18830LL6	47	LFA6004G	63	PRAPFLEX5	30	ZKREP-4CH-IP	36
L18830VB	46	LFA6004S	63	PRAPFLEX20	30	ZKRQB	114
L18840LL6	47	LFA6007AM	62	PRAPFLEX20-VERT	31	ZKRQG	114
L18840VB	46	LFA60722	60	PRAPFLEX-CL	30	ZKRR	113
L18860LL6	47	LFA60827-D	55	PRAPFLEX-EC	30	ZKRTB	114
L18860VB	46	LFA600827	55	PRAPFLEXVERT-CL	31	ZKRTB2	115
L30830VB2	46	LFA600827-F	60	PRAPFLEXVERT-EC	31	ZKRTG	114
L30840VB2	46	LFA671227	55	PRAP-U	24	ZKTPC-CTC	38
L30860VB2	46	LFA671227-D	55	PRIN20-2M	28	ZKTPC-DIM	38
L36830LL6	47	LFA671227-F	60	PRIN68-2M	29	ZKTPC-RGBW	38
L36830VB	46	LFC374	57	PRIN-U	25		
L36840LL6	47	LFC374-F	60	PRU-LENS	27		
L36840VB	46	LFC370627	57	PRULENS30	27		
L36860LL6	47	LFF374	57	PRULENS60	27		
L36860VB	46	LFF374-F	60	PRULENSASYM	27		
L58830LL6	47	LFG95S	63	RCT00001	100		
L58830VB	46	LFG120S	63	RCV00001	100		
L58840LL6	47	LFG453W	56	SP01-W	97		
L58840VB	46	LFG956-F	60	ST5-G19	83		
L58860LL6	47	LFG1257	59	ST27-G19	83		
L58860VB	46	LFG1257-F	60	T010	115		
LA55B	81	LFG9505AM	62	T053	115		
LA55G	81	LFG12005AM	62	TN20BC	76		
LA55R	81	LFG125722	60	TN20BN	76		
LA55Y	81	LFG950727	59	TN20BW	76		
LA60AI	80	LFG950827	59	TN30BC	76		
LF2A6007C	55	LFG950827-D	59	TN30BN	76		
LF2A6007N	55	LFG1251127	59	TN30BW	76		
LF2A6007W	55	LFG1251127-D	59	TN-E27B	77		
LF2C374C	57	LFP454	56	TN-E27CR	77		
LF2C374C7	57	LFP454-F	60	TN-E27CU	77		
LF2C374N	57	LFP45422	60	TN-E27N	77		
LF2C374N7	57	LFP450627	56	TN-E270T	77		
LF2C374W	57	LFST6405AM	62	ZK001	113		
LF2C374W7	57	LFST640827	58	ZK002	113		
LF2P454C	56	LFST641127	58	ZK003	113		
LF2P454C7	56	LFST641127-D	58	ZK004	113		
LF2P454N	56	LFT320627	58	ZK7360	32		
LF2P454N7	56	LG373W	61	ZK73100	32		
LF2P454W	56	LG453W	61	ZK73100-SL	32		
LF2P454W7	56	LG6090W-D	61	ZK73150-D	32		
LF0337W	59	LG6090W	61	ZK73200	32		
LF0437W	59	LS1930	92	ZK73320	32		
LF0541W	55	OR-DEV	24	ZK73600T	32		
LF0542W	55	OR-DEV	29	ZKC1-10	34		
LF0543W	55	OR-DEVKT68	29	ZKCDA	34		
LF1970W	90	PJ107CTA	112	ZKCDMX-HV	21		

-	

GENERAL SALES CONDITIONS

1. Applicability

- **1.1** These general conditions (hereafter the "Conditions") constitute an integral and essential part of the contract of sale between the Parties. The Conditions shall regulate all legal relationships between Duralamp S.p.A. (hereafter "Duralamp") and the purchaser (hereafter the "Purchaser") where the said relationships are not disciplined by the applicable terms of the Italian Civil Code (C.C.). The nullity of any of the terms of these Conditions shall not prejudice the validity of the remaining Conditions or the Contract.
- **1.2** Any changes to these Conditions shall be agreed between the Parties in writing, with the exception of the provisions set down in article 1341 of the Italian C.C..

2 Sales

- 2.1Sale requests for the products (hereafter the "Products") shall be accepted 'subject to the seller's approval" and shall be considered to be irrevocable in accordance with and as an effect of article 1329 of the C.C. for a period of 1 (one) month from the date of the order requesting execution without prior acknowledgement, pursuant to and as an effect of article 1327 of the C.C. from the date on which the order is received by Duralamp.
- **2.2**The Products detailed in the individual orders and the relevant accessories shall be supplied to the Purchaser by Duralamp with "Retention of Title" pursuant to and as an effect of articles 1523-1526 of the Italian C.C. In this case, the transfer of ownership of the Products to the Purchaser shall take place exclusively upon the full payment of the price agreed, whilst any risks shall be the responsibility of the Purchaser from the moment of delivery of the Products.
- 2.3 Whilst confirming the terms stated above, the Parties hereby agree that should the Products and relevant accessories be destroyed for causes not attributable to Duralamp, the Purchaser shall not be released from the obligation to pay for the same, even where the Products have not yet been delivered.

3. Prices

- 3.1 The prices detailed on the price list shall be applied to Product sales orders. The aforementioned prices shall be unit prices per single item, except where stated otherwise for certain Products. The Parties shall have the right to agree, in writing, any derogations and/or special conditions of sale.
- **3.2** Moreover, the Parties hereby agree that the following conditions shall be applied: (I) Minimum order: € 300 (three hundred) for Italy € 750 (seven hundred and fifty) for
- (I) Minimum order: € 300 (three hundred) for Italy € 750 (seven hundred and fifty) for other countries;
- (II) Delivery free to destination in Italy for orders of \in 300 (three hundred) for Italy or more; (III)Ex-Works deliveries for other countries.
- 3.3 The prices given above do not include VAT and installation costs.
- 3.4 The prices provided in this catalogue shall be valid until a new price list is published.

4. Currency

All prices are given in Euros (exclusive of VAT). Invoices shall be drawn up in Euros.

5. Special requests

Products can be supplied to the Purchaser in non-standard colours and with special features. The relevant price, minimum quantities per order, methods and timing of deliveries shall be agreed in each individual case, in relation to the reference order.

6. Transport

- **6.1** Duralamp shall not be liable for any damage and/or losses which may occur during the transportation of the Products, unless the Products are delivered free at destination.
- **6.2** Duralamp shall have the right to establish the method of transportation to be used for the Products, unless the Parties have previously established a method of transport in writing.
- **6.3** Upon delivery, the Purchaser shall undertake to verify the condition of the products and shall make any complaints directly to the carrier and/or conduct any actions necessary in the event of loss, misplacement, removal or damage, or delays in transportation and/or the methods of delivery of the Products.

7. Complaints

- **7.1** In the event that the Products are found to have any faults and/or defects, the Purchaser shall undertake to notify Duralamp of the same in writing, by means of a registered letter, no later than 8 (eight) days following the discovery of the said faults and/or defects, at the risk of invalidating the obligations of the guarantee provided by Duralamp. In this case, the faulty Products, which should be reported within the terms established, should be returned to Duralamp, once the Purchaser has received specific permission to do so in writing.
- 7.2 In the event that the Purchaser's complaints are held to be valid, Duralamp, at its complete discretion, may make the necessary repairs and/or replace the Products, excluding the attribution of any further charges, obligations, indemnification or compensation to the same. The Products in question should be returned to the Duralamp S.p.A. plant in Via Pratese 164, 50145, Firenze, Italy. In the event that, following an inspection by Duralamp, the Products returned by the Purchaser are not found to be faulty and/or defective, Duralamp shall return the Products to the Purchaser, charging the same an amount equal to 15% (fifteen percent) of the value of the said Products.

8. Delivery

8.1The Parties hereby agree that the terms established for the delivery of the Products shall not be considered absolute or essential and that, in any case, each item shall be exclusively in favor of Duralamp, unless otherwise agreed in writing between the Parties.

- **8.2** In the event of delayed delivery, once 15 (fifteen) days have passed since the agreed date, the Purchaser may send Duralamp written warning to complete the delivery within a further term of no more than 15 (fifteen) days from receipt of the same. In the event that Duralamp has not completed the delivery within this further term the Purchaser may withdraw from the order with regard to the Products that have not yet been delivered. In this case the Purchaser shall only be obliged to pay Duralamp for the Products actually delivered, excluding the payment of any further indemnification and/or compensation to the Purchaser.
- **8.3** Duralamp shall not be responsible for any other breaches, including the failure to deliver or delayed delivery of the Products, caused by events outside its reasonable control such as, purely by way of an example and not limited to the same: the failure to deliver or delayed delivery of manufacturing materials by Duralamp's suppliers, equipment breakdowns, strikes and other trade union action, electricity blackouts, suspension of or difficulties with transportation.

9. Payment

- **9.1** The price due shall be paid by the Purchaser according to the conditions and modalities set down in the order and, in any case, by means of payments made exclusively to "DURALAMP SPA"
- **9.2** Duralamp shall only recognize the validity of the payments when the same are made in compliance with the provisions of article 9.1 above. This means that amounts paid using any other method shall not be considered to be a payment in discharge of the Purchaser's obligations. The eventual acceptance by Duralamp of a bank draft or other trade bill shall only occur with the application of the proviso "under usual reserve".
- **9.3** In the event of delayed payment with respect to the terms agreed, the Parties hereby agree that bank interest shall be due to Duralamp at the current PRIME RATE increased by 3 points. interest shall be applied as of right, with no obligation for Duralamp to send the Purchaser a formal notice to pay.
- **9.4** Moreover, in the event of a delay in payment of more than 15 (fifteen) days, Duralamp shall have the right to terminate the order as of right pursuant to article 1456 C.C., sending written notification of the same, barring compensation for any damage.
- **9.5** In the event that the Parties have agreed upon a method of payment by instalments for the Products, the failure to pay several instalments or just one instalment exceeding one eighth of the overall price of the Products, shall result in the loss of the Purchaser's right to pay in instalments and shall give Duralamp the right to request the remaining balance of the price or, alternatively, at its own discretion, to terminate the contract with immediate return of the Products and the acquisition of the instalments paid, as indemnification, barring the right to compensation for any damage sustained.

10. Guarantee

- 10.1 The Products provided by Duralamp shall be guaranteed for a period of 12 (twelve) months from the date of delivery against any manufacturing or material defects and/or faults and against any breakdowns not attributable to the Purchaser. Duralamp's only obligation and the Purchaser's right with regard to claims related to the guarantee shall be limited, as decided by Duralamp, to the replacement or repair of the defective or non-compliant product or the reimbursement of the price for the purchase of another product. Duralamp shall be granted a reasonable amount of time to repair or replace the product, or to make the previously authorized reimbursement.Any defective or non-compliant Products shall become the property of Duralamp as soon as they have been replaced or reimbursed.
- **10.2** The guarantee shall exclude any failures due to circumstances beyond the control of Duralamp (lightning, flooding, etc.), as well as any damage caused by the improper use of the Products and/or relevant accessories. Notwithstanding the above, Duralamp shall not be bound by the guarantee if the contested defects or non-compliances have occurred as a result of submitting the Products to resistance or environmental tests, the incorrect use of the same, or in the event that the use of or conditions of use of the Products is different from that indicated in the instructions and technical information, as a result of negligence, incorrect installation or accident, or if they derive from improper repairs, alterations, modifications, storage or transportation or by incorrect handling.
- 10.3 The Purchaser shall send the Products returned in accordance with the terms of the guarantee to the place indicated by Duralamp in compliance with the Duralamp policy regarding authorization to return materials in force at the time. In the event that the Products returned are found to be compliant or not faulty, the Purchaser shall pay the cost of returning the same as well as the cost of insuring, inspecting and handling the Products.
- 10.4 LED products Enjoy specific guarantees: details are published on www.duralamp.it

11. Limitation of Liability

- 11.1 WITH THE SOLE EXCLUSION OF CRIMINAL INTENT AND GROSS NEGLI-GENCE, DURALAMP SHALL NOT BE LIABLE FOR LOSS OF PROFITS OR SAVINGS, LOSS OF REPUTATION OR GOODWILL, ANY DIRECT, INDIRECT, CONSEQUENTIAL OR SPECIAL DAMAGE THAT MAY DERIVE FROM OR BE CONNECTED TO THE CONTRACT OR SALE OF PRODUCTS OR SERVICES BY DURALAMP OR BY THE USE OF THE SAME OF A CONTRACTUAL OR EXTRA-CONTRACTUAL NATURE OR DERIVING FROM ANY OTHER SOURCE, EVEN WHERE DURALAMP HAS BEEN NOTIFIED OF OR IS AWARE OF THE POSSIBI-ITY OF SUICH DAMAGE.
- 11.2 The limitations and exclusions stated in article 11 shall apply within the limits permitted by law.
- 12. Applicable law and place of jurisdiction
- **12.1** These Conditions and all the effects of the same shall be governed by Italian law. The Parties hereby agree that any disputes related to these Conditions shall refer to Italian jurisdiction to the exclusion of all others.
- **12.2** The exclusive place of jurisdiction shall be the registered offices of Duralamp S.p.A., with the express exclusion of any other competing places of jurisdiction.



DURALAMP SPA Single member company Registered office Via Pratese, 164 – 50145 Firenze Tel. 055 894 881 – Fax 055 8953 032 / 055 8952 780 e-mail: duralamp@duralamp.it

Registered with the Florence Company Register -C.F. and VAT number 03312240488 Registered with R.E.A. of Florence at n. 353287 Share capital \in 400,000.00 i.v. -Subject to the management and coordination of 3F FILIPPI S.P.A.



A complete list of the Duralamp distribution and project network is available at: www.duralamp.it

LUMINOUS SOURCES 2019 – LAMPS | LED STRIPS Pricelist validity starting the 1st of April 2019

© Copyright 2019 - Duralamp SpA

All data and pictured provided in this catalogue are for reference only: since they might change during mass production, they have to be considered nominal values with tolerances. Duralamp Spa reserves the right to modify its products in any moment, for technical or commercial reasons.

Photos: Studio Artale - Studio Ceccanti - Alessandro Maurelli - Luca Visentini Graphic designer: Vanessa Cama

Indoor or outdoor setting photos are used to illustrate the possible applications of the product.



duralamp.it