# QuickSpecs

#### **Overview**

## **HPE Synergy 660 Gen10 Compute Module**

HPE Synergy, the first platform built from the ground up for Composable Infrastructure, offers an experience that empowers IT to create and deliver new value instantly and continuously. It is a single infrastructure that reduces operational complexity for traditional workloads and increases operational velocity for the new breed of applications and services. Through a single interface, HPE Synergy composes physical and virtual compute, storage, and fabric pools into any configuration for any application. As an extensible platform, it easily enables a broad range of applications and operational models such as virtualization, hybrid cloud, and DevOps. With HPE Synergy, IT can become not just the internal service provider but the business partner to rapidly launch new applications that become the business.

HPE Synergy supports both two-socket and four-socket compute modules which provide the performance, scalability, density optimization, storage simplicity, and configuration flexibility to power a variety of workloads, including business processing, IT infrastructure, web infrastructure, collaborative, and high-performance computing.

The HPE Synergy 660 Gen10 Compute Module delivers agility, control and security in a four-socket, full-height form factor to support demanding workloads and virtualization density. Powered by 2 or 4 Intel® Xeon® Scalable family processors, 48 slots for HPE DDR4 SmartMemory supporting up to 3.0 TB (6TB with 128 GB DIMMs supported 2H2017), flexible storage controller options with up to four SFF drives (8 uFF drives) and/or up to 4 internal M.2 drives, and six (6) I/O mezzanine slots. this compute module is designed to create a pool of flexible compute capacity within a composable infrastructure. This makes the HPE Synergy 660 Gen10 Compute Module the ideal platform for virtualization density, high availability, and scale-up enterprise workloads.

HPE Synergy offers additional compute module options (that have individual QuickSpecs) including:

- HPE Synergy 480 Gen10 (1 or 2-socket, general purpose)
- HPE Synergy 620 Gen9 (2-socket, large memory)
- HPE Synergy 680 Gen9 (4-socket, large memory)

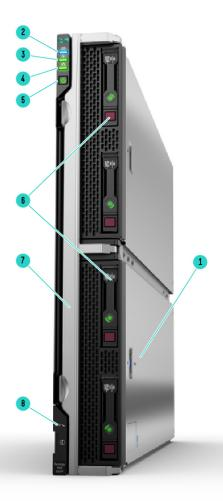
This QuickSpecs document focuses on the HPE Synergy 660 Gen10 Compute Module.

**NOTE:** The HPE Synergy Gen10 compute modules installation involves a minimum upgrade requirement for component compatibility purposes. To ensure proper system functionality, you must update your system to Release Set Version 3.00.20170707 (or later) before installing and operating your compute module. Go to

http://www.hpe.com/downloads/synergy and see the HPE Synergy Firmware Update Overview guide at <a href="http://www.hpe.com/info/synergy-firmware-update-overview-en">http://www.hpe.com/info/synergy-firmware-update-overview-en</a> for specific details on updating compute module components.



## **Overview**



## Front View - HPE Synergy 660 Gen10 Compute Module

- 1. Quick Access Panel
- 3. Health Status LED
- 5. Power On / Stand By Button and System Power LED
- 7. Compute Module Handle Release Latch

- 2. UID LED
- 4. Mezzanine NIC Status LED
- 6. Zero (0) to Four (4) Hot-Plug Drive Bays (or up to 8 uFF with Smart Drive bay adapter)
- 8. External USB Connector and iLO USB (behind serial label pull tab

#### **Processors**

Two or four of the following depending on model.

NOTE: For more information regarding Intel Xeon processors, please see the following <a href="http://www.intel.com/xeon">http://www.intel.com/xeon</a>.

Model	CPU	Cores	L3 Cache	Power	UPI	DDR4	Memory
	Frequency						per socket
Platinum 8180M Processor	2.5 GHz	28	38.50 MB	205W	3 @ 10.4 GT/s	2666 MT/s	1.5 TB
Platinum 8180 Processor	2.5 GHz	28	38.50 MB	205W	3 @ 10.4 GT/s	2666 MT/s	768 GB
Platinum 8176M Processor	2.1 GHz	28	38.50 MB	165W	3 @ 10.4 GT/s	2666 MT/s	1.5 TB
Platinum 8176 Processor	2.1 GHz	28	38.50 MB	165W	3 @ 10.4 GT/s	2666 MT/s	768 GB
Platinum 8170M Processor	2.1 GHz	26	35.75 MB	165W	3 @ 10.4 GT/s	2666 MT/s	1.5 TB
Platinum 8170 Processor	2.1 GHz	26	35.75 MB	165W	3 @ 10.4 GT/s	2666 MT/s	768 GB
Platinum 8168 Processor	2.7 GHz	24	33.00 MB	205W	3 @ 10.4 GT/s	2666 MT/s	768 GB
Platinum 8164 Processor	2.0 GHz	26	35.75 MB	150W	3 @ 10.4 GT/s	2666 MT/s	768 GB
Platinum 8160M Processor	2.1 GHz	24	33.00 MB	150W	3 @ 10.4 GT/s	2666 MT/s	1.5 TB
Platinum 8160 Processor	2.1 GHz	24	33.00 MB	150W	3 @ 10.4 GT/s	2666 MT/s	768 GB
Platinum 8158 Processor	3.0 GHz	12	24.75 MB	150W	3 @ 10.4 GT/s	2666 MT/s	768 GB
Platinum 8156 Processor	3.6 GHz	4	16.50 MB	105W	3 @ 10.4 GT/s	2666 MT/s	768 GB
Platinum 8153 Processor	2.0 GHz	16	22.00 MB	125W	3 @ 10.4 GT/s	2666 MT/s	768 GB
Gold 6154 Processor	3.0 GHz	18	24.75 MB	200W	3 @ 10.4 GT/s	2666 MT/s	768 GB
Gold 6152 Processor	2.1 GHz	22	30.25 MB	140W	3 @ 10.4 GT/s	2666 MT/s	768 GB
Gold 6150 Processor	2.7 GHz	18	24.75 MB	165W	3 @ 10.4 GT/s	2666 MT/s	768 GB
Gold 6148 Processor	2.4 GHz	20	27.50 MB	150W	3 @ 10.4 GT/s	2666 MT/s	768 GB
Gold 6142M Processor	2.6 GHz	16	22.00 MB	150W	3 @ 10.4 GT/s	2666 MT/s	1.5 TB
Gold 6142 Processor	2.6 GHz	16	22.00 MB	150W	3 @ 10.4 GT/s	2666 MT/s	768 GB
Gold 6140M Processor	2.3 GHz	18	24.75 MB	140W	3 @ 10.4 GT/s	2666 MT/s	1.5 TB
Gold 6140 Processor	2.3 GHz	18	24.75 MB	140W	3 @ 10.4 GT/s	2666 MT/s	768 GB
Gold 6138 Processor	2.0 GHz	20	27.50 MB	125W	3 @ 10.4 GT/s	2666 MT/s	768 GB
Gold 6136 Processor	3.0 GHz	12	24.75 MB	150W	3 @ 10.4 GT/s	2666 MT/s	768 GB
Gold 6134M Processor	3.2 GHz	8	24.75 MB	130W	3 @ 10.4 GT/s	2666 MT/s	1.5 TB
Gold 6134 Processor	3.2 GHz	8	24.75 MB	130W	3 @ 10.4 GT/s	2666 MT/s	768 GB
Gold 6132 Processor	2.6 GHz	14	19.25 MB	140W	3 @ 10.4 GT/s	2666 MT/s	768 GB
Gold 6130 Processor	2.1 GHz	16	22.00 MB	125W	3 @ 10.4 GT/s	2666 MT/s	768 GB
Gold 6128 Processor	3.4 GHz	6	22.00 MB	115W	3 @ 10.4 GT/s	2666 MT/s	768 GB
Gold 6126 Processor	2.6 GHz	12	19.25 MB	125W	3 @ 10.4 GT/s	2666 MT/s	768 GB
Gold 5122 Processor	3.6 GHz	4	16.50 MB	105W	2 @ 10.4 GT/s	2666 MT/s	768 GB
Gold 5120 Processor	2.2 GHz	14	19.25 MB	105W	2 @ 10.4 GT/s	2400 MT/s	768 GB
Gold 5118 Processor	2.3 GHz	12	16.50 MB	105W	2 @ 10.4 GT/s	2400 MT/s	768 GB
Gold 5115 Processor	2.4 GHz	10	13.75 MB	85W	2 @ 10.4 GT/s	2400 MT/s	768 GB

## **Synergy Management**

HPE Composer powered by OneView

NOTE: Read and learn more about **OneView**.

## **On Compute Management Chipset**

HPE iLO 5 ASIC

NOTE: Read and learn more in the iLO QuickSpecs.

## Memory

Two to forty-eight (48) of the following depending on model

HPE 8GB 1Rx8 PC4-2666V-RDIMM Smart Memory CAS 19-19-19 HPE 16GB 1Rx4 PC4-2666V-RDIMM Smart Memory CAS 19-19-19 HPE 16GB 2Rx8 PC4-2666V-RDIMM Smart Memory CAS 19-19-19 HPE 32GB 2Rx4 PC4-2666V-RDIMM Smart Memory CAS 19-19-19 HPE 64GB 4Rx4 PC4-2666V-LRDIMM Smart Memory CAS 19-19-19

Type HPE DDR4 SmartMemory, Registered (RDIMM), Load Reduced (LRDIMM)

**DIMM Slots Available** 48 12 DIMM slots per processor, 6 channels per processor, 2

DIMMs per channel

Maximum capacity 3 TB 48 x 64 GB LRDIMM @ 2666 MT/s (check on availability and

**(LRDIMM)** (6 TB in 2H17) qualification of 128 GB DIMMs before ordering)

Maximum capacity (RDIMM) 1.5 TB 48 x 32 GB RDIMM @ 2666 MT/s

NOTE: Maximum capacity with LRDIMM will increase to 6TB in 2H201

NOTE: The 128 GB LRDIMM, when available, may not be mixed with other DIMM capacities/types.

NOTE: LRDIMM and RDIMM are distinct memory technologies and cannot be mixed within a compute module.

NOTE: HPE memory from previous generation servers (DDR3) is not compatible with this compute module. HPE DDR4

SmartMemory is required to realize the memory performance improvements and enhanced functionality listed in this document

for Gen10. Please see Memory Speed Tables for memory speed changes based on processors selected. For additional

information, please see the HPE DDR4 SmartMemory QuickSpecs at:

#### https://www.hpe.com/h20195/v2/GetHTML.aspx?docname=c04355083

Memory Protection

Advanced ECC Advanced ECC uses single device data correction to detect and correct single and all multibit

error that occurs within a single DRAM chip.

Online Spare Memory online spare mode detects a rank that is degrading and switches operation to the spare

rank.

Online Mode Memory Online Spare Mode (Rank Spare Mode)

NOTE: For details on the HPE Server Memory Options RAS feature, visit: http://www.hpe.com/docs/memory-ras-feature.

#### **Network Adapters**

HPE Synergy 3820C 10/20GbE Converged Network Adapter

**NOTE:** Supports full hardware offload of FCoE storage protocol processing for highest performance converged Ethernet data and storage networks

HPE Synergy 2820C 10GbE Converged Network Adapter

NOTE: Delivers flexibility to compose multiple network flows including Ethernet and FCoE or iSCSI within each connection.

HPE Synergy 3530C 16G Fibre Channel Host Bus Network Adapter

HPE Synergy 3830C 16G Fibre Channel Host Bus Adapter

HPE Synergy 6810C 25/50Gb Ethernet Adapter

**NOTE:** Refer to the Quickspecs for more details

#### **Mezzanine Connectors**

Six (6) I/O expansion mezzanine connectors:

Mezzanine connector 1 is x16 PCle 3.0 Type D (supports Type C and Type D mezzanine cards) for fabric 1

**NOTE:** This mezzanine connector supports dual-port mezzanine cards: one port is routed to interconnect module bay 1 and the other to bay 4.

Mezzanine connector 2 is x16 PCle 3.0 Type D (supports Type C and Type D mezzanine cards) for fabric 2

**NOTE:** This mezzanine connector supports dual-port mezzanine cards: one port is routed to interconnect module bay 2 and the

other to bay 5.

**NOTE:** The HPE Synergy 660 Gen10 supports 2 or 4 processors. Mezzanine 2 and 5 are only supported when 4 processors are installed.

Mezzanine connector 3 is x16 PCle 3.0 Type C (supports Type C mezzanine cards) for fabric 3.

**NOTE:** This mezzanine connector supports dual-port mezzanine cards: one port is routed to interconnect module bay 3 and the other to bay 6.

Mezzanine connector 4 is x16 PCle 3.0 Type D (supports Type C and Type D mezzanine cards) for fabric 1

**NOTE:** This mezzanine connector supports dual-port mezzanine cards: one port is routed to interconnect module bay 1 and the other to bay 4.

Mezzanine connector 5 is x16 PCle 3.0 Type D (supports Type C and Type D mezzanine cards for fabric 2

**NOTE:** This mezzanine connector supports dual-port mezzanine cards: one port is routed to interconnect module bay 2 and the other to bay 5.

**NOTE:** The HPE Synergy 660 Gen10 supports 2 or 4 processors. Mezzanine 2 and 5 are only supported when 4 processors are installed.

Mezzanine connector 6 is x16 PCle 3.0 Type C (supports Type C mezzanine cards) for fabric 3

**NOTE:** This mezzanine connector supports dual-port mezzanine cards: one port is routed to interconnect module bay 3 and the other to bay 6.

#### Mezzanine options include:

- Dual-port 10/20 Gb compute module mezzanine adapter options
- Dual-port 16 Gb Fibre Channel HBA for SAN connectivity
- 2GB storage module Smart Array mezzanine controller for direct attach storage
- Dual-port 25/50 GbE network adapter

#### **HPE Compute Module ROM**

HPE ROM (read only memory) is now digitally signed using the HPE Corporate Signing Service. This signature is verified before the flash process starts, reducing accidental programming and preventing malicious efforts to corrupt system ROM.

HPE ROM provides for essential initialization and validation of hardware components before control is passed to the customer-installed operating system. The ROM also provides the capability of booting from various fixed media (HDD, CD-ROM) and removable media (USB), to continue operation to the operating system.

HPE ROM performs very early configuration of the video controller, to allow monitoring of initialization progress via an attached monitor. If configuration or hardware errors are discovered during this early phase of hardware initialization, suitable messages are now displayed on the connected monitor. Additionally, these configuration or hardware errors are logged to the Integrated Management Log (IML) to assist in diagnosis.

HPE Synergy Compute ROM is used to configure the following:

- Processor and chipset status registers
- System memory, memory map, and memory initialization
- System hardware configuration (integrated PCI devices and optional PCIe cards).
- Customer-specific BIOS configuration using the UEFI System Utilities.

NOTE: For further information, please refer to the RBSU and UEFI System Utilities User Guide:

#### **Storage Controllers**

Zero (0) to three (3) of the following depending on model:

Software RAID (embedded) HPE Smart Array S100i Sofware RAID Gen10 (HPE FIO Enable Smart Array SW RAID)

NOTE: HPE Smart Array S100i SR Gen10 SW RAID will operate in UEFI mode only. For legacy

support an additional controller will be needed, and for CTO orders please also select the

Legacy mode settings part, 758959-B22.

NOTE: HPE Smart Array S100i SR Gen10 SW RAID is off by default and must be enabled. The

enablement SKU is 784308-B21

Essential RAID Controllers HPE Smart Array E208i-c SR Gen10 12G SAS Modular Controller

Performance RAID Controllers

HPE Smart Array P408i-c SR Gen10 12G SAS Modular Controller

HPE Smart Array P416ie-m SR Gen10 12G SAS Mezzanine Controller (Mezzanine Hybrid Smart Array Controller for use with Synergy D3940 Storage Modules; up to 4 storage modules per frame

with the HPE Synergy 660 Gen10 compute modules)

Premium Backplane CTO Compute Module

Premium Backplane Compute Module option for use with up to 4 NVMe drives in front drive cage. Also, supports P416ie-m with specific SAS cable connections allowing P416ie-m to manage

SATA/SAS drives in both front drive cage and HPE SY D3940 DAS Storage Module.

#### **Maximum Internal Storage**

	CAPACITY	CONFIGURATION
Hot Plug SFF SATA SSD	15.36 TB	4 x 3.84 TB
Hot Plug SFF SAS HDD	8.0 TB	4 x 2.0 TB
Hot Plug SFF SATA HDD	8.0 TB	4 x 2.0 TB
Hot Plug SFF NVMe SSD	8.0 TB	4 x 2.0 TB
Hot Plug uFF SATA SSD	2.72 TB	8 x 340 GB
Hot Plug internal M.2 SSD	1.92 TB	4 x 480 GB

**NOTE:** The Synergy 660 Gen10 compute module includes the HPE hot plug small form factor (SFF) SmartDrive carrier for enhanced management and reduced maintenance errors. HPE drives from previous generation servers (prior to Gen8) are not compatible with the Synergy 660 Gen9 or Gen10 drive bays.

#### **Interfaces**

Micro SDHC slot One (1) internal Micro Secure Digital High Capacity (Micro SDHC) card slot

USB 3.0 port One (1) internal USB 3.0 connector for USB flash media drive keys **NOTE:** The above options are intended for integrated hypervisor virtualization environments.

USB 3.0 port One (1) external USB 3.0 connector for USB flash media drive keys

iLO USB 2.0 port One (1) external USB 2.0 connector for iLO 5

## Operating Systems and Virtualization Software Support

Microsoft Windows Server 2012 R2 Datacenter

Microsoft Windows Server 2012 R2 Standard

Microsoft Windows Server 2016 Standard Edition

Microsoft Windows Server 2016 Datacenter Edition

Microsoft Hyper-V Server 2012

Microsoft Hyper-V Server 2012 R2

Red Hat Enterprise Linux 6.9 (64-bit) (includes KVM & RHEVH)

Red Hat Enterprise Linux 7.4 GA (64-bit) (includes KVM & RHEVH)

SUSE Linux Enterprise Server 11 SP4 (64-bit) (includes XEN & KVM)

SUSE Linux Enterprise Server 12 SP2 (64-bit) (includes XEN & KVM)

SUSE Linux Enterprise Server 12 SP3 (64-bit) (includes XEN & KVM)

VMware ESXi 6.0 U3 (VMWare vSphere 2015 U3)

VMware vSphere 2016

VMware vSphere 2017

NOTE: Operating System support may change. To get the most updated information, please go to the HPE OS Support

Matrix at http://www.hpe.com/info/ossupport

#### Form Factor

HPE Synergy 660 Gen10 is a 10U full-height, single-wide, compute module that plugs into the HPE Synergy Frame 12000.

#### **Frames**

HPE Synergy 12000 Frame, is the base for all Synergy products and supports:

- Up to 12 half-height, 6 full-height single-wide, or 3 full-height double-wide Compute Modules (mixing allowed)
- Up to 5 half-height double-wide HPE Synergy D3940 Storage Modules (mixing with compute modules in any to any ratio allowed.
- One HPE Synergy 12000 Frame will support up to six (6) HPE Synergy 660 Gen10 Compute Modules

#### **Industry Standard Compliance**

- Microsoft® Logo certifications
- USB 3.0 Compliant; iLO USB is 2.0 compliant
- WOL enabled on specific adapters
- PXE support enabled
- TPM 2.0 Support (RBSU support of TPM 1.2)
- IEEE (specific IEEE standards depending on Ethernet adapter card(s) installed)
- Advanced Encryption Standard (AES)
- Triple Data Encryption Standard (3DES)
- SNMP
- SSL 2.0
- DMTF Systems Management Architecture for Server Hardware Command Line Protocol (SMASH CLP)
- Active Directory v1.0
- PCle 3.0
- UEFI (Unified Extensible Firmware Interface Forum)

#### **Graphics**

Integrated Matrox G200eH2 video standard with 16 MB of Video RAM

- 1280 x 1024 (32 bpp)
- 1920 x 1200 (16 bpp)

HPE iLO 5 on system management memory

- 32 MB Flash
- 512 MB with ECC (224 MB after ECC and video)

Unified Extensible Firmware Interface (UEFI) is an industry standard that provides better manageability and more secured configuration than the legacy ROM while interacting with your server at boot time. HPE Gen10 servers have a UEFI Class 2 implementation and support both UEFI Mode (default) and Legacy BIOS Mode.

**NOTE:** The UEFI System Utilities tool is analogous to the HPE ROM-Based Setup Utility (RBSU) of legacy BIOS. For more information, please visit <a href="http://www.hpe.com/servers/uefi">http://www.hpe.com/servers/uefi</a>.

UEFI enables numerous new capabilities specific to HPE Synergy Compute Modules such as:

- Secure Boot and Secure Start enable for enhanced security
- Operating system specific functionality
- Support for > 2.2 TB (using GPT) boot drives
- USB 3.0 Stack
- Embedded UEFI Shell
- Mass Configuration Deployment Tool using iLO RESTful API that is Redfish API Conformant.
- PXE boot support for IPv6 networks
- Workload Profiles for simple performance optimization

#### **UEFI** Boot Mode only:

- TPM 2.0 Support
- NVMe Boot Support
- Platform Trust Technology (PTT) can be enabled.
- iSCSI Software Initiator Support.
- HTTP/HTTPs Boot support as a PXE alternative.
- Boot support for option cards that only support a UEFI option ROM

**NOTE:** For UEFI Boot Mode, boot environment and OS image installations should be configured properly to support UEFI. **NOTE:** UEFI FIO Setting (758959-B22) can be selected to configure the system in Legacy mode in the factory for your HPE Synergy Gen10 Server.

#### **Embedded Management**

# HPE Synergy Composer with HPE OneView

HPE Synergy integrates HPE OneView to deliver 'composable infrastructure' with a view of resources. This **flexible and scalable solution** provides IT managers with the architecture to implement their software-defined data center (SDDC) -- and to address the changing business needs and the challenges of today's enterprise data centers.

# HPE Integrated Lights-Out (HPE iLO)

Monitor your servers for ongoing management, service alerting, reporting and remote management with HPE iLO. Learn more at http://www.hpe.com/info/ilo.

#### UEFI

Configure and boot your servers securely with industry standard Unified Extensible Firmware Interface (UEFI). Learn more at <a href="http://www.hpe.com/servers/uefi">http://www.hpe.com/servers/uefi</a>.

#### **Intelligent Provisioning**

Hassle free server and OS provisioning for 1 or more servers with Intelligent Provisioning. Learn more at <a href="http://www.hpe.com/servers/intelligentprovisioning">http://www.hpe.com/servers/intelligentprovisioning</a>.

## iLO RESTful API

iLO RESTful API is Redfish API conformance and offers simplified server management automation such as configuration and maintenance tasks based on modern industry standards. Learn more at

http://www.hpe.com/info/restfulapi.

#### **Security Features**

Newest forms of security based on iLO 5 features.

Secure Start, with hardware root of trust.

- HPE hardware designed logic in iLO chip validates iLO firmware burned in chip
- iLO then validates system/compute ROM firmware for digital signature

- iLO completes the chain of trust.
- ROM validates option ROMs and OS Bootloader via UEFI Secure Boot

#### Standard security features

- Power-on password
- Administrator's password
- Keyboard password (QuickLock)
- HPE iLO Management On System Management Chipset with SSL encryption, Secure Shell version 2, Advanced Encryption Standard (AES) and Triple Data Encryption Standard (3DES) on browser, CLP and XML scripting interface, AES and RC4 encryption of video
- External USB port enable/disable
- Network server mode
- Serial interface control
- TPM (Trusted Platform Module) 1.2 or 2.0 option
- Advanced Encryption Standard (AES)
- Intel® Advanced Encryption Standard-New Instructions (AES-NI).

#### **About Trusted Platform Module**

Trusted Platform Module (TPM) is a separate processor that monitors the system state. TPM is a passive component needing to be updated and not able to lock down any component in the system except access to its own memory. It also provides some cryptographic operations - among them: creating RSA keypairs, and working with them.

The first verification of signatures happens by code on the CPU, which can be intercepted and replaced. Emulating a "properly" booted system is possible by sending the right values to the TPM.

The bootblock, the part of the firmware that contains the first instructions executed by the CPU, comes first and anchors the root of trust. But if you can't trust the bootblock to send a truthful state into the TPM, this is a vulnerability.

#### **About HPE Silicon Root of Trust**

As soon as the server is powered on and the iLO firmware comes alive, it looks into the silicon for the immutable fingerprint that verifies all the firmware code is valid and uncompromised. Over a million lines of firmware code run before the operating system starts, making it vital to confirm that all server essential firmware is free from malware or compromised code.

During operation of the server, HPE has a new technology that conducts run-time firmware validation that checks the firmware stored in the server. At any point, if compromised code or malware is inserted in any of the critical firmware, an iLO audit log alert is created to notify the customer that a compromised has occurred. It is achieved by storing iLO 5 and UEFI firmware in non-volatile Flash memory which is thoroughly scanned at regular user determined intervals. The contents of the firmware stored in memory must be exactly right, down to the individual bit, or else it is flagged as compromised. See the iLO 5 Quickspecs for recovery processes.

#### Warranty

This product is covered by a global limited warranty and supported by HPE Services and a worldwide network of HPE Authorized Channel Partners resellers. Hardware diagnostic support and repair is available for three years from date of purchase. Support for software and initial setup is available for 90 days from date of purchase. Enhancements to warranty services are available through HPE Care Pack services or customized service agreements. Hard drives have either a one year or three year warranty; refer to the specific hard drive QuickSpecs for details.

**NOTE:** Server Warranty includes 3-Year Parts, 3-Year Labor, 3-Year Onsite support with next business day response. Warranty repairs may be accomplished through the use of Customer Self Repair (CSR) parts. These parts fall into two categories: 1) Mandatory CSR parts are designed for easy replacement. A travel and labor charge will result when customers decline to replace a Mandatory CSR part; 2) Optional CSR parts are also designed for easy replacement but may involve added complexity. Customers may choose to have Hewlett Packard Enterprise replace Optional CSR parts at no charge. **Additional** 

information regarding worldwide limited warranty and technical support

## **Optional Features**

## Server Management

#### **HPE OneView Advanced**

**HPE OneView** brings a new level of automation to infrastructure management by taking a template driven approach to provisioning, updating, and integrating compute, storage, and networking infrastructure. It provides full-featured licenses which can be purchased for managing Gen8 Gen9 and Gen10 servers.

#### **HPE iLO Advanced**

<u>HPE iLO Advanced</u> licenses offer smart remote functionality without compromise. The license includes the full integrated remote console, virtual keyboard, video, and mouse (KVM), multi-user collaboration, console record and replay, and GUI-based and scripted virtual media and virtual folders. You can also activate the enhanced security and power management functionality

#### **HPE iLO Advanced Premium Security Edition**

**HPE iLO Advanced Premium** Security Edition for iLO 5 includes iLO Advanced License plus high-end security modes, unique security capabilities, like Automatic FW recovery; Runtime FW verification, and Secure erase.

#### **HPE iLO Scale-Out**

<u>HPE iLO Scale-Out</u> is the preferred license built for web hosting, cloud service providers, and high performance computing data centers, managing massive scale out environments. This license offers sophisticated scripting tools that provides remote access through Text Console via SSH, Dynamic power capping, Email-based Alerting and proactive notifications.

#### **HPE Insight Cluster Management Utility (CMU)**

**HPE Insight Cluster Management Utility** is a HyperScale management framework that includes software for the centralized provisioning, management and monitoring of nodes and infrastructure.

#### **HPE Insight Control**

**HPE Insight Control** is recommended for current implementation on HPE Servers to deploy, migrate, monitor, remote control, and optimize your IT infrastructure through a single, simple management console.

#### Fibre Channel Support

Optional Fibre Channel mezzanine HBAs are supported on the HPE Synergy 660 Gen10.

#### Compatible SAN

HPE Synergy 660 Gen10 Compute Modules are optimized for HPE MSA, EVA, 3PAR, XP, and LeftHand.

#### **HPE Virtual Connect**

HPE Synergy composable fabric delivers high performance and composability for the delivery of applications and services. The composable fabric is based on master/satellite architecture.

The HPE Virtual Connect SE 40Gb F8 Module, master module, based on composable fabric is designed for Composable Infrastructure. Its disaggregated, rack-scale design uses a master/satellite architecture to consolidate data center network connections, reduce hardware and scales network bandwidth across multiple HPE Synergy Frames.

The master module contains intelligent networking capabilities that extend connectivity to satellite frames through Interconnect Link Modules. This eliminates top of rack switch need and substantially reduces cost. The reduction in components also simplifies fabric management at scale while consuming fewer ports at the data center aggregation layer.

## **Optional Features**

The HPE VC SE 40 Gb F8 modules eliminate up to 95% of network sprawl at the compute module edge with one device that converges traffic inside frames and directly connects to external LANs. Each redundant pair of Virtual Connect modules provide eight adjustable downlink connections (six Ethernet and two Fibre Channel, or eight Ethernet ) to dual-port 10 Gb and in case of 20 Gb Converged Network Adapters 16 adjustable downlinks connections 14 Ethernet and two Fibre Channel) on each compute module. Up to six uplinks using QSFP+ interfaces are available for connection to upstream Ethernet switches. Including splitter cables up to 24 uplinks are available for connection to upstream Ethernet and Fibre Channel. The HPE VC SE 40 Gb F8 modules avoid the confusion of traditional and other converged network solutions by eliminating the need for multiple Ethernet and Fibre Channel switches, extension modules, cables and software licenses. Also, Virtual Connect wire-once connection management is built-in enabling compute modules adds, moves and replacement in minutes instead of days or weeks. The Master/Satellite disaggregated architecture removes fixed of ratios of interconnects in every frame and allows extending networking resources pool for Virtual Connect to satellite frames.

NOTE: For more information on Virtual Connect and converged network options

#### One Config Simple (SCE)

**SCE is a guided self-service tool** to help sales and non-technical people provide customers with initial configurations in 3 to 5 minutes. You may then send the configuration on for configuration help, or use in your existing ordering processes. If you require "custom" rack configuration or configuration for products not available in SCE, please contact Hewlett Packard Enterprise Customer Business Center or an Authorized Partner for assistance.

## Service and Support

## Pointnext - Service and Support

#### Protect your business beyond warranty with HPE Support Services

HPE Pointnext provides a comprehensive portfolio including Advisory and Transformational, Professional, and Operational Services to help accelerate your digital transformation. From the onset of your transformation journey, Advisory and Transformational Services focus on designing the transformation and creating a solution roadmap. Professional Services specializes in creative configurations with flawless and on-time implementation, and on-budget execution. Finally, operational services provides innovative new approaches like Flexible Capacity and Datacenter Care, to keep your business at peak performance. HPE is ready to bring together all the pieces of the puzzle for you, with an eye on the future, and make the complex simple.

#### Connect your devices:

Unlock all of the benefits of your technology investment by connecting your products to Hewlett Packard Enterprise. Reduce down time and improve diagnostic accuracy with a single consolidated view of your environment. By connecting, you will receive 24x7monitoring, pre-failure alerts, automatic call logging, and automatic parts dispatch. HPE Proactive Care Service and HPE Datacenter Care Service customers will also benefit from proactive activities to help prevent issues and increase optimization. All of these benefits are already available to you with your server storage and networking products, securely connected to HPE support.

Learn more about getting connected at <a href="http://www.hpe.com/services/getconnected">http://www.hpe.com/services/getconnected</a>

#### **Parts and Materials**

HPE will provide HPE-supported replacement parts and materials necessary to maintain the covered hardware product in operating condition, including parts and materials for available and recommended engineering improvements.

Parts and components that have reached their maximum supported lifetime and/or the maximum usage limitations as set forth in the manufacturer's operating manual, product quick-specs, or the technical product data sheet will not be provided, repaired, or replaced as part of these services.

The defective media retention service feature option applies only to Disk or eligible SSD/Flash Drives replaced by HPE due to malfunction.

#### Other Related Services

#### **HPE Server Hardware Installation**

Provides for the **basic hardware installation** of HPE branded servers, storage devices and networking options to assist you in bringing your new hardware into operation in a timely and professional manner.

#### **HPE Datacenter Care service**

**HPE Datacenter Care** helps improve IT stability and security, increase the value of IT, and enable agility and innovation. It is a structured framework of repeatable, tested, and globally available services "building blocks." You can deploy, operate, and evolve your datacenter wherever you are on your IT journey. With HPE Datacenter Care, you benefit from a personalized relationship with HPE via a single point of accountability for HPE and others' products.

#### **HPE Flexibly Capacity**

With Flexible Capacity, you get the speed, scalability, and economics of the public cloud in the privacy of your data center. Gain the advantages of the public cloud—consumption-based payment, rapid scalability without worrying about capacity constraints. Reduce the "heavy lifting" needed to operate a data center. And retain the advantages that IT provides the business (i.e., control, security). Deliver the right user experience, choose the right technology for the business, manage privacy and compliance, and manage the cost of IT. And, you have the option to use the public cloud when needed.

## Service and Support

#### **HPE Factory Express for Servers and Storage**

HPE Factory Express offers configuration, customization, integration and deployment services for HPE servers and storage products. Customers can choose how their factory solutions are built, tested, integrated, shipped and deployed.

Factory Express offers service packages for simple configuration, racking, installation, complex configuration and design services as well as individual factory services, such as image loading, asset tagging, and custom packaging. HPE products supported through Factory Express include a wide array of servers and storage: HPE Integrity, HPE ProLiant, HPE Apollo, HPE ProLiant Server Blades, HPE BladeSystem, HPE Synergy, HPE 9000 servers as well as the MSA, 3PAR suite, XP, rackable tape libraries and configurable network switches.

#### **HPE Technology Services Support Credits**

HPE Technology Services Support Credits offer flexible services and technical skills to meet your changing IT demands. With a menu of service that is tailored to suit your needs, you get additional resources and specialist skills to help you maintain peak performance of your IT. Offered as annual credits, you can plan your budgets while proactively responding to your dynamic business.

#### **HPE Education Services**

Keep your IT staff trained making sure they have the right skills to deliver on your business outcomes. Book on a class today and learn how to get the most from your technology investment. <a href="http://www.hpe.com/ww/learn">http://www.hpe.com/ww/learn</a>

#### **HPE Support Center**

The HPE Support Center is a personalized online support portal with access to information, tools and experts to support HPE business products. Submit support cases online, chat with HPE experts, access support resources or collaborate with peers. Learn more http://www.hpe.com/support/hpesc

HPE's Support Center Mobile App\* allows you to resolve issues yourself or quickly connect to an agent for live support. Now, you can get access to personalized IT support anywhere, anytime.

HPE Insight Remote Support and HPE Support Center are available at no additional cost with a HPE warranty, HPE Support Service or HPE contractual support agreement.

NOTE: \*HPE Support Center Mobile App is subject to local availability

For more information: http://www.hpe.com/services

## **Pre-configured Models**

	Entry BTO	Base BTO	Performance BTO	
SKU Number	871934-B21	871933-B21	871932-B21	
Model Name	HPE Synergy 660 Gen10 2S 32GB SATA Entry Compute Module	HPE Synergy 660 Gen10 2S 64GB H450 Base Compute Module	HPE Synergy 660 Gen10 4S 128GB P450 Performance Compute Module	
Processor	Intel Xeon-G 5118 (2.3 GHz/12- core/105W)	Intel Xeon-G 6140 (2.3 GHz/18- core/140W)	Intel Xeon-P 8160 (2.1 GHz/24- core/150W)	
Number of Processors	2	2	4	
Memory	32 GB (4x 16 GB 2666 MT/s DIMMs)	64 GB (4x 32 GB 2666 MT/s DIMMs)	128 GB (8x 32 GB 2666 MT/s LRDIMMs)	
Network Mezzanine Adapters	1 HPE Synergy 3820C 10/20G Converged Network Adapter (Qlogic); 6 total I/O slots	1 HPE Synergy 3820C 10/20G Converged Network Adapter (Qlogic); 6 total I/O slots	1 HPE Synergy 3820C 10/20G Converged Network Adapter (Qlogic); 6 total I/O slots	
Storage Controller	HPE Smart Array S100i SR Gen10 / 6GB SATA Embedded Software RAID / No Cache	HPE Smart Array E208i-c SR Gen10 12G SAS Modular Controller / 8 int lanes / No Cache	HPE Smart Array P408i-c Gen10 / 12G SAS Modular Controller / 8 int lanes / 2GB Cache	
Local Drives	NA	Optional (SAS/SATA/uFF/Internal M.2)	Optional (NVMe SSD/uFF/Internal M.2)	
USB and MicroSD	1 internal USB, 1	1 internal USB, 1 internal uSD, 1 external USB, 1 external USB iLO port		
Management	HPE OneView and iL0	O 5 Advanced included (standard) with all Synergy solutions		

Country Code Key xxxxxx = B21 Worldwide

xxxxxx - B22 TAA

**NOTE:** The -B21 WW SKU is to be ordered in all countries other than Japan or PRC.

xxxxxx = 291 Japan xxxxxx = AA1 PRC

## **Configuration Information - Factory Integrated Models**

**NOTE:** Not all models are available in all regions. Check with your local country Hewlett Packard Enterprise offices for availability.

**NOTE:** This section lists some of the steps required to configure a Factory Integrated Model (configure-to-order or CTO compute module). To ensure only valid configurations are ordered, Hewlett Packard Enterprise recommends the use of an Hewlett Packard Enterprise approved configurator. Contact your local sales representative for information on CTO product offerings and requirements.

**NOTE:** Configure-to-order compute modules must start with a CTO Compute Module.

**NOTE:** FIO indicates that this option is only available as a factory installable option.

**NOTE:** All Factory Integrated Models will be populated with sufficient drive blanks based on the number of initial drives ordered with the server.

**NOTE:** The Factory integrated w/o drive bay model ships with a grill blank in place of the drive cage and drive backplane.

## Step 1: Customizable Configuration (choose one of the following configurable models)

CTO Model Name	HPE Synergy 660 Gen10 CTO Compute Module	HPE Synergy 660 Gen10 without Drive Bays Configure-to-order Compute Module	HPE Synergy 660 Gen10 Configure-to-order Premium Compute Module			
SKU Number	871929-B21	871930-B21	871931-B21			
¹TAA SKU	871929-B22	871930-B22	871931-B22			
Processor		2 or 4 selectable				
DIMM Slots		48 total DIMM slots				
Backplane	Standard Backplane 4 Hot-plug SFF Bays	No Backplane No Drive Carriage system (optional 4x M.2)	Premium Backplane 4 Hot-plug SFF Bays NVMe SSD and DAS Ready, depending upon controller choice			
Storage	Optional					
Controller Network	<ul><li>HPE Smart Array E208i-c SF</li><li>HPE Smart Array P408i-c SF</li><li>HPE Smart Array P416ie-m</li></ul>	<ul> <li>HPE Smart Array E208i-c SR Gen10 Controller</li> <li>HPE Smart Array P408i-c SR Gen10 Controller</li> <li>HPE Smart Array P416ie-m SR Gen10 Controller</li> <li>HPE SAS Cable for P416ie-m SR G10 Controller</li> </ul>				
Mezzanine	HPE Synergy 2820C 10Gb (	^NA				
Adapters	<ul> <li>HPE Synergy 3820C 10/200</li> </ul>					
	<ul> <li>HPE Synergy 3530C 16G FG</li> </ul>					
	<ul> <li>HPE Synergy 3830C 16G FG</li> </ul>	CHBA				
	<ul> <li>HPE Synergy 6810C 25/500</li> </ul>	Gb Ethernet Adapter				
I/O slots		6 x16 PCle 3.0				
Drives	Optional					
supported	0 to 4 SFF SAS/SATA/NVMe SSDs OR up to 8 uFF Flash AND/OR up to 4 internal M.2 drives					
Security	TPM 2.0 optional; iLO5					
USB and MicroSD	1 internal USB, 1 internal uSD, 1 external USB, 1 external USB iLO port					
Management	HPE OneView	and iLO 5 Advanced included with all Sy	nergy solutions			

**NOTE:** CTO SKUs are designed for specific use case fits.

**NOTE:** This information applies to factory CTO configurations, Field upgrades may differ depending field configurations.

NOTE: BackPlane in the chassis description refers to the type of controller backplane in the Drive Cage modules.

NOTE: Standard BackPlane CTO chassis is designed for flexible use of the Compute Module for most workloads. This SKU may

**Intel Xeon-Platinum Processors** 

## **Configuration Information - Factory Integrated Models**

use the SATA Board Option, or SmartArray options. This SKU may also use the Mezzanine P416ie-m for connection to the HPE D3940 Storage Module, but no links to local front drive.

NOTE: The Drive-Less CTO option is intended for stateless on SAN/NAS boot use cases and still supports messanine Smart Array for Synergy D3940 Storage Modules. Additionally, this model supports adding the M.2 Adapter for dual M.2 drive options. This SKU may also use the Mezzanine P416ie-m for connection to the HPE D3940 Storage Module, but no links to local front drive.

NOTE: The Premium BackPlane CTO option supports NVMe drives directly in the Front Drive cage. SATA/SAS drives may optionally be supported in the Front Drive Cage in combination with the D3940 Storage Module with a mezzanine Smart Array P416ie-m and addition SAS Cables that connect the mezzanine card directly to the Premium Backplane on the Local Drive Cage. <sup>1</sup>NOTE: HPE offers multiple Trade Agreement Act (TAA) compliant configurations to meet the needs of US Federal Government customers. These products are either manufactured or substantially transformed in a designated country.

## Step 2a: Choose Required Options - Processors (made - only L21 SKUs appear here)

HPE Synergy 480/660 Gento intel Xeon-Platinum 8180M (2.5GHZ/28-core/205W) FIO Processor Kit	8/2131-L21
HPE Synergy 480/660 Gen10 Intel Xeon-Platinum 8180 (2.5GHz/28-core/205W) FIO Processor Kit	872119-L21
HPE Synergy 480/660 Gen10 Intel Xeon-Platinum 8176M (2.1GHz/28-core/165W) FIO Processor Kit	876871-L21
HPE Synergy 480/660 Gen10 Intel Xeon-Platinum 8176 (2.1GHz/28-core/165W) FIO Processor Kit	872120-L21
HPE Synergy 480/660 Gen10 Intel Xeon-Platinum 8170M (2.1GHz/26-core/165W) FIO Processor Kit	873377-L21

HPE Synergy 480/660 Gen10 Intel Xeon-Platinum 8170 (2.1GHz/26-core/165W) FIO Processor Kit 872121-L21 HPE Synergy 480/660 Gen10 Intel Xeon-Platinum 8168 (2.7GHz/24-core/205W) FIO Processor Kit 872122-L21 HPE Synergy 480/660 Gen10 Intel Xeon-Platinum 8164 (2.0GHz/26-core/150W) FIO Processor Kit 872123-L21

HPE Synergy 480/660 Gen10 Intel Xeon-Platinum 8160M (2.1GHz/24-core/150W) FIO Processor Kit 872130-L21 HPE Synergy 480/660 Gen10 Intel Xeon-Platinum 8160 (2.1GHz/24-core/150W) FIO Processor Kit 872129-L21

HPE Synergy 480/660 Gen10 Intel Xeon-Platinum 8158 (3.0GHz/12-core/150W) FIO Processor Kit 873385-L21 HPE Synergy 480/660 Gen10 Intel Xeon-Platinum 8156 (3.6GHz/4-core/105W) FIO Processor Kit 873382-L21

HPE Synergy 480/660 Gen10 Intel Xeon-Platinum 8153 (2.0GHz/16-core/125W) FIO Processor Kit 873389-L21

Intel Xeon-Gold Processors	
HPE Synergy 480/660 Gen10 Intel Xeon-Gold 6154 (3.0GHz/18-core/200W) FIO Processor Kit	872132-L21
HPE Synergy 480/660 Gen10 Intel Xeon-Gold 6152 (2.1GHz/22-core/140W) FIO Processor Kit	872133-L21
HPE Synergy 480/660 Gen10 Intel Xeon-Gold 6150 (2.7GHz/18-core/165W) FIO Processor Kit	872134-L21
HPE Synergy 480/660 Gen10 Intel Xeon-Gold 6148 (2.4GHz/20-core/150W) FIO Processor Kit	872135-L21
HPE Synergy 480/660 Gen10 Intel Xeon-Gold 6142M (2.6GHz/16-core/150W) FIO Processor Kit	872117-L21
HPE Synergy 480/660 Gen10 Intel Xeon-Gold 6142 (2.6GHz/16-core/150W) FIO Processor Kit	872138-L21
HPE Synergy 480/660 Gen10 Intel Xeon-Gold 6140M (2.3GHz/18-core/140W) FIO Processor Kit	872116-L21
HPE Synergy 480/660 Gen10 Intel Xeon-Gold 6140 (2.3GHz/18-core/140W) FIO Processor Kit	872139-L21
HPE Synergy 480/660 Gen10 Intel Xeon-Gold 6138 (2.0GHz/20-core/125W) FIO Processor Kit	873376-L21
HPE Synergy 480/660 Gen10 Intel Xeon-Gold 6136 (3.0GHz/12-core/150W) FIO Processor Kit	873378-L21
HPE Synergy 480/660 Gen10 Intel Xeon-Gold 6134M (3.2GHz/8-core/130W) FIO Processor Kit	872115-L21
HPE Synergy 480/660 Gen10 Intel Xeon-Gold 6134 (3.2GHz/8-core/130W) FIO Processor Kit	873379-L21
HPE Synergy 480/660 Gen10 Intel Xeon-Gold 6132 (2.6GHz/14-core/140W) FIO Processor Kit	873380-L21
HPE Synergy 480/660 Gen10 Intel Xeon-Gold 6130 (2.1GHz/16-core/125W) FIO Processor Kit	873381-L21

HPE Synergy 480/660 Gen10 Intel Xeon-Gold 6128 (3.4GHz/6-core/115W) FIO Processor Kit

HPE Synergy 480/660 Gen10 Intel Xeon-Gold 6126 (2.6GHz/12-core/125W) FIO Processor Kit

HPE Synergy 480/660 Gen10 Intel Xeon-Gold 5122 (3.6GHz/4-core/105W) FIO Processor Kit

873383-L21

873384-L21

873386-L21

## **Configuration Information - Factory Integrated Models**

HPE Synergy 480/660 Gen10 Intel Xeon-Gold 5120 (2.2GHz/14-core/105W) FIO Processor Kit	873388-L21
HPE Synergy 480/660 Gen10 Intel Xeon-Gold 5118 (2.3GHz/12-core/105W) FIO Processor Kit	873387-L21
HPE Synergy 480/660 Gen10 Intel Xeon-Gold 5115 (2.4GHz/10-core/85W) FIO Processor Kit	873390-L21

**NOTE:** All processors within any single compute module must be identical.

**NOTE:** HT indicates that the processor model supports Intel® Hyper-Threading Technology.

**NOTE:** Turbo indicates the maximum potential frequency when using Intel® Turbo Boost Technology. The frequency boost increment is dependent on the processor SKU and the number of active cores. In general, a higher boost increment is obtained when fewer cores are active.

**NOTE:** DDR4 speed is the maximum memory speed of the processor. Actual memory speed may depend on the quantity and type of DIMMs installed.

**NOTE:** Supports 2 or 4 processors. Mixing different processor models is not supported.

**NOTE:** For the Intel® C621 Chipset Scalable Family Processors come with model numbers to indicate SKU level, processor generation, SKU model, integrations-optimizations or memory capacity. (ie. HPE Synergy 480/660 Gen10 Intel Xeon-Gold 6134M; 6 is the SKU Level, 1 is the processor generation, 34 is the SKU model, m indicates memory sku)

**NOTE:** The processor model as well as the memory configuration determines the maximum speed memory can operate. Please see the see the "Memory" section later in this document.

**NOTE:** Platinum – 8100 Series - 2 and 4 socket capable, 2S - 2UPI, 4S - 3UPI @ 10.4 GT/s, 6-Channel DDR4 @ 2666 MT/s, 768 GB memory capacity (1.5 TB on select skus), Intel Turbo Boost Technology, Intel Hyper-Threading Technology Intel AVX-512 (2x 512-bit FMA), 48 lanes PCIe 3.0, advanced RAS.

**NOTE:** Gold – 5100, 6100 Series - 2 and 4 socket capable, 2S - 2UPI, 4S - 3UPI @ 10.4 GT/s, 6-Channel DDR4 @ 2400 MHz (SKU 5122=supports 2666), 768 GB memory capacity (1.5 TB on select skus), Intel Turbo Boost Technology, Intel Hyper-Threading Technology, Intel AVX-512(1x 512-bit FMA) (SKU 5122 supports 2x 512 bit FMA), 48 lanes PCIe 3.0, advanced RAS.

## **Step 2b: Choose Memory Options**

HPE 8GB (1x8GB) Single Rank x8 DDR4-2666 CAS-19-19-19 Registered Memory Kit	815097-B21
HPE 16GB (1x16GB) Single Rank x4 DDR4-2666 CAS-19-19-19 Registered Memory Kit	815098-B21
HPE 16GB (1x16GB) Dual Rank x8 DDR4-2666 CAS-19-19-19 Registered Memory Kit	835955-B21
HPE 32GB (1x32GB) Dual Rank x4 DDR4-2666 CAS-19-19-19 Registered Memory Kit	815100-B21
HPE 64GB (1x64GB) Quad Rank x4 DDR4-2666 CAS-19-19-19 LRDIMM Memory Kit	815101-B21

NOTE: HPE Synergy 128GB DIMMs will be available 2H2017.

## **Step 2c: Choose Networking Adapters**

HPE Synergy 3820C 10/20Gb CNA	777430-B21
HPE Synergy 6810C 25/50 Gb Ethernet	867322-B21
HPE Synergy 2820C 10Gb CNA	794538-B21
HPE Synergy 3830C 16G FC HBA	777452-B21
HPE Synergy 3530C 16G FC HBA	777454-B21

**NOTE:** Networking adapters must have matched Interconnect Modules or Interconnect Links matched in the corresponding ICM slot on the rear of the Synergy 12000 Frame. See Specifications Section below for Mezzanine to ICM Best Practices and matching requirements.

## **Step 3: Choose Additional Factory Integratable Options**

#### **HPE Storage Controllers**

HPE Smart Array S100i Sofware RAID Gen10 (HPE FIO Enable Smart Array SW RAID)	784308-B21
HPE Synergy FIO Gen10 SATA Board Kit (required with above FIO setting for local SATA drives)	872955-B21
HPE Smart Array E208i-c SR Gen10 (8 Internal Lanes/No Cache) 12G SAS Modular Controller	823852-B21

## **Configuration Information - Factory Integrated Models**

HPE Smart Array P408i-c SR Gen10 (8 Internal Lanes/2GB Cache) 12G SAS Modular Controller	823856-B21
HPE 96W Smart Storage Battery 260mm Cable	875242-B21
HPE Smart Array P416ie-m SR Gen10 (8 Int 8 Ext Lanes/2GB Cache) 12G SAS Mezzanine Controller	804428-B21
HPE SAS Cable for P416ie-m SR Gen10 Controller(for use with premium modules/front drives)	871573-B21

# Step 4: Choose additional options for Factory Integration from Additional Options sections below or the following:

HPE Synergy 12000 Frame QuickSpecs: <a href="https://www.hpe.com/h20195/v2/GetHtml.aspx?docname=c04815113">https://www.hpe.com/h20195/v2/GetHtml.aspx?docname=c04815113</a>

HPE Synergy Interconnect and Mezzanine Components QuickSpecs:

https://www.hpe.com/h20195/v2/GetHtml.aspx?docname=c04815110 and https://www.hpe.com/h20195/v2/GetHtml.aspx?docname=c04815110

HPE Synergy D3940 Storage Module QuickSpecs:

https://www.hpe.com/h20195/v2/GetHtml.aspx?docname=c04815141

872131-B21

## **Additional Options**

**NOTE:** Some options may not be integrated at the factory. To ensure only valid configurations are ordered, Hewlett Packard Enterprise recommends the use of an HPE approved configurator. Contact your local sales representative for additional information.

HPE Synergy 480/660 Gen10 Intel Xeon-Platinum 8180M (2.5GHz/28-core/205W) Processor Kit

#### HPE Processors (2 or 4 total are required)

#### **Intel Xeon-Platinum Processors**

HPE Synergy 480/660 Gen10	Intel Xeon-Platinum 8180 (2.5GHz/28-core/205W) Processor Kit	872119-B21
HPE Synergy 480/660 Gen10	Intel Xeon-Platinum 8176M (2.1GHz/28-core/165W) Processor Kit	876871-B21
HPE Synergy 480/660 Gen10	Intel Xeon-Platinum 8176 (2.1GHz/28-core/165W) Processor Kit	872120-B21
HPE Synergy 480/660 Gen10	Intel Xeon-Platinum 8170M (2.1GHz/26-core/165W) Processor Kit	873377-B21
HPE Synergy 480/660 Gen10	Intel Xeon-Platinum 8170 (2.1GHz/26-core/165W) Processor Kit	872121-B21
HPE Synergy 480/660 Gen10	Intel Xeon-Platinum 8168 (2.7GHz/24-core/205W) Processor Kit	872122-B21
HPE Synergy 480/660 Gen10	Intel Xeon-Platinum 8164 (2.0GHz/26-core/150W) Processor Kit	872123-B21
HPE Synergy 480/660 Gen10	Intel Xeon-Platinum 8160M (2.1GHz/24-core/150W) Processor Kit	872130-B21
HPE Synergy 480/660 Gen10	Intel Xeon-Platinum 8160 (2.1GHz/24-core/150W) Processor Kit	872129-B21
HPE Synergy 480/660 Gen10	Intel Xeon-Platinum 8158 (3.0GHz/12-core/150W) Processor Kit	873385-B21
HPE Synergy 480/660 Gen10	Intel Xeon-Platinum 8156 (3.6GHz/4-core/105W) Processor Kit	873382-B21
HPE Synergy 480/660 Gen10	Intel Xeon-Platinum 8153 (2.0GHz/16-core/125W) Processor Kit	873389-B21
Intel Xeon-Gold Processors		
HPE Synergy 480/660 Gen10	Intel Xeon-Gold 6154 (3.0GHz/18-core/200W) Processor Kit	872132-B21
HPE Synergy 480/660 Gen10	Intel Xeon-Gold 6152 (2.1GHz/22-core/140W) Processor Kit	872133-B21
HPE Synergy 480/660 Gen10	Intel Xeon-Gold 6150 (2.7GHz/18-core/165W) Processor Kit	872134-B21
HPE Synergy 480/660 Gen10	Intel Xeon-Gold 6148 (2.4GHz/20-core/150W) Processor Kit	872135-B21
HPE Synergy 480/660 Gen10	Intel Xeon-Gold 6142M (2.6GHz/16-core/150W) Processor Kit	872117-B21
HPE Synergy 480/660 Gen10	Intel Xeon-Gold 6142 (2.6GHz/16-core/150W) Processor Kit	872138-B21
HPE Synergy 480/660 Gen10	Intel Xeon-Gold 6140M (2.3GHz/18-core/140W) Processor Kit	872116-B21
HPE Synergy 480/660 Gen10	Intel Xeon-Gold 6140 (2.3GHz/18-core/140W) Processor Kit	872139-B21
HPE Synergy 480/660 Gen10	Intel Xeon-Gold 6138 (2.0GHz/20-core/125W) Processor Kit	873376-B21
HPE Synergy 480/660 Gen10	Intel Xeon-Gold 6136 (3.0GHz/12-core/150W) Processor Kit	873378-B21
HPE Synergy 480/660 Gen10	Intel Xeon-Gold 6134M (3.2GHz/8-core/130W) Processor Kit	872115-B21
HPE Synergy 480/660 Gen10	Intel Xeon-Gold 6134 (3.2GHz/8-core/130W) Processor Kit	873379-B21
HPE Synergy 480/660 Gen10	Intel Xeon-Gold 6132 (2.6GHz/14-core/140W) Processor Kit	873380-B21
HPE Synergy 480/660 Gen10	Intel Xeon-Gold 6130 (2.1GHz/16-core/125W) Processor Kit	873381-B21
HPE Synergy 480/660 Gen10	Intel Xeon-Gold 6128 (3.4GHz/6-core/115W) Processor Kit	873383-B21
HPE Synergy 480/660 Gen10	Intel Xeon-Gold 6126 (2.6GHz/12-core/125W) Processor Kit	873384-B21
HPE Synergy 480/660 Gen10	Intel Xeon-Gold 5122 (3.6GHz/4-core/105W) Processor Kit	873386-B21
HPE Synergy 480/660 Gen10	Intel Xeon-Gold 5120 (2.2GHz/14-core/105W) Processor Kit	873388-B21
HPE Synergy 480/660 Gen10	Intel Xeon-Gold 5118 (2.3GHz/12-core/105W) Processor Kit	873387-B21
HPE Synergy 480/660 Gen10	Intel Xeon-Gold 5115 (2.4GHz/10-core/85W) Processor Kit	873390-B21

**NOTE:** All processors within the compute module must be identical.

NOTE: HT indicates that the processor model supports Intel® Hyper-Threading Technology.

**NOTE:** Turbo indicates the maximum potential frequency when using Intel® Turbo Boost Technology. The frequency boost increment is dependent on the processor SKU and the number of active cores. In general, a higher boost increment is obtained when fewer cores are active.

NOTE: DDR4 speed is the maximum memory speed of the processor. Actual memory speed may depend on the quantity and type of DIMMs installed.

**NOTE:** Supports 2 or 4 processors. Mixing different processor models is not supported.

NOTE: For the Intel® C621 Chipset Scalable Family Processors come with model numbers to indicate SKU level, processor generation, SKU model, integrations-optimizations or memory capacity. (ie. HPE Synergy 480/660 Gen10 Intel Xeon-Gold 6134M; 6 is the SKU Level, 1 is the processor generation, 34 is the SKU model, m indicates memory sku)

NOTE: The HPE Synergy 660 Gen9 Compute Module includes six I/O mezzanine connectors.

**NOTE:** The processor model as well as the memory configuration determines the maximum speed memory can operate. Please see the see the "Memory" section later in this document.

NOTE: Platinum - 8100 Series - 2 and 4 socket capable, 2S - 2UPI, 4S - 3UPI @ 10.4 GT/s, 6-Channel DDR4 @ 2666 MT/s, 768 GB memory capacity (1.5 TB on select skus), Intel Turbo Boost Technology, Intel Hyper-Threading Technology Intel AVX-512 (2x 512-bit FMA), 48 lanes PCIe 3.0, advanced RAS.

NOTE: Gold - 5100, 6100 Series - 2 and 4 socket capable, 2S - 2UPI, 4S - 3UPI @ 10.4 GT/s, 6-Channel DDR4 @ 2400 MHz (SKU 5122=supports 2666), 768 GB memory capacity (1.5 TB on select skus), Intel Turbo Boost Technology, Intel Hyper-Threading Technology, Intel AVX-512(1x 512-bit FMA) (SKU 5122 supports 2x 512 bit FMA), 48 lanes PCIe 3.0, advanced RAS.

#### **HPE Memory**

HPE 8GB (1x8GB) Single Rank x8 DDR4-2666 CAS-19-19 Registered Memory Kit	815097-B21
HPE 16GB (1x16GB) Single Rank x4 DDR4-2666 CAS-19-19-19 Registered Memory Kit	815098-B21
HPE 16GB (1x16GB) Dual Rank x8 DDR4-2666 CAS-19-19 Registered Memory Kit	835955-B21
HPE 32GB (1x32GB) Dual Rank x4 DDR4-2666 CAS-19-19 Registered Memory Kit	815100-B21
HPE 64GB (1x64GB) Quad Rank x4 DDR4-2666 CAS-2-19-19 LRDIMM Memory Kit	815101-B21

NOTE: HPE memory from previous generation servers (DDR3) is not compatible with this compute module. HPE SmartMemory is required to realize the memory performance improvements and enhanced functionality listed in this document for Gen10. For additional information, please see the HPE DDR4 SmartMemory

#### **QuickSpecs**

NOTE: LRDIMM and RDIMM are distinct memory technologies and cannot be mixed within a compute module. NOTE: HPE 128GB memory will be available 2H2017.

#### **HPE Drives**

#### **Enterprise - 12G SAS - SFF Drives**

HPE 300GB SAS 12G Enterprise 10K SFF (2.5in) SC 3yr Wty HDD	785067-B21
HPE 300GB SAS 12G Enterprise 10K SFF (2.5in) SC 3yr Wty Digitally Signed Firmware HDD	872475-B21
HPE 600GB SAS 12G Enterprise 15K SFF (2.5in) SC 3yr Wty 512e HDD	748387-B21
HPE 600GB SAS 12G Enterprise 15K SFF (2.5in) SC 3yr Wty Digitally Signed Firmware HDD	870757-B21
HPE 600GB SAS 12G Enterprise 10K SFF (2.5in ) SC 3yr Wty HDD	781516-B21
HPE 600GB SAS 12G Enterprise 10K SFF (2.5in) SC 3yr Wty Digitally Signed Firmware HDD	872477-B21
HPE 900GB SAS 12G Enterprise 10K SFF (2.5in) SC 3yr Wty HDD	785069-B21
HPE 900GB SAS 12G Enterprise 15K SFF (2.5in) SC 3yr Wty DS Digitally Signed Firmware HDD	870759-B21
HPE 900GB SAS 12G Enterprise 15K SFF (2.5in) SC 3yr Wty 512e Digitally Signed Firmware HDD	870765-B21
HPE 1.2TB SAS 12G Enterprise 10K SFF (2.5in) SC 3yr Wty HDD	781518-B21
HPE 1.2TB SAS 12G Enterprise 10K SFF (2.5in) SC 3yr Wty Digitally Signed Firmware HDD	872479-B21
HPE 1.8TB SAS 12G Enterprise 10K SFF (2.5in) SC 3yr Wty 512e HDD	791034-B21
HPE 1.8TB SAS 12G Enterprise 10K SFF (2.5in) SC 3yr Wty 512e Digitally Signed Firmware HDD	872481-B21
Midline 6G SATA - SFF Drives	

Thumber of the state of the sta	
HPE 1TB SATA 6G Midline 7.2K SFF (2.5in) SC 1yr Wty HDD	655710-B21
HPE 1TB SATA 6G Midline 7.2K SFF (2.5in) SC 1yr Wty 512e HDD	765453-B21
HPE 2TB SATA 6G Midline 7.2K SFF (2.5in) SC 1yr Wty 512e HDD	765455-B21
	Page 21

Midline - 12G SAS - SFF Drives	
HPE 1TB SAS 12G Midline 7.2K SFF (2.5in) SC 1yr Wty 512e HDD	765464-B21
HPE 2TB SAS 12G Midline 7.2K SFF (2.5in) SC 1yr Wty 512e HDD	765466-B21
HPE 1TB SAS 12G Midline 7.2K SFF (2.5in) SC 1yr Wty HDD	832514-B21
Write Intensive - PCIe/NVMe - SFF - Solid State Drives	
HPE 400GB NVMe x4 Lanes Write Intensive SFF (2.5in) SCN 3yr Wty SSD	736936-B21
HPE 800GB NVMe x4 Lanes Write Intensive SFF (2.5in) SCN 3yr Wty SSD	736939-B21
HPE 1.6TB NVMe x4 Lanes Write Intensive SFF (2.5in) SCN 3yr Wty SSD	764892-B21
HPE 2TB NVMe x4 Lanes Write Intensive SFF(2.5in) SCN 3yr Wty SSD	764894-B21
Write Intensive - 6G SATA - SFF - Solid State Drives	
HPE 400GB SATA 6G Write Intensive SFF (2.5in) SC 3yr Wty Digitally Signed Firmware SSD	872355-B21
HPE 800GB SATA 6G Write Intensive SFF (2.5in) SC 3yr Wty Digitally Signed Firmware SSD	872359-B21
HPE 1.6TB SATA 6G Write Intensive SFF (2.5in) SC 3yr Wty Digitally Signed Firmware SSD	872363-B21
Read Intensive - 6G SATA - SFF - Solid State Drives	
HPE 150GB SATA 6G Read Intensive SFF (2.5in) SC 3yr Wty Digitally Signed Firmware SSD	869374-B21
HPE 240GB SATA 6G Read Intensive SFF (2.5in) SC 3yr Wty Digitally Signed Firmware SSD	868814-B21
HPE 240GB SATA 6G Read Intensive SFF (2.5in) SC 3yr Wty Digitally Signed Firmware SSD	869376-B21
HPE 480GB SATA 6G Read Intensive SFF (2.5in) SC 3yr Wty Digitally Signed Firmware SSD	868818-B21
HPE 480GB SATA 6G Read Intensive SFF (2.5in) SC 3yr Wty Digitally Signed Firmware SSD	869378-B21
HPE 960GB SATA 6G Read Intensive SFF (2.5in) SC 3yr Wty Digitally Signed Firmware SSD	868822-B21
HPE 960GB SATA 6G Read Intensive SFF (2.5in) SC 3yr Wty Digitally Signed Firmware SSD	869384-B21
HPE 1.6TB SATA 6G Read Intensive SFF (2.5in) SC 3yr Wty Digitally Signed Firmware SSD	869386-B21
HPE 1.92TB SATA 6G Read Intensive SFF (2.5in) SC 3yr Wty Digitally Signed Firmware SSD	868826-B21
HPE 3.8TB SATA 6G Read Intensive SFF (2.5in) SC 3yr Wty Digitally Signed Firmware SSD	868830-B21
Read Intensive – Internal M.2 - Solid State Drives	
HPE 120GB 6G SATA Read Intensive M.2 2280 3yr Wty Solid State Drive	777262-B21
HPE 150GB SATA Read Intensive M.2 2280 DS Solid State Drive	875317-B21
HPE 340GB SATA 6G Read Intensive M.2 2280 3yr Wty Solid State Drive	777264-B21
HPE 480GB SATA Read Intensive M.2 2280 DS Solid State Drive	875319-B21
Read Intensive – 6G SATA uFF - Solid State Drives	
HPE 120GB SATA 6G Read Intensive UFF 3yr Wty M.2 Kit	822594-B21
HPE 120GB SATA 6G Read Intensive UFF 3yr Wty Dual M.2 Kit	822593-B21
HPE 340GB SATA 6G Read Intensive UFF 3yr Wty M.2 Kit	815606-B21
HPE 340GB SATA 6G Read Intensive UFF 3yr Wty Dual M.2 Kit	815605-B21
Mixed Use - 6G SATA - SFF - Solid State Drives	
HPE 480GB SATA 6G Mixed Use SFF (2.5in) SC 3yr Wty Digitally Signed Firmware SSD	872344-B21
HPE 960GB SATA 6G Mixed Use SFF (2.5in) SC 3yr Wty Digitally Signed Firmware SSD	872348-B21
HPE 1.92TB SATA 6G Mixed Use SFF (2.5in) SC 3yr Wty Digitally Signed Firmware SSD	872352-B21
NOTE THE LIDE CO	(CEE) C

**NOTE:** The HPE Synergy 660 Gen10 Compute Module supports the HPE hot-plug small form factor (SFF) SmartDrive carrier for enhanced management and reduced maintenance errors. HPE drives from generation G7 servers and before are not compatible with the HPE Synergy 660 Gen10 drive bays.

**NOTE:** The mixing of standard SAS drives with SAS SSD is supported within the compute module, but limits the RAID configuration to two separate RAID 0 volumes. Mixing of other drives types is not supported.

**NOTE:** HPE drives have either a one year or three year warranty; refer to the specific drive QuickSpecs for details. **HPE Hard** 

#### **Disk Drives or HPE Solid State Drives**

**NOTE:** The drive options are not required when configuring a drive-less model.

HPE Synergy 660 Gen10 Compute Module supports all small form factor (SFF) SAS and SATA HDDs and SSDs currently certified in HPE Smart Carriers. Any exceptions to this qualification will be listed on this page by drive description and part number. For each

SFF bay, two uFF drives can be selected. Any exceptions to this qualification will be listed on this page by drive description and part number

#### **Drive Qualification Exceptions:**

At this time there are no exceptions to list.

<b>HPE</b>	Seci	urity
------------	------	-------

HPE Trusted Platform Module Option 488069-B21 HPE Trusted Platform Module 2.0 Kit 745823-B21

**NOTE:** The TPM (Trusted Platform Module) is a microcontroller chip that can securely store artifacts used to authenticate the server platform. These artifacts can include passwords, certificates and encryption keys. Windows® BitLocker™ Drive Encryption (BitLocker) is a data protection feature available in Windows Server® 2012. BitLocker leverages the enhanced security capabilities of a Trusted Platform Module (TPM) version 1.2. The TPM works with BitLocker to help protect user data and to ensure that a server running Windows Server 2012 has not been tampered with while the system was offline.

NOTE: For more information about <u>Trusted Platform Module</u>

NOTE: HPE Synergy OS pre-installed units will come with the partition required for TPM deployment. NOTE: The TPM key is unique to every TPM deployed server and must be retained. Misplacing or losing the key could result in data loss.

## **HPE Networking**

#### 10/20Gb Mezzanine Adapters

HPE Synergy 3820C 10/20Gb Converged Network Adapter	777430-B21
HPE Synergy 2820C 10Gb Converged Network Adapter	794538-B21

#### **HPE Fibre Channel**

HPE Synergy 3530C 16G FC HBA	777454-B21
HPE Synergy 3830C 16G FC HBA	777452-B21
HPE Synergy 6810C 25/50Gb Ethernet Adptr	867322-B21

#### **HPE Storage Controllers**

,	
HPE Synergy FIO Gen10 SATA Board Kit	872955-B21
NOTE: Two (2) are required only when HPE Smart Array S100i is enabled	
HPE Smart Array E208i-c SR Gen10 (8 Internal Lanes/No Cache) 12G SAS Mod	lular Controller 823852-B21
HPE Smart Array P408i-c SR Gen10 (8 Internal Lanes/2GB Cache) 12G SAS Mo	odular Controller 823856-B21
HPE Smart Array P416ie-m SR Gen10 (8 Int 8 Ext Lanes/2GB Cache) 12G SAS	Mezzanine Controller 804428-B21
HPE SAS Cable for P416ie-m SR G10 Controller	871573-B21

## **HPE Flash Media Kits**

HPE 8GB microSD Enterprise Mainstream Flash Media Kit 7263	L16-B21
HPE 8GB microSD Enterprise Mainstream Flash Media Kit	959-B21
HPE 32GB microSD Mainstream Flash Media Kit 7003	L39-B21
HPE Dual 8GB microSD Enterprise Midline USB Kit 7412	279-B21

NOTE: Please see the QuickSpecs for Technical Specifications and additional information:

https://www.hpe.com/h20195/v2/GetDocument.aspx?docname=c04123175

HPE Smart Array S100i Sofware RAID Gen10 (HPE FIO Enable Smart Array SW RAID)

784308-B21

## **HPE Synergy Services**

## **Deployment/Installation & Start-up Services**

HPE Factory Express Synergy Initial Frame Package 4 Service
HPE Factory Express Synergy Add-on Frame Package 4 Service
HPE Synergy First Frame Startup Service
HPE Synergy Additional Frame Startup Service
U8JM3E
HPE Synergy Additional Frame Startup Service
U8JM4E

**NOTE:** See HPE Support Services Central for additional services at <a href="http://ssc.hpe.com/portal/site/ssc/">http://ssc.hpe.com/portal/site/ssc/</a>

## Memory

## Memory Subsystem Architecture

**NOTE:** Each processor socket contains six memory channels that support two DIMMs each for a total of 12 (twelve) DIMMs per installed processor or up to forty-eight (48) DIMMs for the compute module.

## Synergy 660 Gen10 Compute Module Memory Speed Table

DIMM Type	Register DIMM (RDIMM)								
HPE SKU P/N	805347-B21	805349-B21	836220-B21	805351-B21					
HPE SKU P/N	+								
	HPE 8GB 1Rx8 PC4-	HPE 16GB 1Rx4	HPE 16GB 2Rx4	HPE 32GB 2Rx4					
SKU Description	2400T-R Kit	PC4-2400T-R Kit	PC4-2400T-R Kit	PC4-2400T-R Kit					
DIMM Rank	Single Rank (1R)	Single Rank (1R)	Dual Rank (2R)	Dual Rank (2R)					
DIMM Capacity	8 GB	16 GB	16 GB	32 GB					
Voltage	1.2V	1.2V	1.2V	1.2V					
DRAM depth [bit]	1G	2G	1G	2G					
DRAM Width [bit]	x8	х4	х4	x4					
DRAM Density	8 Gb	8 Gb	4 Gb	8 Gb					
CAS Latency	17-17-17	17-17-17 17-17-17		17-17-17					
DIMM Native Speed	2400 MT/s	2400 MT/s	2400 MT/s	2400 MT/s					
(MT/s)	2400 1411/5	2400 1411/5	2400 1411/5	2400 1411/5					
<b>HPE Server Memory Spee</b>	ed (MT/s) with Intel Xeo	n 8100 Series Scalable	Family Processors (Plan	tinum); also supported					
5122									
1 DIMM Per Channel	2666 MT/s	2666 MT/s	2666 MT/s	2666 MT/s					
2 DIMMs Per Channel	2666 MT/s	2666 MT/s	2666 MT/s	2666 MT/s					
HPE Server Memory Spee	d (MT/s) with Intel Xeo	n 6100 & 5100 Series S	Scalable Family Process	ors (Gold); except for					
5122 processor above			•	•					
1 DIMM Per Channel	2400 MT/s	2400 MT/s	2400 MT/s	2400 MT/s					
2 DIMMs Per Channel	2400 MT/s	2400 MT/s	2400 MT/s	2400 MT/s					

DIMM Type	Load Reduced (LRDIMM)					
HPE SKU P/N	805353-B21	805358-B21				
SKU Description	HPE 32GB 2Rx4 PC4-2400T-L Kit	HPE 64GB 4Rx4 PC4-2400T-L Kit				
DIMM Rank	Dual Rank (2R)	Quad Rank (4R)				
DIMM Capacity	32 GB	64 GB				
Voltage	1.2V	1.2V				
DRAM depth [bit]	2G	2G				
DRAM Width [bit]	x4	x4				
DRAM Density	8 Gb	8 Gb				
CAS Latency	17-17-17	17-17-17				
DIMM Native Speed (MT/s)	2400 MT/s	2400 MT/s				
HPE Server Memory Speed (MT	/s) with Intel Xeon 8100 Series Scalable Fa	amily Processors (Platinum)( also supported				
5122)						
1 DIMM Per Channel	2666 MT/s	2666 MT/s				
2 DIMMs Per Channel	2666 MT/s	2666 MT/s				
HPE Server Memory Speed (MT	/s) with Intel Xeon 6100 & 5100 Series Sc	alable Family Processors (Gold)(except for				
5122 processor above)						
1 DIMM Per Channel	2400 MT/s	2400 MT/s				
2 DIMMs Per Channel	2400 MT/s	2400 MT/s				

## **Memory**

rules

Synergy Gen10 DIMM Popula												
DIMM Slot	1	2	3	4	5	6	7	8	9	10	11	12
Number of DIMMs installed												
1 DIMM												
2 DIMMs												
3 DIMMs												
4 DIMMs												
5 DIMMs												
6 DIMMs												
7 DIMMs												
8 DIMMs												
9 DIMMs												
10 DIMMs												
11 DIMMs												
12 DIMMs												
*Unbalanced Not Recommended												

## **General Memory Population Rules and Guidelines**

- A minimum of one DIMM is required per processor. There is a minimum of 2 processors required.
- Install DIMMs only if the corresponding processor is installed.

#### Memory

- If only two processors are installed in a four processor system, only half of the DIMM slots are available (24).
- Most DIMM sizes can be mixed in channel. To maximize performance, it is recommended to balance the total memory capacity between all installed processors and to load the channels similarly whenever possible.
- LRDIMM and RDIMMs are all distinct memory technologies and cannot be mixed within a compute module.
- DIMMs of different speeds may be mixed in any order; the compute module will select a common optimal speed.
- The maximum memory speed is a function of the memory type, memory configuration, and processor model.
- The maximum memory capacity is a function of the memory type and number of installed processors.
- HPE memory from previous generation servers is not compatible with the HPE Synergy 660 Gen10 Compute Module.

To realize the performance memory capabilities listed in this document, HPE SmartMemory is required. For additional information, please see the **HPE DDR4 SmartMemory QuickSpecs**.

NOTE: For details on the HPE Server memory speed, visit: <a href="http://www.hpe.com/docs/memory-speed-table">http://www.hpe.com/docs/memory-speed-table</a>
NOTE: For details on the HPE Server Memory Options Population Rules, visit: <a href="http://www.hpe.com/docs/memory-population-rules">http://www.hpe.com/docs/memory-population-rules</a>

## Storage

## Local Storage

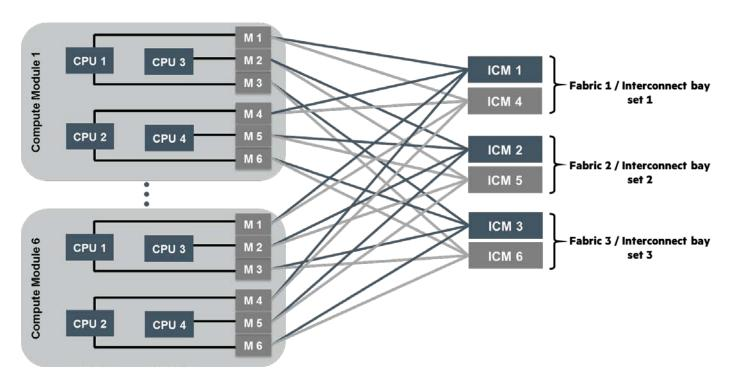


1-4 4 x SFF hot-plug drive bays for SAS, SATA, SAS SDD, SATA SSD, NVMe PCle SSD, or up to 8 uFF with Smart Drive Carrier adapter

Not shown: 4 internal M.2 drives, USB or uSD drives

## **Technical Specifications**

## HPE Synergy 660 Gen10 Compute Module – Fabric Routing



6.35 x 43.03 x 59.92 cm **Dimensions** 2.50 x 16.94 x 23.59 in  $(H \times W \times D)$ (with bezel)

13.75 kg Weight 30.31 lbs (approximate) 17.41 kg

Maximum: all processors, 48 DIMMs, drives, mezzanine

Minimum: two processor and 1 DIMM / processor installed

38.38 lbs cards, and one flash cache battery installed)

**Power Specifications** 

For power specifications including input requirements, BTU rating, and power supply output, please see the HPE Synergy Frame TechSpecs.

To review typical system power ratings use the HPE Power Advisor which is available via the online tool located at <a href="http://www.hp.com/go/hppoweradvisor">http://www.hp.com/go/hppoweradvisor</a>

System Inlet Temperature

**Operating** 

10° to 35°C (50° to 95°F) at sea level with an altitude derating of 1.0°C per every 305 m (1.8°F per every 1000 ft) above sea level to a maximum of 3050 m (10,000 ft), no direct sustained sunlight.

Maximum rate of change is 20°C/hr (36°F/hr). The upper limit and rate of change may be limited by the type and number of options installed.

System performance during standard operating support may be reduced if operating with a fan fault or above 30°C (86°F).

Non-operating

-30° to 60°C (-22° to 140°F). Maximum rate of change is

20°C/hr (36°F/hr).

## **Technical Specifications**

# Extended Ambient Operating Support

For approved hardware configurations, the supported system inlet range is extended to be:  $5^{\circ}$  to  $10^{\circ}$ C ( $41^{\circ}$  to  $50^{\circ}$ F) and  $35^{\circ}$  to  $40^{\circ}$ C ( $95^{\circ}$  to  $104^{\circ}$ F) at sea level with an altitude derating of  $1.0^{\circ}$ C per every 175 m ( $1.8^{\circ}$ F per every 574 ft) above 900 m (2953 ft) to a maximum of 3050 m (10.000 ft).

NOTE: Qualifications for extended ambient configurations are detailed at:

https://www.hpe.com/servers/ASHRAE

Relative Humidity (non-condensing)

**Operating** Minimum to be the higher (more moisture) of -12°C

(10.4°F) dew point or 8% relative humidity. Maximum to be the lower (less moisture) of 24°C (75.2°F) dew point or 90%

relative humidity.

**Non-operating** 5 to 95% relative humidity (Rh), 38.7°C (101.7°F) maximum

wet bulb temperature, non-condensing.

**Altitude** Operating 3050 m (10,000 ft). This value may be limited by the type

and number of options installed. Maximum allowable altitude change rate is 457 m/min (1500 ft/min).

**Non-operating** 9144 m (30,000 ft). Maximum allowable altitude change

rate is 457 m/min (1500 ft/min).

**Acoustic Noise** 

For acoustic noise specifications, please see the **HPE Synergy 12000 Frame Specifications**.

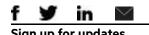
For information on the HPE Synergy 3820C 10/20Gb CNA please refer to their **QuickSpecs**. For information on the HPE Synergy 6810C 25/50 Gb Ethernet adapter please refer to their **QuickSpecs**. For information on the HPE Synergy 2820C 10Gb CNA please refer to their **QuickSpecs**. For information on the HPE Smart Array S100i SR Gen10 Controller please refer to their **QuickSpecs**. For information on the HPE Smart Array E208i-c SR Gen10 Controller please refer to their **QuickSpecs**. For information on the HPE Smart Array P204i-c SR Gen10 Controller please refer to their **QuickSpecs**. For information on the HPE Smart Array P416ie-m SR Gen10 Controller please refer to their **QuickSpecs**.

Environment-friendly Products and Approach - End-of-life Management and ecycling Hewlett Packard Enterprise offers **end-of-life product return, trade-in, and recycling programs**, in many geographic areas, for our products. Products returned to Hewlett Packard Enterprise will be recycled, recovered or disposed of in a responsible manner.

The EU WEEE directive (2002/95/EC) requires manufacturers to provide treatment information for each product type for use by treatment facilities. This information (product disassembly instructions) is posted on the Hewlett Packard Enterprise web site. These instructions may be used by recyclers and other WEEE treatment facilities as well as Hewlett Packard Enterprise OEM customers who integrate and re-sell Hewlett Packard Enterprise equipment.

## **Summary of Changes**

Date	Version History	Action	Description of Change
10 Jul-2017	Version 1	Created	New QuickSpecs





Intel® and Xeon® are registered trademarks of Intel Corporation in the U.S. and other countries.

Microsoft®, Windows®, and Windows Server® are U.S. registered trademarks of the Microsoft group of companies.

For hard drives, 1GB = 1 billion bytes. Actual formatted capacity is less

a00008522 - 15942 - Worldwide - V1 - 11-July-2017

