



55" class (54.6" diagonal)

▶ 49SL5B

49" class (48.5" diagonal)

▶ 43SL5B

43" class (42.5" diagonal)

▶ 32SL5B

32" class (31.5" diagonal)














With its narrow even bezel, LG SL5B enables you to create landscape or portrait walls in multiple installation scenes. It is enhanced in reliability and maintenance by protecting the circuit board from dust, iron fillings and humidity, and by detecting screen failures with SuperSignTM Software. Supporting convenient content management, this series are suitable for installation environments such as airport, retail and multiplex etc.

KEY FEATURES



SLIM DESIGN | NARROW BEZEL

Slim LG's monitors featuring a Direct-LED Backlight, have a stylishly slim design that fit perfectly into narrow spaces while ensuring high energy efficiency. The slim bezels are a perfect fit in confined areas and are easy to install.





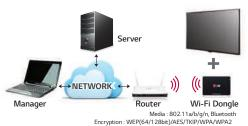
DETACHABLE LOGO

The detachable logo can be removed and repositioned to the desired setting. Perfect when using in Portrait Mode.



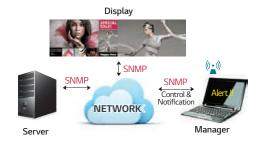
WI-FI SUPPORT

SL5B Series support Wi-Fi USB dongle connection for convenient content distribution.



SIMPLE NETWORK MANAGEMENT PROTOCOL

SNMP support ensures convenient network management.





Run messages on up to 50 display screens in the form of a billboard without any additional hardware.

Advertisements, information and broadcast content can be arranged on the same screen to attract attention and deliver specific messaging to your customer base.

LG SuperSign Lite Usage Example

Different layout and designs available.






CONFORMAL COATING

Conformal coating helps protect against water, dust and iron powder deposits which accumulate in harsh environments, saving on expensive installation and added enclosure costs.



With Conformal Coating



Without Conformal Coating

USB CONTENT SCHEDULING

Play and schedule contents with a USB connection-no server connection required.



*Supported Content Type : Video (MPEG1/2/4, H.264), Audio(MP3, AC3, MPEG, AAC, HEAAC, LPCM), Image(JPEG, PNG, BMP)

CABLE MANAGEMENT & BUILT-IN RECEIVER

The well-organized cable terminals optimize available space and the built-in receiver has detachable features that can adjust to any environment.



SCHEDULED SCREEN WASH

Prevent residual images with the screen transition feature



** Installation Menu > ISM Method

ASPECT RATIO SUSTAINABILITY

Sustain the same resolution and picture quality while powering on/off by receiving EDID¹⁾ through switch IC.

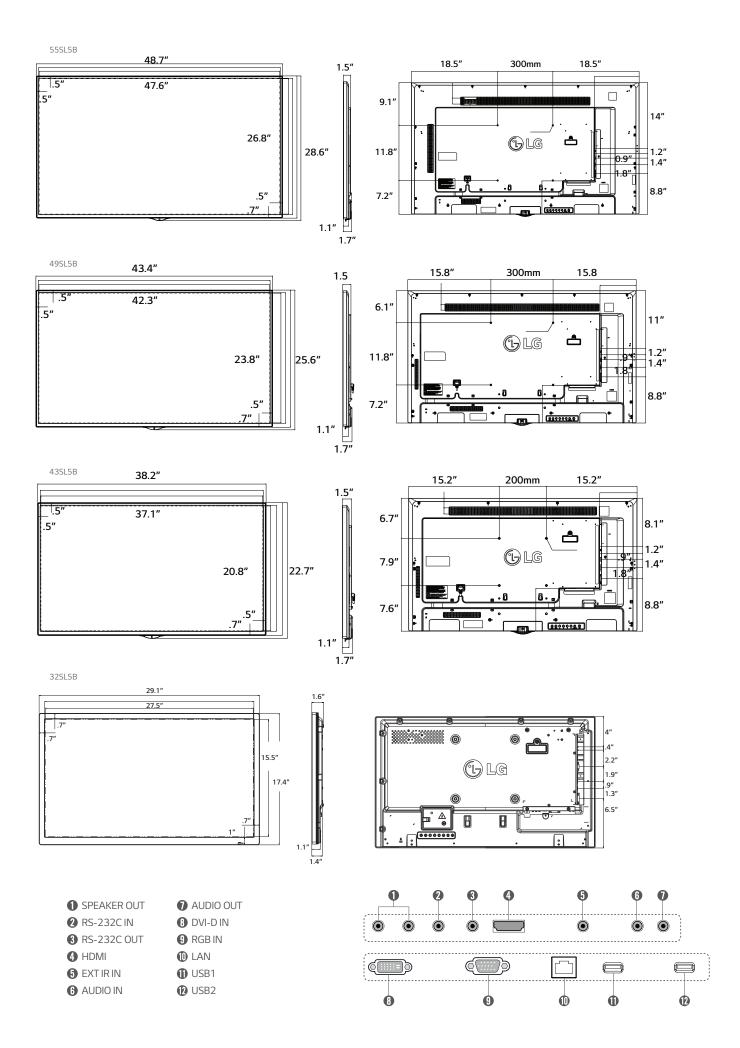


- 1) Extended Display Identification Data
- * Installation Menu > LG Digital Signage > PM Mode

STAND-BY SCREEN*

Even without signal from the media player, the network does not turn off completely, so remote control is possible, which prevents unnecessary power usage and enables efficient management.





SL5B

Standard Essential

▶ 55SL5B

55" class (54.6" diagonal)



49" class (48.5" diagonal)

▶ 43SL5B

43" class (42.5" diagonal)



32" class (31.5" diagonal)

PANEL	Model name	55SL5B	49SL5B	43SL5B	32SL5B		
	Screen Size	55" class (54.64" diagonal)	49" class (48.50" diagonal)	43" class (42.5" diagonal)	32" class (31.5" diagonal)		
	Panel Technology			PS .			
	Aspect Ratio	16:9					
	Native Resolution Pixels (H x V x 3)	1920 x 1080 (FHD) 6,220,800					
	Brightness	450cd/m ²					
	Contrast Ratio	1,100:1 1,300:1					
	Dynamic CR Color Gamut	500,000:1 68%					
	Viewing Angle	178×178					
	(H x V) Color Depth	16.7 Million					
	Response Time	12ms(G to G BW) 10ms(G to					
	Surface Treatment	Hard Coating (3H), Anti-glare treatment of the front polarizer (Haze 1% (Typ.)) 50,000 Hrs					
	Lifetime (Typ.) Operation Hours	30,000 Hrs 24Hr					
	Orientation	Portrait & Landscape					
INPUT	HDMI DP	Yes (1) No Yes (1)					
	DVI	Yes (1)					
	Analog	Yes (1)					
	Audio RS232C	Yes (1) Yas (1)					
	RJ45	Yes (1) Yes (1)					
	IR Receiver	Yes (1)			No (Internal IR)		
	Pixel Sensor USB	No Yes (1)					
	HDTV Formats	Yes (2) HDMI: 720p, 1080i, 1080p					
OUTPUT	DVI		No		Yes (1)		
	Audio		Yı	es			
	External Speaker Out	Yes (L/R)					
	RS232C	Yes (1)					
SPECIAL FEATURES	Temperature Sensor Tile Mode	Yes Yes (Up to 15x15)					
	Natural Mode @ Tile						
	Mode Source Selection	RGB, HDMI, DVI, USB1, USB2					
	Brightness/Contrast	Yes					
	/Backlight Position/Size	Yes					
	Auto Config/Phase	Yes					
	Language (OSD)	English, French, German, Spanish, Italian, Korean , Chinese (Simplified), Chinese (Original), Portuguese (Brazil), Swedish, Finnish, Norwegian, Danish, Russian, Portuguese (Europe), Dutch, Czech, Greek					
	ISM Method	Normal, White Wash, Color Wash, Orbiter, inversion, Washing Bar, User image					
	Advanced	Dynamic Contrast, Dynamic Color, Color Gamut, Skin Color, Sky Color, Grass color, Gamma					
	Time	Clock, On/Off Time, Auto Off, Automatic Standby					
	Input Label Power on Status	Yes (PC/DTV) Standard, PWR, LST					
	Key Operation	IR operation, Local key operation					
	DPM Select	Yes					
	DPM Wake Up Energy Saving	Yes Yes (Minimum, Medium, Maxium, Screen Off)					
	Smart Energy Saving	Yes					
	Power Indication On/Off	No Yes		Yes			
	File Play with USB	Yes					
	Wi-Fi USB Cloning	Dongle Ready Logo image download, EzDownload, Sent to USB, Receive from USB					
	Easy Brightness Control	Yes No					
	Contents Scheduling	USB					
	Calibration Mode DST	Yes Yes					
	Screen Off Schedule	Yes					
	Time Sync Clock	Yes					
	PM Mode Holiday Schedule	Yes Yes					

SPECIAL	Model name	55SL5B	49SL5B	43SL5B	32SL5B		
FEATURES	Holiday Schedule		Ye	25			
	Firmware Update (LAN)		Ye	25			
	Local time Auto Setting		Ye	<u>2</u> S			
	Overlay Touch		Ye	2S			
	Still Image		Ye	es			
	HDMI-CEC	Yes					
	Limited Mode	Input Source Change, Menu Display, OSD Display					
	Power on Default	Input Source, A/V Setting, Aspect Ratio					
	Wake on LAN Digital Audio Input	Yes Yes					
	Power on Delay	0 - 255					
	Pivot Mode	Yes					
	OSD Portrait Mode	0,90,270					
	Intelligent Auto	Yes					
	Passward Change	Yes					
	SetID Setup	Manual, Auto					
	Configuration Setup	Splash Upset Time, USB Auto Playback, Screen Saver Cube					
	Lock Mode Fail Over	USB					
	SuperSign Server	USB, RGB, DVI, HDMI					
	Setup	Player Name, Server IP Setting, Server IP Status					
ENIVIDONIMENT	No Signal Image (Up to 5MB) Operation	Yes . 10.405					
ENVIRONMENT CONDITIONS	Temperature Operation	32°F to 104°F					
DOWED	Humidity	10 % to 80 % 100-240V-, 50/60Hz					
POWER	Power Supply		Built-In				
	Power Type	OFW	75W				
POWER CONSUMPTION	Typical Smart Enegy	85W			5W		
	Saving DPM	60W	55W	50W	42W		
	Power Off	0.7W 0.5W					
AUDIO	Balance	Yes					
	Audio Power	20W(10W x 2) for External Speaker					
	Speaker On/Off	Yes					
	Clear Voice II Vertual Surround		Ye				
	Equalizer	Yes Yes					
	Sound Mode	Standard, News, Music, Cinema, Sport, Game					
CERTIFICATION	Safety	UL / cUL / CB / TUV / KC / FCC Class "A" / CE / KCC / Yes / Yes (ENERGY STAR® 6.0)					
MEDIA PLAYER COMPATIBILITY	OPS Type Compatible	No Yes					
	External Media Player	Yes (MP500/MP700) No					
SOFTWARE COMPATIBILITY	SuperSign-w lite	Yes	Yes	Yes	Yes		
	SuperSign-c Bezel Color	Yes	Yes	Yes	Yes		
CABINET	Bezel Width	Black 11.0mm (T/D/L) 1.19mm (R) R/L/T 18.9mm, B					
		26mm					
	WxHxD Weight	48.7"x28.2 x1.5" 38.1lbs	43.4"x25.1"x1.5" 31lbs	38.2"x22.2"x1.5" 21.6lbs	29.2"x17.4"x1.4" 17.6lbs		
	w/Optional Stand (WxHxD)	48.7" x 30.4" x 8.6"	43.4" x 27.4" x 8.6"	38.2" x 24.5" x 7.6"	29.15" x19.6" x11.9"		
	w/Optional Stand Weight	45.4lbs	38.4lbs	27.1lbs	19.4lbs		
	w/Optional Stand & Speakers (WxHxD)	48.7"x30.5"x8.7"	43.4"x27.4"x8.7"	38.2"x24.5"x7.6"	29.2"x19.6"x11.9"		
	w/Optional Stand & Speakers Weight	46.52lbs	39.46lbs	28.22lbs	21.16lbs		
	Carton (WxHxD)	52.4"x31.8"x6.7"	47.1"x29.9"x6.5"	41.4"x25.6"x4.8"	33.5"x23.0" x4.8"		
	Carton Weight	47.4lbs	37.9lbs	27.3lbs	21.8lbs		
	VESA™ Compatible	300 x 300mm 200 x 200mm					
ACCESSORIES	Basic	Remote Controller (includes 2 batteries), Power Cord, QSG, RGB Cable, Regulation Book, Phone to RS232C Gender, IR Receiver					
OTHER	UPC	7 19192 19670 4	7 19192 19669 8		7 19192 19667 4		
WARRANTY	3-Year Limited Warranty Parts/Labor/Backlight Extended warranty options are also available						

LG Electronics U.S.A., Inc. HE B2B Division 2000 Millbrook Drive Lincolnshire, IL 60069

Customer Service: 888.865.3026 www.LGsolutions.com/support

Contact your LG Regional Sales Representative: Channel: 800.897.8871 Hospitality: 800.228.1236 E-mail: info@LGsolutions.com

LG_SPEC_SL5B_071520_PR













All screen images are simulated. Dimensions and weights are approximate. Design, specifications, and features subject to change without notice.

@ Copyright 2015 LG Electronics USA, Inc. All Rights Reserved. "LG Life's Good" is a registered trademark of LG Corp.

ENERGY STAR is a registered trademark of the U.S. Environmental Protection Agency. In Plane Switching is a trademark of LG Philips LCD Ltd. VESA is a trademark of Video Electronics Standards Association. HDMI, the HDMI logo and High-Definition Multimedia Interface are trademarks or registered trademarks of HDMI Licensing LLC.

All other product and brand names are trademarks or registered trademarks of their respective companies.





