



Dual-view flat OLED Signage 55EH5C



Why OLED Techonology



Limitless contrast and deepest blackSelf-lighting pixels switch off completely to

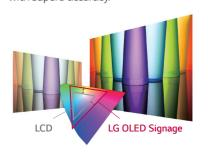
Self-lighting pixels switch off completely to reproduce black. No light bleed. Absolute black offers infinite contrast.





Perfect Color

Accurate & stable color reproduction Self-lighting pixels bring colors to life with superb accuracy.





Perfect Viewing Screen

Wide viewing angle

LG OLED Signage delivers awe-inspiring picture quality across the entire screen, even from wide viewing angles.





LG OLED Signage



Faster response time

LG OLED Signage provides 5,000 times faster motion picture response time, for perfectly clear images without blurring.







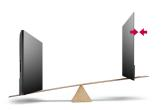
Perfect Design

Slim and light

With just two layers, the LG OLED Signage Display is unbelievably light-weight and thin.



reddot award 2016



LCD 200 mm 70 kg LG OLED Signage 8.94 mm* 29 kg

* Edge depth







 $\begin{tabular}{ll} \textbf{Learn more} & www.lg.com/b2b & or www.lgecommercial.com \\ \textbf{You} \hline \hline \textbf{Tithe} & youtube.com/c/LGECommercialDisplay \\ \end{tabular}$

LG may make changes to specifications and product descriptions without notice.

Copyright © 2016 LG Electronics Inc. All rights reserved. "LG Life's Good" is a registered of LG Corp.

The names of products and brands mentioned here may be the trademarks of their respective owners.



Artistic Space Beyond Display

Dual-view flat OLED Signage 55EH5C



Screen Size

55EH5C

• Brightness : 400 cd/m² (APL 25%) *Average Picture Level

• Bezel : 2, 2, 2, 2 mm (U, B, L, R *Off-bezel)

• Depth : 7.94 mm

• Interface : HDMI / DP / DVI / RS232C / RJ45 IR In / USB / Audio

• SuperSign W/Lite/C/N

Key Features

Two Displays for Multi-Use


Two-way media experience and space saving thanks to innovative slim depth.





Three Types of Installation

Dedicated accessories available for ceiling, stand and wall mount.



Pipe, ceiling mounting bracket(cover included), wall mounting bracket(cover included), stand,

signage box cover, rotating motor

Dual Screen Mode (Swapping/Mirroring)

Dual-view screens are controlled with remote controller. Swapping and mirroring of content are possible by just pressing a button.



Specifications

		55EH5C
	Screen Size	55"
PANEL	Panel Technology	OLED
	Aspect Ratio	16:9
	Native Resolution	1,920 x 1,080 (FHD)
	Brightness	100/400 cd/m² (APL 100 % / 25 %) * Average Picture Level
	Contrast Ratio	100,000:1
	Viewing Angle(H x V)	178 x 178
	Response Time	1 ms (G to G), 8 ms (MPRT)
	Surface Treatment	Hard coating (2H), Anti-reflection treatment of the front polarizer (Reflectance Typ.1.0%)
	Life time(Min.)	30,000 hrs
	Operation Hours	18 hrs / 7 days (moving video only)
	Orientation	Portrait & Landscape
CONNECTIVITY	Input	HDMI (1+1), DP (1+1), DVI-D (1+1)
	Output	Audio (1+1)
	External Control	RS232C (1+1), RJ45 (1+1), IR Receiver, USB 2.0 (2), USB 3.0 (2)
PHYSICAL SPECIFICATION	Bezel Color	Silver
	Bezel Width	2, 2, 2, 2 mm (U, B, L, R *Off-bezel)
	Dimension(W x H x D)	Head: 1,227.6 x 702.7 x 7.94 mm (Edge depth: 8.94 mm) Signage Box: 470.1 x 402.8 x 75 mm
	Weight	Head: 21 kg / Signage Box: 8 kg
	Carton Dimensions(W x H x D)	1,344 x 987 x 269 mm (Inner)
	Packed Weight	36.5 kg
SPECIAL FEATURES		Temperature Sensor, Cooling FAN, Source Selection, DPM Select, Energy Saving, Motion Eyecar Power Indicatior On/Off, File Play with USB, Internal Memory (8 GB), Wi-Fi Dongle Ready, USB Cloning, Contents Scheduling, Local time auto setting, Fail over, Mirroring, SoftAP, BEACO
ENVIRONMENT CONDITIONS	Operation Temperature	0°C to 40°C
	Operation Humidity	10 % to 80 %
POWER	Power Supply	100-240V~, 50/60Hz
	Power Type	Built-In Power
POWER CONSUMPTION	Тур.	375 W
	DPM	3 W
	Power off	0.5 W
STANDARD (CERTIFICATION)	Safety	UL/cUL/CB/TUV/KC
	EMC	FCC Class "A" / CE / KCC
	ErP / Energy Star	Yes / NA
MEDIA PLAYER COMPATIBILITY	OPS Type Compatible	Yes
	External Media Player Attachable	Yes
SOFTWARE COMPATIBILITY	SuperSign W/Lite	Yes
	SuperSign C	Yes
ACCESSORY	Basic	Remote Controller (included 2ea batteries), Power Cord, QSG, Mini HDMI Cable (3M x 2ea, for connection between head and signage box), Power Hanness Cable (3M x 2ea, for connection between head and signage box), Regulation Book, Phone to RS232C Gender, Jack Cover, Signage Box Mounting Bracket
	Optional	OPS Kit (KT-OPSA), Fixed Ceiling Mount Kit (ACC-CF-EH5C), Rotational Ceiling Mount Kit (ACC-CR-EH5C), Wall Mount Kit (ACC-W-EH5C), Stand Kit 1 (ACC-S-EH5C), Stand Kit 2 (ACC-S1-EH5C), Signage Box Cover (ACC-C-EH5C)

* 1+1 means 1 input for 1 each screen