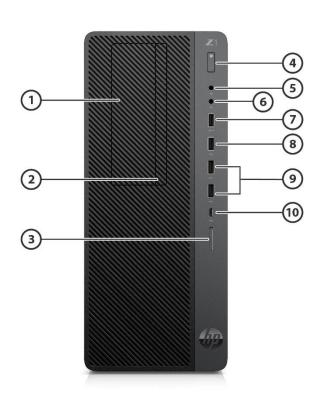

Overview

HP Z1 Entry Tower G5





- 1. 5.25-inch Half-Height Drive Bay (behind bezel)
- 2. Slim optical drive (optional)
- 3. SD 4 Card Reader (optional)
- 4. Dual-state power button
- 5. Universal Audio Jack with CTIA headset support
- 6. Headphone connector
- 7. USB 2.0 port (fast charging port)
- 8. USB 2.0 port
- 9. USB 3.1 Gen2 ports (2)
- 10. USB Type-C[™] port

- 1. Audio-out jack for powered audio devices
- 2. Dual-Mode DisplayPort™ 1.2 (DP++) (2)
- 3. Optional Flex I/O port (DisplayPort™ 1.2, HDMI, VGA or USB-C™) (USB-C™ option has alt mode DisplayPort™ 1.2 or 15W output) Shown here HDMI installed
- 4. USB 2.0 ports with wake from S4/S5 (2)
- 5. USB 3.1 Gen2 ports (2)
- 6. USB 3.1 Gen1 ports (2)
- 7. Cable lock slot
- 8. RJ-45 (network) jack
- 9. Optional serial port shown here installed
- 10. Power cord connector
- 11. Audio-in jack

Features

AT A GLANCE

- Intel® Q370 chipset supporting Intel® 8th generation Core™ processors, featuring integrated Intel® UHD Graphics and Intel® vPro™ Technology (available with Core i5 and Core i7 processors) 1,4
- Processors up to 95W
- Intel® UHD graphics as well as optional discrete graphics
- Intel® Ethernet Connection I219LM GbE LOM integrated network connection
- DDR4 Synchronous Dynamic Random Access Memory (SDRAM) (Transfer rates up to 2666 MT/s)
- Support for up to three monitors via two standard DisplayPort™ 1.2 connectors and an optional third video port connector which provides the following choices: HDMI, VGA, DisplayPort™ 1.2, or USB Type-C™ with DisplayPort™ 1.2 for all platforms²
- Configurable 3rd rear I/O with video port (HDMI, DisplayPort™ 1.2, VGA, Type-C™ with DisplayPort™ 1.2) or Thunderbolt™ 3.0 (PCIe card)
- Selection of discrete graphic cards to configure systems to up to 7 displays²
- VR ready cards on the HP Z1 Entry Tower G5
- Models can be configured with multiple data drives in a RAID array
- Enhanced Security With:

HP Sure Click

HP Sure Start Gen4

HP Sure Run

HP Sure Recover

HP Manageability Integration Kit

HP WorkWise

HP BIOSphere Gen4

HP Client Security Manager Gen4

Notification with HP Image Assistant Gen3

Multifactor Authentication

- High efficiency energy saving power supply options
- EPEAT®2019 Gold registered in the United States*
- Workstation chassis and all internal components and modules are manufactured with low halogen content ³
- Dust filter available for all platforms
- Protected by HP Services, including limited warranties up to 3-3-3 (terms and conditions vary by country; certain restrictions and exclusions apply); Care Packs available with up to 5 years Next Business Day Onsite Hardware Support
- 1. Multi core is designed to improve performance of certain software products. Not all customers or software applications will necessarily benefit from use of this technology. Performance and clock frequency will vary depending on application workload and your hardware and software configurations. Intel's numbering, branding and/or naming is not a measurement of higher performance
- 2. DisplayPort™ multi-stream monitors 'daisy-chained' together.
- 3. External power supplies, power cords, cables and peripherals are not low halogen. Service parts obtained after purchase may not be low halogen.
- 4. Some functionality of vPro technology, such as Intel Active management technology and Intel Virtualization technology, requires additional 3rd party software in order to run. Availability of future "virtual appliances" applications for Intel vPro technology is dependent on 3rd party software providers. Compatibility of this generation of Intel vPro technology-based hardware with with future "virtual appliances" is yet to be determined."

*Based on US EPEAT® registration according to IEEE 1680.1-2018 EPEAT®. EPEAT® status varies by country. Visit www.epeat.net for more information.

NOTE: See important legal disclosures for all listed specs in their respective features sections.

OPERATING SYSTEM



Features

Preinstalled Windows® 10 Pro 64¹

Windows® 10 Pro 64 (National Academic License)2

Windows® 10 Home 641

Windows® 10 Home Single Language 641

FreeDos 2.0

Web-supported only Windows® 10 Enterprise 64¹

1. Not all features are available in all editions or versions of Windows. Systems may require upgraded and/or separately purchased hardware, drivers, software or BIOS update to take full advantage of Windows functionality. Windows 10 is automatically updated, which is always enabled. ISP fees may apply and additional requirements may apply over time for updates. See http://www.windows.com/.

2. Some devices for academic use will automatically be updated to Windows 10 Pro Education with the Windows 10 Anniversary Update. Features vary; see https://aka.ms/ProEducation for Windows 10 Pro Education feature information.

NOTE: Your product does not support Windows 8 or Windows 7

In accordance with Microsoft's support policy, HP does not support the Windows® 8 or Windows 7 operating system on products configured with Intel and AMD® 7th generation and forward processors or provide any Windows® 8 or Windows 7 drivers on http://www.support.hp.com

CHIPSET

Intel® Q370 PCH-H- vPro™

PROCESSORS

Intel® 9th Generation Core™ Processors

Intel® Core™ i9 9900K Processor with Intel® UHD Graphics 630 (3.6GHz, up to 5.0GHz with Intel® Turbo Boost,16MB cache, 8 cores) 95W¹

Supports Intel® vPro™Technology⁴

Intel® Core™ i9 9900 Processor with Intel® UHD Graphics 630 (3.1GHz, up to 5.0GHz with Intel® Turbo Boost,16MB cache, 8 cores) 95W¹

Supports Intel® vPro™Technology⁴

Intel® Core™ i7 9700K Processor with Intel® UHD Graphics 630 (3.6GHz, up to 4.9GHz with Intel® Turbo Boost,12MB cache, 8 cores) 95W¹

Supports Intel® vPro™Technology⁴

Intel® Core™ i7 9700 Processor with Intel® UHD Graphics 630 (3.0GHz, up to 4.7GHz with Intel® Turbo Boost,12MB cache, 8 cores) 95W¹

Supports Intel® vPro™Technology⁴

Intel® Core™ i5 9600K Processor with Intel® UHD Graphics 630 (3.7GHz, up to 4.6GHz with Intel® Turbo Boost,9MB cache, 6 cores) 95W¹

Supports Intel® vPro™Technology⁴

Intel® Core™ i5 9600 Processor with Intel® UHD Graphics 630 (3.1GHz, up to 4.6GHz with Intel® Turbo Boost,9MB cache, 6 cores) 95W¹

Supports Intel® vPro™Technology⁴

Intel® Core™ i5 9500 Processor with Intel® UHD Graphics 630 (3.0GHz, up to 4.4GHz with Intel® Turbo Boost,9MB cache, 6 cores) 95W¹

Supports Intel® vPro™Technology⁴



Features

Intel® Core™ i3 9300 Processor with Intel® UHD Graphics 630 (3.7GHz, up to 4.3GHz with Intel® Turbo Boost,8MB cache, 4 cores) 95W¹

Supports Intel® vPro™Technology⁴

Intel® 8th Generation Core™ Processors

Intel® Core™ i7 8700K Processor with Intel® UHD Graphics 630 (3.7GHz, up to 4.7GHz with Intel® Turbo Boost,12MB cache, 6 cores) 95W¹

Supports Intel® vPro™Technology⁴

Intel® Core™ i7 8700 processor with Intel® UHD Graphics 630 (3.2 GHz, up to 4.6 GHz with Intel® Turbo Boost, 12 MB cache, 6 cores)^{1,3}

Supports Intel® vPro™Technology⁴

Intel® Core™ i5 8600K Processor with Intel® UHD Graphics 630 (up to 3.6GHz, 9MB cache, 6 cores) 95W¹

Supports Intel® vPro™Technology⁴

Intel® Core™ i5 8600 processor with Intel® UHD Graphics 630 (3.1 GHz, up to 4.3 GHz with Intel® Turbo Boost, 9 MB cache, 6 cores)^{1,3}

Supports Intel® vPro™Technology⁴

Intel® Core™ i5 8500 processor with Intel® UHD Graphics 630 (3.0 GHz, up to 4.1 GHz with Intel® Turbo Boost, 9 MB cache, 6 cores)¹,³

Supports Intel® vPro™Technology⁴

Intel® Core™ i3 8300 processor with Intel® UHD Graphics 630 (3.7 GHz, 8 MB cache, 4 cores)¹

Intel® Core™ i3 8100 processor with Intel® UHD Graphics 630 (3.6 GHz, 6 MB cache, 4 cores)¹

Intel® 9th Generation Pentium® Processors

Intel® Pentium® Gold G5620 processor with Intel® UHD Graphics 630 (4.0 GHz, 4 MB cache, 2 cores)¹ Intel® Pentium® Gold G5420 processor with Intel® UHD Graphics 610 (3.8 GHz, 4 MB cache, 2 cores)¹

Intel® 8th Generation Pentium® Processors

Intel® Pentium® Gold G5600 processor with Intel® UHD Graphics 630 (3.9 GHz, 4 MB cache, 2 cores)¹

Intel® Pentium® Gold G5500 processor with Intel® UHD Graphics 630 (3.8 GHz, 4 MB cache, 2 cores)1

Intel® Pentium® Gold G5400 processor with Intel® UHD Graphics 610 (3.7 GHz, 4 MB cache, 2 cores)¹

Intel® 8th Generation Celeron™ Processors

Intel® Celeron® G4900 processor with Intel® UHD Graphics 610 (3.1 GHz, 2 MB cache, 2 cores)¹

- 1. Multi-core is designed to improve performance of certain software products. Not all customers or software applications will necessarily benefit from use of this technology. Performance and clock frequency will vary depending on application workload and your hardware and software configurations. Intel's numbering, branding and/or naming is not a measurement of higher performance.
- 2. Intel® Optane™ memory system acceleration does not replace or increase the DRAM in your system.
- 3. Intel® Turbo Boost technology requires a Workstation with a processor with Intel Turbo Boost capability. Intel Turbo Boost performance varies depending on hardware, software and overall system configuration. See http://www.intel.com/technology/turboboost for more information.
- 4. Some functionality of vPro technology, such as Intel Active management technology and Intel Virtualization technology, requires additional 3rd party software in order to run. Availability of future "virtual appliances" applications for Intel vPro technology is dependent on 3rd party software providers. Compatibility of this generation of Intel vPro technology-based hardware with future "virtual appliances" is yet to be determined."



Features

GRAPHICS

Integrated Intel® Graphics

Intel® UHD Graphics 630 (integrated on 8th gen Core i7/i5/i3, Pentium® Gold G5600, G5500) Intel® UHD Graphics 610 (integrated on 8th gen Pentium® Gold G5400, Celeron® G4900)

Optional Discrete Graphics Solutions

AMD® Radeon™ RX 550X 4GB Graphics Card

AMD® Radeon™ RX 550 4GB 2DP 1HDMI Graphics Card

AMD® Radeon™ RX 580 4GB FH PCIe x16*

AMD® Radeon™ RX 580 8GB FH GDDR5*

AMD® Radeon™ R7 430 2GB VGA+DP Graphics Card

AMD® Radeon™ R7 430 2GB GDDR5 64bit 2DP

AMD® Radeon™ R7 430 2GB 2DP Graphics Card

NVIDIA® GeForce® GTX 1060 3GB Graphics Card

NVIDIA® GeForce® RTX 2070 8GB Graphics Card*

NVIDIA® GeForce® RTX 2080 8GB Graphics Card*

NVIDIA® Quadro® P620 2GB Graphics Card

NVIDIA® Quadro® P400 2GB Graphics Card

*Requires 500W chassis

Adapters and Cables

HP DisplayPort™ Cable

HP DisplayPort™ to DVI-D Adapter

HP DisplayPort™ to HDMI 4K Adapter

HP DisplayPort™ to VGA Adapter

HP USB-C™ to USB 3.0

HP USB to Serial Port Adapter

STORAGE

3.5 inch SATA Hard Disk Drives (HDD)

500GB 7200RPM 3.5in SATA HDD 1TB 7200RPM 3.5in SATA HDD 2TB 7200RPM 3.5in SATA HDD

2.5 inch SATA Hard Disk Drives (HDD)

500GB 7200RPM 2.5in SATA HDD

1TB 7200RPM 2.5in SATA HDD

2TB 5400RPM 2.5in SATA HDD

500GB 7200RPM 2.5in Self Encrypted OPAL2 SATA HDD

500GB 7200RPM 2.5in Self Encrypted Federal Information Processing Standard SATA HDD

2.5 inch SATA Solid State Hybrid Drives (SSHD)

500GB 5400RPM 2.5in SATA SSHD



Features

1TB 5400RPM 2.5in SATA SSHD 2TB 5400RPM 2.5in SATA SSHD

2.5 inch Solid State Drives (SSD)

128GB 2.5in SATA Three Layer Cell SSD

256GB 2.5in SATA Three Layer Cell SSD

512GB 2.5in SATA Three Layer Cell SSD

256GB 2.5in SATA Self Encrypted OPAL2 Three Layer Cell SSD

512GB 2.5in SATA Self Encrypted OPAL2 Three Layer Cell SSD

256GB 2.5in SATA Self Encrypted Federal Information Processing Standard SSD

512GB 2.5in SATA Self Encrypted Federal Information Processing Standard SSD

Storage Acceleration

16GB Intel® Optane™ memory*

*Intel® Optane™ memory (cache) is sold separately. Intel® Optane™ memory system acceleration does not replace or increase the DRAM in your system. Available for HP commercial desktops and notebooks and for select HP workstations (HP Z2 Tower/SFF/Mini G4, ZBook Studio, 15 and 17 G5) and requires a SATA HDD, 7th Gen or higher Intel® Core™ processor or Intel® Xeon® processor E3-1200 V6 product family or higher, BIOS version with Intel® Optane™ supported, Windows 10 version 1703 or higher, M.2 type 2280-S1-B-M connector on a PCH Remapped PCIe Controller and Lanes in a x2 or x4 configuration with B-M keys that meet NVMe™ Spec 1.1, and an Intel® Rapid Storage Technology (Intel® RST) 16.5 driver.

M.2 PCIe NMVe Solid State Drives (SSD)

128GB M.2 2280 PCIe NVMe SSD

256GB M.2 2280 PCIe NVMe SSD

512GB M.2 2280 PCIe NVMe SSD

128GB M.2 2280 PCIe NVMe Three Layer Cell SSD

256GB M.2 2280 PCIe NVMe Three Layer Cell SSD

512GB M.2 2280 PCIe NVMe Three Layer Cell SSD

1TB M.2 2280 PCIe NVMe Three Layer Cell SSD

256GB M.2 2280 PCIe NVMe Self Encrypted OPAL2 Three Layer Cell SSD

512GB M.2 2280 PCIe NVMe Self Encrypted OPAL2 Three Layer Cell SSD

Optical Disc Drives

HP 9.5mm Slim DVD-ROM Drive*

HP 9.5mm Slim DVD Writer Drive**

HP 9.5mm Slim Blu-Ray Writer Drive***

Media Card Reader

SD 4.0 with 5-in-1 Interface (Supports SD, SDXC, SDHC, UHS-I, UHS-II)

- * HD-DVD disks cannot be played on this drive. No support for DVD-RAM. Actual speeds may vary. Don't copy copyright-protected materials. Double Layer discs can store more data than single layer discs. Discs burned with this drive may not be compatible with many existing single-layer DVD drives and players.
- ** Don't copy copyright protected material. Note that DVD-RAM cannot read or write to 2.6GB Single Sided/5.2 GB Double Sided Version 1.0 media.
- ***Don't copy copyright protected material. With Blu-Ray, certain disc, digital connection, compatibility and/or performance issues may arise, and do not constitute defects in the product. Flawless playback on all systems is not guaranteed. In order for some Blu-



Features

ray titles to play, they may require a DVI or HDMI digital connection and your display may require HDCP support. HD-DVD movies cannot be played on this Workstation

NOTE: For hard drives and solid state drives, GB = 1 billion bytes. TB = 1 trillion bytes. Actual formatted capacity is less. Up to 36 GB (for Windows 10) of system disk is reserved for the system recovery software.

MEMORY

Integrated Intel® Graphics

DDR4-2666 (Transfer rates up to 2666 MT/s), 64 GB, 4 DIMM

Memory Configuration

4 GB (4 GB x 1)

8 GB (4 GB x 2)

8 GB (8 GB x 1)

16 GB (8 GB x 2)

16 GB (16 GB x 1)

32 GB (16 GB x 2)

32 GB (8 GB x 4)

64 GB (16 GB x 4)

NOTE: For systems configured with more than 3 GB of memory and a 32-bit operating system, all memory may not be available due to system resource requirements. Addressing memory above 4 GB requires a 64-bit operating system.

Memory modules support data transfer rates up to 2666 MT/s; actual data rate is determined by the system's configured processor. See processor specifications for supported memory data rate.

NOTE: All memory slots are customer accessible / upgradeable.



Features

NETWORKING/COMMUNICATIONS

Ethernet (RJ-45) Integrated

Intel® I219-LM Gigabit Network Connection LOM (standard)
Intel® Ethernet I210-T1 PCIe x1 Gb Network Interface Card (optional)

Wireless1

Intel® 9560 802.11AC 2x2 with Bluetooth® M.2 Combo Card vPro™
Intel® 9560 802.11AC 2x2 with Bluetooth® M.2 Combo Card non-vPro™
Realtek RTL8822BE 802.11ac 2x2 with Bluetooth® M.2 Combo Card
Realtek RTL8821CE 802.11ac 1x1 with Bluetooth® M.2 Combo Card

1. Wireless access point and Internet service required and not included. Wi-Fi 6 is backwards compatible with prior 802.11 specs. The specifications for Wi-Fi 6 (802.11ax) are draft and are not final. If the final specifications differ from the draft specifications, it may affect the ability of the notebook to communicate with other 802.11ax devices. Only available in countries where 802.11ax is supported.

KEYBOARDS AND POINTING DEVICES

Keyboards

HP USB Conferencing Keyboard

HP Wireless Collaboration Keyboard

HP USB and PS/2 Washable Keyboard

HP USB Smart Card (CCID) Keyboard

HP USB Business Slim Keyboard

HP USB Keyboard

HP PS/2 Business Slim Keyboard

HP PS/2 Keyboard

HP Wireless Business Slim Keyboard and Mouse

Mouse

HP PS/2 Mouse

HP USB Optical Mouse

HP USB Premium Mouse

HP USB 1000dpi Laser Mouse

HP USB and PS/2 Washable Mouse

Antimicrobial USB Mouse¹

HP USB Hardened Mouse¹

1. Not available in all regions



Features

SECURITY

Trusted Platform Module (TPM) 2.0 (Infineon SLB9670). Common Criteria EAL4+ Certified. FIPS 140-2 Level 2 Certified

Solenoid Lock & Intrusion Sensor

Support for chassis cable lock devices

Support for chassis padlocks devices

SATA port disablement (via BIOS)

Serial, USB enable/disable (via BIOS)

Intel® Identify Protection Technology (IPT)¹

Serial, parallel, USB enable/disable (via BIOS)

Optional USB Port Disable at factory (user configurable via BIOS)

Removable media write/boot control

Power-on password (via BIOS)

Setup password (via BIOS)

1. Models configured with Intel® Core™ processors have the ability to utilize advanced security protection for online transactions. IPT, used in conjunction with participating web sites, provides double identity authentication by adding a hardware component in addition to the usual user name and password. IPT is initialized through an HP Client Security module.

PORTS

I/O Ports - Standard

USB 2.0 2 including 1 fast charging (front);

2 including wake from S4/S5 (rear)

USB 3.1 Gen 1 2 rear

USB 3.1 Gen 2 2 front; 2 rear

USB Type-C[™] 3.1 Gen 2 1 front; 1 rear (option) Video 2 DisplayPort[™] 1.2 (rear)

1 Configurable video port (rear) (Choice of DisplayPort™ 1.2, HDMI™ 2.0, VGA, or USB

Type-C™ with alt mode display port or 15W output)

Audio 1 Headphone (front),

1 Universal Audio Jack with CTIA headset support (front));

1 Audio-out (rear), 1 Audio-in (rear)

Network Interface RJ45

I/O Ports - Optional

Serial (RS-232) 1 (rear) (optional) Serial (RS-232) and PS/2 (rear) (optional)

combination

I/O Ports - Internal Ports

Internal SATA storage connector(s) 4



Features

Internal SATA storage connector N/A (Data and Power)

Slots

M.2 PCIe (1) M.2 PCIe x1 2230 (for WLAN)

(2) M.2 PCIe x4 2280/2230 Combo (for storage)

PCI Express v3.0 x1 2
PCI Express v3.0 x16 (wired as x4) 1
PCI Express v3.0 x16 1

Bays

5.25" Half Height 1
9mm Slim Optical Disc Drive (ODD) 1
SD Card Reader 1
2.5" Internal Storage Drive 1
3.5" Internal Storage Drive 2

NOTE: The HP Z1 Entry Tower G5 can support a single graphics card up to 75W. When configured with dual graphics cards support is limited to 35W for each.



Features

SOFTWARE COMPONENTS AND APPLICATIONS WITH WINDOWS

BIOS

HP BIOSphere Gen4¹⁷
HP DriveLock & Automatic DriveLock
BIOS Update via Network
Master Boot Record Security
Power On Authentication
Secure Erase ¹⁸
Absolute Persistence Module¹⁹

Pre-boot Authentication

HP Wireless Wakeup

Software

HP Native Miracast Support¹⁵

HP Velocity

HP ePrint Driver + JetAdvantage²⁰

HP Hotkey Support - CMIT

HP Recovery Manager

HP Jumpstart

HP Support Assistant²¹

HP Noise Cancellation Software

HP WorkWise³⁶

Buy Office (sold separately)

Manageability Features

HP Driver Packs²²

HP System Software Manager (SSM)

HP BIOS Config Utility (BCU)

HP Client Catalog

HP Manageability Integration Kit Gen2²³

Ivanti Management Suite²⁴

Client Security Software

HP Client Security Suite Gen425 including:

HP Security Manager²⁶ (including Credential Manager, HP Password Manager, HP Spare Key)

HP Device Access Manager

HP Power On Authentication

Microsoft Defender²⁷

Security Management

Secure Erase¹⁸

TPM 2.0 Embedded Security Chip shipped with Windows 10 (Common Criteria EAL4+ Certified) 31

SATA 0,1 port disablement (viaBIOS)

RAID configurations³²

Serial, USB enable/disable (viaBIOS)

Power-on password (viaBIOS)

Setup password (viaBIOS)

Support for chassis padlocks and cable lock devices

Integrated hood sensor

HP Sure Click³⁷

HP Sure Start Gen430

HP Sure Run³⁴

HP Sure Recover³⁵

15. Miracast is a wireless technology your Workstation can use to project your screen to TVs, projectors, and streaming



Features

- 17. HP BIOSphere Gen4 requires Intel® or AMD 8th Gen processors. Features may vary depending on the platform and configurations.
- 18. For the methods outlined in the National Institute of Standards and Technology Special Publication 800-88 "Clear" sanitation method. HP Secure Erase does not support platforms with Intel® Optane™.
- 19. Absolute agent is shipped turned off, and will be activated when customers activate a purchased subscription. Subscriptions can be purchased for terms ranging multiple years. Service is limited, check with Absolute for availability outside the U.S. The Absolute Recovery Guarantee is a limited warranty. Certain conditions apply. For full details visit:
- http://www.absolute.com/company/legal/agreements/computrace-agreement. Data Delete is an optional service provided by Absolute Software. If utilized, the Recovery Guarantee is null and void. In order to use the Data Delete service, customers must first sign a Pre-Authorization Agreement and either obtain a PIN or purchase one or more RSA SecurID tokens from Absolute Software.
- 20. HP ePrint Driver requires an Internet connection to HP web-enabled printer and HP ePrint account registration (for a list of eligible printers, supported documents and image types and other HP ePrint details, see www.hp.com/go/eprintcenter). Print times and connection speeds may vary.
- 21. HP Support Assistant requires Windows and Internet access.
- 22. HP Driver Packs not preinstalled, however available for download at http://www.hp.com/go/clientmanagement.
- 23. HP Manageability Integration Kit can be downloaded from http://www.hp.com/go/clientmanagement.
- 24. Ivanti Management Suite subscription required.
- 25. HP Client Security Suite Gen4 requires Windows and Intel® or AMD® 8th generation processors.
- 26. HP Password Manager requires Internet Explorer or Chrome or FireFox. Some websites and applications may not be supported. User may need to enable or allow the add-on / extension in the internet browser.
- 27. Microsoft Defender Opt in and internet connection required for updates. Windows 10 required.
- 30. HP Sure Start Gen4 is available on HP Workstation products equipped with Intel® 8th generation processors
- 31. Firmware TPM is version 2.0. Hardware TPM is v1.2, which is a subset of the TPM 2.0 specification version v0.89 as implemented by Intel Platform Trust Technology (PTT).
- 32. RAID configuration is optional and does require a second hard drive.
- 34. HP Sure Run is available on HP Workstation products equipped with 8th generation Intel® or AMD® processors.
- 35. HP Sure Recover is available on HP Elite PCs with 8th generation Intel® or AMD processors and requires an open, wired network connection. Not available on platforms with multiple internal storage drives, Intel® Optane™. You must back up important files, data, photos, videos, etc. before use to avoid loss of data.
- 36. HP WorkWise smartphone app is available as a free download on Google Play.
- 37. HP Sure Click is available on most HP PCs and supports Microsoft® Internet Explorer, Google Chrome, and Chromium™. Supported attachments include Microsoft Office (Word, Excel, PowerPoint) and PDF files in read only mode, when Microsoft Office or Adobe Acrobat are installed.



Features

ENVIRONMENTAL & INDUSTRY

ENERGY STAR® certified models available

EPEAT®2019 Gold registered in the United States*
Low halogen (chassis, all internal components and modules)¹
TAA compliant models available

*Based on US EPEAT® registration according to IEEE 1680.1-2018 EPEAT®. EPEAT® status varies by country. Visit www.epeat.net for more information.

1. External power supplies, power cords, cables and peripherals are not Low Halogen. Service parts obtained after purchase may not be Low Halogen.

UNIT ENVIRONMENT AND OPERATING CONDITIONS

General Unit Operating Guidelines

- Keep the computer away from excessive moisture, direct moisture and the extremes of heat and cold, to ensure that unit
 is operated within the specified operating range.
- Leave a 10.2 cm (4 in) clearance on all vented sides of the computer to permit the required airflow.
- Never restrict airflow into the computer by blocking any vents or air intakes.
- Do not stack computers on top of each other or place computers so near each other that they are subject to each other's re-circulated or preheated air.
- Occasionally clean the air vents on the front, back, and any other vented side of the computer. Lint, dust and other foreign matter can block the vents and limit the airflow.
- If the computer is to be operated within a separate enclosure, intake and exhaust ventilation must be provided on the enclosure, and the same operating guidelines listed above will still apply.

Temperature Range Operating: 50° to 95° F (10° to 35° C)¹

Non-operating: -22° to 140° F (-30° to 60° C)

Relative Humidity Operating: 10% to 90% (non-condensing at ambient)

Non-operating: 5% to 95% (non-condensing at ambient)

Maximum Altitude Operating: 5000m

(unpressurized) Non-operating: 50000ft (15240 m)

1. Operating temperature is de-rated 1.0 deg C per 300 m (1000 ft) to 3000 m (10,000 ft) above sea level, no direct sustained sunlight. Maximum rate of change is 10 deg C/Hr. The upper limit may be limited by the type and number of options installed.



Features

Environmental Data

Eco-Label Certifications & declarations	This product has received or is in the process of being certified to the following approvals and may be labeled with one or more of these marks: • IT ECO declaration • US ENERGY STAR® • EPEAT® 2019 Gold registered in the United States* *Based on US EPEAT® registration according to IEEE 1680.1-2018 EPEAT®. EPEAT® status varies by country. Visit www.epeat.net for more information.			
System Configuration	The configuration used for the Energy Consumption and Declared Noise Emissions data for the Desktop model is based on a Typically Configured Desktop.			
Energy Consumption (in accordance with US ENERGY STAR® test method)	115VAC, 60Hz	230VAC, 50Hz	100VAC, 60Hz	
Normal Operation (Short idle)	17.22 W	15.78 W	17.40 W	
Normal Operation (Long idle)	16.51 W	15.22 W	16.42 W	
Sleep	1.38 W	1.36 W	1.39 W	
Off	0.77 W	0.79 W	0.78 W	
Heat Dissipation*	family does not offer ENERGY STAR® compliant configurations, then energy efficiency data listed is for a typically configured PC featuring a hard disk drive, a high efficiency power supply, and a Microsoft Windows® operating system. 115VAC, 60Hz 230VAC, 50Hz 100VAC, 60Hz			
Normal Operation (Short idle)	60 BTU/hr	54 BTU/hr	59 BTU/hr	
Normal Operation (Long idle)	56 BTU/hr	52 BTU/hr	56 BTU/hr	
Sleep	5 BTU/hr	5 BTU/hr	5 BTU/hr	
Off	3 BTU/hr	3 BTU/hr	3 BTU/hr	
	NOTE: Heat dissipation is calculated based on the measured watts, assuming the service level is attained for one hour.			
Declared Noise Emissions (in accordance with ISO 7779 and ISO 9296)	Sound Power (L _{WAd} , bels)		Sound Pressure (L _{pAm} , decibels)	
Typically Configured – Idle	3.3		24	
Fixed Disk – Random writes	3.3		23	
Longevity and Upgrading	This product can be upgraded, possibly extending its useful life by several years. Upgradeable features and/or components contained in the product may include: Spare parts are available throughout the warranty period and or for up to "5" years after the end of production.			



Features

Batteries	This battery(s) in this product comply with EU Directive 2006/66/EC				
	Batteries used in the product do not contain:				
	Mercury greater the1ppm by weight				
	Cadmium greater than 20ppm by weight				
	Battery size: CR2032 (coin cell)				
	Battery type: Lithium				
Additional Information	• This product is in compliance with the Restrictions of Hazardous Substances (RoHS) directive - 2011/65/EC.				
	• This HP product is designed to comply with the Waste Electrical and Electronic Equipment (WEEE) Directive — 2002/96/EC.				
	• This product is in compliance with California Proposition 65 (State of California; Safe Drinking Water and Toxic Enforcement Act of 1986).				
	• This product is in compliance with the IEEE 1680 (EPEAT) standard at the <gold> level in the U.S. See http://www.epeat.net for registration status by country. Search keyword generator on HP's 3rd</gold>				
	party option store for solar generator accessories at http://www.hp.com/go/options				
	 Plastics parts weighing over 25 grams used in the product are marked per ISO11469 and ISO1043. This product contains 0% post-consumer recycled plastic (by wt.) 				
		t is 95.1% recycle-able when properly disposed of at end	of life.		
Packaging Materials	External:	PAPER/Corrugated	145 g		
	Internal:	PLASTIC/EPE (Expanded Polyethylene)	288 g		
		PLASTIC/Polyethylene low density	30 g		
Material Usage	This product does not contain any of the following substances in excess of regulatory limits (refer to the HP General Specification for the Environment at				
	http://www.hp.com/hpinfo/globalcitizenship/environment/pdf/gse.pdf):				
	• Asbestos				
	 Certain Azo Colorants Certain Brominated Flame Retardants – may not be used as flame retardants in plastics Cadmium Chlorinated Hydrocarbons Chlorinated Paraffins Formaldehyde Halogenated Diphenyl Methanes 				
		• Lead carbonates and sulfates			
		Lead and Lead compounds			
	Mercuric Oxide Batteries Nickel finishes must not be used on the outernal surface designed to be frequently handled or				
	Nickel – finishes must not be used on the external surface designed to be frequently handled or carried by the user.				
	carried by the user. • Ozone Depleting Substances				
	Polybrominated Biphenyls (PBBs)				
	Polybrominated Biphenyl Ethers (PBBEs)				
	Polybrominated Biphenyl Oxides (PBBOs)				
	Polychlorinated Biphenyl (PCB)				
	Polychlorinated Terphenyls (PCT) Polyminul Chloride (PVC)				
	• Polyvinyl Chloride (PVC) — except for wires and cables, and certain retail packaging has been voluntarily removed from most applications.				
	Radioactive Substances				
		Tributyl Tin (TBT), Triphenyl Tin (TPT), Tributyl Tin Oxide (TBTO)			
	1	(1217) The state of the state o			



Features

Packaging Usage HP follows these quidelines to decrease the environmental impact of product packaging: • Eliminate the use of heavy metals such as lead, chromium, mercury and cadmium in packaging materials. • Eliminate the use of ozone-depleting substances (ODS) in packaging materials. • Design packaging materials for ease of disassembly. Maximize the use of post-consumer recycled content materials in packaging materials. Use readily recyclable packaging materials such as paper and corrugated materials. • Reduce size and weight of packages to improve transportation fuel efficiency. • Plastic packaging materials are marked according to ISO 11469 and DIN 6120 standards. HP Inc. offers end-of-life HP product return and recycling programs in many geographic areas. To End-of-life Management and Recycling recycle your product, please go to: http://www.hp.com/go/reuse-recycle or contact your nearest HP sales office. Products returned to HP will be recycled, recovered or disposed of in a responsible manner. The EU WEEE directive (2002/95/EC) requires manufacturers to provide treatment information for each product type for use by treatment facilities. This information (product disassembly instructions) is posted on the Hewlett Packard web site at: http://www.hp.com/go/recyclers. These instructions may be used by recyclers and other WEEE treatment facilities as well as HP OEM customers who integrate and re-sell HP equipment. **Global Citizenship Report** http://www.hp.com/hpinfo/globalcitizenship/gcreport/index.html **Eco-label certifications** http://www8.hp.com/us/en/hp-information/environment/ecolabels.html ISO 14001 certificates: http://www.hp.com/hpinfo/globalcitizenship/environment/pdf/PC_GBU_Product_Design_ISO_14K Certificate.pdf

SERVICE AND SUPPORT

and

On-site Warranty¹⁵: Three-year (3-3-3) limited warranty delivers three years of on-site, next business day¹⁶ service for parts and labor and includes free support 24 x 7¹⁷. Three-year onsite and labor are not available in all countries. Service offers terms up to 5 years by choosing an optional HP Care Pack. To choose the right level of service for your HP product, visit HP Care Pack Central: http://www.hp.com/go/cpc.¹⁸

http://www.hp.com/hpinfo/globalcitizenship/environment/pdf/cert.pdf

- 15. Terms and conditions may vary by country. Certain restrictions and exclusions apply. Other warranty variations may be offered in your region.
- 16. On-site service may be provided pursuant to a service contract between HP and an authorized HP third-party provider, and is not available in certain countries. Global service response times are based on commercially reasonable best effort and may vary by country.
- 17. Technical telephone support applies only to HP-configured and third-party HP qualified hardware and software. Toll-free calling and 24 x 7 support may not be available in some countries.
- 18. Service levels and response times for HP Care Packs may vary depending on your geographic location. Service starts on date of hardware purchase. Restrictions and limitations apply. For details, visit www.hp.com/go/cpc. HP services are governed by the applicable HP terms and conditions of service provided or indicated to Customer at the time of purchase. Customer may have additional statutory rights according to applicable local laws, and such rights are not in any way affected by the HP terms and conditions of service or the HP Limited Warranty provided with your HP Product.

CERTIFICATION AND COMPLIANCE



Features

Energy Efficiency Compliance

ENERGY STAR® certified and EPEAT® 2019 registered 19

19. Based on US EPEAT® registration according to IEEE 1680.1-2018 EPEAT®. EPEAT® status varies by country. Visit www.epeat.net for more information.





GRAPHICS

Intel® UHD Graphics (integrat VGA Controller			
vga controller	Integrated		
DisplayPort™ 1.2	Multimode capable; supports HDCP, Display Port Audio (2 streams), HBR2 link rates and Multi- Stream Technology for a maximum of 3 displays connected to any output controlled by Intel® Graphics		
HDMI (optional)	Supports HDMI 2.0a features Supports HDCP 2.2 Supports BT2020 and HDR playback (7th Gen processors only)		
VGA (optional)	VGA ouput		
USB-C™ DP Alt Mode (optional)	DisplayPort over the optional USB-C™ module		
Memory	The actual amount of maximum graphics memory can be >4GB. System memory is allocated for graphics as needed using Intel's Dynamic Video Memory Technology (DVMT), to provide an optimal balance between graphics and system memory use.		
Maximum Color Depth	up to 10 bits/color		
Graphics/Video API Support	HEVC 10b Enc/Dec HW VP9 10b Dec HW HDR Rec. 2020 DX12		
34" UHD Supported Resolutions and Refresh Rates. Other resolutions may also work.	DX12 640x480 60 Hz640x480 67Hz 640x480 72Hz 640x480 75Hz 720x400 70Hz 800x600 60Hz 800x600 75Hz 1024x768 60Hz 1024x768 75Hz 1280x960 60Hz 1280x720 60Hz 1280x1024 60Hz 1280x1024 75Hz 1440x900 60Hz 1440x900 75Hz 1680x1050 60Hz 1920x1080 60Hz 1920x1080 60Hz 3440x1440 60Hz (Native Resolution)		

NVIDIA® GeForce® GTX 1060 3 GB Graphics Card

 Engine Clock
 1506 MHz

 Memory Clock
 4004 MHz

 Memory Size(width)
 3 GB(192-bit)

 Memory Type
 128M x 32 GDDR5

 Max. Resolution(DVI)
 2560x1600@60Hz

 Max. Resolution(HDMI)
 4096x2160@60Hz

 Max. Resolution(DP)
 5120x3200@60Hz

Multi Display Support 4 displays





HDCP Compliance Yes

Rear I/O connectors(bracket) DVI-D+HDMI+DPx3

Cooling(active/passive) Active fan-sink (Active cooling with dynamic speed)

Total power consumption(W) <120W

PCB form-factor with bracket ATX (Full height) PCB with ATX dual slot bracket

NVIDIA® GeForce® RTX 2080 8GB Graphics Card

 Engine Clock
 1710 MHz

 Memory Clock
 7000 MHz

 Memory Size(width)
 8GB (256-bit)

 Memory Type
 256M x 32 GDDR6

 Max. Resolution(Virtual Link)
 3840 x 2160@60Hz

 Max. Resolution(HDMI)
 4096 x 2160@60Hz

 Max. Resolution(DP)
 7680 x 4320@60Hz

Multi Display Support 4 displays

HDCP Compliance

Rear I/O connectors(bracket) DPx3 + HDMI + Virtual Link

Yes

Cooling(active/passive) Active fan-sink (Active cooling with dynamic speed)

Total power consumption(W) <250W

PCB form-factor with bracket ATX (Full height) PCB with ATX dual slot bracket

AMD® Radeon™ RX550 4 GB FH PCIe x16

Engine Clock1183MHzMemory Clock7 GbpsMemory Size(width)4 GB(128-bit)Memory TypeGDDR5

 Max. Resolution(HDMI)
 4096x2160 @ 60Hz

 Max. Resolution(DP)
 5120x2880 @ 60Hz

Multi Display Support 3 displays

HDCP Compliance Yes

Rear I/O connectors(bracket) HDMI, DPx2

Cooling(active/passive) Active fan-sink (Active cooling with dynamic speed)

Total power consumption(W) <62W

PCB form-factor with bracket ATX (Full height) PCB with ATX single slot bracket

AMD® Radeon™ RX580 4 GB FH PCIe x16

Engine Clock 1266 MHz **Memory Clock** 8gbs

 Memory Size(width)
 4 GB (256-bit)

 Memory Type
 128M x 32 GDDR5

 Max. Resolution(HDMI)
 4096x2160@60Hz

 Max. Resolution(DP)
 5120x3200@60Hz

Multi Display Support 4 displays



Technical Specifications

HDCP Compliance Yes

Rear I/O connectors(bracket) DP*3 + HDMI

Cooling(active/passive) Active fan-sink (Active cooling with dynamic speed)

Total power consumption(W) <150W

PCB form-factor with bracket ATX (Full height) PCB with ATX dual slot bracket

NVIDIA® Quadro® P400 2GB Graphics Card

Engine Clock 1252 MHz 2000 MHz **Memory Clock** Memory Size(width) 2GB (64-bit) 256M x 32 GDDR5 **Memory Type** 5120x32880@60Hz Max. Resolution(DP)

Multi Display Support 3 displays **HDCP Compliance** Yes Rear I/O connectors(bracket) mDPx3

Cooling(active/passive) Active fan-sink (Active cooling with dynamic speed)

Total power consumption(W) <30W

PCB form-factor with bracket LP PCB with LP bracket

AMD® Radeon™ R7 430 2GB VGA+DP Graphics Card

Engine Clock 780 MHz **Memory Clock** 1100 MHz Memory Size(width) 2GB(128-bit) 128M x 32 GDDR5 **Memory Type** Max. Resolution(HDMI) 2048x1536

Max. Resolution(DP) 4096x2160@60Hz

Multi Display Support 2 displays **HDCP Compliance** Yes

Rear I/O connectors(bracket) VGA+DP

Cooling(active/passive) Active fan-sink (Active cooling with dynamic speed)

Total power consumption(W) <50W

PCB form-factor with bracket LP PCB with FH/LP bracket

AMD® Radeon™ R7 430 2GB 2DP Graphics Card

Engine Clock 780 MHz **Memory Clock** 1100 MHz Memory Size(width) 2GB(128-bit) 128M x 32 GDDR5 **Memory Type** Max. Resolution(DP) 4096x2160@60Hz

Multi Display Support 2 displays **HDCP Compliance** yes

Rear I/O connectors(bracket) 2DP

Cooling(active/passive) Active fan-sink(Active cooling with dynamic speed)



Technical Specifications

Total power consumption(W) <50W

PCB form-factor with bracket LP PCB with FH/LP bracket





STORAGE

500 GB 7200RPM 3.5in SATA HDD

Capacity500 GBRotational Speed7,200 rpmInterfaceSATA 6.0 Gb/s

Buffer Size 16 MB

 Logical Blocks
 976,773,168

 Seek Time
 11 ms (Average)

 Height
 1 in/2.54 cm

Media diameter: 3.5 in/8.89 cm

Width Physical size: 4 in/10.2 cm Operating Temperature 41° to 131° F (5° to 55° C)

NOTE: For hard drives and solid state drives, GB = 1 billion bytes. TB = 1 trillion bytes. Actual formatted capacity is less. Up to 36 GB (for Windows 10) of system disk is reserved for the system recovery software.

1 TB 7200RPM 3.5in SATA HDD

Capacity 1TB

Rotational Speed 7,200 rpm Interface SATA 6 Gb/s **Buffer Size** 32 MB

 Logical Blocks
 1,953,525,168

 Seek Time
 11 ms (Average)

 Height
 1 in/2.54 cm

Media diameter: 3.5 in/8.89 cm

Width (nominal)Physical size: 4 in/10.2 cmOperating Temperature41° to 131° F (5° to 55° C)

NOTE: For hard drives and solid state drives, GB = 1 billion bytes. TB = 1 trillion bytes. Actual formatted capacity is less. Up to 36 GB (for Windows 10) of system disk is reserved for the system recovery software.

2 TB 7200RPM 3.5in SATA HDD

Capacity2 TBRotational Speed7,200 rpmInterfaceSATA 6 Gb/sBuffer Size64 MB

 Logical Blocks
 1,953,525,168

 Seek Time
 11 ms (Average)

 Height
 1.028 in/26.11 mm

 Width (nominal)
 4.0 in/101.6 mm





Operating Temperature 41° to 131° F (5° to 55° C)

NOTE: For hard drives and solid state drives, GB = 1 billion bytes. TB = 1 trillion bytes. Actual formatted capacity is less. Up to 36 GB (for Windows 10) of system disk is reserved for the system recovery software.

500 GB 7200RPM 2.5in SATA HDD

Capacity500 GBRotational Speed7,200 rpmInterfaceSATA 6 Gb/sBuffer Size16 MB

Logical Blocks 976,773,168 **Seek Time** 12 ms (Average)

Height0.267 in/6.8 mm (nominal)Width (nominal)2.75 in/70 mm (nominal)Operating Temperature41° to 131° F (5° to 55° C)

NOTE: For hard drives and solid state drives, GB = 1 billion bytes. TB = 1 trillion bytes. Actual formatted capacity is less. Up to 36 GB (for Windows 10) of system disk is reserved for the system recovery software.

1 TB 7200RPM 2.5in SATA HDD

Capacity 1 TB

Rotational Speed 7,200 rpm
Interface SATA 6 Gb/s
Buffer Size 32 MB

Logical Blocks 1,953,525,168 **Seek Time** 12 ms (Average)

Height0.374 in/9.5 mm (nominal)Width (nominal)2.75 in/70 mm (nominal)Operating Temperature41° to 131° F (5° to 55° C)

NOTE: For hard drives and solid state drives, GB = 1 billion bytes. TB = 1 trillion bytes. Actual formatted capacity is less. Up to 36 GB (for Windows 10) of system disk is reserved for the system recovery software.

2 TB 5400RPM 2.5in SATA HDD

Capacity 2TB

Rotational Speed5,400 rpmInterfaceSATA 6 Gb/sBuffer Size128MB

Logical Blocks 3,907,050,336 **Seek Time** 12 ms (Average)





Height0.374 in/9.5 mm (nominal)Width (nominal)2.75 in/70 mm (nominal)Operating Temperature41° to 131° F (5° to 55° C)

NOTE: For hard drives and solid state drives, GB = 1 billion bytes. TB = 1 trillion bytes. Actual formatted capacity is less. Up to 36 GB (for Windows 10) of system disk is reserved for the system recovery software.

500 GB 7200RPM 2.5in Self Encrypted OPAL2 SATA HDD

Capacity 500 GB

Architecture Self-Encrypting (SED) Solid State Drive with SATA interface

InterfaceSATA 6 Gb/sBuffer Size32 MBLogical Blocks976,773,168

Logical Blocks 976,773,168 **Seek Time** 12 ms (Average)

 Height
 0.267 in/6.8 mm (nominal)

 Width
 2.75 in/70 mm (nominal)

 Operating Temperature
 41° to 131° F (5° to 55° C)

NOTE: For hard drives and solid state drives, GB = 1 billion bytes. TB = 1 trillion bytes. Actual formatted capacity is less. Up to 36 GB (for Windows 10) of system disk is reserved for the system recovery software.

500 GB 7200RPM 2.5in Self Encrypted Federal Information Processing Standard SATA HDD

Capacity 500 GB

Architecture Self-Encrypting (SED) Solid State Drive with SATA interface

InterfaceSATA 6 Gb/sBuffer Size32 MBLogical Blocks976,773,168Seek Time12 ms (Average)

 Height
 0.267 in/6.8 mm (nominal)

 Width
 2.75 in/70 mm (nominal)

 Operating Temperature
 41° to 131° F (5° to 55° C)

NOTE: For hard drives and solid state drives, GB = 1 billion bytes. TB = 1 trillion bytes. Actual formatted capacity is less. Up to 36 GB (for Windows 10) of system disk is reserved for the system recovery software.

500 GB 5400RPM 2.5in SATA SSHD

Capacity 500 GB
Rotational Speed 5,400 rpm

Drive Type Solid State Hybrid Drive (SSHD) technology with NAND Flash

Interface SATA 6 Gb/s



Technical Specifications

Buffer Size64 MBNAND Flash8GB

Seek Time 12 ms (Average)

 Height
 0.267 in/6.8 mm (nominal)

 Width
 2.75 in/70 mm (nominal)

 Operating Temperature
 41° to 131° F (5° to 55° C)

NOTE: For hard drives and solid state drives, GB = 1 billion bytes. TB = 1 trillion bytes. Actual formatted capacity is less. Up to 36 GB (for Windows 10) of system disk is reserved for the system recovery software.

1 TB 5400RPM 2.5in SATA SSHD

Capacity 1 TB
Rotational Speed 5,400 rpm

Drive Type Solid State Hybrid Drive (SSHD) technology with NAND Flash

InterfaceSATA 6 Gb/sBuffer Size64 MBNAND Flash8GB

Seek Time 12 ms (Average)

Height0.374 in/9.5 mm (nominal)Width2.75 in/70 mm (nominal)Operating Temperature41° to 131° F (5° to 55° C)



128 GB 2.5in SATA Three Layer Cell SSD

Drive Weight <50g
Capacity 128 GB
Height 7mm
Length 100.45mm
Width 69.85mm
Interface SATA 3.0 (6Gb/s)

Performance Up to Random Read/Write = 70K/40K IOPS

Maximum Sequential ReadUp to 530MB/sMaximum Sequential WriteUp to 380MB/sLogical Blocks250,069,680

Operating Temperature 0° to 70°C (32° to 158°F) [ambient temp]

Features DIPM; TRIM

NOTE: For hard drives and solid state drives, GB = 1 billion bytes. TB = 1 trillion bytes. Actual formatted capacity is less. Up to 36 GB (for Windows 10) of system disk is reserved for the system recovery software.

256 GB 2.5in SATA Three Layer Cell SSD

Drive Weight<62g</td>Capacity256GBHeight7mmLength100.45mmWidth69.85mmInterfaceSATA 3.0 (6Gb/s)

Performance Up to Random Read/Write = 55K/68K IOPS

Maximum Sequential ReadUp to 530MB/sMaximum Sequential WriteUp to 450MB/sLogical Blocks500,118,192

Operating Temperature 0° to 70°C (32° to 158°F) [ambient temp]

Features DIPM; TRIM

512GB 2.5in SATA Three Layer Cell SSD

Drive Weight<50g</td>Capacity512 GBHeight7mmLength100.45mmWidth69.85mmInterfaceSATA 3.0 (6Gb/s)

Performance Up to Random Read/Write = 92K/83K IOPS

Maximum Sequential ReadUp to 530MB/sMaximum Sequential WriteUp to 500MB/sLogical Blocks1,000,215,216

Operating Temperature 0° to 70°C (32° to 158°F) [ambient temp]

Features DIPM; TRIM

NOTE: For hard drives and solid state drives, GB = 1 billion bytes. TB = 1 trillion bytes. Actual formatted capacity is less. Up to 36 GB (for Windows 10) of system disk is reserved for the system recovery software.

256 GB 2.5in SATA Self Encrypted OPAL2 Three Layer Cell SSD

Drive Weight <50g
Capacity 256 GB
Height 7mm
Length 100.45mm
Width 69.85mm
Interface SATA 3.0 (6Gb/s)

Performance Up to Random Read/Write = 55K/80K IOPS

Maximum Sequential ReadUp to 530MB/sMaximum Sequential WriteUp to 500MB/sLogical Blocks500,118,192

Operating Temperature0° to 70°C (32° to 158°F) [ambient temp] **Features**DIPM; TRIM; TCG-OPAL2.0 security

512 GB 2.5in SATA Self Encrypted OPAL2 Three Layer Cell SSD

Drive Weight<50g</td>Capacity512 GBHeight7mmLength100.45mmWidth69.85mmInterfaceSATA 3.0 (6Gb/s)

Performance Up to Random Read/Write = 92K/83K IOPS

Maximum Sequential ReadUp to 530MB/sMaximum Sequential WriteUp to 500MB/sLogical Blocks1,000,215,216

Operating Temperature0° to 70°C (32° to 158°F) [ambient temp] **Features**DIPM; TRIM; TCG-OPAL2.0 security

NOTE: For hard drives and solid state drives, GB = 1 billion bytes. TB = 1 trillion bytes. Actual formatted capacity is less. Up to 36 GB (for Windows 10) of system disk is reserved for the system recovery software.

256 GB 2.5in SATA Self Encrypted Federal Information Processing Standard SSD

Drive Weight <40g
Capacity 256 GB
Height 7mm
Length 100.45mm
Width 69.85mm
Interface SATA 3.0 (6Gb/s)

Performance Up to Random Read/Write = 55K/83K IOPS

Maximum Sequential ReadUp to 530MB/sMaximum Sequential WriteUp to 500MB/sLogical Blocks500,118,192

Operating Temperature 0° to 70°C (32° to 158°F) [ambient temp]

Features DIPM; TRIM; FIPS 140-2 security

512 GB 2.5in SATA Self Encrypted Federal Information Processing Standard SSD

Drive Weight<45g</td>Capacity512 GBHeight7mmLength100.45mmWidth69.85mmInterfaceSATA 3.0 (6Gb/s)

Performance Up to Random Read/Write = 92K/83K IOPS

Maximum Sequential ReadUp to 530MB/sMaximum Sequential WriteUp to 500MB/sLogical Blocks1,000,215,216

Operating Temperature 0° to 70°C (32° to 158°F) [ambient temp]

Features DIPM; TRIM; FIPS 140-2 security

NOTE: For hard drives and solid state drives, GB = 1 billion bytes. TB = 1 trillion bytes. Actual formatted capacity is less. Up to 36 GB (for Windows 10) of system disk is reserved for the system recovery software.

128 GB M.2 2280 PCIe NVMe SSD

Drive Weight < 10g
Capacity 128GB
Height 2.38mm
Length 80mm
Width 22mm
Interface PCIE Gen3

Performance Up to Random Read/Write = 60K/50K IOPS

Maximum Sequential ReadUp to 1400MB/sMaximum Sequential WriteUp to 395MB/sLogical Blocks250,069,680

Operating Temperature 0° to 70°C (32° to 158°F) [ambient temp]

Features APST; ASPM L1.2; NVME spec 1.2

256 GB M.2 2280 PCIe NVMe SSD

Drive Weight< 10g</td>Capacity256GBHeight2.38mmLength80mmWidth22mmInterfacePCIE Gen3

Performance Up to Random Read/Write = 120K/170K IOPS

Maximum Sequential ReadUp to 1600MB/sMaximum Sequential WriteUp to 780MB/sLogical Blocks500,118,192

Operating Temperature 0° to 70°C (32° to 158°F) [ambient temp] **Features** APST; ASPM L1.2; NVME spec 1.2

NOTE: For hard drives and solid state drives, GB = 1 billion bytes. TB = 1 trillion bytes. Actual formatted capacity is less. Up to 36 GB (for Windows 10) of system disk is reserved for the system recovery software.

512 GB M.2 2280 PCIe NVMe SSD

Drive Weight < 10g
Capacity 512GB
Height 2.38mm
Length 80mm
Width 22mm
Interface PCIE Gen3

Performance Up to Random Read/Write = 200K/180K IOPS

Maximum Sequential ReadUp to 1600MB/sMaximum Sequential WriteUp to 860MB/sLogical Blocks1,000,215,216

Operating Temperature 0° to 70°C (32° to 158°F) [ambient temp]

Features APST; ASPM L1.2; NVME spec 1.2

128 GB M.2 2280 PCIe NVMe Three Layer Cell SSD

Drive Weight< 10g</th>Capacity128GBHeight2.38mmLength80mmWidth22mmInterfacePCIE Gen3x4

Performance Up to Random Read/Write = 140K/40K IOPS

Maximum Sequential ReadUp to 2800MB/sMaximum Sequential WriteUp to 600MB/sLogical Blocks250,069,680

Operating Temperature 0° to 70°C (32° to 158°F) [ambient temp] **Features** APST; ASPM L1.2; NVME spec 1.2

NOTE: For hard drives and solid state drives, GB = 1 billion bytes. TB = 1 trillion bytes. Actual formatted capacity is less. Up to 36 GB (for Windows 10) of system disk is reserved for the system recovery software.

256 GB M.2 2280 PCIe NVMe Three Layer Cell SSD

Drive Weight < 10g
Capacity 256GB
Height 2.38mm
Length 80mm
Width 22mm
Interface PCIE Gen3x4

Performance Up to Random Read/Write = 150K/180K IOPS

Maximum Sequential ReadUp to 2700MB/sMaximum Sequential WriteUp to 1000MB/sLogical Blocks500,118,192

Operating Temperature 0° to 70°C (32° to 158°F) [ambient temp]

Features APST; ASPM L1.2; NVME spec 1.2

512 GB M.2 2280 PCIe NVMe Three Layer Cell SSD

Drive Weight< 10g</th>Capacity512GBHeight2.38mmLength80mmWidth22mmInterfacePCIE Gen3x4

Performance Up to Random Read/Write = 270K/235K IOPS

Maximum Sequential ReadUp to 2900MB/sMaximum Sequential WriteUp to 1100MB/sLogical Blocks1,000,215,216

Operating Temperature 0° to 70°C (32° to 158°F) [ambient temp] **Features** APST; ASPM L1.2; NVME spec 1.2

NOTE: For hard drives and solid state drives, GB = 1 billion bytes. TB = 1 trillion bytes. Actual formatted capacity is less. Up to 36 GB (for Windows 10) of system disk is reserved for the system recovery software.

1 TB M.2 2280 PCIe NVMe Three Layer Cell SSD

Drive Weight < 10g
Capacity 1TB
Height 2.38mm
Length 80mm
Width 22mm
Interface PCIE Gen3x4

Performance Up to Random Read/Write = 290K/240K IOPS

Maximum Sequential ReadUp to 2900MB/sMaximum Sequential WriteUp to 2100MB/sLogical Blocks2,000,409,264

Operating Temperature 0° to 70°C (32° to 158°F) [ambient temp]

Features APST; ASPM L1.2; NVME spec 1.2

256 GB M.2 2280 PCIe NVMe Self Encrypted OPAL2 Three Layer Cell SSD

Drive Weight< 10g</th>Capacity256GBHeight2.38mmLength80mmWidth22mmInterfacePCIE Gen3x4

Performance Up to Random Read/Write = 150K/180K IOPS

Maximum Sequential ReadUp to 2700MB/sMaximum Sequential WriteUp to 1000MB/sLogical Blocks500,118,192

Operating Temperature 0° to 70°C (32° to 158°F) [ambient temp]

Features APST; ASPM L1.2; NVME spec 1.2; TCG-OPAL2 security

NOTE: For hard drives and solid state drives, GB = 1 billion bytes. TB = 1 trillion bytes. Actual formatted capacity is less. Up to 36 GB (for Windows 10) of system disk is reserved for the system recovery software.

512 GB M.2 2280 PCIe NVMe Self Encrypted OPAL2 Three Layer Cell SSD

Drive Weight< 10g</th>Capacity512 GBHeight2.38mmLength80mmWidth22mmInterfacePCIE Gen3x4

Performance Up to Random Read/Write = 270K/235K IOPS

Maximum Sequential ReadUp to 2900MB/sMaximum Sequential WriteUp to 1100MB/sLogical Blocks1,000,215,216

Operating Temperature 0° to 70°C (32° to 158°F) [ambient temp]

Features APST; ASPM L1.2; NVME spec 1.2; TCG-OPAL2 security

Technical Specifications

HP 9.5mm Slim DVD-ROM Drive

Height 9.5 mm height

Orientation Either horizontal or vertical

Interface type SATA/ATAPI

Dimensions (W x H x D) 5.04 x 0.37 x 5.0 in (128 x 9.5 x 127 mm) without bezel

Weight (max) Up to 0.31 lb (140g) without bezel

Read Speeds DVD+R/-R/+RW/

> -RW/+R DL /-R DL Up to 8X DVD-ROM Up to 8X CD-ROM, CD-R Up to 24X CD-RW Up to 24X

Access time

(typical reads, including

settling) **Power**

Random: DVD-ROM: 170 ms (typical), CD-ROM: 170 ms (typical) Full stroke: DVD-ROM: 320 ms (typical), CD-ROM: 320 ms (typical)

DC Power Requirement 5 VDC ± 5%-100 mV ripple p-p DC Current 5 VDC (< 1000 mA typical, 1600 mA maximum)

Environmental conditions

(operating - non-condensing)

Temperature 41° to 122° F (5° to 50° C)

Source Slimline SATA DC power receptacle

Relative Humidity 10% to 80%

Maximum Wet Bulb Temperature 84° F (29° C) No support for DVD-RAM. Actual speeds may vary.

HP 9.5mm Slim DVD Writer Drive

Height 9.5 mm height

Orientation Either horizontal or vertical

Interface type SATA/ATAPI

Disc recording capacity Up to 8.5 GB DL or 4.7 GB standard

Dimensions (W x H x D) 5.04 x 0.37 x 5.0 in (128 x 9.5 x 127 mm) without bezel

Weight (max) 0.31 lb (140 q) **Read Speeds** DVD-R DL - Up to 6X DVD+R - Up to 8X

DVD+RW - Up to 8X DVD+R DL - Up to 6X DVD-R - Up to 8X DVD-RW - Up to 6X CD-R - Up to 24X CD-RW - Up to 10X

DVD-RW, DVD+RW - Up to 8X DVD-R DL, DVD+R DL - Up to 8X DVD+R, DVD-R - Up to 8X

DVD-ROM DL, DVD-ROM - Up to 8X

CD-ROM, CD-R - Up to 24X

CD-RW - Up to 24X

(typical reads, including

settling)

Stop Time 6 seconds (typical)

Source Slimline SATA DC power receptacle **Power**

Access time

Random DVD-ROM: 170 ms (typical), CD-ROM: 170 ms (typical)

Full Stroke DVD-ROM: 320 ms (typical), CD-ROM: 320 ms (typical)

DC Power Requirement 5 VDC ± 5%-100 mV ripple p-p DC Current 5 VDC (< 1000 mA typical, 1600 mA maximum)

Environmental conditions (operating - non-condensing)

Temperature 41° to 122° F (5° to 50° C)

Relative Humidity 10% to 80%

Maximum Wet Bulb Temperature 84° F (29° C)

No support for DVD-RAM. Actual speeds may vary. Don't copy copyright-protected materials. Double Layer discs can store more data than single layer discs. Discs burned with this drive may

not be compatible with many existing single-layer DVD drives and players.

HP 9.5mm Slim Blu-Ray Writer Drive

Height 9.5 mm height

Orientation Either horizontal or vertical

Interface type SATA/ATAPI

Disc recording capacity Up to 128 GB QL, 100 GB TL, 50 GB DL or 25 GB standard SL **Dimensions (W x H x D)** 5.04 x 0.37 x 5.0 in (128 x 9.5 x 127 mm) without bezel

Weight (max) 0.29 lb (132 g)

BD-R Up to 4X
BD-RE Up to 2X
BD-R Up to 6X
BD-RE Up to 2X
DVD-R Up to 8X
DVD-RW Up to 6X
DVD+R Up to 8X
DVD+RW Up to 8X
DVD-RW Up to 8X
DVD-RAM Up to 5X
CD-R Up to 24X

Write Speeds CD-RW Up to 10X
Read Speeds BD-R Up to 6X
BD-RE Up to 4X

BD-ROM Up to 6X
BD-R Up to 6X
BD-RE Up to 6X
DVD-ROM Up to 8X
DVD-R Up to 8X
DVD-RW Up to 8X
DVD+R Up to 8X
DVD+R Up to 8X
DVD+R Up to 8X
BDMV (AACS Compliant

Disc)

Up to 6x/2x (Read/Play) DVD-RAM Up to 5x DVD-Video (CSS Compliant Disc) Up to 8x/4x (Read/Play)

CD-R/RW/ROM Up to 24x

CD-DA (DAE) Up to 24X/10X (Read/Play)

Access time (typical reads, including

CD-ROM: 165 ms (typical)

settling)

Full Stroke BD-ROM: 350 ms (typical), DVD-ROM: 345 ms (typical),

Random BD-ROM: 205 ms (typical), DVD-ROM: 185 ms (typical),

CD-ROM: 340 ms (typical)



Technical Specifications

Power Source Slimline SATA DC power receptacle

DC Power Requirement 5 VDC ± 5%-100 mV ripple p-p DC Current 5 VDC -1200 mA typical, 2000 mA maximum

Environmental conditions (operating - non-condensing)

Temperature 41° to 122° F (5° to 50° C)

Relative Humidity 10% to 80%

Maximum Wet Bulb Temperature 84° F (29° C)

With Blu-Ray, certain disc, digital connection, compatibility and/or performance issues may arise, and do not constitute defects in the product. Flawless playback on all systems is not guaranteed. In order for some Blu-ray titles to play, they may require a DVI or HDMI digital connection and your display may require HDCP support. HD-DVD movies cannot be played on this PC. Don't copy

copyright protected content.



NETWORKING AND COMMUNICATIONS

Intel® I219LM 10/100/1000 Integrated NIC

Connector

RJ-45

System Interface

PCI (Intel® proprietary) + SMBus

Data rates supported

10 Mbit/s operation (10BASE-T; IEEE 802.3i; IEEE 802.3 clauses 13-14)
100 Mbit/s operation (100BASE-TX; IEEE 802.3u; IEEE 802.3 clauses 21-30)
1000 Mbit/s operation (1000BASE-T; IEEE 802.3ab; IEEE 8023 clauses 40)

Auto-Negotiation (Automatic Speed Selection)

Full Duplex Operation at all Speeds, Half Duplex operation at 10 and 100 Mbit/s

IEEE Compliance

IEEE 802.1p QoS (Quality of Service) Support

IEEE 802.1q VLAN support

IEEE 802.3x Flow Control (IEEE 802.3 clauses 31-32; configurable)

IEEE 802.3az EEE (Energy Efficient Ethernet)

Performance

TCP/IP/UDP Checksum Offload (configurable)

Protocol Offload (ARP & NS)

Large send offload and Giant send offload

Receiving Side Scaling

Jumbo Frame 9K

Power consumption

Cable Disconnetion: 25mW 100Mbps Full Run: 450mW 1000bp Full Run: 1000mW WoL Enable(S3/S4/S5): 50mW WoL Disable(S3/S4/S5): 25mW

Power

Management

ACPI compliant – multiple power modes

Situation-sensitive features reduce power consumption

Advanced link down power saving for reducing link down power consumption

Management Interface

Auto MDI/MDIX Crossover cable detection

IT Manageability

Wake-on-LAN from standby and hibernation (Magic Packet and Microsoft Wake-Up Frame);

Wake-on-LAN from off (Magic Packet only)

PXE 2.1 Remote Boot

Statistics Gathering (SNMP MIB II, Ethernet-like MIB, Ethernet MIB (802.3x, clause 30))

Comprehensive diagnostic and configuration software suite

Virtual Cable Doctor for Ethernet cable status



Technical Specifications

Security & Manageability

Intel® vPro™ support with appropriate Intel® chipset components

Intel® I210 10/100/1000 Integrated NIC (Optional)

Connector

RJ-45

System Interface

PCI (Intel® proprietary) + SMBus

Data rates supported

10 Mbit/s operation (10BASE-T; IEEE 802.3i; IEEE 802.3 clauses 13-14)

100 Mbit/s operation (100BASE-TX; IEEE 802.3u; IEEE 802.3 clauses 21-30) 1000 Mbit/s operation (1000BASE-T; IEEE 802.3ab; IEEE 8023 clauses 40)

Auto-Negotiation (Automatic Speed Selection)

Full Duplex Operation at all Speeds, Half Duplex operation at 10 and 100 Mbit/s

IEEE Compliance

IEEE 802.1p QoS (Quality of Service) Support

IEEE 802.1q VLAN support

IEEE 802.3x Flow Control (IEEE 802.3 clauses 31-32; configurable)

IEEE 802.3az EEE (Energy Efficient Ethernet)

Performance

TCP/IP/UDP Checksum Offload (configurable)

Protocol Offload (ARP & NS)

Large send offload and Giant send offload

Receiving Side Scaling

Jumbo Frame 9K

Power consumption

Cable Disconnetion: 25mW
100Mbps Full Run: 450mW
1000bp Full Run: 1000mW
WoL Enable(S3/S4/S5): 50mW

WoL Disable(S3/S4/S5): 25mW

Power

Management ACPI compliant – multiple power modes

Situation-sensitive features reduce power consumption

Advanced link down power saving for reducing link down power consumption

Management Interface

Auto MDI/MDIX Crossover cable detection

IT Manageability

Wake-on-LAN from standby and hibernation (Magic Packet and Microsoft Wake-Up Frame);

Wake-on-LAN from off (Magic Packet only)

PXE 2.1 Remote Boot

Statistics Gathering (SNMP MIB II, Ethernet-like MIB, Ethernet MIB (802.3x, clause 30))

Comprehensive diagnostic and configuration software suite

Virtual Cable Doctor for Ethernet cable status



Technical Specifications

Security & Manageability

Interoperability

Frequency Band

Output Power²

Intel® vPro™ support with appropriate Intel® chipset components

Intel® 9560 802.11AC 2x2 with Bluetooth® M.2 Combo Card vPro™

Wireless LAN Standards IEEE 802.11a

IEEE 802.11b IEEE 802.11g IEEE 802.11n IEEE 802.11ac Wi-Fi certified 802.11b/g/n

• 2.402 – 2.482 GHz 802.11a/n

• 4.9 – 4.95 GHz (Japan) • 5.15 – 5.25 GHz

• 5.25 – 5.35 GHz • 5.47 – 5.725 GHz • 5.825 – 5.850 GHz

Data Rates • 802.11b: 1, 2, 5.5, 11 Mbps

802.11g: 6, 9, 12, 18, 24, 36, 48, 54 Mbps
802.11a: 6, 9, 12, 18, 24, 36, 48, 54 Mbps
802.11n: MCS 0 ~ MCS 15, (20MHz, and 40MHz)

802.11ac: MCS0 ~ MCS9, (1SS, and 2SS) (20MHz, 40MHz, ,80MHz & 160MHz)

Modulation Direct Sequence Spread Spectrum

BPSK, QPSK, CCK, 16-QAM, 64-QAM, 256-QAM

• IEEE and WiFi compliant 64 / 128 bit WEP encryption for a/b/g mode only

• AES-CCMP: 128 bit in hardware

• 802.1x authentication

• WPA, WPA2: 802.1x. WPA-PSK, WPA2-PSK, TKIP, and AES.

WPA2 certificationIEEE 802.11i

• Cisco Certified Extensions, all versions through CCX4 and CCX Lite

WAPI

Network Architecture Ad-hoc (Peer to Peer)

Models Infrastructure (Access Point Required)

Roaming IEEE 802.11 compliant roaming between access points

802.11b: +18.5dBm minimum
802.11g: +17.5dBm minimum
802.11a: +18.5dBm minimum

802.11n HT20(2.4GHz): +15.5dBm minimum
802.11n HT40(2.4GHz): +14.5dBm minimum
802.11n HT20(5GHz): +15.5dBm minimum
802.11n HT40(5GHz): +14.5dBm minimum
802.11ac VHT80(5GHz): +11.5dBm minimum
802.11ac VHT160(5GHz): +11.5dBm minimum

Power Consumption • Transmit mode 2.0 W

• Receive mode 1.6 W

Idle mode (PSP) 180 mW (WLAN Associated)
Idle mode 50 mW (WLAN unassociated)

Connected Standby 10mWRadio disabled 8 mW

Power Management ACPI and PCI Express compliant power management

802.11 compliant power saving mode 802.11b, 1Mbps: -93.5dBm maximum

802.11b, 11Mbps : -84dBm maximum 802.11a/g, 6Mbps : -86dBm maximum



Receiver Sensitivity³

Technical Specifications

802.11a/g, 54Mbps: -72dBm maximum 802.11n, MCS07: -67dBm maximum 802.11n, MCS15: -64dBm maximum 802.11ac, MCS0: -84dBm maximum 802.11ac, MCS9: -59dBm maximum

Antenna type High efficiency antenna with spatial diversity, mounted in the display enclosure

Two embedded dual band 2.4/5 GHz antennas are provided to the card to support WLAN

MIMO communications and Bluetooth communications

Form Factor PCI-Express M.2 MiniCard

Dimensions Type 2230 : 2.3 x 22.0 x 30.0 mm

0r

Type 1630: 2.3 x 16.0 x 30.0 mm

Weight Type 2230 : 2.8g

0

Type 1630: 2g

Operating Voltage 3.3v +/- 9%

TemperatureOperating 14° to 158° F (-10° to 70° C)
Non-operating -40° to 176° F (-40° to 80° C)

Non-operating -40° to 176° F (-40° to 80° C)
Operating 10% to 90% (non-condensing)
Non-operating 5% to 95% (non-condensing)

Altitude Operating 0 to 10,000 ft (3,048 m)

Non-operating 0 to 50,000 ft (15,240 m)

LED Activity

LED Amber – Radio OFF; LED White – Radio ON

1. Check latest software/driver release for updates on supported security features.

2. Maximum output power may vary by country according to local regulations.

3. Receiver sensitivity is measured at a packet error rate of 8% for 802.11b (CKK modulation) and a packet error rate of 10% for 802.11a/q (OFDM modulation).

HP Integrated Module with Bluetooth® 4.0/4.1/4.2/5.0 Wireless Technology

Bluetooth® Specification 4.0/4.1/4.2/5.0 Compliant

Frequency Band 2402 to 2480 MHz

Number of Available Channels Legacy : 0~79 (1 MHz/CH)

BLE: 0~39 (2 MHz/CH)

Data Rates and Throughput Legacy: 3 Mbps data rate; throughput up to 2.17 Mbps

BLE: 1 Mbps data rate; throughput up to 0.2 Mbps

Legacy: Synchronous Connection Oriented links up to 3, 64 kbps, voice channels

Transmit Power The Bluetooth® component shall operate as a Class II Bluetooth® device with a maximum

transmit power of +4 dBm for BR and EDR.

Power Consumption Peak (Tx) 330 mW

Peak (Rx) 230 mW

Selective Suspend 17 mW Legacy Up to 33 ft (10 m)

BLE Up to 99 ft (30 m)

Bluetooth® Software Supported

Link Topology

Range

Humidity

Microsoft Windows Bluetooth® Software

Power Management Microsoft Windows ACPI, and USB Bus Support **Certifications** FCC (47 CFR) Part 15C, Section 15.247 & 15.249

ETS 300 328, ETS 300 826 Low Voltage Directive IEC950

UL, CSA, and CE Mark

Bluetooth Profiles Supported BT4.1-ESR 5/6/7 Compliance

LE Link Layer Ping LE Dual Mode LE Link Layer



Technical Specifications

LE Low Duty Cycle Directed Advertising LE L2CAP Connection Oriented Channels

Train Nudging & Interlaced Scan BT4.2 ESR08 Compliance

LE Secure Connection- Basic/Full LE Privacy 1.2 -Link Layer Privacy

LE Privacy 1.2 - Extended Scanner Filter Policies

LE Data Packet Length Extension

FAX Profile (FAX)

Basic Imaging Profile (BIP)2 Headset Profile (HSP) Hands Free Profile (HFP)

Advanced Audio Distribution Profile (A2DP)

Security & Manageability

Intel® vPro™ support with appropriate Intel® chipset components

Intel® 9560 802.11AC 2x2 with Bluetooth® M.2 Combo Card non-vPro™

Wireless LAN Standards IEEE 802.11a

IEEE 802.11b
IEEE 802.11g
IEEE 802.11n
IEEE 802.11ac
Wi-Fi certified

Interoperability Frequency Band

Wi-Fi certified 802.11b/g/n • 2.402 – 2.482 GHz

802.11a/n

4.9 – 4.95 GHz (Japan)
5.15 – 5.25 GHz
5.25 – 5.35 GHz
5.47 – 5.725 GHz
5.825 – 5.850 GHz

Data Rates

• 802.11b: 1, 2, 5.5, 11 Mbps

802.11g: 6, 9, 12, 18, 24, 36, 48, 54 Mbps
802.11a: 6, 9, 12, 18, 24, 36, 48, 54 Mbps
802.11n: MCS 0 ~ MCS 15, (20MHz, and 40MHz)

802.11ac: MCS0 ~ MCS9, (1SS, and 2SS) (20MHz, 40MHz, ,80MHz & 160MHz)

Modulation

Direct Sequence Spread Spectrum

BPSK, QPSK, CCK, 16-QAM, 64-QAM, 256-QAM

Security¹

• IEEE and WiFi compliant 64 / 128 bit WEP encryption for a/b/g mode only

• AES-CCMP: 128 bit in hardware

802.1x authentication

• WPA, WPA2: 802.1x. WPA-PSK, WPA2-PSK, TKIP, and AES.

WPA2 certificationIEEE 802.11i

• Cisco Certified Extensions, all versions through CCX4 and CCX Lite

WAPI

Network Architecture

Ad-hoc (Peer to Peer)

Models Roaming Output Power² Infrastructure (Access Point Required)

IEEE 802.11 compliant roaming between access points

• 802.11b: +18.5dBm minimum • 802.11g: +17.5dBm minimum

• 802.11g : +17.5dBm minimum • 802.11a : +18.5dBm minimum

802.11n HT20(2.4GHz): +15.5dBm minimum
802.11n HT40(2.4GHz): +14.5dBm minimum
802.11n HT20(5GHz): +15.5dBm minimum
802.11n HT40(5GHz): +14.5dBm minimum

Technical Specifications

• 802.11ac VHT80(5GHz): +11.5dBm minimum • 802.11ac VHT160(5GHz): +11.5dBm minimum

Power Consumption Transmit mode2.0 W

Receive mode 1.6 W

• Idle mode (PSP) 180 mW (WLAN Associated) Idle mode 50 mW (WLAN unassociated)

 Connected Standby 10mW · Radio disabled 8 mW

Power Management ACPI and PCI Express compliant power management

802.11 compliant power saving mode

Receiver Sensitivity³ 802.11b. 1Mbps: -93.5dBm maximum

802.11b, 11Mbps: -84dBm maximum 802.11a/q, 6Mbps: -86dBm maximum 802.11a/q, 54Mbps: -72dBm maximum 802.11n, MCS07: -67dBm maximum 802.11n, MCS15: -64dBm maximum 802.11ac, MCS0: -84dBm maximum 802.11ac, MCS9: -59dBm maximum

Antenna type High efficiency antenna with spatial diversity, mounted in the display enclosure

Two embedded dual band 2.4/5 GHz antennas are provided to the card to support WLAN

MIMO communications and Bluetooth communications

Form Factor PCI-Express M.2 MiniCard

Dimensions Type 2230: 2.3 x 22.0 x 30.0 mm

0r

Type 1630: 2.3 x 16.0 x 30.0 mm

Weight Type 2230: 2.8g

0r

Type 1630: 2q

Operating Voltage 3.3v +/- 9%

Temperature Operating 14° to 158° F (-10° to 70° C)

Non-operating -40° to 176° F (-40° to 80° C)

Humidity Operating 10% to 90% (non-condensing)

Non-operating 5% to 95% (non-condensing) Operating 0 to 10,000 ft (3,048 m) 0 to 50,000 ft (15,240 m) Non-operating

LED Activity LED Amber - Radio OFF; LED White - Radio ON

1. Check latest software/driver release for updates on supported security features.

2. Maximum output power may vary by country according to local regulations.

3. Receiver sensitivity is measured at a packet error rate of 8% for 802.11b (CKK modulation) and a packet error rate of 10% for 802.11a/g (OFDM modulation).

HP Integrated Module with Bluetooth® 4.0/4.1/4.2/5.0 Wireless Technology

Bluetooth® Specification 4.0/4.1/4.2/5.0 Compliant

Frequency Band 2402 to 2480 MHz

Number of Available Channels Legacy: 0~79 (1 MHz/CH)

BLE: 0~39 (2 MHz/CH)

Data Rates and Throughput Legacy: 3 Mbps data rate; throughput up to 2.17 Mbps

BLE: 1 Mbps data rate; throughput up to 0.2 Mbps

Legacy: Synchronous Connection Oriented links up to 3, 64 kbps, voice channels

Transmit Power The Bluetooth® component shall operate as a Class II Bluetooth® device with a maximum

transmit power of +4 dBm for BR and EDR.

Peak (Tx) 330 mW **Power Consumption**

Peak (Rx) 230 mW

Selective Suspend 17 mW



Altitude

Technical Specifications

Legacy Up to 33 ft (10 m) Range

BLE Up to 99 ft (30 m)

Bluetooth® Software Supported

Link Topology

Interoperability

Microsoft Windows Bluetooth® Software

Power Management Microsoft Windows ACPI, and USB Bus Support Certifications FCC (47 CFR) Part 15C, Section 15.247 & 15.249

> ETS 300 328, ETS 300 826 Low Voltage Directive IEC950

UL, CSA, and CE Mark

Bluetooth Profiles Supported BT4.1-ESR 5/6/7 Compliance

> LE Link Layer Ping LE Dual Mode LE Link Layer

LE Low Duty Cycle Directed Advertising LE L2CAP Connection Oriented Channels

Train Nudging & Interlaced Scan BT4.2 ESR08 Compliance

LE Secure Connection- Basic/Full LE Privacy 1.2 -Link Layer Privacy

LE Privacy 1.2 - Extended Scanner Filter Policies

LE Data Packet Length Extension

FAX Profile (FAX)

Basic Imaging Profile (BIP)2 Headset Profile (HSP) Hands Free Profile (HFP)

Advanced Audio Distribution Profile (A2DP)

Realtek RTL8822BE 802.11ac 2x2 with Bluetooth® M.2 Combo Card

Wireless LAN Standards IEEE 802.11a

> IEEE 802.11b IEEE 802.11a IEEE 802.11n IEEE 802.11ac Wi-Fi certified 802.11b/q/n

Frequency Band • 2.402 - 2.482 GHz

802.11a/n

• 4.9 – 4.95 GHz (Japan) • 5.15 - 5.25 GHz • 5.25 - 5.35 GHz • 5.47 - 5.725 GHz • 5.825 - 5.850 GHz

Data Rates • 802.11b: 1, 2, 5.5, 11 Mbps

> • 802.11g: 6, 9, 12, 18, 24, 36, 48, 54 Mbps • 802.11a: 6, 9, 12, 18, 24, 36, 48, 54 Mbps 802.11n: MCS 0 ~ MCS 15, (20MHz, and 40MHz)

• 802.11ac: MCS0 ~ MCS9, (1SS, and 2SS) (20MHz, 40MHz, ,80MHz & 160MHz)

Modulation Direct Sequence Spread Spectrum

BPSK, QPSK, CCK, 16-QAM, 64-QAM, 256-QAM

• IEEE and WiFi compliant 64 / 128 bit WEP encryption for a/b/g mode only Security¹

• AES-CCMP: 128 bit in hardware

• 802.1x authentication

• WPA, WPA2: 802.1x. WPA-PSK, WPA2-PSK, TKIP, and AES.

WPA2 certification



Technical Specifications

• IEEE 802.11i

Cisco Certified Extensions, all versions through CCX4 and CCX Lite

WAPI

Network Architecture Ad-hoc (Peer to Peer)

Models Infrastructure (Access Point Required)

Roaming IEEE 802.11 compliant roaming between access points

Output Power²
• 802.11b: +14dBm minimum
• 802.11g: +12dBm minimum

• 802.11a: +12dBm minimum

802.11n HT20(2.4GHz): +12dBm minimum
802.11n HT40(2.4GHz): +12dBm minimum
802.11n HT20(5GHz): +10dBm minimum
802.11n HT40(5GHz): +10dBm minimum

• 802.11ac VHT80(5GHz): +10dBm minimum

Power Consumption • Transmit mode2.0 W

• Receive mode 1.6 W

Idle mode (PSP) 180 mW (WLAN Associated)
Idle mode 50 mW (WLAN unassociated)

Connected Standby 10mWRadio disabled 8 mW

Power Management ACPI and PCI Express compliant power management

802.11 compliant power saving mode

Receiver Sensitivity³ 802.11b, 1Mbps: -93.5dBm maximum

802.11b, 11Mbps: -84dBm maximum 802.11a/g, 6Mbps: -86dBm maximum 802.11a/g, 54Mbps: -72dBm maximum 802.11n, MCS07: -67dBm maximum 802.11n, MCS15: -64dBm maximum 802.11ac, MCS0: -84dBm maximum 802.11ac, MCS9: -59dBm maximum

Antenna type High efficiency antenna with spatial diversity, mounted in the display enclosure

Two embedded dual band 2.4/5 GHz antennas are provided to the card to support WLAN

MIMO communications and Bluetooth communications

Form Factor PCI-Express M.2 MiniCard

Dimensions Type 2230 : 2.3 x 22.0 x 30.0 mm

 Weight
 Type 2230 : 2.8g

 Operating Voltage
 3.3v +/- 9%

Temperature Operating 14° to 158° F (–10° to 70° C)

Non-operating —40° to 176° F (-40° to 80° C) Operating 10% to 90% (non-condensing)

 Humidity
 Operating
 10% to 90% (non-condensing)

 Non-operating
 5% to 95% (non-condensing)

 Altitude
 Operating
 0 to 10.000 ft (3.048 m)

Operating 0 to 10,000 ft (3,048 m)

Non-operating 0 to 50,000 ft (15,240 m)

LED Activity LED Amber – Radio OFF; LED White – Radio ON

Check latest software/driver release for updates on supported security features.
 Maximum output power may vary by country according to local regulations.

3. Receiver sensitivity is measured at a packet error rate of 8% for 802.11b (CKK modulation) and a packet error rate of 10% for 802.11a/g (OFDM modulation).

HP Integrated Module with Bluetooth® 4.0/4.1/4.2 Wireless Technology

Bluetooth® Specification 4.0/4.1/4.2 Compliant
Frequency Band 2402 to 2480 MHz
Number of Available Channels Legacy : 0~79 (1 MHz/CH)

BLE: 0~39 (2 MHz/CH)

Data Rates and ThroughputLegacy: 3 Mbps data rate; throughput up to 2.17 Mbps



Technical Specifications

BLE: 1 Mbps data rate; throughput up to 0.2 Mbps

Legacy: Synchronous Connection Oriented links up to 3, 64 kbps, voice channels

Legacy: Asynchronous Connection Less links 2178.1 kbps/177.1 kbps asymmetric (3-DH5) or

864 kbps symmetric (3-EV5)

Transmit Power The Bluetooth® component shall operate as a Class II Bluetooth® device with a maximum

transmit power of +4 dBm for BR and EDR.

Power Consumption Peak (Tx) 330 mW

Peak (Rx) 230 mW

Selective Suspend 17 mW

Electrical Interface USB 2.0 compliant

Bluetooth® Software Supported

Link Topology

Microsoft Windows Bluetooth® Software

Power Management Microsoft Windows ACPI, and USB Bus Support **Certifications** FCC (47 CFR) Part 15C, Section 15.247 & 15.249

ETS 300 328, ETS 300 826 Low Voltage Directive IEC950

UL, CSA, and CE Mark

Bluetooth Profiles Supported

BT4.1-ESR 5/6/7 Compliance

LE Link Layer Ping LE Dual Mode LE Link Layer

LE Low Duty Cycle Directed Advertising LE L2CAP Connection Oriented Channels

Train Nudging & Interlaced Scan BT4.2 ESR08 Compliance LE Secure Connection- Basic/Full LE Privacy 1.2 –Link Layer Privacy

LE Privacy 1.2 - Extended Scanner Filter Policies

LE Data Packet Length Extension

FAX Profile (FAX)

Basic Imaging Profile (BIP)2 Headset Profile (HSP) Hands Free Profile (HFP)

Advanced Audio Distribution Profile (A2DP)

Realtek RTL8821CE 802.11ac 1x1 with Bluetooth® M.2 Combo Card

Wireless LAN Standards IEEE 802.11a

IEEE 802.11b
IEEE 802.11g
IEEE 802.11n
IEEE 802.11ac
Wi-Fi certified

InteroperabilityWi-Fi certifiedFrequency Band802.11b/g/n

• 2.402 – 2.482 GHz

802.11a/n

4.9 – 4.95 GHz (Japan)
5.15 – 5.25 GHz
5.25 – 5.35 GHz
5.47 – 5.725 GHz

• 5.825 – 5.850 GHz

Data Rates • 802.11b: 1, 2, 5.5, 11 Mbps

802.11g: 6, 9, 12, 18, 24, 36, 48, 54 Mbps
802.11a: 6, 9, 12, 18, 24, 36, 48, 54 Mbps



Technical Specifications

• 802.11n: MCS 0 ~ MCS 15, (20MHz, and 40MHz)

802.11ac: MCS0 ~ MCS9, (1SS, and 2SS) (20MHz, 40MHz, and 80MHz)

Modulation Direct Sequence Spread Spectrum

BPSK, QPSK, CCK, 16-QAM, 64-QAM, 256-QAM

• IEEE and WiFi compliant 64 / 128 bit WEP encryption for a/b/g mode only

• AES-CCMP: 128 bit in hardware

• 802.1x authentication

• WPA, WPA2: 802.1x. WPA-PSK, WPA2-PSK, TKIP, and AES.

WPA2 certificationIEEE 802.11i

Cisco Certified Extensions, all versions through CCX4 and CCX Lite

WAPI

Network Architecture Ad-hoc (Peer to Peer)

Models Infrastructure (Access Point Required)

Roaming IEEE 802.11 compliant roaming between access points

Output Power²
• 802.11b: +14dBm minimum
• 802.11g: +12dBm minimum

• 802.11a: +12dBm minimum

802.11n HT20(2.4GHz): +12dBm minimum
802.11n HT40(2.4GHz): +12dBm minimum
802.11n HT20(5GHz): +10dBm minimum
802.11n HT40(5GHz): +10dBm minimum

• 802.11ac VHT80(5GHz): +10dBm minimum

Power Consumption • Transmit mode2.0 W

• Receive mode 1.6 W

Idle mode (PSP) 180 mW (WLAN Associated)
Idle mode 50 mW (WLAN unassociated)

Connected Standby 10mWRadio disabled 8 mW

Power Management ACPI and PCI Express compliant power management

802.11 compliant power saving mode

Receiver Sensitivity³ 802.11b, 1Mbps: -93.5dBm maximum

802.11b, 11Mbps: -84dBm maximum 802.11a/g, 6Mbps: -86dBm maximum 802.11a/g, 54Mbps: -72dBm maximum 802.11n, MCS07: -67dBm maximum 802.11n, MCS15: -64dBm maximum 802.11ac, MCS0: -84dBm maximum 802.11ac, MCS9: -59dBm maximum

Antenna type High efficiency antenna.

One embedded dual band 2.4/5 GHz antenna is provided to the card to support WLAN

communications and Bluetooth communications

Form FactorPCI-Express M.2 MiniCardDimensionsType 2230 : 2.3 x 22.0 x 30.0 mm

Weight Type 2230 : 2.8g
Operating Voltage 3.3v +/- 9%

Temperature Operating 14° to 158° F (–10° to 70° C)

Non-operating -40° to 176° F (-40° to 80° C) Operating 10% to 90% (non-condensing)

Non-operating 5% to 95% (non-condensing)

Altitude Operating 0 to 10,000 ft (3,048 m)

Non-operating 0 to 50,000 ft (15,240 m)
LED Amber – Radio OFE: LED White – Radio ON

LED Activity LED Amber – Radio OFF; LED White – Radio ON

- 1. Check latest software/driver release for updates on supported security features.
- 2. Maximum output power may vary by country according to local regulations.



Humidity



3. Receiver sensitivity is measured at a packet error rate of 8% for 802.11b (CKK modulation) and a packet error rate of 10% for 802.11a/g (OFDM modulation).

HP Integrated Module with Bluetooth® 4.0/4.1/4.2 Wireless Technology

Bluetooth® Specification 4.0/4.1/4.2 Compliant **Frequency Band** 2402 to 2480 MHz **Number of Available Channels**

Legacy: 0~79 (1 MHz/CH)

BLE: 0~39 (2 MHz/CH)

Data Rates and Throughput Legacy: 3 Mbps data rate; throughput up to 2.17 Mbps

BLE: 1 Mbps data rate; throughput up to 0.2 Mbps

Legacy: Synchronous Connection Oriented links up to 3, 64 kbps, voice channels

Legacy: Asynchronous Connection Less links 2178.1 kbps/177.1 kbps asymmetric (3-DH5) or

864 kbps symmetric (3-EV5)

Transmit Power The Bluetooth® component shall operate as a Class II Bluetooth® device with a maximum

transmit power of +4 dBm for BR and EDR.

Power Consumption Peak (Tx) 330 mW

Peak (Rx) 230 mW Selective Suspend 17 mW

Electrical Interface USB 2.0 compliant

Bluetooth® Software Supported

Link Topology

Microsoft Windows Bluetooth® Software

Power Management Microsoft Windows ACPI, and USB Bus Support

Certifications ETS 300 328, ETS 300 826

Low Voltage Directive IEC950

UL, CSA, and CE Mark

Bluetooth Profiles Supported

BT4.1-ESR 5/6/7 Compliance

LE Link Laver Ping LE Dual Mode LE Link Laver

LE Low Duty Cycle Directed Advertising LE L2CAP Connection Oriented Channels Train Nudging & Interlaced Scan

BT4.2 ESR08 Compliance

LE Secure Connection- Basic/Full LE Privacy 1.2 -Link Layer Privacy

LE Privacy 1.2 - Extended Scanner Filter Policies

LE Data Packet Length Extension

FAX Profile (FAX)

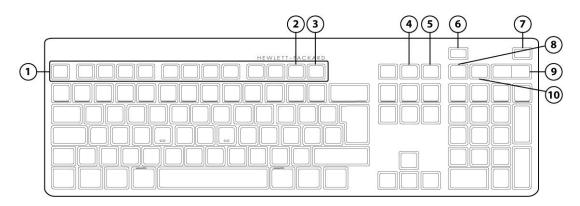
Basic Imaging Profile (BIP)2 Headset Profile (HSP) Hands Free Profile (HFP)

Advanced Audio Distribution Profile (A2DP)



I/O DEVICES

HP Conferencing Keyboard



1.	Function Keys	6.	End/Decline a Call
2.	F11 Lync or Skype for Business Contact list ¹	7.	Answer a Call
3.	F12 Lync or Skype for Business Calendar ²	8.	Microphone Mute
4.	Share Screen	9.	Volume Up/Down
5.	Stop Wehcam	10.	Audio Mute

¹Microsoft Lync 2013, or Skype for Business, or Microsoft Outlook 2013 Contact list ²Microsoft Lync 2013, or Skype for Business, or Microsoft Outlook 2013 Calendar

HP USB Premium Keyboard

Physical Characteristics	Keys	104, 105 layout (depending upon country)
	Dimensions (L x W x H)	17.04 x 5.55 x 0.52 in (433 x 141 x13.2 mm)
	Weight	1.54 lb (698g)
Electrical	Operating voltage	5 VDC, +/-5%
	Power consumption	35mA (All LED on)
	System interface	USB Type A plug connector
	ESD	Contact Discharge: 8 KV Air Discharge: 15 KV
	EMI - RFI	Conforms to FCC rules for a Class B computing device
	Microsoft® PC 99 - 2001	Functionally compliant
Mechanical	Keycaps	Low-profile design
	Switch actuation	60±10g nominal peak force with tactile feedback
	Switch life	10 million keystrokes (Life tester)
	Switch type	Contamination-resistant switch membrane
	Key-leveling mechanisms	For all double-wide and greater-length keys
	Cable length	6 ft (1.8 m)
	Microsoft PC 99 - 2001	Mechanically compliant

Technical Specifications

Environmental Acoustics 43-dBA maximum sound pressure level

Operating temperature 50° to 122° F (10° to 50° C) Non-operating temperature -22° to 140° F (-30° to 60° C)

Operating humidity 10% to 90% (non-condensing at ambient)
Non-operating humidity 20% to 80% (non-condensing at ambient)

Operating shock 40 g, six surfaces

Non-operating shock 80 g, six surfaces

Operating vibration 2-g peak acceleration

Non-operating vibration 4-g peak acceleration

Drop (out of box) 26 in (66 cm) on carpet, six-drop sequence

Drop (in box) 30 in (76.2 cm) on concrete, 16-drop sequence

Approvals UL, FCC, CE Mark, TUV GS, VCCI, BSMI, C-Tick, KC

Ergonomic compliance TUVGS

Kit contents Keyboard, QSP
Warranty Card Product Notice

Skylab USB Wired Keyboard

Physical Characteristics Keys 104, 105, 106, 107, 109 layout (depending upon country)

Dimensions 171.97 x 68.35 x 8.27 in (436.8± 1.5 x 137.6± 1.0 x 21.0±

 $(L \times W \times H)$ 1.0 cm)

Weight 1.32 lb (0.6± 0.08 kg)

Electrical Operating voltage 4.4-5.25VDC

Power consumption 50-mA maximum (with 5 VDC power supplied and three

LEDs ON)

System interface USB

ESD Contact Discharge: 2, 4,6,8KV

Air Discharge: 2, 4, 8,10,12.5KV

EMI - RFI Conforms to FCC rules for a Class B computing device

MechanicalKeycapsLow-profile design

Switch actuation 60±10g nominal peak force with tactile feedback

Switch life 10 million keystrokes (Life tester)

Switch type Contamination-resistant switch membrane
Key-leveling mechanisms For all double-wide and greater-length keys

Cable length 6 ft (1.8 m)

Microsoft PC 99 - 2001 Mechanically compliant

Environmental Acoustics 43-dBA maximum sound pressure level





Operating temperature 50° to 122° F (10° to 50° C)

Non-operating temperature Minus 30 degress to 60 degress Celsius

Operating humidity 10% to 90% (non-condensing at ambient)

Non-operating humidity 20% to 80% (non-condensing at ambient)

Operating shock 40 g, six surfaces

Non-operating shock 80 g, six surfaces

Operating vibration 2-g peak acceleration

Non-operating vibration 4-g peak acceleration

Drop (out of box) 26 in (66 cm) on carpet, six-drop sequence

Drop (in box) 30 in (76.2 cm) on concrete, 16-drop sequence

Approvals UL, FCC, CE Mark, TUV GS, VCCI, BSMI, C-Tick, KC

Ergonomic compliance ANSI HFS 100, ISO 9241-4, and TUVGS

Kit contents Keyboard, Installation Guide, Warranty card, Safety and Comfort Guide

HP USB Premium Mouse

Dimensions (H x L x W) 4.21 x 2.64 x 1.52 in (107 x 67 x 38.7 mmm)

Weight 0.19lb (90g)

Environmental Operating temperature 50° to 122°F (10° to 50° C)

Non-operating temperature -22° to 140°F (-30° to 60° C)

Operating humidity 10% to 90% (non-condensing at ambient)
Non-operating humidity 20% to 80% (non-condensing at ambient)

Operating shock 50 g, 6 surfaces Non-operating shock 80 g, 6 surfaces

Operating vibration 2 g peak acceleration Non-operating vibration 4 g peak acceleration

Electrical Operating voltage 5 VDC, +/-5%

Power consumption 12mA

Mechanical Connector USB 2.0

Type 3D mouse (3 keys and wheel)

Resolution 800, 1200, 1600 DPI
Sensor Pixart PAN3606DL

Tracking speed Tracking acceleration 8G(max), 1G=9.8m/s2

Cable length 6 ft (1.8 m)
Color Jack Black

Regulatory approvals Compliant UL, FCC, CE Mark, TUV GS, VCCI, BSMI, C-Tick, KC

HP USB Mouse

Dimensions 37mm*115mm*62.9mm (H x L x W)



Technical Specifications

Weight 90 +10g/- 5 g

Color Black
Connector USB

Resolution 800 DPI sensitivity

Buttons Two primary buttons and clickable scroll wheel

AUDIO/MULTIMEDIA

Mechanical

Sampling

Type Integrated

HD Stereo Codec Conexant CX20632

Front: 1 - Headset connector supports a CTIA style headset and is re-taskable as a Line-in, Line-

out, Microphone-in or Headphone-out port

1 - Headphone port Rear: Line-out

Line-in which is retaskable as a Microphone Input

Audio I/O Ports All ports are 3.5mm and support stereo

Internal Speaker Amplifier 2W class D mono amplifier for the internal speaker only. External speakers must be powered

Playback multi-streaming can be enabled in the audio control panel to allow independent audio

Multi-streaming Capable streams to be sent to/from the front and rear jacks or integrated speaker.

Independent sampling rates for DAC's and ADC's; supports resolutions from 16 to 24-bit; 44.1 kHz

to 192 kHz for DAC and 44.1 kHz to 96 kHz for ADC

Wavetable Syntheses Yes - Uses OS soft wavetable

Analog Audio Yes

of Channels on Line-Out Stereo (Left & Right channels)

Internal Speaker Yes



POWER

Unit Environment and Operating Conditions

Operating: 5°C ~45°C

Temperature Range Non-Operating: -40°C ~66°C

Operating 5% to 90% relative humidity at max inlet temperature

Relative Humidity Non Operating 5% to 90% relative humidity at max inlet temperature

Maximum Altitude Operating: 5000m

(unpressurized) Non-operating: 50,000 ft (15240 m)

80 PLUS Gold 500W active PFC / 80 PLUS Gold

87/90/87% efficient at 20/50/100% load (115V)

80 PLUS Platinum 250W active PFC / 80 PLUS Platinum

90/92/89% efficient at 20/50/100% load (115V) 91/93/90% efficient at 20/50/100% load (230V)

Operating Voltage Range $90\text{Vac} \sim 264\text{Vac}$ Rated Voltage Range $100\text{Vac} \sim 240\text{Vac}$ Rated Line Frequency $50\text{HZ} \sim 60\text{HZ}$ Operating Line Frequency $47\text{HZ} \sim 63\text{HZ}$ Rated Input Current $500\text{W} \leq 6\text{A}$ $250\text{W} \leq 3\text{A}$

Rated Input Current with

Energy Efficient* Power Supply

250W ≦ 3A +12V

500W ≤ 6A

Current Leakage (NFPA 99:

2102)

DC Output

Less than 500 microamps of leakage current at 120 Vac with the ground wire disconnected, as required for Non-patient Electrical Appliances and Equipment used in a patient care facility or

that contact patients in normal use. Per section 10.3.5.1.

Less than 100 microamps of leakage current at 120 Vac with the ground wire intact with normal polarity, as required for Non-patient Electrical Appliances and Equipment used in a patient care

facility or that contact patients in normal use. Per section 10.3.5.1.

Power Supply Fan 70mm variable speed

Power cord length 6.0 ft. (1.83 m)

External Power Adapter Internal power supply
Dimensions 165mm x 95mm x 73mm

Total Cord Length 6.0 ft. (1.83 m)

WEIGHTS & DIMENSIONS

Chassis (W x D x H) 6.1 x 14.6 x 14.4 in

154 x 370 x 365 mm

System Volume 1269 cu in

20.8 L

System Weight 21.74 lb

9.86 kg

Max Supported Weight 77 lb (desktop orientation) 35 kg

Packaging (W x D x H) 11.77 x 18.82 x 20.35 in

299 x 478 x 517 mm

Shipping Weight 24.98 lb

11.34 kg

Palletization Profile 8 units per layer

4 layers ax

32 units per pallet

1200*1000*2203 mm (include the pallet)



Technical Specifications – Miscellaneous Features

MISCELLANEOUS FEATURES

Management Features

- Advanced Configuration and Power Management Interface (ACPI). Allows the system to wake from a low power mode.
 Controls system power consumption, making it possible to place individual cards and peripherals in a low-power or powered-off state without affecting other elements of the system.
- Intel® Wired for Management support; industry wide initiative to make Intel® architecture based PCs, servers and mobile computers more inherently manageable out-of-the-box and over the network
- Dual State Power Button; acts as both an on/off button and a suspend-to-sleep button

Serviceability Features

- Dual colored power LED on front of computer to indicate either normal or fault condition
- Diagnostic LED Explanation Table:
 - Power LED will blink red 2 to 5 times, then blink white 2 or more times, then repeat (with beep tones for each blink initially):
 - 2 red + 2 white User must provide file for BIOS recovery (USB storage typically)
 - 2 red + 3 white User must enter a key sequence to proceed with recovery by policy
 - 2 red + 4 white BIOS recovery is in progress
 - 3 red + 2 white Memory could not be initialized
 - 3 red + 3 white Graphics adaptor could not be found
 - 3 red + 4 white Power supply failure / not connected
 - 3 red + 5 white Processor not installed
 - 3 red + 6 white Current processor does not support an enabled feature
 - 4 red + 2 white Processor has exceeded its temperature threshold / system thermal shutdown
 - 4 red + 3 white System internal temperature has exceeded its threshold
 - 5 red + 2 white System controller firmware is not valid
 - 5 red + 3 white System controller detected BIOS is not executing
 - 5 red + 4 white BIOS could not complete initialization / PCA failure
 - 5 red + 5 white System controller rebooted the system after a health or recovery timer triggered
- HP PC Hardware Diagnostics UEFI:
 - This utility enables hardware level testing outside the operating system on many components. The diagnostics can be invoked by pressing F2 at POST, and is available as a download from HP Support
- System/Emergency ROM
- Flash ROM
- CMOS Battery Holder for easy replacement
- Flash Recovery with Video Configuration Record Software 5 Aux Power LED on System PCA
- Processor ZIF Socket for easy Upgrade
- Over-Temp Warning on Screen (Requires IM Agents)
- Clear Password Jumper
- DIMM Connectors for easy Upgrade
- Clear CMOS Button
- NIC LEDs (integrated) (Green & Amber)
- Dual Color Power and HD LED To Indicate Normal Operations and Fault Conditions
- Color coordinated cables and connectors
- Tool-less Hood Removal
- Front power switch
- System memory can be upgraded without removing the system board or any internal components
- Green Pull Tabs, and Quick Release Latches for easy Identification



Technical Specifications – Miscellaneous Features

Additional Features	Description
Tower Orientation	Product can be oriented as either a desktop (horizontal) or tower (vertical)
Drive Lock	Implementation of the industry standard ATA Security feature set. When enabled, it prevents software access to user data on the drive until one or two user-defined passwords are provided.
Boot Sectors Protection	MBR and GPT sectors of the hard drive are critical to booting the operating system. By saving the MBR or GPT data (depending on the how the OS was installed), the BIOS will be able to monitor for changes and allow the user to override them with the backup copy at boot-up.
Drive Protection System	DPS Access through F10 Setup during Boot
	A diagnostic hard drive self- test. It scans critical physical components and every sector of the hard drive for physical faults and then reports any faults to the user
	Running independently of the operating system, it can be accessed through a Windows-based diagnostics utility or through the computer's setup procedure. It produces an evaluation on whether the hard drive is the source of the problem and needs to be replaced
	The system expands on the Self-Monitoring, Analysis, and Reporting Technology (SMART), a continuously running systems diagnostic that alerts the user to certain types of failures
SMART Technology (Self-Monitoring, Analysis and Reporting Technology)	Allows hard drives to monitor their own health and to raise flags if imminent failures were predicted
SMART I - Drive Failure Prediction	Predicts failures before they occur. Tracks fault prediction and failure indication parameters such as re-allocated sector count, spin retry count, calibration retry count
SMART II - Off-Line Data Collection	By avoiding actual hard drive failures, SMART hard drives act as "insurance" against unplanned user downtime and potential data loss from hard drive failure
SMART III - Off-Line Read Scanning with Defect Reallocation	IOEDC: I/O Error Detection Circuitry
SMART IV - End-to-End CRC for hard drives	Detects erro rs in Read/Write buffers on HDD cache RAM



Technical Specifications – After Market Options

AFTER MARKET OPTIONS

Graphics Solutions	<u>Part Number</u>
AMD Radeon RX 550 4GB 2DP Card	3TK71AA
AMD Radeon R7 430 2GB 2DP Card	3MQ82AA
HP DisplayPort To HDMI True 4k Adapter	2JA63AA
HP DVI Cable Kit	DC198A
HP HDMI Standard Cable Kit	T6F94AA
HP DisplayPort Cable Kit	VN567AA
HP DisplayPort To VGA Adapter	AS615AA
HP DisplayPort To DVI-D Adapter	FH973AA

Data Storage Drives	<u>Part Number</u>
HP 256GB SATA TLC Non-SED Solid State Drive	P1N68AA
HP PCIe NVME TLC 256GB SSD M.2 Drive	1CA51AA
HP PCIe NVME TLC 512GB SSD M.2 Drive	X8U75AA
HP PCIe NVME TLC 512GB SSD PCIe Drive	Z4L70AA
HP 500GB 7200PRM SATA 6.0Gb/s 3.5" Hard Drive	QK554AA
HP 1TB 7200rpm SATA 6Gb/s 3.5" Hard Drive	QK555AA
HP SATA SuperMulti JB Drive	QS208AA
HP 9.5mm Slim Removable SATA 500GB	T7G14AA

Input Devices	<u>Part Number</u>
HP USB (Grey) SmartCard CCID Keyboard	J7H70AA
HP USB Antimicrobial Business Slim Keyboard and Mouse (China Only)	Z9H50AA
HP USB Buisness Slim CCID SmartCard Keyboard	Z9H48AA
HP USB Business Slim (Grey) Keyboard (EMEA Only)	Z9H49AA
HP USB Business Slim Keyboard	N3R87AA
HP USB Business Slim Keyboard and Mouse and Mousepad	T4E63AA
HP USB Collaboration Keyboard	Z9N38AA
HP USB Keyboard	QY776AA
HP USB Keyboard and Mouse Healthcare Edition	1VD81AA
HP USB Premium Keyboard	Z9N40AA
HP USB PS/2 Washable Keyboard & Mouse	BU207AA
HP Wireless Business Slim Keyboard and Mouse	N3R88AA
HP Wireless Collaboration Keyboard	Z9N39AA
HP Wireless Premium Keyboard	Z9N41AA
HP PS/2 Business Slim Keyboard	N3R86AA
HP USB Grey v2 Mouse (EMEA only)	Z9H74AA
HP USB Premium Mouse	1JR32AA
HP PS/2 Mouse	QY775AA
HP USB 1000dpi Laser Mouse	QY778AA
HP USB Hardened Mouse	P1N77AA

Technical Specifications – After Market Options

HP USB Mouse QY777AA

System Memory	Part Number
HP 4GB DDR4-2666 DIMM	3TK85AA
HP 8GB DDR4-2666 DIMM	3TK87AA
HP 16GB DDR4-2666 DIMM	3TK83AA
Multimedia Devices	Part Number
HP Business Headset v2	T4E61AA
HP USB Business Speakers v2	N3R89AA
Security Devices	Part Number
HP Solenoid Lock & Hood Sensor (MT)	J6L42AA
HP Business PC Security Lock v3 Kit	3XJ17AA
HP Dual Head Keyed Cable Lock	T1A64AA
HP Keyed Cable Lock 10mm	T1A62AA
HP Master Keyed Cable Lock 10mm	T1A63AA
I/O Devices	Part Number
HP DisplayPort™ Port Flex IO	3TK72AA
HP HDMI Port Flex IO (400/600/800)	3TK74AA
HP Thunderbolt™ 3.0 PCIe Card	4CX35AA
HP Type-C™ USB 3.1 Gen2 Port Flex IO	3TK78AA
HP VGA Port Flex IO	3TK80AA
HP Internal Serial Port (600/705/800)	3TK82AA
HP PCIe x1 Parallel Port Card	N1M40AA
HP 800/600/400 G4 Serial/ PS/2 Adapter	1VD82AA
Communication Devices	<u>Part Number</u>
Intel® 9260 802.11ac non-vPro PCIe x1 Card	3TK89AA
Realtek 8822BE 802.11ac PCIe x1 Card	3TK90AA
Intel® Optane Memory	Part Number
Intel® Optane Memory 16GB (Cache)	1WV97AA



Change Log

Date	Version History	Action	Description of Change
June 12, 2019	From v1 to v2	Added	NVIDIA GeForce RTX 2070 8GB and NVIDIA GeForce RTX 2080
			8GB Graphics Cards



© Copyright 2019 HP Development Company, L.P. The information contained herein is subject to change without notice. The only warranties for HP products are set forth in the express limited warranty statements accompanying such products. Nothing herein should be construed as constituting an additional warranty. HP shall not be liable for technical or editorial errors or omissions contained herein. Microsoft and Windows are registered trademarks or trademarks of Microsoft Corporation in the U.S. and/or other countries. Intel, Celeron, Core, Pentium are registered trademarks or trademarks of Intel Corporation in the U.S. and/or other countries. Bluetooth® is a trademark of its proprietor, used by HP, Inc. under license. USB Type-C™ and USB-C™ are trademarks of USB Implementers Forum. NVIDIA, GeForce and NVS are trademarks and/or registered trademarks of NVIDIA Corporation in the U.S. and other countries. AMD and Radeon are trademarks of Advanced Micro Devices, Inc. ENERGY STAR is a registered trademark owned by the U.S. Environmental Protection Agency. DisplayPort™ and the DisplayPort™ logo are trademarks owned by the Video Electronics Standards Association (VESA®) in the United States and other countries.

