INTEGRATED RURAL DEVELOPMENT PROGRAMME - A CASE STUDY

Ву

JAYASREE KRISHNANKUTTY

THESIS

submitted in partial fulfilment of the requirement for the degree

Master of Science in Agriculture

(Agricultural Extension)

Faculty of Agriculture
Kerala Agricultural University

Department of Agricultural Extension
COLLEGE OF HORTICULTURE
Vellanikkara Trichur

DECLARATION

I hereby declare that this thesis entitled
"INTEGRATED RURAL DEVELOPMENT PROGRAMME - A CASE STUDY"
is a bonafide record of research work done by me during
the course of research and that the thesis has not
previously formed the basis for the award to me of any
degree, diploma, associateship, fellowship or other
similar title of any University or Society.

Vellanikkara, n √ p 1988.

Ja<u>el</u> Jayasree krishnankutty

CERTIFICATE

Certified that this thesis entitled "Integrated Rural Development Programme - A case study" is a record of research work done independently by Jayasree Krishnan-kutty, under my guidance and supervision and that it has not previously formed the basis for the award of any degree, fellowship or associateship to her.

Mannuthy,

K.P. RAMACHANDRAN NAIR,
Chairman,
Advisory Committee,
Professor (Agrl. Extn) i/c.
Central Training Institute,
Mannuthy.

ACKNOWLEDGEMENT

It is not really possible to express my indebtedness and deep felt gratitude to Sri.K.P. Ramachandran Nair, Professor of Extension i/c., Central Training Institute, Mannuthy, who is the Chairman of my Advisory Committee. Without his profound understanding and utmost helpfulness at each tiny stage, this small venture would never have been fruitful.

I am immensely thankful to Sri.V.F.G. Unnithan,
Associate Professor and Head, Department of Agricultural
Statistics who has given me sound guidance for the
statistical analysis. I am also thankful to Dr.F.Mukundan, Popus
Department of Agricultural Economics and Dr.G.T. Hair,
Professor, K.V.K., Pattembi who are the members of my
Advisory Committee.

The sincere and patient help extendaby Sri.Viswanathan Nair of the Computer Centre, k.A.U., Vellanikkara; I acknowledge with gratitude here. My sincere thanks are also due to Sri.N. Ravindranathan, Associate Professor, College of Co-operation and Banking.

I express my heartfelt gratitude to Mrs. Mridula
Namboodirippad of the Communication Centre, Mannuthy, for
the help and moral support she has given me. And I thank
earnestly Mrs.Rejina, S., Mrs.Jessy, Junior Assistant
Professors and Sri.Abdul Kareem, Assistant Professor for
their goodness and broadminded friendliners.

I thank Dr.R.M. Prasad, Assistant Professor and Head, Mrs. Geethakutty Prasad, Assistant Professor and Sri.Fishore, Junior Assistant Professor of the Department of Agricultural Extension, College of Horticulture for the help extended by them.

I am grateful to Sri.Haridas, Project Officer,
D.R.D.A., Trichur, the B.D.G. and I.R.D.P. Extension Officer
of Ollukkara Block and the Village Extension Officers in
my study area for the ready help they have given me during
data collection.

I also thank Mr. Joy, who has typed this thesis neatly and carefully.

I take this as an opportunity to express my warmest regards to Bindu, R., who has a heart of gold, Lakshmi, M.L.

and Sathiabhama who have given me support and help at one stage or other of this thesis work.

Above all, I thank God, the last, sure resort at a pitfall, my all forgiving God.

Jayasree Krichnankutty

CONTENTS

		Page
CHAPTER I	Introduction	1
CHAPTER II	THEORETICAL ORIENTATION	8
Chapter III	RESEARCH METHODOLOGY	29
CHAPTER IV	RESULTS AND DISCUSSION	59
Chapter V	SUMMERY AND CONCLUSION	84
	REFERENCES	
	Appendices	

ABSTRACT

LIST OF TABLES

Sl.No.	Title	Page No.
1	The distribution of Panchayats' population in Ollukkara Block	31
2	Category wise distribution of beneficiaries in the selected Panchayats	32
3	Subsidy admissible for different categories of target population	34
4	Distribution of the respondents according to their awareness about the various developmental schemes under IRDP	59
5	Distribution of the respondents according to their awareness about the benefits of the schemes under IRDP	60
6	Distribution of the respondents according to their awareness about the implementing agencies of IRDP	62
7	Distribution of the respondents according to their overall awareness	63
6	Distribution of the respondents (Category wise) according to their extent of utilisation of IRDP facilities	64 t
9	Distribution of the respondents according to their extent of utilisation	65
10	Path analysis showing the direct and indirect effects of independant variables on awareness	67
11	Correlation between the selected independent variables and awareness	68

S1. No.	<u>Title</u>	Page No
12	Path analysis showing the direct and indirect effect of independent variables on extent of utilisation	75
13	Correlation between the independent variables and extent of utilisation	76
14	Distribution of the respondents according to their experience in utilisation of IRDP facilities	79

LIST OF ILLUSTRATIONS

Bl.No.	<u>Title</u>	Between	1	Page
1	Paradigm illustrating the relation- ship of the Variables	28 8	£	29
2	Nap showing Ollukkara Block with selected Panchayats	30 (Ē.	31
3	Distribution of the respondents according to their awareness of the developmental schemes under IRDP	59 8	Se	60
4	Distribution of the respondents according to their awareness about the benefits of the schemes under IRDP	60 (Sc.	61
5	Distribution of the respondents according to their awareness about the implementing agencies of the programme	62 8	S.	63
6	Distribution of the respondents according to their overall awareness	63 (Ç.	64
7	Distribution of the respondents (Category wise) according to their extent of utilisation of IRDP facilities	64 4	Ē.	65
8	Distribution of the respondents according to their extent of utilisation	65 (Se	6 6
9	Path diagram showing the direct and indirect effects of selected independant variables on awareness	73 (E.	74
10	Path diagram showing the direct and indirect effects of selected independent variables on extent of williastion	77	€	78

Sl.No.	<u>Title</u>	Between pages
11	Paradigm showing the relation- ship of independent variables with dependent variables	78 & 79
12	Distribution of the respondents according to their experience in utilisation of IRDP facilities	79 & 80

Introduction

CHAPTER -I

INTRODUCTION

"The real change comes, of course, from within the village, from the very people living in the village, and is not imposed from outside. It is a process of self development and self-reliance. The outsider can only help a little give some guidance, and a push here and there. That little help may, of course, be of the greatest importance or it can light a flame which sheds its light over very much wider areas. But the test of success is how far the people of a village shoulder their own binders and develop a spirit of self reliance and mutual co-operation."

Jawaharlal Nehru

Special programmes for the weaker sections of the population have been the hall mark of our five year plans especially since the fifth plan. A variety of area specific and target group specific programmes like Small Farmers Development Agency (SFDA), Command Area

Development Programme (CADP) and Drought Prone Area Programme (DPAP) have been in operation during the fourth and fifth five year plans. The success and weakness experienced in connection with their implementation resulted in the new approach Anthyodaya which synthesised the area and target group specific programmes. A review of the various ongoing special programmes on rural development taken up by the Government of India during 1978-79 confirmed the need for a new and comprehensive programme for the development of the poor in rural areas. accepting the basic features of the Anthvodava programme the development programmes for the weaker sections of the rural areas were re-designated into the Integrated Rural Development Programme which was launched in April, 1978. Since some institutional and infrastructural facilities have already been created in areas which have been covered by SFDA, CADP and DPAP, it was initially decided to select 2000 blocks out of the 3000 blocks in which these three special programmes could be implemented. It was also decided to take up 300 additional blocks per year from outside the special programme areas. The programme was planned to be extended to all other blocks in a phased manner, in the remaining years of the sixhplan. The

Government of India later on decided to extend the IRDP to all the 5011 development blocks from 2nd October, 1980.

families in the identified target groups above the poverty line and to this was to be achieved by providing productive assets to the identified families. Here the target group comprises of the poorest among the poor in the rural areas - small and marginal farmers, agricultural and non-agricultural labourers, rural artisans and craftsmen, scheduled castes and scheduled tribes. The programme wes aimed to assist on an average 600 families in a year covering altogether 3000 families per block during the sixth five year plan period.

Machinery for implementation:

At the District level, District Rural Development Agency (DRDA) was created for implementation of all special programmes including IRDP which is headed by the District Collector. The agency consisted of a full time Project Officer, 2-3 Assistant Project Officers, a Credit Planning Officer an Industries Officer, an economist or statistician. The block level machinery was revitalised for the implementation of IRDP.

Criteria for selection:

For the purpose of identification of beneficiaries, the family has been specialised as a unit. Families below the poverty line will be selected for IRDP assistance. From the seventh plan onwards, a family having an annual income of &.6400/- or less is considered to be a family below the poverty line (Jha, 1986).

Importance of the study:

The IRDP has been in operation for about ten years now and besides its in built monitoring and evaluation systems there has been attempts on the part of several other agencies to evaluate the programme in the state. It is evident that huge amounts of money is being pumped into the working of the programme and in most of the parts of the country the programme has been successfully implemented. Still, the programme is subjected to criticisms also in some quarters. Eventhough several evaluation studies have been conducted in the state by external agencies no indepth study has so far been taken up to peep into the various aspects of functioning of the programme and to identify the constraints experienced by

officials and non-officials who are involved in the programme in one way or the other. Hopefully the present study has been taken up to have an indepth analysis on the various aspects of the programme giving more stress to the beneficiaries angle.

Eventhough the findings of this study do not have broad generalisation for the whole state it is expected that it can provide some important clues about the working of the IRDP in the Blocks, selection of the beneficiaries, their awareness of the development schemes, their extent of utilisation, etc., which will help the planners, administrators and extension workers to bring in necessary modifications for achieving the objectives for which the programme orginally stands for.

Objectives of the study:

- To study the awareness of the beneficiaries about Integrated Rural Davelopment Programme.
- To study the extent of utilisation of facilities of the programme by them.

- To assess the experience of the beneficiaries in the utilisation of the facilities extended in the programme.
- 4. To study the relationship between the characteristics of beneficiaries with their awareness about IRDP and extent of utilisation of facilities of IRDP.
- 5. To ascertain from the beneficiaries the problems or constraints encountered by them and to get their opinion in improving the functioning of IRDP.

Limitation of the study:

As this envisages an indepth analysis of the functioning of the IRDP a case study has been preferred and the study was limited to Cllukkara Block in Trichur District taking into Consideration its accessibility and the time available to the researcher.

Presentation of the study:

The thesis is divided into 6 chapters. The first chapter deals with introduction, objectives, importance and limitations of the study. The second chapter deals

with the theoretical orientation pertaining to the study area. The third chapter deals with the methodology comprising of the description of study area, selection of respondents, selection and emperical measurement of variables, tools for data collection and statistical techniques used. The fourth chapter deals with results of the study and discussion of the results obtained. The final chapter is summary and conclusion.

The references and appendices are given at the end.

Theoretical Orientation

CHAFTER-II

THEORETICAL ORIENTATION

A look through among the available literature is of great help to gain an idea about the research problem under study. In this chapter an attempt is made to review the related literature which will provide a basis for empirical investigation. The review is presented under the following heads.

- 1. Integrated Rural Development
- 2. Rural poor
- 3. Awareness about developmental programme
- 4. Impact of rural development programme
- Relationship of characteristics of beneficiaries with awareness and extent of utilisation
- 6. Experience of beneficiaries
- 7. Problems or constraints of the programme

1. Integrated Rural Developments

Brahma (1977) stated that the integrated rural development would include integration of different agricultural activities and other land based activities such as Animal Husbandry, Fisheries, Poultry and further integration of these with the non-primary activities to provide gainful employment to the rural poor and thereby increasing their purchasing power. According to him such an activity of integration will relate to a specific spatial unit which might range from a village or a group of villages to a town or city.

Gaurha (1977) stated that the IRD meant a multipronged multidirectional approach to the problem of improving the socio-economic conditions of the rural poor to an optimum level.

Singh (1977 e) defined IRD as the utilisation of all means of increasing the productive capacity in the rural areas. Singh (1977 b) opined that IRDP embraced a very widely ranging but comprehensive set of activities, pertaining to all aspects of rural economy covering the rural people in their entirity including

cultivators, landless labourers, rural artisans and so forth. He emphasised on integration which meant a system of inter-relationships between activities falling within different sectors of development.

Sharma and Malhothra (1977) stated that IRDP is a synergistic approach aimed at the total development of the area and people by bringing about the necessary institutional and additional changes, by deriving a package of services through extension methods to encompass not only the economic field but also the establishment of the required special infrastructures and services in areas of health and nutrition education and literary, basic civic emenities and improving the quality of life in rural areas.

Menon (1978) reported that IRD should cover the following major sections:

- Agriculture including Horticulture, pasture and fodder development, Animal husbandry, Forestry and Pisciculture.
- 2. Village and cottage industries and tiny industries.

- Employment in the tertiary sector for giving various forms of services necessary for supporting agricultural and rural industries.
- 4. Programme of labour mobilisation in order to tie up available opportunities with areas where supply of labour cannot be absorbed in any of the 3 sectors mentioned above.

The manual on IRDF and allied programmes published by the Department of Rural Development, Ministry of Agriculture, Government of India (1986) states that the IRDF is a centrally sponsored scheme funded by the centre and states on a 50:50 basis. The objective of the programme is to assist the families below the poverty line in the rural areas to cross this line by taking up self employment ventures.

Narain (1986) stated that the Integrated Rural
Development Programme envisages the development of the
rural areas and the people belonging to the weaker
sections such as small and marginal farmers, tenant and
share croppers, landless labourers, rural artisans,
members of Scheduled Castes and tribal communities who

suffer from economic and social handicaps, removing poverty and unemployment and developing potentials of rural resources to satisfy local needs and bringing about environmental balance.

Sodhi (1987) stated that the programme concentrates on families below the poverty line and envisages to provide assets through the commercial banks with a subsidy of 1/3 or 1/2 to the beneficiaries. The poorest families are identified first for intensive assistance.

Development Programme is an approach which, by better utilisation of local resources and by creating infrastructural facilities for economic and social development aims at improving the quality of life of the rural population, especially the rural poor, by the creation of expanded employment and income earning opportunities for them.

Rural poor:

The IRDP is intended for assisting the poorest of the poor to cross the poverty line. So it is most

essential to identify the target population namely the rural poor living below the poverty line in the villages.

Menon (1978) stated that the focus of IRDP should be pointed at the target group comprising of small and marginal farmers, share croppers, agricultural lebourers and rural artisans whose economic improvement has been of vital concern to a Covernment that stood for social justice. Persons belonging to scheduled castes and scheduled tribes would also come under the target group since most of them were either landless or with small holdings.

Aurora (1979) viewed the rural poor as

those who totally were deprived of owned resources, both physical and skills. eg. landless labourers, artisans.

Those who had inadequate opportunities for development of owned resources. eg. small and marginal farmers; and

those consisted of socially backward groups hither to left out of the development programmes. eg. the tribes.

Raddy (1987) stated that the rural poor are generally categorised on the basis of their occuration such as (a) small and marginal farmers (b) tenants and share croppers (c) landless farm and fishery workers (d) some categories of rural artisans (e) self providing tribal and other people living in forest areas and (f) nomads and refugees. Combinations of these categories are frequently found.

Awareness about developmental programme:

Krishnaswamy and Patel (1974) found that only five farmers out of 240 were aware of the dry farming research stations and many were not even aware of crop competitions. Oliver (1974) reported that only 25% of the farmers were aware of the demonstration at one stage or another. Menon and Duraisamy (1975) observed that 79% of the small farmers were aware of the subsidy paid for pesticides and fungicides. They also observed that some of the farmers were aware about the subsidy paid on green manure seeds.

Dakh (1977) reported that 70% of the small farmers had full knowledge about the sanction of loan for the

purchase of improved seeds and fertilizers. Moni (1977) found that the awareness about Agricultural Refinance Development Corporation and its activities had been high (70%) with the beneficiaries while 66.6% of the non-heneficiaries had low awareness.

Muthuraj (1979) observed that the user small farmer possessed greater awareness about the organisations that would hire out farm machinery, hire charges levied and incentives offered than the non-user small farmer. He also found that user and non-user marginal farmers differed significantly in their awareness.

Vijayaraghavan (1979) reported that the awareness of IDADP amongst participants was redium to high while the same for non-participants was low to medium, further he reported that none of the participants belonged to low category where as nearly 1/3 of the non-participants (30%) belonged to low category.

Balu (1980) found that nearly 3/4th of the participants 71.67% and nearly half of the non-participants (40.0%) belonged to medium awareness category. He further added that 13.33% of participants were at high awareness

level while only 1.67% of the non-participants were at this stage of awareness.

Nandakumar (1980) reported that majority of the participants (68.33%) and non-participants (75.0%) belonged to the medium category of awareness. About 15% of the participants and 13.35% of non-participants belonged to low awareness category.

Singh (1987) mentioned that an ICAR funded research project of 2 blocks in Nalanda District (Bihar) revealed that 84% of IRDP beneficiaries selected the schemes by themselves without knowing the details of the programme.

37% of the beneficiaries were unaware of the variety of schemes.

Impact of Rural Development Programme:

Though IRDP has been in operation for some years now, not too many attempts have been made to assess its impact. The PEO (Programme Evaluation Organisation) of the Planning Commission is a consistant organisation functioning in this direction.

Balishter (1986) reported that in a study conducted in Bichpuri Block of Agra District, Uttar Pradesh, it was found out that when adjustment was made for rise in price, the overall increase in income of sample beneficiary families was only about 41%. Similarly when adjusted for price changes between 1979-80 and the survey period it was found that only 23% of the eligible beneficiaries crossed the poverty line. The impact of bank finance under the programme was greater on landless labourers because families were advanced more loans for non-agricultural activities. The returns on these were comparitively higher.

Singh (1986) based on the concurrent evaluation report of PEO, 1985 reported that only 37% of the sampled beneficiaries reported any increase in assets. 88% of the 1170 households surveyed admitted that their incomes had increased after getting assistance from IRDF. Similarly 77% of the selected households reported that their consumption level had increased. He opined that the impact that IRDF has made on the lives of rural people in several parts of the country cannot be under-rated.

Khanna (1987) based on the same report mentioned that nearly 90% of the selected sample beneficiaries felt that they had benefitted from the programme. 90.7% felt that as a result of IRDP their family employment had increased and about 64% felt that their overall status in the village society had been elevated, as a consequence of their coverage under IRDP.

Rao (1987) based on the concurrent evaluation of IRDP in Farnataka done by ISEC, 1986 reported that 41% of the assisted beneficiaries could cross the poverty line as a result of the programme. He also pointed out that 31% of the total beneficiaries abandoned the IRDP schemes within the first two years.

Singh (1987) said that during the sixth plan period (1980-85) against the target of 15 million families, a record of 15.4 million families including 6.45 million belonging to scheduled castes and scheduled tribes were assisted to cross the poverty line.

Basu (1988) based on the study conducted on the fishermen beneficiaries of IRDP of Par Anuphager, Malda District, West Bengal reported that the income of the IRDP

fisherren families considerably increased. The average daily earning per beneficiary had gone up from pre-assistance average income of 6.6-8 to 8.20-35 in the post-assistance period. Number of fishing days per year had also increased from pre-assistance 172 days to post-assistance 290 days.

Relationship of characteristics of participants with awareness:

Vijayaraghavan (1979) stated that the ages of the participants and non-participants of IDADP had negative and significant association with awareness, while education, occupation, social participation, farming experience, farm size, economic status and overall modernity maintained a positive and significant association with awareness of IDADP among participants and non-participants. He further stated that the cropping intensity and risk preference of both categories of respondents did not show any significant association with awareness about IDADF.

Balu (1980) found that age, education, occupation, social participation, farm size, farming experience and

economic status other than cropping intensity, risk orientation and overall modernity were positively and significantly associated the awareness of participants and non-participants.

Moni (1980) stated that the age, education, farm size, socio-economic status, social participation, mass-media expossure, economic motivation and level of aspiration of participants were positively and significantly associated with awareness about facilities available at regulated markets.

Nandakumar (1980) found that amongst participants the characteristics like educational status, occupational status, social participation, economic status, mass media exposure, risk orientation, level of aspiration and economic motivation showed positive and significant relationship with awareness. Amongst non-participants occupational status, mass media exposure, risk orientation, scientific orientation, level of aspiration and economic motivation showed significant and positive relationship with awareness while age and farming experience showed negative but significant relationship with awareness.

Relationship of characteristics of participants with extent of utilisation:

Anonymous (1970) stated negative relationship between land holding and extent of utilisation. Sangle (1972) observed that education was positively related to utilisation of irrigation.

Sangle and others (1973) reported positive and significant association of farmers age, education with utilisation of irrigation. Utilisation decreased with size of holding.

Ayyathurai (1980) found that education and contact with extension agency were positively and significantly associated with the extent of utilisation of facilities offered by TAFCO. Age, farm size, social participation, mass media exposure and risk orientation were negatively and significantly associated with extent of utilisation of facilities offered by TAFCO.

Kailasom (1980) found that ferming experience, social participation and socio-economic status of small farmers and urban contact of big farmers were positively

and significantly related to credit utilisation behaviour.

However, age, education, farm size, annual income, urban contact and information need perception were found to have non-significant association with credit utilisation behaviour of small farmers.

Ramakrishna (1980) stated that 6 characteristics viz. educational status, social participation, farm size, income, socio-economic status and contact with extension agency were found to be negatively and significantly related with extent of utilisation of trained practices. He further said that age and farming experience were found to be negatively and significantly related while the occupational status and mass media exposure maintained non-significant association with extent of utilisation of trained practices.

Experience of beneficiaries:

Relevant literature was rather scarce as far as this variable was concerned since it is not a frequently used variable.

However Duraisamy (1981) reported that, majority of the beneficiaries (47.5% of small farmers, 57.5% of marginal farmers and 67.5% of Agricultural labourers) had medium level of experience with IRDP. Majority expressed that the procedure was simple with low rate of interest and high subsidy provision. Supply of inputs was adequate and provided well before the season. And in the study majority opined that there was correctness in service and that the treatment given was very fair.

Problems or constraints of IRDP:

Duraisamy (1981) said that security problems, delay and high cost involved in getting the benefits favouritism, complex procedures in getting certificates from the village officials, inadequate credit and technical guidance were the major problems reported by beneficiaries.

Verma (1982) listed the constraints in implementation of the programme under 3 main heads ie. credit, organisational factors in state Governments etc. and infrastructure, under 'credit' he said that the flow of credit for financing

these programmes has not been adequate. Under 'Organisational factors' he opined that curulative neglect over many years has rendered the block machinery some what ineffective. As far as infrastructure is concerned, he said that in order to enable the beneficiaries to derive the full benefits supporting infrastructure, in the form of arrangement for supply of raw materials, marketing arrangements etc. was not sufficient.

Rao (1984) identified some of the major problems encountered in the process of implementation of the programme as (1) Lack of proper mobilisation of credit.

(2) No suitable mechanism for household survey and its implementation. (3) Difficulty in identification of specified number of beneficiaries. (4) Short comings in the selection. (5) Constraints of staff. (6) Net result of arong identification. (7) Lack of co-ordination between credit institutions and block agency. (8) Lack of marketing facilities. (9) Difficult access to the villages.

Anonymous (1985) opined that an important weakness of the programe is that it implicitly presumes that lack

of finance is the most important factor which prevents people from crossing over the poverty line. In his opinion lack of marketing facilities seems to be the most crucial constraint for many of the schemes.

Yadava (1985) based on his survey reported that the people (beneficiaries) have very little access or exposure to mass media. He further stated that many of the beneficiaries complained about the barassment they faced for getting the loans at various levels, particularly from the banks, and also, about the corrupt practices for getting the loans.

Balasubramanian (1986) opined that even though the idea of IRDP was fine, the majority of the beneficiaries were non-poor. In his opinion subsidy appeared to be the centre of attraction for the beneficiaries rather than the assets themselves. He further said that another side of the problem implied large number of bottlenecks faced by the applicants with project officers, commercial banks and village level officers.

Jha (1986) said that implementation of IRDP deserves much more resources and attention than what it has

received so far. In his opinion implementation can be improved only if those who are responsible for it are reasonably well paid, appropriately trained and sufficiently motivated. He further said that there seems to be very little scope for improving the implementation of IRDP with the existing infrastructure at the block and village level at the present compensation rates.

Jose (1986) opined that the organisational and managerial problems in the implementation of IRDP are generated by the combined interaction of the following factors:

- Lack of adequate infrastructural, marketing end storage facilities.
- Organisational instability and lack of continuity and efficiency.
- 3. The physical constraint imposed by the kind of village settlement pattern which obstructs optimisation of participatory conditions in the rural areas.

According to Rao (1987) an important drawback of the Integrated Rural Davelopment Programme is that it does not initiate any integration of different sectors Agriculture, Industry and Tertiary - relevant to the
rural areas. He says that the integration emphasised
has been mainly the co-ordination of different Government
agencies, even which is not forthcoming always.

Singh (1987) says that the report of the Comptroller and Auditor General on Kerala State for 1983-84 reveals serious irregularities in the implementation of IRDP and NREP. In the case of many IRDP projects no preliminary survey was conducted to assess the infrastructural facilities available and the survey for identification of potential beneficiaries was either not conduced or was defective.

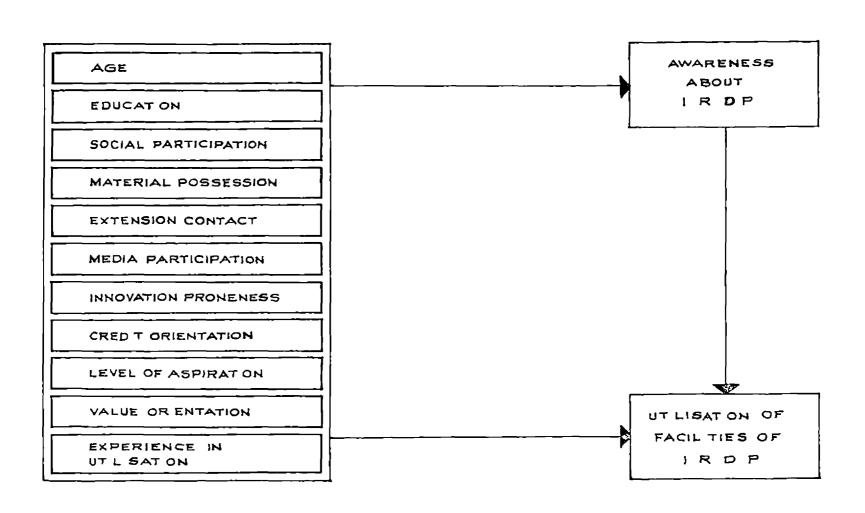
Bagchee (1987) identified the following two specific failings of the programme:

 There was wrong identification of the beneficiaries to the extent of 15-20 per cent at an ell India level, though this ranged from 47-70 per cent in different states. 2. The selection of activities was wrongly done without any consideration being given to the ability of the beneficiaries differences in infrastructural support, backward and forward linkages etc. As a result of all these, the activities did not prove to be viable.

Desai (1988) stated as drawbacks of IRDP that the IRDP has in practice, become a subsidy oriented programme. In his opinion, the assistance provided under it is inadequate, the supporting services are absent in majority of the cases, the poverty line as defined under the IRDP is unrealistic and given the unfavourable power structure in rural India, the benefits have reached mostly the relatively better off people.

According to Murari (1988) due to leakage in policy making, leakage in selection of target group, leakage in resource allocation, leakage in programme implementation, the programme has not fulfilled its real objective.

Another cause of failure in his opinion, is the migration of skills, savings and resources from rural to urban areas in a manner that the former tends to be economically exploited.



Research Methodology

CHAPTER-III

RESEARCH METHODOLOGY

This chapter enumerates the investigation methods and procedures adopted in this study. The methods and procedures followed are presented under the following sub-heads.

- 1. Selection of study area
- 2. Sample and sampling procedures
- Cperationalisation of concepts and measurement of variables
- 4. Data collection
- 5. Statistical tools used

3.1. Selection of study area

Since this is a case study a nearby block namely Ollukkara Block was purposively selected because of its accessability and familiarity to the research worker. Ollukkara block is situated in the central part of the Trichur Taluk between 10° 29' - 10° 35' N latitude and 76° 13' - 76° 20' E longitude. This block is bounded by Thalappilly Taluk, Trichur Town, Mukundapuram, Wadakanchery and Ollur blocks of Trichur District and Alathur Taluk of Palghat District (Fig. 2). The total area of the block is 315.72 sq. km with a population of 1.89 lakhs (1987). Topography of the block area is mostly hilly and terraced. Laterite and lateritic loamy are the usual soil types, except in the valleys.

Ollukkera block consists of 7 Panchayats viz. Ollukkera, Pananchery, Kolazhy, Madekkathara, Nadathara, Vilvattom and Puthur. The population distribution of these panchayats are given in Table 1.

Each panchayat is divided into 2 circles. The circle is the smallest unit for the operation of IRDP and each circle is managed by a Village Extension Officer.

3.2. Sample and sampling procedure:

For the purpose of conducting the study a cluster of three adjacent Panchayats viz. Puthur, Nadathara and Ollukkara belonging to Ollukkara Block in Trichur District were purposively selected considering the indepth nature of the study. The category wise list of beneficiaries of

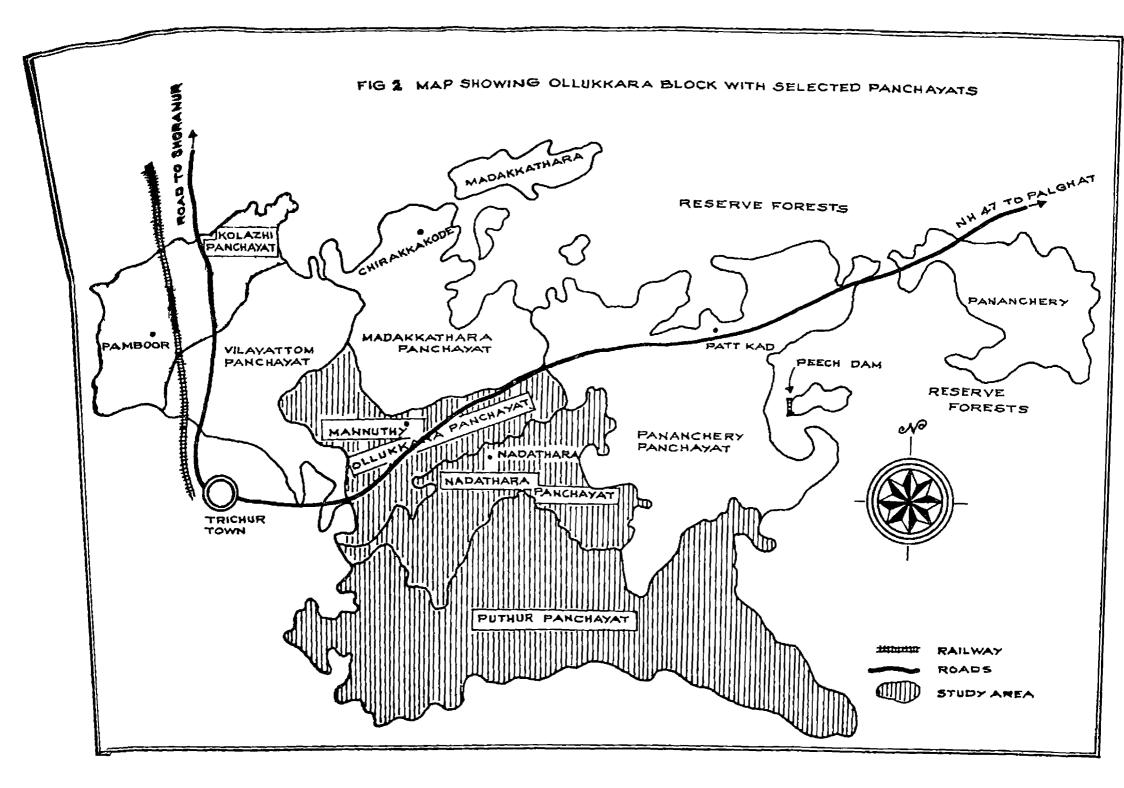


Table 1. (*) The distribution of Panchayuts' population in Ollukkara Block

Name of	Area	No. of	lorulation				
Panchayats	(Sq.km)	house- holds	Total	Male	Female	SC	st
1. Kolazhy	16.62	3184	19075	9185	9890	1533	-
2. Madakkathara	25.04	3162	17970	8782	9158	1449	-
3. Nadathara	20.91	4291	25218	12342	12876	1678	145
4. Ollukkara	17.59	5458	32975	16255	16720	2134	1
5. Panancherry	141.71	6241	34051	16873	17178	2840	57 0
6. Puthur	79.08	5458	31925	15608	16317	4067	167
7. Vilvattom	14.80	4933	28771	14372	14399	2926	6

(*) Source - Block Development Office, Cllukkara.

IRDP belonging to marginal farmers, agricultural or nonagricultural labourers and scheduled castes and scheduled
tribes of these selected Panchayats was obtained from the
NES Block Office, Ollukkara. Since these were almost
equal in number a sample of 40 beneficiaries was taken
from each of the three selected Panchayats, by simple
random sampling procedure. 40 beneficiaries were selected
at random from among the beneficiaries of each group in
the study area (Marginal farmers, agricultural/non-agricultural labourers and scheduled castes and scheduled tribes).
Thus, altogether, there were 120 respondents for the study.
The category wise number of beneficiaries from each of the
selected panchayats is given below in Table 2.

Table 2. Category wise distribution of beneficiaries in the selected Panchayats

Name of Panchay	at Marginal farmers	Agrl/non- agrl. labourers	SC/ST	Total
Puthur	40	39	36	115
Nadathara	41	45	47	133
Ollukkara	39	49	30	118

IRDP and its activities

IRDP was started in the year 1978-79 in 2300 selected blocks all over the country. The main objectives of IRDP are.

- a. To raise the standard of living of the poorest sections of the population above the poverty line.
- b. To remove the unemployment and under employment and
- c. To provide some of the basic needs to the target group.

The lending institutions extend credit on receipt of applications recommended through the block development officer who adopts the following procedure. The Block Development Officer with the assistance of the Extension Officer, IRDP and Village Extension Officers verifies the claim of the applicant and recommends the claim with necessary certificates to the Project Officer, IRDP, who in turn returns the subsidy after due overcheck to the lending institutions. The subsidy is paid to the loaning institutions on behalf of the applicant. Some of the individual beneficiary schemes viz. distribution of agricultural implements, distribution of coconut and fruit seedlings, distribution of tarpauline and storage bins and land development schemes are not tied up with credits. The quantum of subsidy admissible for different categories of target population are presented in Table 3.

Table 3. Subsidy admissible for different categories of target population

Sl.	Categories	Individual benificiary scheme (in %)	Cormunity Irrigation works (in %)	Ceiling or subsidy
1	Small farmers	25	50	3000
2	Marginal farmers	33 1/3	50	3000
3	Agrl./non-agrl. labourers	33 1/3	50	3000
4	Scheduled castes	33 1/3	50	3000
5	Scheduled tribes	50	50	5000
6	Rural industries or rural artisans	33 1/3 per cos	cent of full	3000
7	Training schemes under IRDP	Full cost	to be met by	IRDP

The following are the activities of IRDI which have been identified in the stuly area.

I. Primary sector

- 1. Drinking water
- a. Tube well community works
- b. Dug wells community works
- 2. Animal Husbandry
- a. Dairy units
- b. Cattle sheds
- c. Goat units
- d. Poultry units
- e. Rabbit units

II. Secondary sector

- 1. Screwpin mat weaving
- 2. Artificial diamond cutting
- 3. Lapidery
- 4. Turniture manufacturing
- 5. Soda water manufacturing
- 6. Soft drinks
- 7. Coir making
- 8. Ready made garments

- 9. Foot-wear manufacturing
- 10. Umbrella assembling
- 11. Rexin works
- 12. Coffee powder manufacturing
- 13. Curry powder manufacturing
- 14. Pots and tanks
- 15. Brick making
- 16. Welding unit
- 17. Production of beaten rice
- 18. Village pottery
- 19. Plastic welding
- 20. Soap making
- 21. Vulcanising
- 22. Papadam making
- 23. Barery
- 24. Beedi making
- 25. Cane, bamboo and plastic works
- 26. Edible chips making
- 27. Copra processing

III. Tertiary sector

1. Repair and maintenance of shops

- 2. Tailoring units
- 3. Shoe-repair units
- 4. Carpentry units
- 5. Bullock-carts
- 6. Hand carts
- 7. Bicycle repairing
- 8. Hair-dressing shop
- 9. Radio repairing unit
- 10. Watch repairing
- 11. Battery charging
- 12. Financing blacksmiths
- 13. Public address system
- 14. News paper agency
- 15. Masala grinder
- 16. Financing fruit and vegetable vending
- 17. Small restaurant
- 18. Small shops
- 19. Upholstery works
- 20. Auto-electrical works
- 21. Cool-bar
- 22. Musical instruments
- 23. Spray painting

3.3. Operationalisation of concepts and measurement of variables

Based on the specific objectives, review of past studies and consultation with experts in the field of Agriculture and Rural Development, the following variables were selected for the study. A pilot study was also conducted before the finalisation of variables.

Measurement of independent variables

3.3.1. Age:

Age is operationalised for the study as the number of years completed by the respondent at the time of the study since his birth. All the respondents were divided into 3 age groups according to the groupings adopted by Sohal and Singh (1968). The 3 age groups were -

Young - Up to 35 years

middle aged - 36-55 years

Old - above 55 years

3.3.2. Education:

Education was operationalised as the number of years of formal education attained by an individual respondent. The scoring procedure developed by Trivedi (1963) was used with slight modification. The different categories made and the weights given were -

Educational level	Weight
Illiterate	0
Can read only	1
Can read and write	2
Primary	3
Secondary	4
College	5

3.3.3. Social participation

Social participation refers to the degree of involvement of the respondents in formal organisations either as a member or as an office bearer. The scoring procedure developed by Trivedi (1963) was followed in the study which is given below.

	Scores
tembership in one organisation	1
Membership in more than one organisation	2
Office bearer in one organisation	3
Office bearer in more than one organisation	4
Distinctive features (MLA, MP)	6

Respondent who had not participated in any of the organisations received zero score.

3.3.4. Material possession:

This refers to the non-farm materials possessed by an individual respondent. The scoring procedure used by Trivedi (1963) was used in this study with slight modifications.

Non-farm materials	Score
Cycle	1
Radio	1
Scooter	2
Moped	2

3.3.5. Extension contact:

Extension contact was operationalised as the frequency of contact of the individual respondents with the different kinds of extension agencies.

The agencies included in the study were Block
Development Officer, I.R.D.P. Extension Officer, Village
Extension Officer, Agricultural Officer, Agricultural
Demonstrator, Bank Officials, Co-operative Officials and
any other when specified.

The frequency of contact was assessed by using the following scores -

Frequently - 3
Sometimes - 2
Rerely - 1

The purpose of contact was also specified as wheather on Agricultural purpose, both agricultural and non-agricultural purposes or non-agricultural purpose alone.

3.3.6. Media participation:

Nair (1969) and Naidu (1978) measured mass media use in terms of six media namely newspaper, radio, film, demonstration, posters and magazines. The responses were collected under four Categories as more often, often, sometimes and never and the scores were 3, 2, 1 and 0 respectively. Badrinarayanan (1977) measured the mass media exposure based on the frequency of exposure as suggested by Singh (1972) with slight modification.

For the purpose of this study, mass redia participation is operationalised as the degree of participation of the individual respondents in the selected mass media, viz, Newspaper, redio, magazine, film, demonstration plots and exhibitions. Scale developed by Singh (1972) and adopted by Fnight (1973) was used with modifications. The responses were collected under 4 categories as regularly, sometimes, rarely and never with scores of 3, 2, 1 and 0 respectively.

3.3.7. Innovation - proneness:

Pillai (1983) defined innovation-proneness as the behaviour pattern of the farmers who have interest in and

desire to seek changes in farming techniques and to introduce such changes into their operations when practical and feasible. This definition is accepted for the study.

Moulik's (1965) self rating innovation-proneness scale, used by Pillai (1983) was adopted to measure the innovation-proneness of the respondent beneficiaries.

The scale consisted of three sets of statements, each set containing three separate statements with weights 3, 2 and 1 indicating high, madium and low degrees of innovation-proneness. After obtaining the most-leest choices for each of the three sets of statements, the scoring was done by summing up the ratios of the weight of the 'most like' statement to the weight of the 'least like' statement.

3.3.8. Credit orientation:

Credit orientation refers to the responses relating to the need for the credit, use of credit, the difficulties and treatment in securing credit (Beal and Sibley, 1967).

It consists of five opinion seeking questions.

Two of them have direct 'Yes' or 'No' answers which were given scores 1 and 0 respectively.

Opinion about easiness in getting credit from institutional sources was obtained by using the following scoring procedure.

Very easy	Easy	Difficult	Very difficult
4	3	2	1

Opinion about the rightness of taking credit from institutional sources for increasing farm production was weighted using the following scoring procedure.

Strongly agree	ydree	Undicided	Disagree	Strongly disagree
5	4	3	2	1

The sources of credit utilised by them were measured by the following scoring procedure.

Neighbours/Friends/Relatives - 5
Government sources - 4

National Banks - 3
Co-operative Societies - 2
Professional Money - 1
Lenders

3.3.9. Value orientation:

Shankariah and Riethmuller (1977) defined value orientation as a generalised and ordered principle concerning basic human problems which directly or indirectly influence human behaviour.

Kluckhohn and Strodtbeck (1964) define: Value orientations are complex but defenitely patterned (rank-ordered) principles resulting from the transactional interplay of three analytically distinguishable elements of the evaluation process - the cognitive, the affective and the directive to the ever flowing stream of human acts and thoughts as these relate to the solution of "Common human problems".

Out of the frame work of the five common human problems, five dimensions of general value orientation are derived (Singh and Beal). For this study the dimension of 'localite-cosmopolite' is taken.

Singh and Beal (1967) defined a localite individual as one who largely confines his interests to his own community. The cosmopolite, on the other hand, has some interests in the community and must of course maintain a minimum of relations within the community. But he is highly oriented to the problems and affairs outside the community and regards himself as a part of the outside world.

For the purpose of this study cosmopolite value orientation is defined as the psychological tendency of an individual to maintain contacts with external social system where as localite value orientation refers to the psychological make up of an individual to limit his contact within his own community only,

The scale developed by Singh (194) was used in this study with slight modification of measure value orientation. It consisted of 4 statuents and the respondent was asked to give his option on a five point continuum, ranging from 'Strongly wee' to Strongly disagree'. There were two positivitatements and two negative statements. The scoring opted was as follows.

	Strongly agree	Agree	Undecided	Disagree	Strongly disagree
Positive statement score	5	4	3	2	1
Negative statement score	1	2	3	4	5

The total score of the respondent was taken as his score for value orientation. Mean value was taken and above rean was taken as cosmopolite and below mean as localite.

3.3.10. Level of aspiration:

The concept of level of aspiration was first introduced by Dampo (Gardner, 1940) with reference to the degree of difficulty of the goal which a person is striving to achieve.

In this study level of aspiration is operationalised as the respondent's level of wishes and hopes to attain higher standards of living.

Chattopadhyaya (1963) used a semi structured projective technique to measure level of aspiration of farmers.

Cantril and Free (1962) developed a self anchoring striving scale for measuring the general level of aspiration. This method is also known as 'ladder technique'.

Muthaya (1971) assessed aspiration of farmers using cantril's pictoral self anchoring ladder scale with slight modifications. This scale was used in this study. It was a seven point ladder scale, step seven indicating 'high satisfaction'. The individual was asked where on the ladder he felt he belonged at present and where he thought he would be after a lapse of five years. The steps were given scores ranging from one to seven. Thus for each respondent two types of scores for present and future were obtained. The difference between present and future scores represented the level of aspiration.

3.3.11. Experience in IRDP utilisation:

The personal experience of the respondents in utilisation of IRDP facilities was studied under this.

This is operationalised for the purpose of the present study as the expressed opinion of the beneficiaries about IRDP. The experience of the beneficiaries were measured with reference to eight dimensions and on the lines developed by Somasundaram (1976) with slight modifications, as used by Duraiswamy (1981). The dimensions and their measures are given below.

1. Nature of procedure followed: This refers to the opinion of the beneficiaries about the procedure they underwent for availing the benefits from the developmental schemes of IRDP. This was measured on a five-point continuum which is given below:

	Highly complicated	Complicated	Somewhat complicated	Simple	Very simple
Score	1	2	3	4	5

2. Nature of incentives given: The incentives for credit were the low interest rate and large subsidy. The scoring procedure followed was as follows:

Incentive advanced

a. Rate of interest score		interest	Very high	High	Moderate	Low	Very low
		1	2	3	4	5	
b.	Subsidy score	given	Very high	High	Moderate	Low	Very low
			5	4	3	2	1

3. Adequacy of supply: This rofers to the sufficiency of supplies rendered through IRDP. The scoring system followed is as follows.

	Very adequate	Adequate	Inadequate	Very inadequate
Score	4	3	2	1
******		~~~~~		

4. Timeliness of supply: This refers to the time at which the supply was made available through IRDP to the beneficiaries. This was measured as follows.

*************	Well before season	During s	eason	After	season
Score	3	2		1	

5.	Distance	from	home	The	đ	Latan	Ce	from	home	to	the
	Block he	adqua	rters	which	18	the	OF	erat:	ional	cei	ıtre
	for IRDP	Was I	າອອຣນ	red on		five	100	int	conti	auur	1-

Distance	Upto 5 Km	5-10 Km	More then 10 Km
Score	3	2	1
W-20548.cp#ER	*****		
			ers to the time for me of application.
It was mea	sured as foll	.ows.	

			Late	Very late	
Score	4	3	2	1	
			, a	9 4 4 4 4 4 4 4 4 4 4 4 4 4 4 4 4 4 4 4	
7. Correctness	in service:	This	was measui	red as follows	١,
	Co	Correct		correct	
Score		2		1	



B. Treatment given: This refers to the treatment received by the applicant from the concerned officials at various levels. It was measured using the following scoring.

	Very fair	Fair	Bad	Very bad
Score	4	3	2	1

The scores of all these aspects were summed up to arrive at the experience of an individual in the utilisation of IRDP facilities.

Dependent variables

3.3.12. Awareness about IRDP

Awareness which is more or less a cognitive behaviour of an individual was operationalised for the study as the respondents commisses about IRDP.

It was measured by using the scale developed by Salunkha (1977).

According to it awareness is measured in the following 3 dimensions:

- 1. Awareness about development schemes
- 2. Awareness about the benefits
- 3. Awareness about the implementing agencies

Scoring procedure:

- 1. List of development schemes was prepared. Respondents were asked to express their contiousness about the schemes by answering aware or unaware. The responses were quantified by giving a score of one to each 'aware' answer and zero score to each 'unaware' answer.
- 2. For measuring the awareness about benefits of the schemes similar to the former case, the respondents were asked to give their responses as aware/unaware. 'Aware' answers were given a score of one each and 'unaware' answer a score of zero each.
- 3. For measuring the awareness about the implementing agencies the respondents were asked about seven officials involved in the IRDP implementation. The scoring procedure

was the same as the above two cases. The officials included were, Project Officer, Assistant Project Officer, Block Development Officer, Tahasildar, Branch Manager of Bank, Agricultural Officer and Village Extension Officer.

Awareness score on these three dimensions were pooled to get the awareness score of an individual respondent about IRDP.

3.3.13 Extent of utilisation

It is operationalised for the study as the degree to which a beneficiary is making use of the facilities available to him through IRDP.

Mukherjee and Singh (1966) measured extent of utilisation by categorising the respondents into three groups as 100% utilisation, partial utilisation and non-utilisation.

In this study extent of utilisation was measured by means of a utilisation index as used by Duraiswamy (1981).

Vtilisation index for each respondent <u>Facilities utilised</u> x 100 Facilities applicable

Based on the score the beneficiaries were categorised as

1. Low utilisation - 0 - 33.33%

2. Medium utilisation - 33.34 - 66.66%

3. High utilisation - 66.67 - 100%

3.3.14 Problems encountered by the beneficiaries

The respondents were asked what all problems or difficulties they faced during the utilisation of IRDP facilities. The most frequently rentioned problems were sorted out from their responses. An attempt is made in this study to find out suitable solutions for these problems also.

3.4. Data collection

A well structured interview schedule constructed was pre-tested and in the light of the results, necessary modifications were made. The final interview schedule was then administered through personal interview. The interview schedule is given in Appendix-I. The data was collected during the months of February-March, 1986. The

schedule was translated into Malayalam before administering to the respondents.

3.5. Statistical tools used

The data for advanced statistical procedures were processed at the Computer Centre, Kerala Agricultural University. For analysis of the data the following statistical tests and procedures were used.

Percentages

For making simple comparisons, percentages were worked out.

Path Analaysis

Haque and Ray (1983) conducted path analysis to get a clear picture of the direct and indirect effects of the selected independent variables on the adoption of recommended species of fish in composite fish culture.

Remkumar (1987) used path analysis to get a clear picture of the direct and indirect effects of the selected

independant variables on the practice adoption of improved dairy practices.

relative contribution of each independant variable in explaining the variations in the awareness and extent of utilisation of IRDP beneficiaries using path analysis. The direct and indirect effects of various independant variables were studied by path coefficient analysis. A table of direct and substantial indirect effects were constructed to help in further selection of the variables. The procedure suggested by Kempthorne (1957) was used for the purpose.

Results & Discussion

CHAPTER-IV

RESULTS AND DISCUSSION

The findings of the present study and the discussions on these results are presented in this chapter under the following sub-heads.

- Awareness of the beneficiary respondents about the IRDP.
- Extent of utilisation by the respondents of the facilities of IRDP.
- Relationship between the dependent and the independent variables.
- 4. Experience of the respondents in the utilisation of facilities of TRDP.
- Constraints or problems experienced by the beneficiaries of the programme and solutions for overcoming these problems.

- 1. Awareness of the beneficiary respondents about the IRDP
- 1.1. Awareness of the respondents about the various schemes under IRDP

Table 4. Distribution of respondents according to their awareness of the various developmental schemes under IRDP

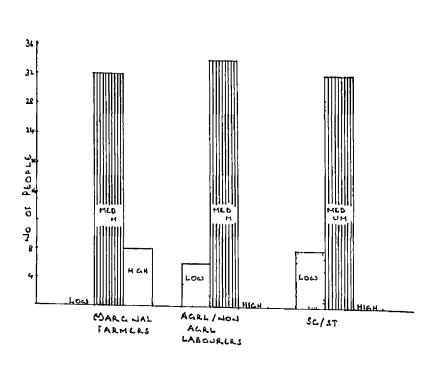
Degree of awareness	Marginal farmers n = 40	Agrl./non- Agrl. labourers n = 40	SC/ST n = 40
Low	_	6	8
Medium High	32 8	34 -	32
~~~~~~~~~~~~~~~~~~~~~~~~~~~~~~~~~~~~~~			

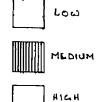
The data from Table 4 and Figure 3 show that only people belonging to the category of marginal farmers had any high awareness watsoever, where as all the people belonging to the category of Agrl./non-agrl. labourers and SC/ST had either low or medium awareness about the schemes under IRDF. This may be due to the fact that the marginal farmers were socially, educationally and financially superior to the other two categories; hence not a single respondent having low awareness among the marginal farmers.

FIGURE 3
DISTRIBUTION OF THE RESPONDENTS ACCORDING TO THEIR

AWARENESS OF THE DEVELOPMENTAL SCHEMES UNDER 1 R D P

SCALE ICM 4 RESPONDENTS





The data also show that the vast majority of respondents belonging to all three categories had medium awareness. This may be due to the enormity of the number of schemes operating under IRDF in the block.

There are about 60 schemes or activities under IRDF in the block. It will be beyond the limits of the rural man belonging to the backward classes to have a high awareness of these activities. Even among the marginal farmers there were only 8 people out of 40 who had high awareness. But since IRDF is a generous scheme and a great many people in the rural areas are assisted at one stage or another, people having low awareness about its schemes were also very less.

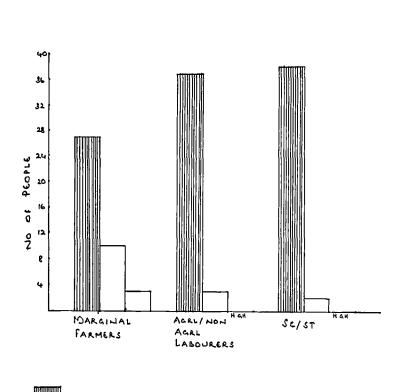
# 1.2. Awareness about the benefits of the schemes or activities under IRDP

Table 5. Distribution of the respondents according to their awareness about the benefits of the schemes under IRDP

Degree of awareness	Marginal farrers	Agrl./non- agrl. labourers	SC/ST
	n = 40	n = 40	n = 40
Low	2 <b>7</b>	37	38
Medium	10	3	2
High	3	-	_

FIGURE 4
DISTRIBUTION OF THE RESPONDENTS ACCORDING TO THEIR
AWARENESS OF THE BENEFITS OF THE SCHEMES
UNDER IRDP

Scale - 1 cm = 4 RESPONDENTS





The results from Table 5 and Figure 4 clearly indicate that majority or the respondents had low awareness of the benefits of the schemes under IRDP. Among the 120 respondents only 18 had medium or high awareness and the rest had low awareness. The very few having high awareness belonged to the category of marginal farmers exclusively. Among agrl/non-agrl. labourers and SC/ST a vast majority, viz. 83% and 95% respectively had low awareness.

This substantially poor awareness level may be attributed to the lack of correct information about the details of the schemes. The respondents are almost always not furnished with the full details of the programme by the village extension officials. The general lack of inquisitiveness of the rural poor prevent them from seeking further information also.

Thus, the beneficiaries of the programme themselves, are not fully aware of the benefits of the programme.

# 1.3. Awareness about the implementing agencies of the IRDP

Table 6. Distribution of the respondents according to their awareness about the implementing agencies of the programme

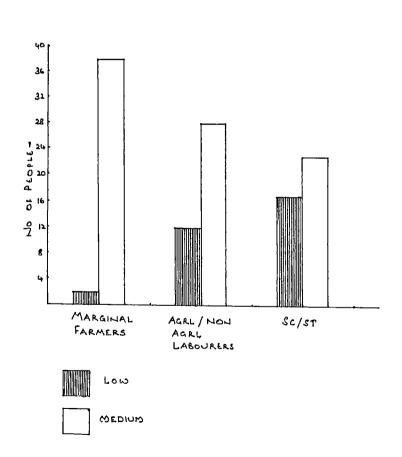
	.o programs				
Degree of awareness	Marginal farmers	Agrl/non- Agrl. labourers	SC/ST		
	n = 40	n = 40	n = 40		
Low	2	12	17		
Medium	<b>3</b> 8	<b>2</b> 8	23		
High	-	-	-		

It is clearly indicated by Table 6 and Figure 5 that there was absolutely no one among the respondents who had high awareness of the implementing agencies of the programme. While only 5 per cent of the marginal farmers had low awareness the ratio was much higher in the case of Agrl/non-agrl. labourers and SC/ST.

The markedly poor awareness level may also be accounted by the lack of correct information given by the village extension officials to the people. The general lack of inquisitiveness prevents the people from further enquiry and hence the beneficiaries never come to know

FIGURE 5
DISTRIBUTION OF THE RESPONDENTS ACCORDING TO THEIR AWARENESS ABOUT THE IMPLEMENTING AGENCIES OF THE PROGRAMME

SCALE ICM = 4 RESPONDENTS



who all are the higher officials or agencies involved in the implementation of the programme. The poor educational and knowledge level of the rural people also may be standing in the way of a correct understanding of the implementing agencies by them.

#### 1.4. Overall awareness of the beneficiaries of IRDP

Table 7. Distribution of respondents according to their overall awareness

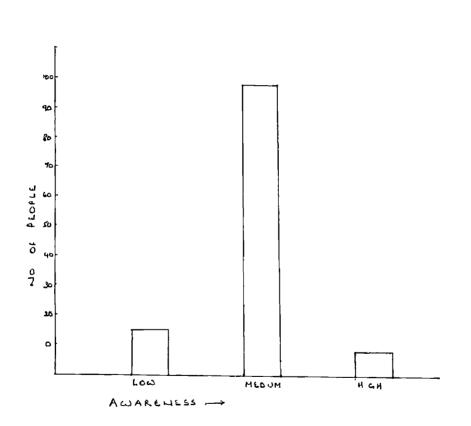
Degree of awareness	Low	Medium	High
Number of people	15	97	8
			~~~~~~~~

The data from Table 7 and Figure 6 show that overall awareness is but a reflection of the awareness about the schemes under IRDP. A good majority of the respondents viz. 80.8% had medium awareness while 12.5% had low awareness and 6.7% had high awareness. People with the extreme degrees of awareness were rather less and majority had a moderate awareness of the programme. People with low awareness were usually the socially and

JICURE 6

DISTRIBUTION OF THE RESPONDENTS ACCORDING TO THEIR OVERALL AWARENESS

SCALL ICM TO RESPONDENTS



educationally backward people. The average IRDP beneficiary was not inquisitive enough to seek out the full details of the programme nor was he voluntarily provided with the detailed information by the village extension officials. In some cases the beneficiary was provided with incorrect or half-baked information by non-authentic information sources like neighbours, friends etc.

Extent of utilisation of facilities of IRDP by the respondents: Extent of utilisation (category wise)

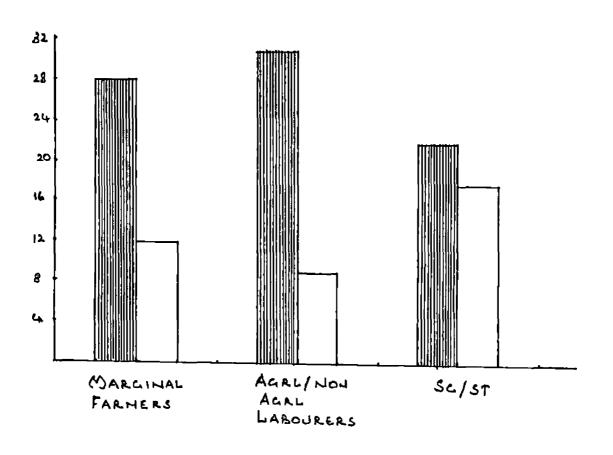
Table 8. Distribution of the respondents (category wise) according to their extent of utilisation of TRDP facilities

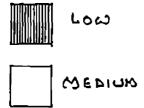
Extent of utilisation	Marginal farmers	Agrl/non-agrl.	SC/ST
######################################	n = 40	n = 40	n = 40
Low	28	31	22
Mediun	12	9	18
High	-	29	-
~~~~~~~~			

The data from Table 8 and Figure 7 show that there was absolutely no beneficiary with high extent of utilisation. In all three categories majority of the respondents

FIGURE 7
DISTRIBUTION OF RESPONDENTS (CATEGOR/ WISE) ACCORDING
TO THEIR EXTENT OF UTILISATION OF IRDP FACILITIES

Scale - Icm = 4 RESPONDENTS





had low extent of utilisation. There was not much marked difference between the proportion of low and medium extent of utilisation among the categories.

#### 2.2. Overall extent of utilisation

Table 9. Distribution of respondents according to their extent of utilisation

Extent of utilisation	Low	Medium	High
Number or beoble	81	<b>3</b> 9	-

From Table 9 and Figure 8 it is evident that more than 60 per cent of the beneficiaries had low extent of utilisation. The remaining had medium and absolutely none had high extent of utilisation.

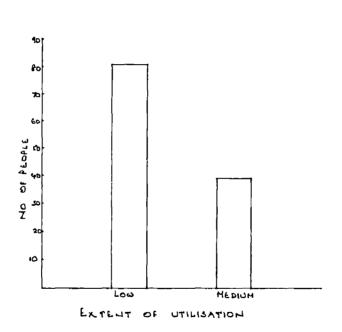
This poor performance may be attributed to the fact that the beneficiaries are not given the full and correct information through the extension system as to how many schemes are applicable to one beneficiary at a time etc.

Many chose a particular activity because his friend or neighbour had chosen the same or because the village

JIGURE 8

DISTRIBUTION OF THE RESPONDENTS ACCORDING TO THEIR EXTENT OF UTILISATION

SCALE ICM DRESPONDENTS



extension officer suggested the same to them. There is a prominent lack of knowledge about the benefits of the programme leading to the lack of full utilisation of the benefits of the programme. Only if this gap is bridged by effective communication there will be complete and efficient utilisation of the benefits of the programme by its beneficiaries.

- 3. Relationship between the dependant and the independant variables
- 3.1. Relationship between independent variables and the dependent variable awareness

To find out this, path analysis was done. The objective of this was to get a clear picture of the direct and indirect effects of the selected independant variables on awareness and extent of utilisation of IRDP beneficiaries. Path analysis showing the direct and indirect effects of the selected independant variables on awareness is furnished in Table 10. The correlation coefficients of independant variables are given in Table 11. The direct and indirect effects of the independant variables on awareness is schematically represented in a Path diagram which is given as Figure 9.

Table 10. Path analysis showing the direct and indirect effects of independant variables on awareness

x	1	2	3	4	5	6	7	8	9	10	11	Fath corre- lation
1	.054	122	001	019	017	015	062	003	•000	032	053	270
2	023	.284	001	.046	.017	.035	.141	.007	001	.067	<b>.09</b> 8	-669
3	•006	.040	010	.010	.014	.009	.055	.002	001	.031	.023	.180
4	010	.129	001	.101	.030	.034	.104	.006	002	.108	.091	.589
5	010	.052	002	.032	<u>.093</u>	.015	.051	.003	001	.048	.040	.322
6	016	.199	002	.069	.029	.049	.154	.007	002	.104	.111	.702
7	016	.194	004	.051	.023	.037	<u>.207</u>	•008	001	.081	.125	.705
8	012	.136	001	.037	.016	.023	.108	.015	001	•060	.085	.465
9	006	.087	002	.064	.030	.027	.079	.004	<u>003</u>	.152	.056	.487
10	010	.113	002	.065	.027	.031	.100	.005	003	<u>.167</u>	.074	•568
11	016	.156	001	.051	.021	.031	.145	.007	001	•070	<u>.178</u>	.641
			P	ATH COE	f <b>fici</b> en	TS (PC)	- (DIR	ect eff	ect)			
FÇ	•0539	.2839	0100	.1011	.0935	.0495	.2067	.0151	0030	.1671	.1781	

Residual = 0.584

Table 11. Correlation between the selected independent variables and awareness

Sl.No.	Independent variables	r
1	<b>Ag</b> e	-0.2702**
2	Education	0.6690**
3	Material possession	0.5891**
4	Extension contact	0.3225**
5	Media participation	0.7017**
6	Innovation proneness	0.7053**
7	Credit orientation	0.4650**
8	Level of aspiration	0.5685**
9	Value orientation	0.6411**

** Significant at 1% level

As far as awareness was concerned four independent variables had high direct effect on it. They were education  $(X_2)$ , innovation proneness  $(X_7)$ , level of aspiration  $(X_{10})$  and value orientation  $(X_{11})$ . The other variables cannot be considered as unimportant in the case of awareness because of their significant correlation coefficients due to which they have indirect effect on awareness.

Variable-wise discussion is given below.

# X2 - education

Education has a direct effect of 0.2839 on awareness. The correlation coefficient is 0.669 which is significant at 1% level. It has substantial indirect effect too on awareness through some variables like innovation proneness  $(X_7)$ , level of aspiration  $(X_{10})$  and value orientation  $(X_{11})$ .

So education is considered to have very good positive influence on awareness. This finding draws support from the findings of Vijayaraghavan (1979), Balu (1980), Moni (1980) and Nandakumar (1980).

# X₁ - age

Age does not have a high direct effect on awareness. But its correlation coefficient viz. -0.270 is negative and significant at 1% level. That is, even though it has a positive direct effect, its indirect effects through the other variables are negative and hence a negative correlation coefficient. It has substantial negative indirect effects through education  $(X_2)$ , innovation proneness  $(X_7)$ 

and value orientation  $(x_{11})$ . Thus age cannot be considered as unimportant in the case of awareness.

This result draws support from the findings of Vijayaraghavan (1979), Nandakumar (1980), Ahamed (1981), Sushama et al. (1981) and Philip (1984) and it disagrees with the findings of Balu (1980) and Moni (1980).

#### X_A - material possession

It has a direct effect of 0.1011 which is not that high. But the correlation coefficient is significant at 1% level, ie. 0.589. So, though it has not got much direct effect on awareness, it has indirect influence on awareness through some of the variables like education (0.129), innovation proneness (0.104), level of aspiration (0.108) and value orientation (0.091) which have high direct effect on awareness.

#### X₅ - extension contact

It has a direct effect of 0.0935. But it has a significant correlation coefficient at 1% level ie. 0.322. The indirect effects are scattered through variables,

like education (0.052), innovation proneness (0.051), level of aspiration (0.048) and value orientation (0.040). Thus extension contact assumes some importance in the case of awareness.

This finding draws support from the findings of Vijayaraghavan (1977), Manivannan (1980), Kamarudeen (1981), Haraprasad (1982), Senthil (1983) and Godhandapani (1985).

# X₆ - media participation

The direct effect of this variable was not much viz. 0.0495. But it has a significant correlation coefficient at 1% level of 0.702. This is because of its substantial indirect effects through education (0.199), innovation proneness (0.154), level of aspiration (0.104) and value orientation (0.111). Because of the indirect effects through these variables media participation assumes importance in the case of awareness.

This finding is supported by the findings of Schal and Tyagi (1978), Manivannan (1980), Loni (1980),

Nandakumar (1980), Haraprasad (1982), Chandrakandan (1982), Senthil (1983) and Godhandapani (1985).

#### X, - innovation proneness

It has a high direct effect on awareness viz. 0.2067. The correlation coefficient also was significant at 1% level ie. 0.705. Thus since it has high direct as well as indirect effects it has great importance in the case of awareness.

This finding draws support from the postulation of Rogers and Shoemaker (1971).

# Xg - credit orientation

Credit orientation did not have much direct effect on awareness (0.0151). But it had a significant correlation coefficient at 1% level ie. 0.465. This is because of its substantial indirect effects through education (0.136), innovation proneness (0.108), value orientation (0.085) and level of aspiration (0.060). Because of these indirect effects the variable assumes some importance in the case of awareness.

### X₁₀ - level of aspiration

The direct effect of this variable on awareness was on the high side ie. 0.1671 and it had a significant correlation coefficient at 1% level (0.568). Because of both these effects level of aspiration has a good positive influence on awareness.

This finding agrees with those of Moni (1980) and Nandakumar (1980).

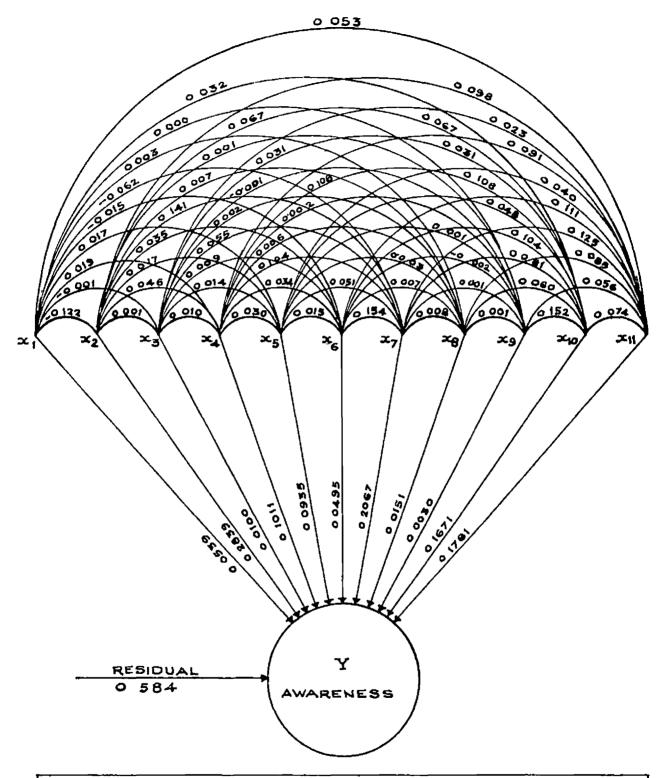
# X₁₁ - value orientation

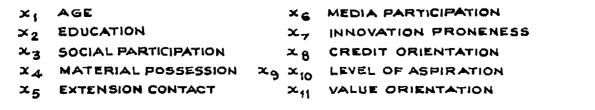
It has a high direct effect on awareness is. 0.1781. The correlation coefficient is 0.641 and is significant at 1% level. Thus it has high direct as well as irdirect positive effects on awareness through education  $(X_2)$  and innovation proneness  $(X_7)$  and hence value orientation is a very important variable in the case of awareness.

This finding is supported by the findings of Vijayakumar (1983) and Viju (1985).

Thus from the path analysis, the four variables that emerged as most important in the case of awareness were

FIG 9
PATH DIAGRAM SHOWING THE DIRECT AND INDIRECT EFFECT OF
INDEPENDANT VARIABLES ON AWARENESS





education, innovation proneness, level of aspiration and value orientation. Among these themselves education had the highest direct effect. The other variables which also had some positive role on awareness through their indirect effects were age, material possession, extension contact, media participation and credit orientation.

The only variable that had no substantial importance in the case of awareness was social participation. This may be because of the lack of variability in the scores of social participation which were either zero or one. The only kind of social participation among the beneficiaries was a membership in the co-operative society leading to the low scores and uniformity of the scores.

3.2. Relationship between the independant variables and the dependant variable - extent of utilisation

Path analysis was done to look into this relationship also. Table 12 gives the direct and indirect effects of all the independent variables on extent of utilisation.

Table 13 depicts the correlation coefficients of the 12 variables. Diagrammatic representation is done in Figure 10.

Table 12. Path analysis showing the direct and indirect effect of the independant variables on extent of utilisation

x	1	2	3	4	5	6	7	8	9	10	11	12	Path co <b>rre</b> -
1	.108	136	•003	042	.016	.079	•000	.019	.010	.001	015	001	.042
2	046	.316	.003	.102	017	181	001	040	025	002	.027	.012	.148
3	.012	.044	.022	.022	014	045	000	011	015	001	.007	.007	.028
4	020	.144	.002	.224	030	176	001	031	052	003	.025	.023	.107
5	019	.058	.003	.072	092	079	000	014	026	001	.011	.025	063
6	033	.221	.002	.152	028	- <u>, 259</u>	001	039	045	003	.031	.029	.019
7	032	.216	.006	.113	023	193	-,002	044	032	002	.035	.027	.070
8	024	.151	.003	.081	015	119	001	-,084	021	001	.024	.046	.039
9	013	<b>.097</b>	.004	.141	029	142	001	021	083	004	.016	.032	004
10	021	.126	.004	.144	027	161	001	030	075	004	-021	.031	.007
11	032	.174	.003	.114	021	162	001	040	026	002	.050	.011	.068
12	001	.020	.001	.028	012	027	000	021	014	001	.003	.187	.163
				PATH CO	CFFICIE	NTS (PC	) - (DI	rect ef	FECT)				
IC	.1076	.3161	.0219			-	0016		•	0041	-0496	.1869	

Residual = 0.945

Table 13. Correlation between the independent variables and extent of utilisation

Variable	Correlation coefficient
Age	0.0417
Education	0.1475
Social participation	0.0280
Material possession	0.1067
Extension contact	-0.0631
Media participation	0.0195
Innovation proneness	0.0700
Credit orientation	0.0396
Level of aspiration	0.0065
Value orientation	0.0680
Experience in utilisation	0.1632

Extent of utilisation

The results of the path analysis revealed that four variables had more contribution towards extent of utilisation. All these variables had relatively high direct effects on extent of utilisation but the correlation coefficients were not significant. This is because of the

indirect effects of these variables on extent of utilisation through the other variables. Variable-wise discussion of the independent variables which have high contribution are given below.

#### X₂ - Education

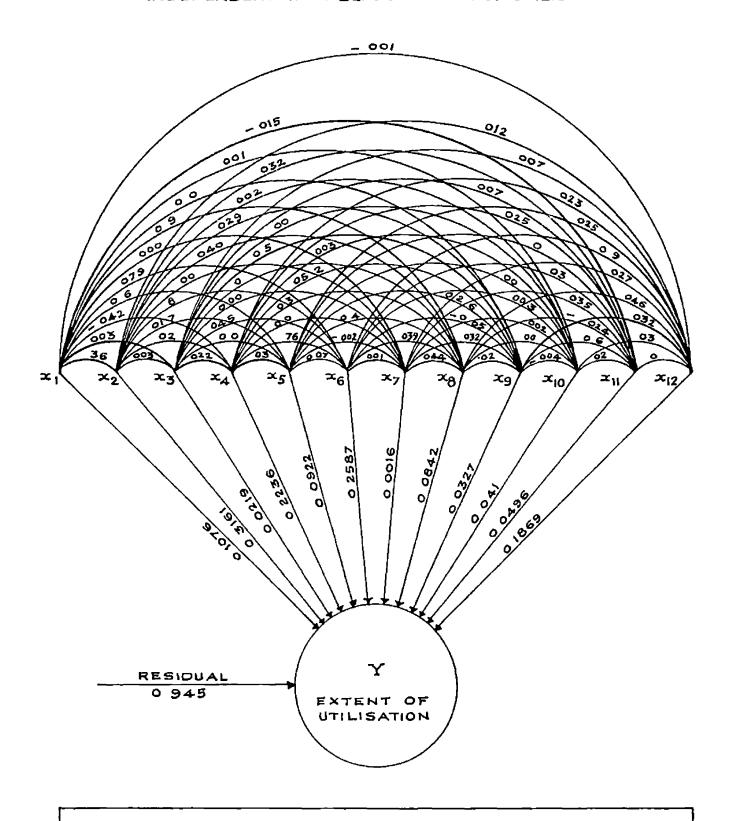
The direct effect of this variable on extent of utilisation was the highest ie. 0.3161. Correlation coefficient of it was 0.148. The indirect retardation effect was mainly through media participation (-0.181) which had a negative direct effect.

Thus education has important positive influence on extent of utilisation. This finding agrees with the findings of Sangle (1972) and Ayyathurai (1980) and disagrees with that of Ramakrishna (1980).

### X4 - Material possession

The direct effect of this variable on extent of utilisation was 0.2236. The correlation coefficient was 0.107. Because of the high direct effect this variable has some importance in the case of extent of utilisation.

FIG 10 PATH DIAGRAM SHOWING THE DIRECT AND INDIRECT EFFECTS OF INDEPENDENT VARIABLES ON EXTENT OF UTILISATION





X2 EDUCATION

A MATER AL POSSESS ON

X5 EXTENS ON CONTACT

X3 SOCIAL PARTICIPATION

X6 MEDIA PART C PAT ON

X7 - INNOVATION PRONENESS

≈8 CREDIT ORIENTATION

19 10 LEVEL OF ASPRATION

XII VALUE ORIENTATION

X12 EXPER ENCE NUT L SATION

# X₆ - Media participation

It had a negative direct effect of -0.2587 on extent of utilisation. The correlation coefficient was positive but insignificant (0.019). This is because of the indirect effects through education (0.221) and material possession (0.152) which had direct positive effects on extent of utilisation.

Thus media participation has negative influence on extent of utilisation. This finding is supported by the finding of Ayyathurai (1980) who found that mass media exposure was negatively and significantly associated with extent of utilisation of facilities offered by TAPCO.

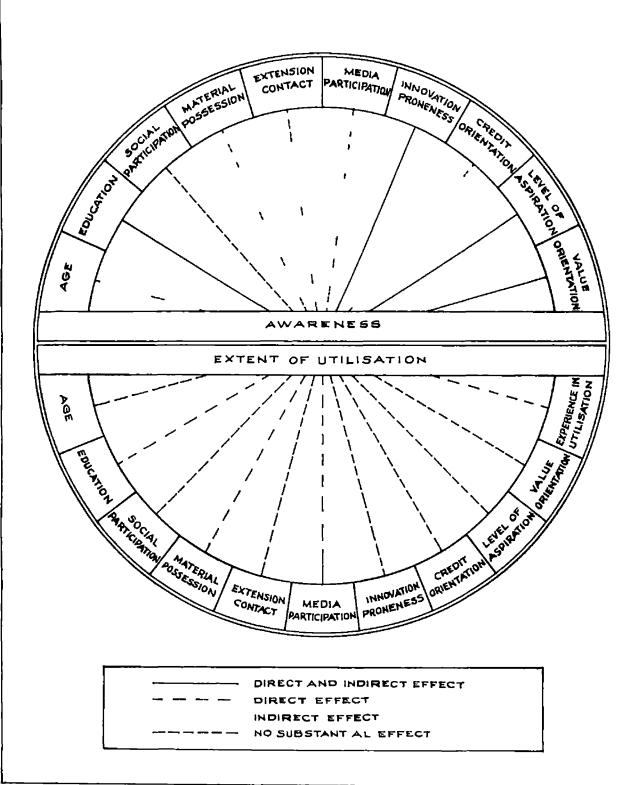
# X₁₂ - Experience in utilisation of IRDP facilities

It had a high direct effect of 0.1869 on extent of utilisation. The correlation coefficient was 0.163.

Because of the high direct effect experience in utilisation has considerable influence on extent of utilisation.

From the analysis of the results of the path analysis, it is these four variables that have emerged as relatively

FIG 11 PARADIGM SHOWING THE RELATIONSHIP OF INDEPENDANT VARIABLES WITH DEPENDANT VARIABLES



important in the case of extent of utilisation. The correlation coefficients of these variables and other variables are not significant. Education had the highest positive influence and media participation surprisingly had negative influence. This may be because of the demeaning reports about the programme coming in the newspapers and semi-popular journals.

The residual from the path analysis was high ie. 0.945. This is because of the comparitive low contribution of the considered variables on extent of utilisation. This shows that there must be other factors also which have considerable influence on extent of utilisation which leaves scope for further research in this area.

 Experience of the respondents in the utilisation of facilities of IRDP

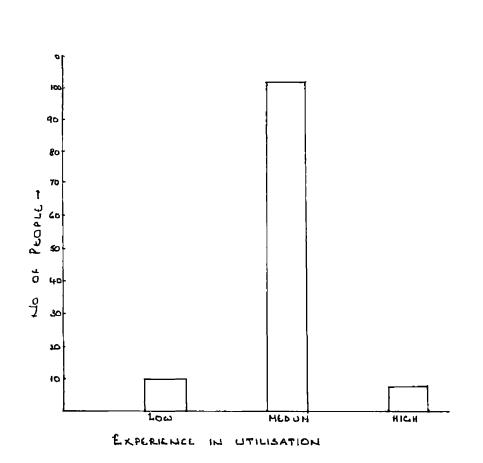
Table 14. Distribution of the respondents according to their experience in utilisation of IRDP facilities

Experience in utilisation	Low	Medium	Hign	
Number of people	10	102	8	

JIGURE 12

DISTRIBUTION OF THE RESPONDENTS ACCORDING TO THEIR EXPERIENCE IN UTILISATION OF 1 R D P FACILITIES

SCALE 1cm 10 RESPONDENTS



From Table 14 and Figure 12 it is evident that most of the beneficiaries felt they had an intermediate experience in the utilisation of IRDP facilities. Some complained that there was delay in the sanctioning and allotment of loans and that the treatment given to them was not fair. But considering their overall experience, majority were of the opinion that it was neither bad nor excellent. So it could be concluded that the beneficiaries on their own did not think that they had a bad experience with the programme and they were not dissatisfied or disillusioned with the programme.

Problems or constraints experienced by the beneficiaries and solutions

An attempt was made to find out the problems or constraints as perceived important by the beneficiaries of IRDP. The constraints according to their frequency of occurance arong the respondents are discussed below.

Bribery, favouritism and other maloratices at the grass root level was the most felt problem by the respondents. Most often, the respondents could not purchase the product of their choice as a result of this.

Undue delays in getting the loan at the bank or at the VEO's office was the next in importance. As a result of this many inconveniences occured to the beneficiaries. This is a problem expressed by the more literate of the beneficiaries, since the others did not realise that the delay for getting their loans was undue.

Next, many of the respondents complained about the poor quality of the product they obtained by way of assistance. This is applicable to public address system, cycles and other such products. The shelf life of these products were shorter as a result of the poor quality.

The next most felt problem was political intervention and intervention by middlemen. This occured at different stages. Political intervention mainly at the time of sanctioning and allotrent of loans and intervention by middlemen at the marketing stage of marketable goods.

Many unfair nappenings occured due to these interventions.

Low and insufficient incentive was the next most felt problem. Many of the respondents wanted to expand their business or do the present one on a better scale. But they were deprived of the opportunity because of insufficient incentive.

The next important problem was that of too much competition since the same scheme had been given to too many people in the same locality. This is because of careless and unwise allotment of schemes by the officials. As a result, the profit margin of the beneficiaries involved was very low.

The next problem in the beneficiaries opinion was that the correct information about the programme was not obtained by them from the concerned officials. This is, actually one of the major problems which has led to the low awareness and low extent of utilisation. Since the beneficiaries have not got a clear idea of the proportions of the programme they do not know what are all the facilities they could have further utilised. This is an area that calls for further and much more organised extension activity.

The programme would become much more useful and efficient for the beneficiaries if proper and timely solutions are found out. The following suggestions are nade for overcoming these problems.

All sorts of malpractices at the grass root level should be put an end to. If efficient cross-checking and

supervision is done by the supervisory officials this can be achieved. Undue delays in disbursing the loans should be avoided by the Bank and necessary follow up should be made by the extension workers to avoid delay as far as possible. The quality of the products supplied by way of assistance should be ensured. Political intervention should be prevented as far as possible. The intervention by middlemen leads to marketing difficulties. This is one of the most important problems that emerged in the concurrent evaluation and Impact study on I.R.D.P. in Palghat District conducted by the IAU (1985). To overcome this, co-operatives should be established to ensure fair prices and sufficient market to the beneficiaries. Poor profits due to too much competition calls for more judicial and thoughtful allotment of schemes in a locality. And then, the rural people should be well informed about the possibilities and prospects of the programme. All this calls for a better functioning, more efficient and effective extension system which is actually the key to the success of any rural develorment programme.

# Summary & Conclusion

#### CHAPTER-V

#### SUMMARY AND CONCLUSION

The Integrated Rural Development Programme was launched in India in April, 1978, with a view for the development of the weaker sections of the rural areas. Even though several evaluation studies of the programme have been taken up in the State by external agencies, no indepth study has so far been taken up to peep into the various aspects of the functioning of the programme. Hence the present study was taken up to have an indepth analysis of the various aspects of the programme giving more stress to the beneficiaries angle. The objectives of the study were the following:

- To study the awareness of the beneficiaries about Integrated Rural Development Programme.
- To study the extent of utilisation of facilities of the programme by them.
- To assess the experience of the beneficiaries in the utilisation of the facilities extended in the programme.

- 4. To study the relationship between the characteristics of beneficiaries with their awareness about IRDP and extent of utilisation of facilities of IRDP.
- 5. To ascertain from the beneficiaries the problems or constraints encountered by them and to get the_r opinion in improving the functioning of IRDP.

The study was conducted in 1988 in Ollukkara Block of Tricnur District. A cluster of 3 Panchayats of this block were selected and from them 120 IRDP beneficiaries consisting of 40 marginal farmers, 40 agrl/non-agrl. labourers and 40 beneficiaries belonging to Scheduled Castes or Scheduled Tribes were identified who formed the sample for the study. There were altogether 57 schemes or activities operating under IRDP in the block which were considered for the study.

The dependent variables used in this study were awareness about the programme which was measured in three dimensions viz. awareness about the schemes, their benefits and the implementing agencies of the programme; and extent of utilisation of the facilities of the

programme. Age, education, social participation, material possession, extention contact, media participation, innovation proneness, credit orientation, level of aspiration, value orientation and experience in utilisation of the facilities formed the independent variables.

Awareness of the beneficiaries about IRDP was measured using the scale develored by Salunkhe (1977). Extent of utilisation was measured by means of a utilisation index as used by Duraiswamy (1981). The most important problems or constraints felt by the beneficiaries was listed based on their own opinion.

The independent variables were quantified based on established procedures.

The data was collected by personal interviews with the respondents, using a structured and pre-tested interview schedule. Analysis of the data was done by working out percentages and by means of path analysis.

The major findings of the study are as follows:

 Only people belonging to the category of marginal farmers had any high awareness about the schemes under IPDP, whereas all the people belonging to the category of agrl/non-agrl. labourers and SC/ST had either low or medium awareness. A vast majority of the respondents belonging to all three categories had medium awareness about the schemes.

- 2. Majority of the respondents had low awareness about the benefits of the schemes under IRDF. The very few having high awareness belonged to the category of marginal farmers exclusively.
- 3. There was absolutely no one among the restondents who had high awareness about the implementing agencies of the programme. All the beneficiaries had only low or nedium awareness about the implementing agencies.
- 4. As far as overall awareness was concerned number of people with the extreme degrees of awareness were rather less and majority had a medium overall awareness about the programme. People with low awareness were usually the socially and educationally backward people.
- 5. There was absolutely no beneficiary with high extent of utilisation. In all the three categories majority of the respondents had low extent of utilisation.

- 6. From the path analysis the four variables that emerged as the most important in the case of awareness of IRDP were education, innovation proneness, level of aspiration and value orientation. Among these itself, education had the highest importance; the other variables which also had some positive role on awareness were age, material possession, extension contact, media participation and credit orientation.
- 7. For extent of utilisation, only four variable were found to have some kind of influence on it. They were education, material possession, media participation and experience in utilisation of IRDP facilities.
  Among these, media participation had negative relationship and the rest three had positive relationship.
  Education had the highest positive influence.
- 8. The respondents had intermediate experience in the utilisation of IRDP facilities. Majority were of the opinion that their experience with the programme was neither bad nor excellent.
- Malpractices at the grass root level, undue delays in getting the loans, poor quality of the products

obtained by way of assistance, political intervention and intervention by middlemen, low and insufficient incentives, low profit margins due to too much competition and difficulty in getting the correct information about the programme were the important problems felt by the respondents.

The study conclusively proved that the awareness of the respondents about the programme was not good and extent of utilisation of the facilities of the programme was rather poor. The beneficiary of a scheme himself did not know the expanding cossibilities and other prospects of that particular scheme leading to the very poor extent of utilisation. Sufficient effort is not seen taken by the officials at the grass root level to provide the beneficiaries with the necessary and correct information. Malpractices by the concerned officials and intervention by politicians often left the deserving beneficiary un-assisted. But even though these weak-points prevail the study doubtlessly proved that the IRDP is a major beneficial programme to the rural poor, that helps them to improve their standard of living without causing them much financial burden.

References

#### REFERENCES

- Ahamed, P. 1981. Effectiveness of the Training Programmes for Farmers. M.Sc.(Ag) Thesis (Unpubl.).

  College of Agriculture, Vellayeni.
- Anonymous. 1970. Report on Purna Project Department of Power and Irrigation, Purna Project's Problems Ascertaining Committee, Government of Maharashtra, Bombay.
- Anonymous. 1985. Cuncurrent Evaluation and Impact study on I.R.D.F. (Malappuram Dt.). Kerala Agricultural University, Vellanikkara.
- Anonymous. 1986. Manual on I.R.D.P. and Allied Programmes.

  Department of Rural Development, Ministry of
  Agriculture, Government of India.
- Aurora, D. 1979. Adaptation of Administration for Rural
  Development with Special Reference to the Poor.

  Behavioural Science and Rural Development.
  2(1):1-8.
- Ayyathurai, G. 1980. Spatial Distribution of Poultry
  Farms and Facilities offered by Tamil Nadu
  Development Corporation. M.Sc.(Aq) Thesis
  (Unpubl.). Agricultural College and Research
  Institute, T.N.A.U., Coimbatore.
- Badrinarayanan, P. 1977. A study on Farm Broadcast
  Listening Behaviour of Small Farmers. M.Sc.(Ag)

  Thesis (Unpubl.). Agricultural College and
  Research Institute, T.N.A.U., Coimbatore.

- Bagchee, Sandeep. 1987. Poverty Alleviation Programmes in the Seventh Plan An Appraisal. <u>Economic and Political Weekly</u>. 22(4):139.
- Balasubramanian, N.S. 1986. Seventh Plan and Rural Employment. <u>Kurukshethra</u>, 34(9):6-7.
- Balishter. 1986. And Find out what Ails I.R.D.P.? Yojana, 30(9):22.
- Balu, S.R.A. 1980. A study on the Functioning of the Integrated Dryland Agricultural Development Programme. M.Sc.(Ag) Thesis (Unpubl.).

  Agricultural College and Research Institute, T.N.A.U., Coimbatore.
- Basu, Angauman. 1988. I.R.D.P. in Par Anupnagar A Success. <u>Kurukshethra</u>. 36(5):25.
- *Beal, G.M. and Sibley, D.N. 1967. Adoption of Agricultural Technology by the Indians of Gautemala, Department of Sociology and Anthropology, IOWA State Univ., America. Rural Sociology Report 62.
- Brahma, Sulaba. 1977. Strategies for Integrated Rural Development. <u>Ind. J. Extn. Edn.</u> 32(4):98.
- *Cantril, H. and Free, K.A. 1962. Hopes and Fears for Self and Country. The self-anchoring Striving Scale in Cross-cultural Research. <u>The American</u> <u>Behavioural Scientist</u>: 3-30.

- Chandrakandan, K. 1982. Effectiveness of Ferm Broadcast on Listeners' Affective, Cognitive and Psychomotor Behaviour. Ph.D. Thesis (Unpubl.). Centre for Agricultural and Rural Development Studies, T.N.A.U., Coimbatore.
- Chattopadhyaya, S.N. 1963. A Study of some Psychological correlates of Adoption of Innovations in Farming. Ph.D. Thesis (Unpubl.). I.A.R.I., New Delhi.
- *Dakh, A.M. 1977. Impact of the Small Farmers Development
  Agency on Small Farmers. Agresco Report, 1976-77,
  Parbani, Department of Agricultural Extension,
  Marathwada Agricultural University.
- *Dempo (Gardner, 1940). The use of the Term Level of
  Aspiration. Psychological Review. 47:59-65.
- Desai, Vasant. 1988. Rural Development Vol.IV Experiments
  in Rural Development. Himalaya Publishing House,
  Bombay.
- Duraiswamy, K. 1981. Integrated Rural Development Programme
   A Beneficiary Analysis. M.Sc.(Ag) Thesis
  (Unpubl.). Agricultural College and Research
  Institute, T.N.A.U., Coimbatore.

- Godhandapani, G. 1985. Knowledge and Adoption of Mutrient Recommendation for Irrigated Groundnut. Ph.D.

  Thesis (Unpubl.). Centre for Agricultural and Rural Development Studies, T.N.A.U., Coimbatore.
- Haque, Md, A. and Ray, G.L. 1983. Factors Related to the Adoption of Recommended Species of Fish in Composite Fish Culture. Ind. J. Extn. Edn. 14(162):74-83.
- Haraprasad, D. 1982. Study on the Impact of the Agricultural Programmes Implemented by the Small Farmers Development Agency among Farmers of Trivandrum District. M.Sc.(Ag) Thesis (Unpubl.). College of Agricultura, Vellayani, Trivandrum.
- Jha, Raghunath. 1986. What Ails I.R.D.P.? <u>Yojana</u>. 30(16):18-20.
- Jose, A.M. 1986. Peoples Participation and I.R.D.P. <u>Kurukshethra</u>. 34(11-12):42.
- Kailasom, S. 1980. The credit seeking, Repayment,
  Utilisation Pattern and Information Need
  Perception of Borrowers. M.Sc.(Ag) Thesis
  (Unpubl.). Agricultural College and Research
  Institute, T.N.A.U., Coimbatore.
- Kamarudeen, M. 1981. A study on the Impact of National
  Demonstration Programme on Paddy Cultivation
  in Trichur District. M.Sc.(Ag) Thesis
  (Unpubl.). College of Agriculture, Vellayani,
  Trivandrum.

- *Kempthorne, O. 1957. An introduction to Genetic Statistics.

  New York. John Wiley and Sons, INC, London.
  - Khanna, Inderjeet. 1987. I.R.D.P. is Having a Positive Impact. Yojana. 31(5):13.
  - Kluckhohn, F.E. and Strodtbeck, P.L. 1971. Variations in Value Orientation. Row, Peterson and Company, New York.
- *Knight, A. John. 1973. A study of the Relative Effectiveness of Three Modes of Presentation,
  Preference, Listening and Post-listening
  Behaviour of Farm Broadcast Listeners. Fh.D.
  Thesis (Unpubl.). I.A.R.I., New Delhi.
- Krishnamurari. 1988. How to make I.R.D.P. more effective?

  <u>Kurukshethra</u>. 36(4):32.
- *Krishnaswamy, M.S. and Patel, K.V. 1974. States of Dry land Agriculture Vol.1: <u>C.M.A. Monograph</u> (39). Indian Institute of Management, Ahamedabad.
- Manivannan, N. 1980. A study on the Knowledge and Extent of Adoption of Sunflower Growers. M.Sc.(Aq)

  Thesis (Unpubl.). Agricultural College and Research Institute, T.N.A.U., Coimbatore.
- Menon, K.P.A. 1978. Organisational Infrastructure of Integrated Rural Development. <u>Ind. Farming.</u> 28(768):33.

- Menon, F. Radhakrishna and Duraiswamy, R.N. 1975. Small Farmers and Utilisation of Concessions and Loans. Madras Agric. J., 62(10-12):791.
- Moni, M.K.S. 1977. A Study on the Influence of A.R.D.C. Scheme on Coconut Growers. M.Sc.(Aq) Thesis (Unpubl.). Agricultural College and Research Institute. T.N.A.U., Coimbatore.
- Moni, K.C. 1980. Critical Analysis of Factors Associated with Participation and Non-participation of Turmeric Growers in Regulated Market. M.Sc.(Ag)

  Thesis (Unpubl.). Agricultural College and Research Institute, T.N.A.U., Coimbatore.
- *Moulik, T.K. 1965. A study of the Pradictive Values of some Factors of Adoption of Nitrogenous Fertilisers and Influence of Sources of Information on Adoption Behaviour. Ph.D. Thesis (Unpubl.). Division of Agricultural Extension, T.A.R.I., New Delhi.
- Mukherjee, D.R. and Singh, Harinder. 1966. Utilisation of Tube well Irrigation in West Bengal An Analysis. <u>Ind</u>. <u>J. Extn</u>. <u>Edn</u>. <u>2</u>(3&4):150.
- Muthaya, B.C. 1971. Farmers and their Aspiration Influence of Socio-economic Status and Workorientation. National Institute of Community
  Development, Hyderabad.

- Muthuraj, K. 1979. Factors Influencing the Use of Farm
  Machinery Available at Agro-Engineering end
  Service Co-operative Centre by Small and
  Marginal Farmers. M.Sc.(Ag) Thesis (Unpubl.).
  Agrl. College and Research Institute, T.N.A.U.,
  Coimbators.
- Naidu, S. Koteswararao. 1978. To Investigate the Extent of Adoption of the Package of Practices
  Recommendation by Central Tobacco Research
  Institute, Rajamundry by the Tobacco Growers in
  East Godavari District of A.P. M.Sc.(Ag) Thesis
  (Unpubl.). College of Agriculture, Vellayani,
  Trivandrum.
- Nair, G.T. 1969. A Multivariable Study on Adoption of High Yielding Paddy Varieties by the Farmers of Kerala State. Ph.D. Thesis (Unpubl.). I.A.R.I., New Delhi.
- Nandakumar, A.C. 1980. Critical Analysis of the Functioning of Drought Prone Area Programme. M.Sc.(Aq) Thesis (Unpubl.). Agricultural College and Research Institute, T.N.A.U., Coimbatore.
- Narain, Pren. 1986. I.R.D.P. A Critical Analysis.
  <u>Kurukehethra.</u> 34(11&12):8.
- *Oliver, J. 1974. A study on National Demonstration as a communication Medium of Knowhow of Improved Parming Technology in Tamil Nadu. R.I. Ag. Extn. 205. Research Project, Agrl. College & Research Institute, T.N.A.V., Coimbatore.

- Philip, 8. 1984. A study on the Agricultural Information Support Provided through Radio to Farmers by KAU. M.Sc.(Ag) Thesis (Unpubl.). College of Agriculture, Vellayani, Trivandrum.
- Pillai, G. Balakrishna. 1983. An Analytical Study of the Integrated Soil Conservation Practices in Kerala. Ph.D. Thesis (Unpubl.). Centre for Agricultural and Rural Development Studies, T.N.A.U., Coimbatore.
- Ramakrishna. 1980. Impact of Krishi Vijnan Kendras on Trained Farmers. M.Sc.(Ag) Thesis (Unpubl.).

  Agrl. College and Research Institute, T.N.A.U.,
  Coimbatore.
  - RamPumar, S. 1987. Impact of Correspondence course in
    Dairying on Adoption of Improved Dairy Practices.

    M.Sc.(Ag) Thesis (Unpubl.). College of
    Veterinary and Animal Sciences, Mannuthy.
- Rao, K.P.C. 1987. Rural Development A Case Study in A.P. Kurukshethra. 35(5):5.
- Rao, Prasada, D.V.L.N. 1984. I.R.D. Programme in

  Karnataka: Field Observations. <u>Kurukshethra</u>.

  32(7):37-38.
- Rao, V.M. 1987. Changing Village Structure Impact of
  Rural Development Programme. Economic and
  Political Wearly. 22(13):A-4.

- Reddy, Narayana. 1987. Enpowering Rural Poor A Study. Yurukshethra. 35(1).21.
- Rogers, E.M. and Shoemaker, F.F. 1971. <u>Communication of Innovations A Cross-cultural Approach</u>.

  The Pres Press, New York.
- *Salunkhe, V.G. 1977. A critical Analysis of the Functioning of Small Farmers Development Agency in Maharashtra. <u>Ph.D. Thesis</u> (Unpubl.). I.A.R.I., New Polhi.
- *Sangle, G.K. 1972. Extent of Utilisation of Canal
  Irrigation Water in College Block. AGRETCO
  Report, Punjabrao Krishi Vidyapeeth, Akola.
- *Sangle, G.K., Mahajan, B.S. and dingwe, B.S. 1973. Extent of Utilisation of Canal Irrigation in Command Area of Purna Project. <u>AGRESCO Report</u>.

  Harathwada Krishi Vidya Peedh, Perbani.
  - Senthil, D. 1983. A Critical Analysis of Hybrid Cotton Seed Growers. M.Sc. (Ag) Thesis (Unpubl.). Agrl. College and Research Institute, T.N.A.U., Coimbatore.
  - Shankariah, Chamala and Reithmuller, C. Paul. 1977.

    Value Orientations of Graziers in South West

    Queenzland. <u>Ind. J. Extn. Edn. 13</u>(354):6.
  - Sharma, S. and Malhothra, S.L. 1977. I.R.D. Approach

    Strategy and Perspectives. New Delhi.

    Abhinav Publications: 16-17.

- Singh, A.N. 1972. A Study of Characteristics, Expectations and Listening Behaviour of the Listeners and Non-listeners of Ferm Radio Programmes and its Impact on Acquisition of Fnowledge.

  Ph.D. Thesis (Unpubl.). I.A.R.I., New Delhi.
- Singh, N. Shyan and Beal, M. George. 1967. Value orientation and Adoption Behaviour of Indian Cultivators. <u>Ind. J. Extn. Edg.</u> 3(162):33.
- Singh, Radharaman. 1977 a. An Approach to Rural

  Development and Regional Balance in India.

  <u>Southern Economist.</u> 16(4):13-17.
- Singh, Rajendra. 1986. What is wrong with I.R.D.P.? <u>Yojana</u>. 30(22):17-18.
- Singh, Siteram. 1987. Nature and Scope of People's Participation in R.D. <u>Kururshethra</u>. 35(1):41.
- *Singh, S.N. 1964. A Scale to Measure Value Orientation of Farmers (Unrublished).
- Singh, Tarlok. 1977 b. Integrated Rural Development.

  <u>Furukshethre</u>. 26(1):13-19.
- Sodhi, J.S. 1987. I.R.D.P. Results of a Study of Evaluation of the Programme in Sawai Madhopur Dt., Rajastan. J. Rural Dov. 6(6):575.

- Schal, T.S. and Singh, Ranjit. 1968. Association between the Personal Characteristics of Farmers and their Level of Farming Aspiration.

  Ind. J. Extn. Edn. 4(3%4):66.
- Schal, T.S. and Tyagi, K.C. 1978. Role of Knowledge in Adoption of Dairy Innovations. <u>Ind. J. Extr.</u>
  <u>Edn. 14</u>(364):16-25.
- *Somasundaram, D. 1976. A Diagnostic Study of Small
  Farmers with respect to New Agricultural
  Technology and its Effective Communication
  for Adoption. Ph.D. Thesis (Unpubl.). I.A.R.I.,
  New Delhi.
- Sushema, N.P.K., Menon, A.G.G. and Bhaskaran, C. 1981.

  Adoption Behaviour of Selected Tribes of

  Kerala. <u>Ind. J. Extn. Edn. 17</u>(162):71-76.
- *Trivedi, G. 1963. Measurement and Analysis of Socioeconomic Status of Rural Families. <u>Fh.D.</u> Thesis (Unpubl.). I.A.R.I., New Delhi.
  - Verma, S.C. 1982. Integrated Rural Development Programme
     Current Status. <u>Ind. J. Extn. Edn. 18</u>(162):14.
- Vijayakumar, P. 1983. Impact of Special Agricultural
  Development Units on the Agricultural Development of Rural Areas in Kerala. M.Sc.(Ag)
  Thesis (Unpubl.). College of Agriculture,
  Vellayani, Trivandrum.

- Vijayaraghavan, P. 1977. A Study of the Factors Affecting the Knowledge and Adoption of HXVs of Paddy by Small and Marginal Farmers. M.Sc.(Ag) Thesis (Unpubl.). Agricultural College and Research Institute, T.N.A.V., Coimbatore.
- Vijayaraghavan, P. 1979. Critical analysis of the Functioning of Integrated Dry land Area Development Programme. M.Sc.(Ag) Thesis (Unpubl.). Agricultural College and Research Institute, T.N.A.U., Coimbatore.
- Viju, A. 1985. Adoption Behaviour of Tribal Fermers towards Improved Agricultural Practices.

  M.Sc. (Ag) Thesis (Unpubl.). College of Agriculture, Vellayani, Trivandrum.
- Yadava, J.S. 1985. Communication and Management of I.R.D.P. Ind. J. Extn. Edn. 21(1):44-46.

^{*} Originals not seen

Appendices

#### APPENDIX-I

#### INTERVIEW SCHEDULE

### PART-A

- 1. Date
- 2. Village
- 3. Block
- 4. Name
- 5. Age
- 6. Education,

Illiterate

can read only

Read and Write

Primary

Secondary

College

# 7. Social participation,

# Name of organisation

Member

Office bearer

- 1. Panchayat
- 2. Service Co-operative
- 3. Youth clubs
- 4. Mahila Mandals
- 5. Others

#### 8. Material possession

#### Non-farm items

- a) Cycle
- b) Radio
- c) Scooter
- d) Moped
- e) Others

#### 9. Extension contact

Agencies Frequency of Purpose of contact contact
Ag. &
Frequ- Some- Rarely Agrl. non- Non-Agently times

- B.D.O.
   IRDP Extn.Officer
- 3. V.E.O.
- 4. J.A.O.
- 5. Agrl.Demonstrator
- 6. Bank officials
- 7. Co-operative
- 8. Others (specify)

Officials

#### 10. Media Participation:

1. Do you read 'Karshikarangam' Yes No in Newspaper dailies?

Now often? Regul- Some- Never arly times

2. Do you listen to radio for Yes No the agrl. programmes:

a) If yes, how often? Regul- Some- Never arly times

- b) How do you listen? Cwn/community set/from neighbour
- 3. Do you read form magazines like Keralakarshakan.

Yes No

Kalpadhenu etc.

a) How often?

Regul-Never Somearly times

- b) What magazine? Specify
- 4. How many agrl. films you saw last year?
- 5. How many demonstration plots you have visited last year?
- 6. How many exhibitions you saw last year?

#### 11. Innovation proneness

State your opinions for the following statements:

Sl.No.	Statements	Most like	<u>Least</u>
		<u>like</u>	<u>like</u>

- A a) I try to keep myself up-to-date with information on new farm practices but that does not mean that I try out all the new methods on my farm (2)
  - b) I feel restless till I try out a new farm practice I have heared about (3)
  - c) They talk of many farm practices these days but who knows if they are better than the old ones (1)

No

- B a) From time to time I have heard several new farm practices and I have tried most of them in the last few years (3)
  - b) I usually want to see what results my neighbours get before I try out new farm practices (2)
  - c) Some how I believe that the traditional ways of farming are the best (1)
- C a) I am cautions about trying out a new practice (2)
  - b) Afterall our forefathers were wise and I do not see any reasons for changing these old methods (1)
  - c) Often new practices are not successful however if they are promising I would surely like to adopt them (3)

# 12. Credit orientation

State your opinion:

1. Do you think that a farmer like you should borrow money for agrl. Yes purpose?

2. Have you utilised any form of credit in the last 2 years for Yes No agrl. operations

- What is your opinion about the procedures for getting the credit from the co-operation/Banks
  - Very easy/easy/difficult/very difficult
- For increasing farm production there is nothing wrong in taking credit from institutional sources
  - Strongly agree/agree/undecided/disagree/strongly disagree
- 5. Mention the sources of credit you have availed
  - a. Money lenders
  - b. Neighbour/friend/relatives
  - c. Co-operative Society
  - d. Nationalised bank
  - e. Govt. Sources

#### 13. Value orientation

(Cosmopoliteness - Localiteness)

A person may be in contact with the outside of his own community to satisfy his needs or he may mostly limit his contacts within his own community.

Kindly state the degree of agreement or disagreement with each of the following statements which I read to you.

# No. Statements SA A UD DA SDA

- A person learns many things from his experience and happening of his village only.
- Cne can satisfy one's entire requirement out of the total resources available to him.

6

5

4

3

2

1

0

- Many things a person ought to know are happening outside his village - such happenings may be of great advantage to a person. He therefore ought to know then.
- 4. At present, when transport & communication facilities are developing a village should know more about things which happen out side his village.

#### 14. Level of aspiration

Here is a picture of ladder. Suppose we say that the top of the ladder represents the best possible life for you and the bottom represents the worst possible life for you.

- i) Where in the ladder do you feel you personally stand at the present moment?
- ii) And where do you think you will be five years from now?

#### PART-B

#### 1. Awareness of IRDP

Here are the developmental scheme initiated by IRDP. Kindly indicate whether you are aware of these. Also indicate your awareness of the benefits.

#### I Primary Sector

- 1. Drinking water
- a. Tube well community works
- b. Dug wells community works
- 2. Animal Husbandry
- a. Dairy units
- b. Cattle sheds
- c. Goat units
- d. Poultry units
- e. Rabbit units

#### II. Secondary sector

- 1. Screwpin mat weaving
- 2. Artificial diamond cutting
- 3. Lapidary
- 4. Furniture manufacturing
- 5. Soda water manufacturing
- 6. Soft drinks
- 7. Coir making
- 8. Ready-made garments
- 9. Foot wear manufacturing
- 10. Umbrella assembling
- 11. Rexin works
- 12. Coffee powder manufacturing
- 13. Curry powder manufacturing
- 14. Pots and tanks
- 15. Brick making
- 16. Welding unit

- 17. Production of beaten rice
- 18. Village pottery
- 19. Plastic welding
- 20. Soap making
- 21. Vulcanising
- 22. Papadam making
- 23. Bakerv
- 24. Beed1 making
- 25. Cane bamboo & plastic works
- 26. Edible chips making
- 27. Copra processing

#### III. Tertiary sector

- 1. Repair and maintenance of shops
- 2. Tailoring units
- 3. Shoe repair units
- 4. Carpentry units
- 5. Bullock carts
- 6. Hand carts
- 7. Bicycle repairing
- 8. Hair dressing shop
- 9. Radio repairing unit
- 10. Watch repairing
- Battery charging
   Financing blacksmith
- 13. Public address system
- 14. News paper agency
- 15. Yasala grinder
- 16. Financing fruit & vegetable wending
- 17. Small restaurant

- 18. Small shope
- 19. A upholstery works
- 20. Auto-electrical works
- 21. Cool bar
- 22. Musical instruments
- 23. Spray painting
- 1. Do you know through whom the IRDP is implemented?

Aware/unaware

- 1. Project Officer
- 2. A.P.O.
- 3. Block Development Officer
- 4. Tehasildar
- 5. Branch Manager of Bank
- 6. J.A.O.
- 7. Demonstrator

#### PART_C

Experience of beneficiaries in the utilisation of the facilities of I.R.D.P.

- 1. Procedure Highly Compliance Somewhat Simple Very complicated cated complicated simple
- 2. Incentives advanced

Subsidy : Very high/high/moderate/low/very low Rate of interest : V.H./H/M/L/V.L

3. Adequacy of Very Adequate Inadequate Very insupply adequate adequate

6. Time taken in service : Very quick/quick/late/very late			
7. Correctness in service : Correct / not correct			
8. Treatment given : Very fair / fair / bad / very bad			
PART-D			
<ol> <li>Did you avail the facilities extended by IRDP through the development schemes under the Primary Sector.</li> <li>a) Which scheme :</li> <li>b) What is the loan amount : you got</li> <li>c) What is subsidy :</li> <li>d) In which year you got :</li> </ol>			
benefitted  2. Did you avail the facilities extended by I.R.D.P. through the development schemes under secondary sector.  a) b) c) d)	ħ		
<ul> <li>3. Did you avail the facilities extended by IRD^p through development schemes under tertiary sector.</li> <li>a)</li> <li>b)</li> <li>c)</li> <li>d)</li> </ul>			

During After

4. Timeliness : Well before

season

5. Distance from house: Upto 5 km / 5-10 km / More

- 4. Did you avail the training facilities Yes No extended by I.R.D.P.
  - a) What is the stipend you got
  - b) In what field you got training
  - c) In which year

#### PART-E

Did you face any problem in obtaining the facilities of IRDP.

Yes / No

If yes what are the problems?

Suggest suitable solution to overcome these problems.

- 1. Problem solution
- 2. Problem solution
- 3. Problems solutions
- 4. Problems solutions
- 5. Problems solutions
- 6. Problems solutions

#### APPENDIX - II

#### 436 × 40

- 1. തിലതി
- 2. (0000.
- 3 . ng 200.
- 4. 646.
- 5 . 0866.
- G. നിദ്യാത്യാതം.

- ് തക്ഷരാശ്യാതമില്ലം വാശിയാർ മാല്യതം വാതിമാനും എഴുതാനും വെധ്രമറി ത്കുർം തെക്കത്തറി ത്കുർം കോരേത്
- 7. തായൂക്ക് പത്കാളിതരം.

<u>ത്യാപതത്തിനെറ പേര് അധം ഔദ്യോതിക ര്നാനം</u>

- 1 പത്വാജത്ത് -
- 2. வம்பீசின் மவக்கள் கூடு.
- 3. សអានាហ ▲ភ្នែកពីលី.
- 4 . മകിളാമത്തലം.
- 5. 081600.
- ക<u>ാർഷി കേയരോപക</u>രണത്തർ
- 1. 0000000
- 2. റേയിരേടം
- 3. ത്മൂടർം
- 4. จองมักมพั.
- **ട** മ**ദേദങ്കില**ം
- D. വിജ്ജാന വുരുത അപർമം.

ලෝසටහි අදිහෘත <u>අංධර්යක්ක්වරට උපගෙය</u> <u>කංධර්යක්ක්වරට උර්ශය</u> අපට්යව පුපට්වර සුඩුවරුගි <mark>සාධර්යවර්</mark> සාවර්යවර් අතුට සාධර්යවර්

చుప

മലൂമാമ

പിദര

 $\Box \Box \odot$ 

1. මේදෙරාව ග්රීකක වෙන්කර. 2.ගෙ ලේක් ධ දුරකුවරයට නැක්කර.

- ടെ. _ ഗോമതേവേകൻ.
- 4. ജൂനിലർ വൃശി. ഓചിതർ.
- ടെ. നാ.തി. നെമാൻണ്ടിടെൽം.
- e. മാങ്ക് ഉദേഷാഗസ്ഥർമാർ.
- തകകരന ഉദ്യോഗത്ഥർമാർം
- a. മ**ദേരെങ്കിലും (**പേരെടുത്തു പറലുക)
- 10 വിജ്ഞാന വ്യാപറ മാധ്യമവുമാപുളള എന്നും
- ചം പ്രതങ്ങളിലെ കോർഷികരം ശം താങ്കൾ വായിമാറുണ്ടോ? ഉത്ട്\ഉല്ല പെപോഴെക്കൊ പതിസാനി ചിലപ്പോൾ വല്ലപ്പോഴും
- 2. റേയിപോയിലെ കാർപിക പരിപാടികൻ പ്രദ്യിമാറുണ്ടോ? റ്ററ്ട്/റ്റവ്ല ഉത്ടെങ്കിർ എപ്പോഴെല്ലാം? പതിയാവി ചിലപ്പോൾ വല്ലപ്പോഴം എവിടെ വെച്ച്? താന്തം പൊതു ദേവർസിടിലെ
- 3. കേരള കർഷകൻ, കല്പയേനു തുടങ്ങിയ കാർഷിക പ്രതിദ്ധീകരതങ്ങർ ദാവിമാറുണ്ടോ? ഉറ്ട്/ ഇല്ല ഉറ്ടെങ്കില എപ്പോഴെല്ലാം? പതിനായി ചിലപ്പോർ കേത് പ്രതിദ്ധീകരതം?
- 4. കഴിയ്ത സർവം എട്ടത കാർഷിക **തി**നിമകൾ കന്ടു?
- ട. കഴിത്ന ശർവം എഥയ പ്രദാരനത്നോ അ്യർ നത്ദർശിച്ചു?
- േ കഴിത്ത വർപം എഥ്ര <mark>കാർ</mark>ഷിക എക്തിതിമനുകൾ കത്ടു?
- 1.1 <u>നവിനാശനങ്ങളോടുററ നദിലുമും</u>
   <u>പെത്താവന</u> മോജിചുനു√വിവോമിചുനു
- പം പുതിയ കു പിമുറകളെപ്പഴിമുളള പോദവും പുന്പ നറിബ് നേടാർ ശ്രമികാറുണ്ട് എങ്കിലും ഗനവെലലാം പ്രവേറ കു ചിമിടന്തിർ പ്രാമോഗികമാപാൻ തുതിപാറില്ലം
- വി. റരു പുതിയ കുഷിവുറ മനത്തിലാതിധാർ കഴിയുന്നവും വേറം ദവ് Lപാവോഗികമാതാർ നാർ പ്രമികാറുട്ട്.
- തി. പല പുമില കൂ ഷിമുറകളെപ്പററിലും ഓളുകർ പറദാറുണ്ടെല്കിലും നദ പഴങ്ങലേകാർ റെച്ചമാനോ എതാർകറിയാം.

- പം മടപൊപെ പുതിയ കുമ്പിമുറക്കെപ്പത്തി അർ කෙරයාගැන්නී. සහ්ස්ස යෙලාගන ශ්රාසම්පායන් ഒരു കിർ വിവരും നാർ പരിക്കിച്ചിരുവുന്
- വിം യായാരങ്ങളി ാരു പുതിപ കുഷിവിതി പരിക്ഷി വുത്തിവരുന്പ് ഒര്യാട്രാര് എത്തു ഫലം കിചി പ്രവിജനുവെട്ട് എന്റ് തോനാവുട്ട്.
- തിം കുന്നുകൊന്നോം പഴയ കാമ്പിതാപ്പരാലയ് ഡ രുനെയാര് കേററയും റല്ഥറ് എത്ത് കുറംവ 0173.12000
- പ്പററി അറ്റ് അം വാലയാന്ം
- വി. വുറ്പിറാ മാരായ തല്ലോടെ കാരനവർമാര വീകരിച്ചി രുന കാ ചി ലംLപരാലത്തെ മാററുതാർ അരോദ കാരവധം യാട് കാടുനില്ലം
- തിം പലപ്പോഴും പുതിപ കു ചിരിതിക്കെ തിമെപ്രദരാമാറില്ലം ത്രൂട്ടിലും പ്രവഹായിറ വർത്യത്താവകളുട്ടിന് വൃദ്ദേഹം ටහ අතනා එක්ක්වා ප්රථා අත්ත්රාව අත්ත්රාව අත්ත්රාව අත්ත්රාව අත්ත්රාව අත්ත්රාව අත්ත්රාව අත්ත්රාව අත්ත්රාව අත්ත්රාව
- 12 കടപാച്നകാളാരുറ്റ നമീപനം

താല്കളുടെ നമ്പിപാവം നിക്കമാവരം

- 2. താജ്കളുടെ പ്പോലുള്ള വരു കർഷ്യ കാർപ്പികാര്യവിത്തിലാവി പനം ചാജ്ലമാറ് വറിഓദോമ വരാഗവല്ല
- 2. രഴിത് നട്ടു നർപത്തുിർ കാർവികാചന്യത്തർമായി യാല്ക്ക് ക്രേമെങ്കിലും തറയ്ലിലുവര അല്പാത^{്ര}കര[്]ം മപയോഗിച്ചി**ാന്റ**ോദ റെട്ട്%റല്ല
- ടം തമകരെ ബ്ലാപറത്തിർ/മായ്കിർ നിന്നും പരം നാല്പ യാജ്യാത്തിയുടെ നടപടിക്കെപ്പററി യാമ്ഹുളെ മുദ്യി പാലം കുന്നാണ്ട
  - ത്രരെ എൻപ്പം/എഡ്പം/ Lപദാനം/നലിജ് Lപദാനം
- අත්‍ර අත්‍රය ප්‍රත්‍ර අත්‍රය අ ഉല്പാരനം സർസ്വിപ്പിടുത്തിർ തെടൊപ്പാല്ല. രിക്ഷ്മം വോമിരുന്നു/ രോമിരുതു/ രീർച്ചദില്ല/ ഭിരോദിരുനു/ തിക്ഷ്മരം തിഷോമിച്ചുറും

- ട താങ്കൾ വായ്പ വാങ്ങില സ്ഥാപനം
- ം. വായ്പ നൽകുന്നവർ
- വി. നലർപക്കാറൻ/നാകാര്ത്/അസ്പ
- തിം തഴികരന സംബം
- യി. ജാജ്ക്
- ത ഗവർമെൽറ് ത്മാപനജ്ജർ
- 1.3. ഒരു ധ്യമ്തിക് താന്തം മാവശ്യമ്മൾ താധികുന്നതിനാപി താന്തം തമുക ത്തിലെ ഓർകാരുമാലും മറ്റു തമുക്കു്ളളിലെ ^ഇാരുകാരുമാലും തന്ധപ്പെ ടേത്ടതാലി വരും. താഴെ കൊടുത്തിലുളള പ്രത്താവനകളുമാലി താല്കർ ലോജിചുനുന്ടോ ഉല്ലയോ എന് വൃഷ്തമാചുകം.
  - രികച്ചും യോജിവുന്നു/ യോജിയുനു/ ഒറിയില്ല/ നിയോജിമുത്വം തികള്ചും വിയോജിവുന്നു.
- ചം ഒരു വൃക്തി താന്തം പ്രധാം ഗ്രാമത്തിലെ മാപതം അംഭവങ്ങളിൽ നിന്നും ബാന്തം ജനുഭവങ്ങളിൽ നിന്നും പല തം ശതികളും പ്രഹിചുനും
- 2. **താ**ന്തമായ വിരവങ്ങളിൽ നിതു തത്തെ ഒരു വുക്നില് എല്ലാ ജാവശ്യങ്ങളും നിറവേ**ദാ**ൻ താധിചും .
- 3. ഒരു സുക്ഷി അറിൽതിരിക്കേട്ട പല കാരുങ്ങളും നടകുന്നത് ഒലാളുടെ പ്രാമത്തിനു പുറത്തുവെച്ചാങിരികും. ഒത്തരം കാരുങ്ങൾ അഓൾക് വളരെ പ്രദോജനപ്രദകായിരിക്കം. ഒരുകൊട്ട് ജലാൾ ഒവുകൊറിച്ച് ജറിങ്തിരിക്കം.
- 4. ഗതാഗത തൗകരുവും ജാശധ വിനിമലോപാധികളും വർദ്ധിച്ച് വരുന്ന ഈ തന്ദർദത്തിൽ. ഒരു ഗ്രാമിതർ ജനുപ്രാമര്ങളിലെ തംഗതികൾ നിശ്ചയമാലും അറിത്തി രിക്കേത്ടതാത്ച
- 14. ഇവിടെ കൊടുത്തിരിചുന്ന ചിമ്പത്തിലെ എേററവും മുകളിലത്തെ പടി നിങ്ങൾലു നേടാവുന്ന ഹേററവും മെച്ചപ്പെട ജീവിയ തൗകരും ഹേററവും താഴത്തേത് നിങ്ങൾ എത്തിപെടാവുന ഹേററവും മോശപ്പെട ജീവിയതൗകരുവുമാണ് എതിരികളെം.
- ഇതിൽ താങ്കളുടെ അഭിപോഷതനിൽ താങ്കളുടെ ത്ഥാനം ഇപപോധ എവിടെലാത്?

2. ജൻപ്യ ക്രൊലം കഴിങ്ങാല താര്കളു ടെ ൻഗ്യനം എനിടെക്കുകിരിചുമെതാന് താര്ക്ക കരുത്യന്ത്?

#### வண் - வி

നും കോയിക പ്രാമസികതന പദ്ധതി നടപ്പിലായിക കേതാനും വികത്ത പദ്ധനികളാന് താഴെ കൊടുതുതത്. താന്കാ ഇനു ഒപ്പററി നന്ത്തിലാലി തിടുത്കോ? ഇന നർകുന പ്രത്യേജനങ്ങളെപ്പററിയും താത്കാ നമിച്ചി-വൃത്തോ എന് ദൂക്യമാചൂകം

പര്വരി

**ෙ**ාන්ල්/ වුම්ම

പ്രധോജനങ്ങളെപ്പററി അറിമാം/ഇല്ല

- 1. പ്രാഥമിക രേഖല
- 1. අදිම්කාත්දනු ඉහළුලං
- കുഴർവിനർ-പൊരുവാരത്.
- ബിം കിനർ-
  - പൊമുമാരത്
- 2. മുഗതംനക്ഷണം
- പ്പം ക്ഷിരവുവമായ മുതിരുകൾ
- യിം ടൌഴുത്നുകയ
- തിം താളൂവളർത്തർ യൂതിനുകർ
- തി. കോഴിവളർത്തർ
- ල. ඉදියම යනුමක්තම

# <u>ദേഗീതിയ മേജല</u>

- 1. മഴപ്പാത മെല്ത്ത്
- 2. കി ලබ්ව තමග් සම ග්ර්ව්වාන්
- 3. അവകരനകല്ലുകൾ ചെത്തിയിനുകർ
- 4. ഒർണിച്ചർ റ്രല്പാറതം
- ട. തോയാ റല്പാരനം
- ദം രീതുള പാറിയത്തർ
- 7. കൂമർ നിർമ്മാനം
- e. റെയി മെല്ച് വജി<u>,</u>യത്തർ
- ව. പാദരക്ഷ നിවත්තාణ.
- 10 കുട നിർമ്മാനം

- 11. റെക്ജിർ നർമുകൾ
- 12. കാപ്പിച്ചൊടി ഉല്പാവനം
- 13. കറിപ്പൊടി ഉല്പാദനം
- 14. മർപാപ്ര നിർമമാനം
- 16. ഇ**പ്**ടിക **ഉല്പാദതം**
- 16. வெள்ளி**க**வீ
- 17. തരിച്ചൊടി ഉത്ഭാമർ
- 18. പ്രാമിന പാഥ വിവനാവം
- 19. പ്രാത്തിക് ഒരുർയിൽത്
- 20- ജോപ്പ് നിർമ്മാനം
- 21. വർക്കനെത് ചെഴ്ക്ക
- 22. ปปุ๊ปอะ ฏิที่อาวอ
- 23. 49209
- 24. നിയി നിർമ്മാനം
- 25. ഈ ഒം വക്കം പ്രാത്രിക് പറികർ
- 26. ഒറുമ്മൂപ്പേരി റ്റജ്ജാവർ
- 27. കൊപ്പ മാദർ

#### 111 <u>തുറീട രമങ</u>ല

- 1. കടകര ാടകുടച്ചനി ചെല്റ് തിലനിറത്തർ
- 2. ගුනු ක් නුන්නැයය
- ടം ചെക്കുപ്പ് തതായുന വുതിനുകർ
- 4. ജാമാരിപ്പനി
- ടം കാളവണ്ടി
- e. กกลหลัยใ
- 7. മെയലിയ റിച്ചെയറിയ്
- B. ನಾಗಿದರಿ cತುವೆಬೆ
- നേയിലോ നിപ്പെനിയ്ട്
- 10. ៧១៧៧ ក្រៅត្របានក្បានថ្មី
- 12. පාමරු භාරක්ෂ්ක්
- 12. ಎಂಬಲೆಲ್ಲಾಣಿ
- 23. മെമല്ലെട് തുടങ്ങിച പൊലുങ്ങയുനോപായികർ
- 14. ពង្រាខែមជាវិធាតិ ឧស្ទាប់សារិ
- 15. മതാല പൊടിടുന ഉപകരങം

- 16. av. asiasol aleida
- 17 ചെറില റെത്രോവർവകർ
- 18- ചെറിച്ച് കടക്ക്
- 19. തപ്പ്ഹോർത്നറി നർകുകാ
- 20. ඉහළු දුම්බර් අර්ථායර
- 21. 640-000
- 22. നാനിയോപകരന്തിൽ
- 23. ตั้งไปอีกากใช้ยั

പോലെല്ലാം വുദ്യേഷനത്താവിൻ കുടിയാന് ഐ ആർ ഹി വ തടപ്പിലാമപ്പെടുതത് എന്ന് തിയ്യേകറിയാരോട

അറിരാം/ വല്ല

- 1. പോനക്ക് വംഗിയർം
- 2. നയിത്രൻറ് പ്രോജക്ക് ക്ഷിയർം
- z. ങ്രോജ് റെയലപ്പ്മെൻറ് ഓഫി ad.
- 4. തക്കിർദാർ
- 5. வைக்க வகைக்
- ෙ නැග්ෂර සැග්. සාන්ෂර
- 7. ഗ്രാമങ്ങേക്

#### ചാർട് ~ ജി

തംപോണിത [മാമന്വിക്കന പ്രാമനിയുടെ പ്രകോജനങ്ങൾ റപ്പോതി

- വികരിച്ച തടപടിം തികള്ചും / തിഷമം / കേടത്മ് / വളിമം / വളരെ തിയാം പി പിടിച്ചറ് / തിഷമം പിടി വളിമം ടിച്ചത് / ച്ചത് /
- a. පුලේක්ත ගහසුණාතා ආණ්ඩා සුබුල් – සමුතිය / සුලේකාවේ / ස්මාය / සෑගම් / ස්වෙත යෑගල් යුප්ථාපත්

പലി നിെത് - വളരെ / ഉദർതത് / മിരം / കുറവ/ വീരെകുറവ്

- ടം അകാര നിതരന ത്തിനെ നികച്ചും/പര്യാപ്രം/വേത്യാപ്രം/നികച്ചും ചേരർ പ്രോ പരാപ്രന
- 4. അമലം കു ഷിയുടത്തുന്നുനിനു/കു ഷിനമലത്ത്/കു ഷിവുവേഷം മുൂച്ച്
- ടം മിമിർ മിനുളള ടകിംമീംതരെ/ ട-10കിംമീ/ 10കിംമീംമിലും ഒകലം കുടുവർ
- രം തഹായം കിരുത⊶ തിനെയുമ്ത സളനെസേയം/വേഗം/മാതയില്ല്/വളനെതാമതില്ല് അവരം
- 7 සයාය අත්මාධේ සන්නාසෝ සුස්සයෝ කරුම්නේ/නාර්ෂාෂ්ටන්ක්වේව
- രിയി യൂരെ നിതി/തീമിപൂർത്തം/വോഗ/വുനെവോ വാപി
   പുർത്തം വാദി

# പാർട് - ഒീ

- മായരിള്ളുൻ ധില്ലൻ പ്രദേശമാപ്പെടുക്കുന്നുടെ നാക്കു പാരരിക്കുൻ നില്ലൻ പ്രദേശമാപ്പെടുക്കുന്നുടെ നാക്കു
- എം ശേമു പദ്ധതി?
- ലിം എഥതമാഥതം തുക വാജ്പങ്ങി വരില്ചും?
- തിം തകായതനം കൂട്രത ലഭിച്ചുറ
- നിം ഷേതു നർഷം?
- a. സെയർററി മേലലഭിക്കുകൾ ഷിയികനനെ പദ്ധതികളിലൂടെ നർകുത നോകരുക്കൾ നിന്നെ പ്രദേശനപ്പെടുത്തിരോട
- ٠Û.
- cal.
- e37.
- ഇി.
- ടം തുതിയ വേജലയിർക്കെക്കർ ഹി വിക്കുന പദ്ധമികളിലൂടെ നർകുന താകരു ത്തർ വിജ്തർ പ്രയോജനപ്പെടുത്തിയോ?

40-

el.

œ1.

ωŋ_

4. ഐ ആർ പി വനവകുന്ന പനി വിലന യാകരുങ്ങൾ താങ്കൻ പ്രതോജനുപ്പെടുക്തിക്കോ? വത്രെങ്കിർ

മയ്റ്7 ലല്ട

- എം എല്രമാലും നെങ്ങപ്പെട്ട് മാങ്കമര് ലഭിച്ചു?
- തിം കേതു വിജ്ഞത്തിലാന് പരിതിലനം ലഭിച്ചത്?
- തിം കേത്യ വർഷം?

# പാർട് - ന

යා පත්වල්ලය සැල්ලාවා අතුව දින්සාකය නොදුවා ප්රදේඛ වියුතු / වියුතු දින්සාකය නොදුවා පත්වල්ලාව පත්වල්ලාව පත්වල්ලාව

ളവ പരിഹരിമുതമിന് മാത്കാമ് വല്ല മാർന്ദര്മുറ്റം നിർദേശിയാനുണ്ടോ?

- - Lප්ල්ශ්ර්ත් ~
- 2. [4000 -
- ടം പ്രത്നം -
  - പ്രതിനിയി -

4.

5.

. . . . . . .

# INTEGRATED RURAL DEVELOPMENT PROGRAMME - A CASE STUDY

# Ву

#### JAYASREE KRISHNANKUTTY

#### ABSTRACT OF THE THESIS

submitted in partial fulfilment of the requirement for the degree

# Master of Science in Agriculture

(Agricultural Extension)

Faculty of Agriculture
Kerala Agricultural University

Department of Agricultural Extension
COLLEGE OF HORTICULTURE
Vellanikkara - Trichur

#### ABSTR/CT

To have an indepth analysis of the various aspects of Integrated Rural Development Programme in the State, giving more stress to the beneficiaries angle, the present investigation was undertaken under the title "I.R.D.P. - A case study". Awareness of the beneficiaries about the programme and their extent of utilisation of the facilities of the programme was measured in this study. Awareness was measured in 3 dimensions Viz. awareness about the schemes, about the benefits of the schemes and about the implementing agencies of the programme. The experience of the beneficiaries in the utilisation of IRDP facilities and constraints or problems experienced by them were also analysed.

The study was connucted in Olluklara Block of
Trichur District. The sample was 120 IRDF beneficiaries
consisting of 40 marginal farrers, 40 agrl/non-agrl.
labourers and 40 beneficiaries belonging to Schedule Castes
or Scheduled Tribes. Data was collected using an interview
schedule and suitable statistical techniques were employed
in the analysis of the data.

The study revealed that majority of the respondents had medium awareness about the schemes, low awareness about the benefits of the schemes and all beneficiaries had low or medium awareness about the implementing agencies. As far as extent of utilisation was concerned, there was absolutely no beneficiary with high extent of utilisation. Majority of the respondents had low extent of utilisation.

Most of the selected independent variables contributed substantially in the case of awareness. But in the case of extent of utilisation, only four variables had substantial contribution towards it.

The experience of beneficiaries in utilisation of IRDP facilities was medium. The analysis of the constraints felt by the beneficiaries revealed that there were a lot of malpractices prevalent in the sanctioning and distribution of assistance, there were undue delays in disbursing the loans and that quality of the products obtained by way or assistance was poor. The results point out vividly to the prime need for a more systematic and effective functioning of the programme with better co-ordination and supervision at all levels in order to have a better image or the programme in the rural sector.