December 1996 E2.20 December 1996 December

REVIEWED - MYDER AF ARTERIKA REVIEWED - MYDER AF ARTERIKA COMPUTERS & RADIO - BY G4WNC TIPS & TOOLS - BY G4SLU TRADERS' TABLE



Plus All Your Regular Favourites

o ICOM

NEW HF/6M DSP TRANSCEIVER

4.195.000

器 0.756

SPIN OURID

This latest radio transceiver from ICOM is aimed at operators who need excellent performance and reliability at a sensible price. The IC-756 will appeal to all users from entry-level upwards and makes an ideal base rig for all HF/50Mhz enthusiasts.

FEATURES INCLUDE:

Integrated 4.9in. Data Display • Band Scope • Soft Key for Function Assignment • Visible Tx Message on Memory Keyer • DSP/Dual-Watch as Standard • CW Filter Options • Voice Synthesizer • All Usual ICOM Desk-Top Accessories.

WANT TO KNOW MORE? - CONTACT YOUR LOCAL DEALER

ICOM., manufacturers of temperforming base-stations, mobiles, handheld transceivers and receivers. Icom (UK) Ltd. Sea Street Herne Bay Kent CT6 8LD, Telephone: 01227 741741. Fax: 01227 741742. INTERNET: http://www.icomuk.co.uk/ E-MALL: icomsales@icomuk.co.uk.

Count on us!

SPLED OURIED

Wireless

DECEMBER 1996 (ON SALE NOVEMBER 14) VOL. 72 NO 12 ISSUE 1077 NEXT ISSUE (JANUARY) ON SALE DECEMBER 12

EDITORIAL & ADVERTISEMENT OFFICES Practical Wireless

Practical Wireless Arrowsmith Court Station Approach Broadstone Dorset BH18 8PW Tot (01202) 659910 (Out-of-hours service by answering machine) FAX (01202) 659950

PWs Internet address is: @pwpub.demon.co.uk You can send mail to anyone at PW, just insert their name at the beginning of the address, e.g. rob@pwpub.demon.co.uk

Editor Rob Mannion G3XFD Technical Projects Sub-Editor NG ("Tex") Swann G1TEX Production/News Donna Vincent G7TZB Editorial Assistant

Zoë Crabb Art Editor Steve Hunt Page Layouts Jon Talbot & Pa\d Blachford

Advertisement Manager Roger Hall G4TNT PO Box 948 London SW6 2DS 20 0171-731 6222 Mobile (0585) 851385 FAX 0171-384 1031

Advert Sales and Production (Broadstone Office) Lynn Smith (Sales), Carol Trevarton (Production) Paul Orchard (Administration)

 The construction of the con

CREDIT CARD ORDERS T (01202) 659930 (Oul-of-hours service by answering machine)

Front Cover Photograph: Craig Dyball

Copyright @ PW PUBLISHING (JTD: 1996: Copyright in all drawings, phrotographs and adjucks published in *Practical Wortfless* is fully protected and repeducipes in whote up part is expressly flobiden. All example precuruons are taken by Practical Workess to annurs that the advice and data powen to our radgets are incluble. We example to known grantshiten in we cannot accept legal responsibility for it. Prices are those current als we not noness.

Published on the second Thursday of each month by PM Publishing Ltd, Arrowsmith Court, Stolon Approximatel, Broadstone, Dorset BHI 89 MW, Tek (B120) 569910. Printed an England by Souther-op-nit (Vielo Dhaet) Ltd Distributes by Seymour, Windsar Muse, 1270 London Rad, Naturan, London Bosthones by Seymour, Windsar Muse, 1270 London Rad, Naturan, London (London Rad, Naturan, London Rad, Naturan, London Windsar, Barry Saturan, Saturan, Saturan, London (Landon Rad, Naturan), Landon Landon, Saturan, Saturan, London (Landon Rad, Naturan, Landon Landon, Landon Rad, Naturan, London (Landon Rad, Naturan), Landon Landon, Landon Rad, Naturan, London (Landon Rad, Naturan), Landon Landon, Landon Landon, Landon (Landon Rad, Naturan, Landon Landon, Landon Landon, Landon Landon, Dorar BHI 8 AM, Tech 10120, Sto200 PAAC, Landon Landon, Landon Landon, Dorar BHI 8 AM, Tech 10120, Sto200 PAAC, Landon Landon, Landon Landon, Dorar BHI 8 AM, Tech 10120, Sto200 PAAC, Landon Landon, Landon Landon, Dorar BHI 8 AM, Tech 10120, Sto200 PAAC, Landon Landon, Landon,

EDITOR'S KEYLINES

RADIO DIARY

RECEIVING YOU

12 NEWS 1996

9

9

10

13 HOLLY'S HOBBY Budding Novice Holly Sibley shares her thoughts on building the Pitney.

16 CLUB SPOTLIGHT

18 AMATEUR TELEVISION - AN INTRODUCTION

Graham Hankins GBEMX's comprehensive article will leave you wanting to enter the world of ATV.

24 XMAS SUBS

Order a PW Subscription as a present for a fellow radio enthusiast and they'll get a free gift too!

26 COMPUTING & RADIO - DO THEY MIX? Mike Richards G4WNC shows you how you

can use a computer in conjunction with amateur radio.

28 BITS & BYTES - THE COMPUTER IN YOUR SHACK PW's monthly round-up of computing news.

30 COMPUTING TECHNICALLY Gerald Stancey G3MCK advises you on how the computer can help with radio calculations.

32 REVIEW - THE MYDEL MULTI-TRAP ANTENNA Eric Gray G3PCS, a keen h.f. operator, tests

an antenna designed to fit in most suburban gardens.

34 TIPS & TOOLS - WORKSHOP PRACTICES

Clive Hardy G4SLU offers some handy hints and tips for the home-brew enthusiast.

36 SOLDERING SUCCESS ISN'T A SECRET!

After reading Paul Essery GW3KFE's article you too should see that there are no secrets behind making a good solder joint.

39 PLUGGING COILS Ray Loveland C2ARU describes how to make plug-in colis from 'party poppers'!

40 ANTENNA WORKSHOP Geraid Stancey G3MCK helps you overcome your fears when faced with a Smith Chart.



42 VALVE & VINTAGE it's Phil Cadman G4JCP's turn to man the 'wireless shop' and whilst in charge he continues with his look at valved regenerative receivers.

44 CARRYING ON THE PRACTICAL WAY George Dobbs G3RJV shows you how to build a regenerative short wave receiver.

- 48 BOOK REVIEW Rob Mannion G3XFD gives Basic Radio & Electronic Calculations by Ray Petri GOOAT his vote.
- 49 HF FAR & WIDE Leighton Smart GW0LBI provides his monthly report on the h.f. bands.
- 50 VHF REPORT This month David Butler G4ASR has news of trans-equatorial propagation.
- 54 EQUIPMENT SPECIFICATIONS Ian Poole G3YWX looks at power supplies in the last of his popular series.
- 55 BROADCAST ROUND-UP Peter Shore takes you on a trip around the broadcast bands.
- 56 THE PRACTICAL WIRELESS 1996 INDEX
- 58 BARGAIN BASEMENT
- 63 BOOK STORE
- 64 PROFILES Looking for a Christmas present - look no further!
- 67 COMING NEXT MONTH

68 ADVERTISERS' INDEX





YAESU FT-900 HF REMOTE MOUNTABLE MOBILE TRANSCEIVER.

Options: ATU 2 auto ATU. £239 FP800 Mains PSU. £299

STANDARD C-188 2m Handi **DEBAND RX 5W OUTPUT**

HF TRANSCEIVERS

KENWOOD

NEW TS-570D	£RING
TS-950SDX	list £3995our price £3495
TS-870S	list £2399our price £2199
TS-450S	£RING
TS-450SAT	£RING
TS-50S	list £1059our price £929
TS-60S	list £999.95our price £899



YAESU

ĬСОМ **NEW IC-765** IC-775DSP IC-736 IC-706 IC-728

YAES	SU	о Ісом
FT-1000MP	list £2849our price £2299	
FT-990	list £2199our price £1899	IC-T7E
FT-990/DC	list £1999our price £1749	IC-Z1E
FT-900C	list £1199our price £1049	IC-2GXE
FT-900AT	list £1399our price £1119	IC-T22E
FT-900	list £1199our price £999	IC-T42E
FT-840	list £959our price £739	IC-W31E
* FT-1000D upprade l	of C339 consists of ontional filters BPE1 and TCXO-1	IO MOIL

VHF/UHF HANDIS & PORTABLES

YAESU

FT-50R	list £339our price £299
FT-10R A06	list £249our price £219
FT-40R	list £289our price £249
FT-51R	list £489our price £399
FT-11R	list £299our price £259
FT-41R	list £369our price £319
FT-290R2	list £599our price £519
FT-690R2	list £649our price £559
FT-790R2	list £749our price £649
FT-416G	list £329£RING



VHF TRANSCEIVERS

о Ісом

IC-821H	list £1795our price £1399
IC-281H	list £449our price £399
IC-2000H	list £369our price £329
IC-2710H	list £675our price £599
IC-2350H	list £495our price £429

KENWOOD

TS-790E	list £1959our price £1699
TM-255E	list £949our price £829
TM-455E	list £1059our price £925
TM-733E	list £739our price £645
TM-251E	list £419our price £359
TM-702E	list £579our price £519

YAESU

	IO HOIL	not 2 too bridd pridd 2415		
le kit £339 consists of optional filters BPF 1 and TCX0-1			FT-736R	list £1699our price £1399
	KENWC		FT-8500	list £749our price £599
	ILLIN WC		FT-5100	list £679our price £589
ERING	TH-79E	list £479our price £419	FT-2500M	list £399our price £339
ERING list £3699our price £3239	TH-22E	list £254our price £219	FT-3000M	list £479our price £429
list £1969our price £1719	TH-42E	list £289our price £249	FT-2200	list £419our price £359
list £1195our price £1059	TH-28E	list £319our price £279	FT-7200	list £559our price £489
list £1089our price £949	TH-48E	list £369our price £319	FT-8000R	list £549our price £479

list £329.....our price £299

list £529.....our price £459

list £255.....our price £225

list £259.....our price £229

list £269....our price £269

list £469 our price £419

All discounts are based on RRPs. CARRIAGE: ROTATORS/PSUs £13.50 BASE ANTENNAS £9.50 TNCs £8,50 MOBIL Showroom/Mail Order 9.30-5pm, 9-1pm Sat Tel: (01703) 251549 Service Dept Tel: (01703) 255111 9-5 Mon-Fri SMC Sisk

SMC Ltd HQ Southampton: S M House, School Close Chandlers Ford Ind Estate, Eastleigh,

ARE Communications: 6 Royal Parade Hanger Lane, Ealing, London W5A 1ET. Tel. 0181-997 4476 9.30am - 5.30pm Monday-Friday 9.30am - 1 SMC (Northern): Nowell Lane Ind. Estate, Nowell Lane Leeds. Tel. (01)

TELEX ★ AEA ★ TOKYO HY-POWER ★ MFJ ★ MIRAGE KLM ★ HENRY ★ MANSON ★ REXON ★ AOR ★ KENWOOD ★ DAIWA ★ COMET

MUNICATIONS LT ICOM + JBC + TELEX + AEA OKYO HY-POWER * MEJ * MIRAGE KLM * MANSON * REXON

ANTENNA ROTATORS

AR303 G-450XL G-650X1

£49.95 Light duty ... New medium duty model £269.00 New H/D version of G-450X1£369.00



G-800SDX	450° deluxe model
G-1000SDX	H/D version of G-800SDX£499.00
G-28000SDX	H/D rotator 450°
G-500A	Elevation rotator
G-5400B	AZ/EL rotator£529.00
G-5600B	AZ/EL rotator H/D£629.00
RC5-1	Medium duty create£329.00
RC5-3	Medium duty + preset
RC5A-3	H/D v/speed + preset£659.00
RC5B-3	V H/D v/speed + preset£989.00
ERC5A	Heavy duty elevation£1095.00
GC038b	Lower clamp G-400, 800, 1000 £25.00
GC038G	Lower clamp G-600
MC%	Lower clamp create£49.95
GS-050	Rotary bearing up to 1% mast£29.00
GS-065	Rotary bearing 2" mast
CK46	Create rotary bearing 2" mast £57.00
CD-45	Telex meter controller£315
HAM IV	Medium duty meter controller£449
HAM V	HAM IV with digital controller£749

DAIV

NE	(augustered)	1
PS4	I State	
32/4	Summer of street, of	
NE	6 34	

PS120MHA PSU

EW 00X slimline 40A PSU 1-15V Amax..... £169.00 EW

CM-/UU H/D magmount L/VV		
4m cable	£25.00	
3-15V 9/12A	£69.00	

PS140MIIA	PSU 13.8V 12/14A	£72.00
P\$304IIA	PSU 1-15V 24/30A	£129.00
RS40X11	PSU 1-15V 32/40A	.£169.00
CN101L	1.8-150MHZ 15/150/1500W	£59.50
CN103LN	150-525MHZ 20/200W 'N'	£68.00
CS201	2 Way Switch S0239 1KW	£17.50
CS201GII	2 Way Switch 'N' 1KW PEP	£23.50
LA2080H DLA80H	2M L/AMP 1.5-5W IN 30-80W OUT 2M/70CM Dual Band Amp 0.5-25W	
	80-60W Out Pre Amps	.£345.00
DX10N	2m/70cm Duplexer UHF/N	£25.00
CP10Y6	Cigar plug lead for FT530,etc	£6.50
	PS304IIA RS40XII CN101L CN103LN CS201 CS201GII LA2080H DLA80H DX10N	RS40XII PSU 1-15V 32/40A CN101L 1.8-150MHZ 15/150/1500W CN103LN 150-525MHZ 20/200W 'N' CS201 2 Way Switch S0239 1KW CS201BII 2 Way Switch 'N' 1KW PEP LA2080H 2M L/AMP 1.5-5W IN 30-80W OUT DLA80H 2M/70CM Dual Band Amp 0.5-25W 80-60W Out Pre Amps 2M/70cm Duplexer UHF/N



Cushcraft Antennas are one of the best range currently available. They offer superb performance, innovative design, excellent build quality and outstanding value for money.

HF Antennas

nr Alle	lilldS	
R5	10/12/15/17/20 vertical	£295.00
R7000	10 thru to 40m vertical	£389.00
R80	Radial kit for R7000	£129.00
AV-3	14-21-28MHz vertical 4.3m long	£99.00
AV-5	3-5-7-14-21-28MHz vertical 7.4m long	£169.00
AP8A	8 Band Vertical	£229.00
APR18A	Radial Kit	£54.00
40-2CD	2-ele 40m Yagi	£499.00
A3S	14-21-28MHz Yagi	£389.00
A3WS	12/17m 3-ele Yagi	£299.00
A103	30m Extension A3WS	£119.00
204CD	4 ele 20m Yagi	£499.00
154CD	4 ele 15m Yagi	£289.00
04	Dipole 10/15/20/40m	£259.00
D3W	Dipole 12/17/30m	£199.00
A4S	3-4 ele Yagi 10/15/20m	£449.00

VHF Antennas

ennas	
2/70 Dual Band Vertical 1.13m long	£69.00
2/70 Dual Band Vertical 2.3m long	£95.00
2m Vertical 1.2m long	£39.00
6m Vertical 3.1m long	£59.00
2m 10-ele Yagi 13.2 dBd	£72.00
2m 10-ele Cross Yagi 12.2 dBd	£105.00
13-ele 2m Yagi	£119.00
17-ele 2m Yagi	£199.00
3-ele 6m Yagi	£89.00
5-ele 6m Yagi	£149.00
6-ele 6m Yagi	£249.95
24-ele 70cms Yagi	£119.00
2m 22-ele Yagi c/w polarization switch	ing £229.00
70cms 38-ele Yagi c/w polarization switchin	g£219.00
	2/70 Dual Band Vertical 1.13m long 2/70 Dual Band Vertical 2.3m long 2m Vertical 1.2m long 6m Vertical 3.1m long 2m 10-ele Yagi 13.2 dBd 2m 10-ele Cross Yagi 12.2 dBd 13-ele 2m Yagi 3-ele 6m Yagi 5-ele 6m Yagi 6-ele 6m Yagi

TOKYO HY-POWER



HL 100B/10	21-28MHz 100w out	£210
HL 100B/20	14MHz 100w out	£210
HL 100B/80	7MHz 100w out	£210
HL 66V	50MHz 10w in 60w out	£169
HL 37VSX	2m 5w in 35w out	£119
HL 62VSX	2m 5-25w in 50w out	£235
HL 180V	2m 5-25w in 170w out	£389
HL 36U	70cm 5-10w in 30w out	£155
HL 63U	70cm 10-25w in 50w out	£259
HL 130U	70cm 3-25w in 120w out	£485

DATA PRODUCTS

AOR

I * KENWOOD * DAIWA

We now have the widest range of data products in the UK, and with our specialist knowledge of the products we must be by far the number one choice for packet equipment.

Siskin Multi Cat

Computer interface suitable for most HF & VHF Transceivers with CAT interface socket.

£69.00

(Now includes beacon software)

AEA

PK12	1200 baud TNC£129
PK96	9600 baud TNC
PK232/MBX	Multimode data modem£319
*DSP232	Multimode data modem£479
*PK900	Multimode data modem£479
* Free Pack -	Win software



PacComm

Tiny 2	1200 baud TNC£139
PicoPacket	12 baud portable TNC£119
Spirit 2	9600 baud TNC£219

Kantronics

KPC3	1200 baud TNC£139
KPC9612	1200+9600 dual port TNC£275
Kam+	Multimode data modem£395



...£179

Modem	S
1200 baud	Plug in for USCC£39
HF	Plug in for USCC£59
9600 baud	Plug in for USCC£79
Mini-Pak	1200 baud 9 pin 'D' plug£69.95

leading brands of transceivers. £14.95. Only £7.50 if purchased with a TNC.

ANTENNAS £5.00 STATION ACCESSORIES £5.00 MODEMS £3.50 TRANS/BASE/MOBILES £13.50 HANDIES £9,50 (SMC HQ) Data Communications Hotline Tel: (01703) 254247 9.30am - 6pm for personal callers 9.00 - 6pm for telephone queries.

ants SO5 3BY. Tel: (01703) 255111 Fax: (01703) 263507 Email: amateur@smc-comms.com

0pm Saturday Reg Ward & Co: 1 Western Parade, West Street, Axminster, Devon EX13 5NY. Tel. (01297) 34918 9.00am - 5.15pm Tues-Sat) 235 0606 9.30am - 5.00pm Monday-Friday 9.00am - 1.00pm Saturday


+ COMET * YAESU * STRUMECH VERSATOWER * LAFAYETTE * HY-MOUND * CUSHCRAFT * TAIWAN SERENE * HOKUSHIN * ICOM JRC * YAESU * STRUMECH VERSATOWER * LAFAYETTE * HY-MOUND * CUSHCRAFT * TAIWAN SERENE * HOKUSHIN * ICOM

1997 SHORTWAVE FREQUENCY GUIDE

worldwide broadcast and utility radio stations!

484 pages · £ 23 or DM 50 (including airmail)

Finally ... a really up-to-date handbook with the latest 1997 broadcast schedules compiled end November and available here in Europe only ten days later! Modern layout allows easy use and quick information access. User-friendly tables include 11,500 entries with all clandestine, domestic, and international broadcast stations worldwide from our 1997 Super Frequency List on CD-ROM (see below). Another 13,800 frequencies cover all utility stations worldwide. A solid introduction to real shortwave monitoring is included as well, plus 1,160 abbreviations. The right product at the right moment for worldwide listeners, radio amateurs and professional monitoring services alike - at a sensational low price!



1997 SUPER FREQUENCY LIST ON CD-ROM



now includes all broadcast stations worldwide!

£ 27 or DM 60 (including airmail)


11,500 entries with latest schedules of all clandestine, domestic and international broadcasters on shortwave, compiled by top expert Michiel Schaay from the Netherlands - now available as a standard .*dbf* file for open access! 13,800 special frequencies from our international bestseller 1997 Utility Radio Guide (see below). 1160 abbreviations. 14,100 formerly active frequencies. All on one CD-ROM for PCs with WindowsTM or Windows95TM. You can search for specific frequencies, countries, stations, languages, call signs, and times, and browse through all that data within milliseconds. It can't get faster than this!

1997 GUIDE TO UTILITY RADIO STATIONS

includes latest Red Cross and UNO frequencies!

588 pages · £ 36 or DM 80 (including airmail)

The international reference book for the really fascinating radio services on SW: aero, diplo, maritime, meteo, military, police, press, and telecom. The conflicts on the Balkan and in Africa and Asia are perfectly covered. 13,800 up-to-date frequencies from 0 to 30 MHz are listed, including the very latest frequencies used now during the sunspot minimum. We are the world leader in advanced teleprinter systems monitoring and decoding! This unique reference book lists just everything: abbreviations, addresses, call signs, codes, explanations, frequency band plans, meteofax and NAVTEX and press schedules, modulation types, all Q and Z codes, and much more. Thus, it is the *ideal* companion to the publications above for the "special" stations on shortwave!



<u>Special package price</u>: CD-ROM + SW Frequency Guide = £ 45. More package deals available. Plus: Internet Radio Guide = £ 23. Worldwide Weatherfax Services = £ 27. Double CD Recording of Modulation Types = £ 45 (cassette £ 27). Radio Data Code Manual = £ 32. Sample pages and colour screenshots can be viewed on our superb Internet World Wide Web site (see below). We have published our international radio books for 28 years. Payment can be made by cheque or credit card - we accept American Express, Eurocard, Mastercard and Visa. Dealer discount rates on request. Please ask for our free catalogue with recommendations from all over the world! G

Klingenfuss Publications · Hagenlower Str. 14 · D-72070 Tuebingen · Germany Fax 0049 7071 600849 · Phone 0049 7071 62830 · E-Mail 101550.514@compuserve.com Internet http://ourworld.compuserve.com/homepages/Klingenfuss/

You're an amateur radio enthusiast. Meet a professional rig.



Introducing the Kenwood TS-570D. The HF transceiver that raises the standard by which all others are judged. 16-bit DSP AF signal processing for extremely effective interference reduction. High quality TX and RX audio. CW Auto Tune to enable you to zero in on targets at the touch of a button. And a host of other features which make the TS-570D the only choice for mobile or base station, rag-chewing to DX.

You may be an amateur radio enthusiast. But why be enthusiastic about anything less than a professional radio?

16-bit DSP technology for highly effective interference reduction and signal processing
 World's first CW Auto Tune feature enables target acquisition with a simple touch of a button
 New soft-touch keys with responsive click action
 5W low power setting for QRP operation
 Built in preset-type auto antenna tuner
 Full-featured electronic keyer
 PC control of all functions at high speed up to 57600 bps







Radio Society of Great Britain (Dept PW/1196) Lambda House, Cranborne Road, Potters Bar, Herts EN6 3JE. Telephone: 01707 659015



FREE 32 page full colour Computer Equipment Catalogue

with the Winter 96/97 Cirkit Catalogue

The Winter 96/97 Edition brings you:

- Even further additions to the Computer section extending our range of PC components and accessories at unbeatable prices.
- **WIN!** a 28,800 Fax Modem in our easy to enter competition.
- 100's of new products including; Books, Connectors, Entertainment, Test Equipment and Tools.
- New Speakers, Mixers and In-Car Amplifiers in the Entertainment section.



- **£25** worth discount vouchers.
- 248 Page main Catalogue, plus 32 Page full Colour Computer Catalogue, incorporating 24 Sections and over 4000 Products from some of the Worlds Finest Manufacturers.
- Available at WH Smith, John Menzies and most large newsagents, or directly from Cirkit.
- Get your copy today!



SUNRISE ELEC	TRONICS
CENTRAL LONDON'S ONE-STOP COM	
229 TOTTENHAM COURT ROAD,	LONDON W1P 9AE
	627 2727
MAIL ORDER HOTLINE 0171	-03/3/2/ For best
ree case + training MAGELLAN GPS	GARMIN GPS Call us
training video	GARMIN GPS
GPS-2000£145.00	GPS-38£159.00
GPS-3000£199.00	GPS-40 £199.00
GPS-4000£239.00 MERIDIAN XL£249.00	GPS-45XL£229.00 GPS-75£399.00
TRAILBLAZER	CPS 90 6340 00
NAV DLX10	GPS-90£469.00
MAGELLAN SKYBLAZER	GPS-120£354.00
Full range of Magellan GPS in	GPS-MAP 130£619.00
stock (new only).	GPS-MAP 175 £619.00
Discount for Scouts Discount for clubs & institutes	GPS-MAP 210£884.00 GPS-MAP 220£1188.00
ALL ACCESSORIES FOR MAGELLAN &	
Power data cable PC kits Marine antenna Mo	unting brackets Training video
Car adaptor Extension antennas Car antenna	s Software for PC available
SCANNERS/TRANSCEIVERS	NIGHTVISION
Stockists of Kenwood, Yaesu, Alinco, Yupiteru	PRICES FROM £199.00
Stockists of Kenwood, Yaesu, Alinco, Yupiteru and AOR. Call us now for further information.	PRICES FROM £199.00 Moonlight NV-100
Stockists of Kenwood, Yaesu, Alinco, Yupiteru and AOR. Call us now for further information.	PRICES FROM £199.00 Moonlight NV-100 with illuminator. Tremendous night vision performance at
Stockists of Kenwood, Yaesu, Alinco, Yupiteru and AOR. Call us now for further information. AOR-8000 All mode scanner 500kHz-1900MHz. PC compatible. ADR 2065	PRICES FROM £199.00 Moonlight NV-100 with illuminator. Tremendous night vision performance at an economical price.
Stockists of Kenwood, Yaesu, Alinco, Yupiteru and AOR. Call us now for further information. AOR-8000 Ali mode scanner 500kHz-1900MHz. PC compatible. VIIPITERIU	PRICES FROM £199.00 Moonlight NV-100 with illuminator. Tremendous night vision performance at an economical price. £319.00
Stockists of Kenwood, Yaesu, Alinco, Yupiteru and AOR. Call us now for further information. AOR-8000 Ali mode scanner 500kHz-1900MHz. PC compatible. VUPITERU MVT-7100 0.1kHz-1650MHz. C2885 Yupiteru MVT-7100 0.1kHz-1650MHz.	PRICES FROM £199.00 Moonlight NV-100 with illuminator. Tremendous night vision performance at an economical price. £319.00 Moonlight Mini Sleek, mlniaturised design -
Stockists of Kenwood, Yaesu, Alinco, Yupiteru and AOR. Call us now for further information. AOR-8000 Al mode scanner 50kHz-1900MHz. C compatible. Callos Image: Callos	PRICES FROM £199.00 Moonlight NV-100 with illuminator. Tremendous night vision performance at an economical price. £319.00 Moonlight Mini Sleek, mlniaturised design - only 5.5" long.
Stockists of Kenwood, Yaesu, Alinco, Yupiteru and AOR. Call us now for further information.AOR-8000 Alimode scanner 50kHz-1900MHz. C compatible.G365Image: Compact Size information information.G365Image: Compact Size information.G130Image: Compatible information.G365Image: Compact Size information.G130Image: Compact Size information.G130Image: Compatible information.G285Image: Compact Size information.G295G295Image: Compact Size information.Compact Size information.G295Image: Compact Size information.Compact Size information.G295Image: Compact Size information.Compact Size information.G205Image: Compact Size information.Compact Size information.Compact Size information.Image: Compact Size information.Compact Size information.Compact Size information.	PRICES FROM £199.00Moonlight NV-100with illuminator. Tremendousnight vision performance at an economical price.£319.00Moonlight MiniSteek, miniaturised design - only 5.5" long.£269.00
Stockists of Kenwood, Yaesu, Alinco, Yupiteru and AOR. Call us now for further information.AOR-8000 All mode scanner 50kHz-1900MHz. C compatible.CadosImage Scanner Scanner CadosImage Scanner Scanner Scanner CadosImage Scanner Scanner Scanner CadosImage Scanner Scanner Scanner Scanner CadosImage Scanner Scanner Scanner CadosImage Scanner Scanner Scanner Scanner Scanner Scanner Scanner ScannerImage Scanner 	PRICES FROM £199.00 Moonlight NV-100 with illuminator. Tremendous night vision performance at an economical price. £319.00 Moonlight Mini Sleek, mlniaturised design - only 5.5" long.
 Accesses of the second of the secon	PRICES FROM £199.00Moonlight NV-100with illuminator. Tremendousnight vision performance at an economical price.£319.00Moonlight MiniSteek, miniaturised design - only 5.5" long.£269.00
 Access of Kenwood, Yaesu, Alinco, Yupiterd and AOR. Call us now for further information. ACR-8000 Alinode scanner bokhzt-1900MHz, C compatible. Acompatible. Acompatible.	PRICES FROM £199.00Image: Stream of the stream of th
Stockists of Kenwood, Yaesu, Alinco, Yupiteri and AOR. Call us now for further information.ADR-8000 Almode scamer bokHz-1900MHz c compatible.G3655Image Scamer boker compatible.ALINCO D.S. ALINCO D.S. B.Image Scamer boker Called Scamer boker compatible.Image Scamer compatible.Image Scamer<	PRICES FROM £199.00Moonlight NV-100with illuminator. Tremendousnight vision performance at an economical price.£319.00Moonlight MiniSleek, mlniaturised design - only 5.5" long.£269.00SECOND GENERATION
<image/> Stockists of Kenwood, Yaesu, Alinco, Yupiterdi and AOR. Call us now for further information.Stockists of Kenwood, Yaesu, Alinco, Yupiterdi and ADR. Call us now for further information.Stockists of Kenwood, Yaesu, Alinco, Yupiterdi and Stockisto Double.Stockisto Gall us now for further information.Stockists of Kenwood, Yaesu, Alinco, Yupiterdi and Stockisto Double.Stockisto Gall us now for further information.Stockisto Gall us now for further information.Stockisto ConductionStockisto Gall us now for further information.Stockisto Gall us now for further information. <t< th=""><th><section-header><image/><image/><image/><text><text><text><text><text><text><text><text><text><text></text></text></text></text></text></text></text></text></text></text></section-header></th></t<>	<section-header><image/><image/><image/><text><text><text><text><text><text><text><text><text><text></text></text></text></text></text></text></text></text></text></text></section-header>
Accessed by the second secon	PRICES FROM £199.00Image: Strain Strai
$ \begin{array}{c} \ \ \ \ \ \ \ \ \ \ \ \ \ \ \ \ \ \ \$	PRICES FROM £199.00Image: Strain Strai
Accessed as the server of t	PRICES FROM £199.00Image: Strain Strai
Acressed Acresed Acresed A	PRICES FROM £199.00Image: Strain Strai
Sockists of Kenwood, Yaesu, Alinco, Yupiter da Ada. Calu us now for further information.Sockists of Kenwood, Yaesu, Alinco, Yupiter da Ada. Sockists of the sean of to compatible.Gado for 	<section-header></section-header>

Practical Wireless, December 1996





Rob Mannion's viewpoint on the World of Amateur Radio



Last month's issue saw the introduction of a new feature in PW in the form of our 'Buyer's Guide'. The guide is aimed at providing potential buyers and those interested in finding out details on what's available...with all the important features of equipment. Although by no means complete,

the first edition of the 'Buyer's

Guide' provided some interesting details. The editorial team - lead in this case by Donna Vincent G7TZB who is researching and compiling the guide - have already learned a great deal. Personally...I was surprised to find out how many hand-helds there are to choose from!

As she gets going on the new project Donna G7TZB ably assisted by Tex Swann G1TEX, will add items to the list. Of course, we're only too aware that it's far from complete at the moment...and that's where we need your help!

You can help us by writing to Donna to advise her on what specification/categories you'd like to see in the guide. The assistance we get from readers on this aspect could help the guide become an invaluable source of information for everybody, which as times goes by will be updated.

The most obvious category missing from the guide is that dealing with older equipment and I can promise you that this very important aspect is not being ignored. In fact, Donna and Tex are busy researching and compiling lists of second-hand equipment now. We intend to cover all aspects of main station, portable and mobile equipment for h.f., v.h.f. and u.h.f. use.

Particular care is being taken in providing a 'guide price' for secondhand equipment. Donna will be pleased to hear from you with your suggestions and ideas on this topic. So, we look forward to reading your letters so that *PW*'s 'Buyer's Guide' - which will be published on a regular basis - can provide the best service possible.

Novice Natter

In the three years or so 'Novice Natter' has been published, Elaine Richards G4LFM has developed the column into a popular series with a dedicated following. Indeed...'Novice Natter' was Elaine's own idea and I'm afraid it was also her own decision to stop writing the column.

Due to pressure from all her other journalistic work Elaine has (very reluctantly) decided to step down from writing 'Novice Natter' and the November's column was the last. Everyone on *PW* wishes her well, but I'm delighted to say we're not losing contact with the Richard's family as Elaine's husband Mike G4WNC is to continue with his 'Bits & Bytes' computing-in-radio column. We wish them both good fortune.

New Column

So, as from the January 1997 issue of *PW*, 'Novice Natter' will be replaced by a new column aimed at helping newcomers to the hobby. The new columnist is well known to you and (appropriately enough) he wrote the original series in *PW* entitled 'Getting Started - The Practical Way' some ten years or so ago. The new author is none other than myself! (No surprise I suppose if you can remember that far back).

Although I've got many ideas aimed at helping newcomers and those wanting to get going in the hobby...I'd like your ideas and suggestions. However, you can be sure that I'll be using my experience from over 35 years of encouraging others to share our marvellous hobby. But your input, encouragement, help and advice are bound to help us start off 1997 on the right track!

Rob Mannion G3X7D



Compiled by Zoë Crabb

1996

November 16: The Rochdale & District Amateur Radio Society are holding their 2nd Traditional Radio Rally at St Aiden's Church Hall, Sudden, Rochdale. (Same venue as the QRP Convention). This rally is for the constructor and fettler, with components and 'junk' being the main theme. Tables are available at £5, so why not empty your loft! Doors open 10.30am (10am for disabled visitors). Entry is only £1. Talk-in on S22. Two minutes from M62, J.20. John G70AI on (01706) 815737 (office) or (01706) 376204 (home).

November 16: The London Amateur Radio & Computer Christmas Rally is being held at the Lee Valley Leisure Centre, Picketts Lock Lane, Edmonton, London N9. Doors open 10am to 5pm. New, pre-Christmas one-day event. Trade shows, Bring & Buy, on-demand Morse tests, talk in on 2m & 70cm, facilities for the disabled, priority admission for disabled visitors, bars, restaurants, ample free parking. (01923) 893929.

November 17: The Bishop Auckland Radio Amateurs Club (BARAC) rally will take place at Newton Aycliffe Leisure Centre. There will be the usual stalls, Bring & Buy, catering and bar facilities. The venue also boasts good parking with easy access. As you can imagine, there is lots to do for all the family within the confines of the leisure centre for those of the family not quite so interested in radio. Doors open at 11am (10.30am for disabled visitors). More details from rally organiser Mike GOPRQ on (01388) 766264.

November 24: The Red Rose Rally is being held at Horwich Leisure Centre, Victoria Road, Horwich, Nr. Bolton off J6 M61. There will be a cafe, bar, Bring & Buy, RSGB stand, special interest groups, parking for 300 cars, free cash draw every hour, children's activity room up to seven years, supervised by parent. Doors open at 10.30am and admission is £1, free for children. Talk-in on S22. Albert G7RZW on (01204) 62980.

December 8: The Portland Amateur Radio Club are holding their 2nd Annual Radio Rally and Craft Fair at the Burton Cliff Hotel, Burton, Bradstock, nr. Bridport, Dorset, from 10am till 5.30pm. More information from Mrs C. Haddon (Secretary), 1 Victoria Place, Easton, Portland DT5 2AA. December 8: The SDX Cluster Support Group Radio, Electronics & Computer Rally is being held at the Maryhill Community Centre Halls, Maryhill Road, Glasgow. The halls are located approx. 1 mile from junction 17 of the M8 motorway and five minutes walk from St. Georges Cross underground station. As well as the normal traders, radio. electronics, computers, antennas, etc., a series of lectures are planned for the day. There will also be an RSGB Forum. which will be attended by members of the RSGB General Council. A cafe will be run throughout the day, serving hot/cold drinks and light snacks. Talk-in will be provided by Strathclyde Raynet on S22, Fees: Adults, £2, UB40 holders £1.50, Senior Citizens, £1.50 and children under 14, free of charge with adult. John Dundas GM00PS on

0141-638 7670 or packet @ GB7SAN, GB7SDX.

*December 15: The Verulam ARC Rally is to be held at the Watford Leisure Centre, Horseshoe Lane, Garston, Watford, Herts, off A405 near M1 junction 6 and M25 junction 21A. Doors open 10am to 4pm. Features include trade stands, Bring & Buy, grand raffle, cafe, licensed bar and free parking. Morse tests will be available. Details from Walter G3PMF on (01923) 262180 or Raiph G1BSZ on (01923) 265572.



January 19: The Oldham ARC Mobile Rally will be held at the Queen Elizabeth Hall, Civic Centre, West Street, Oldham, Lancs. Doors open at 11 am (10.30am for disabled visitors). This event will feature all the usual traders and a Bring & Buy stall. Morse tests are available on demand. Talk-in on S22 via GB40RC, commencing at 7.30am. Mobile contact prize up to 2pm. Refreshments and free parking available. (01706) 846143 or 0161-652 4164.

If you're travelling a long distance to a rally, It could be worth 'phoning the contact number to check all is well, before setting off. The Editorial staff of /?W cannot be held responsible for information on Rallies, as this is supplied by the organisers and is published in good faith as a service to readers. If you have any queries about a particular event, please contact the organisers direct. Editor

*Practical Wireless & SWM in attendance The Star Letter will receive a voucher worth £10 to spend on items from our Book or other services offered by Practical Wireless. All other letters will receive a £5 voucher.

KKUK

PW's Postbag. If your letter is published you'll win a prize.

I would like to see

Limited **Companies**

Dear Sir

The RSGB Again! It is fashionable nowadays to treat all organisations as if they were limited companies, in business to sell their goods or services. Limited companies have shareholders, management, a work force and customers and they trade in competition with other companies. I believe that many critics treat the RSGB in this simplistic way.

The RSGB is not that kind of organisation. Its purpose is not competitive trade, but the furtherance of amateur radio. It has something in common with a learned society or a professional institution. It has neither share holders nor customers (except perhaps for the sale of books). It is a special interest society and like other similar societies, it has members. The members are the society and the society's interests are the consensus of those members who bother enough to express their views

In common with other societies it does employ a small management/work force team, but most of its activities are 'run and done' by unpaid members, and especially by those who are voted into office by other members - those who care enough to vote.

The RSGB exists because the early wireless experimenters needed a national society to represent their interests in dealing with our government. In a sense it is kind of 'trade union', reacting to the policies and attitudes of the government's licensing authority

Unfortunately, the attitudes of the various national authorities over the years have not always been helpful. At times, government departments attitudes are downright hostile to our activities. forcing the RSGB members to fight for amateur radio's corner. The present authority, the RA, seems co-operative, but has to reflect the views of government politicians, as well has having to oversee international rules and regulations. It is hard enough to get a committee of 6 to agree to anything, let alone international governments!

Apologies To Rudyard Kipling

Dear Sir

Please find enclosed an item for 'Receiving You'. I was reading Rudyard Kipling recently and was inspired to compose an amateur radio version of 'IF'. This may seem an unusual subject for verse, but I think I have summed things up quite well.

At least it is a change from your standard diet of RSGB knockers (though I am not over enthusiastic about the organisation myself) and the 'I don't want to play until they move the goalposts for me'. Morse test moaners.

Incidentally, I have been reading PW for a long time on and off and still have the first copy I purchased in 1961

M. Rathbone G3ZII Lancashire

'phone patch permitted, free passage of third party messages, a progressive licence, a more relevant RAE and something more sensible that the Morse test to grade amateurs. At a time when government politicians talk of 'selling off' bits of the radio spectrum, as though it was a nationalised industry, the RA is unlikely to agree to radio amateurs doing as well please on the air. The British government is unlikely to change the rules for me, but politicians might listen more closely to the RSGB is the great majority of radio amateurs belonged to it. Criticism of the RSGB is not likely to change things - joining it might.

David H. Wright Dorset

Awards Data

Dear Sir You ask in the current PW for a source of data on

ÌF

If you can keep your frequency when all about you are losing theirs and blaming it on you. If you go back to any station that will shout you and never once give way to shouting too! If you can say how circuits are constructed to multiply, divide or synthesise, and how and r.f. current is conducted and yet not sound too smart, nor talk too wise! If you encourage each and every small sign of interest from the young fraternity, maintain the continuity of callsign keep hands on bands when you're a silent key, If you can copy code and contacts spoken all accurately logged within the rules and when you find the field day rig is broken get back upon the air with makeshift tools. If when it's over, though you did not win it you're glad that you took part and found it fun, yours is the earth and everything that's in it and which is more, you'll be a 'Ham' my son!

awards. Clearly the Internet isn't the fount of all knowledge, which I suppose is just as well for PW. Anyhow, I doubt if you will find a more comprehensive list than the KIBV Awards Directory, produced annually by K1BV (Ted Melinosky).

It contains details of 2445 awards (in this year's edition), from the basics (WAC, DXCC, WPX, WAZ, etc.), through fairly sane ones (working all the Polish provinces or all the Japanese perfected) to some that are downright whimsical. Some are fairly easy (Worked Twelve Islands) and some fiendishly difficult or they would be for me (Worked 300 countries on 5W).

Costly? Surface mail (doesn't take too long), \$18, air mail, \$25. Ted is at: 65 Glebe Road, Spofford, New Hampshire Tel: (01346) 24411 and on Internet

k1bv@top.monad.net and no, I'm not an agent and I don't get a cut! But,

Thanks for the information Rod, which I'm also passing on to Leighton Smart GW0LBI (compiler of 'HF Far & Wide' column). Leighton would find any information such as that supplied by G3TVI, to be

Letters Received Via The 'Internet'

Many letters intended for 'Receiving You' now arrive via the 'Internet'.

And although there's no problem in general with E-Mail, many

correspondents are forgetting to

(unless we are asked to do so), we

and callsign along with your E-Mail hieroglyphics! Editor

mention my name/call, he

off my next copy! **Rod Stevens G3TVI**

Editor's comment:

Hampshire

might give me a percentage

require it if the letter is to be considered. So, please don't forget to include your full postal address

provide their postal address. I have to remind readers that although we will not publish a full postal address

of great interest for his readers. So, to help other DXers, I ask all you keen 'Certificate Hunters' to keep Leighton informed by writing to the address on his page.

Samuel Morse

Dear Sir

I was interested to read in your July issue about Samuel Morse and his original code. It reminded me of my days as an operator at ZLB, Awarua Radio in the deep south of South Island in New Zealand. Sadly, the station closed some time ago as the use of Morse in the

maritime service decreased. Most of Morse's code was different to the 'modern' version and has been forgotten but his 'O' is still to be heard and was certainly used in the maritime service. Morse's 'O' was two dots, not quite an 'I' and not quite two 'E's but somewhere in-between and is often used in 'OK' or the abbreviation 'OM' (Old Man). A bit of a trap to the new operator.

I enjoyed the July issue as, for those who appreciate it, Morse operating is a delight. But I can also understand the feelings of

10

those for whom it is a curse and merely an obstruction on the route to h.f. operation. Brian Drumm New Zealand

Editor's reply: Nice to hear from one of our New Zealand readers Brian. But it's a great pity I can't get down to see you for the price of an airmail stamp. Any chance of an invitation (complete with airline ticket) to provide a club talk in New Zealand?

Bricks & Flying Objects!

Dear Sir

Having sat down and digested all the comments, bricks and other flying objects over the last few months I thought it was time to put pen to paper. What the amateur population needs to realise is that as far as the regulatory body is concerned we serve very little purpose and contribute small amounts of revenue for the amount of work we generate.

Professional bodies would give their eye teeth for our v.h.f. allocations and be prepared to pay the going commercial rate (far more than our licence fee). Unless we stick together and negotiate with one voice we stand no chance of surviving in the 21st century.

Look in the amateur press and you'll find bickering about c.w., RSGB, CB, Novice and now the UKRS. What has to be realised is that we serve no real purpose, the days of providing a core of people trained in the art of wireless telegraphy (and telephony) are over. Listen on the bands, 'black box' operators taking to 'black box' operators.

We have to be seen to be progressing and improving at all times. I had some time QRT and returning to the bands found the concessions gained by the **RSGB** including: 50MHz, operation by Class B operators above 30MHz. The Novice scheme, c.w. operation by Class B operators, representation on professional bodies, the list goes on. Lets look at ourselves and improve, support the RSGB and clean up our act. **Tim Hague MOAFJ** Milton Keynes

Mail Order Charges

Dear Sir

I wonder how many of your readers have noticed the excessive increase in the small order handling charges brought in with the issue of the new MPS (Maplin) catalogue. Last year the handling charge was £1.55 and, considering the cost of a 'padded' bag and a first class stamp, I would have thought that this left a quite reasonable margin to cover the cost of picking and packing the order, especially as this was probably done on a

computer generated list. This charge has now gone up to £2.95 (nearly double!). True, there has been a slight increase in the cost of a first class stamp, but I very much doubt that jiffy bags have soared in price by a factor of over a pound. (If they have, I'd better get some shares in the company).

You do get free delivery if you order over £30 worth of goods, but how many people experimenting in electronics put together an order of that magnitude. Are Maplin trying to tell us in a roundabout way that they are not really interested in supplying the lonely Hobbyist? It would be interesting to hear how they justify such a swingeing increase which is many times the inflation rate **Mike Rowe G8JVE** West Sussex

Editor's comment: To seek an answer to Mike Rowe's questions and comments, I wrote to Maplin and received a reply from their Managing Director:

"Maplin Electronics remain fully committed to both its hobbyist and trade customers. We have chosen to realign our carriage charges to reflect normal industry practice and to provide free carriage for the first time to the large number of hobbyist customers who order goods to the value of over £30 inclusive of VAT.

Last year the carriage and packing charges varied between £1.55 and £7.55 depending upon the weight of the items ordered. You will appreciate that we incur a fixed administration and picking cost with each order and we believe that the new charge structure reflects more fairly the nature of our cost base. We do not seek to make any profit out of this charge, but simply to recover our costs.

The new September catalogue does bring the following benefits to our many hobbyist customers:-

- quantity discounts available to everyone
 improved section
- layouts
- products easier to find
- over 17000 hobbyist and industrial products in one catalogue
- full semi conductors pin-out information for
- the major logic families - same day despatch for all orders received before 5pm

We are launching a new store opening programme (starting with the new Luton Store in the Arndale Centre on 10 October 1996) to bring the 'world of electronics' directly to many more hobbyists. Remember, many hobbyists go to their nearest Maplin store and thus avoid carriage charge altogether.

We now publish our full catalogue twice yearly to ensure that the latest products are more readily available. Far from abandoning the hobbyist, we are investing significantly to serve his developing needs and provide value for many products and services" A. D. 'Sandy' Black **Managing Director** Maplin Electronics PLC, PO Box 777, Rayleigh, Essex SS6 8LU

This Month's Star Letter

The 934MHz Citizens' Band Dear Sir

Reference the pending closure of the 934MHz Citizens Band. Representing all 934MHz users along the south coast from Hastings to Littlehampton, and on their behalf, I would like to express a vote of thanks to you for your comments in the Editor's Keylines (October edition) of *Practical Wireless*.

How nice to hear the Amateur Radio Fratemity, sympathising with us in our hour of need. We do condemn the decision to close this very pleasant and user friendly citizens band and we will fight on until the very final 'over' at the end of 1998.

Multi-million pound radio telephone businesses go on expanding, taking up every spare section of the radio frequency spectrum, and obviously the RA has given way to the pressure for even more of it, including our little segment at 934MHz. It's no way to treat the stepping stone frequency to amateur radio, since this is how it has developed. In fact, many users have gone 'amateur' and have even turned back to it occasionally.

The loss of 934MHz Citizens' Band radio could be the thin edge of the wedge for cuts into the amateur radio band plan, who knows what the future holds. Those of us still using 934MHz have indeed spent vast sums of money over the years since 1982, so why should we have to ditch all this equipment? Without response from anyone either! Perfectly good radio equipment that will become obsolete and useless and illegal after midnight December 31 1998.

I appeal to all users of 934MHz nationwide, fight for the postponement of the closure, write to your MP, to the Minister for Telecommunications, to the 934MHz Club UK, the

Radiocommunications Agency, the DTI, to the Publishers of the *CB Magazine*, in fact, everyone and anyone who may help use in our cause. Remember, united we stand, divided we fall!

Thanks again Editor, please, please keep up the pressure, we are a minority but we do love our 'gentleman's band' as you call it. It has been, and always will be, an example of how Citizens' Band radio should be used and all users are proud to be associated with it. John Hardy West Sussex

Editor's reply: In my opinion John is right...the loss of the 934MHz CB allocation could really be 'the thin edge of the wedge' as the pressure on the 'non professional' (limited revenue earning) spectrum such as Amateur Radio and CB is unrelenting. We should not be complacent, the 430MHz band is already a prime target as recent events have proved!

Reader's letters intended for publication in 'Receiving You' must be original and not be duplicated. Letters are accepted on the understanding that they have only been submitted to *Practical Wireless*. Please ensure that your letter is clearly marked 'for publication in Receiving You' and that it has not been submitted to other magazines. We reserve the right to edit or shorten any letter. The views expressed in letters are not necessarily those of *Practical Wireless*.

Send your letters to the *PW* Offices, marking it clearly for 'Receiving You'

Short Wave Home Page

The International Short Wave League (ISWL) now has its own Home Page on the Internet. The page contains details about the ISWL's activities, current Club Call operators, QSL information. Net times and Membershlp details. The page can be viewed at http://www.aber.ac.uk/-srj5/iswl.html



Compiled by Donna Vincent G7TZB

Young Amateur Of

The 1996 Young Amateur of The Year is 14 year-old **Christopher Davies MOAAU** from Shrewsbury in Shropshire. Runner-up is **Benjamin Clarkson G7WHO**, also 14 years-old from Reading in Berkshire.

The Year Is MOAAU

The announcement of the winner and runner-up was made during a special ceremony at the RSGB's HF & IOTA Convention at the ICL Beaumont Conference Centre in Old Windsor on Sunday 6th of October.

Christopher Davies M0AAU became interested in radio at 12, became the youngest Novice in Shrewsbury and sat the RAE when 13. He's a keen antenna constructor, Raynet member and is working for his Duke of Edinburgh's Award at school. Benjamin Clarkson G7WHO passed his Novice RAE soon after



his 12th birthday - despite suffering from colour blindness and severe dyslexia. He regularly helps the St. John's Ambulance Brigade and has supported the JOTA event and has broadcast on the BBC Activ-8 programme.

Prizes were presented by Roger-Louth on behalf of the

Radiocommunications Agency, RSGB President 1996 Peter Sheppard G4EJP, Peter Simpson of Wray Castle (College), Dennis Goodwin G4SOT of Icom (UK) Young Amateur of the Year 1996 Christopher Davies MOAAU (left) and runner up Benjamin Clarkson G7WHO.

and Tom Crosbie G6PZZ of Lowe Electronics.

Everyone on the *PW* team would like to congratulate Christopher and Ben, and pass on our good wishes to them. Editor.

New Books

Several new titles have been added to the Book Store shelves this month and three that you should look out for are the *RSGB Amateur Radio Call Book And Information Directory* 1997 priced at £13.50, the *ARRL Handbook For Radio Amateurs 1997* priced at £25 and *Passport To World Band Radio 1997* priced at £15.50. All the books mentioned are in stock and available now!

So, don't delay place your order today. That way you'll be sure of getting your books in time for Christmas.

Nevada's New Addition - The PW Baby

Mike Devereux G3SED of Nevada Communications and Marcia Brogan formerly of *PW*'s Advertising Department are pleased to announce the birth of their first baby, Marianne, who weighing in at 6lbs 1oz was born on the 10th September. Mike and Marcia first met through *PW* and when Marcia left the magazine she moved to Portsmouth to set-up home with Mike, where they have lived for the past four years.

Mike says he has already enlisted Marianne's help in reading weak DX stations on 'Top Band' but that her Morse technique still has some way to go! So, no doubt it won't be long before Marianne is helping out 'Dad' on Nevada's shop floor.

Both Mike and Marcia say they would like to offer a big 'thank you' to PW Publishing for the birth of their baby, as if it hadn't been for the magazine they never would have met! So, you could say it's *PW*'s baby!

Everyone on the *PW* team would like to congratulate Mike and Marcia on the birth of Marianne and pass on their good wishes to all three. Editor.

Weekend Workshops

A series of practical workshops are being run by **Rob Keyes GW4IED** of **KeySolar Systems** starting in November and running through 1997. The idea of the workshops is to give people the opportunity to work with others in a well equipped workshop on projects that they perhaps wouldn't normally be able to undertake.

The workshops will be held in Newport close to the M4 Junction 25 on Saturdays 12 - 6pm and Sundays 9am - 4pm. There is accommodation available close by and an area suitable for caravans.

For more information and details on how to get involved telephone or FAX GW4IED on (01633) 280958 during office hours.

Mosley Winner

John Morris G4BXS of Yelverton in Devon was the lucky winner of a Mosley Beam antenna kindly



donated by **Tim Thirst of Eastern Communications of Norfolk for a** *PW* competition. John entered the *PW* Antenna Wordsearch competition run in the April '96 issue and his was the first entry pulled from the Editorial biscuit tin!

John is pictured here holding one of the trap assemblies from his Mosley Beam antenna. If you would like to know more about the range of Mosley antennas why not contact Tim of Eastern at Cavendish House, Happisburgh, Norfolk NR12 0RU. Tel: (01692) 650077.

New Catalogue

The newly published Waters & Stanton 1997 Annual Product Catalogue has recently landed on the 'Newsdesk'. As in previous years the catalogue is in A4 format but has been enlarged to 144 pages and contains over 400 products of interest to radio amateur's and hobbyists alike. Copies are available now by sending £2.50 to Waters & Stanton Electronics, 22 Main Road, Hockley, Essex SS5 4QS.

And that's not all! A new brochure containing the range of Watson Radio accessories is now available from W & S. The full colour 4 page brochure contains a brief description together with a photograph of each product. To get your copy just send your name and address to the aforementioned address.



Saturday Is PW Award Day At Leicester 1996!

Dave Wilkins G5HY (left) of Kenwood Electronics (UK) Ltd., presents the 'Spotlight' Club Magazine Trophy to representatives of the Hoddesdon Club while Editor of PW Rob Mannion G3XFD looks on. The Hoddesdon RC scored a maximum 48 points (out of a total of 50) for their winning Newsletter. Hoddesdon are the first winners, and will hold the cup for a year. (Please see the forthcoming January 1997 issue for the 1997 Spotlight Trophy Competition rules and dates).

> Warrington win the Cup! (left) In this case, it's the Practical Wireless 144MHz QRP Competition Cup in question, and it was presented to the Warrington Contest Group G3CKR/P. Contest Adjudicator Dr. Neill Taylor G4HLX (left) presented the winner's cup to Dan Leong G4WDL while Barry Cooper G4RKO of Yaesu (UK) - centre right- presents Eric Gedvilas G8XVJ with the Yaesu donated prize of a Yaesu FT-10R 144MHz hand-held transceiver.



The runners-up (right) in the 1996 QRP Contest were the 'North Wales Wafflers' GWONWR/P. The group, seen accepting their (second!) Solar Panel Unit (Kindly donated by Key Solar Products) from Neill Taylor G4HLX are determined to win next year...even if the sun doesn't shine!

Drayton Now In Somerset!

The latest kit to come from the Walford Electronics stable is the Drayton broadband crystal controlled c.w. transmitter. The Drayton is capable of working anywhere within the 1.8 to 15MHz band and is supplied with a 3582kHz ceramic resonator for

3.5MHz. The D

The Drayton's on-board trimmer allows a 40kHz swing thus making it possible to cover all the 3.5MHz QRP and Novice sections. For use on other bands the operator only has to change the crystal.

YAESU

Also included is a side tone oscillator, RX muting, antenna changeover relay with a set of spare contacts, semi or full break-in control with netting facilities. The Drayton kit comes complete with



Building The Pitney

We start them young in Dorset! And nine yearold Holly Sibley describes in her own words how she tackled The Pitney receiver from Walford Electronics with guidance and advice from Clive Hardy G4SLU.

I am nine years old and am a member of the Badgers group at the Wimborne Division of the St. John Ambulance. This year I took the Communications



badge, which I needed to pass before I could use the St. John Ambulance radios.

I had to learn the proper radio procedures. It is very important to use the correct procedure, especially when it gets busy, or there are urgent messages to pass.

As I was taking the badge, I decided to try for the Novice Radio Amateur Exam as well. As part of the badge work our group visited the Dorset Police control room, where **Richard GORSN** gave us a guided tour. He is a member of the Dorset Police ARS, and together with some other members, all the hardware for use with Martock and Pitney receivers and is said to be an ideal project for the Novice.

The Drayton is available for £24 plus £1 P&P but if you order a Martock receiver at the same time the pair will cost you £60 post paid (normal price of the Martock is £36 plus P&P). For more information on the Drayton or any of the other kits in the Somerset Range send an s.a.e. to Tim Walford at Walford

Clive G4SLU and John G0SKR, he helped me to pass Part 1 of the Novice exam. I have started preparing for Part 2 and learning Morse Code now.

The radio and the audio amplifier I built for the Part 1 work well. To keep them safe my Dad has fitted them into an old biscuit tin.

Clive suggested I could try building the Pitney receiver. This was the first proper radio that I had built. As a novice I thought the kit looked rather daunting, but once I had read the instructions it seemed simpler.

All the parts were clearly marked on the layout diagram, and no pieces were missing. The layout diagram was quite easy to follow, but it would have been better if the p.c.b. had been screen printed to show where the parts go. Otherwise, the kit went together beautifully.

My Dad gave me a little bit of help with the kit. He's not a radio amateur and hasn't built a radio kit before either, so building the Pitney was almost all my own work.

I altered the tuned circuit of the

Electronics, Upton Bridge Farm, Long Sutton, Langport, Somerset TA10 9NJ.



Pitney as suggested in the instructions so that it covered three amateur bands, 1.8, 3.5 and 7MHz.

For an antenna I'm temporarily using an indoor long wire which my Dad fixed around the ceiling of my bedroom. It works very well and I have had great fun listening to the Pitney.

The tuning is very precise, so a very steady hand is needed to pick-up stations clearly, but that's all part of the fun. I would certainly recommend it to other novices for a first time kit. I'm looking forward to seeing the matching c.w. transmitter that is being designed to go with the Pitney.

Practical Wireless gratefully acknowledges **Tim Walford G3PCJ's** help in donating the Pitney kit built by Holly. The kit costs £27 plus £1 P&P and is available from Walford **Electronics, Upton Bridge Farm,** Long Sutton, Langport, Somerset **TA10 9NJ. Tel: (01458) 241224.**

PW

Please mention Practical Wireless when replying to advertisements



Practical Wireless, December 1996

P&Pf1

FT-530SP

DX-70

VGC

As new

£499.95

£499.95

R-2000

R-5000

SW receiver + VHF con..£349.95

SW receiver + VHF con..£799.95

Please mention Practical Wireless when replying to advertisements

LONDON SHOWROOM & MAIL ORDER: - 0181-951 5781/2 FAX: - 0181-951 5782 Address: - 132 High St. Edgware, Middx HA8 7EL

NEXT DAY DELIVERY (UK MAINLAND) £10

Open Mon-Fri 9.30-5.30pm Sat 9.30-4pm. Close to Edgware underground station (Northern line) close to M1, M25, A406.

WEST MIDLANUS

WEST MIDLANDS BRANCH:- Tel: 01384 481681

Unit 1, Canal View Industrial Estate, Brettel Lane, Brierley Hill, W Mids DY5 3L0

SERENE BASE ANTENNAS(P&P £8.50)

TSB-3001	AL	144MHz.3.4dB (1.4m)	£29.95
TSB-3002	AL	144MHz/6.5dB (2.8m)	£42.95
TSB-3301	GF	144/70,6.5/9dB (3m)	£69.95
TSB-3302	GF	144/70, 4.5/7.2dB (1.7m)	£54.95
TSB-3303	GF	144/70, 3/6dB (1.1m)	£39.95
TSB-3315	GF	144/70, 8.5/11dB (5.4m)	£149.95
TSB-3608	GF	50/144/70, 2.15/6.2/8.4dBi gain	£89.95
V-2000 Dia	топс	6m/2m/70cm, 2.1/6.2/8.4dB (2.5m)£134.95
GP15N Cor	net	6m/2m/70cm 3.6/2.8/6.1 dBi (2.4m	n)£124,95

1	ACCESSORIES P&P £2.00 on the following		
A.	TSA-6001N	Duplexer (+Coax) 2/70	£24.95
	TSA-6003	Duplexer (Sockets) 2/70	£19.95
	CFX-514	Triplexer (6.2-70)	£56 95

HIGH QUALITY NISSEI MOBILE ANTENNAS P&P £4.50

		1.00
DB-7900	144/70 cms, (5/7.6dB) 1.5m	£49.99
DB-770M	144/70 cms, (3/5.5dB) 1m	£24.95
DB-1304	144/70 cms, (2.15 /3.8dB) .41 cms	£19.95
DB-EL2E	144MHz, 3khs, 4.5dB (1.8m)	£29.95
DB-285	144MHz, %ths, 3.4dB (1.3m)	£15.95
ACCE	SSORIES P&P £2.50 on the fo	llowina



DELUXE G5RVS Multi-stranded plastic coated

heavy duty antenna wire. All parts reusable. Stainless steel and galvanised fittings. Full size - 102ft. Only £39.95. Half size 51ft. Only £29.95. *Carriage £6.00.*

QUALITY PRODUCTS AT AFFORDABLE PRICES TELESCOPIC MASTS

5 section telescopic mats. Starting at 2½" in diameter and finishing with a top section of 1½" diameter we offer a 8 meter and a 12 meter version, Each mast is supplied with guy rings and stainless steel pins for locking the sections when erected. The closed height of the 8 meter mast is just 5 feet and the 12 meter version at 10 feet. All sections are extruded aluminium tube with a 16 gauge wall thickness.

8 mtrs £69.00.

12 mtrs £98.00. Carriage £8.00.

HF ANTENNAS P&P £10

R5	10/12/15/17/20 vertical	£295.00
R7000	10 thru to 40m vertical (80m optional)	£389.00
AV-3	14-21-28MHz vertical 4.3m long	£99.00
AV-5	3.5-7-14-21-28MHz vertical 7.4m long	£169.00
AP8A	8 Band Vertical	£229.00
A3S	14-21-28MHz Yagi	
Carolina	a Windom '2' 40-10m (66ft)	£88.95
Carolina	a Windom 80-10m (132ft long)	£84.95
CBL-30	1.1 balum (1-30MHz)	£24.95
4BTV	Four band HF vert 10, 15, 20, 40 1.5kW	£169.95
5BTV	Five band HF vert 10, 15, 20, 40, 80 1.5kW	£189.95

NEA

SECTIONAL MASTS

Aluminium mast sets available in 4 x 5 foot sections. Each section is swaged on its end so that they slide into each other. The final section is left plain to allow for a mast cap or pulley assembly. Each mast totals 20 feet in height and available in the following sizes: 1% dia £18.00

1¼" dia £18.00.	
1½" dia £28.00.	
1%" dia £36.00.	
2" dia £45.00.	1000
Carriage £8.00.	-



25-30 amp power supply with variable volts (3-15). Dual

and over voltage protected.

Most of our competitors are selling the 20A versions for the same price.





peak. Charges from AC mains or trickle charge from car cigar lighter using lead supplied. RRP £54:95. NEXT DAY

OUR PRICE £46.95 DELIVERY £8.00

A.E.A. PRUDULIS	
DSP-232Our price £479.95	
Free P&P	
PK-232MBXOur price £319.95	
Free P&P	
PK-96Our price £219.95	
Free P&P	
PK-12Our price £129.95	
Free P&P	
ALL AEA PRODUCTS INCLUDE SOFTWARE	

DDODUCTO

DIGITAL AUDIO FILTERS



Practical Wireless, December 1996

Zoë says: "keep the News and those Club magazines coming!



Weekend On The Air '96

Following the success of the special event station GB100NT last year, the Bury St Edmunds Amateur Radio Society asked the National Trust at Ickworth House if they could operate a station at the same site again. They agreed and the weekend of the 10 and 11th August was fixed.

The idea was to run a demonstration station using the club callsign G2TO with the addition of the club 'X' prefix, which meant that nonlicensed members could send greeting messages under supervision. The club also asked Chris Brown G0JRM if he would like to take advantage of the glass display cabinets in the lecture theatre at lckworth to stage an exhibition of vintage broadcast receivers and equipment depicting the history of radio.

The chairman of the club. Kevin G1VGl 'arranged with some of his friends' to put ropes over the upper branches of an oak tree some distance from the house on the Saturday, prior to the event so that one end could be anchored to the G5RV antenna. The other end was fixed through a ring in the wall outside the House Manager's kitchen window near the top of the famous Rotunda! This time it was the help of the Treasurer's friends!

On the evening of Fridaý 9th, a working party assembled to put up the G5RV and install the equipment. Chris Brown arrived with a car full of exhibits and returned for a second load, which were duly set out in the display cabinets. It was decided that the club's FT-101ZD and the homebuilt a.t.u. would be used in order to minimise the amount of equipment which members would need to provide.

Saturday came with a fine morning and a good

attendance of members to operate. Things started off' with a session on the key on '80',-then continued on s.s.b. throughout the rest of the day with a break in the afternoon to give Chris a chance to give working demonstrations of 1920s receivers. **Roger G0KME** had kindly brought along his KW Atlanta transmitter as a back-up and had a session on '80', using a little more power than the 100W max from the FT-101!

Sunday dawned with the weather turning thundery with heavy showers which became prolonged as the day went on! In spite of static, the club managed quite a few contacts and Roger G0KME put his Atlanta to good use in the afternoon.

The DX bands were not very good, so the club decided to stay on '80' and have a bit of a natter with

Glamorgan Success

The Mid-Glamorgan Amateur Radio Group was primarily set-up as a teaching group. The club boasts 21 passes in the Novice RAE and six in the full RAE, with a total of five Novice instructors and two Morse instructors.

The Morse group is always busy and can also boast many successes. Construction projects are run and the group have recently completed eleven 'Sudden' receivers.

The Mid-Glamorgan Amateur Radio Group are an unusual group in that there is no committee as such, just several key people who have lots of experience to give advice when needed. No committee means no formal meetings so its radio, radio and a bit more radio!

All the members agreed that there is too much 'hassle' at work with meetings, stress and decisions. So, they say by having no committee means no arguments, and it apparently it works like clockwork! There is no joining fee and all tuition is free!

Members meet every Thursday night in the Sports & Athletic Club in Aberkenfig, Bridgend, and normally about 25-30 people turn up. Find out some more details from Roger GW3XJC on (01656) 733729.

each station rather than the contest style of rubber stamp QSO! Just under 100 stations were worked over the two days and nearly 90 QSL cards were sent out via the bureau.

Taking the antennas down and loading the equipment into the cars was rather a wet operation, but in the end, the weekend was declared a success and enjoyed by those who came along to join the fun. Several of those present asked if it would be possible to repeat the visit another year, so it is up to you all!

Perhaps if the club can get a station on the air at Culford, it will fulfil the same purpose and give members a chance to operate and when the GX2TO call is in use, the club can allow non-licensed members to send greeting messages. We shall see!

The club would like to say thanks to everyone who came to help to make the weekend the success it was. In

What's With The Web?

Bob Glasgow GM4UYZ from the Cockenzie & Port Seton Amateur Radio Club has recently E-mailed 'Club Spotlight' with news that their radio club has a World Wide Web (WWW) page. The Web page appeared back in February of this year and has been read a great number of times. It can be found at: http://www.eece.napier.ac.uk/-ajd/cpsarc.html

Information, including the history of the club and organised events for the year are all on the Web page. Bob says that in a way the club is special as they are a club in name only. Apparently, there is no official structure ie. chairman, treasurer, etc., and since the club was formed in 1984, this has worked extremely well.

Find out more by looking the club up on the Web page, or get in contact with Bob on (01875) 811723.

A member of the Felixstowe District Amateur Radio Society, Alan Taylor G7UAJ, has Emailed with news that they, too, have a Web page, and have done for quite a few months! He says to check out: http://homepages.enterprise.net/agtaylor/fdars/club.html Ray Gamble of Sharward Promotions has also notified 'Club Spotlight' that they are on the Internet. You can obtain a complete list of events from http://www.keme.net/sharward/htmdocs/ for the remainder of 1996 and all of 1997.

Or, alternatively, write to: Knightsdale Business Centre, 30 Knightsdale Road, Ipswich, Suffolk IP1 4JJ or 'phone on (01473) 741533, FAX on (01473) 741361 or E-mail on services@sharward.keme.co.uk particular, there's a special thanks to Chris GOJRM for his exhibition and demonstrations, which attracted more attention than the modern amateur equipment and really did have the visitor's 'dancing in the aisles' to the 1930s strict tempo dance bands, such as the Savoy Hotel Orpheans and crooners like Al Boley!

Last, but certainly not least, the club are indebted to the National Trust at Ickworth and in particular the House Manager, Alan Langstaff and his wife Linda for allowing the club to hang antennas from their flat windows. A suitable letter and a small thank you gift has been sent.

Hambleton Amateur Radio Society

The Hambleton Amateur Radio Society recently contacted 'Club Spotlight' with details of their forthcoming programme schedule and news of Tim G0TYM (Chairman) in winning the G3AWL Trophy, the competition established in memory of Tom Luxmore. Well done Tim! Others who took part in the competition included **Brian G3KJX** and **Brian G7PLR**. The competition is an ideal way to encourage Morse and to benefit a charity at the same time.

A few up and coming events for the Society are: November 21 - Talk on electricity safety by Richard G7HHK, 28th - Operating night on vintage and d.i.y. equipment, and on December 12 - Social event.

All meetings are held at Allertonshire School, Northallerton, 7.30 to 9.30pm and more details are available from John G0VXH on (01845) 537547.

Lightships & Lighthouses Wanted!

Anne-Grete Eriksen OZ3AE has written into 'Club Spotlight' in a plea to explore the possibility of making a joint European Lightship (& Lighthouse) Award. Here she tells us all about it. It's very interesting! "Almost three years ago a group of Danish amateurs got together to make an amateur radio station in the radio room of the museum lightship FYRSKIB XXI, which is lying in a newly built nuseum harbour for wooden ships that were formerly in public service. OZ7DAL 'Danish

Amateur Lightship' has been the National (Club) Station since 25 March 1994. One cabin in reserved by Danish amateurs and all year round they live on board and use the ship's facilities. By being QRV in the old radio room and talking to the museum's visitors, we can show an otherwise 'hidden' hobby, create goodwill and possible help in 'procuring' the next generation of radio amateurs.

We also invite all radio amateurs to visit and become QRV in the radio room is manned. As EbeltoIft is the centre of a recreation region, by now almost 700 Danish and about 125 foreign amateurs have visited, making the old galley-cummess a cozy meeting place when Gallons of 'lightship' coffee is consumed (amateurs only) and many stories of life on the airwaves is being narrated. The radio room is open if a Danish radio amateur has 'signed on', which was the case in 155 days during 1995!

Also, Germany has amateur activity in museum lightships. Following an article about FYRSKIB XXI in *CQ DL*, we received a request from the Awards Manager of the German 'Feuerschiff Dipolm' - did we want to join? After some discussion, a conclusion was reached in full agreement with the Germans.

The German Diploma is OK, but, with known activities in Portuguese lighthouses, British lighthouses (national lighthouse weekend), North Carr Lightship GB2NCL, Le Port Musée in France - there simply had to be activities that we did not yet know of.



So, we set about to contact the known activities and possibly find new in order to determine the interest in making a Joint European Lighthouse & Lightship Award. We have thought of the lamp as the dominant feature on the award.

In spite of having sent letters (during the latter part of April and in May) to almost all national amateur radio societies in Europe (bordering the sea). I have yet to receive just one letter of response!

For some countries, I know I'll have to wait a little longer as I had a cheap chance of reaching Finland, the Border States, Russia and OZ7DAL 'Danish Amateur Lightship' is on board FYRSKIB XXI, a museum ship built in 1910-11.

Poland via the XI Baltic Seminar, where the theme was Pilots, Lighthouses and Navigational Aids, which was held in Finland during the first days of August.

For more information, please write back (preferably by country) to **OZ7DAL**, **DK-8400**, **Ebeltoft**,

Denmark including your ideas, suggestions and opinions. It saves postage getting it altogether at once!"

Only Another 1400 Miles To Go!

The Sutherland & District ARC's AGM was held back on 31 August 1996, in Golspie, Sutherland (IO78AX) at the club shack at Dunrobin Farm. The SADARC is probably one of the smallest clubs in Britain with only 12 members, but with a membership travelled a combined distance of over 1400 miles just for an AGM! That must be a world record.

Kevin G1FYS and Len, s.w.l., travelled up from Huddersfield, Yorkshire (467 miles) just for the AGM! Other members come from Inverness (54 miles). Naim (70 miles). Betty Hill (95 miles), Achfary (85 miles), Inver (25 miles, Edderton (19 miles), Lairg (20 miles) and Domoch (12 miles). Add that lot up and it comes to 1438 miles, now, that's not bad for only 12 local members!

A great night was had by all, cakes being provided by Ken

GM2CWLs wife, which went down very well, in fact, not a crumb left! Ken and his wife **Dorothy** are better known throughout the Highlands as Mr Bun & Mrs Bun!

This Mr & Mrs Bun title was given by another local amateur. Norman GM4JNB (Great Uncle Bulgaria) due to the fact that when you visit Mr Bun's QTH, you get a cup of tea and a lovely slice of cake, this along with a great aroma of baking coming from the bakery brings in amateurs for miles around!

'Mr Bun' now has a whole 'bakery on the air' now, His son Colin MM1AEL and Colin's son Bryan 2M1EAU. All members of the Sutherland club.

Sutherland is the biggest county in Europe, with least number of people. In fact, it has more deer than people! It also has one of the rarest squares in the UK, IO88 or the good old X-ray Sierra (XS) which up until a year ago had no amateur living in it. Now it has three, GM0HLV, GM7ASN and GM0JOL. All active, so there is no excuse not to work it!

The Sutherland club meet every Friday night at 1930 at Dunrobin Farm throughout the year. Visitors are always welcome, so if you're around or just passing through, give GMOIYP a call on 145.500.



After travelling all that distance, I'm surprised all of the members of the Sutherland club aren't sat down! Do you travel a long way to go to your club meetings? If so, write in and let's hear all about your club and it's activities. You never know, you might even recruit new members too!



By Graham Hankins G8EMX

If you're an avid reader of Graham Hankins G&EMX's 'Focal Point', but haven't actually got around to ATV operating or want to know more, read on - this comprehensive introduction will no doubt leave you wanting to have a go!

Charge-Coupled Device (CCD) micro-camera with sound is only 3cm square.



Picture this. It's 10am on a Sunday morning, date - somewhere in the nearish future. All over the UK, thousands of radio amateurs and electronics enthusiasts are ready to receive the national and local news transmission from the Radio Society of Great Britain (RSGB).

For years, receiving the RSGB news had just meant turning on their h.f. or v.h.f. rig and listening to a voice. But for the next half hour, Class A licencees, Class B stations and Novices to the amateur bands are going to be watching their favourite hobby on TV.

The network of 1.3GHz Amateur Television Repeaters have been temporarily joined together by 10GHz links and are about to deliver, in vision and sound, the weekly RSGB news service for all radio amateurs.

At 10.15am the 10GHz links will be broken, then each repeater will independently carry a quarter-hour of local news, presented by members of the British Amateur Television Club (BATC) who are switching between


live colour cameras, video tape and

computer-generated graphics. My futuristic 'vision' could and may all happen. Thanks to the extension of the regular on-air activity, pioneering developments and vast possibilities offered by amateur fast-scan TV (FSTV), the transmitting and receiving of standard television pictures on the amateur radio bands.

Fast-scan amateur television adopts the same video system as terrestrial broadcast ie. 625 lines top to bottom, 25 complete pictures (frames) every second. A

broadcast-quality signal will contain video frequencies from d.c. up to 5.5MHz, line rate synchronising (sync.) pulses at 15625Hz, frame sync. pulses at 50Hz, and colour signals on a 4.43361875MHz sub-carrier.

Amateur TV can and does nearly achieve broadcast quality, depending



Typical ATV cameras. A monochrome ex-industrial and old domestic colour camera sit on a heavy EMI 2001 ex-broadcast studio model.

on equipment and frequency band being used. A received ATV picture is reported by 'P' numbers, with a 'P5' picture achieving near broadcast clarity ie. noise free, good definition, solid locking.

ALC: NO.

Progressively lower picture quality gives P4 down to a P1. This rating represents a very noisy image, just discernable with difficulty.

Generating and transmitting pictures is a specialist branch within the broad hobby of amateur radio, so dedicated ready-built ATV equipment is scarce. This means that there is plenty of scope for the most diverse and inventive analogue and digital circuitry, so homeconstruction still plays a big part. If you have so far only used speech and are keen to begin sceing other amateurs in vision, here's how.

Before Camcorders

Before the development of camcorders and security systems, video cameras were only found in broadcast TV studios. The early ATV operator built their own, even colour!

Now, video cameras come in all sorts of sizes and weights! Consumer camcorders produce good definition colour pictures, are lightweight but not particularly cheap if you're only goingto use them for ATV.

You may happen to have one

already. If not, perhaps borrow one from a friend or neighbour, they may even become interested in ATV themselves!

An amateur radio rally is the best place to find a used camera. There are plenty of small ex-surveillance units to be found, but the picture definition may be poor, or more likely the pick-up tube (if it uses one) may have a faint burnton image due to long periods focussed on a single scene. Good enough for ATV, but try to choose the best, or least worse, example!

Still smaller are the micro-video cameras now available from a number of dealers. Measuring only slightly larger than a 50p coin, these solid-state devices could even be put in a model boat or aircraft to send pictures from otherwise inaccessible angles. To the truly besotted ATVer, though, the larger the camera the better. So the 'holy grail' is broadcast-quality video from a camera that needs two to lift it!

Whatever camera you eventually settle on, it should have a 'video out' socket, ideally BNC but phono will do. We don't want modulated r.f. - yet. And if it is or can be powered from 12V, so much the better this means you can take it portable!

You may show your own production of received images, provided its content conforms to the restrictions of the amateur radio licence. However, you

An Introduction

BACIER

should not show feature films or other entertainment material.

Computers

Computers can be very flexible for testcards, captions and large text but remember you need a 625 line 50Hz video signal, which is not normally available from the PC. Machines most commonly used for ATV are the BBC Model B and the Sinclair Spectrum. Both types can still be found at rallies, computer fairs or from classified advertisements.

Dedicated Video

A dedicated video card is where homeconstruction comes into its own. Many keen ATV'ers design and build their own particular video generating or processing card, but provided you can use or are willing to try wielding a lowpower (eg. 25W) soldering iron, then p.c.b.s are available and only need populating with components.

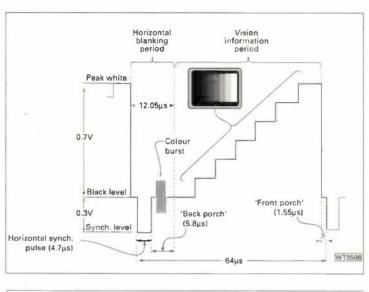
For just putting on-air your own callsign within a test pattern, for station identification, the dedicated circuit board on a single p.c.b. is small and quick. Usually ROM-based, a stack of EPROMs can be manually switched (to give for instance your callsign /P when operating away from home) or automatically cycled with repeater news and information. Video switching or processing boards are as boundless in design and function as the needs of their users require.

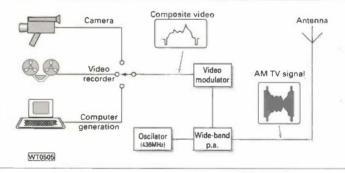
Whatever picture sources you have, they should all produce a standard 1V peak-to-peak composite video waveform (see Fig. 1). Amateur TV is permitted on all the UK u.h.f and microwave amateur bands.

However, the most activity is presently to be found around 436MHz (70cm - ATV is not available to Novices), 1.3GHz (24cm) and 10GHz (3cm), see the various band plans for more detail. So, now let's see what's needed to get 'in vision'.

Transmitting ATV

Amateur TV on 436MHz uses





amplitude modulation (a.m.) and the picture frequencies should be limited, with a filter, to 3MHz and no colour. You may already have nearly enough kit to transmit and receive an ATV picture on the u.h.f. band.

First take a normal 430MHz 'phone transmitter, 'black box' or home-brew, with its frequency modulation reduced to zero or disabled. Feed the 436MHz output into a wide-bandwidth (ie. 6MHz - 2 x 3MHz) power amplifier fed by a video modulator and you will be transmitting ATV! (see Fig. 2).

Note that after modulation the waveform is inverted, sync. pulses giving maximum carrier, peak white minimum carrier. This is called 'negative' modulation. And it's the system used by terrestrial broadcast TV so 430MHz ATV is easily receivable with any domestic set.

Receiving ATV

An up-converter connected to the antenna socket of your TV is the easy way to receive ATV on the 430MHz band. An incoming ATV picture at around 436MHz is mixed with the converter's local oscillator (1.0) to produce a signal at around u.h.f. Channel 36. Tune your TV to low in the broadcast band and you should find that ATV station.

An up-converter p.c.b. may be available from the BATC and back numbers of the club magazine *CQ-TV* carry simple home-brew designs.

There are some limitations with 430MHz ATV. It's vision only (voice talkback has to be on another band, usually 144MHz), this band is not available to Novice licencees and there is considerable other traffic now on Fig. 1: Composite of grey test scale video waveform.

Fig. 2: Possible video sources into 430MHz transmitter.

SPECIAL OFFERS & FIVE YEA now with

Yaesu FT-8500

ACCIDENTAL DAMAGE!

SAVE 225411

Only from Martin Lynch & Son

Yaesu's new

super dual bander is available from Martin Lynch & Son at a fantastic discount!

- Full remote head
- 50 Watts on 2M
- 35 Watts on 70cm RX: 110-174/410-500MHz
- 9k6 Packet input jack on rear
- panel
- **Built in CTCSS Encode**
- Personal Computer Control
- Massive Omni-Glow Display 110 memories with Alpha
- display

RRP £749 ML PRICE: £495 SAVING £2541

St. Auto

NEW PRODUCT FROM KENWOOD

DSP TS-570D NOW IN STOCK



In response to their

award winning TS-870S, Kenwood bring you their new TS-450S replacement - the TS-570D with DSP!!

ML Price £1499 ML PRICE: CALL



The Yaesu FT-990 has been a world best seller since its introduction a few years ago. Thousands world wide are used daily by Radio Amateurs who want a simple to use, beautifully built HF Transceiver. No other is built using plug-in boards for example, allowing servicing to be quick and easy. The FT-990 was the first to offer Digital Filters allowing high and low cut to the received signal.

- 100 watts on all HF bands
- General Coverage RX High Speed internal Auto ATU
- Available with or without internal PSU
- Digital hi/lo cut filter as standard Twin VFO's
- Fly wheel tuning

1 6

- Brilliant RF Speech Processor
- Electronic Keyer
- IF Notch
- IF Shift

AC Version: RRP £2199 HL Price £15491 DC Version: RRP £1999 ML Price £1399!

SPECIAL

PACKAGE OFFER:

FL-222 1.8kHz SSBN£129

UT-102 Speech announcement ...£28

(including Accidental damage) £126

£65

SP-21 Matching Speaker

FIVE YEAR WARRANTY

NEW! Icom IC-756

WITH 5 YEAR WARRANTY & ACCIDENTAL DAMAGE!

The new IC-756 was rather like the new Jaguar XK-8 coupe at the Motor Show. You couldn't get near it! Like the new Jaguar the IC-756 is bursting with innovative features and (as long has been Jaguar tradition), offered at a very competitive price.

- Integrated 4.9" Data Display
- Band Scope
- Full DSP at 15kHz
- Visible TX Message on memory kever
- Dual Watch as standard
- 160m 6m ALL MODE
- 100W output ALL Bands APF, Twin PBT, Auto Notch



Want the rig only without the bits? Then call for lowest UK price!

Icom IC-775DSP



Icom's

6

SAVE

110083

Flagship machine offering a massive 200 watts of power and DSP. Despite its size, the IC-775DSP is relatively light thanks to a high power switch mode supply fuelling the transceiver and huge brightly lit display.

- 200 Watts output Massive display
- Twin PBT on each I.F.
- Twin RX with display
- **DSP** Noise reduction
- Twin Antenna input Auto Notch
- APF on CW
- **IHz** tuning
- Ē Triple Band Stacking register

RRP: £3699 ML PRICE £2899

Kenwood TS-870S

SAVE £500!!

Offered from Martin Lynch & Son with uprated 40/80M performance, the TS-870S is still the reigning champion for full "DSP" transceivers.

- 100 watts on all HF Bands
- General Coverage RX
- Internal Auto ATU Full DSP Variable bandwidth to 50Hz!
- DSP also available for TX
- Auto Notch
- Twin Antenna input
- Contest Keyer
- Fly Wheel Tuning TWin VFO's
- Now just take a look at the price?

RRP £2399 ML PRICE £1899

NEW! Icom IC-821H

lcom brings you the latest in all mode dualband technology. The new IC-821H is

an "enhanced" version of the IC-820H, sporting some veryimportant features. If you are serious on VHF/UHF then join the queuefor the best of the

- hest All mode incl. 9k6 packet compatibility
- 35W on 2M SSB
- 45W on 2M FM
- 30W on 70CM SSB
- 40W on 70CM FM 0.11 microvolt for 10dB s/n SSB.CW
- IF Shift for either band
- Satellite Mode operation
- Twin receivers allowing 2/70 duplex operation CI-V bus
- RRP £1595 ML PRICE £1429

NEW! IC-R10E

INCLUDING 5 YEAR WARRANTY & ACCIDENTAL DAMAGE

The latest Scanner from the fcom stable that's burying the rest of the scanner market! Don't think that the IC-R10 is an alternative to the Tandy hocky kocky 2000. its a serious hand monitor receiver. Take alook at the spec, then order one.



- All mode
- 5 - 1300MHz NO GAPS Tuneable bandpass filters for excellent image & intermod rejection
- 1000 memory channels with Alpha tag upto 8 characters
- Multi function dot matrix LCD display -
- Real time band scope 100Hz frequency res.
- Multiple scanning modes Noise blanker & Auto noise limiter
- Full PC interface compatibility

RRP £429

SAVE £275!!

RRP £1699.

INCLUDING 5 YEAR WARRANTY & ACCIDENTAL DAMAGE

When Icom introduced the ICR-7000 ten years

"enthusiasts" queue up to place orders. The

masterpiece for "AllBand" monitoring? If it

100kHz-1999.9999MHz continuous

Optional 500Hz CW/Data Filter

Optional voice amouncement module

was a painting, you'd hang it on the wall!

All mode as standard

All alphanumeric

APF and IF shift

Digital AFC function

Multiple tuning steps

Three antenna inputs

MARTIN LYNCH & SON:

1000 Memory channels

Built in RS-232C interface

Versatile Scanning features

SPECIAL PACKAGE DEAL FROM

CW/Data Filter (worth £129), Mains PSU (Worth £20), FIVE YEARS Breakdown &

ALL FOR £1699.00 SAVE £275!!

Accidental damage cover (worth£126)

New boxed ICR-8500, FL52 500Hz

ICR-7100 then followed and today ICOM bring you the new ICR-8500. Another

ago World Government establishments,

Commercial organisations and true

NEW! Icom ICR-8500

RWARRANTY

NEW! Standard C-156

The latest addition to the STANDARD CORP family, the C-156 will become the real "standard" in 2m handies. Typical Standard engineering with features that price for pound are unheard of in todays market. Take a look:

- Coverage 100-200MHz RX
- DOT Matrix LCD & Menu Display
- Message delivery, 10 fixed, 9 customised by user 39 tone encoder + 1750Hz tones built in
- 100 Capable memory channels, incl. Alpha tag. Repeater/simplex, offset, Tone Squelch frequency
- (option), + more Upto 5 Watts output with optional CNB 157 or
- 13.8V input. Lightweight & very compact, only 290g with
- batteries!

PRICED AT ONLY £149.95 WITH CELL CASE OR £199.95 WITH NICADS & CHARGER

icom IC-T7E

DUAL BAND FEATURES AT SINGLE BAND PRICE!

RRP £349 ML PRICE £289

P.

base station available. Full feature including 100 watts all mode. General Coverage and much more.

Yaesu FT-900AT

The best mini HF

The latest "TwinBander" Handie from Icom, Nice and slim, casy to use and loaded with useful features

RRP £1299 ML PRICE £1049

Icom IC-706



The only way you haven't heard about the IC-706 is you're either a. Dead or b. Living on the Moon. The only mini mohile to offer 100 watts on HF and SIX metres, 10 watts on TWO metres, all mode, Wide Band FM RX plus loads more.

RRP £1195 ML PRICE: £989

Canon Power Shot 600

For those looking at a more professional approach to digital photography, take a closer look at the new Canon Power Shot 600.



- Drive or Flash card
- Captures 832x608 pixel images Maximum of 2500 images stored
- (stores 15 on internal memory) Sound recording facility with each image
- Industry standard file formats: JPEG & WAV
- Free Image Editing software
- Anto exposure, auto focus & auto flash
- High quality lens
- Close-up (macro) feature & optional wide angle ler Parallel interface for downloading images
- direct to a PC Twain driver
- Massive 570% CCD
- Size 159Wx92Hx57Dmm
- Weight 380g (exc. battery)

PRICE: £899 or £199 deposit & 12 payments of £64.28 Cost of loan: £71.36 Internal PCMCIA card available at £399.

JVC GR-DV1

Not only has JVC invented the worlds smallest lightest hand held CamCorder. they've produced it in the new "Mini DV" digital video format.

Offering quality of picture and audio that can only be described as breathtaking, the versatility offered by a unit so small, (it really can fit in your jacket pocket), is yet to be matched by any of the competition.

- Up to 60 mins recording with M-DV60ME
- 1/3" CCD (670,000 pixels)

- Colour View finder
- Menu driven features
- Colour View finder
- station for case of use a home
- Remote control for docking station

DISCOUNTED

TO £1599 or deposit £299 & 24 payments of £65.13. Cost of loan: £236.12.



"NO-NONSENSE LOW COST 2M MOBILE"

■ 25 Watts

- 5/10/12.5/20/25kHz steps
- . 144-146MHz (extendible)
- Compact size: 140mm (w) x 125mm (h) x 41mm (d)
- Programmable calling channel

Remember the days when you could buy a rig for two metres that didn't require a maths degree to operate it? Probably not. It's that long ago.

Enter the no frills, no messing AE-550. Simple to use - great in operation. Even better price...

£199.95 INCL. VAT. PEP #10





Martin Lynch is a licensed credit broker. Full written details are available on request. Finance is subject to status. E&OE. £10 p&p on all major items

images on tape

- - Lens F1.6. f=4 5-45mm
 - Min lux less than 1 in Slow Shutter Mode
- PCM Digital Audio
- 100x digital zoom

- Light Aluminium case
- Lithium Ion battery
 - Comes complete with docking

Easy to use - DOESN'T MAKE TEA! 10 (YES . ONLY 10) memory channels

Amateur Television - an Introduction

Continued from page 19

An Up-converter (left) and a 100mW

transmitter constructed from BATC designs for

436MH2

430MHz. So, keep the video filtered off at about 3MHz to give a 'black and white' but still perfectly viewable picture.

Even with the constraints mentioned, 430MHz is in regular use by many devotees. But to transmit a colour picture with sound, just like domestic TV, ATVers need to go up to 1.3GHz.

Low Microwave Bands

The very mention of operating or building kit for the low microwave bands used to send a cold shiver into many a radio amateurs' heart! Critical circuit layouts, prohibitively expensive power devices and very few other stations around even if you did become operational.

Three major factors changed the face of microwaves for ATV. These were the affordability of medium power s.h.f. semiconductors, the improved performance of passive components at GHz frequencies and maybe the most significant, the almost universal adoption of frequency modulation for both vision signal and the sound.

The 24cm (1.3GHz) amateur band is 85MHz wide. This gives enough room in any one area for the input and output channels of an ATV repeater plus two other stations in direct contact.


All the video sources used with 430MHz can be fed into a 1.3GHz system. If you have successfully and neatly built a p.c.b. generator card, try a 1W 1.3GHz ATV transmitter kit.

No searching for components, these come with everything other than signal connectors and a potentiometer! A power of 1W of r.f. is good enough for a local contact and will probably get you into your local repeater. Readybuilt transmitters are available too, but if you are watching cost, the kit is the one to go for.

Easiest To Receive

Using a satellite TV tuner is the easiest way to receive ATV pictures on the 1.3GHz band and if you can find a manually tuneable one at a rally, better still. Feed the tuner into the antenna socket of your TV, same as you did with 430MHz, and if an ATV transmission is available, a picture should be seen.

Again there are snags with trying to adapt domestic TV equipment for the amateur bands. Satellite tuners are expecting a high r.f. signal strength with wide f.m. deviation. Our ATV signals have much lower carrier deviation and certainly give a weaker incoming r.f. level, unless the ATV





GB3UT

GB3TG

GB3VR

GB3ZZ

GB3XG

GB3PV

GB3TT

GB3RT

GB3CT

GB3TV

GB3EY

GB3VI

GB3HV

GB3GV

GB3LO

GB3TN

GB3MV

GB3TM

GB3NV

GB3UD

GB3ET

station is very close by!

So, a pre-amplifier is often needed. These can be built or bought as a first step to improving your 1.3GHz receive set-up.

Then, maybe the tuner's f.m. demodulator can be modified for the lower amateur deviation. This will improve the picture contrast.

The ideal, though, is to use a dedicated 1.3GHz ATV receiver which will deliver composite video and sound into your monitor.

The 1.3GHz band brings not only colour and sound, it's also the first band where ATV repeaters are licenced to operate. Unlike voice repeaters, which do not transmit until accessed, ATV repeaters can be continuously radiating.

Most ATV repeaters put out a cycle of test cards and news pages, unless accessed by detecting incoming sync. pulses from an ATV station. Then, a repeater automatically switches to reradiate the received sound and vision.

Amateur TV repeaters are managed and developed by a local Repeater Group, which may vary in size from just a handful of keen individuals to something along the lines of the huge Severnside ATV Group in Bristol. A pro-active Group will encourage useage of their repeater, improve its performance and facilities and may even publish a members' newsletter.

Here is a list of ATV repeaters, all are 1.3GHz f.m. unless other stated.

Bath (a.m) Bletchley (10GHz) Brighton Bristol Bristol (10GHz) Cambridge Chesterfield Coventry Crawley Dunstable East Yorkshire Hastings (a.m.) High Wycombe Leicestershire Lowestoft Norfolk Northampton North Wales Nottingham Stoke-on-Trent West Yorkshire

When you have used 1.3GHz for a while you'll discover that microwaves are really quite friendly. You will no doubt then be eager to take the next step onwards and upwards to 10GHz (3cm).

Onwards And Upwards

So, onwards and upwards! The 10GHz band is not really an ATV beginners' band, but there is a rapidly growing availability of easy kits or ready-to-use 10GHz transmitters and receivers, particularly from BATC members.

newcomer to the delights of ATV, receives his first P5 pictures on 70cm.

John Roberts G6DFH, a







Gunn diodes make very simple and cost effective power sources for 3cm. Feed a 10mW Gunn diode into a small ex-satellite dish with a typical gain of 24dB and you achieve an effective radiated power of about 4W!

A Low Noise Block (LNB) converting the frequency range 10 -10.5GHz down to 1 - 1.5GHz and fed into a satellite receiver is the almost exclusive way of receiving 10GHz ATV. The satellite output is then fed into the TV set r.f. input, or demodulated video and audio connected via the SCART socket.

The radio amateurs' pioneering spirit is very much alive on 10GHz. Overthe-horizon propagation modes and paths are being explored that seems to exist only for 10GHz signals.

Just a few mW of power into a small dish has enabled good ATV pictures to

be sent across the sea from the UK to the Dutch coast. Evidence suggests a surface-ducting effect is responsible and this could eventually lead to the formation of UK to Europe ATV links! Another propagation effect at microwave frequencies appears to be scatter from rain clouds and links in excess of 100km have also been established.

Quite Tolerant

Radio amateurs enjoying a voice-only QSO are quite tolerant of received signal strength. The ear is a very selective organ so, provided the other station can be heard and is intelligible, noise and interference caused by a weak r.f. signal is often ignored.

Eyes and television systems are far more critical. Even slight noise on a picture is quickly and obviously apparent, as signal strength reduces, loss of colour occurs.

At still lower r.f. carriers, line and frame synchronisation become weaker, giving the familiar 'roll' or 'line tearing' effect on screen. During contest exchanges this may not be of much concern, other than affecting the score, but for normal ATV contacts you are after as much received signal strength as you can get.

For 436MHz and 1.3GHz, installing good low-loss coaxial cable is probably the first step to take. Maybe you could also add a low-noise pre-amplifier, ideally close to the antenna. The conventional Yagi is still used up to 1.3GHz, with the loop-Yagi a common variation on the familiar design.

By mutual agreement, ATV uses horizontal polarisation. This reduces interference (by 30dB ie. 1/1000) to the vertically-polarised modes; voice, data et all, and ensures your antenna is sitting the same as the other fella (or lady!).

Achieving the horizontally-polarised circular pattern needed by most repeaters is a bit more tricky. So, many of the 1.3GHz units use the Alford Slot antenna design.

A horizontal field pattern is put out by 10GHz but into very different antennas. Horn reflectors are effective for local working, while greater distances need perhaps an ex-satellite dish and waveguide feeder.

First Contact

To make your first contact on 430MHz and 1.3GHz, start with the 144MHz ATV calling frequency of

144.750MHz. But please move off this channel after contact has been made. If you access the packet network as well, and why not, see if the times of any ATV 'Nets' are on your local Bulletin Board.

For ATV stations lucky enough to live within the coverage of an ATV

repeater, there are three ways to try for a contact. The repeater could be monitored to watch for useage, but this may take time.


A better method would be to access the logic with a 'CQ + Callsign' picture for several minutes, then see if anyone responds. Alternatively, some of the repeaters have provided 'Useage Bargraphs' within their information pages (clever yes?) which indicate busy and quiet periods.

Your first ATV contact will probably not be on 10GHz. Even experienced users of this band still make direct contacts by arrangement, not by calling 'CQ'. There are three 10GHz repeaters operational, so if you live in the Burton, Dunstable or Bristol area, look for GB3XT, GB3TV or GB3XG.

So, there you are, that's what the many ATVers get up to! We all love it, think it's great so why don't you join us?

Perhaps you may like a few practical circuits to start you off? An ATV upconverter or 430MHz transmitter modulator for example - please let the *PW* Editorial office know and I may be able to arrange something.

If you have any specific questions or would appreciate more details, write to me at 11 Cottesbrook Road, Acocks Green, Birmingham B27 6LE, mentioning Practical Wireless. Or send a packet enquiry to G8EMX @ GB7SOL.#29.GBR.EU. You might get an individual reply but any messages I receive will be answered via my 'Focal Point' bi-monthly column. PW



Repeater test cards and beacon pages from the UK. These are usually 24 hour and each repeater awaits an incoming video and sync. pulse train.

A 10GHz dish sending ATV across the sea. (photo courtesy of Bob Platts G80ZP).

The British Amateur Television Club

The BATC represents the activities of amateur television enthusiasts in the UK and abroad. Amateur TV circuits, p.c.b.s, components, kits and news are published in their quarterly magazine CQ-TV, which is sent to the almost 2000 members.

The BATC club offers assistance to the many affiliated Repeater Groups, organises two specialist ATV rallies each year and represents ATV interests to the RSGB and Radio Authority. Membership to the BATC is open to anyone who has a keen interest in hobby television, whether they are licenced or not.

Belonging to the BATC could be regarded as almost essential for anyone active with ATV or considering becoming so. The annual subscription is only £12, but many members decide to join or renew for more than a single year and enjoy a discount scheme, £22 for two years or £32 for three years membership.

If you have a computer and modem (and who doesn't!?) the BATC operates a telephone Bulletin Board System on (01633) 614765, and, yes, (of course!) the BATC Internet address is

http://ourworld.compuserve.com/homepages/ipaw son/

But if you want to actually write to someone, you still can. The BATC membership secretary is Dave Lawton, 'Grenehurst', Pinewood Road, High Wycombe, Bucks HP12 4DD.

DOES SOMEONE ELSE READ YOUR COPY OF PRACTICAL WIRELESS EVERY MONTH?

Then why not surprise them and buy them a *PW* GIFT SUBSCRIPTION? And they'll also receive a radio accessory gift worth up to £10!

Why not give your loved-one, your best friend or a fellow radio enthusiast (or why not treat yourself!) to a subscription to their favourite magazine this Christmas. Order a subscription to *Practical Wireless* now and we'll send a card telling them that their gift from you will be their own personal copy of *Practical Wireless* delivered by the postman every month next year. They'll also receive a **FREE** accessory item worth up to £10 (please tick the appropriate box below).

Fill in the form on this page and send it back to us by December 13 (UK orders only) and the order will be despatched in time for Christmas.

But, remember, overseas orders take longer to reach their destination.

Offer

Watson WEP-300 Earpiece, designed for use with hand-helds, fits firmly over the ear, has a lead length of 1.5m and an 8Ω 3.5mm plug. The WEP-300 is available in two versions, one to fit Kenwood radios and one for other models (please specify when ordering). To: PW Publishing Ltd., Subscription Offer, Arrowsmith Court, Station Approach, Broadstone, Dorset BH18 8PW. Credit Card Orders taken on (01202) 659930.

PRACTICAL WIRELESS I YEAR SUBSCRIPTION RATES

\$25 (UK)
 \$30 (Europe Airmail)
 \$32 (Rest of World Airsaver)
 \$37 (Rest of World Airmail)

□ Please send a one year subscription to *Practical Wireless*, starting with the January 1997 issue together with a free:

□ SP-150 Mobile Speaker □ WEP-300 Earpiece (Kernwood □ or Other □) □ WHB-1 Handy Clip

RECIPIENT'S NAME & ADDRESS

Address:	 	

88******	 	

	 Postcode:	

NAME, ADDRESS AND PAYMENT DETAILS OF PERSON GIVING GIFT

Nome:	าการการการการการการการการการการการการการ
Address:	

	Postcode:
l enclose cheque/PO	(payable to PW Publishing Ltd.) £
Charge to my Access/	Visa cord the amount of £
Card No:	

Offer 2

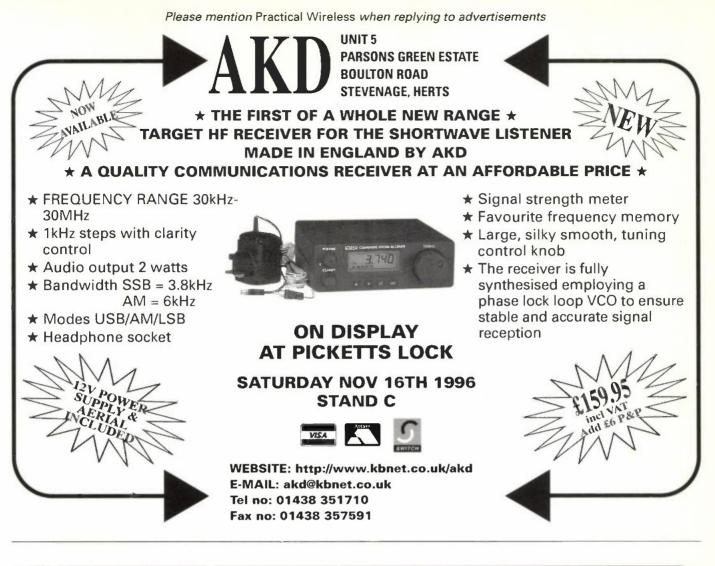
A Watson **SP-150 Mobile Speaker** which is a slimline 8Ω mobile speaker capable of delivering 5W of power. It measures just 28 x 75 x 65mm with a 2m lead terminated in a 3.5mm plug - the ideal simple solution for amateurs on the move.

Offer 3

A Watson WHB-1 Handy Clip designed to fit comfortably on the back of hand-helds and then clip easily onto a belt. It also has a quick releose feature making it a versatile and practical accessory.









DC2000 built in NA22R hardware option HOWES DC2000 Electronics kit: £22.90 (includes standard 80M, or your choice of band module. Extra band module kits are £7.90 each). HA22R Hardware (pictured): £18.90

NEW! HOWES DC2000

Beginner's SSB/CW Receiver Kit - £22.90 The ease of construction, the sensitivity and the low quiescent current consumption make this a great little receiver for both the first time builder and for holiday and portable use! It covers a single band at a time, but uses the same interchangeable band modules as the DXR20, to give the choice of any HF band on a simple plug-in basis. Choose from 160, 80, 40, 30, 20, 15 & 10M amateur bands. Also suitable for BM11 and BM54 HF airband modules. Like our other receivers, the DC2000 will interlink with many of our other kits to form a complete station. Fancy a digital frequency display, "S meter", sharp CW filtering, a matching transmitter? There are many reasons why building the DC2000 is a great way to start your station!



Northants. NN11 3PT T 01327 260178

Mail Order to: Eydon, Daventry,

Multiband SSB Receiver DXR20. Covers SSB and CW on 20, 40 &

80M bands as standard. You can add any other SW band with optional plug-in band modules (same type as DC2000). Versatile and popular with great performance! DXR20 Kit: £39.90. DCS2 "S meter" Kit: £10.90. HA20R hardware pack: £28.90

Enjoy your radio more with great projects from HOWES

	AC	CESSO	DRY	KITS	
AP3	Automatic Speech Processor	£16.80	DFD4	Add-on Digital Readout for superhet	s £49.90
MA4	Mic Amp with active filtering	£6.20	OFD5	Digital Frequency Counter/Readout	£54.90
CM2	Quality Electret Mic with VOGAD	£13.50	SPA4	Scanner Preamp. 4 to 1300MHz	£15.90
CSL4	Internal SSB & CW Filter for our RXs	£10.50	ST2	Morse Side-tone/Practice Oscillator	£9.80
XCS2	"5 Meter" for direct conversion RXs	£10.90	5WB30	SWR/Power Indicator, 30W 1-200MH	z£13.90
CBA2	Counter Buffer (fit to Rx to feed OFD	5) £5.90	XMI	Crystal Calibrator, 8 intervals + iden	t£16.90
6	Please enquire about hardware packs to	suit the abo	ove kits -	- there is not enough space to list it all h	ere)
	Courses DE to 1200MUs Res	ad hand.			
		au-panu	Denori	loss in a next common d and	
	19.90			nance in a neat, compact pack Assembled PCB modules:	
	19.90 118. Optimised for long dista 18.80	nce recep		Assembled PCB modules:	£28.9
Kit: £ MB	18. Optimised for long dista		otion o	Assembled PCB modules: n 118 to 137MHz air-band. Assembled PCB modules:	£28.9 £27.9 \B118





Top Value Receiving ATUs .(30 & 150W TX models also available) CTU8. Covers 500kHz to 30MHz. Matches antenna impedance and helps reduce spurious signals and interference with extra front-end filtering for the receiver. SO239 sockets. Factory Built: £49.90. Kit (including case and all hardware): £29.90.

CTU9. As CTU8 plus balun, bypass switch and terminal posts. The fully featured Rx ATU! Factory Built: £69.90, CTU9 Kit (including case and all hardware): £39.90.

Please add £4.00 P&P, or £1.50 P&P for electronics kits without hardware. HOWES KITS contain good quality printed circuit boards with screen printed parts locations, full, clear instructions and all board mounted components. Sales, constructional and technical advice are available by phone during office hours. Please send an SAE for our free catalogue and specific product data sheets. Delivery is normally within seven days.

73 from Dave G4KQH, Technical Manager.

Computing & Radio -Do They Mix?

By Mike Richards G4WNC

Our resident computer expert Mike Richards G4WHC gives you a few reasons to justify buying that computer so that you can use it in conjuction with your amateur radio set-up - read on to find out more.

So, you've got your amateur radio licence, bought your rig and are now wondering if you should buy a new computer or maybe put your existing computer into action in conjunction with your radio set-up.

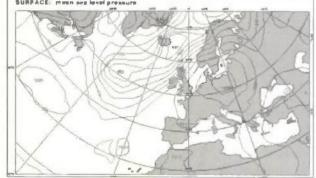
Listening around the bands you can hear that lots of people do use a computer, but why bother? What can you do better and is it all worth the effort? These are a few of the questions asked by both new and experienced amateurs when it comes to deciding whether or not to use a computer in the shack. In this article, I'll attempt to throw some light on the subject and give you a few clues as to where to start.

A Few Tips

Let's start with a few tips on what to buy for those of you who are thinking of buying. And firstly, if your budget can stand it I would recommend going for a new IBM-PC - but which one?

A look through the adverts of the major PC magazines will probably confuse more than help, as there are

Tuesday 6 October 1996 12z ECMWF Foredas: 1-72 VT: Friday: 11 October 1996 12z SURFACE: mean sea level pressure



You can use your computer to receive weather forecasts which can then be used to help the avid DXer predict good times to go DXing. just so many different suppliers. Many of these are also just 'box shifters' i.e. they don't have a showroom and survive by making a modest profit per item, but shift huge volumes of stock.

Don't expect wonderful pre or after sales service from these 'box shifters' suppliers, just a good price. There are a number of suppliers that provide a half-way house and offer very good service, but still offer very competitive prices. From my own personal experience, DAN Computers fall into this category and provide a very good range of PCs with good prices and excellent back-up.

The Pitfalls

Now, before you get too carried away with the huge potential offer by a computer in the shack, 1 think it's only fair to point out the pitfalls. First and foremost, all computers create r.f. noise.

l doubt there's a station out there that can say, hand-on-heart, there is no increase in noise 'floor' when the computer's switched-on! However, the interference can be reduced to extremely low levels and most modern PCs are very well screened but there will always be some noise. Secondly, computers are

undoubtedly anti-social beasts that cause you to spend inordinate periods of time staring at the screen trying to get the latest time saving program setup just the way you like it! Computers can also be the cause of countless family arguments as spouse and off-spring fight to play the latest game and end-up crashing the whole system!

Despite all this, many radio amateurs believe the benefits outweigh the problems. So, if you're still with me, let's take a look at just what can be done.

Radio Related Programs

Radio related computer programs can be divided into three main groups. These groups are Transmission systems, Utilities and Log Books.

So, let's start with a look at a few of the transmission systems that are available. You will find that the addition of a computer to the shack opens-up a whole new world of digital communications from Morse



code through to FAX and Slow Scan TV (SSTV).

If you're not sure where your interests lie and just want to try out a few different systems, the best way is to get hold of some free software. Although not really free, amateur radio shareware is available in abundance for PCs.

The most popular transmission mode packages are Hamcomm. JVFAX, EZSSTV, DL4SAW and MSCAN. In addition to being available at very low cost, an additional attraction of these programs is their use of a common interface to make the connection between the computer and the transceiver.

Whilst each of those I've mentioned can be enhanced with a more sophisticated interface, the basic unit provides surprisingly good results. The interface simply comprises a comparator integrated circuit that turns the incoming audio signal into a square-wave that swings between voltages representing logic one and zero.

The squared-up signal is then applied to the PC's serial port. In each program analysis of the audio signal is carried-out by measuring the time between each zero crossing of the squared-up signal.

For the transmit signal, the PC generates the necessary tones using one of its programmable timers, this is also available via the serial port. This signal is rather crude and needs some basic filtering before being connected to the microphone socket of your transceiver.

These simple interfaces are dead easy to build yourself and may be

bought in kit form from a number of suppliers. If you just want to get down to business you can also get ready-built units from the same sources.

Let's now take a look at what the programs can do for you. Firstly, Hamcomm gives access to RadioTeleTYpe (RTTY) based systems including the more sophisticated AMTOR error correcting mode. The program also features Morse transceive and can resolve/translate the coded weather transmissions that abound on h.f.

Secondly, there's JVFAX which is the next most popular program, as it provides facilities to send and receive both FAX and SSTV signals. Although FAX is still used by some amateurs, SSTV is generally much easier to use and provides surprisingly good colour pictures.

If you want to take a look, tunein to 14.23MHz on any Sunday morning. While FAX is less popular, the ability to receive FAX weather charts can be extremely useful if you're into v.h.f./u.h.f. DXing. Regular examination of this weather information can provide early warning of potential 'lifts'.



Log Keeping

There's a lot of debate surrounding computer based log keeping and those with a good index card system will claim that they can beat any computer system hands down when it comes to matching a name to a call. But for many, this is the prime reason for using a computer based log.

Where a computer based log book really scores is if you want to search for something other than just the name or call. Most of the ever changing range of log book programs have the facility to search on any part on the entry.

So you could, for example, search for any previous contacts that used a particular rig or maybe lived in a particular area. It's these extra facilities that can give computer based logs the edge over manual systems.

Computer based logs can also be a great boon to the contest operator.

Some of the best systems will automatically increment the serial number and print-out the contest entry sheets for you. A classic example of this is popular Super-Duper logger (dreadful name, but neat program!).

Utilities

The utilities group is a pretty general term that covers just about everything else! Once you have some computing power in the shack, it can be really useful to simplify many of the number crunching operations that the keen amateur encounters.

For example, if you like building your own antennas there are programs around that will help with the dimensions and even plot a theoretical radiation pattern! A look through the software catalogue of a shareware supplier will reveal a host of these utility programs.

Another rapidly growing area for computer utilities is in the control of suitably equipped transceivers. Most modern transceivers have a built-in control port and these useful utilities allow you to control many of the transceiver's functions directly from

the computer keyboard. This has many advantages, not the least of which, is to add a wide range of custom memories.

There are even a few programs that combine rig control with the log book to make for really slick operation. You will also find several propagation utilities that will help

INSTRUCTOR MORSE Demonstration Version 1.0 A Morse Code Training System (c) Software Design Ltd

> select the best time of day and frequency to reach a particular part of the world. You can even design and print your own QSL cards by using one of the many desktop publishing packages that are available.

Get The Software

Now I've whetted your appetite, you're probably wondering how on earth you can get at all this software! There are two basic routes: (A) purchase the software on disk from a shareware supplier or (B) download software from bulletin board systems or the Internet.

Starting with option (A), probably the best place to begin is to

visit one of the larger radio rallies. You will usually find several shareware firms that specialise in radio related software and make themavailable at very reasonable prices.

If visiting rallies isn't convenient, a good bet is the Public Domain and Shareware Library (PDSL) in Crowborough (Tel: (01892) 663298). They have a very comprehensive range of software available and all the programs are

very well catalogued. If you have a CD-ROM, I

a CD-ROM, 1 can thoroughly recommend the QRZ HAM RADIO CD-ROM. Although it has a strong American bias, it's packed with amateur radio data including, the full FCC

Call Book and thousands of radio related programs.


If you're keen to get on-line and download your own software, you will need to get yourself a decent modem. With most modern programs getting ever larger, it's important to buy the fastest modem you can afford.

You should consider a minimum of 14.4kb/s with 28.8k being the preferred option. Once you have the modem, you can dial-up a number of BBS such as PDSL on (01892) 661149.

If you choose to use the Internet you will need to join-up with an Internet Service Provider (ISP) to provide the necessary access. Once you have this you can scan the world for the latest software!

However, if you want a few pointers to set you off in the right direction, you could start with my Web page:

http://dialspace.pipex.com/mike.ric hards/ Here you'll find links to most of the more popular radio related sites, plus direct links to many of the common programs. PW



Computer programs (left) are available for everything from creating antenna charts to learning Morse.

I hope this has given you a taster as to how you can hookup your computer with your amateur radio station and make the two work together. Of course there are other ways you can use your computer in the radio shack. Don't forget if you want to know more make sure you read 'Bits G Bytes' every month here in Practical Wireless for the latest computing in radio news.



CDROM

Bits & Bytes -The Computer In Your Shack

By Mike Richards G4WNC

Mike Richards G4WHC has news of a new teaching system from Texas Instruments, an introduction to RTTY and details of how to get caught in his 'Web'. I've finally taken advantage of the free Web space offered by my Internet supplier, Pipex. Much promised and now finally here, my new Web pages are now on-line and ready for action.

I've put the pages together as a way of ensuring that those with Internet access can easily get the very latest software and news. Rather than having to search around for useful sites, a visit to my Web page should take you straight to the prime sources of radio information and software.

Updating the site literally takes just a few seconds, so it's easy for me to add new information at any time. As well as containing lots of useful links, I'm adding a new feature where I will publish questions from reader's letters. You then have an opportunity to help with the replies.

Texas Teaching

Now for some news of an interesting winter project for any radio club that's technically inclined. Texas Instruments have been at the forefront of DSP


technology for many years and have just launched a brand new teaching system. The new Texas

package is based on the TMS320C50 DSP chip which features a 40MHz clock rate and 10k words of on-chip RAM. The DSP chip is

Powers of	two	28	2 ⁵	24	23	22	21	20	
decimal ve	eule	64	32	16	8	4	2	1	1
Decimal	65	1	0	0	0	0	0	1	= 64+1
	82	1	0	1	0	0	1	0	= 64+16+2
	22								= 16+4+2
	36								
	29			1					

simple plug-top power unit (supplied) and features two phono jacks for audio input and output plus a 9-way D-connector for the link to a PC. This is basically an updated version of the older TMS320C20 DSP starter kit that has been used for a number of amateur related applications.

The important difference with the new Texas teaching kit is the reference and educational information that comes bundled with the package. The teaching material has been produced as a joint venture between Texas and the University of Hertfordshire and the material has been tested out at several



 universities across Europe. In addition to the starter kit, there's a comprehensive instructors guide and a full set of overhead transparencies. This is supported by a number of software packages

that provide practical demonstrations to back-up the lectures.

Each of the five lecture sessions is designed to last around 50 minutes with another 30 minutes of practical Fig. 1: Decimal-Binary Look-up Table

demonstration - just right for a club night! The lectures appear to start at a suitably basic level with an introduction to DSP followed by a study of sampling and conversion techniques and then moving-on to filtering, Fourier Transforms and finally speech and image processing.

The starter kit itself is well worth further mention as it comes complete with an assembler/debugger and all the necessary connecting leads. Just to wrap-up the whole package there's a CD-ROM Multimedia Reference Guide that contains a huge database of DSP products and useful programs.

The price of the complete teaching package is extremely attractive at around £130. For UK distributors try Arrow-Jermyn on (01234) 270027 or Macro Marketing on (01628) 606000. For Internet based information try the Texas Instruments home site at www.ti.com

Great Circle Maps

A few readers have contacted me to say that they've been unable to locate the Great Circle Maps program from the address I featured a couple of issues ago. Just to clear-up any confusion, here's a location I've double checked. ftp.funet.fi/pub/ham/arrl/bbs/progr ams/gcmwin21.zip

Digital Modes

And now for something completely different! As I think it's about time I put together a few tutorials on the various amateur digital modes. Although not the most common mode, the technology behind RadioTeleTYpe (RTTY) forms a good

MPJ RTTY/CW RECEIVE COMPUTER INTERFACE

Computer interfaces and terminal units are used to enable the user to send and receive RTTY.

1100

supplied ready-assembled on a custom starter kit p.c.b. with all the ancillary electronics to enable it to be used for a wide range of applications. The starter kit is powered by a learning foundation for all the other text based modes, so this is where I'll start.

Let's start at the very beginning with the press of a key on the computer keyboard. Although early RTTY used the electromechanical teleprinter, they're few and far between today. So, I won't look at these unless you write and ask!

Anyway let's look at how pressing a key on one keyboard results in the appropriate letter appearing on the screen of a computer many miles away. As you've probably already gathered, computers can only handle numbers.

So, the first task is to convert the keypress into a number that's exclusive to that particular key. In order to ensure some form of standardisation, most computers use the American Standard Code for Information Interchange or ASCII code for this translation and has been around in the computer world for a very long time.

If you now return to your keyboard, press the letter A and it will be converted to the number 65 by the computer, B is 66 and so on. The other important point about the way in which computers work is their use of the binary numbering system.

If you haven't encountered binary numbering before it can seem rather confusing, but it's really very simple. The binary system is so well matched to computing because it only has two states, on or off which equates to on and off in an electrical circuit.

So how do you convert from decimal to binary? It's extremely simple if you use a simple look-up table. I've show a simple table in Fig. 1.

In Fig. 1 you will see the decimal number to be converted down the lefthand side and what's known as the weighting along the top. The weighting is the value assigned to each BInary digiT (known as a bit).

Using the keypress I described earlier as an example, you will see that the decimal number 65 can be broken-down to 1 x 64 plus I x 1, the final binary number being 1000001. As a simple exercise try filling-in the missing binary numbers in Fig. 1.

Another important point to note about the ASCII code is that it always contains seven digits or bits which gives a maximum of 127 combinations. This is plenty to cover the upper/lower case alphabet plus numbers and punctuation.

However, if we want to send an amateur RTTY signal we need to use, not the ASCII code, but what's known as the International Telegraph Alphabet No 2. (ITA2) This is an older and, more limited code, that uses just 5 bits to represent the required letters, numbers and

punctuation.

One of the prime functions of the RTTY software that you run on the computer is to convert the computer's internal ASCII code into ITA2. Inside the computer this 5 or 7 bit binary number is generated by voltages representing logic 1 or 0 using a separate wire for each bit - this format is known as parallel data.

If you now want to send this number to another computer, you need to find a way to get it out of the computer. The answer is to use what's known as a serial port. This takes the parallel data and concentrates it into one wire by sending one bit at a time.

In order to make some sense of this serial data information, the serial to parallel conversion has to take place at some predetermined rate. You also need to know when one character finishes and the next begins.

This is done by adding an extra, start bit, at the beginning of each character and a stop bit at the end, so wrapping-up each character. So here we are with a nice neat string of data emerging from the computer's serial port, but how can this be transmitted over the ether?

The answer is to convert the digital 1s and 0s into audio tones. These can then be connected to the microphone socket of the transceiver and broadcast in the same way as speech.

The conversion can either be done using what's known as a terminal unit or within the computer itself. This latter option is usually done by programming a timer within the computer to generate the required audio tone.

Terminal units come in various forms, but the conversion from data to tone is usually done by using some form of voltage controlled oscillator. Now that you have your audio signal winging it's way through the ether, the conversion into a stream of text on a computer screen is the exact reverse of what I've just described.

To Recap

Just to recap, the tones are first converted into voltages representing logic 1 and 0. This is then applied to the serial port where it's assembled into parallel data, converted into ASCII and then converted into the appropriate screen character for display. I hope this has helped with a very simplified introduction to RTTY transmission.

Special Offers

Those of you who've ordered recently may well have suffered rather long delays - I'm sorry for that, but recent demand has outstripped my ability to supply. I've therefore been trying to find a better way to handle the reader's offers.

As a result I've managed to secure a very special offer with the **Public Domain and Shareware Library** (**PDSL**). They have put together a library set of all five disks for just £12 all inclusive.

Using PDSL also makes ordering simpler as they accept all the usual credit cards, so you can order by 'phone and don't even have to write a letter. So in future, please direct all requests for this disk set to PDSL Winscombe House, Beacon Road, Crowborough, Sussex TN6 1UL. Tel: (01892) 663298 and request library volume: H008739abcde.

The disk set consists of: **Disk A** - JVFAX 7.0, HAMCOMM 3.1 and WXFAX 3.2; **Disk B** - DSP Starter plus Texas device selection software; **Disk C** - NuMorse 1.3; **Disk D** - UltraPak 4.0; **Disk E** - Mscan 1.3 and 2.0.

I'm still supplying my FactPacks, but am looking at better ways to do this, so watch this space!

Printed Literature;

Beginners Utility Frequency List (Order Code BL) Complex SIgnals Utility Frequency List (Order Code AL) Decode Utility Frequency List (Order Code DL) FactPack 1 Solving Computer Interference Problems (Order Code FP1)

FactPack 2 Decoding Accessories (Order Code FP2) FactPack 3 Starting Utility Decoding (Order Code FP3) FactPack 4 JVFAX and HAMCOMM Primer (Order Code FP4)

FactPack 5 On the Air with JVFAX and HAMCOMM (Order Code FP5)

FactPack 6 Internet Starter (Order Code FP6).

For the printed literature just send a self addressed sticky Jabel plus 50p per item (£1.50 for four, £2.50 for seven and £3.00 for nine).

That's all the computing news I've got for you this month so, until next time 'happy computing' and don't forget to keep your news and views coming to me Mike Richards G4WNC, 'Bits & Bytes', PO Box 1863, Ringwood, Hants BH24 32D. Internet: mike.richards@dial.pipex.com

Computing Technically

By Gerald Stancey G3MCK

Gerald Stancey G3MCK gives you some good advice about using your computer to help with the amateur radio hobby.

Fig. 1:

Length	Attenuation (dB/30m)							
(m)	0.70	1.50	2.00	2.40	3.10			
10	0.23	0.50	0.67	0.80	1.03			
20	0.47	1.00	1.33	1.60	2.07			
30	0.70	1.50	2.00	2.40	3.10			
50	1.17	2.50	3.33	4.00	5.17			
70	1.63	3.50	4.67	5.60	7.23			
90	2.10	4.50	6.00	7.20	9.30			

Fig. 1: A simple table used as an example by Gerald.

Laborious

All the above steps may appear very laborious but they really are necessary if you are to have any confidence in the results which are calculated by your computer. You may believe you are so good that you do not need to waste your time with such trivia.

Your track record may support this approach but have no doubt Murphy will get you in the end and it will be at the most embarrassing time. The adoption of program testing techniques such as those described in this article will reduce the risk of getting egg on your face.

The advent of personal computers has given the average amateur the opportunity to undertake calculations that hitherto would have been beyond his means. It has also meant that the scope for getting things wrong has increased by the same magnitude!

I've written this article to show some of the areas where errors can occur and suggest techniques which will reduce the chance of errors in your computer calculations. The first thing to appreciate is the term GIGO. The term GIGO is an old computer

m) Garbage Out'. In other words, if you put rubbish into a computer you will get rubbish out. It might seem obvious, but errors can occur and they may not be so simple to find. The following list

shows a few of the areas where things can, and often do.

- go wrong:
- errors in your program
- input data which is incorrectinput data which has been
- incorrectly entered
- errors in someone else's program
- errors in the compiler
- errors in the utilities
- errors in the operating system
- hardware errors
- mains supply errors

The only areas over which you have complete control are the first three items so, we will consider these in some detail.

Failure To Obey

Programming errors mainly occur through: failure to obey the rules of the programming language; simple keyboard errors when entering your program into your computer; or faulty logic in the design of your program.

Failure to obey the rules of the language should be detected by the compiler but this cannot be guaranteed. Faulty logic errors are probably going to be un-detectable provided the rules of the language are obeyed.

Input keying errors should be detected by carefully reading the program listing which should always be printed out. However most people are poor proof readers and even getting someone to check it for you is no guarantee that all the errors will be detected. A good example of an error that can easily escape detection is to enter a statment such as 'A=B+C' instead of the correct statement 'A=B-C'. In this case the rules of the language are met, but the program is wrong. The symbols '+' and '-' are also very easily mistaken.

The last six items in the list are areas over which you have very little control. In fact all most people can do is to use hardware and software that is supplied by a reliable manufacturer and hope for the best!

Error Detection

Fortunately there is one technique that will identify most of the errors that may occur irrespective of their source. This technique is called 'testing'. In testing you input data which will give you known answers and check what the computer says against what you know to be correct.

When you have done enough trials and got agreement every time you may then be reasonably confident that your program is doing what you want it to do. Simple and easy isn't it? However, this begs the questions of how do you know the correct answer in the first place and how many tests do you have to do.

Regrettably the only way you can find the correct answer is by hand calculating it. This means using such aids as: mental arithmetic, pencil and paper, tables, slide-rule, pocket calculator, etc. The wise amateur will use the aid which is most appropriate for the job in hand and not be misled by the dictates of fashion.

The amount of testing you need to do depends on the complexity of the calculations which you are computing. It is rare that one hand cranked calculation will be sufficient. This being the case you should really consider whether you should even be using a computer to solve a one-off problem.

However, back to testing, and let's assume that you are going to calculate the results of many variations in input to one formula (this is just the area where the computer is ideal). For simplicity let us now assume you are calculating the effect of varying two quantities and expressing the results in a table.

Your output could look something like **Fig. 1**. This shows the total attenuation of different lengths of coaxial cable which have different attenuations per unit length and has been chosen solely to illustrate the point in a simple fashion.

In this simple case the minimum hand checks would be to calculate the results for the following cells: middle of bottom row, middle of right hand column, bottom right hand corner, and a cell near the centre of the table.

If after you've calculated the various cells out, you get agreement between your hand calculated results and what the computer says you can be reasonably confident that the computer has got it right.

There is however, still one more test to carry out. And that is to simply look at the results table created. Does the table make sense? Consider Fig. 1 again. Common sense tells you that the cell values should show general increase as you go along a row from left to right or down a column.

It is also reasonable in this demonstration to expect the cell in the bottom right corner to hold the largest value. All these things occur so the table 'looks' correct.

If, on 'looking' at the flow of values in the table, you find unexpected variations in the figures, it's essential that you check by hand the suspect cells and the neighbouring cells.

Other Programs

Now let's consider when you are using a program which has been written by someone else. If the program has been supplied by a reputable source it is not unreasonable to expect that it has been professionally written and tested. It may also be completely beyond your ability to do other than take it at face value.

However, it is essential that you thoroughly understand the documentation and know that you are using the program correctly. In other words:

- are you supplying the data it wants - is the data supplied by you within

the range

that the computer and program can handle

- have you correctly keyed in the input data

If the program comes from an unknown source it should definitely be treated with caution until you have validated it to your own satisfaction by subjecting it to a comprehensive testing schedule. Please mention Practical Wireless when replying to advertisements





Listen to Your World!

Subscribe to Monitoring Times and Satellite Times Magazines

Do you own a radio, a shortwave receiver, a scanning receiver, or a ham radio? Then Monitoring Times is your magazine! Each monthly issue of MT offers 20 pages of worldwide, English language, shortwave broadcast schedules; departments on aero, military, government, public safety communications; broadcast band, satellite television, longwave coverage; reviews of new products and radio-related software; technical articles and projects for the hobbyist; feature articles, and much, much more.

If it's on the radio, it's in *Monitoring Times*!

Satellite Times is the world's first and only full-spectrum satellite monitoring magazine, exploring all aspects of satellite communications, including commercial, military, broadcasting, scientific, governmental and personal communications as well as private satellite systems. The satellite industry's most respected experts contribute to every bi-monthly issue of Satellite Times, addressing both amateurs and experts alike.

If it's in orbit, Satellite Times covers it!

MAIL THIS SUBSCRIPTION FORM TO: PW PUBLISHING LTD., FREEPOST, ARROWSMITH CT. STATION APPROACH, BROADSTONE, DORSET BHI8 8PW. SUBSCRIPTION RATES INCLUDE SPEEDY AIR MAIL SERVICE! I YEAR MONITORING TIMES - £38 (12 ISSUES) I YEAR SATELLITE TIMES - £32 (6 ISSUES)
Nаме
Address
Розтсоре
TELEPHONE
I ENCLOSE CHEQUE/PO (PAYABLE TO PW PUBLISHING LTD.) £
Or charge to my Access/Visa Card the amount of ${f \pounds}_{}$
Card#

CREDIT CARD ORDERS TAKEN ON (01202) 659930 FAX ORDERS TAKEN ON (01202) 659950

THRU

TEL

ILA WATCH

VALID FROM

SIGNATURE

PLEASE VISIT OUR NEW SITE ON THE WORLD WIDE WEB: www.grove.net

The Multi-Tra

By Eric Gray G3CPS

Keen h.f. operator Eric Gray G3CPS reviews an interesting antenna. Eric says that the Mydel "will fit in most suburban gardens. It can give good results when up at low heights". I live on an estate at the foot of the South Downs in East Sussex and my back garden is 21m long and 20m wide. My main interests include h.f. DXing and experimenting with antennas. The local authority has allowed me to retain my 6.5m scaffold tubes without any planning permission.

I have a 2-element beam for 14, 21 and 28MHz, a rotary dipole for 18 and 24MHz. Also available are endfed for 1.8MHz and a 41m long doublet. The MyDEL Multi-Trap antenna was used at 6.5m in the centre of my back gardens.

Two Dipoles

The MyDel Multi-Trap antenna consists of two separate dipoles, fed from a common 52Ω coaxial feeder. The shorter dipole, which covers 14, 21 and 28MHz is just over 6m long and the longer dipole for 3.5 and 7MHz is 20m long.

I found that the antenna is well constructed. The wire used is a thick multi-stranded copper type covered with a transparent plastic insulation.

There are two traps encased in aluminium tubing in the h.f. dipole, and two loading coils covered with black plastic in the l.f. dipole. The centrepiece has an integral balun and an SO239 socket for the feeder.

The centrepiece and the antenna's four insulators are made from a blue, high impact plastic. A bracket is supplied for fixing the centrepiece to a 40mm outside diameter mast.

The 3.5 and 7MHz dipole has loops of extra wire on each side of the loading coil. These are for adjustment and small metal clamps for securing them.

On the 14, 21 and 28MHz dipole there's a loop on the far side of each trap, and again, small metal clamps

Manufacturer's Specifications

Impedance Power rating Weight Trap type Overall length Slope of elements v.s.w.r. (max) Adjustments 52Ω 1kW 2.5kg Multi-band 20m 35° 1.4:1 3 bands only



The MyDel antenna (centre) on test. The low visual impact of the antenna is clearly demonstrated by the photograph itself, when compared to the support mast (see text).

for securing them. The photograph, shows the antenna and the parts described before I installed it.

Instructions & Installation

The instruction leaflet supplied with the antenna states that during installation the two longest elements (3.5 and 7MHz) should be deployed in an inverted 'Vee' configuration, at an inclination of about 35°

The two shorter elements (14, 21 and 28MHz) should be, if possible, positioned at 90° relative to the longer elements. The tips of the elements must be supported at least two metres above the ground.

The MyDel Multi-Trap antenna on review was positioned in the centre of my back garden, almost exactly as recommend by the makers. The 3.5 and 7MHz elements were in a straight line from SW to NE and the 14, 21 and 28MHz elements in a straight line from SE to NW.

The centrepiece of the antennawas attached to an insulator and hauled up to 6.5m through a plastic ring attached to an aluminium scaffold tube. It was connected to 34m of 50Ω RG58 cable.

Manufacturer's Specification

The manufacturer's specification sheet claims a maximum v.s.w.r. of 1.4:1. Personally, I think that they should have added 'at resonance' for this condition was not possible on 3.5MHz because of the shortness of the antenna.

After adjustment, better s.w.r.s were obtained at the h.f. 'DX' end of the band. My results are tabulated below and are samples of the many readings I took using the station s.w.r. meter.

Adjusted Antenna

Wishing to work some DX on 3.5MHz, I adjusted the antenna and shortened the length of the wires. I achieved this by turning back and taping the loops at the far ends of the 3.5/7MHz elements next to the insulators.

The adjustments gave me resonance at 3.800MHz. As it happened, it also gave me better results over the whole band - (see **Table 6)**. Note: that to maintain balance, equal adjustments should be made to each side of the antenna.

From the tables, you'll see that on 3.5MHz, without any adjustment, resonance is about the centre of the band. And for an s.w.r. of 2 or less, a bandwidth of about 40kHz is possible.

By shortening the antenna as 1 did, the top 60kHz had an s.w.r. of 2 or less. I'm also sure that by lengthening the antenna by the required amount, a similar result



would be possible for the c.w. end of the band.

Without Adjustment

Without adjustment I found that from 28.20 to 29.00MHz, the s.w.r. is 2:1 or better. But unfortunately, it is higher on the c.w. portion of the band and no adjustment is possible for this band.

On 7, 14 and 21 MHz 1 the whole of each band has an s.w.r. better than 2:1

I found that on the WARC Bands the s.w.r. on 10 and 24MHz exceeded 10:1. But it fell to only 5:1 on 18MHz. I was able to match the antenna on all the WARC bands using my Yaesu FC-102 a.t.u. I also used the antenna quite satisfactorily on 1.8MHz with the feeders strapped.

On The Air

I was pleasantly surprised with the results on the air, the exception being the 3.5MHz band. During the tests I used power levels of 30, 100 and 200W using a TS-830S, an IC-725 and sometimes a TL922 linear.

Brief tests were made with an output power of 400W and the traps and coils were well able to handle this power. No TVI was experienced on any band.

The antenna was used exclusively for five weeks during July and early August, but only during the afternoons and evenings until 2300UTC. Comparisons were made with my other antennas, i.e. a Mosley 2-element beam for 14, 21 and 28MHz, a rotary dipole for 18 and 24MHz, a 41 metre long doublet and a 54m long end-fed. (All the antennas were at the same height as the MyDEL Multi Trap).

Many Europeans were worked on all bands from 1.8 through to 28MHz and the following DX was worked: 3.5MHz VK2XN, 7MHz PY2OU, K1JKS, 4Z4TA, RA9CHL (Asia) and VK5KJC. On 14MHz I worked HL1CG, 7J6AA (Japan) and KH0ES N. Marianas, who came back to my CQ call. On 21MHz I worked CE3LZR and on 10MHz I logged UA9WGU and ZS6QU.

Comparison Reports

I've compiled a comparison of reports received using other antennas: On 1.8MHz the MyDel was two S points down on my 54m long end-fed antenna. And on 3.5MHz it was one or two S points down on my 41m long doublet

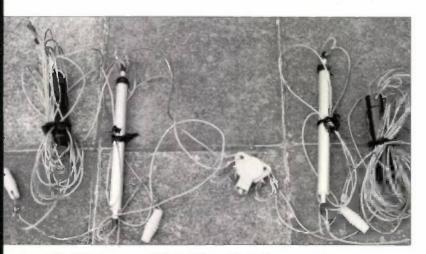
On 7MHz the MyDel was better than with my 41 metre long doublet and my 54m long end fed antenna. On 14, 21 and 28MHz the MyDel was usually one, but sometimes two S points down on my 2-element triband beam.

Reports on the WARC Bands for 18 and 24MHz were similar to those received with my rotary dipole. And on 10MHz reports were similar to those received with my 54 metre long end fed antenna.

Most Gardens

The MyDEL Multi-Trap dipole is a small antenna which will fit into most suburban gardens. It can give good results on all bands 1.8 to 28MHz including the WARC band when up at low heights.

On 7 and 14MHz, even during



The MyDel antenna ready for installation. (See text for comments).



Table 1 -			
The 3.5MHz Band			
3.500	5:1		
3.570	4.2:1		
3.590	3:1		
3.600	2:1		
3.610	1.7:1		
3.620	Unity		
3.630	1.3:1		
3.640	1.8:1		
3.650	2.4:1		
3.680	4.5:1		
3.750	6.8:1		
3.760	8:1		
3.770 to 3	8.800MHz in		
excess of	10:1		

Table 2 -				
The 7MHz Band				
7.000	Unity			
7.020	1:1			
7.050	1.2:1			
7.100	1.3:1			
Table 3	-			
14MHz	Band			
14.00	1.2:1			
1.410	1.3:1			
14.15	1.4:1			
14.18	1.5:1			
14.20	1.6:1			
14.30	2.2:1			

Table 4 -21MHz Band 21.00 1.4:1 21.05 1.2:1 21.20 1.1:1 21.25 0.5:1 21.30 1.1:1 21.35 1.2:1 21.40 1.3:1 Table 5 -The 28MHz Band 28.00 2.75:1 28.10 2.5:1 28.20 2:1 28.30 1.8:1 28.60 1.1:1 28.70 Unity 28.80 1.2:1 28.90 1.5:1 29.00 1.7:1 29.20 2:1 29.50 3.1 29.70 2.6:1 Table 6 -The 3.5MHz Band (with adjustment) 3.500 5:1 3.730 2.8:1 3.740 2:1 3.750 18.1 3.760 1.6:1 3.770 1.4:1 3 780 13.1 3.800 1.2:1

the present sunspot minima, the antenna will provide an occasional DX contact. For local 'natters' on 1.8, 3.5 and 7MHz it's quite adequate. 1'm sure too, that when 21 and 28MHz are open again and the sunspots are to our advantage, it could provide many DX contacts on these bands.

Bearing in mind that my MyDEL Multi-Trap Antenna was only at 6.5m, much better results would be possible if it was higher and in the clear. I am indebted to my friends Bill Staples G0AKY (who took the photographs) and to John Heys G3BDQ for their valuable help.

The MyDEL Multi-Trap Antenna is available from Martin Lynch & Son of 140-142 Northfield Avenue, Ealing, London W13 9SB. Tel: 0181-566 1120 who kindly supplied the antenna for my review. The cost is £69.95 plus £7.50 postage and packing, and in my opinion, represents good value for money. pw

Tips & Tools Workshop Practices



Clive Hardy G4SLU, a busy 'home-brew' enthusiast provides tips and hints based on the workshop practices and techniques he uses when building projects on behalf of PW. As a radio amateur I would put myself in the 'licensed listener' class. I've never had that overwhelming urge to work every country and prefix ever invented, but I do like tinkering about on the bench.

More 'midnight oil' has been burned by me when trying to make some circuit or other work, than when chasing DX. Having the licence gives me the option of trying out the bits and pieces I've built on the air.

Amateur radio is pure hobby to me, so what I've learnt about the workshop is pure trial and error. I hope that what I can pass on from my experience will be useful.

For those who haven't ventured into home-brew yet, you've nothing

to loose but sleep, patience, and sanity! But, the satisfaction derived from completing any project, however simple, is immense. It's the same whether that really simple bit of building is your first, or one hundredth and first.

No one turns into an expert constructor overnight. I'd like to think that I'm reasonably competent now, but some of my early efforts were, to put it mildly, less than mediocre! Many mistakes were due to

lack of knowledge. Doing is learning.

In The Beginning

In the beginning you may ask how do I start? What do I need? Well, my first answer is what you do need is a bit of space to work in. Not a great deal, but don't consider the dining room table if you value domestic harmony!

Most home-brewers work in a space on the workbench that is slightly smaller than whatever the item is they're working on. This is an unwritten rule of technology. I try to break it, but often fail. My own work



area is just about a metre square, on

Good lighting is essential. Even eyes

in perfect working order don't like

illuminated small components close

When it comes to close work, I

haven't tried any of those magnifying

spectacles or similar attachments, but

magnification) jeweller's eyeglass is

small components and soldered joints.

magnifying lights for her craft work.

It's a bit bulky to work around when

Ventilation is also important.

construction, but the fumes are best avoided. I'm moving rapidly to the

idea that my next soldering related

My present soldering iron is a

25W type with a 2.5mm or 3mm bit.

most tasks. Components today seem

It's big enough and hot enough for

pretty robust, and rarely fail due to

the thermal abuse they can receive

set of three popular solder tools. I

find the tool with a hook on one end

the other for clearing holes in p.c.b.s

Talking of soldering irons and other

hot bits brings me to the subject of

the essential tools. Every workbench

needs them, and although you won't

need are tools of the best quality you

Ideally you should have two of

everything. And this is because tools

So, what's in my tool box? Let's

take a look and see: In the ordinary

tool line I have several small

screwdrivers. A flat blade type,

require a vast number what you do

for lifting components, and a point on

A solder sucker is useful, as is a

when being soldered.

to be especially helpful.

Essential Tools

can afford.

hide!

looking through the glass, but the

close-in light is wonderful.

Soldering is an integral part of

purchase will concern fume

extraction

I have found that a X2 (times two

more than adequate for checking

My wife has one of those

being used to look at poorly

the end of the shack bench.

Good Lighting

up

A good soldering iron and stand, such as this Antex 25W model, is a good investment.


> another which is a mains tester, and some cross head drivers. (There are also couple of varieties of cross head screws, and the drivers from hardware stores sometimes need a little filing to re-shape the blade to fit the screws commonly found in radio equipment).

> Returning to files, my pack of 6 small files is of the budget-priced local shop variety. They have lasted well. (Very useful for tidying up soldering, especially the centre pin of a PL259).

For pliers 1 have a box jointed snipe nose pair for most work. 1 also have a nondescript pair of the electrician's variety for brutal jobs.

Incidentally, 'Box joints' remain stable





Sets of highquality pliers, end and side cutters are available from many outlets.

pressure much more so than lap joints, and that keeps the jaws properly positioned in relation to each other. This is even more important with wire cutters. Chopping through coaxial cable doesn't require the best cutters, but for board work I have cutters with small pointed jaws.

The small pliers could double as a heat sink when soldering. Fortunately though most components are pretty robust and can take a fair amount of thermal abuse.

Of the slightly more specialised tools, trimmers are important. Take my advice, it will cost far more in aggravation alone to repair the damage done to coil cores with screwdrivers, than the cost of these



A small number of good quality tools, perhaps in a purpose built case, as in this 'Student' Tool Kit' from Maplin Electronics, can provide most of your needs. tools. Non metallic ones are essential for adjusting variable inductors.

In the non essential category (but still very useful) is a 'pearl catcher for fishing (forgive the deliberate pun!) out dropped components from the depths of equipment.

Searching through the tool box I find that there's a reamer, a short imperial or metric steel rule and a small craft knife. There' also a 'Junior' hacksaw blade, the odd Allen key. and a set of BNC spanners completes my tool collection.

It may seem a small quantity of tools, but I've found that's about all I need. However, with so few tools it's worth spending the money for good quality. (All the tools I use are available mail order from the usual suppliers).

The Multimeter

It's perhaps restating the obvious, but if ever one item of equipment is essential, it's the multimeter. And both analogue and digital have their uses!

When making adjustments changing voltages are easier to see with the moving needle of an analogue meter. On the other hand digital meters have a much higher input impedance, so they don't affect the circuit under test as much as analogue meters.

Digital meters also have extra functions, depending on the price of course! But my advice is that you avoid those really cheap small analogue meters with an input resistance of $1 k\Omega/volt$.

A dummy load is useful, and was one of the first items from a PWdesign that I built. Combined with a 1N1418 diode and a multimeter and 'hey presto' you have an r.f. power meter.

An s.w.r. bridge is a standard item of test gear. It's also basic enough to attempt as a first kit if you're looking for something to build.

Once I had started to build radios using free running oscillators a frequency counter became necessary. Although a general coverage receiver can be used to monitor a signal, provided you've got a good idea where to listen in the first place. For a more detailed look at test equipment try my article 'From Multimeter to Oscilloscope', PW October 1994.

Trying A Kit

For anyone with an inkling of a leaning towards a bit of construction I would suggest trying a kit first. And although some are definitely for the experienced builder. There are plenty of easier ones to choose from.

Kanga Kits produce quite a few simple kits, many being QRP

'classics' (see their advert on the 'Your Local Dealers' page at the back of this issue). However, QRP does mean an emphasis on c.w.

For someone like me who only took the Morse test to gain access to all the amateur bands, voice communication is to be preferred. With that in mind, the developing range of 'Somerset' kits by **Walford Electronics** (address at end of article) is very welcome, particularly the recent ones which appear to be aimed at the novice end of the kit market.

Howes Communication kits are known for good instructions, and nice boxes. (See the Howes Communications Advert in this issue).

But for a bit of freelance building I have to recommend joining the G-QRP club for its quarterly magazine, *Sprat.* This (subscription only) magazine has lots of circuit ideas.

Printed Circuit Boards

For one-off home-brew projects and experimenting, the island technique for making printed circuit boards (p.c.b.s) is good. Strips of p.c.b. material about 3mm wide are cut into short lengths to make the islands. The hardest part is cutting the strips!

Your planned layout can follow the circuit diagram to a greater or lesser extent. Because all the connections are on the same side of the board as the components, testing and checking is a lot easier.

The islands can be soldered to the board or stuck with 'super glue'. Glueing may seem easier, but be careful if using 'Super glue' to attach the islands. When soldering to the islands the fumes given off by hot super glue are pretty unpleasant.

Etching your own p.c.b.s brings its own satisfaction, and the results are very neat, but scope for subsequent modification is limited. Also, ferric chloride, used for the etching, is not indoor friendly. Editorial note: Ferric chloride is a dangerous chemical. You should follow the instructions carefully, protecting eyes and hands when using it. Take care and be safe!

On a few occasions I have cut the copper from between the tracks with the tip of a small drill bit, using a 12V drill. It works, but the bits don't last long!

Finally, I should mention 'stripboard'. I have never got on well with this (Veroboard), and I think it's best avoided for r.f. work anyway as it has too much stray capacitance between the tracks.

Helping Hands

For small p.c.b.s a 'helping hands' device will hold the job steady. When

writing this I was in the throes of building a 50MHz transceiver on a single 150 x 150nm board. I was greatly helped by a 'third hand' in the form of a proper p.c.b. holder.

The third hand was a gift from Ted G3BKN. Like many tools, I can't work out how I managed without one before. Thank you Ted! Still in the holding department, on my bench I have fitted one of those little blue vices that are available at every market and cost about £1.50. Bought as a novelty, it is actually very good.

Organise Yourself

When the enthusiasm to solder a few bits together begins to stir, it helps to organise yourself and place the required components readily to hand. Otherwise the enthusiasm might wane before the soldering iron gets plugged in!

Some people suggest, to save money, using bits removed from old equipment. This needs time to sort them out, and somehow they are never the types you subsequently want. (So much better to know for certain you have the necessary components).

I think the best way to start a serious component collection is to buy those bargain packs containing hundreds of resistors or capacitors. At the same time I suggest you get some multi strand hook up wire in four or five colours.

For the rest of the shopping get some ideas by doing some armchair construction. Look at construction articles in books or magazines. See what components are commonly used.

It is likely to be small signal transistors, diodes, and trimmer capacitors. Light


entitting diodes have high play value! Nowadays I tend to buy twice the

components I need for a project. Firstly because I'm sure that I'll break some of them during construction. Buying the extra of course ensures that nothing gets broken. Secondly it means my junk box continues to be replenished.

PW

I hope my thoughts have been of some help. Now that the long evenings are here it's time to warm up the soldering iron and get busy!





'Helping Hand' units such as this are extremely useful.

Soldering Success Isn't a Secret!

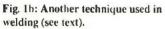
By Paul Essery GW3KFE

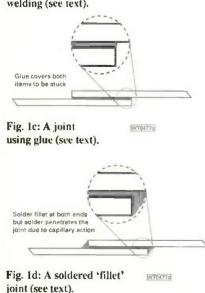
Paul Essery GW3KFE casts his very experienced eye and years of practical work onto soldering techniques. And as we all know...you either get it right or very wrong! Soldering success is not a secret...and by the time you've read this article I hope you'll agree! And if you start by looking at Fig. 1, you'll see that you can weld, as in Fig. 1a. and 1b., or glue, as in Fig. 1c, or solder as in Fig. 1d, two pieces of metal together.

Welding joins by melting some of the 'parent' metal. With glue, it's smeared on the surfaces, brought together and left for 'setting'. (Glue 'grips' the surfaces, so these are 'roughed up').

With soldering (or brazing which is the same in effect), the workpiece is heated together with an alloy (solder). At the right temperature the solder then runs and can fill a gap of between two to six thousandth of an inch by capillary action. It can also 'wick' upwards for as much as 50mm.

The weld material is oll in the two fillers Fig. 1a: Welding a joint (see text). Single fillet flowing along the butt join formed from the bevelled odges of the two pleces Statements WT04779





In each of the cases I've mentioned you should notice that a good joint presupposes **chemical cleanliness**. (Very important!).

Solder Mixture

Solder is an alloy made up of a mixture of tin and lead. Lead melts at 327°C. tin at 232°C. The mixture (in all but one of the possible proportions between 18 and 98% tin). the alloy begins to melt at 183°C. Between 183° and the temperature of complete melting, a 'pasty' phase called 'liquation' is seen. The

temperature at which melting starts is called the 'solidus', and melting is complete at the 'liquidus'. (Liquation is a damned nuisance to us, but it helps the plumber or car body repairer!).

The one proportion that shows no liquation is 61.9% tin 38.1% lead. Its melting point is at precisely 183°C. - the 'eutectic' alloy.

Liquation Nuisance?

So, why is 'liquation a nuisance? To discover the answer, start by considering Fig. 2 and imagine the iron is controlled at 250°C and a chemically 'clean' workpiece is used.

The temperature gradient is as illustrated in Fig. 2. I've applied the solder in the proper place as shown. Only the 'eutectic' mixture has penetrated, leaving the rest in the 'fillet' the joint is mostly lead, and weaker than it should be. Hence: for a good joint everything must be heated above the liquidus.

Now let's look at a nicely tinned soldering iron in **Fig. 3**. At the top there's solder, at bottom the copper of the iron. Between, there are two layers of copper/tin alloy, tin-rich at the top, copper-rich below. (The copper comes from the slow erosion of your iron's bit so you must file it back to shape occasionally).

The bond between top and bottom layers in Fig. 3 is metallurgical and quite strong. Incidentally, the hollow in an unfiled iron can have edges sharp enough to cut the tracks in printed circuit boards (p.c.b.s).

The effect shown in Fig. 3 will also occur to a degree with a copper wire wrapped round a tag. If the wire is properly wrapped round the tag, capillary action occurs and fills the tiny gap.

Slag Result

Now it's time to look at slag, the result of heat, decomposing flux, dirt or impurities. Begin by imagining a bead of slag in Fig. 2.

The capillary action **must be** strong enough to drive the slag right through the joint and out. Slag **must** also escape; if it's trapped in the joint it prevents adhesion there and is probably also corrosive.

Flux is used to ensure chemically

clean surfaces so the alloying actions of Fig. 3 can take place. It also enables capillary action to occur, filling the joint with solder and driving out slag. (In doing its job, flux turns into slag). Note: anything trapped in the joint is invisible and unreachable; hence the need for solder flow to force flux and slag out.

At room temperature soft solder strength is about a tenth that of hard ('silver') solder. At 100°C soft solder is a quarter of its room-temperature strength. At 170°C it's a mere tenth. (Not very strong!). High Melting Point (HMP) solder is stronger at higher temperatures.

Honest Joint

Let's be honest...everyone makes the odd bad joint! See Fig. 4a. And to help you remember here's a little mnemonic: Beady Joints are Bad.

To help you recognise a good joint: see Fig. 4b. Here the solder has 'melded' in to the copper at the edges. Any joint deviating from the Fig. 4b standard towards Fig. 4a is to be regarded as suspect.

To achieve a good joint cleanliness, flux, solder and heat are needed. Remember Fig. 2! It argues a need for a temperature controlled 'watty' (powerful) iron.

I use a 60W Weller soldering iron for most work and change the bit to change the temperature. The 15W jobs cause more dry joints than you need!

Additionally, the work heats slowly and p.c.b. tracks are liable to lift, so I prefer a tiny bit in the Weller iron. Don't forget also, that heat transfer from iron to work is maximised if your iron has liquid solder floating on it.

Occasionally you'll form a 'solder bridge'. When this happens I use a solder-sucker for preference. A few strands of tinned wire can also be used as a wick to mop up (using capillary action).

Some Pitfalls

Now I'll move on to discuss some of the pitfalls. And to start off...that bit of emery cloth on your work-bench is surely oily!

The emery cloth may also leave particles of abrasive embedded in the job to cause a total refusal to 'take'. If you must abrade use pumice powder in water, or 'wet-and-dry^{*} cloth used wet.

Some solder tags look mucky but 'take' easily. Take note of what you see, so you recognise next time! If it plays up, give it a good clean and try again. With both wire and tag pretinned, the iron's heat will make the solder flash round and almost guarantee a good joint.

Flux-Cored Solder

If possible used a flux-cored solder, 60/40 tin/lead to British Standard (BS), I like to use solder about 20s.w.g.

My advice is that you buy a reel of solder. Those little cards in d.i.y. shops are very expensive.

After tinning, put a drop of solder on the iron, then take it to the job: placing the iron one side and cored solder on the other. (This bit of hot solder increases the heating effect and puts flux in the right place).

The flux in the grades I've specified can actually protect the joint. Similar fluxes in paste form are to DTD 599A or BS. If all else fails, you might try tallow, or go into the woods and get some resin in a tin.

Active Fluxes

Active fluxes contain water and are corrosive. The iron boils the water, they spatter, and you get holes in your shirt. If you get a drop in your eye, wash out with lots of water, and straight to the 'casualty' hospital. (I've not needed to use 'killed spirits' active flux since 1943).

To clean, after using an active flux, first try warm turpentine. If that fails, warm vinegar followed by a good scrub in hot water with some Stergene or similar. The vinegar makes the slaggy residues watersoluble. However, with **adequate** pre-cleaning you don't need active flux.

Static Precautions

3

There are still a few CMOS devices that require static precautions. First, check the continuity fromearth from mains plug to tip of bit, rectify as necessary. Repeat at every switchon.

Secondly, work on an earthed brass sheet and keep a part of your hands touching the sheet. Thirdly sit still...wriggling on your chair charges you up!

Third Hand

A 'Third Hand' is useful. My cheap version is shown in **Fig. 5**. I clamp the thing in the vice, then grip wire in one peg, small connector in the other. It leaves two hands for the soldering operation. The same device will hold complete p.c.b.s for soldering or inspection.

If you try to hold a wire on to a tag with one hand and the iron with the other, your hand will shake and you will produce 100% 'cold' joints. It's best to use some form of clamp.

Special Solders

Special solder, such as HMP, to 95A in the British Standard is far stronger than ordinary stuff at 100°C. But not much better at room temperature.

The HMP can be used to avoid the job coming apart if you start with it and then use 60/40 for the final work. On the low temperature side, 'Woods Metal' melts at 71°C. (Most low temperature formulas use Cadmium).

'Silver Solder' is much stronger but needs far more heat. Some formulas contain Cadmium and require special fluxes. You can soft solder over silver solder, but you can't silver solder over soft. There are several grades with different melting temperatures.

Health & Safety

A soldering Iron is hot and I'm offering a little health and safety advice. 'Park' it in a suitable stand that won't tip over.

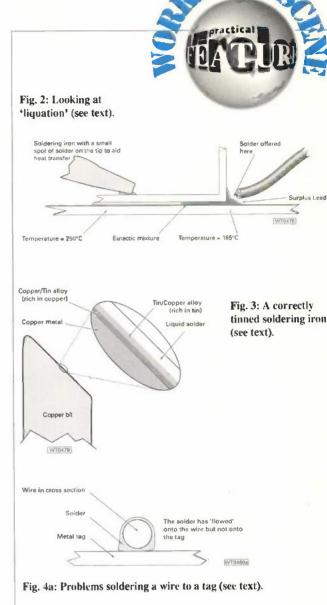
Keep wires away from the hot tip of a parked iron. If you use a handy gas-fired iron (for example on National Field Day), you also need to be sure where the flame is going when you put it down.

Cadmium (already mentioned) is a known hazard and recent research indicates there may be respiratory problems even from resin core or paste fumes. For both, the answer is ventilation improvement. I have a 'Muffin' fan from a club junk sale sucking the fumes away.

Finally, when you finished the job, inspect every soldered joint. You might even find a wrong component! Any deviation from Fig. 4b in the direction of Fig. 4a or even any doubt, then remake (re-flow) the offending joint

PW

I've tried to explain the mechanics of soldering and how we make 'cold' or 'dry' joints. I hope you find it a help, because making a good solder joint needn't be a secret!



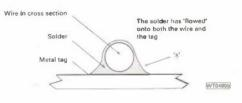


Fig. 4b: A good joint (see text),

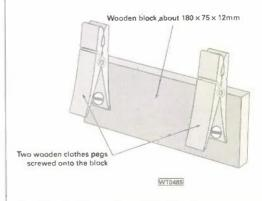


Fig. 5: Robbed from the washing line...Paul GW3KFE's 'third hand' (see text).

Practical Wireless, December 1996

COL 170	OM Gol	or (EL dhawk 181-743	EC	RON	ICS) don V	LIMIT V12 81	ED HJ
• OVER	_	ION VALVES					
-	£p	ION VALVES	£р	JCA. I LEA		FOR A QU	
+ E180F	3.80	EL84 MUL	10.60	UBF89	£ p 1.55	6BS7	£ p * 5.60 •
EAF42	1.50	EL84W	6.00	UBL1	4.80	6BW6	6.25
en la	5.80	EL.86	3.80	UCH21	5.20	6BW7	1.55
* EBL21	4.80	EL95	1.85	UCH81	1.20	6BZ6	3.60 *
 ECC81 	2.50	EL360	7.60	UCL82	1.65	6C4	1.65 •
ECC81 ECC82 ECC83 ECC83 MUL	2.90	EL503	38.50	UF41	3.25	6CD6GA	4.80 .
ECC83	3.90	EL821	7.65	UF42	1.50	6CH6	3.50
ECC83 MUL		EM34	12.50	UF89	1.90	6CX8	4.70 *
ECC83 MUL ECC91 ECF80 ECH35 ECH42 ECH81 ECL80 EF37	2.25	EM81	2.60	UL41	14.10	6F6	4.95 •
ECHOL ECHOL	1.00	EM91	3.60	UL84	1.55	6GF7A	4.10 .
* ECH35	2.60	EZ80	2.20	UM84	1.35	6K7	2.25
EC192	1.20	EZ81 GZ33	2.85	UY41	3.60	6L6GT/C	2.95
ECTION	1.00	GZ345	6.00	UY85 VU39	1.55	6L6	7.50 +
EF37	3.45	GZ34 MUL	17.65	Z759	4.50	6V6GT	5.10
EC27A MUL	5.60	GZ37	4.70	2C51	4.50	6X4 6X5GT	3.55
EF41	3.30	GZ37 MUL	8.25	2K25	29.35	724	2.50
EF50	1.90	KT66 RUS	9.00	5R4GY	6.80	12AT7	2.50
	2.35	KT88	20.95	5U4G	5.80	12AU7	2.90
FERA	5.10	MU14	3.50	5Y3	3.55	12AU7	7.05
EF86 MUL		N78	10.10	6AH6	1.95	12E1	18.00
• EF89	1.60	QQV03-6	12.00	6AK5	1.45	12H6	4.70 +
EF91	1.55	QQV03-10	7.65	6AL5	1.00	12HG7	7.70
EF95	1.45	QQV03-20A		6AM6	1.65	13CW4	32.90
EL.32	1.45	QQV06-40A		6AM8A	4.10	813	29.15
EL34S	6.25	QY4-250	103.85	6AT6	1.95	5744WB	8.70 +
EL34B	7.20	SP61	3.25	6AU5GT	5.20	5763	8.85
EL36	3.50	TD03-10	33.50	6AU6	1.80	5963/ECC8	32 4.00
EL41	4.75	U19	12.20	6BJ8	4.10	6115A	299.95
EL84	2.50	UBC41	3.80	6BR7	4.90		299.95
VALVE	S W	ANTED -	- NE	W & B(OXED		-
	_	£4					+ 100 ····
KT66 - GEC KT88 - GEC		£4	0 each	4212E-9	TC LIK	£1 .£1	50 coch
EL34 - Mullar	d	£1	5 each	PX25 - G	ho chanod	£1	100 anch
EL37 - Mullar	d	.Ē1	2 each	PX4 - Glob	e shaned	6	60 each
DA30 - GEC		£8	0 each	ECC83/E	F86	£3	.50 each
		£1		V503		£1	100 each
		none or Fax		offers. Ple	ase quote	ref PW	
P&P · Ord	ers up	to £3 @ £1.9	5. £5 @	£2.25, £1	5 @ £2.5	0. £20 @ £	3.35.
Over	£20 @	£4.55. Over	2Kg at	cost. VAT	included i	n all prices.	
		Places das	100 000	the hillion as	a dama ha		*
to to to to	then	handhand	a da da	No alla alla	9 9 9		



PW PCB SERVICE

PRACTICAL WIRELESS PCB SERVICE

Printed Circuit Boards for *Practical Wireless* constructional projects are available from the Practical Wireless PCB Service.

The boards are made in 1.5mm glass-fibre and are fully tinned and drilled.

When ordering PCB's please state the article title, magazine cover date and the board number.

Mark your envelope **Practical Wireless PCB Service.**

Cheques to be crossed and made payable to: **Badger Boards.**

Please print your full name and address in block capitals and do not enclose any other *Practical Wireless* correspondence with your order.

Please allow 28 days for delivery,

Send orders and remittances to: Badger Boards, 87 Blackberry Lane, Four Oaks, Sutton Coldfield B74 4JF, Tel: 0956 374918

J. BIRKETT

SUPPLIERS OF ELECTRONIC COMPONENTS R.F. POWER TRANSISTORS THA15, 150 watt, 50 volt 30MHz @ £10, TH430, 250 watt, 50 volt, 30MHz @ £12.50, BLY89A @ £8.95, 2 for £16, UHF BLY53A 7 watt @ £7.



AMIDON IRON DUST RINGS T50-26 @ 8 for £1, T80-26 @ 5 for £1, T106-53 @ 50 p, T130-52 @ 50 p, T130-16T3 @ 85 p, T141-603 @ 85 p, T152-52 @ 80 p, T200-40 @ £1.30, T300-40 @ £1.50. EX-MOD TELESCOPIC AERIALS 6% closed 48% open @ £1, 72MHz Rubber Duck @ £1.

AIR SPACED VARIABLE CAPACITORS 10+10+20pF @ £2.50, 15+15pF @ £3.50, 100+200pF @ £3.50, 200+300pF @ £3.50, 340+340pF @ £3.50, 365+365pF @ £4.95, 250+250+20+20+20pF @ £3.50, 500+500pF @ £4.95, 365+365+365pF @ £4.95, C804 types 10pF, 25pF, 50pF, 100pF @ £3.50 each. FETS 2N3819 @ 35p, J304 @ 25p, J230 @ 20p, MPF 102 @ 45p, LOW NDISE UHF J309 @ 55p, BF244 @ 40p, 2N4863A @ 45p, 2N5486 @ 35p, BFW11 @ 30p, BFW12 @ 30p. CERAMIC DISC CAPACITORS 1kV wkg, 3.9, 4.7, 6.8, 9.1, 12, 15, 22, 27, 33, 39, 47, 82, 100, 120pF

CERAMIC DISC CAPACITORS 187 wkg, 3.9, 4.7, 6.8, 9.1, 12, 15, 22, 27, 33, 39, 47, 82, 100, 120pl 1kV wkg, All at 15p each. EXMOD TRANSFEIVER WHE 1995 21 values 10 excitate divergences to @ COURED FREE

EX-MOD TRANSCEIVER VHF 1985, 21 valves, 10 crystals, dynamotor etc., @ £30 (P&P £8.50). EX-MOD UHF TRANSCEIVER 18 valves, dynamotor, etc., @ £18 (P&P £5). R.F. POWER FETS MRF136, 15 watt, 2 to 400MHz 24 volt @ £7, £14 matched pair, BLF244 @ £7 each.

ACCESS, SWITCH and BARCLAYCARD accepted. P&P £1 under £10. Over Free, unless otherwise stated. C.M. HOWES KITS. Available by post and for callers.



Plugging Coils

ROBBC .

By Ray Loveland G2ARU

Ray Loveland G2ARU offers some advice on making plug-in coils. He also describes how to measure their coverage before fitting them in place. I needed some plug-in coils for a piece of test gear, and a search of various catalogues failed to produce anything suitable. So, I decided to make them up and this is how they were constructed.

I began looking for a suitable base and experimented with the solid plastic pin protectors found on exgovernment valves. They're moulded in plastic and available in both B7G and B9A sizes.

The pin holes are already drilled in




Fig. 1: Coils in various stages of construction.

the base but to hold the coil support rod a 6mm hole should be drilled in the base. The support rod can be of almost any plastic material, but I've found that Perspex rod isn't suitable.

Whichever type of rod you use, it should be cut to length, drilled and tapped at both ends. Alternatively, self-tapping screws can be used, but you need to drill exactly the right sized hole, otherwise the rod will split when the screw is tightened.

Suitable Former

By fitting a piece of 6mm plastic rod vertically at the centre of the base and using short pieces of tinned copper wire for the pins, a suitable former

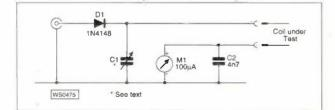


Fig. 2: A simply made checking meter allows coils to be checked and calibrated before fitting and fixing the cover in place (see text).

Practical Wireless, December 1996

can be made.

For the pins, I used lengths of tinned copper wire. I've found that 1mm (about 20s.w.g.) wire is a loose push fit into the holes in the base, but 1 prefer to use 18s.w.g. wire. The wire should be stretched by pulling until the wire is felt to 'give' slightly. This straightens the wire perfectly. Next, cut the wire into suitable lengths and insert them in the base.

Heat each 'pin' with the soldering iron and allow solder to run into the recesses on both sides of the base. This locks the pins in position. Once the coil and its supporting rod are fitted to the base, connect the wire ends to the pins. A coil at various stages of construction may be seen in Fig. 1.

You can either wind the coil before, or after fitting the rod to the base. After sealing the winding as a protective cover for the coil I used the plastic sleeve from a discarded fluorescent lamp starter. The cover may be wrenched 'carefully' from its base and then a hole drilled top centre.

In order to give a close fit for the cover, a plastic sleeve may be needed between the base and the cover itself. I found a piece of neoprene tubing just the right size in the junk box.

At higher h.f. and lower v.h.f. ranges when smaller inductances are needed a support rod may not be needed. And for the lower h.f. ranges, when inductance values need to be greater, the coil can be wound on the outside of the cover.

An alternative base can be made using B7G or B9A plugs often to be found at rallies. These plugs can be fitted with the coil former as described above as they already have a central hole.

Party Popper

Not being a party person I wasn't familiar with 'Party Poppers'. But when introduced to them recently, I immediately saw their potential as plug-in coil formers.

I used them in a similar way as already described. But as the base of the party popper has a rather large diameter the pin protectors base cannot be used in the same way.

You'll need a base plate, about 23mm diameter, cut from some insulating material to fix the pin protector to. The top section of the popper has an internal diameter to provide excellent anchorage for the coil support rod.

To strengthen the body of the popper I used a starter lamp cover pushed into it. You may need a couple of turns of tape to give a tight fit in the popper. My plug-in coils, made in the way described, have proved to be excellent in use. They are robust and will easily withstand the handling that inevitably occurs with plug-in coils.

Repeatable Coils

Making repeatable coils for a project is often very much of a hit-or-miss affair. Making it, putting it into the circuit and subsequently trying to remove or add turns is a process familiar to us all.

What is needed is to be able to check the coil before it's fitted and fixed on the former. And in the dim and distant past I'd seen a circuit, using a signal generator, a diode, a calibrated capacitor and a meter for checking coils.

I tried several arrangements and finally settled on the circuit shown in Fig. 2. For some signal generators a ImA meter will be adequate but a 250 or 100μ A unit may be better.

A unit I made up for the higher h.f. and low v.h.f. ranges has a 50pF variable capacitor and a 100μ A meter, but a more general unit has a 500pF capacitor.

If a separate panel meter isn't available, leads can be brought for a multi-range test meter to be used. Any signal diode is suitable.

The signal generator should be set for maximum output. As the circuit is bought into resonance it presents a much higher impedance and the current reading will drop with a sharp dip.

I have made many coils using this device and generally they prove to be correctly wound. It's much easier to alter the turns at this stage.

Tuning Range

The device described doesn't of course measure the inductance of the coil directly but can show the tuning range of the coil (this is after all you really needs to know). You could readily calculate the actual inductance from the resonant frequency using the normal formula or from data charts.

To calculate the inductance the variable capacitor needs to be calibrated (this should be done with a bridge if one is available). You could also use the substitution method using close tolerance silver mica capacitors.

I have found this device of great help in making my coils. I wonder how I ever managed without it! Gerald Stancey G3MCK shows how easy it is to use the fearsome looking Smith Chart. He says that anyone with an interest in antennas should have one in their tool-kit.

suspect that the majority of radio amateurs on coming across the Smith Chart have hurriedly turned the page and found something else to read. This is a pity because the Smith Chart is very easy to use and is a powerful tool for solving transmission line problems.

In this article I'll explain the basic use of the chart. For simplicity I'll assume that the transmission lines are loss-less, a reasonable assumption which makes the introduction to the Smith Chart much

easier.

Later you can expand your knowledge of the Smith Chart to use it in more complex situations, including



Impedance Variation

line

helpful.

Let's have a look at the variation of impedance

terminated with a 17Ω resistance the line will

50/17 = 2.94). The graphs of Fig. 2 show how

of the impedance vary along the length of the

the resistive (R) and reactive (±jX) components

This pattern of the variation of impedance

repeats itself every half wavelength along the

operating at an s.w.r. of 3:1 this chart is most

Let's look at how we can use the chart by

considering a line 0.4λ long terminated in a

resistive load of 17Ω . The impedance at the

input end of the line, is shown by the graph to

be 24 Ω resistive in series with 30 Ω capacitive

Similarly if the line was 0.8\long you

reactance, or (24-j30)Ω.

line. So, if you are dealing with a 50 Ω line

operate at an s.w.r. of 3:1 (well nearly 3:1 as

on a mis-matched line. If a 50 Ω line is

when it's essential to allow for line losses.

The prime use of the Smith Chart is to estimate the input impedance at the end of a mis-matched transmission line. However, to do this accurately you need other information. You need to know the characteristic impedance of the line, its length, its velocity factor and the impedance of the load with which it's terminated, see Fig. 1.

You could ask "why not use an impedancebridge and measure it"? Firstly, not everyone

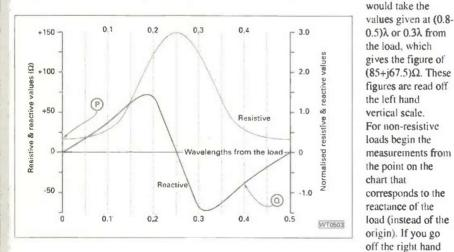


Fig. 2: The graph of the impedance variations along a line for an s.w.r. of 3:1. When no line loss is assumed, the pattern is repeated every half wavelength.

has an impedance bridge. And secondly even if you have a bridge, there are few bridges that work effectively on open wire lines.

And thirdly not only does the Smith Chart allows you to calculate the feedpoint input impedance. It also gives you a visual representation of how the impedance varies along the line. impedance that is operating at an s.w.r. of 3:1. This 'trick' is done by proportioning all the values. For example if the impedance of the line is 600Ω , then all you need to do is recalibrate the chart by multiplying all the left hand scale values by 12 (ie. 600/50).

side of the chart.

hefore

then wrap round as

The simple chart

can also be used for

a line of any

characteristic

In fact if we calculate (and calibrate) the resistance and reactance scales in terms of a

Fig. 1: The basic problem is to calculate the s.w.r. on the line, the impedance seen at the input when the line is terminated with other than the characteristic impedance.

11121

line of 1Ω characteristic impedance. Then all

real values. So 50Ω equates to 1.0 and 17Ω

is often used in engineering to make sets of

tables and graphs of universal applicability.

The right hand scale of Fig. 2 is normalised in

Unfortunately if you want to work with a

impedance as a multiplier (or divider) to get the

The technique is known as normalising and

we have to do is use the line's actual

becomes $17/50 = 0.34\Omega$, and so on.

this way.

line operating at any other s.w.r. you will need another chart. The graph of Fig. 2 is specially calculated and drawn for an s.w.r. of 3:1. for another s.w.r. value another chart would have to be generated.

Problems Solved

Happily with the Smith Chart your problems. (of creating a new graph for each vs.w.r. value) are solved. This drawback of multiple charts was solved by using some clever maths, about which we need to know nothing.

Because the Smith chart is circular, it makes going off the scale at the right-hand end much easier to handle. And it's usually normalised to a line impedance of 1Ω .

A simplified diagram of the Smith Chart is shown **Fig. 3**. Round the perimeter is a scale calibrated in wavelengths; this is just the same as the x-axis in Fig. 2. The circles (tangential at B to the line F-G) carry the resistive values and the curves marked 'L' and 'C' carry the reactive values. The lines labelled L represent inductive reactance and the C lines being capacitive reactance.

Purely resistive impedances lie on the line BOA. Any impedance which is represented by a point to the right of the line BOA contains inductive reactance. Similarly, any impedance which is represented to the left of the line BOA contains capacitive reactance.

For example, point P on Fig. 3 shows where a normalised impedance of $(1+j0.5)\Omega$ appears on the chart. Of course in a 50 Ω system this would represent an impedance of $(50+j25)\Omega$.

Now we know the basic chart scales let's see how an s.w.r. of 3:1 is portrayed. It's too simple



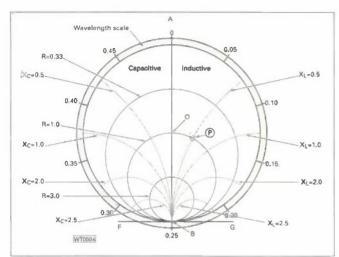


Fig. 3: The basic, simplified curves of the Smith Chart. See the text for an explanation.

to be true! You just draw a circle, centred on O, that passes through the value 3 on OB, see Fig. 4. This chart is now the direct equivalent to the graph Fig. 2.

Let's now transfer some values to the chart. Point P is the load which has a normalised value of 0.33 (17 Ω) and is purely resistive. The point Q represents (23-j30) Ω normalised to (0.47-j0.6).

Extend the line OP to the outer (wavelength)

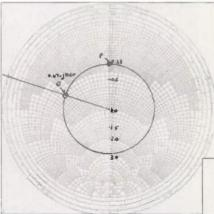


Fig. 4: A 'real' Smith Chart with the s.w.r. circle of 3:1 drawn on it.

Fig. 5: See the text for the explanation of this Smith Chart solution.

scale and step round, from this point, in a clockwise direction 0.4λ . The line from this new point to the centre of the chart (O) passes through Q on the s.w.r. circle. This point Q on the s.w.r. circle is the equivalent of Q on Fig. 2.

A Worked Example

Let's do a worked example that brings all these ideas together. Consider a 60m long,

 50Ω line that has a velocity factor of 0.66, being used at 3.515MHz feeding a load which is 25Ω resistive in series with 50Ω inductive. What is the s.w.r. on the line, and the line input impedance?

Step 1

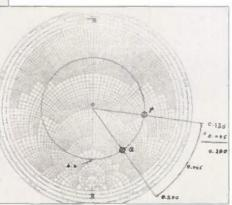
Normalise the load by dividing by 50, so the load becomes 0.5+j1.0. Plot this point on the Smith Chart as point P in Fig. 5. Step 2

Draw a circle centred on O which passes through point P. This circle passes through the line OB at 4.4. So the s.w.r. is 4.4.

Step 3

Find the electrical length of the line. At 3.515MHz one wavelength is 300/3.5 = 85.35m Therefore 60m is 60/85.35 = 0.703 wavelengths. Allowing for the velocity factor: 0.703/.66 = 1.065 wavelengths. Step 4

Extend the line OP to the wavelength scale. Then and move round in a clockwise direction 0.065 wavelengths. This brings us to 0.20 which we join to the centre (O) by a straight line. In fact we go round the chart two and bit times as the line is 1.065 wavelengths long. Where this line intersects the s.w.r. circle (Q) read the normalised



impedance $(1.65+j1.9)\Omega$. Multiplying this value by 50 gives the actual impedance $(82.5+j95)\Omega$. The input impedance of the line is therefore 82.5Ω resistive in series with 95 Ω inductive reactance.

Easy isn't it? Try it yourself but change the operating frequency to 3.8MHz. You will see that the s.w.r. remains unchanged but you get a different value for the input impedance. That's all there is to using the Smith Chart in its basic mode and for many amateurs this is all you will ever need to know.

Next time I'm in the 'Antenna Workshop' I'll show how the Smith Chart can be used to help you to design an antenna tuning unit.

PW

Smith Chart paper can still be bought from good stationers or artist's suppliers but they may have to order it specially. It is not in the general catalogue of the Chartwell range of graph papers so you will have to quote reference number C7510.

It's also available from the ARRL and the RSGB are considering stocking it. Finally it is permissible to photocopy a blank chart from a suitable text book for your own use.

Reactance

An impedance consists of a resistive component and a reactive component. The reactive component may be either inductive or capacitive. The term j is a short hand way of referring to a reactive component.

If the reactance is inductive the term is shown as +j and if it is capacitive it is shown as -j. The term j has a mathematical significance but it is not necessary to know what it is to use the Smith Chart.

Velocity Factor

A radio wave travels more slowly down a transmission line than it does in free space. The ratio of the velocity of the wave in the line to the free space velocity is called the line's velocity factor.

The effect of this velocity factor is to make the line wavelength physically shorter for a given free space wavelength. Solid polythene dielectric coaxial cable has a velocity factor of about 0.66.

So, for example a quarter wavelength at 7.0MHz is 300/(4x7) = 11.2m long. However, in a coaxial transmission line the length of a quarter-wave is $11.2 \times 0.66 = 6.93m$ long.

Walve & intage

By Phil Cadman G4JCP

It's Phil Cadman G4ICP's turn to look after the vintage 'wireless shop' this month and he continues his look at regenerative detectors and discusses the techniques used in valve h.t. power supplies.

reetings, 'vintage types'! Did anyone watch the film on BBC 2 a while back that told the story of the beginnings of radio broadcasting in the USA? Entitled 'Empire of the Air - The Men Who Made Radio', it told the story of Lee De Forest, Edwin Howard Armstrong and David Sarnoff' and was fascinating!

The names De Forest and Armstrong should be familiar to you but I expect Sarnoff will be a bit of a mystery. He began life in the USA as a poor Russian immigrant and went on to become the head of RCA, the giant Radio Corporation of America. That's what's called success!

Modification Time

Now, it's modification time and I'm looking back to the 't.r.f.' circuit featured in my June column. Then I told you how I found it difficult to find a tapping point on the coil that gave both good audio and adequate sensitivity.

To improve matters I've modified the original circuit along somewhat more traditional lines. The new circuit is shown in Fig. 1.

The difference between the two circuits is in how the regeneration is obtained. The cathode tap has gone and a new feedback winding, L2, has appeared. Here's what to do if you've already built the original detector and want to try the new arrangement. First, disconnect the cathode of V1 from the tap on L1 and take it straight to the h.t. negative (h.t. -) rail. Next, put a radio frequency choke (r.f.c.) of about 1mH inductance in series with the anode of V1.

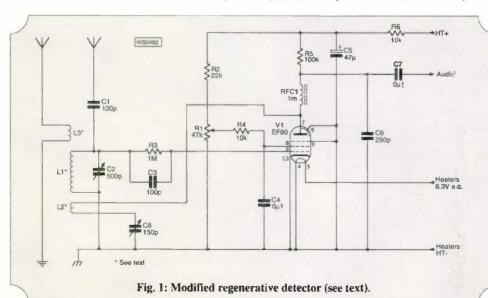
Then, from the anode of V1 take a length of wire and wrap it around the earthy-end of L1 about ten times. Take the other end of the wire to the fixed vanes of a 150pF variable capacitor. The moving vanes should be connected to h.t. negative as usual.


Try to keep the additional wiring as short as possible and clear of the grid circuit of V1, including components R3 and C3. The value of capacitor C8 is not critical, you can use higher capacities but try not to exceed 350pF.

How It Works

Let's take at look at how it works. And (fortunately!) the operation of this circuit is a little easier to visualise than that of the original. For example, it's quite obvious that the incoming signal will be amplified by V1.

A proportion of the amplified r.f. signal is fed back into the grid circuit by means of the coupling between L1 and L2. The amount of feedback (regeneration) is then controlled by





adjusting the value of capacitor C8.

If you set C8 to minimum there's almost no feedback. The very high reactance of C8 effectively blocks any r.f. signal current flowing through L2.

As the capacitance of C8 is increased the amount of feedback will also increase. (The lower reactance of C8 allowing more current to flow in L2).

Eventually, the amount of feedback will be great enough to cause the circuit to oscillate. It's then time to back off a little. The most sensitive and selective point is just before the detector begins to oscillate.

In case you're wondering, the 1mH choke in the anode circuit of V1 is there to stop the amplified r.f. signal being shorted to h.t. negative via C6. The choke has no real effect on the demodulated audio present at the anode of V1. passing it with little attenuation although this 'pathway' is seen as a high impedance to r.f. signals. Any r.f. signal that does get through RFC1 is removed by capacitor C6.

Best Results

To adjust the new circuit for best results, you should first attach an aerial several metres long to C1. Then set C8 to minimum and find a reasonably strong station. Next, adjust R1 to give the best demodulated audio quality. Once set you won't need to touch R1 again in a hurry.

Remove the long aerial and replace it with just couple of metres of wire and retune C2. Now, as you gradually increase C8 the signal should get progressively louder until the inevitable howling starts. Back C8 off a little and that's it. (Except that it might not be so easy!).

There is a right and a wrong way for the direction of the winding sense of L2. This is because clearly, the feedback provided by L2 should be positive.

If the direction of L2 is wrong then the feedback will be negative and you won't get the smooth increase in volume as C8 is rotated. Although the detector may eventually oscillate it will be difficult to tune and the demodulated audio will sound poor.

Even if the circuit works wonderfully first time around do take the trouble to take off L2 and try it the other way round, i.e. clockwise instead of anti-clockwise or

vice-versa. There should be a marked difference.

Choose the direction that sounds the best. As I didn't give you precise details of how to wind L1 in the original circuit I can't tell you the direction in which to wind L2. It's a case of try it and see!

Should the detector oscillate with C8 only slightly meshed, try removing some turns from L2 or sliding L2 away from L1. If the detector won't oscillate at any setting of C8 (most unlikely) then add a few more turns to L2

Don't be afraid to experiment. You can't damage anything; resistors R2 and R5 see to that. And don't forget to try other coils. You should find the new circuit's Medium wave performance is improved too.

By the way, you can just as easily use a triode rather than a pentode in this circuit. Simply ignore all the components associated with the screen grid of V1, i.e. resistors R1, R2 and R4, and capacitor C4.

Heard All Continents Again

Only two days after I sent my September offering into the PW office I found a short article about the Heard All Continents (HAC) Company in Radio Bygones. It was written by Mr C. M. Lindars who used to work for the company.

On reading the article, I was surprised to learn that the company began way back in 1935 and closed as recently as 1983. And at least some HAC sets used Denco coils, which is appropriate considering Denco coils are available once again.

I was reminded by reader Mr. J. Dickinson of Tamworth, that last time I didn't give Denco's address, so to make good the omission here it is: DENCO (Clacton) Ltd., 259/265 Old Road, Clacton-on-Sea, Essex CO15 3LU, Tel: (01255) 422213.

(Please include a stamped selfaddressed envelope when writing, postage costs can be rather prohibitive for small companies these days).

High Tension Supplies

So far, the circuits I've described have operated from a high-tension (h.t.) supplies of around 100V. This has been for reasons of safety and because new h.t. transformers are expensive.

However, sooner or later you're going to get the urge to try more ambitious projects or maybe repair valve equipment. Then you'll have to cope with h.t. supplies of several hundred volts.

Such high voltages bring danger...and not just of getting electrocuted (Heaven forbid) but

because of the amount of energy that high-voltage capacitors can store. So, whether you're designing a p.s.u. for a new project or tracing supply problems in faulty equipment, understanding how valve power supplies work is nigh on essential.

The simplest power supply circuit is the half-wave arrangement illustrated in Fig. 2. (You'll invariably find half-wave circuits like this in transformerless (a.c./d.c.) equipment like TV sets and low-cost domestic radios).

However, it's unusual to find a valve half-wave rectifier used with a transformer. Instead, it's most likely you'll find a selenium (or metal) rectifier.

More modern contact-cooled selenium rectifiers look like small metal boxes and are found bolted to the chassis. Older types are air-cooled, easily identifiable by their large cooling fins.

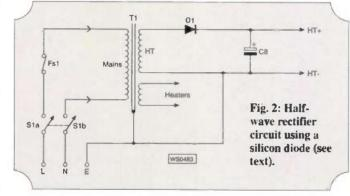
higher than the on-load voltage by some amount and 10 to 15% is not unusual. As a result the voltage which will build up across C1 during those first few seconds after switch-on will he close to 400V.

By the way, the capacitor that follows the rectifier in power supply circuits is called the reservoir capacitor. That's Cl., in Fig. 2.

The description is apt in that the capacitor provides a reservoir of electric charge. In turn this supplies power to the load while the h.t. secondary voltage is too low for the rectifier to conduct.

Suitable capacitors for use in power supplies may have a surge rating marked on them. This can be up to 25% higher than their normal working voltage.

It's important to realise that the surge rating only applies for the first few seconds after switch-on. After that the h.t. voltage should fall to (or



A faulty selenium rectifier is rather easy to detect as the smell is not. easily forgotten! Nowadays though, silicon diodes are the preferred alternative.

Not Kind

Unfortunately, half-wave rectification circuits are not kind to transformers for reasons which I won't go into now. Suffice it to say that the a.c. current rating of the h.t. secondary winding should be at least three times the expected d.c. output current.

Remember too that during the first few seconds after switching on the valves won't be drawing any h.t. current (their cathodes will still be cold). Under this, albeit brief, no-load condition capacitor C1 will charge up to the peak a.c. voltage of the h.t. winding.

For example, I'll consider a h.t. secondary of 250V a common value. The peak a.c. voltage will be 250 times 1.414 (the square root of two, remembering your a.c. theory. That's over 350V.

To make matters worse the offload h.t. secondary voltage will be

Cheerio from Phil, see you in March.

below) the normal working voltage of the capacitor. The reason why such a short-term higher voltage rating is useful should be clear from what I've already said.

Peak Inverse Voltage

Another important consideration is the peak inverse voltage (p.i.v.) the rectifier will be subjected to. Theory would suggest twice the peak a.c. voltage of the transformer secondary but that's neglecting the rise in voltage under no-load conditions and the occasional mains surge.

For safety, I always choose a p.i.v. rating about 50% greater than the theoretical figure. Just to give you an idea of the numbers involved, I'll provide an example, using the 250V a.c. transformer secondary already mentioned.

The peak voltage will be 353.5V. Doubling that gives 707V, Why

dou Ren the the held pos

capacitor, the anode then swings up to 353.5V negative as the mains waveform completes the next halfcycle.

Adding my 50% safety factor gives a total of 1,060,5V. So, that's why I think it's best use a rectifier diode with a p.i.v. rating of 1000V or more

Half-wave rectification is not used for high current power supplies (unless there's no financially viable alternative) so current is not a problem if a silicon rectifier is used. A IN4007 or BY127 rectifier diode would be fine. (This example does go to show how easily 250V can become 1000V and why extreme care is needed when working on valve equipment while it's switched on.

One final point; the ripple voltage across C1 will be quite large (too large for feeding small-signal circuitry). Consequently, the reservoir capacitor will be followed by at least one resistor-capacitor smoothing filter,

Resistor R6, and capacitor C5, in the detector circuit shown in Fig. 1. form just such a filter. Smoothing filters not only reduce the ripple voltage on the h.t. rail but also serve to isolate one stage from another thus preventing unwanted interactions.

Next Time

Next time around I'll cover full-wave rectifier circuits and say more about smoothing capacitors. I'll also mention some of the companies I know that sell new h.t. transformers.

In the meantime, take note of what's available whenever you visit a radio rally or show. And don't forget radio club junk sales. If you're lucky they can produce some bargain priced transformers

Oh well, the Editor is looking at his watch so it must be time for me to put the 'shutters up'. So, until it's my turn 'in the shop' again I'll say cheerio and, as you won't be hearing from me again 'till next year, may I wish you all a very merry Christmas and a happy and prosperous New Year. Remember, send your letters and E-mails to me either via the PW offices, via E-mail to

phil@oldpark.demon.co.uk or direct to me. Phil Cadman G4JCP 21 Scotts Green Close, Scotts Green, Dudley, West Midlands DY1 2DX.

uble? member, cathode of	Shopping List (additional o	componer	nts)	
e rectifier is d 353.5V sitive by the	Capacitors Variable, air spaced 150pF Radio frequency choke	1	C8 RFC1	
	1mH Miscellaneous Thin interconnecting wire for	L2		

Carrying On -The Practical Way

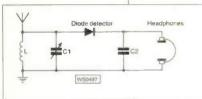
By Rev. George Dobbs G3RJV

The Rev. George Dobbs G3RJV describes a practical idea, an old favourite - a regenerative short wave receiver - that can provide a lot of fun and good results. "You see, wire telegraph is a kind of a very, very, long cat. You pull his tail in New York and his head is meowing in Los Angeles. Do you understand this?

And radio operates exactly the same way: you send signals here, they receive them there. The only difference is that there is no cat." Albert Einstein

Without doubt the thing that brought me into amateur radio was building simple receivers as a schoolboy. I guess that applied to many people who entered the hobby in my era.

I've been surprised to meet lots of radio amateurs who



thrill of hearing the first signals on a receiver they had actually built themselves. However, in more

have never had the

Fig. 1: Circuit of the basic 'crystal set'.

recent times amateur radio receiver building has had somewhat of a renaissance. This came

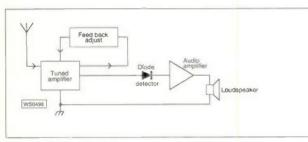



Fig. 2: Adding a tuned regenerative r.f. amplifier and an audio amplifier all increase the signal to more audible levels.



rediscovery of the single

with

the

heterodyne receiver, we call it the direct conversion receiver.

Another very common receiver technology of the 1920s and 1930s, largely ignored today, was the regenerative receiver. The regenerative technique was discovered by that amazing radio pioneer, Edwin H. Armstrong,

Armstrong also invented the superhet receiver and frequency modulation! When experimenting with the early de Forest audion valves, he thought of feeding the oscillating current from the plate (anode) back into the grid.

The Armstrong receiver would not only be a detector of electromagnetic signals, it would also be an amplifier of the signals. What began as an experiment to squeeze the maximum amount of usage from very expensive valves produced a very effective method of receiving radio signals.

(However, it's only fair to point out that a (very!) long battle was fought between Armstrong and de Forest as to who had first discovered the principle of regeneration). Principle Simple

The principle of regeneration is simple. (Although the full explanation of what happens is somewhat more difficult!).

Regeneration works like this: When the output of a radio frequency amplifier is fed back into its input, in phase (so that the signals add) the signal will be re-amplified many times.

The technique can provide a thousand (or more) times increase in gain from the amplifier. It can also turn the amplifier into an oscillator.

The power gain of an amplifying device is fixed, but the voltage gain of a regenerative circuit can get near to infinity as it comes to the point of oscillation. The result is an amazing amount of gain in a single amplifier stage.

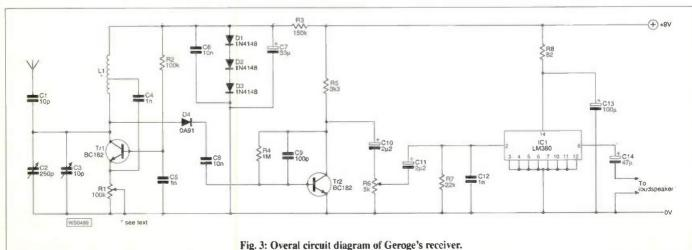
Another Advantage

There's yet another advantage but this is where matters become a little more complex! Regeneration introduces 'negative resistance' into the circuit.

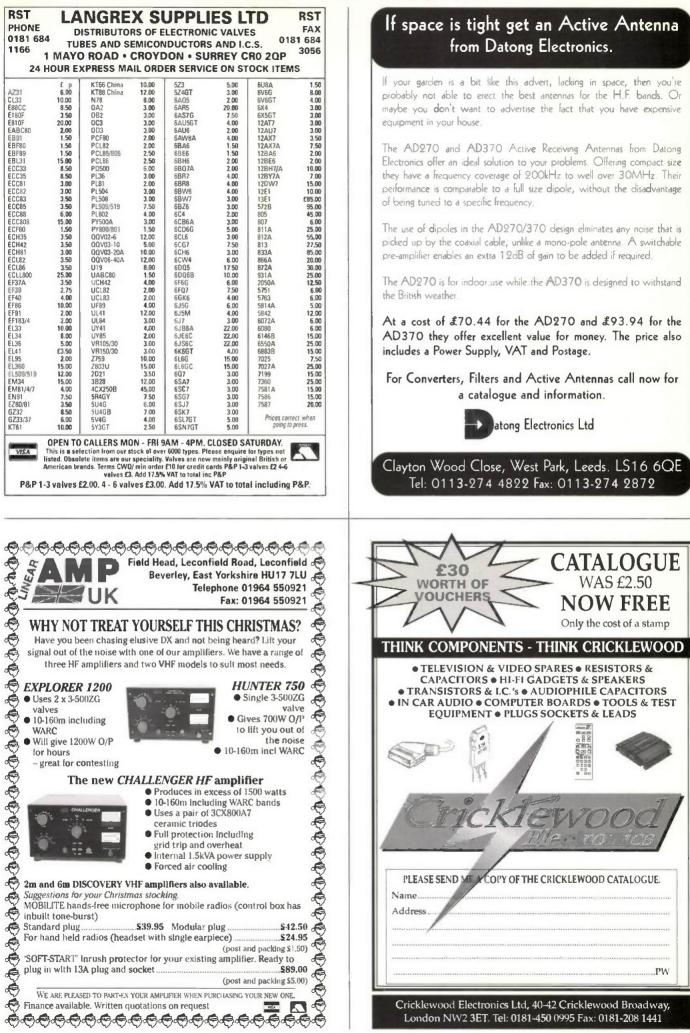
Assuming the amplifier to be tuned, negative resistance results in a vastly increased selectivity in the tuned circuit. The circuit's selectivity, or 'Q', is equal to its net reactance divided by its net resistance.

The negative resistance effect

Continued on page 47



Please mention Practical Wireless when replying to advertisements



Please mention Practical Wireless when replying to advertisements



WE ARE SOLE DISTRIBUTORS OF THE FAMOUS HOKA DISTRIBUTORS. PLEASE SEND SAE FOR FULL BROUCHURE

UP TO 12 MONTHS GUARANTEE

A O D 0000

BARGAIN BASEMENT

AUR 3000A	£675
AOR 3030	£559
AOR 1500EX	£199
BNOS 70cm lin	£69
BEARCAT 200XLT	£139
CAPCO SPC300	£159
DAIWA AUTO ATU	£199
DRAKE R4B	£125
DRAKE MN4 ATU	£69
SSR1 RECEIVER	£90
ICOM IC761	£1010
ICOM IC738	£775
ICOM ICR100	£435

ICOM ICR100 SSB	£485
ICOM IC2PET	£149
ICOM ICW21E	£275
ICOM IC32E	£245
ICOM ICR-71E	£575
ICOM ICR-7100	£925
ICOM IC-271E	£399
KENWOOD TS-820	£349
KENWOOD RZ1	£179
KENWOOD TS-140	
KENWOOD AT-250	
KENWOOD TS-440SAT	
KENWOOD TS-850SAT	£1099

	_
KENWOOD R-5000	£625
KENWOOD R-5000 VHF	£735
LOWE HF-150 RECEIVER	£289
LOWE PR-150 PRESELECT	
OPTO 2300 COUNTER	£79
OPTO INTERCEPTOR	£149
SIGNAL R-532	£149
YAESU FT-101ZD	£35 0
YAESU FRG-101S	£169
YAESU FRG-101D	£299
YAESU FRG-50B	
YAESU FT-221	f225
YAESU FT-290	£245

ONLY A SMALL SELECTION

YAESU FT-790	£289
YAESU FRG-7	£145
YAESU FRG-7700	£289
YAESU FT-ONE	£550
YAESU FT-77/FP-700	£425
YAESU FRG-100	£375



SALES HOTLINE: 01480 406770 Unit 3, 86 Cambridge St. St Neots, Cambs PE19 1PJ Fax: 01480 406770 E-mail: 100302,2651 @compuserve.com

Continued from page 44

produced by regeneration is less than its fixed positive resistance when the circuit is just below self oscillation. When held in this state, a regenerative stage provides an amazing increase in gain and selectivity. What a useful technique!

But like most simple things, there are problems! There is a critical point at the threshold of oscillation when the circuit's positive and negative resistances are equal.

The 'threshold' point, at which the net circuit resistance is zero, is very difficult to maintain. The smallest change in the signal (anything from random noise to the hand capacitance of the operator adjusting the knob) will push the circuit into oscillation.

Once above the oscillation threshold, a whole new set of characteristics appear. Strange secondary oscillations are introduced, and they can turn off (quench) the main oscillations under certain conditions producing circuit gains of up to a **million times**. (This effect was also discovered by Armstrong and called 'Super Regeneration', and was a technique used to built the very first v.h.f. receivers. But that's another story!).

Amplification & Sensitivity

Regeneration could be summed up as a technique which allows one stage to produce a lot of amplification and good selectivity. But it is difficult to control.

Most practical regenerative receiver circuits use a regenerative detector stage. A very economical approach as the one stage selects the signal, detects it and amplifies it.

In the recent revival of interest in simple regenerative receivers, several radio amateurs have used circuits which have a regenerative r.f. amplifier ahead of a simple detector. One of them is **Chris Garland G3R,JT**, who hails from Holmefirth in Yorkshire, the site of the ffamous BBC 1 TV series 'Last of the Summer Wine'.

Chris used an fff.e.t. as an infinite impedance detector (another good old technique) fed with radio signals via a regenerative amplifier. The idea was further developed by **Colin Davis G3VMU**, as the 'Nicky TRF' and appeared in *Sprat*, the journal of the G-QRP Club. I built the Nicky and rate it as about the best regenerative receiver I've used.

More recently in the Communications Quarterly (Fall -Autumn - 1995 issue), Charles Kitchen NITEV, in a very extensive article on regenerative receivers, used a regenerative amplifier to feed a crystal detector. And the receiver I'm describing is based upon the ideas in that article.

Classic Set

The diagram, **Fig. 1** shows a classic Crystal Set. If you have never built one, you should be ashamed of yourself!


The circuit in Fig. 1 is that brought radio from the laboratory into the home. In reality it's just a tuned circuit, to select the desired signals and a diode to detect the r.f. signals feeding headphones. Very simple, but the received signals are weak (no amplification) and the selectivity is so poor that often several stations can be heard at the same time.

The diagram Fig. 2 shows one way of improving the basic crystal set. The simple detector remains but ahead of it is a regenerative r.f. amplifier.

Addition of the amplifier will provide a high degree of selectivity together with a lot of r.f. amplification of the radio signals. The detector is followed by an audio amplifier which is capable of driving a small loudspeaker.

A further advantage is that the regenerative stage can be operated just below the point of oscillation for a.m. signals. It's operated just above the point of oscillation to provide a heterodyne for c.w. and s.s.b. signals (it's a multimode receiver!).

The full circuit for a regenerative crystal receiver is shown in Fig. 3. The



transistor Tr1 is a Hartley Oscillator where C4 is the feedback capacitor to a tapped coil L1.

The requirement is to operate Tr1 at the point of oscillation. To this end the voltage supply to Tr1 is very small. Three diodes, D1, 2, 3, act as a voltage regulator supplying 1.8V.

The current through Tr1 is controlled by R1. Setting R1 for maximum gain without inducing oscillation is critical but once the setting is achieved the amount of gain is quite amazing.

From The Antenna

The signal from the antenna is coupled via a low value capacitor, C1, to the tuned circuit C2/L1. The small value of C1 helps to reduce antenna loading of the tuned circuit.

In my prototype I used both the 'a.m.' (medium wave)gangs of a polyvaricon variable capacitor of the type used in miniature medium wave/f.m. radios. Using both 'a.m.' sections gives a maximum capacitance of some 220 to 300pF as shown in Fig. 4.

The 220/300pF results in a rather rapid tuning rate. So I added a smaller variable capacitor, C3. of about 10pF, in parallel to provide bandspread tuning to fine tune individual stations.

The amplified r.f. signal is detected by D4 and the resultant audio signal passes to an audio pre-amplifier. Tr2. The output from Tr2 is coupled via a volume control, R6, to an LM380 audio chip.


You should take note of the high degree of decoupling, C6, C7 and C13, which was essential in the prototype. The whole receiver is powered from a PP3 9V battery.

Inductor L1 is wound on a plastic 35mm film canister with 15 turns for the main winding and 5 turns for the feedback winding, see Fig. 5. This seems to tune from about 2 to 5MHz but will vary with individual coils and capacitors for C2.

Having two gangs available for use on C2 a switch may be added to use one or both of these gangs, providing a 'pauper's two-bander'. This took my receiver to beyond the 7MHz amateur band.

Values for L1/C2 and the tuning ranges are all very subjective and the individual constructor may like to experiment with different windings for L1. It would be possible to contrive plug-in coils for L1 to allow a wide frequency coverage by the receiver.

The actual number of turns used for

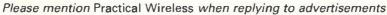


Receiver', dual-band option (see text).



Fig. 5: Coil winding details of L1 (see text for other winding details).

Fig. 6: Ilustrating the 'Ugly Bug' style construction.





Basic Radio & Electronic Calculations (Using The Casio Scientific Calculator) By Ray Petri GOOAT

By Rob Mannion G3XFD

Are you scared of sums. mesmerised by mathsuor petrified by plots? Well...there's no need to be now that Ray Petri GOOAT has finally lafter a truly marathon solo effort) published his new book. It's aimed at leading the reader through mathematical operations and indicates the key strokes needed (hence the fact its dedicated to the Casio calculator) to achieve mathematical success.

I can honestly say that Ray Petri deserves success with this book. If it had been available when I was at school. I could have achieved more.

The purist may claim that by using a calculator the student is cheating. They may even state that the book will encourage the reader to cheat.


But I say that nobody should criticise the author, book or calculator because they encourage exploration with mathematics. After all, mathematics are the essential tool for the experimenter and scientist alike.

Aimed at the radio enthusiast heading for the RAE and various trade examination courses, this book will certainly encourage anyone to have a go and understand. Ray's book takes the fear out of mathematics and will find use in RAE courses, colleges and in schools.

I'm sure it will become a classic and it's something I'm going to have

on my bookshelf...because it's never too late to learn. But first I'll have to buy a new Casio Calculator ... it'll be worth it!

Rob Mannion G3XFD.



BASIC RADIO ELECTRONIC CALCULA CARD SCHE REGPETR GOAT

BASIC RADIO ELECTRONIC CALCULATIONS AND SCIENTIFIC CALCULATOR AL G.PETRI GIDAT

Basic Radio & Electronic Calculations (Using The Casio Scientific Calculator) is available from the PW Book Store at £13.95 with FREE P&P (UK, overseas readers please add £2 P&P) until 13 December 1996. To order your copy please use the Order Form on page 62 of this issue or telephone the Credit Card Hotline of (01202) 659930.



Leighton Smart provides his monthly report on what YOU have been up to on the h.f. bands.

Charlie Blake MOIAJ would perhaps rather fancy an antenna like this, but living in a 'New town' he is taking the sensible approach and negotiating with the planning authorities first (see text).

'Il start this month with a request for help from Henry (Hank) Borawski of New York, USA. He is seeking the QSL addresses of GB5F, and the rather unusual single letter suffix callsign G6M.

Henry has had some difficulty obtaining their addresses, (although the RSGB should be able to help you out Hank) but I'm sure that our readers may have the relevant information. Henry can be reached via: <75564.1612@CompuServe. COM>

Scottish Awards

From the GMDX group of Scotland, I've received news of two new Scottish awards. They will no doubt appeal to award - chasers.

The first is 'The Islands Of Scotland Award', aimed at encouraging operators to work the Scottish Islands, (the 'Chaser' section). There's a separate section which also encourages the more adventurous amongst us to actually get out there and to activate the islands (the 'Activator' section!).

The second award relates to the reintroduced 'Scottish Activity Weekend'. This is intended to encourage activity by all Scottish amateur stations, and to promote world-wide interest in working Scottish stations.

There's also a short wave listener category for both awards. Details of both can be obtained from: Robert W. Ferguson GM3YTS, at 24 Braemar Avenue, Dunblane, Perthshire FK15 9ED, Scotland.

News Snippets

News 'snippets' from the RSGB's DX Newsheet now. Ray, (formerly 7P8SR) is now active from the Malagasy Republic, as **5R8FK**, along with his wife **Donie**, who is also known as **5R8FJ**. Both are active on 7MHz c.w.

On Macquarie Island, Graham VK5WG will be active as VK0WG from the 15th of November, and in Senegal, Rick K3IPK will be operating under the callsign 6V6U, with QSLs to his home call.

Your Reports

I'm starting your reports with 7MHz and the higher bands. This is because it seems that is where most of our reporters' activity has been concentrated.

Although many reporters mention that conditions have ranged from 'patchy' to 'poor', it seems that they have nevertheless managed to work all parts of the globe! Just goes to show what skill and operating experience can do under rough conditions eh?

For my part, however, I've just been 'ragchewing' around 1.8MHz s.s.b. when my work schedule and family commitments allow. And unfortunately I must add, this isn't very often of late.

The 7MHz Band

First with his 7MHz band report comes Charlie Blake MOIAJ of Milton Keynes. He's currently in negotiation with the local authority over the erection of an antenna (best of luck, Charlie!).

However, while still in the 's.w.l. mode' Charlie reports s.s.b. reception on 7MHz of 8R1Z (Guyana) in contact with IK6SNR (Italy) at 0548, TG9AOP (Guatemala) working SP4LVH in Poland at 0556, YV3FNI (Venezuela) and XE1GTL (Mexico) working S58D in Slovenia at 0526, VK3AJJ (Australia) in contact with SM3NRW (Sweden) at 0656UTC.

Charlie also picked up the special call UR100HA chatting to S51ST at 0601 (QSL via UT7DX). He also logged 9A2FV/MM located at 44N 15E working Tony G0EKD in Bedford at 0617UTC.

A fellow 'early bird' is **Ted Trowell G2HKU** on the Isle of Sheppey, who has also been up at the crack of dawn on 7MHz. Using up to 70W of c.w. Ted lists contacts with KP4XX (Puerto Rico), SV9/SV1AVD (Crete) SH3LID (Malta), CM2PD/7 (Cuba) and 9H3RJ (Gozo Island), all at around 0500UTC.

The 14MHz Band

As usual, the 14MHz band still carries the bulk of h.f. DX traffic.

However, reporters indicate that 18 and 21MHz are offering reasonable DX opportunities at times.

Listener Derek Blunden BRS 171057 in Westlea, Swindon, reckons that 14MHz was the best band for him this last month. Derek reports 16 new DXCC countries this time. His s.w.l. log includes s.s.b. reception of TY11J (Benin) and 5V1MD (Togo) at 0700, and Z22JE (Zimbabwe) at 0800UTC.

Afternoon DXing sessions for Derek produced 5B4AB (Cyprus) at 1347, JG0KGU (Japan) at 1400, 905TR (Zaire) at 15.00. While 1700 produced AP2KSD (Pakistan), TT8PG (Chad), V01FG (Newfoundland), and JH3BHL (Japan).

Meanwhile, Ted G2HKU found time from his gardening to work c.w. with ZD8DEZ (Ascension Island), 9V1ZB (Singapore). He also worked JH7WKQ (Japan), and IH9/IK8BIZ (Pantelleria Island, off North Africa), all at around 1500UTC.

Down to Skewen in West Glamorgan now, and Carl Mason GWOVSW, who has been 'bashing the key' quite a lot of late. Using 90 watts of c.w. into a G5RV dipole, Carl has logged K2LQ (USA) at 1215, CN8MC (Morocco) at 1007, CO2BM (Cuba) at 2217, and OH3GZ/OH0 (Alaand Island) at 0800UTC.

A quick 'phone call from Eric Masters G0KRT of Worcester Park brought me the news that he's been extremely busy with his studies of late. As a consequence, the radio has taken a very firm back seat! However, Eric reports just one contact on 14MHz in the form of a 5W c.w. contact with EA80J/QRP for his first QRP/QRP contact with the Canary Islands, at 2128UTC.

The 18MHz Band

The regular monthly report from **Don Mclean G3NOF** from Yeovil indicated that the 18MHz band has opened for a few days on the short path to Asia at around 1200UTC. He says it's mostly Japanese stations being heard.

Don also noted that African



stations have been coming in during the late afternoons. On the other hand, north America has been prominent both around 1300 and from 2100UTC onwards.


The G3NOF 18Mhz log includes s.s.b. DX contacts with AP2JZB (Pakistan) at 1620, D2FIB (Angola) at 1841, HL3VQ (Korea) at 1344UTC. There's a string of Japanese stations between 1200 and 1400, JY5HF (Jordan) at 1348, TT8SP (Chad) at 1601, QSL via F5OIJ, Z21CS (Zimbabwe) at 1739, 5N9NJM (Nigeria) at 1544, and 5X1ID (Uganda) at 1727UTC (QSL to SM0BFJ).

Signing-Off

Well, that's just about all the space I have this month folks and it's signing-off time! My grateful thanks to all reporters for their information and support.

I'm only sorry that I'm not able to squeeze it all in! all the best for now, and keep up the good work! Good DXing!

As usual, reports, information, and photographs to me by the 15th of each month) Leighton Smart GWOLBI, 33 Nant Gwyn, Trelewis, Taff Bargoed CF46 6DB Wales. Tel: (01443) 411457



This month David Butler G4ASR has news of Trans-Equatorial Propagation to Africa and an offer of some free software.

Keep a look out for 707RM during the 50MHz t.e.p. season.

on Kirby GW0PLP (1072) has written in for the first time to inform other readers what can he achieved on the 50MHz hand with a modest station. Although his QTH in west Wales is located at 200M a.s.l. and overlooks the Irish Sea, the take-off to the east is poor with hills blocking many DX paths. Indeed Don has given up on the 144 and 430MHz bands for this very reason.

However, at the comparatively low frequency of 50MHz results have been very much better. Don's station runs 100W from an Icom IC-706 and because of space limitations the antenna is a vertical whip at 10M above ground. In this, his first year of operation on the 50MHz band, he has worked some 40 countries and a total of 144 locator squares.

Don comments that he heard 65 countries but many got away due to limitations of the small antenna. (Apart from unity gain a vertical antenna suffers greatly from being in the opposite polarisation plane to that normally used on the band. This can lose you up to 5 or 6 S-points, about 30-36dB, in signal strength.) Despite these limitations some of his contacts have been very good and have included DX QSO's with V47KV, VE and W.

On August 10, at 1826UTC, Don worked LY/DJ10J/P (K005) for a new DXCC country. Following this contact he called CQ on 50.110MHz and was rewarded with a reply from OX3LX (HP15) located in Greenland.

Reports of 55 were quickly exchanged before other European stations told Don to QSY off the calling frequency. This is one of the penalties of 'daring' to make a QSO on this exalted frequency!

A little later in the evening contacts were made with CT3HJ (IM12) at 55 bothways and OY6FRA (IP62), signals peaking 59. Conditions on the following day, August 11, were equally good.

At 1041UTC a contact was made with JX7DFA (IQ500V) on Jan Mayen Island, at 59 bothways, followed by a QSO with HA6ZB (JN97). Don was then fortunate to experience a pile up lasting some hours.

Propagation was really good and the Sporadic-E (Sp-E) skip seemed to be circulating all around Europe. One moment contacts would be

made with stations in Scandinavia, OY9JD, LA, OZ, SM etc. and then he would be called by stations in DL, I, OK, PA and SP. During the event Don also

worked CT3HJ in the Azores, TF3T (HP93) in Iceland and called again by JX7DFA for a rag chew! All these contacts show one advantage of using a vertical antenna.

Although the cross polarisation losses are substantial the vertical antenna has an omni-directional beam pattern. In other words, you don't need to rotate it.

If you want to eliminate the cross nolarisation losses and retain the advantage of an omni-directional pattern you could construct a Halo, Big Wheel, Cloverleaf or similar variant. Stacking two similar types together will give a useful amount of horizontal gain without being unduly large

(Surprisingly most 'modern' v.h.f. manuals don't provide details of these types of antennas. Try finding an older edition circa 1970-1980.)

Trans-Equatarial Prapagation

Propagation on the 50MHz band during September was generally very poor. This is normally expected at that time of the year.

There were a few Sp-E events enabling contacts to be made with stations in LA, OH, OZ and SM on September 8 and to CT and EH on September 27. Other openings occurred at other times during the month but were so brief as to be insignificant.

It was pleasing to note a number of small auroral openings. These were observed on September 19, 22, 23, 26 and 27.

According to my records the last aurora heard at my QTH was on May 27. Last time I mentioned that the station of JA1VOK had heard signals from Taiwan and Malaysia making him wonder whether the autumn trans-equatorial propagation (t.e.p.) paths had started to open up.

Well I can tell you that t.e.p. has definitely returned to the 50MHz band. On September 28 the 50MHz band was open to southern Africa between 1600-1800UTC.

The first 'sighting' in the UK was probably when

Ken Osborne G4IGO (1080) heard the Namibian beacon V51VHF (JG87) at 1608UTC. Initially it was very weak but slowly

built up to peak at 579. For much of the time however it averaged 559 with little fading and a clear tone. Ken remarks that he was alerted to the rise in southerly propagation by the reception, at 1525UTC, of west

DATE

african television on 48.250MHz. These TV signals, which he has received many times in the nast. faded out at 1740UTC just before the loss of the beacon V51VHF some six minutes later.

Ken also heard 707RM in Malawi between 1740-1745UTC but no two-way contact was established. At my QTH I heard the V51VHF beacon (50.017MHz) between 1725-1755UTC peaking 539 with slow QSB. The distance from my QTH to V51 incidentally is something in the order of 8500 km.

The opening to V51 was also observed by Neil Carr GOJHC in 1083. Unfortunately it appears that no other activity was heard in the UK.

However, F1MXE (JN05) heard the 707SIX beacon (50.002MHz) peaking 529 at 1800UTC. He then went on to work the two resident 50MHz operators in Malawi 707JL and 707RM. Both stations by the way are located in KH74.

Another brief opening was spotted on the following day, September 29. At 1526UTC, Keith G4FUF (J001) heard the V51VHF beacon peaking 539. No other activity was noted apart from the station of V51DM who was working a number of stations located in France and Italy.

lonospheric Characteristics

Trans-equatorial propagation involving reflection from the ionospheric F-layer has a number of worth noting. The ionisation occurs in two belts located north and south of the geomagnetic equator.

Although the position of the ionised belts are independent of the

73's Rom 19.692 1707 59 501 JBE TEL DESI 532505 FON MACFARLANE BEM. P.O. BOX 472 BLANTYRE, MALAW EX GMIEAN time of year they become unbalanced in intensity as the sun favours either one or other region. However, during the period of the equinoxes (September 23 and March 21) when the sun crosses the equator the intensity of the two regions are at their greatest. This is

LOCATOR: IN-17-MAG

TO GLASE CONFIRMING COD WITH

TIME

MALAWI

because the length of day and night everywhere are of equal duration and therefore the ionisation effects are similarly balanced. Although I've been very specific

about the date when the sun crosses the equator, in radio terms the t.e.p. season is generally accepted to be between September/November and February/April. Propagation is confined to paths at ninety degrees to the geomagnetic equator (not the geographical one!) and extend to approximately 4000km north and south of it.

In this part of the world the northern limit is generally accepted to be in the Mediterranean area. The UK is situated much too far to the north for most (if not all) t.e.p. events and access to the ionised zones will normally be made via the help of another propagation mode.

It's interesting to note that both before and during the t.e.p. opening on September 28 there was Sp-E propagation between the UK (and other parts of Europe) to southern Spain. It is very likely therefore that the opening to V51/707 was a combination of Sp-E + t.e.p. This is not unusual and has occurred many times in the past.

Of course by the time you read this column these t.e.p. openings may well have disappeared. If you want to catch these type of events (or other propagation modes) it's no good reading about them two months after the openingl

You need to subscribe to one of the v.h.f. discussion groups on the Internet (majordomo @ blacksheep.org) or make use of the DX Cluster (via packet radio). Apart from actually listening to your radio 24-hours a day these two are probably the most practical methods of ensuring that nothing is missed.

Packet Software

Regarding packet radio, I'm now using ClusterMaster (Ver4.2) software written by Tony **IOJX** (a well known 50MHz operator). The freeware (it doesn't cost anything) consists of a suite of programs allowing DX Cluster operation and control of Icom and Kenwood computer aided transceivers (c.a.t.) via an RS232 interface.

Some of the main features include voice spelling of incoming DX spots (it's amazing, just turn the volume up and it tells you that the 50MHz band is open!) and separate PacketCluster windows for your own traffic and general traffic in monitor mode.

There's also full two way integration between PacketCluster and rig control. No need to tune your radio to the wanted DX frequency. The RigMaster/RigMate software does it all for you.

Another feature (for Kenwood rigs only) is an automatic antenna s.w.r. graphic plot based upon the internal s.w.r. meter readings. There's also a facility to produce antenna gain polar plots based upon the S-meter readings obtained whilst the antenna is rotated on a steady beacon signal.

I run the I0JX software on a Pentium 120 but any reasonably equipped PC (with soundcard) should be sufficient. Two serial ports are required if you wish to enjoy all the program features.

One port is connected to the packet radio terminal node controller (t.n.c.) and the other to the RS232 link to provide automatic rig control. If you have trouble obtaining the software (it's on the Internet and other sources) you can obtain a copy by sending me a formatted 1.4Mb 3.5in disk (with return postage). I would however appreciate a few lines for the column in return.

Activity In Tunisia

Frank DL8YHR has sent a report about his recent activity with DJ2QV and DK3DM from the 3V8BB Club station in Tunisia. Permission to operate on the 144MHz band from this country had only recently been granted and therefore many v.h.f. DXers were queueing up to make skeds with the club station.

Initially the group used a single 10-element Yagi which was changed to a 17-element F9FT Yagi after three days of operation. By the end of their first week the group had succeeded in building a 4 x 17-element Yagi array capable of receiving echoes from the moon.

Using a p.a. consisting of 2 x 8874 triodes 3V8BB made QSOs on the 144MHz band with stations in 95 locator squares. A total of 5 contacts were made via ionoscatter, 10 via earth-moon-earth (e.m.e.) communication, 12 via field aligned irregularities (f.a.i.) and 131 via meteor scatter (m.s.). Stations in the UK known to have made an m.s. contact with 3V8BB include G0CUZ, G0FIG, G0GMS, G0KAS, G1HWY, G3IMV, G3WZT, G4AEP, G4FUF, G4PIQ, G4RKV and G4YTL.

Beacon Operational

The beacon **GB3REB** is now operational again on 70.010MHz following a move of QTH to its new site near Camberley, Surrey. The beacon is running 28W e.r.p. from a 2-element Yagi beaming at 330°. Reception reports should be sent to the beacon keeper **D. Ferigan G3ZYV**.

Changes have recently been made to two of the three beacons operational from the **GB3LER** beacon site situated in the Shetland Isles. The 6m (50MHz) unit is again radiating on 50.064MHz after successful installation of a new antenna.

Deadlines

That's enough for this time. If you have any news, comments, photographs for your column or entries for the all-band tables please send them to me by the end of the month to Yew Tree Cottage, Lower Maescoed, Herefordshire HR2 OHP.

You can also contact me via packet radio @ GB7MAD, the DX Cluster @ GB7DXC or E-Mail via

davebu@mdlhr1.igw.bt.co.uk Alternatively you can telephone me on (01873) 860679.

The power output for GB3LER is 45W into a folded dipole aligned for maximum north-south radiation. The antenna was designed and built by Dee-Com at the request of an anonomous supporter of the beacon project.

The beacon keeper, Andy Steven GM4IPK, passes on his thanks to both Dee-Com and the very kind person who arranged the procurement of the antenna. Without that support it would have been many more months before the 50MHz beacon had returned to service.

The 2m unit (144MHz) operating on 144.965MHz uses two 6-element Yagis, one beaming at 45° and the other beaming at 135°. This beacon has been running on reduced redundancy for some time with full power (150W) in the north-east feed and low power (10W) in the southeast feed. (Normally both antennas are fed with 150W each.)

During September the situation was reversed with full power being connected to the south-east antenna to cover any possible tropo openings experienced during the autumn months. The low power in the northeast direction will still provide adequate auroral indication.

Andy reports that he took the decision to leave high power in the north-east feed during the summer to provide indication of ionospheric scatter modes in northern latitudes during this period. During 1995 the GB3LER beacon was heard on many occasions in northern Scandinavia via this propagation mode.

MuTek are expected in Shetland later this year to resolve some outstanding issues with the high power installation. It's expected that both p.a. stages will be returned to operational service at that time.

Allan Duncan GM4ZUK is now the beacon keeper for the GB3ANG series of beacons currently operating on 70.020, 144.975 and 432.980MHz. Allan is considering building a beacon for the 1.3GHz band if there is sufficient interest. Please contact him if you support this proposal.

Tables Return

I haven't run v.h.f. tables for a number of years but now intend to return them for the 1997 period. Hopefully it will stimulate some more activity on the various bands above 30MHz.

Entries can be for any band, any mode. You only need to include details of the number of counties, locators and countries worked on each band. And of course your callsign.

END

Carrying on the Practical Way - Continued from page 47

L1 is open to experimentation. The tapping ratio of L1 seems to work well at about 3:1.

When experimenting with turns for L1, the main requirement is to be able to use R1 to induce (and stop) oscillation across the whole tuning range. Try it and see!

The breadboard technique would probably be the best approach for the receiver. However, I built mine 'ugly' fashion on a piece of printed circuit board (p.c.b.) material.

The front panel does need to be metal to prevent hand capacitance disturbing the regeneration point. And again I used a piece of p.c.b. material.

Rigid mounting of C2 and L1 is essential. I mounted the bottom of the varicon capacitor to the base board using a hot glue gun. This capacitor is fitted with a 8:1 in-line epicyclic slow motion drive.

The 35mm canister was cut down in size and also mounted to the base board with hot glue. The controls Tune, Bandspread and Volume are front panel mounted.

The audio amplifier chip is wired 'dead bug'

fashion on the base board with the pins pointing upwards. Remember to count the pin numbers as inverted!

Transistor Tr2 is mounted leads upwards held in place by bending over and soldering the emitter lead to ground. A three tag group board is used to mount Tr1 above the base board and the other components are point to point wired around Tr1.

I think it's best to build the receiver 'back -tofront'. Build the audio amplifier first and test it, add the audio pre-amplifier and test it. Then complete the rest of the receiver.

Real Radios

Regenerative receivers are real radios...the user has to operate them! For a.m. stations the feedback control is set just below the point of oscillation and for c.w. and s.s.b. signals just above the point of oscillation.

The correct point is usually marked by a rushing sound in the output. The tuning is by means of C2

with use of the bandspread, if fitted, to allow fine tuning.

The main problem is that these controls interact with each other. The feedback control will require readjustment as the receiver is tuned and further readjustment according to the strength of the received signal. So it's a real 'hands-on radio' receiver.

My approach is to roughly set the feedback control according to the tuning point, find that station and then re-adjust the feedback. The bandspread control, if fitted, is set at midway and then adjust to fine tune required signals. But the process is soon learned by using the receiver.

There's enough audio output to drive a small loudspeaker but walkman type phones work well. I did not bother to fit an on/off switch but used the snap on connector for the PP3 battery.

My advice is to just build the receiver. It can be done in an evening at low cost and will give a lot of enjoyment and a real insight into the earlier days of radio reception. Go on...have a go and rediscover 'real radio'! **PW** Due to the fast turnround of popular secondhand items, readers should check on availability of advertised stock. In other words...if you spot something you fancy...don't delay or you could miss it!

YOUR GUIDE TO SECOND-HAND EQUIPMENT

WATERS & STANTON 01702 206835

HF TRANSCEIVERS INDEX QRP PLUS Compact QRP HF transceiver £529 KENWOOD TS.440S HE transceiver £629 MFJ 9040 40M CW 5w portable transceiver £129 MFJ 9030 30M CW 5w portable transceiver £129 TENTEC SCOUT Mobile HF transceiver £549 TRIO TS-530SP HF transceiver £369 TRIO TS-530S HF transceiver £349 TRIO TS-830S HF transceiver £399 YAESU FT-7B + DVFO HF transceiver with digital VFO £299 YAESU FT-890 HF transceiver £699 VHF/UHF TRANSCEIVERSMOBILE / BASE STATION ADI AR-146 2m 50W mobile transceiver £199 ALINCO DR-610E 2m/70cms FM mobile transceiver £449 ICOM IC-25E 2m 25W FM mobile transceiver £179 KENWOOD TM-251E 2m 50W FM mobile transceiver £289

KENWOOD TW-2550 2m 25W FM mobile transceiver £169 KENWOOD TR-751E 2m 25W multimode transceiver £499 KENWOOD TR-9000 2m 10W nultimode transceiver £249 STANDARD C-58 2m 2W multimode (like FT-290RI) £159 YAESU FT-290RII 2m multimode portable transceiver £369

VHF/UHF TRANSCEIVERS BANDHELDS/PORTABLE ADI 145 2m Handheld £129 ALINCO D.I-180 x2 2m handheld £109 ALINCO DJ-190E 2m handheld £159 ALINCO DJ-580 x3 2m/70cms handheid £299 ALINCO DJ-G5 2m/70cms handheld Ex-demo £299 CTE CT-1600 2m handheld, thumbwheel £99 ICOM IC-P4ET 70cms handheld £199 ICOM IC-W2E 2m/70cms handheld £199 ICOM IC-32E 2m/70cms handheld £199 ICOM IC-W21E 2m/70cms handheld £299

ICOM IC-M12 Marine band transceiver £99

HAYDON COMMUNICATIONS 0181-951 5781/2

HF TRANSCEIVERS/ RECEIVERS TS-508 HF As new £649.95 TS-850S HF VGC £1099.95 IC-725 HF VGC £549.95 IC-735 HF As new £649.95 TS-140S HF VGC £649.95 TS-404SAT 3 available from £649.95 FT-980 HF VGC £549,95 TS-530S Excellent condition £429.95 HF-150 RECEIVER As new £299.95 HF-225 As new + key pad £349.95 FRG-100 As new £399.95 R-5000 + VHF converter £799.95 R-2000 + VHF converter £399.95 R-8E As new £749.99 TS-430S HF TCVR VGC £549.99 FT-840 HF TCVR As new £679.99 NRD-535 + ECSS UNIT As new £1149.99 NRD-525 +RS-232PCBI VGC £699.99 HF-150 Complete in the rack PR-150 As new £549. SP-150 VHF-UHF base/mobile FT-726R 2m/70cms + 10m £649.99 FT-736R 2m/70/6m as new £17.49 99 TM 241E 50W FM mobile £229.95 DR-130 50W FM mobile £219.95

DR-130 50W FM mobile £219.95 FT-290R VGC All mode £299.95 DR-510 HI-PWR dual band MOB £329.95 IC-260D 2m all mode £269.95

HAND HELDS

DJ-580 As new 2/70 £299.95 DJ-560 Excellent 2/70 £299.95 TH-79E As new 2/70 £29.95 TH-77E As new 2/70 £219.95 TH-71E 2m/keypad etc £149.95 DJ-191 As new 2m £169.95

SCANNERS

SONY PRO-80 As new £199.95 IC-R1 0.5-1300 MHz £279.95 PRO-26 25-1300 MHz £179.95 AR-2000 0.5-13000 MHz £179.95 R-7000 BASE 25-2 GHz £749 R-7100 BASE 25-2 GHz £999 FRG-9600 Base scanner £299.95 AX-7000 Standard base £299.95 WS-1000E H/HELD As new £229.95

A R-8000 As new £319.95 MVT-7100 As new £249.95 PRO-43 As new £149.95 MVT-8000 BASE 5-1300 MHz £299.95

LOWE ELECTRONICS 0117-931 5263

HF TRANSCEIVERS Icom IC726 HF Transceiver and 6m £625

Icom IC728 HF Transceiver £595 Trio TS120V Mobile HF Transceiver 10 watts £350 Kenwood TS4408 HF Transceiver / General coverage RX £650 Kenwood TS530SP HF Transceiver valve PA £499 Kenwood TS830S HF Transceiver £595

Kenwood TS850SAT HF Transceiver with auto ATU £1250 Kenwood TS950SD Top Range HF Transceiver £2200 Yaesu FT747GX HF Transceiver

£495 Datacomms Kantronics KAM Multimode TNC

£185 Kantronics KAM PLUS Multimode TNC V7.1 £299

VHF/UHF TRANSCEIVERS

Alinco DJ160E 2m handheld £160 Alinco D.1180E 2m Handheld £160 Alinco DRM06SX 6m FM Mobile Transceiver £215 Icom IC24ET Dual band handheld transceiver £269 leom 1C2SE 2m Handheld £150 Kenwood TH205E 2m Handheld £150 Kenwood TH28E 2m Handheld with 70cms RX £225 Kenwood TH47E 70cm Handheld £175 Kenwood TH75E Dual band handheld with speaker mic £245 Kenwood TH78E Dual band handheld £298 Kenwood TM231E 2m Mobile £195 Kenwood TM451E 70cms Mobile with 2m RX £330 Kenwood TM733E Dual band Mobile £495 Yaesu FT11R 2m Handheld £195 Yaesu FT203R 2m Handheld £149 Yaesu FT2200 2M FM mobile transceiver £289 Yaesu FT290R 2m Multimode

HF RECEIVERS AOR3030 HF Receiver £499 Icom ICR71E HF Receiver with FM and SSB Filter £600 JRC NRD535 Top class receiver £1000 Kenwood R2000 HF Receiver with

base/mobile/portable £225

VHF Converter fitted £475 Lowe HF225 HF Receiver £350

MARTIN LYNCH 0181-566 1120

Kenwood TH26E Rugged 2m handheld transceiver £149 Kenwood TM255E Latest 45w remote head 2m multimode £595 Kenwood TS140S HF transceiver £595 Kenwood TS50S Latest 100w HF mobile all mode transceiver £649 Kenwood TS50S Latest 100w HF mobile all mode transceiver £699 Kenwood TS50S Latest 100w HF mobile all mode transceiver £725 Kenwood TS830S Amateur band coverage transceiver £450 Kenwood TS850S HF general coverage transceiver, 100w. ATU ontional £1095 Kenwood TS930S HF transceiver with gen coverage £650 Icom IC Micro 3 70cms FM handheld £119 Icom IC12E 23cm I watt handheld £175 Icom IC12E 23cm 1 watt handheld £175 Icom IC725 HF all band transceiver with FM board £550 Icom IC728 Latest 100w HF transceiver with PBT & speech proc. & FM board £629 Icom IC728 Latest 100w HF transceiver with PBT & speech proc. & FM board £649 form IC735 HF transceiver with general coverage £695 Icom IC735 HF transceiver with general coverage £725 fcom IC737 Latest HF transceiver with auto ATU £995 Icom IC737 Latest HF transceiver with auto ATU £995 Icom IC751 General coverage HF transceiver £695 Icom IC901E Dual band remote head 2/70 FM transceiver £379 Icom ICPS15 Power supply unit £99 Icom ICPS15 Power supply unit £125 Icom ICPS30 Good Quality 30 amp PSU, matches top end lcom gear £149 Icom ICR7000 25MHz-1000MHz 1025MHz-2000MHz receiver £595 Yaesa FT1012D Mk1 HF Communications receiver £295 Yaesu FT1012D Mk3 HF general coverage transceiver £450 Yaesu FT227R 2m 10W FM synthesized transceiver - the original! £125 Yaesu FT23R 2mtr h/h +MH132 FNB10 chgr PA6 head-set 2 window ants m/mount £110 Yaesu FT290R 2m multimode ansociver £269 Yaesu FT290R MKII 2m 2.5W

multimode portable £349

NEVADA

01705 662145

USED EQUIPMENT ALINCO DJ-100 £99 ALINCO DJ-180 £150 ALINCO DI-EL £185 ALINCO DJX-1 £225 FDK MULTI 750X £199 FDK-700E £159 ICOM IC-725 £595 ICOM IC-W2E £275 KENWOOD TH-28E £199 KENWOOD TH-41E £159 KENWOOD TH-45E £145 KENWOOD TH-79E+SM33 £375 KENWOOD TM-221M £199 STANDARD C5200D £345 TRIO TR-2200 £99 TRIO TR-2300 £99 YAESU 790R 1 £325 YAESU FT-207R £110 YAESU FT-211RH £225 YAESU FT-290 II £375 YAESU FT-480R £299 AOR AR-800E £125 AOR AR900 £140 BEARCAT 3350A £99 BLK JAG 200 MKIII £125 COM IC-RI WIDE RX £279 REALISTIC 2036 £179 REALISTIC PRO-50 £69 ALINCO DJ-X1 £195 ICOM R-72 £675 KENWOOD R-2000 £395 KENWOOD R-5000 £699 LOWE HF-225 £375 SONY SW-IE £95 YAESU FRG-7 £175 YAESU FRG-7700+MEM £285 YAESH FRG-8800 £499 YAESU FRG-9600 £299 DAIWA 2002A £260 DRAKE TR4/AC4 £345 ICOM IC-728 £795 ICOM PS-15 £149 JST - 100 £395 IST NA-88 £45 **JST NBD-500 PSU £95** KENWOOD AT-50 £225 KENWOOD TS-120V + 100W amp £399 KENWOOD TS-180S £345 KENWOOD TS-440S £745 YAESU FL-2500 £79 YAESU FT-101 £225 YAESU FT-707 £400 YAESU FT-726R £825 YAESU FT-747 £495 YAESU FT-980 HF £699 YAESU FT-ONE £699 POWER MAX CEPT £89 SATCOM SCAN 40 £75 TEAM 3004UK £125 TEAM 3100 UK £95 NEC SPEAKER/CLOCK £69

OUTBACKER £115

PLEASE MENTION TRADERS' TABLE WHEN ENQUIRING ABOUT ANY ITEMS ON THESE PAGES!

YOUR GUIDE TO SECOND-HAND EQUIPMENT

ARC EARLESTOWN 01925 229881

HF TRANSCEIVERS Yaesn FT-990 VGC £1000 Icom IC-765 plus matching speaker £1650 Kenwood TS-850SAT plus DSP-100 as new with all accessories £1599 Kenwood TS-140S c/w AT-230 boxed **£TEL**. Yaesu FT-102 £475 Yaesu FT-102 + FC-102/FV-102DM £799 JRC JST-135HP deluxe c/w matching NBD-520 PSU (opt units fitted) £'fEL Yaesu FT-757 boxed £550 Kenwood TS-140S + AT-230 £650 Yaesu FT-747GX + FM £499 Icom IC-706 £TEL

MOBILE/BASE VHF/UHF TRANSCEIVERS

Yaesu FT-726R +2m/HF £699 Yaesu FT-726R +2/6/70/SAT £899 Kenwood TS-700 boxed £450 Kenwood TS-700S £TEL Kenwood TR-9000 £300 Yaesu FT-790 boxed £250 2 x Yaesu FT-290R Mk 1 plus accessories from £225 2 x Navico AMR-1000S from £140 Kenwood TR-751E mint condition £TEL Kenwood TM-742 + 10m module as new £625

RECEIVERS

2 x Yaesu FRG-8800 + extras from £425 Yaesu FRG-7700 plus FRT-7700/FRV-7700 £375 Icom IC-R7000 + remote control £650 Kenwoud R-5000 boxed £699 Yaesu FRG-100 VGC £375 AR-3000 boxed £550 AR-3000 boxed £550 AR-3000 boxed £550 AR-3000A VGC £675 Sony SW-77 immaculate condition £TEL 2 x 1COM IC-R71E boxed from £599

PHOTO ACOUSTICS 01908 610625

Icom IC-728 100W HF General Coverage Transceiver. (Mint Condition) £699.00 Icom IC-290E 10W 2M Multimode (Very good cond.) £269.00 Yaesu FT-707 100W 80 - 10M Amateur Band Transceiver c/w matching ATU, memory unit and Heavy Duty power supply £475.00 Kenwood TM-701E 2M/70cms Mobile Transceiver (VGC) £329.00 Yaesu FT-470 2M/70cms Dual Band Handheid £249.00 Icom IC-735 100W HF General Compress function

Coverage Transceiver c/w AT100 Auto ATU and Shure Desk mic £699.00 Kenwood TS-50S 100W HF Mobile

General Coverage Transceiver (Demo) £829.00 Yaesu FT-290R1 2M Multimode 2.5W output £249.00 Kenwood TH1-75E 2M/70cms Handheld c/w speaker mic £249.00 Tokyo HX-240 2M to HF Transverter, covers 80 - 10M Amateur Bands £189.00

Trio TM-201A 25W 2M Mobile. £179.00 Kenwood TH-22E 2M Handheld, battery box, no charger £139.00

Yaesu FT-76R 70cms Handheld £159.00 Alinco DJ-F1E 2M handheld £159.00

MULTICOMM 2000 01480 406770

Alinco DJG5 £295

AOR 3000 £499 AOR 3000A £599 AOR 3030 £499 AOR 1500EX New Stock £195 Bearcat 200XET £125 Drae Wave Meter £15 Grundig Yacht Boy 400 £90 Grundig Yacht Boy 700 £250 Hoka Code 3 V5 £325 Icom IC761 £950 Icom ICW-21E £249 Icom IC2 PET £165 Icom IC901E £325 Icom ICR7100 £899 Icom AT100 £179 Icom IC706 £875 Icom SP3 £59 Icom IC32E £189 lcom ICR100 £299 JRC NRD525 £469 JRC NRD535 £995 Kenwood TH28E £179 Kenwood TS140 £575 Kenwood R1000 £289 Kenwood R5000 £599 Kenwood TS850SAT £1159 Kenwood TS440SAT £799 Trio TS820 £359 Signal R532 £165 Universal M-8000 £599 Yaesu FT101 £299 Yaesu FRDX400/FLDX400 £299 Yaesu FT900CAT £999 Yaesu FT50R £225 Yaesu FT5100 £335 Yaesu FT290 £225 Yaesu FT29011 £299 Yaesu FT690 £299 Yaesu FT790 £279 Yaesu FT890 £755 Yaesu FT77/FP700 £459 Yaesu FT480 £249 Yupiteru MVT8000 £225 Yupiteru MVT7100EX £175 Yaesu FR50B £75 Nevada MS1000 £175

Disclaimer

Advertisements from traders for equipment that is illegal to possess, use or which cannot be licensed in the U.K, will not be accepted. While the publishers will give whatever assistance they can to readers or buyers having complaints, under no circumstance will the magazine accept liability for non-receipt of goods ordered, late delivery or faults in manufacture.

SHORTWAVE SHOP 01202 490099

HF EQUIPMENT Yaesu FT90 2DM c/w FTV902R Tvtr.(2Mtr) Yaesu 708R 70cm. H/H. £95-00 and SP902 Spkr. £495.00 Philips MX290 PMR. 2Mtr. Yaesu FT707 c/w FC700 ATU £395.00 Mic and Data inputs. £69.00 Yaesu FT102. VGC. FM.Fitted £395.00

MISCELLANEOUS. MFJ249 Antenna Analyser

£179.00 Yaesu FT101E Mint c/w Frequency counter £275.00 Datong D70 Morse Tutor £50.00 Yaesu FT101EE VGC. £250.00 MFJ 901B ATU £55.00 Yaesu FT1 c/w filters and Kenwood Yaesu FC301 ATU £135.00 MC50 Mic £395.00 Kenwood VC10 VHF converter for Yaesu FT101Z. as new £275.00 R2000 £125.00 Icom AT180 Auto ATU £145.00 Yaesu FRV VHF Converter for 7700 or 8800 £45.00 Lowe HF150 c/w Keypad and Portable option £325.00 Call for the latest update on used DX300. Gen Coverage Receiver. £135.00

EQUIPMENT AVAILABLE Kenwood R5000. Receiver. £550.00 Yacsu FR101 HF Receiver £165.00 Grundig Satellit 00 as new £265.00 Philips 2924 FM/SW Broadcast

Band Receiver. Mains/Battery £69.00 Sony 1CF2001D Mint.

Sony ICF 2001D Mint. FM/HF+AIR c/w PSU and Antennas. £175.00 Datong UC/1 HF to VHF Receive Converter. £125.00 Tokyo HX240 2Mtr to HF Transverter 3.5/7/14/21/28.MHz. £165.00

VHF/UHF Icom IC 281H 2Mtr. Mobile. 70cm Rx. Ex. Demo. Unmarked. 12mth. Guarantee. £345.00 Yaesu FT290R Mk1. c/w MMD11 Mobile Mount. VGC. £235.00 Icom IC32 Dual Band H/H. £195.00

SMC GROUP 01703 251549

HF TRANSCEIVERS PX FT757GX Yaesu HF 100W £525 PX FT747G Yaesu HF 100W £449 PX FC700 Yaesu Man ATU £169 PX FT77 Yaesu HF 100W £349 PX FP707 Yaesu PSU 12v £119 PX FTV107 Yaesu Trans. 2+70 £179 PX IC729 Icom HF +6mtr £1060 LX FTONE Yaesu HF 100W £675 LX FT890AT Yaesu HF 100W £1250 LX TS520SE Kenwood HF Valve £335 AX FT767GX Yaesu HF 100W £1450 AX FT990 Yaesu HF 100W £1650 AX IC765 Icom HE 100W £1699 RX JST10 JRC HF 100W £395 RX FT101 Yaesu HF Valve £260 RX FT102 Yaesu HF Valve £450 RX FT747 Yaesu HF Mobile £450 RX FT7 Yaesu HF Mobile £240 RX TS690 Kenwood HF/6m £1175 RX TS449 Kenwood HF 100W £750 RX IC726 fcom HF 100W £1850 RX 2K1. Icom HF L/Amp £1595

VHF/UHF TRANSCEIVERS PX FT736R Yaesu 2mtr/70cm £1195 PX FT290RII Yaesu 2mtr port £375 PX FT690RII Yaesu 6mtr port £375 PX FT690RII Yaesu 2mtr port £476 PX C500 Standard VHF/UHF £219 LX FT290RII Yaesu 2mtr port £400 LX TH21E Kenwood 2mtr port £400 AX FT790R Yaesu UHF port £310 AX FT790R Yaesu UHF port £310 AX TM-732E Kenwood 2mtr/70cm £525 AX IC2GE Icom 2mt trans £179 RX DJ160 Alinco 2mtr/70cm £355 RX DJ560 Alinco 2mtr/70cm £355 RX FT76 Yaesu 70cm port £155

RX FT212RH Yaesu 2mtr FM £175

RECEIVERS

PX R5000 Kenwood HF RX £649 PX AR2800 AOR RX M/base £359 PX AR3000 AOR IKHz - 2gHz £599 PX AR1500 AOR Scanner £225 PX AR300 AOR HF RX £475 PX HF225 Lowe HF Gen RX. £445 PX FR101 Yaesu HF Ham £175 PX FR09600 Yaesu VHF/UHF £389 PX SW-7600 Sony Portable RX. £139 PX PRO2006 Realistic B/Scanner £249

PX = Chandlers Ford HQ 01703 - 251549 RX = Reg Wards 01297 - 34918 LX = SMC Leeds 01132 - 350606 AX = ARE London 0181 - 9974476

PLEASE MENTION TRADERS' TABLE WHEN ENQUIRING ABOUT ANY ITEMS ON THESE PAGES!

AN POOLE G3YW

Ian Poole G3YWX brings this series to a close with a look at power supplies and the essential role they play in amateur stations.

Any any amateur radio stations possess a separate power supply. They are almost essential in today's stations, to power anything from a small piece of ancillary equipment up to the main rig. However, when looking at power supplies there are a host of specifications used to describe what they are capable of producing and how well they perform.

Voltage And Current

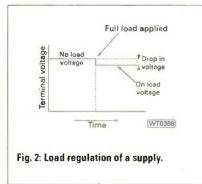
Obviously the most important parameters for power supplies are the voltage and current. Most supplies used for amateur purposes operate at around 12V, although many give the nominal 13.8V to enable them to equate to a fully charged automotive battery. In fact on most there is an adjustment to allow the final voltage to be altered to give the correct value, although this may be inside the equipment.

Even though most power supplies have a fixed voltage, some are fully variable. These types are more expensive and usually used for experimentation and prototyping. Their voltage may be capable of being adjusted up to as much as 25 or 30V and even more in some cases.

Be very careful if the supply is to be used for a 12V transceiver, even if only as a temporary measure. The full voltage could easily wreck the set. Better still do not use them on the main rig.

Current capability is another important factor. This is obviously rated in the number of amps (A) or milliamps (mA) the supply can give.

When choosing a power supply it's wise to ensure that it's not operating right up to the limit. Make sure there is some margin, otherwise the output



voltage may drop or there may be a rise in the level of 'hum' under peak loads.

Choosing the right current for an f.m. transceiver is fairly easy because the current drawn is constant during transmit. For a sideband transceiver it's more difficult to judge because it varies, rising under speech peaks. Here it's usually necessary to consult the handbook to see how large a supply is needed.

Ripple And Regulation

After the basic voltage and current requirements, it's obviously wise to know how well the power supply performs its functions including of course 'ripple' and regulation. Most supplies today are fully regulated.

Many power supplies use a linear regulator where the output voltage is maintained by varying the resistance of the series transistor or field effect transistor (f.e.t.). Nowadays switching regulators are becoming more popular.

Here a series element, normally a f.e.t., is switched on momentarily to charge up a large reservoir capacitor to the required output voltage. As it discharges the series switch turns on to give another pulse to maintain the output at the right voltage. In both of these types of regulator, the ripple and output stability when the load is changed are the two major factors.

The ripple is the amount of cyclic variation, normally measured as an r.m.s. or peak-to-peak value. For a linear regulator the ripple will be 100Hz - twice the mains frequency. For a switching regulator the frequency will be much higher, Usually between 50 and 200kHz.

Also beware the ripple for switching regulators is normally

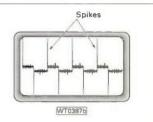
measured as an r.m.s. value, but there are usually sharp 'spikes' which can cause havoc with some circuits. As the spikes are very sharp and short they do not affect the r.m.s. value significantly, but they can be quite large as shown in **Fig. 1b**. The other aspect is load regulation. When a large load is applied to the output, the voltage will change by a small amount. This is what is called the load regulation and it's a



Fig. 1a: Typical ripple as seen on a linear regulator.

measure of how well the supply can maintain its output voltage as the current changes. For example the output may change by 10mV for a load change from 0 to 100% (i.e. no load to full load), See **Fig. 2**.

Line regulation is also given. This indicates how much the output voltage changes for a change in mains input voltage. Typically this might be a few millivolts for ±10% input voltage change.



SPECIFICATIONS

Fig. 1b: Typical ripple as seen on a switching regulator.

above the danger level the zener diode starts to conduct. This fires the thyristor which forms a virtual short circuit.

The short circuit then blows the fuse, removing the supply from the regulator and hence the set. Simple but effective!

In view of the damage which can be caused by the unlikely event of a regulator failure, it is well worth having over voltage protection. It may cost a bit more money or effort to include it in a design, but it may save its cost many times over if the power supply fails.

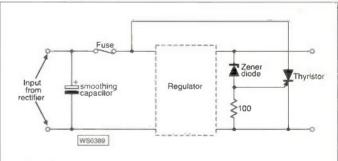


Fig. 3: A simple over voltage protection circuit.

Circuit Protection Required

Protection is required because most power supplies use some form of series transistor or f.e.t. to act as either a linear regulator or as a switch in a switching regulator. In either case if this series element fails and becomes a short circuit, it can mean that a large voltage can appear at the output.

In some cases it may be twice or even more than the required output. Naturally this could have a disastrous effect. To overcome this an 'over voltage' protection circuit is often included.

Over voltage protection circuits can operate in a number of ways, but the one shown in Fig. 3 is one of the simplest and most effective I've come across. It operates very simply. When the output voltage rises

Sign-Off

This is the last in the series of 'Specifications'. I leel that most of the important topics have now been covered, and I hope that I've been able to shed some light on some of the more confusing aspects of equipment specifications. Thank you all for your letters, comments and questions. It has been a pleasure to receive them and to write the series.

lan G3YWX



Peter Shore takes his monthly look at the broadcast bands after starting off with an idea for a listener's ideal Christmas present.

f you are searching for a Christmas present for a fellow radio enthusiast (or if you're the

wife/girlfriend/husband/ boyfriend of an enthusiast and have sneaked a look at this edition of Practical Wireless in the hope of some Yuletide inspiration), you could do worse than get him or her a copy of the 1997 edition of Passport to World Band Radio. It has been described by the New York Times as 'the closest thing to a TV guide for world band radios', and the publishers claim it's the world's largest selling short wave guide.

Passport to World Band Radio is cleverly aimed both at complete Novices, and people with an intimate knowledge of international radio listening. For people who have never switched on a radio set to listen to stations abroad before, there are simple, straightforward explanations of how to operate a short wave radio, and how to improve reception.

Then there are profiles of the principal international stations, from the Voice of Russia (VoR) to Radio France International (RFI), and a comprehensive section about what programme is on the air at what time. New for 1997 is a country-by-country listing of times and frequencies of broadcasts in English followed by a similar section covering the national languages of each broadcaster, from Arabic out of Saudi Arabia to French. German and Italian from Switzerland's SRI.

And to conclude Passport to World Band Radio - well, actually it's the last third of the publication - are the fabled 'Blue Pages'. These comprise a frequency-by-frequency table of all the short wave frequencies used by the world's global broadcasters.

The blue pages are relatively simple to use,

particularly if you are an experienced listener, but may be a little daunting for newcomers. They are right upto-date, with information for the winter period that started on 27 October.

In fact, the blue pages are more current than the white pages, as in all the white page entries the BBC is shown as using 15.07MHz, which it stopped using at the end of October, but the blue pages show the replacement channel of 15.575MHz! All in all, the book represents good value at £15.50 in the UK - and of course it is available by mail order through the *PW* Book Store!


Developments

Look out for developments at Voice of America (VoA). The station VoA Europe, broadcast on satellite and medium wave across the continent (and to other parts of the world too) may change its name.

Voice of America is negotiating with other US broadcasters on the formation of a consortium which would take over VoA Europe and run it as a private station. More news on this as it develops.

Also from VoA comes news that it is to build a short wave relay station on the Mariana Islands in the Pacific. The new station, which will cost around US\$21 million, will broadcast VoA and Asia-Pacific Network programmes. Transmitters from the former Radio Free Europe/Radio Liberty relay station in Portugal will be used, giving the station three 500kW transmitters. Badio France

International's (RFI) 24 hour-aday French service has been relaunched as an all-news station. The change, which took place on 16 September, is in response to a change in the way people in Francophone countries have been 'using' the station. It seems that they want



so RFI is now providing ten minutes of news every half-hour.

more

news.

Radio Denmark's English programme has funding only until the end of this year, so if you want to be certain of hearing it before it could, theoretically, be cut, tune in at 0938UTC on the first and third Sunday of the month on 13.80 or 15.22MHz. Contact the station at PO Box 666, DK-1506 Copenhagen, Denmark, or via E-mail through the English service producer, Julian Isherwood at jui@dr.dk.

Further Afield

Harold Buggins has been listening to stations further afield. He reports that at his home in Witney, Oxfordshire, he has managed to log on to Radio Melopia in Arequipa, Peru on 5.995MHz; Radio Victoria in Lima, Peru, on 6.018MHz; Radio Union, also in Lima, on 6.115MHz and Radio Educacion in Mexico City on 6.185MHz. Harold has heard all of these from around 0600 until fade out (although he has not specified what time that is). If anyone else has some interesting logs, please let me know via the PW offices.

One other Mexican station that can sometimes be heard in Europe is **Radio Mexico International** (RMI), although its target is the Americas. The station has Spanish and English language programmes on either 9.705 or 5.985MHz between 2300 and 0500, 1200 and 1600 and 1800 and 2300UTC. The station's address is **RMI**, Apartado 21-300, 04021 Mexico City.

European News

Back in Europe, the Maltese Voice of the Mediterranean (VoM) is back on the air, this time from Russia. Tune in to Passport To World Band Radio has been described by the New York Times as 'the closest thing to a TV guide for world band radios'. Buy yours now from the *PW* Book Store.

ROUND-UP

English at 1900-2100 on 9.765MHz which should be easy to hear as the transmitter is 500kW!

South Africa's **Channel Africa** will be funded by the South African Government up to next March. The government commission looking into the future of external radio from South Africa was swayed, according to Broadcasting Minister, **Jay Naidoo**, by the support Channel Africa received from major international organisations, other broadcasters, African states and human rights bodies.

Meanwhile in Britain, BBC World Service announced a plan to reduce its costs by more than £6 million, against a potential short fall in the 1997-98 budget of £12 million. Output of some language services would be cut, including Czech to Europe, and Cantonese.

More use would be made of the Internet to deliver Cantonese language programmes into Hong Kong. And 90 jobs would go, with volunteers sought for redundancy instead of compulsory redundancies.

All this happened just a few weeks before the opening of the BBC's new Thailand transmitting station on 31 October. The station has two 250kW transmitters, with two more to follow by next Spring.

The transmitters will come from the Hong Kong relay station which has now closed. (If you want to hear BBC World Service from Thailand, try 9.58, 6.065 and 5.99MHz for English).

That's all from me this month. Have a good few weeks listening to the short wave bands until we meet in print again next month.

END

Practical Wireless Index Volume 72 January to December 1996

The Kenwood Story by Richard Mclachlan G3OQT

Tips & Tools - Workshop Practices by Clive Hardy G4SLU

Trapezoids Triangles & Squares by Patrick Allely GW3KJW

Trials & Tribulations Of The RAE by Patricia McVey GOPXJ

Would You Be Eligible? by John Worthington GW3COI

Antenna Workshop - Delta Yagis by Ray Fautley G3ASG

Antenna Workshop - Planning Permission by Gerald Stancey G3MCK

Antenna Workshop - Tee Tuner & Skelton Cone by George Dobbs G3RJV

Antenna Workshop - Three-Band Indoor Pi-Match Antenna by John Heys G3BDQ

Antenna Workshop - Vertically Polarised 50/70MHz Antennas by David Butler G4ASR

Antenna Workshop - VHF Discone & Skeleton Discone by John Heys G3BDQ

Antenna Workshop - Voltage Standing Wave Ratio by Gerald Stancey G3MCK

Antenna Workshop - VHF/UHF Antenna Questions by David Butler G4ASR

Antenna Workshop - SWR Fact or Fiction? by Dick Pascoe G0BPS

Antenna Workshop - Trapped Dipoles by Ray Fautley G3ASG

Antenna Worskhop - The Smith Chart by Gerald Stancey G3MCK

Crystal Clear Future by Ian Poole G3YWX

RAE Casebook by Murray Ward G3KZB

Looping Over The Lawn by Ben Nock G4BXD

Make One Or Buy One? by Denis Payne G3KCR

Your Coaxial Cable - Any Good? by Don Johnson K7UGQ

The Low Down On 73 by David Butler G4ASR

Those Amazing Auroras by Ian Poole G3YWX

Three Leaged Winners by Ron Ham

Theory

33 July

19 Sept

22 Oct

36 Dec

26 June

40 July

36 May

	Part	Pg/Mth
Constructional		
A Junk Box PSU by Ken Lee-Rand G3UXA		30 Jan
A Potent Cubical Quad for 144MHz by Kevin James G6VNT A Quart In A Pint Pot by Bryan Wells G3MND		36 Apr 40 Sept
A Superbeam Experience on 24MHz by Vic Westmoreland G3HKQ		40 Sept 41 Oct
Are You Ready For CTCSS? by Mike Rowe G8JVE		24 Feb
Budget Battery Power by Ben Nock G4BXD		22 Jan
Locking The Robin To Droitwich by Mike Rowe G8JVE	Part 2	32 Jan
Low Cost Bi-directional Wattmeter by Ken Fisher GOLKX		39 May
Mobile Control Box by Fred Oliver G3LVJ		32 May
New Lamp For Old by Richard Q. Marris G2BZQ		23 Aug
One Chip - One Receiver by Steve Ortmayer G4RAW		51 Mar
Plugging Coils by Ray Loveland G2ARU		39 Dec
Power From The Sun by Ben Nock G4BXD		23 Mar
PW 'Side-By-Side' by Chris Williams G7NBP		26 Apr
PW Brassica Vertical h.f. Antenna by Maurice Schofield G4WUP PW Changer by Kevin Walker G4AES		36 June 54 Mar
PW Codecard by Terry Grice G4PSL		32 July
PW Easy 144MHz Amplifier by Ben Nock G4BXD		24 June
PW Helta - An Experimental Loop Antenna by Richard Q. Marris G20	BZQ	39 Feb
PW Remote Antenna Position Indicator Device by Peter Laitt GOIFQ		38 Apr
PW Rugby 7MHz SSB & CW Transmitter by Dave Howes G4KQH	Part 1	20 Sept
PW Rugby 7MHz SSB & CW Transmitter by Dave Howes G4KQH	Part 2	26 Oct
Shack Intruder Alarm by Jack Mckinney Gi3TZB		26 Aug
Short Twenty by Frank Lee G3YCC		27 Mar
Simple Transistor Checker by John Thornton Lawrence GW3JGA		28 Feb
Six-Whip by Kevin James G6VNT	-	24 Jan
Sprat Transceiver by George Dobbs G3RJV	Part 1	38 July
Sprat Transceiver by George Dobbs G3RJV Suspend-A-Loop by Kevin James G6VNT	Part 2	38 Aug
The Dipole Antenna - Our Flexible Friend by Matt Probert		36 Sept 28 June
The Hairpin Match Revisited by Roy Quantick G3UGL		28 Aug
The Handy From Tandy - Revisited by Mike Hadley G4JXX		26 May
Turn & Tune - A Variometer Tuner by Anthony Langton GM4HTU		58 Nov
Up The Pole - The PW Trolley Mast by Jack Frizzell GOLEO		42 Aug
Wooden Wonder For Two by Maurice Schofield G4WUP		32 Mar
Errors & Updates		
Harding's Home-brew Pgs 36 - 38 Dec '95		24 Mar
PW Helta - An Experimental Loop Antenna Pgs 39 - 41 Feb '96		24 Mar
Features		
Amateur Radio In The Maldives by Nick Plumb G0PBV		43 May
Amateur Television - An Introduction by Graham Hankins G8EMX		18 Dec
An Effective Earth System by Roy Ratcliffe GW3KZW		40 Apr
Broadcasting On A Shoestring by Jim Lee G4AEH		25 Nov
Carry On Cruising With Kenwood by Bryan Coleman G0ICN Computing & Radio - Do They Mix? by Mike Richards G4WNC		25 Oct
Computing Technically by Gerald Stancey G3MCK		26 Dec 30 Dec
Dayton HamVention '96 Holiday Report by Rob Mannion G3XFD		18 Oct
Electronics Servicing For The Radio Amateur by John Beaumont G3	NGD	48 May
Farewell To Ferranti by Ian Poole G3YWX		31 Feb
Five And Nine By Force Four by Ron Wilson G3DSV		42 Apr
Hebridean Holiday by Peter Walker G4HHH		42 Feb
Holly's Hobby - Building The Pitney by Holly Sibley		13 Dec
Invisible Power by Gordon King G4VFV		30 Aug
Key Tips by Peter Barville G3XJS		30 July
London Show Report by Rob Mannion G3XFD		40 May
Lucky Lutterot by Jan Lutterot GOLUT		31 Mar
Meters Made - Taiwanese Style byMike Haydon G1KVO Morse Methods by John Goodall G0SKR		42 July
My Kind of Holiday - The Island Of Mykonos by Phil Whitchurch G3	SWH	26 July 41 May
Practical Wireless 144MHz QRP Contest Results by Neill Taylor G4HI		34 Nov
Practice Makes Perfect by Pay Claster G4SSH		00110

Book Reviews	
Basic Radio & Electronic Calculations (Using The Casio Scientific Calculat	tor) 48 Dec
Electronics Service Manual	46 Aug
More Out Of Thin Air	18 Jan
Reviews	
ADI - AR-146 Mobile Transceiver by John Goodall GOSKR	20 Apr
AKD Target HF-3 Communications Receiver by Rob Mannion G3XFD	21 Nov
Alinco DJ-190 VHF FM Transceiver by Elaine Richards G4LFM	28 May
Alinco DJ-S41 430MHz Transceiver by Ken Smith G3JIX	53 Nov
Alinco DR-605 VHF/UHF FM Transceiver by Leighton Smart GW0LBI	38 Oct
Cobwebb Antenna by John Heys G3BDQ	32 Apr
Cushcraft R7000 Vertical Antenna by Steve Locke GW0SGL	28 Sept
Garmin GPS 45 Personal Navigator by Peter Barville G3XJS	18 Mar
com IC-706 HF & VHF Mobile Transceiver by Richard Newton GORSN	20 Feb
com IC-T7E Dual-Band FM Transceiver by 'Tex' Swann G1TEX	32 June
Kenwood TRC-80 Professional HF Transceiver by Mike Devereux G3SED	23 May
MFJ-9406 50MHz Transceiver by David Butler G4ASR	22 July
Quickroute 3.5 by Tex Swann G1TEX	44 July
Revex W200 SWR & Power Meter by Leighton Smart GW0LBI	19 Aug
SWR-50RM Antenna Tuning Unit by 'Tex' Swann G1TEX	28 Apr
he Chelcom 3-Band Windom Antenna by John Heys G3BDQ	30 Oct
he MyDel Multi-Trap Antenna by Eric Gray G3CPS	32 Dec
Natson 2090H Add-On Linear Amplifier by 'Tex' Swann G1TEX	36 Jan
aesu FT-3000M 144MHz Mobile Transceiver by John Goodall GOSKR	21 June
Yaesu FT-50R Dual-Band Hand-Held Transceiver by Clive Hardy G4SLU	36 Aug
Show Guides	
The Essential Guide To The London Show	
Picketts Lock - The Beginning	37 Mar
ditor's Corner	38 Mar
Vews	39 Mar
loor Plan	41 Mar
Questionnaire	42 Mar
lintage Fair	48 Mar
The Leicester Show	
25 Years and Counting	40 Nov
loor Plan	42 Nov
show News	44 Nov
	52 Nov

Part

Pg/Mth

20 Aug

24 Sept

38 June

44 Feb

34 Dec

42 June

31 Sept

61 Mac

58 Mar

48 June

44 Oct

30 Apr

60 Nov

44 Sept

42 Jan

44 May

44 Aug

37 Feb

40 Dec

20 Jan

37 July

22 Apr

38 Sept

38 Jan

Practice Makes Perfect by Roy Clayton G4SSH

The First 100 CW QSOs by Richard Lau GOTBX

The Good Old Days by Jack Belcher

Satellite Radio - An Introduction by Simon Spanswick

Soldering Success Isn't A Secret| by Paul Essery GW3KFE

The 14th Annual Practical Wireless 144MHz ORP Contest Rules

Rounding-Up To The RAF

by Neill Taylor G4HLX

Practical Wireless Index Volume 72 January to December 1996

Regulars

Bargain Basement

59 Jan, 59 Feb, 75 Mar, 59 Apr, 58 May, 59 June, 58 July, 58 Aug, 58 Sept, 58 Oct, 72 Nov, 58 Dec.

Bits & Bytes - The Computer In Your Shack by Mike Richards G4WNC

51 Jan, 54 Feb, 66 Mar, 50 Apr, 55 May, 52 June, 55 July, 54 Aug, 54 Sept, 48 Oct, 66 Nov, 28 Dec.

64 Oct, 48 Nov, 64 Dec.

Broadcast Round-Up by Peter Shore

53 Jan, 57 Feb, 73 Mar, 57 Apr, 56 May, 57 June, 56 July, 56 Aug, 55 Sept, 55 Oct, 71 Nov, 55 Dec.

Buyers Guide 80 Nov.

Carrying On The Practical Way by George Dobbs G3RJV 24 Aug, 32 Sept, 36 Oct, 30 Nov, 44 Dec.

Club Spotlight

16 Jan, 16 Feb, 16 Mar, 16 Apr, 20 May, 18 June, 18 July, 16 Aug, 16 Sept, 16 Oct, 16 Nov, 16 Dec.

Competitions	
Wordsearch	9 Feb.
Spot The Difference	9 Mar.

Dayton '96 Promo 18 Jan, 33 Feb, 49 Mar.

Editor's Keylines by Rob Mannion G3XFD

9 Jan, 9 Feb, 9 Mar, 9 Apr, 9 May, 8 June, 9 July, 9 Aug, 9 Sept, 9 Oct, 9 Nov, 9 Dec.

Endnotes 67 Jan, 67 Feb.

Equipment Specifications - The Mysteries Explained by lan Poole G3YWX 46 Jan, 51 Feb, 64 Mar, 49 May, 55 June, 47 Aug, 53 Sept, 54 Dec.

Focal Point - The World of ATV by Graham Hankins G8EMX 58 Feb, 58 Apr, 58 June, 57 Aug, 57 Oct.

HF Far & Wide by Leighton Smart GW0LBI 56 Jan, 56 Feb, 70 Mar, 56 Apr, 52 May, 56 June, 50 July, 52 Aug, 50 Sept, 54 Oct, 68 Nov, 49 Dec.

News '96

26 Jan, 26 Feb, 12 Apr, 12 May, 12 June, 12 July, 12 Aug, 12 Sept, 12 Oct, 12 Nov, 12 Dec.

Novice Natter by Elaine Richards G4LFM 12 Jan, 12 Feb, 12 Mar, 14 Apr, 18 May, 16 June, 16 July, 14 Aug, 14 Sept, 14 Oct, 14 Nov.

Packet Panorama by Roger Cooke 58 Jan, 74 Mar, 57 May, 57 July, 56 Sept, 74 Nov.

PW Book Store

63 Jan, 63 Feb, 79 Mar, 63 Apr, 63 May, 63 June, 63 July, 63 Aug, 63 Sept, 63 Oct, 46 Nov, 63 Dec.

Radio Diary

31 Jan, 30 Feb, 28 Mar, 18 Apr, 16 May, 20 June, 20 July, 18 Aug, 42 Sept, 21 Oct, 13 Nov, 9 Dec.

Receiving You

10 Jan, 10 Feb, 10 Mar, 12 Apr, 10 May, 10 June, 10 July, 10 Aug, 10 Sept. 10 Oct, 10 Nov, 10 Dec.

Scene USA by Ed Taylor WT3U 49 Jan. 48 Mar. 48 July. 52 Oct.

Valve & Vintage by Ben Nock G4BXD 49 Feb, 48 May, 48 Aug, 62 Nov.

Valve & Vintage by Charles Miller 40 Jan, 44 Apr, 46 July, 46 Oct.

Valve & Vintage by Phil Cadman G4JCP 62 Mar. 46 June. 46 Sept. 42 Dec.

VHF Report by David Butler G4ASR 54 Jan, 52 Feb, 68 Mar, 54 Apr, 50 May, 50 June, 52 July, 50 Aug, 48 Sept, 50 Oct, 64 Nov, 50 Dec.

Special Offers

Cushcraft R7000 Multi-Band Vertical Antenna	37 Sept
More Out Of Thin Air	18 Apr
Practical Wireless Subscriptions - Free Binder	19 June
Practical Wireless Subscriptions - Free Book	16 May
Practical Wireless Subscriptions - £50 for 3 years	18 Sept
Practical Wireless Subscriptions - Free Reference Chart, 2m & 70cm Datacards	20 July
UK Scanning Directory	29 Aug
Practical Wireless Free For 1 Year	21 Oct
Practical Wireless Christmas Subscription Offer - Free Earpiece, Speaker or Clip	24 Dec

Special Prize Competitions	
CobWebb Antenna & Mosley Antenna	25 Apr
ADI AR-146 Mobile Transceiver	17 May
IC-706 HF & VHF Mobile Transceiver Part 1	30 May
IC-706 HF & VHF Mobile Transceiver Part 2	9 June
IC-706 HF & VHF Mobile Transcelver Part 3	21 July
Air Tattoo Tickets 20 & 21st July	31 June
Star Buy	
The ARRL Handbook for Radio Amateurs 1996	62 July
Passport To World Band Radio 1996	62 Aug
Practical Wireless Binders	62 Sept
Radio Amateurs Examination Manual & How To Pass the RAE	62 Oct
Guide To FAX Stations 1995/1996	82 Nov
Radio Amateurs Map Of The World & QTH Locator Map Of Europe	62 May
More Out Of Thin Air	62 Dec
Subs Club Special Offers	
The Radio Amateurs' Question & Answer Reference Manual	17 Feb
Free Gifts	
The Practical Wireless Handy Reference Data Chart,	Јап
PW Pull-Out Wall Planner	Feb
The Practical Wireless Antenna Data Reference Chart	May

The Practical Wireless Morse Data Chart

1997 MEJ Radio Products Catalogue

Don't forget we have still available *PW* back issues for 1996 as well as 1991, 1992, 1993, 1994 and 1995. But hurry as stocks are limited. To order back issues either use the Order Form on page 62 of this issue or telephone the Credit Card Hotline on (01202) 659930. Back issues for 1991 and 1992 are available for just £1 including P&P, all others are £2.30 including P&P.

Aug

Dec

Advertisements from traders or for equipment that is illegal to possess, use or which cannot be licensed in the UK, will not be accepted. No responsibility will be taken for errors.

You should state clearly in your advert whether the equipment is professionally built, home-brewed or modified.

The Publishers of *Practical Wireless* also wish to point out that it is the responsibility of the buyer to ascertain the suitability of goods offered for purchase.



Adverts are published on a first come, first served basis. All queries to Zoë on (01202) 659910.

All adverts should be sent to: Zoë Crabb, Bargain Basement Free Ads, Arrowsmith Court, Station Approach, Broadstone, Dorset BH18 8PW.

For Sale

386SX 33MHz motherboard with cpu, 4 x 1Mb simms, Conner 85Mb HD, Trident 9000 VGA board with manual, driver/utils disk at 1/10 plus IDE, FD controller board, cables, £85 Michael Watkins GONBB, Kent. Tel: (01227) 266460.

80/W petrol gen., also R107, R206, S36, S37, AR88 and teleprinters No 7, etc., best offer secures. Also am. 50W amp and p.s.u. WW2, both huge, very heavy. Offers. Also B40, etc. Anthony, Milton Keynes. Tel; (01908) 373114 after 8pm

Air operated antenna mast, 85 feet extended, 12 feet lowered, works from tyre pump, ideal for field days or small gardens, offers, evenings or weekends, Roger GOTES, Northants. Tel: (01933) 650729.

Alinco DJ-162E 144MHz f.m. band-held transceiver with six AA NiCadsE125on.o. Evershed Megger, 500V battery operatedE25 o.n.o. Both items in v.g.c. G3MA, 40 Carlion Road, Gloucester GL1 5DY, (no Telephone)

Alinco DR-590 dual-band 2m/70cm (144/30MHz), manuals. Revex D24 duplexer. Diamond 770R dual-band mobile antenna. ZL special 7-element 70cm beam. £350 o.v.t.o. Looking for FF-690R 50NHz m/mode or similar. Chris G7NRO, QTHR. Tel: (01642) 53345.

Amiga 500, 1Mb upgrade, loads of software, mouse, joystick, £100 o.n.o. Wanted KW2000B h.f. transceiver and p.s.u., not too expensive, Lee, G4RKV (not QTHR). Tel: (01227) 742109.

AOR 3000A, mint condition, 100kHz. 2036MHz plus CL:P5130 MkII log periodic beam antenna, both boxed with manuals, £650 o.n.o. P-ex considered for TS-50 lbf, radio, must be mint plus cash. Tel: Cleveland (01642) 883718 evening or (01642) 883365 daytime.

Astron RS-50A 13.8V/50A power supply, good condition, £100. Professionally built, unmodified p.s.u. Tel: (01827) 59155.

AVO multimeter - meter leads, £5 pair. Also leather case, 50MHz oscilloscope, model 0755 (twin beam) counter, Eddystone 840 receiver, would exchange for valved wireless sets. Tel: (01872) 862291.

BC348-0 1940 aircraft receiver, perfect working order, 240V a.c. 1924/6 radio receiver with BTH L/speaker, horn type. Tel: Devon (01395) 445392.

Bush stereo radiogram SRG110, manufactured 1964, Iw/m.w/f.m., Garrard autochanger, 16/33/45/78, valved, full working order, floor standing, wooden cabinet. Mahogony finish, slightly scratched, 33W x 15D x 29H (inches), £20. Delivery extra. Walier, Ponetract. Tel: (10)777 (511229.

C12 + R Box, cables, headset, £79, 38 Set, £35 C42 + p.s.u., R Box, headset, cables, £175. RT77/GRC9 transceiver, £55. Morse signal lamp with key, £10. Class. °D* wavemeter, £10. Tel: Yorkshire area (01274) 824816.

CapCo magnetic loop antenna. 80m (3.5MHz), less control box, good working order, 279.99. TAR Communications 144MHz 7-element ZL special antenna, boxed, £34.99. Tcl: Oxon (01869) 244166.

Cltizen 120+ dot matrix printer, as new, boxed, 200 sheets, continuous paper, 11in x 240mm. 285. Global CX401 antenna switch, new/boxed, 230. GPV-7 Jechement collinear, stainless steel, 220, as new, *RadCom* 1980-1995 complete, pristine condition, £30. No offers please, carriage extra. G2FZU, Notts. Tel: (01636) 813847.

Commodore 128C computer, two drives, 157-81, REU 1MHz, colour monitor 1901, Star 200 colour printer, TNC for packet, loads of software, manuals, mouse, ps.u.s. cables, £450. Perfect working order, GIFEI, QTHR, Tel: Devon (01271) 870024.

Crossed field loop antenna (h.f.) indoor/mobile use, includes phasing unit and cables, £100. Tel: Isle of Lewis (01851) 706099.

Datong v.l.f. converter, brand new, but

unwanted, receipts verify, cost, £39, will sell for, £25 plus postage. B. Williams GWOGHF, QTHR. Tel: Cardiff (01222) 703429, Dentron 1kW a.t.u., (superb tuner +) c/w

Dentron IkW a.t.u., (superb tuner +) c/w h/book, 599 inc. P&P. Also wanted "Top band" band spread coil for HRO. Peter, Cleveland. Tel: (01287) 634397 9-5pn.

Drake items, all pristine, TR4310, R4245, RR2, RR1, DSR1 with spares, manuals and extras. Serious replies only. Thanks, G3YFK, Nr. Shrewsbury, Tel: (01743) 884858. Eddystone 770U v.h.f./u.h.f. a.m/f.m. receiver. 150 to 500M14z, fair to good condition, £85, BBC Master computer, disk drive, colour monitor, printer, £125. Tel: Birmingham 0121-

475 8647. Eddystone receivers, 770R x 2 and one 770U, all three in mint condition mechanically, but in need of circuit renovation to make them work. Open to offers, Buyer(5) to collect. John, London, Tel: 0181-362 5220 (work) or 0181-807 3859 (home).

FT-101E h/book, mic., v.g.c., £150 o.n.o. Also original metal Morris 1000 sun visor 1956, £30 o.n.o. Tony, Colchester, Tel: (01206) 575035.

FT-290B Mkl 2m (144MH2) multi-mode, good condition, £175. FRG-7700 comms RX plus FRV-7700 v.h.f. converter, £200. FRDX500 amateur bands receiver, 160 (1.8MH2) to 2m (144MH2), £75. Can be air tested at this QTH. John 66HRQ, Norfolk/Suffolk borders. Tel: (01842) 878703. Free delivery to handicapped persons 50 miles.

FT-301S h.f. transceiver, no WARC, 10W solid state output, mic., manuals, £235 o.n.o. Good working order, ideal first rig or portable. Mike G4GER, Wiltshire, Tel: (01793) 539640. FT-747 all-band general coverage, c.w. filter fitted, manual, £425. GW3COI, Abersoch. Tel: (01758) 712675.

FT-747 general coverage h.f. 100W rig, c/w c.w. filter, manual, £425. GW3COI, Abersoch. Tel: (01748) 712675.

FT-76 70cm (430MHz) hand-held transceiver, spare NiCad and charger, £150 o.n.o. Icom IC-U16T, 100 channels, 70cm (430MHz) handheld transceiver, 2 cell cases and p.s.u. lead, £120 o.n.o. Ideal Novice rigs, TeL Sussex (01444) 441460 after 8pm please.

Grundig Yacht Boy 500 with RDS and s.s.b., new, boxed with warranty, £135. Tel: London 0181-785 7314.

Heathkii SB301 and SB401 Shure 444 mic., Datong cf. clipper, complete working h.f. station in clean condition, offers, circa, £175, Tel: Birmingham 0121-430 2929 evenings. IC-740 100W rig with RTTY/f.m. and ac./d.c. option, £425, bowe HF-225 with

Gruden and Carl an

Icom IC-575H 100W dual-band multi-mode 6/10m speech readout. Trio 4000 25W dualband f.m. 270cm, 10A p.s. ut triplexer, full packet equipment for white stick users, allmode TNC, £1550 or split. Bill GW0PQI, Gwynedd. TE: (01492) 623672.

Icom IC-740 h.f. transceiver, Curtis keyer, 250Hz, c.w. filter, WARC bands, f.m. c.w., RTTY, s.s.b., int. p.s.u., mics X, manuals and Icahi at.u., f.b. condition, £450 inc, del or offers to G3VGH, FT708 + spkr. mic., p.s.u., 70cm, £85 o.a.o. TeL' York (01904) 769245.

Icon IC-T7E with speaker mic. and dual-band mobile whip, £250. PRO2036 base scanner, £140. Sony ICF-SW1E, £80. Buyer must collect. Tel: Renfrew 0141-885 2022,

Icom IC2000H 2m (144MHz), 50W, boxed, manual, three months old, 2m mobile whip, £210. Andy, Wigan. Tel: (01744) 895390.

Index QRP Plus, £400. Ten-Tec Century 22 c.w., £200. Trio JR599SC h.f. 2m (144MHz) and 6m (50MHz) receiver, £150. CapCo 10-20m loop, £100. MOA/L, Essex. Tel: (01708) 250578 evenings or weekends.

Jaybeam J-element tri-band antenna, type TB3 MkII, 14-21-28MHz, complete with Hy-Gain BN-86 balun, also assembly and installation, instruction manuals, can dellver locally, £95. Mick GONBB, Kent. Tel: (01227) 266460.

JSI 125 h.f. TX with matching power supply and speaker, mint. boxed, plus latest spec., smart tuner SG 2307, a gift at, £850 for JRC quality and rapid tuning. Dave GW0DXO, Gwynedd. Tcl: (61248) 353619 or (01248) 372200.

Kent Morse trainer, £35, perfect condition. Yaesu FT-101E h.f. transceiver with manual, mic., good condition, £150. Tel; North Wales (01745) 852691.

Kenwood R2000 receiver v.g.c., 150kHz -30MHz, plus v.h.f. 118-174MHz, boxed with manual £375o.n.o. Tel: Worthing (01903) 262591

Kenwood R5000 + VC20 + s.s.b. fulter, £795. NRD JRC525, £595. Both mint. Makers boxes with manual, circuit, etc. Tel: Beccles (01502) 711880.

Kenwood Station monitor SM220 with Panadapter fitted, as new£2000.n.o. G0DWO QTHR.

Kenwood TM-251E 2m (144MHz) f.m. transceiver, 50W, Heatherlite mic., boxed, as new, never used mobile, £275 inc. delivery. Barry GORZI, Cumbria, Tel: (01946) 812092.

Kenwood TR-751A 144MHz all-mode, 25W output425. KW202 & KW204 good condition51 50 the pair. Heathkit SB220 2kW linear amplifier with new Eimac valves (tubes)£500. Home-brew antenna junerf.100, Tel: (01925) 223067

Kenwood TS-120V h.f., PS20, SP120, £350. Yaesu FT-902DM, £350, FT-101E, £200. F1.22772, TS-770, £400. Drake R4B, £150. Icom 260 2m (144MH2), £175. Wanted Navico AMR1000 E71 June 1982, Kenwood SM220. Dave, Norwich. Tel: (01603) 745512.

Kenwood TS-1408 h.f. RX/TX, excellent condition, boxed with manual, £450. Also D/11 R210 h.f. TX/RX with manuals and complete spares kit, buyer collects, £650. W. Powell, Herts. Tel; (01763) 245887.

Kenwood TS-42E, one month old with case, cost, £303, sell (or, £250 or swap for Yassu FT-1012D110 or 70 with cash difference. Also for sale, Adonis AM303 desk mic, £45. Mike, 18a High Street. Hoyland, nr. Barnsley, S. Yorks S74 9AB. Tel: (01226) 742971.

Kenwood TS-4405 with Kenwood PS-50 matching power supply, auto a.t.u., c.w. and s.s.h. filters fitted, this unit has had little use and is in excellent condition, price, 5800, may split. Barry, Ayrshire. Tel: (01475) 672040.

Kenwood TS-8305 mint condition used 30 minutes only, with headset boom-microphone. All supplied boxed with manual£550. Explorer:1.5kW linear amplifier unused, mint condition£750. Buyer pays carriage. Mike Dunning GD0HYM, 1cl: lsle-of-Man (01624) 833037 (Daytime only)

Kenwood TS-830S, c.w. filter, workshop manual, £425. DFC230 remote vf.a., mobile bracket, mic. £55. Both v.g.e., buyer collect/pay carriage. Duncan, Milton Keynes. Tel: (01908) 562009.

Kenwood TS-870 d.s.p. transceiver, mint, used mainly QRP. £1650 inc. carriage. AMT3 RTTY/AMTOR, £65. MC85 desk mic., £65. G3YCC, Hull. Tel: (01482) 650410.

KW2000E with matching Q-multiplier and instruction manual, £200. Tel: S. Glamorgan (01446) 750748.

Marine band transmitter, valve, would convert to top band (1.8MHz), no p.s.u., also have vintage 'scope, mol 13A, offers or swap for r.f. signal generator in good working order R. Burrell, 2 Clachanlish. Berinsdale, Isle of Skye IV51 9NY.

MCL data decoder, RTTY, c.w., FEC, ARG with TV monitor, all manuals, books with Star LC100 colour printer, the lot, £175 o.n.o. Tel: 0181-658 2440. Navico AMR1000S 144MHz f.m. mobile transceiver, very good condition, boxed with manual, 25W output, £100. Tel: W. Yorkshire (01924) 440748.

Navtex professional receiver, never used afloat, mint, £145 o.n.o. Signal R535 vh.f./u.h.f. airtand receiver, power supply, excellent, £260. NRD535 Lowe mods, filters, matching speaker NVA319 with filters, excellent condition, £975 o.n.o. Tel: Warwlecks (01926) 854556.

NRD525. like new, boxed, £550. lcom R7000, 25-2000MHz, vg.c., boxed, £550. Kenwood R5000 h.£ + vh.f. conv., vg.c., manual, £600 Parasonic DR29 s.w.r. digital (m./m.w.f.w. 1.6 to 30MHz, £150. Pye Cambridge valves radio, nine bands, excellent condition, sound, £50. Wanted 30-S-1 KWS-1 75A3 75A1. Tel: London 0181-813 9193.

PRO44 hand-held scanner in mint condition, covers 68-88, 108-136.975, 137-174, 380-512MHz, not even one year old, £90 o.n.o. Tel: Essex (01255) 679521 after 5.30pm or (01255) 673607 weekdays 9am to 5pm.

Pye MX294 IIi band TX/RX 2m (144MHz) 16 channel ex-pm, £55 o.n.o. + P&P. Also Racal RA17 shot wave RX, 0.300Hz, v.g.e. 230V a.c., £140 o.n.o. + carriage (heavy). Prefer buyer collects. Mr Pavey, Hants. Tel: (01730) 263104 after 6pm.

QRP MFJ-9420 s.s.b. and c.w., as new, £159. Sudden 30m (10MHz) OXO TX, £29. 80m (3.5MHz) TX/RX OXO, £39. Howes metal chassis, all 80m (3.5MHz) functions installed, lovely e.w. rig. £109. John GOEIN, 12 Gilpin Road, Oution Broad, Suffolk NR32 3NS. Tel: (01502) 518745.

R-1000 RX, g.c., c/w handbook, 30 bands, £199 to include P&P. Dentron 1kW a.t.u., £99 inc. P&P. Peter, Cleveland, Tel: (01287) 634397 9-\$ptn, work QTH.

Racal 117E, GCHQ RX, excellent condition, very stable, fully filtered, S meter, etc., boxed, manual, spare valves, view and collect, £185, Bill, N, Kent, Tel: (01634) \$73471 anytime.

 $\begin{array}{l} \label{eq:scannesservice} \text{Scannesservice} \ \text{scanner antenna, also} \\ \text{TV(RX 2 + 70 amateur bands, as new, £22.50} \\ \text{praid. Two Amstrad PC1640DD PCs mono monitors, kPond. Morse printer, g.w.o., £55 - collected. John, Hants. Tel: (01256) 465126. \end{array}$

SEM Z match a.t.u., £45. RAF Type 'D' Morse key, unused from new, £30. Buyer collects or pays carriage. Tel: Cornwall (01326) 313688.

Signal R532 airband receiver with battery pack, charger, case and antenna, in mini condition, £80 o.v.n.o. plus postage. Russell, Watford. Tel: (01923) 680732.

Sony AN1 antenna, 150kHz to 30MHz with r.f. amp. low noise, wide dynamic range f.e.t., compact size, d.c. operation, cost, £70, £45 o.n.o. Used once. Tel: London 0181-529 3392 after 60m.

arter opm. Tektronix 465 oscilloscope 100MHz dualbeam, delayed timebase, etc., reasonable offers also assorted power supplies, bench, metered,

modular, state your requirements! Call anytime. David, Kent, Tel: (01634) 220749. **Tektroni**; **7603** oscilloscope units 7853A, 7A13, 7A26, sir manuals, £100. KW500 linear, 2 x 813, £100. Telequipment D43 dual-beam scope. £40. AR3000A, as new, c/w handbock

and accessories, £500. Earl, Daventry. Tel: (01327) 702265. Tonna 6m 5-element beam. used three months.

v.g.c., boxed with manual, £35. Andy GOXBA, Hants. Tel: (01256) 411207 after 6pm weekends.

Tower P60, £275, reduced to£200. If buyer digs out ground post. G3MEA. Durham. Tel: 0191-373 4560.

Trio TR2500 hand-held 2m (144MHz) original box and manual, little used, £85. Swing arm magnifying lamp, £17. Tel: Birmingham 0121-427 1788.

Trio TS-520 boxed with manual, MC50 mic, and spare TX valves, e.w. filter, d.c.-a.e. converter TV502 2m (144MHz) transverter, £250 the lot o.n.o. Excellent condition for former set, one owner, Paul, Merseyside, Tel: 0151-924 9711 anytime of the day/evening. TS-530SP, excellent condition with manuals, £350 o.n.o. G6DFH, QTHR, Tel: 0121-706 0231.

TS-700G 2m (144MHz) all-mode, 10W, mains or 12V, mic., manual, mint, £210. TR220GX 2m mic. £55. Wanted TR2300, SD1452 transistor. G4ILA, Stockport. Tcl: 0161-477 6702.

TS-830S c/w f.m. and narrow c.w. filter, VFO230, AT230, SP230, original service manual, handbook, two spare sets matched 6146Bs and 12BY7A drivers (originals still in), Shure S27B mic., £675, Vic, Berkshire, Tel: (01344) 485635.

Two x RN6 50MHz transverters, 2.5W 144MHz in, 25W 50MHz out, £155 o.n.o. 2.5W 144MHz in, 25W 50MHz out, £60 o.n.o. ideal for Novice. Maxon 4 channel 70cm z pm.r., 3 repeater fitted, UB 433,100 SD433.350 TC 433.025 (Wincanton! maybe), one simplex, ideal south west mobile?, £70 o.n.o. Martin, Dorset. Tei; (01747) 826078.

Valves, various, have few to sell, 'U' series, 'E' series, 7 & 9 pin ECC83s, EL846, 6Q7, KT61, 6K8, EF39, EBC33, KT33C, EL35, EL38, etc., list available, Rank aldis 16mm sound projector, £60, G8B5K, 290 Priory Road, Southampton. Tel: (01703) 552247.

Welz SP15 s. w.2/power meter, 200W C, w., likewise matching Welz AC38M at. u., £75, pair, £40 each. Boxed, mint, instructions, also Reace transceiver monilor s. w.r. power mod., lkW, £40. All plus P&P. Bary GORZI, Cumbra. Tet, (01946) 812092.

Yaesu antenna rotator G400RC including bottom mast clamp and fifty feet control cable, boxed with instructions, £150 o.n.o. Tom. Derby. Tel: (01332) 767960.

Yaesu automatic a.t.u. FC757, good condition, with manual, £200. Cusheraft R5 vertical aerial, £150 (with instructions and box). Pete, Bristol. Tel: (01454) 887461 or 887872.

Yaesu FRG7000, £190, FDK750 2m (144MHz) multi-mode, £175, Standard C8900 2m mubile, £110, PRO57 scanner, £60, Massive junk box sale, valves, transformers, components, etc., s.a.s.e. lists or collect or carriage extra. Ken GWW BM, 2 Beuley Cloce, Glossop, Derbyshire SK13 9BG, Tel: (01457) 855468.

Yaesu FRG7700 with memories board, power lead, manual, mint, sell for, £300 o.n.o. or swap F1-7B or FF-77 or any old h.f. transceiver. taking c.w. soon, want to see to get on h.f. 2E1PCG, S. Yorks. Tel: (01226) 742971. Yaesu FT-101E transceiver, microphone,

manual, circuit details, perfect, £250, Ted, London, Tel: 0181-488 9629.

Yaesu FT-101E, v.g.c., plus matching monitor scope YO-100, also v.g.c., all for, £225 o.n.o. Patrick G7FIA, Dartford, Tel: (01322) 273451 evenings or (0468) 201834 days.

Viewe FT-101ZD, g.w.o., service manual, £360. Headphones by Yaesu, £10. Keyer ETM3 electronic, Jap. semi-automatic bug, £10. BC221 freq. meter, £20. Yaesu speaker, £15, misc, bits. Tel: Scotland (01292) 479217.

Yaesu FT-102 fitted with f.m. and narrow e.w. filter with SP102 speaker, £375. Marchwood p.s.u., £80. Yaesu FT-102 with SP102, £350. PC 386/33 5m RAM 120Mb hard disk, mono. £150. Clive. London, Tel: 0181-963 4262 work or 0171-732 8319.

Vasus F1-200 & FP-200 combination with TX fault plus FRG-7 with minor dial light fault otherwise good condition£150 the pair, Will not split, must see and collect. Bill Symes G&AIV, 135 Moreton Road, Upton, Wirral, Merseyside L49 4NT

Yaesu FT-221R 144MHz multi-mode (a.m., f.m., u.s.b. and I.s.b.) transceiver. Excellent condition, with high performance MuTek frontend, and complete with original manual and documentation£295 o.n.o. Dave G41RQ, tel: Milton Keynes (01908) 691887.

Yaesu FT-227 2m (144MHz) mobile 10W synthesised 10kHz steps (+5kHz), superb condition in full working order, inc. manual, £120 or swap for 25kHz channelled rig. Bob Ralph, W/Mids. Tel: 0121-356 6001 est. 215. Yaesu FT-2400H 50W 2m (144MHz) f.m. transceiver, mint condition with Leson desk mic., £225. Kenwood mobile s.w.r. meter SW 100A 1.8-150MHz, 150W, £25. Tom G7LNG, S. Devon. Tel: (01752) 892175

Yaesu FT-480R multi-mode transceiver 2m (144MHz), 1W low power, 10W high power, good condition, also loft antenna and Kent key, £230 o.n.o. Steve, Bognor Regis, Tcl: (01243) 824034 evening:

Yaesu FT-707 h.f. transceiver£275, FP-707 p.s.u.£85, no modifications. Cushcraft vertical h.f. R5 antenna£190, Datong automatic r.f. speech processorESO R N Electropics I NA/O 70MHz r.f. switched pre-amplifier£15. Geoff. Tel: Weybridge, Surrey (01932) 845719.

Yaesu FT-726R including 50MHz, 144MHz, 432MHz, satellite modules, YM-48 d t.m.f. microphone, £725. Yaesu FT-530 dual-band 144-432 hand-held, 12V NiCad, SMC-18 NiCad charger, two battery cases, soft case. £325, see other ad. Mick G4ITF, Portsmouth. Tel: (01705) 386184.

Yaesu FT-747 h.f. transceiver, boxed with manual, fitted f.m. boards, £485 o.v.n.o. Kenwood TS-830S transceiver, extra s.s.b. filter, £475 p.v.n.o. Both excellent conditio GW3YAF, Carmarthenshire, Tel: (01269) \$70076

Yaesu FT-747GX with f.m. board LAR-a.t.u. cross pointer s.w.r. meter, Siskin Electronics computer interface and software for the IBM PC, £550 or offers, foc carriage can be arranged. Chris, Cambs. Tel: (01480) 466410 (home) or (01223) 250437 (work).

Yaesu FT-76 70cm (430MHz) hand-held NiCad charger, soft case, £175. Netset PRO44 wh.f. u.h.f. scanner, NiCads and charger, p.s.u. £100 plus free RX mag mount aerial! All new and boxed. Tel: Staffs (01827) 58004

Yaesu FT-767GX h.f./2m (144MHz), SP767 filtered speaker, MH-1B8 microphone, £880. Yaesu FT-470 v.h.f. u.h.f. hand-held, two NiCads, d.e. adapter, speaker-mic., NC-29 base charger, soft case, mobile bracket, £260. AEA AT-300 a tu £110 Brian G4ITG Hants Tel: (01329) 310364

Yaesu FT-767GX h.f./6m (50MHz) 2m/70cm (144/430MHz), MH-1B8 mic., £1200. Yacsu FT-470 dual-band 144/432 hand-beld d.c. adapter, battery cases, soft case, £240. Yaesu speaker microphones MH12A2B, £15. MH18A2B, £10. MH29 l.c.d. remote FT530/51. £60. Mick G4|TF, Portsmouth, Tel: (01705) 386184

Vaesu FT-901DM, sell, £250 or exchange for decent Clarke mast or similar, may accept R 1000 receiver in exchange if in mint condition. Telephone me if you have either of the items, I will do a deal? Callers after 6pm please. Tel: S. Wales (01443) 411954.

Yaesu FT-ONE general coverage all-mode transceiver, c/w mie, owners and service manuals, excellent condition, £625 o.n.o. CapCo SPC300 a.t.u, £100. Simpson frequency counter, 10Hz to 60MHz, £75. Tel: N W London 0181-455 8831 anytime

Yaesu FT7B h.f. TX/RX, plus YC7B digital read-out unit, complete, mic., mobile mount, handbook, also ancient Vibroplex standard bug key, will accept reasonable offer of exchange, w.h.y.? Peerless, 157 Fairmead Crescent, Edgware, Middlesex HA8 8YS or 0181-958 6887

ZX Spectrum + with RX4 decode software c.w., RTTY, SSTV, AMTOR, £30. Tel; Derbyshire (01298) 78268.

Exchange

1920s radio with original Lt. battery, very old crystal set, numerous valves, one new PM12M,

Ultra Valiant base station, three mobiles for any h.f. or 2m (144MHz) transceiver, could deliver. Keith GOXKT, Paddock Wood, Kent. Tel: (01892) 836308 anytime.

Alwa NSX-380 midi hi-fi system, immaculate, manual, original packing, CD, twin cassette, remote, full logic, Karaoke feature, swap for R1000 or Sony 20001D radio, will deliver. Borthwick, 42 Eildon Road, Hawick, Scottish Borders TD9 8ES

Atari 1040STE 40Mb hard drive 4Mb RAM colour monitor 50+ boxed games and many hundreds of PD disks and games, exchange for weather FAX decode set-up or why? Tel Middlesex 0181-384 9199 after 6pm.

Datong ASP r.f. speech processor + loo connecting lead, microwave modules, 2m preamp, r.f. switched. Wanted h.f. vertical port or mobile h.f. port. G3NQX, Preston. Tel: (01772) 703957

Delta One 934, v.g.c., c/w beam antenna, superb Star 3900, ranger 28.30, Belcom LS102 L, LINC1ON 28.30. Answer machine, please leave message, all calls returned. Andy

G7UAD, Derbyshire, Tel: 0115-930 8096. Diawa Search 9 marine RX + SCXS power pack, v.g.e., exchange for good h.f. RX 50kHz 30MHz Eddystone RX or w.h.y.? Fred, Darlington, Tel: (01325) 365010.

Does anyone have spare matching power supply for my KW2000B, also any other KW items, would exchange for 19 Set power supply, also have other 19 Set items, buy, exchange or sell. Pete G4LQZ, QTHR. Tel: (01993) 845270 anyume

Exchange Short Wave Magazine(50-60) and Greenkal Spotter Scope (30-60x) with tripod, for good quality air-band radio or w.h.y. Tel: (01782) 833469

Nikon FG SLR camera with 50mm Nikor 135mm Nikor and 35-70 zoom, all mint condition and boxed for AOR SDU5000 in same condition. Len G4HME, OTHR. Tel: Northants ()1933) 227505

PC, complete with SVGA monitor, sound card, CDROM, modern, twin speakers, Epson printer, Win95, etc., etc., swap for good receiver. Wanted Mini Beam for 10-12m (24-28MHz), able price paid. Tel: Northants (01536) 522007

Yaesu FT-747 with f.m. board, well used but good reliable rig, exchange for '486 computer, pref, with tower case, but any considered. Dave, Tyneside. Tel: (01207) 543776 evenings or weekends

Wanted

144MHz mobile rig with 25kHz channels (trais or synth.) inc. tone burst and manual. £100 for rig in very good condition. Bob Ralph, W/Mids, Tel; 0121-356 6001 ext. 215.

A mini beam that covers the 24 and 28MHz bands, two or three element, but please no fancy prices, also will exchange 386DX40 PC multi-media PC for good receiver, Tel: Northants (01536) 522007.

A school club needs NICads in good condition for Pye PF2UB transceivers. Noel G17CMC, QTHR. Tel: (01232) 452202 (evenings) or E-

Avenue, Maghull, Merseyside L31 2JG. Any RAF comms Radar equipment WWIL, any state. J. Burton, 48 Bron-y-Graig,

Llangefni, Anglesey, Tel: (01248) 722636. Base/mobile scanning ant, magnetic loop, any make? h.f. vertical, Mr Howlett, Herts, Tel: (01438) 750450 anytime.

BC348 in good working order. Tom Jones, Macclesfield. Tcl: (01625) 573543.

Circuit hoard with a.g.c., b.f.o./s.s.b., r.f. sens. supply for Eddystone 1837/15, also 2182 board, Le.d. front panel black plastic surround, exchange 5/14 2 filters for HRO 50/50, w.h.y.? NC 400? Brian Pollard. Tel: 0171-736 6581 after 6pm

Circuil diagram, alignment details for Tandberg receiver Huldra 8-55 or 8-56, will photocopy and return or pay for photocopy. Tel: Mid-Glamorgan (01443) 204 (80,

Dish, 18in, parabolic reflector for LOGHz, feed horn and flange. FDK 70cm transverter model EXpander 430, g.w.o. with instruction manual, John Piggott, Mid-Glamorgan, Tel: (01443) 834055.

Drake SL-6000 a.m. filter, 6.0kHz model 7024, to fit Drake TR7 model 1336, also Drake MS7 matching speaker and Drake watt meter Jack GI4NMZ, QTHR. Tel: (01504) 883390. Eddystone 960, EB35 MkIII, other 'slide rule dial' models considered. Aldis lamp for sale.

working, wooden case, £30. Anthony. Tel: (01686) 630255. Eddystone items, 870A, EB35, EC10, 890. Edgystone ttems, 870A, EE32, EC10, 890, 930, 688, 621, speakers, in fact anything inc. scrap sets, for spare parts. Help please if you can. Peter Leplno, Surrey, Tel: (01372) 454381 or (0374) 128170 anytime.

Fairmate AS32320 civil airband ma

(144MHz), fair price given, thanks. F. Steele, Warwick, Tel: (01295) 670749. Ferrite rod aerials must be half inch in

diameter, no more or less, must be six inches long or more. Peter Tankard, Sheffield Tel: 0114-266 5253 anytime

Front flap cassette holder for GEC Stardeck radio cassette, model R9002H or info where obtainable. T. A. Carrick, Lyndene, St Aubyn Crescent, Newquay, Cornwall TR7 2RO.

GDHM-32 24GHz doppler module, WG20 waveguide, IN26 diode, HP K486A sensor, hopefully QRV on 24GHz in 1997! Please phone if you have any of the above surplus. Bob G8VOI, Hampshire. Tel: (01705) 250830

Goodmans tuner amplifier, 1.20 model. T. Hupon, Barby. Tel: (01788) 890831.

Heathkit catalogues from 1970s, any condition. Chris Murphy, 61 Portland St. Derby DE23 8QD. Tel: (01332) 730085 Help! Has anyone constructed the Cirkit 2m

(144MHz) f.m. 'Talkhox' transmitter mine on't give any power output. Is there a nodification I should know about? Yes, I have built it correctly. Peter Tasker, Shropshire, Tel: (01384) 480480 day, FAX; (01384) 480654.

HRO type communications receiver, no exuberant offers please, Brian, Croydon, Tel: 0181-651 5345.

1C-SM5, IC-SP2 speaker in clean working order, also IC-EX1/2 terminal with full details realistic prices please. Chris, Wilts. Tel: (01672) 810677 after 1900 hrs.

Information please on any p.s.u. transistor regulator i.e. combination for 150V 150mA adjustable current limit. Differential 130V application notes or development circuits, etc., to power valve test equipment. Fred Meier, 3 Buckmaster Avenue, Clayton, Staffs ST5 3AJ. Tel: (01782) 614132 after 8pm.

Mains frequency meter, in working order John, Middlesex. Tel: 0181-868 7684. Manual and/or circult diagram for FDK

multi-700EX 2m (144MHz) f.m. n.1.1. transceiver, photocopy will suffice, all expenses refunded. Mike MIAPC, Morecambe, Lancs. Tel: (01524) 416702.

Manual for Trio 'scope, type C\$1560A to buy or loan for copying. Dan, Merthyr Tydfil, Tel: (01685) 375294.

Manual/circuit diagram for Lafayette HA-600 8W receiver, 6 bands, would photocopy manual or return or pay costs of owner doing this. Craig, Lanarkshire. Tel: (01555) 892399.

Marconi Atlanta marine receiver, John, W. Sussex, Tel: (01903) 241810 after 8pm and at weekends.

Muirhead M100M receiver. Desperate for any information by manufacturer's staff, user etc., circuit diagrams, handbook, or history. Your cost price paid for any information. C. Hentall, 11 UnionStreet, Barnet EN5 4HY, Tel: 0181-440 3534

Operating Intructions or manual for Trio TR-2600E hand-held 144MHz f.m. transceiver. Could copy and return. Geoff Stocks, tel: Plymouth (01752) 668015,

Power unit 1154/1155 also for RX216. 'Q-Max' chassis punches, FLDX 400 transmitter. Oceanspan Marconi transmitter, 5 'ton' emergency transmitter power pack NCX5, 816 yalves, top class straight key preferred, RAF pre-war with rolling brass contacts. Tel: Powys (01597) 811159

ORO a tau with swe meter for h f. Write with details to: Geoff Barnes G3AOS, QTHR. Tel: (01260) 252287.

Racal I.f. units urgently wanted, your price, will collect anywhere, also wanted, your pace, to fit RA17 and LF137 into, have other Racal units to swap. John, Staffs. Tel: (01538) 385735

Racal RA17 100kHz i.f. strip, back copies RadCom, SWM, circuit Icom ICM-12 Dymar 820 base station, have several working v.c.r.s, sell, swap, w.h.y.? E. Edwards, Wirral, Tel: 0151-632 0614

Recei RA217 or RA3298, also I f. adapter if you have one. All in v.g.c., complete with all original parts, knobs, paint work, etc., no modifications of any kind. Write to: Barker, 29 St. Andrews Court, Benton, Newcastle/Type

Radio software TX/RX for Apple II ex. Tom Stalker, 73 New Edinborgh Road, Uddington G71 6AB, Tel: (01698) 816793.

Radiovision Leicester 'Hamhander' receiver d construction book. Tel: Bridgwater (01278) and con: 722792.

Restoring 1954 Pve 'Cambridge

International' (PE80) 11 wave band receiver, require: information, control knobs, circuit diagram, other vintage radio enthusiasm in my own area? Nigel Norris, 9 Buckingham Drive Read, Burnley, Lancs BB12 7QE. Tel: (01282)

RTTY programe for Apple II comp diskette and any necessary TNC. Will G4EOG. Walsali, Tel: (01922) 682689.

Service manual and operator instructions for Tektronix scope, model 546. John Edwards, Gwent. Tel: (01495) 245825.

Service manual for Telequipment D52 Serviscope. A photocopy will do. Chris Murphy, 61 Portland Street, Derby, Tel: (01332) 730085.

Shure 444 magnetic mic., or just the insert cartidge or will swap for Shure EH28A table mic. Adrian, Herts. Tel: (01582) 833451 anylime.

Signal civil air band base station receiver for disabled listener, must be in good working order and reasonable price as my income is

(30)

limited. Please write to: Mr Round, 3 The Redhouse, Priorslee Village, Telford TF2 9NW.

Single band c.w. TX/RX. any age, condition, considered, QRP or QRO, H/B, I don't mind as long as g.w.o., I will pay carriage. Jo GMOWPQ, Moray. Tel: (01542) 833883 after 6pm or leave message.

Single paddle electronic keyer. Must be single paddle for use by one-armed operator with imited hand, arm and shoulder movement due to arthritis. Portable (reasonably priced) mains/battery unit considered. Can you help me enjoy c.w. operating again? Contact Rob G3XFD, PW office.

Small hand-held for 2 (144MHz) or 70cm (430MHz) for packet use only. Also selling FT-221R 2m (144MHz) multi-mode, £300 o.n.o. G3GRX, Penrith, Tel: (01768) 864890

Solartron Varl-pack type SRS153S variable voltage power unit manual or circuit diagram only required. Photo copies welcome, all costs paid. Duncan G4DFV Tel: Mansfield (01623) 651954

Solutron power unit 952.2, circuit or firm's address. Thermo couple for 0-10/15 amps @ 1.8MHz, expenses gladly reimbursed, thank you. Colin Sumner, 7 Barncroft Drive, Hempstead, Gillingham, Kent ME7 3TJ.

Sony AN1 active s.w. antenna, reasonable price please. Tel: S. Yorks (01909) 563911.

Ten Tec model 243 remote v.f.o., fair price paid for unit in g.w.o. and condition, also require model 217 500Hz crystal filter. Peter, Suffolk. Tel: (01728) 748056.

Trio TK350E a.m. f.m. tuner circuit/set-up details, can you help, all expenses paid. John G8BIH, Gloucester. Tel: (01452) 830018 anytime.

Vaesu FT-221R multi-mode transceiver, also owner's handbook/circuits for Yaesu FRDX400 receiver or photocopy. Tel: Learnington Spa (01926) 427172.

Zenith Trans-oceanic valve radios, any condition, let me know what you have. Also wanted Zenith R-7000 last transistor model (Taiwan model). Tel: Barnet 0181-449 3921.

Free adverts? Yes it's true! Now all adverts are FREE of

charge, to readers and subscribers.

Now's your chance to send in a photograph of your equipment (a good idea if it's really tousual) to accompany your advert. Please note that all photos will only be

published at our discretion and are non-returnable.

When sending in your advert. please write clearly in BLOCK CAPTTALS up to a maximum of 30 words, plus state your contact. details. Please use the order form below:

RARGAIN RASEMENT ORD

	vertisement in the next avail			
G FOR SALE	WANTED		GE	
Name				 -
			please	
Address			write	
			In	
		Bich Think and the	block	-
Telephone Number			capitals	
-	CONTACT DETAILS FO	OR ADVERT.		
Please only write in th	e contact details you wish to be	published with	Contraction of the local division of the loc	

your advert.

Your advert, you decide!

Practical Wireless, December 1996

e. do you want your name & address, or just your telephone number?

(12)

mail to: bfsra@rmplc.co.uk Aerial AV5 Cusheraft or similar. Also mobile antena, details please. Tel; Derbyshire (01283) 221878. Any information on ratemeter type 136A, call no: 368A/A2, serial no: L65, by Ericson Telephones. Notingham. Any costs will be reimbursed. K. H. Snell, 13 Green Bank



To advertise on this page see booking form below.

For Sale

TECHNICAL MANUALS, AR88, CR100, R210, HR0. £5 each. Circuits £1.50. Hundreds available. SAE list. Bentley, 27 De Vere Gardens, Ilford, Essex IG1 3EB. Tel: 0181-554 6631.

EAGLE HIGH PERFORMANCE YAGIS from 50MHz to 1296 MHz. A5-size SAE for details. Eagle Communications, Unit E3, Bank Top Industrial Estate, St Martins, Shropshire SY10 7RQ. Tel: 01691 777511 Fax: 01691 777516.

RF-8000 24 BAND RECEIVER - reasonable offer accepted. Quartz crystals large range £1.00 each. Collection quartz Y-bars. Also Valves. Lists available. Electronic Design Associates 0181-391 0545 Fax 0181-391 5258.

TECHNICAL MANUALS for WWII radio, radar etc. RAF, Army, Navy, Luftwaffe, Wehrmacht, US Forces. Tel: 0151 722 1178 or SAE with requirements to Vintage Technical Services, 28 Welbourne Road, Liverpool L16 6AJ.

G4TNY is buying and selling top quality used amateur equipment. My low overheads mean a better deal for you. Whether buying or selling, we work on the lowest margins around. Go on, give me a call. G4TNY Radio, 41 Onslow Crescent, Colchester, Essex CO2 8UN. Phone or fax on 01206 575258, or E-mail me: dw4tny@aol.com.uk. Callers by appointment please.

KENWOOD TS 140S Excellent condition, boxed with manuals £450. D11/R210 HF Tx/Rx c/w spares kit, buyer collects £650. Contact: W Powell 01763 245887 (Royston, Herts).

TRIO TS 520 SSB/CW only no top band or 18 or 24 MHz 100 watts plus £250. Paul 01829 270436 (Cheshire).

THE UK'S LARGEST SOURCE for Vintage Service data, circuits and manuals from 1900 to the 1970s. Free brochure from Tudor & Margaret Gwilliam-Rees, Savoy Hill Publications, 50 Meddon St, Bideford, The Little White Town, North Devon, EX39 2EQ. Tel: 01237 424280.

INTERESTED in Vintage Radio? Send SAE for latest list of books and components. Old Time Supplies, PO Box 209, Banbury, Oxon OX16 7GR.

BBC ILR offshore European USA radio recordings from only £2.50. Write to Dept PW, 70 Willow Way, Ampthill, Beds MK45 2SP.

LARGE SATELLITE DISH 3.7m diameter, legs adjust to almost any position. Professional quality. Accept offers around £1000. Tel: 0116-251 3386, mobile: 0385-111845 (Leicester).

DECODER to computer interface £22. Also D2MAC cards £11. Tel: 01732 866990. (Kent).

VHF DIPOLES - several designs, heavy duty commercial grade, amateur priced, yagi compatible. Available soon stock or custom 25Mhz upwards, Amateur, PMR, Aircraft, CB, etc. More information SAE to: JUST DIPOLES, Coton House, 10 London Road, Woore, Cheshire CW3 9SF. Trade enquiries welcome.

Valves

VALVES GALORE Most valves available from stock. Otherwise obtained quickly. Please send SAE stating requirements or telephone. VALVE & ELECTRONIC SUPPLIES Chevet Books, 157 Dickson Road, Blackpool FY1 2EU. Tel: (01253) 751858 or Fax: (01253) 302979

VALVES WANTED for cash: KT88, £48: PX4,PX25 £50; DA100 £90; EL34, £10: EL37, £9: CV4004, £5; ECC83 £3. Valves must be Mullard/GEC, West European to achieve the price. Ask for our free wanted list. Prompt and courteous service. Visitors by appointment only (we are a very busy Export Warehouse). Billington Export Ltd. Billingshurst, West Sussex RH14 9EZ. Tel: (01403) 784961. Fax: (01403) 783519.

VALVES:- OVER 50000 STOCKED Ham, Vintage, Military, Audio. SAE for FREE list to: Wilson Valves, (Jim Fish G4MH), 28 Banks Ave., Golcar, Huddersfield, West Yorks HD7 4LZ. Tel: 01484 654650. Fax: 01484 655699. Visa etc. Fast & personal service.



Holidays

NORTH WALES HOLIDAYS - Caravan bunkhouse - camping. Elevated rural site, two miles from beach, use of shack and antennas, open all year. Tynrhos, Mynytho, Pwllheli. Tel: 01758 740712.

CRETE HOLIDAYS 7 studios 20m from beach. Use of shack and antennas. Open from 14/4/97 to 31/10/97. Please contact: SV9 ANJ (QRA Manos), PO Box 1272, 71110 Iraklion, Crete, Greece. Tel: 0030 81 761288/762000 Fax: 0030 81 761382.



PDSL Dept PW, Winscombe Honse, Beacon Rd, Crowborough, Sussex TN6 1UL Tel: 01892 663298 Fax: 01892 667473 Whilst prices of goods shown in advertisements are correct at the time of going to press, readers are advised to check both prices and availability of goods with the advertiser before ordering from non-current issues of the magazine.

Receivers

B.F.O. KITS Resolves single side-band on almost any radio, £16.49. H. CORRIGAN, 7 York Street, Ayr KA8 8AR.

Computer Software & Hardware

JVFAX/SSTV, HAMCOMM, PKTMON 9FD/25FD covered interface, programs, manuals, pictures, £29.95. Other services, software, SASE for leaflets. Your Pervisell 'demodulator' modified Tx/PTT £12.50. Peter Lockwood G8SLB, 36 Davington Road, Dagenham RM8 2LR. Tel/fax: 0181-595 0823.

Wanted

WANTED FOR CASH Valve or solid state communication receivers Pre-1980. Preferably working and in good condition. Non working sets considered also domestic valve radios. Items of Government surplus wireless equipment and obsolete test equipment. Pre-1965 wireless and audio components and accessories. Pre-1975 wireless and TV books and magazines. Also, most valves wanted for cash. Must be unused and boxed. CBS, 157 Dickson Road, Blackpool, FY1 2EU. Tel: (01253) 751858 or Fax: (01253) 302979.

FERRITE ROD AERIALS. Must be half inch in diameter - no more or less. Must be six inches long or more. Contact Peter Tankard on Sheffield 0114-266 5253 anytime.

PRE-WAR RADIOS and any Heathkit and Hacker products wanted. Phone: 0181-693 3555.

Miscellaneous

VALVE ENTHUSIASTS: Capacitors and other parts at attractive prices! Ring for free list. Geoff Davies (Radio), Tel: (01788) 574774.

DOMESTIC RECEIVERS AND EQUIPMENT. Also used/new spares and valves, amps radiograms etc. Magazines and collectables. Tel: 01689 898291. Open Fridays and Saturdays 10am-5pm. 91 High Stret, St Mary Cray, Orpington, Kent.

DISCLAIMER

Some of the products offered for sale in advertisements in this magazine may have been obtained from abroad or from unauthorised sources. *Practical Wireless* advises readers contemplating mail order to enquire whether the products are suitable for use in the UK and have full after-sales back-up available.

The publishers of *Practical Wireless* wish to point out that it is the responsibility of readers to ascertain the legality or otherwise of items offered for sale by advertisers in this magazine.

Please mention Practical Wireless when replying to advertisements

distributor/spares and service centre, Cedar

Electronics, 12 Isbourne Way, Broadway Road,

FRIENDLY RAE correspondence course reach-

es where classes can't! Details: G4EGQ, 6

Highland Close, Folkestone, Kent CT20 3SA.

Winchcombe, Cheltenham, Glos GL54 5NS.

Educational

CITY & GUILDS RADIO AMATEURS EXAM. Pass your exam the easy way with an RRC home study course. For details write or phone THE RAPID RESULTS COLLEGE, Dept. JX400, Tuition House, London SW19 4DS. Tel: 0181-947 2211.

RAE: Pay-as-you-learn correspondence. £3 per lesson, includes tuition. Ken Green C.Eng. MIEE, Chylean, Tintagel, Cornwall. Tel 01840 212262.

muTek limited

115 972946	7
------------	---

Tel: (01242) 602402

Specialists for low noise amplifiers and frequency transverters. Unique suppliers of replacement front ends for Yaesu, Icom and Trio. Also for power amplifiers, power supplies, band pass filters and sequencers. Write for free catalogue of full product range to:-

PO Box 24, Long Eaton, Nottingham NG10 4NQ or visit our WEB PAGE at http://ourworld.compuserve.com/homepages/mutek

Slow Scan Television Interface...

Using your own computer 386 or better and amateur radio you can receive/transmit i Slow Scan Images. Complete with 25 and 9 pin com port plug literature and Images to get you started. Easy to follow instructions. Only £30 inc post & packing.


Cheques P.O. or C.O.D. to:

A.S.D. Astley House, Johnson St., Tyldesley, Manchester, M29 8AB Tel: 01942 893573. After 6pm 01942 895198



659920

To find out the special advertising rates for clubs



An RAE Students Manual

A collection of lesson notes written for,

and used by, students of actual RAE

courses. An invaluable aid to studies for

the Radio Amateur Examination.

Price £8 including post and packing from:

R.W. Griffiths

Ridgeview, 4 Wolrige Way, Plympton

Plymouth, Devon PL7 2RU

SCOPES SE. LABS. SM.111 general purpose bench or port scope for use on 240V or 24V DC spec DC to 18 megs at 20 Mill/V Cm or 4 megs at 2 Mill/V Cm. T.B. 0.2 Us Cm to 1 Sec Cm plus x 5 expansion CRT 10 x 8 Cm dual trace, size 10 x 10 x 17" weight 11Kg tested with book. £135. FREQ COUNTER Racal type 9916 8 digit 520 megs 10 Mill/V with TCXO crystal unit tested. £125. COAX SWT 1 pole c/o BNC 50 ohm with plugs 1.5Cz. £9.50. AERIAL TEST 1 to 1.2 Gz with BNC connec 8" by 1½" dia weather proof. £12.50. COAX ACCS inc Dir Coupler, Piston Atten, T & Thro conn ass BNC 50 ohm plugs items for use at 1Gz lot. £16. POWER UNIT Army bench unit 240V DC o/p var 0 to 40V at 0 to 5 amps const V or 1 volts ind by decade swts current by meter checked with info. £65 also 12/14V DC at 10 amps stab modules. £28.50. AMPLIFIER UNIT wide band for 240V was used to increase amp older type army VTMs can be used alone as amp or with rect o/p to meter as VTM gain 10/50/100 at 50/40/15 megs valve unit with info. £32. TAPE UNITS Racal 4DS Inst tap rec. (replay units 4 chan %" tape max 8%" spools 7 speed 15/16 to 60" sec fitted for 3 chan FM mode DC to 40Kc (60") 1 chan DR 100c/s to 300Kc modern style unit size 19 x 17 x 5%" 240V or DC with book. £135.

Above prices are inclusive. Goods ex equip unless stated new. 2 x 26p stamps for list 62

A. H. SUPPLIES Unit 12, Bankside Wks, Darnall Road, Sheffield S9 5HA Tel: 0114-244 4278

ORDER FORM FOR CLASSIFIED ADS PLEASE WRITE IN BLOCK CAPITALS

The prepaid rate for classified advertisements is 42 pence per word (minimum 12 words), box number 70p extra. Semi-display setting £13.90 per single column centimetre (minimum 3cm). Please add 17.5% VAT to the total. All cheques, postal orders, etc., to be made payable to PW Publishing Ltd. Advertisements, together with remittance, should be sent to the Classified Advertisement Dept., Practical Wireless, Arrowsmith Court, Station Approach, Broadstone, Dorset BH18 8PW. Tel: (01202) 659920, Fax: (01202) 659950

Please insert this advertisement in the	issue of Practical Wireless (if you do	not specify an issue we will
insert it in the next available issue of PW) for insert	rtion/s. I enclose Cheque/P.O. for £	
minimum, please add 17.5% VAT to total).		
Name:		
Address:		
Telephone No.:		
Box Number @ 70p: Tick if appropriate		
Category heading:		

Practical Wireless, December 1996

SUBSCRIPTION RATES	CREDIT CARD ORDERS TAKEN ON (01202) 659930 between the hours of 9.00am - 5.00pm. Outside these hours your order will
ACTICAL WIRELESS - 1 YEAR £25.00 (UK) 530.00 (Europe 1st class)	recorded on an answering machine and at busy periods throughout the da FAX ORDERS TAKEN ON (01202) 659950 Or please fill in the details ticking the relevant boxes, a photocopy will be
£32 (Rest of World Airsaver) £37 (Rest of World Airmail)	acceptable to save you cutting your beloved copy! To: PW Publishing Ltd., FREEPOST, Arrowsmith Court,
ECIAL JOINT SUBSCRIPTION WITH SHORT WAVE	Station Approach, Broadstone, Dorset BH18 8PW
£45 (UK) £54 (Europe 1st class) £58 (Rest of World Airsaver) £67 (Rest of World Airmall)	PAYMENT DETAILS
ase start my subscription with thelssue.	
AR BUY	Name
Please send me copy(ies) of More Out Of Thin Air	Address
£6.95 Inc. P&P (UK). £	
Please send me copy(ies) of More Out Of Thin Air	Postcode
£8.95 Inc. P&P (overseas).	Telephone No.
OKS Please send me the following book(s) £ £	or Charge to my Access/Visa Card the sum of \$ \$
£	Card No.
stal Charges: for one, £2 for two or more (UK). per book or £10 for five books or more (overseas surface).	Valid from to
per binder (overseas surface).	Signature
W FASTER NEXT DAY SERVICE (UK MAINLAND ONLY)	Telephone No
per parcel (orders must be placed by 12 noon)	Orders are normally despatched by return of post but please allow 28 days for delivery. Prices correct at time of going to press. Please note: all payments must be made in Sterling.
ow fill in your name and address	CREDIT CARD ORDERS TAKEN ON (01202) 659930 FAX ORDERS TAKEN ON (01202) 659950

features to aid you in building your own h.f., v.h.f. and u.h.f. antennas. The popular designs from the late Fred Judd G2BCX such as the SIIm Jim and ZL Special are featured, as are articles on Antenna Ideas for Novice, Antenna Data and many more. If you enjoy designing, building and experimenting with antennas, then More Out Of Thin Air is an essential book for your book shelf.

Copies of *More Out Of Thin Air* are available from the *PW* Book Service for just **£6.95 including P&P** (**UK only**, overseas readers please add $\pounds 2 P\&P$). And at that price wouldn't it make an ideal Christmas present for a fellow antenna enthusiast?

Order your copy of this essential antenna book NOW! Offer only open until 12 December 1996.

To order please use the form above or telephone Michael or Shelagh on (01202) 659930 and quote PW12.

2

BÔÔK STORE AMERICAN VISA EXFRES **TO ORDER YOUR BOOKS:** E-MAIL: bookstore@pwpub.demon.co.uk

The books listed have been selected as being of special interest to our readers. They are supplied direct to your door. Many titles are overseas in origin.

TEL: (01202) 659930 (24 HOURS)

FAX: (01202) 659950 (24 HOURS)

OR USE THE ORDER FORM ON PAGE 62

LISTENING GUIDES

AIRBAND

AIRDAND	
AIR BAND RADIO HANDBOOK 5th Edition. David J. Smith	
AIR TO GROUND RADIO FREQUENCIES. Ken Davies	
AIRWAVES 96.	
AIRWAVES EUROPE.	
CALLSIGN 96.	
FLIGHT ROUTINGS 1996. Compiled by T.T. & S.J. Williams.	
INTERNATIONAL AIR BAND RADIO HANDBOOK. David J. Smith.	
THE AIRBAND JARGON BOOK. Ron Swinburne.	72 pages \$6.95
UNDERSTANDING ACARS	
3rd Edition. Aircraft Communications Addressing and Reporting System. Ed Flynn	
WORLDWIDE AERONAUTICAL COMMUNICATIONS FREQUENCY DIRE	CTORY
2nd Edition. Robert E. Evans. 260 pages. \$19.95	
WORLDWIDE AERONAUTICAL HF RADIO HANDBOOK. Martyn R. Cooke.	
BROADCAST	
A GUIDE TO THE WORLD'S RADIO STATIONS BP355. Peter Shore.	766 manar 68 04
RADIO LISTENERS GUIDE 1997. Clive Woodyear.	\$1 capes \$4.50
KANTO LISTEVERS GOIDE 1997. Citte Woodveal	
DATAMODES	
FAX & RTTY WEATHER REPORTS. Philip Mitchell	
GUIDE TO UTILITY STATIONS. 14th Edition. Joerg Klingenfuss.	
GUIDE TO WORLDWIDE WEATHERFAX SERVICES. 16th Edition	
Joerg Klingenfuss	
INTERNET RADIO GUIDE. 1st Edition. joeng Klingenfuss	
WEATHER REPORTS FROM RADIO SOURCES. Philip Mitchell	
POCKET GUIDE TO RTTY AND FAX STATIONS. Bill Laver	57 pages, \$3.95
RADIO DATA CODE MANUAL 15th Edition. Joerg Klingenfuss	.604 nages \$28.00
INTERCEPTING NUMBERS STATIONS. Langley Pierce	
DXTV	
DXTV FOR BEGINNERS. Simon Hamer.	21
GUIDE TO DX-TV. Keith Hamer & Garry Smith.	
GOIDE TO DA-TV, Kern Framer & Gatty Shain.	
FREOUENCY GUIDES	
1996 SUPER FREQUENCY LIST. Joerg Klingenfuss.	
PASSPORT TO WORLD BAND RADIO 1997	
UK SCANNING DIRECTORY. 5th Edition.	
VHF-UHF SCANNING FREQUENCY GUIDE. Bill Laver	192 pages. \$12.95
WEATHER REPORTS FROM RADIO SOURCES. Philip C. Mitchell.	
WORLD RADIO TV HANDBOOK 1996 (50th Anniversary Issue)	608 pages. £17.95
CENEDAL	
GENERAL	
EAVESDROPPING ON THE BRITISH MILITARY. Michael Cannon.	
THE COMPLETE SHORT WAVE LISTENER'S HANDBOOK 4th Edition	
Hank Bennett, Harry Helms & David Hardy.	
SHORT WAVE COMMUNICATIONS. Peter Rouse GUIDKD.	
MARINE	

STAL MARKED THE	
MARINE SSB OPERATION. J. Michael Gale	
MARINE VHF OPERATION. J. Michael Gale.	
SCANNING THE MARINE BANDS. F.F. O'Brian	
SHORTWAVE MARITIME COMMUNICATIONS. B. E. Richardson.	
SHIP TO SHORE RADIO FREQUENCIES. Ken Davies.	
SIMPLE GPS NAVIGATION. Mik Chinery.	

SATELLITE

AN INTRODUCTION TO AMATEUR COMMUNICATIONS SATEL.	LITES
BP290. A. Pickard.	102 pages. £3.95
AN INTRODUCTION TO SATELLITE COMMUNICATIONS BP32	
F.A. Wilson.	
NEWNES GUIDE TO SATELLITE TV. Derek Stephenson.	
SATELLITE BOOK - A Complete Guide to Satellite TV Theory of	
John Breeds	
SATELLITE EXPERIMENTER'S HANDBOOK 2nd Edition.	
Martin Davidoff K2UBC.	
SATELLITE HACKERS HANDBOOK. Colin A. Grellis.	
SATELLITE TELEVISION. A layman's guide. Peter Pearson.	

SATELLITE TELEVISION INSTALLATION GUIDE. 5th Edition. John Breeds. .76 pages. £15.00 SPACE RADIO HANDBOOK (RSGB). John Branegan GM74HJ. WEATHER SATELLITE HANDBOOK. 5th Edition. Dr Ralph E. Taggart WB8DQT. .242 pages. \$12.50 .192 pages. \$15.50 WRTH SATELLITE BROADCASTING GUIDE, 1996 Edition, Bart Kuperus, .366 pages. £17.95

COLAINTAL

JCANNUG	
AN INTRODUCTION TO SCANNERS AND SCANNING BP311.	D. Poole
SCANNER BUSTERS 2. D.C. Poole.	
SCANNERS 2 INTERNATIONAL. Peter Rouse GUIDKD.	
SCANNERS 3 PUTTING SCANNERS INTO PRACTICE.	
New Edition 4th Revision. Peter Rouse.	271 pages. \$9.95
SCANNING SECRETS. Mark Francis.	

AMATEUR RADIO

ANTENNAS & TRANSMISSION LINES	
AINTENNAS GIKANSMISSIUN LINES	10 11 00
25 SIMPLE AMATEUR BAND AERIALS BP 125, E. M. Noll	
25 SIMPLE INDOOR AND WINDOW AERIALS BP136. E. M. Noll.	
25 SIMPLE SHORT WAVE BROADCAST BAND AERIALS BP132.	E. M. Noll
25 SIMPLE TROPICAL AND MW BAND AERIALS BP145. E. M. N	oll
ALL ABOUT VERTCAL ANTENNAS. W. I. Orr W6SAJ & S. D. Cowan W2	
ANTENNA IMPEDANCE MATCHING (ARRL). Wilfred N. Caron.	
ANTENNAS FOR VHF AND UHF BP301. L D. Poole.	
ARRL ANTENNA BOOK 17th Edition.	
ARRL ANTENNA COMPENDIUM Volume One.	
ARRI ANTENNA COMPENDIUM Volume Two.	
ARRI. ANTENNA COMPENDIUM Volume Three. Edited by Jerry Ha	
ARRL ANTENNA COMPENDIUM Volume Four.	
BEAM ANTENNA HANDBOOK. W. 1. Orr W6SAI & S. D. Cowan W2LX.	
BUILD YOUR OWN SHORTWAVE ANTENNAS 2nd Edition. And	
CUBICAL QUAD ANTENNAS 3rd Edition. William Orr W6SAJ and St	uart Cowan W2LX. \$8.50
EXPERIMENTAL ANTENNA TOPICS BP278. II. C. Wight G-ORP CLUB ANTENNA HANDBOOK.	
Compiled and edited by P. Linsley G3PDL & T. Nicholson KA9WRI/GW0LNO,	155 pages \$7.25
HF ANTENNA COLLECTION (RSGB). Edited by Erwin David G-LQI.	233 pages £10.99
HF ANTENNAS FOR ALL LOCATIONS (RSGB). Les Moxon G6XN	322 pages \$14.65
MORE OUT OF THIN AIR (PWP).	
PRACTICAL ANTENNAS FOR NOVICES. John Heys G3BDO.	
PRACTICAL ANTENNA HANDBOOK 2nd Edition. Joseph J. Carr.	
PRACTICAL WIRE ANTENNAS RSGB. John Heys G3BDQ	100 nages \$8.95
RADIO AMATEUR ANTENNA HANDBOOK. W. L. Orr W6SAI & S. D. O	Cowan W2EX H88 napes \$8.50
RECEIVING ANTENNA HANDBOOK. Joe Carr. 1	
SIMPLE, LOW-COST WIRE ANTENNAS FOR RADIO AMATEURS	
W. I. Orr W6SAI & S. D. Cowan W2LX	
WIFB'S ANTENNA NOTEBOOK (ARRL). Doug DeMaw W1FB.	
BEGINNERS (INC RAE)	
AMATEUR RADIO FOR BEGINNERS (RSGB). Victor Brand G3JNB.	65 Dames 53 50
AN INTRODUCTION TO AMATEUR RADIO BP257. LD. Poole	150 pages #3.50
AN INTRODUCTION TO THE ELECTROMAGNETIC WAVE BP31	15
	122 pages \$4.95.
THE BEGINNER'S HANDBOOK OF AMATEUR RADIO 3rd Edit	122 piges a4.75.
Clay Laster W52.PV	
ETI BOOK OF ELECTRONICS. Dave Bradshaw.	200 pages £10.95
HOW TO PASS THE RADIO AMATEURS' EXAMINATION (RSGB	200 pages. \$10.97
Cline South C 1970 and Course Bankon C211b	98 50 75
Clive Smith GHZH and George Benbow G311B. THE NOVICE RADIO AMATEURS EXAMINATION HANDBOOK ((PD275)
Ian Poole G3YWX. THE RADIO AMATEURS' QUESTION & ANSWER REFERENCE M	150 pages. \$4.95
RAE MANUAL (RSGB). GLBenbow G3HB.	
RAE REVISION NOTES (RSGB). G.L.Benbow G3HB.	
REVISION QUESTIONS FOR THE NOVICE RAF (RSGB). Esde TM	IET GUALL
THE NOVICE LICENCE STUDENT'S NOTEBOOK. John Case GW4H SHORTWAVE RADIO LISTENING FOR BEGINNERS.	
Anita Louise McCormick KA8KGI	
TRAINING FOR THE NOVICE LICENCE A MANUAL FOR THE INSTRUCT	TOR (RSGB)
John Case GW4HWR	
WIFB'S HELP FOR NEW HAMS (ARRL). Doug DeMaw WIFB.	155 (0.04

CALLBOOKS

AMATEUR RADIO CALL BOOK AND INFORMATION DIRECTORY (RSGB) 1997 Edition.

.529 pages. \$13.50

Practical Wireless, December 1996

To order any of the titles mentioned on these two pages please use the Or

1007

ORLD BAND

World's "I selling shortwave guide!

Fully revised and expanded

RADIO

-flews and shows from

Borner: Web Radio 1997

ml. Om

160 (DRARTIPS

-Best radio burs

Christmas Present Profiles


This month we have selected titles from the 'Book Store' that we think would make ideal stocking fillers. So, go on solve all your Christmas present worries in one go or why not treat yourself and order your selections today!

Passport To World Band Radio 1997

This already popular publication is billed as the 'World's No 1' short wave guide and as 'being the closest thing to a TV Guide for world band radio'. It has just been fully revised and updated for 1997.

Passport contains everything from a 'Complete Idiots Guide to Getting Started', through 'What To Listen With' to the famous 'Blue Pages'. The Blue Pages contain the broadcast schedules for the world's short wave broadcasters in a channel by channel format.

In keeping with previous editions there's also the usual authoratative articles and reviews designed to keep you fully up-to-date with the latest in short wave equipment. So, if you are partial to listening to short wave broadcasts from around the world or are just entering the fascinating world of listening then this is the book for you. At only £15.50 for over 500 informative pages it surely deserves a place on your bookshelf.



The RSGB Amateur Radio Call Book And Information Directory 1997

New in this month is the latest edition of the UK Call Book. This year's edition contains over 61,000 callsigns covering up to MW0AJH, M1AVK and 2E0AOX and 2E1FGD.

As in previous editions the directory continues to carry a Surname and Town index designed to aid in the looking-up of callsigns, together with the WAB square and LARU locator listing for most entires. The IARU locator information has been expanded to include amateurs listed in Northern Ireland. A new innovation for 1997 is the introduction of 'tabs' down the side of the pages (very like that used in address books) to make callsign finding easier.

As well as all this information on Band Plans, Clubs. Beacons, Contests, Licensing, Special Event Stations and much more is included within the Call Book's 480 pages.

The Amateur Radio Call Book And Information Directory really is the radio amateur's "Bible' and is truly an invaluable reference book containing much more than just names, addresses and callsigns. So, go on what are you waiting for? - At only £13.50 it's well worth it.

To order any of the titles mentioned on these two pages please use the O



The Klingenfuss Selection



information. Broken down into 23 sections the thick book covers the weather organisations, types of code, civil aviation organisations, air traffic messages and how to decode them and the aircraft designators.

In the world of data communications the

name of Joerg Klingenfuss reigns supreme

when it comes to information. The fifteenth

edition of the Klingenfuss Radio Data Code

Manual has almost 600 pages of

There is also many sections covering the method of transmission, modulation methods, and RTTY codes. You can identify the meteorological observation stations throughout the world from their index. numbers given in the book.

There's over a hundred pages covering the non-standard teleprinter systems, before dealing with radiotelegraphy terms and definitions, non-standard Morse alphabets cryptography and abbreviations.

If you have any interest in the textual data transmission modes this book is a "must' for you. Price £28.

Check out the weather throughout the world. See storms as they develop around the world with help from the 1996/1997 Guide To Weatherfax Services from Klingenfuss.

Sections cover equipment, techniques standards and meteorological satellites. amateur stations, radiofax stations (organised in three different ways for clarity)

The final three sections cover schedules.

abbreviations and sample charts. Many of the charts are now available over the internet, those that are have the 'homepage address shown.

There is an offer of 'perfectly modulated transmissions' available on CDs to check out your system. These audio recordings allow you to set up your system without the vagaries of propagation. 1996/1997 Guide To Weatherfax Services is avialable for £25.

The Klingenfuss 1996 Guide To Utility Stations (Edition 14) incorporating Edition 22 of The Guide To Radiotelytype Stations has 24 sections in some 600 pages.

These 24 sections cover topics such as how to monitor the transmissions, how to identify the station you're hearing and the table of international callsigns. If you want to find one particular station, you can search by both frequency or name to winkle it out.

To catch the news before the radio and television transmit it listen to the news services. A list of press service stations is available in both alphabetical and chronological sequence. A short section about NAVTEX transmissions on 518kHz precedes a reference sections with areas such as the 'Z' and 'Q' codes, SINPO and SINPFEMO codes, types and modes of transmissions. Price £35.

A newcomer to the Klingenfuss stable of reference guides is the Internet Radio Guide Edition 1. This new guide is only marginally slimmer that the more well established

Klingenfuss guides but is just as well packed with information.

The internet is vast connection (or web) of computers throughout the world. These computers have an immense amount of data available. but finding the 'bit' you want can be like looking for a needle in a haystack. This guide shows you where to look for 'pages' of data and pictures about topics such as: Amateur radio, clubs and newsgroups, geography intelligence, meteorology, navigation publications, radio stations and satellites

For anyone interested in propagation there's also the page addresses for solar and geophysical data sites.

If you're looking for the radio information needle in a haystack this book is just the magnet you need to find it and at £21 is well worth it

1996 | 1997 GUIDE TO WOR WEATHERFAX SERVICES

1996 GUIOE TO

UTILITY RADIO STATIONS

RADIO DATA CODE MANUAL Th Sec.

RS4 MAURITIUS

INTERNET RADIO GUIDE

Cast Edition

Interested In Modelmaking?

The PW Book Store is noted for fast service and range of radio-related books. Now it's expanding to stock books on other topics.

These modelling books offer value for money - ideal presents for anyone interested in models!



der Form in this issue or telephone Michael or Shelagh on (01202) 659930.

COMPUTING

ACCESS 95 ONE STEP AT A TIME BP408	115 paper 15 BC
AN INTRODUCTION TO COMPUTER COMMUNICATIONS BP177.	113 Mgc 2. 201.73
R. A. Penfold. 7	2 pages, \$2.95
HOW TO EXPAND, MODERNISE AND REPAIR PCs AND COMPATIBL	
R. A. Penfold	
INTERFACING PCs AND COMPATIBLES BP272. R. A. Penfold.	
MS-OFFICE ONE STEP AT A TIME (BP402).	
MS WORD 95 EXPLAINED BP406	175 pages. \$6.99
MS WORKS FOR WINDOWS 95 EXPLAINED BP405	
NEWNES COMPUTER ENGINEER'S POCKET BOOK Third Edition.	
Michael Tooley.	
PCs MADE EASY. Second Edition. James LTurley.	
THE INTERNET AND WORLD WIDE WEB EXPLAINED. [. Shelley.	
WINDOWS 95 EXPLAINED (BP400).	

EMC

INTERFERENCE HANDBOOK. William R. Nelson WA6FQG.	
THE RADIO AMATEUR'S GUIDE TO EMC (RSGB). Robin Page-Jones G3JW1	117 pages. \$8.95

HISTORICAL

1934 OFFICIAL SHORT WAVE RADIO MANUAL. Edited by Hugo Gemsback	260 pages £11.85
EXPERIMENTAL TELEVISION (1932)	
SECRETS OF HOMEBUILT REGENERATIVE RECEIVERS (Rockey)	
THOSE GREAT OLD HANDBOOK RECEIVERS (1929 + 1934)	
THE BRIGHT SPARKS OF WIRELESS (RSGB). G. R. Jessep G6)P.	\$12.50
WORLD AT THEIR FINGERTIPS (RSGB).	
VISION BY RADIO (1925) (Jenkin)	

MAPS AND LOG BOOKS

\$5.00

MORSE

MORSE CODE FOR RADIO AMATEURS	(R\$GB)	28 pages. \$4.25
-------------------------------	---------	------------------

MICROWAVES

OPERATING A	AND.	HANDBOOKS
--------------------	------	-----------

AMATEUR RADIO OPERATING MANUAL (RSGB). Ray Eckersley G4FT1	
ARRI HANDBOOK FOR RADIO AMATEURS 1996 (ARRL).	
THE ATV COMPENDIUM. Mike Wooding G6IQM.	
COMPLETE DX'ER. Bob Locher.	
HINTS AND KINKS FOR THE RADIO AMATEUR.	
Edited by Charles L. Hutchinson and David Newkirk.	
RADIO COMMUNICATION HANDBOOK (RSGB).	
6th Edition. Dick Biddulph G8PDS	
SETTING UP AN AMATEUR RADIO STATION BP300. I. D. Poole.	

PACKET

PRACTICAL GUIDE TO PACKET OPERATION IN THE UK.	
Mike Mansfield G6AWD NEW EDITION.	
PACKET RADIO PRIMER (RSGB). Dave Comber G8UYZ & Martyn Corft G8NZU	
PACKET: SPEED, MORE SPEED AND APPLICATIONS (ARRL).	
YOUR GATEWAY TO PACKET RADIO. Stan Horzepa WALLOU	
YOUR PACKET COMPANION. Steve Ford WB8IMY	170 pages. \$5.95

PROPAGATION

AN INTRODUCTION TO RADIO WAVE PROPAGATION BP293. J.G. Lee	
ANYWHERE (ARRI.). Jim Kearman KR1S.	124 pages, \$7.50

QRP

G-QRP CLUB CIRCUIT HANDBOOK. Edited by	Rev. G. Dobbs G3RJV
QRP CLASSICS (ARRL). Edited by Bob Schetgen.	
W1FB's QRP NOTEBOOK (ARRI.). 2nd Edition.	Doug De Maw WIFB 175 pages. \$7.95

TEST EQUIPMENT

GETTING THE MOST FROM YOUR MULTIMETER BP239. R. A. Penfold.	
HANDS-ON GUIDE TO OSCILLOSCOPES. Barry Ross.	
HOW TO USE OSCILLOSCOPES & OTHER TEST EQUIPMENT BP267.	
R. A. Penfold	104 pages. £3.50
MORE ADVANCED TEST EQUIPMENT CONSTRUCTION BP249. R.A. P	enfold 102 pages. \$3.50
MORE ADVANCED USES OF THE MULTIMETER BP265. R.A. Penfold	

PRACTICAL TRANSMITTERS FOR NOVICES. John Case GW4HWR. TEST EQUIPMENT FOR THE RADIO AMATEUR. Clive Smith G4FZH..... 126 pages. \$10.00

VHF ALL ABOUT VHF AMATEUR RADIO. W. I. Orr W6SAI. 163 pages, \$9,50 AN INTRODUCTION TO VHF/UHF FOR RADIO AMATEURS BP281. 1.D. Poole. 102 pages. \$3,50 ELECTRONICS

F A Wilson	472 pages \$5.95
A REFERENCE GUIDE TO PRACTICAL ELECTRONICS TERMS BP287.	1.0
F. A. Wilson	
BEGINNERS GUIDE TO MODERN ELECTRONIC COMPONENTS BP285	
R. A. Penfold	166 pages. \$3.9
CIRCUIT SOURCE BOOK 1 - BP321. R.A. Penfold	
CIRCUIT SOURCE BOOK 2 · BP322. RA Penfold	
ELECTRONIC HOBBYIST DATA BOOK. BP396. R. A. Penfold	
GETTING STARTED IN PRACTICAL ELECTRONICS BP345. Owen Bishop.	198 mages \$4 95
GETTING STARTED IN FRACTICAL ELECTRONICS DE JTJ. OWEI DEBOP.	
NEWNES AUDIO AND HI-FI ENGINEER'S POCKET BOOK Third Editio	н.
NEWNES AUDIO AND HI-FI ENGINEER'S POCKET BOOK Third Editio Vivian Capel NEWNES ELECTRONICS ENGINEER'S POCKET BOOK. Keith Brindley.	n. 210 pages £12.9 306 pages £12.9
NEWNES AUDIO AND HI-FI ENGINEER'S POCKET BOOK Third Editio Vivian Capel NEWNES ELECTRONICS ENGINEER'S POCKET BOOK. Keith Brindley.	n.
NEWNES AUDIO AND HI-FI ENGINEER'S POCKET BOOK Third Editio Vivian Capel. NEWNES ELECTRONICS ENGINEER'S POCKET BOOK. Kenh Brindley POWER SUPPLY PROJECTS BP76. R. A. Penfold. PRACTICAI. ELECTRONIC FILTERS BP299. Owen Bishop.	 210 pages. £12.9 306 pages. £12.9 89 pages. £2.9 89 pages. £4.9
NEWNES AUDIO AND HI-FI ENGINEER'S POCKET BOOK Third Editio Vivian Capel. NEWNES ELECTRONICS ENGINEER'S POCKET BOOK. Kenh Brindley POWER SUPPLY PROJECTS BP76. R. A. Penfold. PRACTICAI. ELECTRONIC FILTERS BP299. Owen Bishop.	 210 pages. £12.9 306 pages. £12.9 89 pages. £2.9 89 pages. £4.9
NEWNES AUDIO AND HI-FI ENGINEER'S POCKET BOOK Third Editio Vivian Capel NEWNES ELECTRONICS ENGINEER'S POCKET BOOK. Ketth Brindley POWER SUPPLY PROJECTS BP76. R. A. Penfold. PRACTICAL ELECTRONIC FILTERS BP299. Owen Bishop. PRACTICAL ELECTRONICS HANDBOOK. La Sinclair	n. 210 pages, \$12.9
MEWNES AUDIO AND HI-FI ENGINEER'S POCKET BOOK Third Editio Vivian Capel NEWNES ELECTRONICS ENGINEER'S POCKET BOOK Third Editio NEWNES ELECTRONICS ENGINEER'S POCKET BOOK. Keith Brindley. POWER SUPPLY PROJECTS BP76. R. A. Penfold. PRACTICAI. ELECTRONIC FILTERS BP299. Owen Bishop. PRACTICAI. ELECTRONICS HANDBOOK. Ian Sinclair PRACTICAI. OSCILLATOR CIRCUITS BP393. A. Flind. TEST EQUIPMENT CONSTRUCTION BP248. R.A.Penfold.	n. 210 pages. £12.9

DATA

DAIA	
ARRL ELECTRONICS DATA BOOK. Doug DeMaw W1FB.	
ELECTRON TUBE LOCATOR. George H. Fathauer.	
ESSENTIAL CHARACTERISTICS (TUBES & TRANSISTORS)	
(Original Publishers General Electric) Re-published by Antique Electronic Supply (Arizona HANDBOOK OF RADIO, TV, INDUSTRIAL & TRANSMITTING TUBE & VA	
FOUIVALENTS.	
PRACTICAL ELECTRONICS CALCULATIONS AND FORMULAE BP53.	
F. A. Wilson	
PRACTICAL ELECTRONIC DESIGN DATA BP316. Owen Bishop	
RADIO AMATEUR AND LISTENER'S DATA HANDBOOK. Sieve Money. 2	
RADIO DATA REFERENCE BOOK (RSGB) 6th Edition	
RADIO FREQUENCY TRANSISTORS PRINCIPLES AND PRACTICAL APPL	LICATIONS
Norm Die & Helge Granberg	
RADIO VALVE GUIDE BOOKS 1-5	\$2.95 each
RCA RECEIVING TUBE MANUAL (Original Publishers Radio Corporation Of Ameri	ca)
Re-published by Antique Electronic Supply (Arizona).	
RCA TRANSMITTING TUBES	
(Original Publisher Radio Corporation of America) Re-published by Antique Electronic Supply (Arizona)	210 manage (0.00
SOLID STATE DESIGN FOR THE RADIO AMATEUR (ARRL).	
	751 510.50
Les Hayward W7ZOI & Doug DeMaw W1FB	
TRANSMITTER HUNTING - RADIO DIRECTION FINDING SIMPLIFIED.	132 (31.08
Joseph D. Moell & Thomas N. Curlee	
TRANSISTOR DATA TABLES (BP401).	

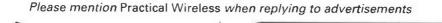
PROJECTS

ORDER NOW ON (01202) 659930 OR PLEASE USE THE ORDER FORM ON PAGE 62.

There are one or two new interesting titles this month to choose from. I would certainly recommend the *Electronics Hobbyist Data Book* at £5.95, maybe an ideal stocking filler from the other half?

Also, don't miss out on *Passport To World* Band Radio 1997 edition at £15.50 and of course the new 1997 Amateur Radio Call Book and Information Directory at £13.50. Order your copy now!








SPECTRUM COMMUNICATIONS Unit 6b Poundbury West Estate, Dorchester, Dorset DT1 2PG. Phone and Fax 01305 262250 Opening times: 9-1 2-5 Tue-Fri, 9-1 Sat. Closed Sun & Mon.

AMATEUR PRODUCTS	WEATHER SATELLITE SYSTEM
AUTO-TONEBURST 1750Hz repeater toneburst, high stability, 7-18V supply, 28mm square, 12mm high. Type AT 1750. PCB Kit £5.00. PCB Built £7.50.	WEATHER SATELLITE RECEIVER 5 channel crystal-controlled receiver with scan facility and effective signal meter. Good immunity to adjacent channel paging interference. Monitor
PIPTONE End of transmission bleep. PT1000. PCB Kit £7.25. PCB Built £11.75.	loudspeaker and remote switching facility. Output suitable to drive computer interface. Type WSR. Boxed Kit £127.40. Boxed Built £184.75.
KAYTONE End of transmission morse letter K. Type KT1000. PCB Kit £9.00. PCB Built £15.50. FM BOARDS For Yaesu and Trio/Kenwood AM/SSB/CW rigs. FT101, B, E, Z, FT102, M, TR530S, etc. RX board FD3-11X £56.75. TX board FM2000 £19.75.	SATELLITE ANTENNA 2 element crossed Yagi phased for circular polarisation and beamed skyward. Ready to assemble £35.00.
SPEECH PROCESSOR Audio clipping and bandpass filtering. Increases the average power out of SSB rigs by about 10 times. Can be supplied with connectors to suit most rigs. Type SP444E. Boxed Kit £27.50. Boxed Built £42.25.	COMPUTER INTERFACE Universal computer interface that works really well with all popular software for Weather pictures, SSTV, RTTY, AMTOR & CW. Type UNIFACE 2000. Boxed Kit £66.50. Boxed Built £99.50.
MASTHEAD PREAMPS For 2M or 4M or 6M. 26dB gain, 1dB NF, 100W handling power. RF switched, DC via feeder. Boxed Kit £39.50. Boxed Built £49.00.	SYSTEM CABLES DIN to DIN for Receiver to Uniface. DIN to D for UNIFACE to Computer. State 9-pin or 25-pin D type required. Parts £5.50. Made up £10.00.
SEND SAE FOR CATALOGUE OF AMATEUR KITS AND BUILT UNITS	COMPLETE SYSTEM ready-assembled as above including complementary JV FAX version 7.1 software but not including antenna downlead £329.25.

Please mention Practical Wireless when replying to advertisements

YOUR LOCAL DEALERS



A H Supplies61	J Birkett
Aerial Techniques67	Kenwood Electronics UK5
AKD	Klingenfuss Publications4
ARC	Lake Electronics67
Cirkit Distribution6	Langrex Supplies
Colomor Electronics	Linear Amp UK45
Cricklewood Electronics45	Martin Lynch & Son20/21
Datong Electronics45	Mauritron Technical Services
Fairhaven Electronics67	Modular Security Systems
Haydon Communications14/15	Monitoring Times
Howes, C M25	Multicomm 200046
Icom UKIFC	muTek61

PCB Service	
RAS Notts	
RSGB	6
SMC	
Spectrum Communications	
SRP Trading	
Sunrise Electronics	7
Verulam Rally	
Vintage Audio Co	67
Waters & Stanton	8
Yaesu UK	OBC

THE UK'S BEST SELLING AMATEUR RADIO MAGAZINE COMING IN JANUARY'S PW

ANTENNAS IN ACTION

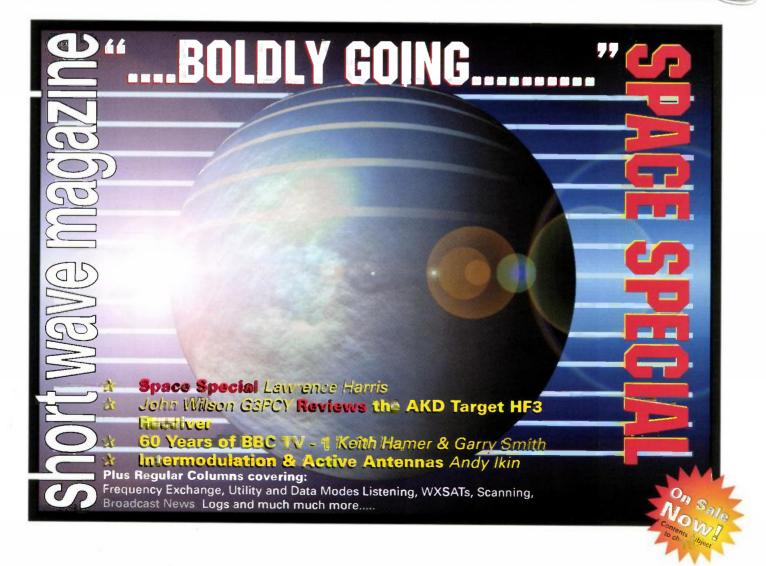
The First of a Bi-monthly **8page special** devoted to antennas and accellated products-don't miss it!

REE!

Office, Shack or Home -DON'T RUSH OUT AND BUY A YEAR PLANNER FOR 1997! There's one FREE with next month's P W

EXCLUSIVE! - REVIEW The New Kenwood TS-570D HF Transceiver **Plus all your regular favourites** Rob Mannion G3XFD helps and welcomes newcomers to amateur radio through his new Beginners' column Contents subject to change

CAN YOU AFFORD TO MISS IT ? - ON SALE 12 DECEMBER 1996 - PLACE YOUR OR THE



Ultra Compact Dual Band Handheld FT-50R

One tough little dual bander!

45591

Features

- Frequency Coverage Wide Band Receive RX: 76-200 MHz, 300-540 MHz, 590-999 MHz* TX: 144-146 MHz, 430-450 MHz
- AM Aircraft Receive
- MIL-STD 810 Rating
- Digital Coded Squelch (DCS)
- 112 Memory Channels
- 12V DC Direct Input
- High Speed Scanning
- Alphanumeric Display
- CTCSS Encode (Decode w/FTT-12)
- Auto Range Transpond System™ (ARTS™)
 Dual Watch
- Dual wate
 Direct FM
- High Audio Output
- ADMS-1C Windows™ Programmable
- Four Battery Savers: Automatic Power-Off (APO) Receive Battery Saver (RBS) Selectable Power Output (SPO) Transmit Battery Saver (TBS)
- Time Out Timer (TOT)
- 2.5 and 5 Watt Versions Available
- Optional Digital Voice Recording System (DVRS)
- Full line of accessories

For the foremost in topperforming, durable, dual band handhelds there is one choice. The FT-50R.

Manufactured to rigid commercial grade standards, the FT-50R is the only amateur dual band HT to achieve a MIL-STD 810 rating. Water-resistant construction uses weather-proof gaskets to seal major internal components against the corrosive action of dust and moisture. And, the rugged FT-50R withstands shock and vibration, so throw it in with your gear!

Dynamic and exclusive features set the FT-50R apart, too. Wide Band Receive includes 76-200 MHz (VHF), 300-540 (UHF), and 590-999 MHz*. Dual Watch checks sub-band activity while receiving on another frequency, then when a signal is detected, shifts operation to that frequency. Digital Battery Voltage displays current operating battery voltage. Digital Coded Squelch (DCS) silently monitors busy channels. Auto Range Transpond SystemTM (ARTSTM) uses DCS to allow two radios to track one another. And, the FT-50R is ADMS-1C WindowsTM PC programming compatible, too. To round out the FT-50R, it has four battery savers, and super loud audio remarkable in an HT this size.

A reliable companion where ever you go, the FT-50R-is one tough little dual bander with all the features you want!



"You notice how loud this HT's audio is?"

"Yeah, it's Mil Spec tough like a commercial HT."

"Easy to operate, small, great price!"

"Yaesu did it again!"

Shifts Stal For the latest Yaesu news; hottest products, visit us on the Internet! http://www.yaesu.com Centre, Lowrence, Rd., Hounslow, Middlesex, TW4 6DR, U.K. 0181-8142001



FT-10/40R Ultra Compact Handhelds VHF or UHF. Similar to FT-50R including MIL-STD 810, and other exclusive features.

YAESU UK LTD. Unit 2. Mople Grove Business Centre, Lowrence, Rd., Hounslow, Middlesex, TW4 6DR, U.K. 0181-8142001 Specifications subject to change without notice. Specifications guaranteed only within amateur bands. Some accessories and/or options are standard in certain areas. Check with your local Yaesu dealer for specific details. "Cellular blocked



MFJ 3 KW Roller Inductor Tuner ... Gives you absolute minimum SWR ... Simple 2-knob tuning ... Lighted Cross-needle SWR/Wattmeter ... 6-position antenna switch ... Balun for balanced lines ... 1.8-30 MHz coverage ...



MFJ-986



MFJ's innovative Differential-T^{**} Tuner uses a differential capacitor that makes tuning easier than ever. It ends constant re-tuning with broadband coverage and gives you minimum SWR at only one setting.

The MFJ-986 is a rugged 3 KW PEP SSB roller inductor antenna tuner that covers 1.8-30 MHz continuously, including 160 Meters, MARS and all the WARC bands.

MFJ's exclusive AirCore[™] Roller Inductor gives you absolute minimum SWRsomething a tapped inductor just can't do.

A 3-digits turns counter plus a spinner knob gives you precise inductance control – so you can quickly retune to your frequency.

A lighted peak and average reading cross-needle meter shows you SWR, forward and reflected power at a single glance!

You get a 6-position antenna switch that lets you select two coax lines and/or random wires (direct or through tuner), balanced line and external dummy load.

The MFJ TrueCurrentBalun[™] for balanced lines minimizes feedline radiation that causes field pattern distortion, TVI and RF in your shack. Ceramic feedthru insulators for balanced lines withstand high voltages and temperatures.

New Antenna Tuner Technology

MFJ brings you three innovations in antenna tuner technology: a Differential-T^{**} circuit simplifies tuning; a directional coupler gives you more accurate SWR, forward and reflected power readings; and the MFJ TrueCurrentBalun[™] reduces feedline radiation.

Differential-T TunerTM... A New Twist on a Proven Technology Replacing the two variable capacitors with a *single* differential capacitor gives you a wide range T-network tuner with only two controls -the differential capacitor and a roller inductor.

Simple 2-knob tuning makes tuning easier than ever, gives you minimum SWR at only one setting and has a broadband response that ends



MFJ's exclusive *super heavy duty AirCore*[™] Roller Inductor has an air core that *can't* bum up! You get ultra high-Q, the lowest loss, highest efficiency and highest power handling of any roller inductor in ham radio.

MFJ's exclusive Self-Resonance Killer[™] keeps potentially damaging self-resonances away from your operating frequency.

Large, self-cleaning wiping contact gives excellent low-resistance connection without contact arcing or burning.

A solid 1/4 inch brass shaft with self-align bearings gives smooth non-binding rotation.

constant re-tuning. You'll spend your time QSOing instead of fooling with your tuner.

The compact $10^3/4 \times 4^{1/2} \times 15$ inch cabinet has plenty of room to mount the roller inductor away from metal surfaces for highest Q -- you get high efficiency and more power into your antenna.

- Easy-to-use 2-knob tuning
- Covers 1.8-30 MHz
- Peak and average Cross-needle meter
- Differential capacitor
- Roller inductor with 3-digits turns counter
- TrueCurrentBalun™
- Antenna Switch

The wide-spaced air gap differential transmitting capacitor lets you run 3 KW PEP SSB.

Accurate SWR and Power Reading MFJ's Cross-Needle SWR/Wattmeter gives

MIFJ's Cross-Needle SWR/Wattmeter grves you accurate SWR and power readings over its entire frequency range.

You can read forward/reflected power in 2 ranges: 200/50 and 2000/500 watts. The meter lamp is front panel switched and uses 12 VDC or 110 VAC with MFJ-1312.

MFJ TrueCurrentBalun[™],... Reduces Feedline Radiation

Nearly all commercially built tuners use a "voltage" balun. A "voltage" balun forces the voltages to be equal on the two antenna halves. It minimizes unbalanced currents only if the antenna is perfectly balanced—not the case with practical antennas.

The MFJ-986 uses a *true* current balun to force *equal* currents into the two antenna halves. Even if your antenna is not perfectly balanced, you get minimum unbalanced currents.

The MFJ TrueCurrentBalun[™] gives superior balance over voltage baluns.

The MFJ TrueCurrentBalun[™] minimizes unbalanced current which reduces field pattern distortion. This concentrates your power for a stronger signal -- plus it reduces TVI and RF in your shack caused by feedline radiation.

Call your Dealer for your Best Price and get absolute minimum SWR

In stock at ham dealers everywhere! Order today or pick one up at your favorite dealer or hamfest -- no shipping, no waiting.

... lets you use your barefoot rig now and add up to a 1.5 KW linear amplifier later



Why settle for a 300 watt tuner when a few extra dollars lets you step up to the more powerful 1500 watt MFJ-962C?

Two continuously variable capacitors give you the precise control you need to get your SWR down to a minimum. Plenty of inductance gives

MFJ-962C you the widest matching range possible. A lighted peak and average reading

Cross-Needle SWR/Wattmeter makes tuning quick and easy. At one glance you can read SWR, forward and reflected power. Handles 1500 watt PEPSSB. Meter light uses 12 VDC or 110 VAC with MFJ-1312.

A 6-position *ceramic* antenna switch lets you select 2 coax lines (direct or through tuner), random wire and balanced lines.

You get a heavy duty *MFJ TrueCurrentBalun*[™] for balanced lines. High-voltage *ceramic* feedthru insulators let you operate high power into balanced feedlines. For highest Q and the most compact size, the wide range switched airwound inductor is mounted horizontally away from metal surfaces for efficiency and maximum power into your antenna. Measures 10³/4x4¹/ax15 inches.

MFJ... the world's most trusted name in antenna tuners!

MFJ-989C 3 KW Antenna Tuner More hams use MFJ-989s than any other 3KW tuner in the world! Why? ... Because MFJ uses super heavy duty components to make the world's finest 3 KW antenna tuner ...

In Stock at ham dealers everywhere! Call your dealer for your best price

MFJ-989C

- •New for 1996 -- MFJ AirCore™ Roller Inductor
- Super Heavy Duty Components Made in U.S.A.
- Handles 3000W PEP SSB
- peak/average Cross-Needle SWR/Wattmeter
 Antenna Selector Balun Built-in Dummy Load

More hams use MFJ-989s than any other 3 KW tuner!

MFJ uses super heavy duty roller inductor, variable capacitors, antenna switch and balun to build the world's most popular 3 KW antenna tuner.

The rugged MFJ-989C handles 3 KW PEP SSB and covers 1.8 to 30 MHz, including all MARS and WARC bands.

MFJ's new 1996 AirCore[™] Roller Inductor, three-digit turns counter and spinner knob gives you exact inductance control for absolute minimum SWR.

You can match dipoles, verticals, inverted vees, random wires, beams, mobile whips, shortwave -- nearly any antenna. Use coax or balanced lines.

You get everything you've ever wanted in a high power, full featured, antenna tuner -widest matching range, lighted Cross-Needle SWR/Wattmeter, antenna switch, built-in dummy load, balun, convenient flip-stand -- all in a sleek, compact cabinet.

MFJ builds the world's most popular 3 KW antenna tuner using these super heavy duty components...

MFJ AirCore[™] Roller Inductor



MFJ's exclusive super heavy duty AirCore[™] Roller Inductor has an air core that can't burn up! You get ultra high-Q, the lowest loss, highest efficiency and highest power handling of any roller inductor in ham radio.

MFJ's exclusive Self-Resonance Killer™ keeps potentially damaging self-resonances away from your operating frequency.

Large, self-cleaning wiping contact gives excellent low-resistance connection without contact arcing or burning.

A solid ¼ inch brass shaft with self-align bearings gives smooth non-binding rotation.

Some competing "legal limit" tuners use a lossy, low Q, solid core with erratic electrical

contacts and have potentially damaging self-resonant frequencies. This can cause excessive heating and can destroy the core.

Massive Transmitting Capacitors

Look inside ... you'll see two super heavy duty transmitting variable capacitors that can handle 6000 volts. Extra wide (0.27 inch) stator plate spacing gives you arc-free operation.

Specially shaped plates give low minimum capacitance when unmeshed. This and a hefty 250 pf maximum give you an extremely wide matching range – even on 160 and 10 Meters.

The nearest competing "legal limit" tuner has variable capacitors physically much smaller than the MFJ-989C's. Theirs is rated at 4500 volts -- a full 25% less than the MFJ-989C. Theirs is more likely to arc -- not what you want in a "legal limit" tuner!

Super Antenna Switch

The MFJ-989C super heavy duty antenna switch is made of two individual ceramic wafers wired in parallel. Extra wide spaced, heavy duty contacts handle extreme voltages and currents. We've never burned one up!

You can select two coax antennas (directly or through tuner), balanced line/random wire, or built-in dummy load.

3 KW Current Balun

MFJ's super heavy duty 3 KW true current balun for balanced lines uses two giant 2½ inch toroid cores. It's wound with Teflon[®] wire connected to high-voltage glazed ceramic feedthrough insulators.

The MFJ-989C lets you safely operate high power into balanced feedlines without core saturation or voltage breakdown.

Some "legal limit" tuners have inferior voltage baluns with smaller diameter toroid cores and use soft plastic feedthrough insulators that can arc and melt.

More reasons why the MF J-989C is the world's finest 3 KW tuner..

Built-in Dummy Load A full-size 300 watt non-inductive 50 ohm

dummy load is built into the MFJ-989C. You'll find it handy for transmitter tuning,

testing and repairing your rig, setting power level, adjusting your mic gain and more. Some "legal limit" tuners *don't* have a builtin dummy load. They want *you* to pay for an external dummy load that just gets in your way.

Lighted Cross-Needle Meter

MFJ's lighted Cross-Needle SWR/ Wattmeter lets you monitor SWR, forward and reflected power simultaneously. Read both peak and average power in two power ranges

Sleek and Compact

The compact MFJ-989C slides right into your operating position -- you'll hardly know it's there. It's just 10³/4x4¹/3x15 inches. Do you really want a bulky "legal limit" tuner that's bigger than your amplifier?

Superior Cabinet

The MFJ-989C's premium, low-profile all-aluminum cabinet has a sub-chassis that adds strength and RFI protection.

Every cabinet is chemically treated and has a tough, scratch-proof vinyl cladding -- not paint that can scratch or chip off. You won't find a tougher, longer-lasting finish anywhere.

Detailed logging scales and legends are permanently silk screened on real aluminum front and back panels -- they aren't decals or glued-on paper strips that can peel off.

Superior Construction

Every MFJ-989C uses PEM nuts (not selftapping screws), wing-nut for ground post (not a cheap nut), fire-retardant epoxy glass PC board (not canvas based), heavy gauge wire throughout (not small gauge), locking compound on nuts/bolts (not loose hardware).

No Matter WhatTM Warranty

Every MFJ-989C is protected by MFJ's famous one year *No Matter What*TM unconditional warranty. We will repair or replace your MFJ-989C (at our option) *no matter what* for a full year.

Others may give you a *limited* warranty on defects in material and workmanship.

But what do you do if your "legal limit" tuner burns up and they say, "Sorry, your *limited* warranty does *not* cover that?"

Outstanding Customer Service

We're here to help keep your MFJ-989C performing flawlessly - no matter how long you own it.

MFJ Cross-Needle Super Value Tuner Now with Lighted Cross-Needle Meter plus ... Antenna switch balun ...

MFJ-941E



The new MFJ-941E gives you a 300 Watt antenna tuner that covers everything from 1.8-30 MHz--*plus* you get a lighted Cross-Needle meter with on/off switch (Light uses 12 VDC or 110 VAC with MFJ-1312B), antenna switch and 4:1 balun ... for an *incredibly low* price.

The new Cross-Needle meter shows SWR, forward and reflected power--all at a glance. It reads forward/reflected power in 300/50 and 30 /5 watt ranges.

Compact Mobile HF Antenna Tuner New! Covers 6-Meter Band and has antenna bybass switch!



Don't leave home without this *mobile* tuner! Have an uninterrupted trip as the MFJ-945E extends your antenna bandwidth and eliminates the need to bin. Handles 300 watts

stop, go outside and readjust your mobile whip. Handles 300 watts.

Small 8x2x6 inch black aluminum cabinet uses little room. The new Cross-Needle meter shows SWR, forward and reflected power--at a glance. It reads forward/reflected power in 300/50 and 30/5 watt ranges. Has on/off lamp switch. Requires 12 Volts for lamp. Convenient placement of controls makes tuning fast and easy while in motion. Antenna switch lets you bypass tuner and still use the SWR/Wattmeter.

Back panel has SO-239 connectors for transmitter and coax and a wing nut post for your ground. Efficient airwound inductor gives you lower losses and more watts out. 1000 volt capacitors. Covers 1.8-60 MHz. Use it at home in your base station when you're not in your RV, boat or car. Mobile mount, MFJ-20. Add shipping for bracket if ordered separately.

MFJ Antenna Tuner/Artificial Ground Turns random wire into effective antenna

MFJ-934

Throw up a random wire anywhere and work the world!



Sounds great -- but that don't work -- never has, never will. Why? Because a random wire or longwire antenna requires a ground to work. Many of you found that out the hard way -- with hours of calling CQ and no QSO. No ground, don't work.

But a random wire can be an effective antenna -- you have to do two things.

1. Match the random wire impedance to your transmitter.

2. Provide an adequate ground for the random wire to work against. The new *MFJ-934 Antenna Tuner/Artificial Ground* combines a versatile antenna tuner with an artificial ground. It turns a random wire into an effective antenna that works. It's great for traveling, emergency or as a makeshift antenna.

MFJ-931 Artificial RF Ground

Create an artificial RF ground with the new MFJ-931! It effectively places your rig near actual earth ground potential even if your rig is on the second floor or higher with no earth ground possible! Also, it electrically places a far away RF ground at your rig.

MFJ-931

How's your RF ground? Do you have RF "hot spots" that "bite" you when you



transmit? Do you have RF feedback that causes your rig to quit working on some bands? Do you have TVI/RFI that makes your neighbors hard to live with? Do you get weak signal reports 8-position antenna switch that lets you select 2 coax lines, random wire/balanced line or dummy load (direct or through). Efficient 12 position airwound inductor gives lower losses and more power out. Has 4:1 balun, 1000 volt capacitors. A beautiful black aluminum cabinet with black brushed aluminum front panel matches your rig perfectly and fits right into your station. It measures just 10⁵/s"x27/s"x7".

MFJ's smallest Versa Tuner MFJ-901B The

MFJ-901B is our smallest--5x21/2x6 in.-- (and most affordable) 200 watt PEP versa tuner--when both your space and your budget are limited. You can operate anywhere in a band and get



low SWR. You'll get maximum power out of your rig and it'll run cooler and last longer.

It matches dipoles, vees, random wires, verticals, mobile whips, beams, balanced and coax lines continuously from 1.8 to 30 MHz. Excellent for matching solid state rigs to linears. Efficient airwound inductor gives you lower losses and more power.

You get SO-239 connectors for transmitter and coax, binding posts for random wire or balanced lines and a wing-nut ground connection. A 4:1 balun for balanced lines is also built into this sturdy, compact tuner. Works with solid state and tube rigs. Fits into your station and your car.

You get the best features of the MFJ-941E Cross-Needle Antenna Tuner and the MFJ-931 Artificial RF Ground in a *single* compact 10 5/sx31/2x7 inch cabinet -- and the MFJ-934 cost less.

You get a 300 watt full featured, general purpose antenna tuner that covers 1.8-30 MHz. It has a two range, lighted Cross-Needle Meter that lets you read SWR, forward and reflected power all in a glance and a 4:1 balun for balanced lines. Plus, you get an efficient airwound inductor, special high current/voltage 12 position inductor switch and two 1000 volt air-variable capacitors. It tunes all types of antennas and feedlines including random wire, coax and balanced lines.

The MFJ-934 is unique because it has a built-in artificial ground. A Ground Matching knob lets you switch in inductance to bring an attached wire to a low impedance current point to form an artificial ground. A push button switch lets you use the Cross-Needle Meter to monitor for maximum ground current.

With an adequate artificial ground to work against, you'll be surprised to see how well a random wire can work. Don't be surprised if you can work the world *without* hours of calling CQ.

The MFJ-934 with an artificial ground wire and a random antenn wire makes a complete, effective antenna for use anywhere -- during emergencies, camping, RV parks, hotels, on vacations, nearly anywhere. When you don't need the artificial ground feature, you can use the

MFJ-934 as a full featured general purpose antenna tuner.

because of extreme ground losses or radiation pattern distortion?

These problems could be caused by poor RF grounding, especially if your rig is on a second floor with no ground at all. Even if you have a good ground, a long connection wire can ruin its effectiveness by isolating true RF ground from your rig. The new MFJ-931 creates an artificial RF ground! It resonates a

The new MFJ-931 creates an artificial RF ground! It resonates a random length of wire thrown along the floor and produces a tuned counterpoise. This artificial ground effectively places your rig near actual earth ground potential even if your rig is on the second floor or higher with no earth ground possible.

Also, the MFJ-931 electrically places a far away RF ground directly at your rig--no matter how far away it is. The MFJ-931 reduces the electrical length of the ground connection wire to virtually zero by tuning out its reactance.

The MFJ-931 connects between your rig and a random length of wire or a connecting ground wire. It's tuned for maximum ground current using the built-in RF ammeter. It covers 1.8 to 30 MHz and measures 71/2x31/2x7 inches. MFJ-949E Deluxe 300 Watt Tuner More hams use MFJ-949's than any other tuner in the world! Why settle for an imitation when you can have the real thing?

Pick one up at your favorite dealer -no shipping, no waiting, no hassles

MFJ-949E

Includes FREE AC adapter for meter light

More hams use MFJ-949's than any other antenna tuner in the world!

Why? Because the world's leading tuner has earned a worldwide reputation for being able to match just about anything.

MFJ-949's have been highly refined and have years of proven reliability.

Every MFJ-949E comes with MFJ's famous one year No Matter WhatTM unconditional guarantee first-rate performance . . . unbeatable quality ... the best tuner value in ham radio -- all from the world's most trusted name in antenna tuners

Now the latest MFJ-949E gives you even more features and more value than ever at a new lower price

Why take chances with an imitation when you can have the real thing from the world's most trusted name in antenna tuners.

More reasons why more hams use MFJ-949's than any other antenna tuner in the world

Full 1.8-30 MHz Operation

1000 volt tuning capacitors, extra heavy duty inductor switch, Teflon® insulating washers and proper L/C ratio gives you arc-free no worries operation with up to 300 watts from 1.8 to 30 MHz.

Lighted Cross-Needle Meter

MFJ's lighted Cross-Needle Meter shows you SWR, forward and reflected power simultaneously. It reads both peak and average power on 300 or 30 watt ranges.

The meter is illuminated for easy reading in dim light and has an ON/OFF lamp switch. The meter lamp uses 12 VDC or 110 VAC. A free AC adapter is included at no extra cost.

Tunes any Antenna

The MFJ-949E tunes out SWR on dipoles, verticals, inverted vees, random wires, beams, mobile whips, shortwave receiving antennas ... nearly anything!

Use coax feed, random wire or balanced lines. Has oversized heavy duty 4:1 balun.

Super Antenna Switch

MFJ's 8 position super antenna switch lets you select two coax fed antennas, random wire/balanced line or built-in dummy load for use through your

MFJ-949E or direct to your transceiver. MFJ's Cross-Needle SWR/Wattmeter is always active for monitoring forward and reflected power and SWR,



QRM-Free PreTune^{**}

MFJ's ORM-Free PreTune" lets you pre-tune your MFJ-949E off-the-air into a built-in dummy load without causing ORM. insulating washers, countersunk screws Pre-tuning into a dummy load makes

tuning your actual antenna faster and easier.

Why take chances?

Why take chances with an imitation when you can have the real thing from the most trusted name in antenna tuners?

Full Size Dummy Load

The MFJ-949E has a full size noninductive 50 ohm dummy load measuring 3/4 inch diameter by 5 inches. It easily handles 300 watts of abusive tune-up power.

You'll find it handy for tuning, testing and repairing your rig, setting power level, adjusting your mic gain and more.

Watchout for cheap midget size dummy loads that changes resistance as it heats up -- marginal ones could burn up your transceiver.

Custom Inductor Switch

The inductor switch is the most likely component to burn up in any antenna tuner.

The inductor switch in the MFJ-949E was custom designed to withstand the extremely high RF voltages and currents that are developed in your tuner -- it's not a flimsy plastic switch made for small signals and wired with tiny gauge wire.

Superior Cabinet

Each MFJ-949E cabinet is chemically treated and has a new tough scratch-proof hassles. vinyl cladding -- not paint that can scratch

or chip off. You won't find a tougher, longer lasting finish anywhere.

Detailed logging scales and legends are permanently silk screened on a real aluminum front panel and back panel -- it's not merely a plastic decal or glued-on paper strip that can peel off.

Superior Materials ... Superior Construction

Every MFJ-949E use Teflon* for meter bracket, wing-nut for ground post, fire-retardant epoxy glass PC board (not canvas based), heavy .063 inch thick

aluminum chassis (not flimsy .050 inch), heavy gauge wire used throughout (not small gauge), custom cabinet (not multi- purpose with unused holes and internal protruding screws). It measures 10⁵/s"x3¹/2"x7".

No Matter What** Warranty

Every MFJ-949E is backed by MFJ's famous one year No Matter Whatunconditional warranty. That means we will repair or replace your MFJ-949E (at our option) no matter what for a full year.

Others may give you a limited warranty on defects in material and workmanship.

But what do you do if it burns up and they say, "Sorry, your *limited* warranty does not cover that?"

Continuing Service

Only MFJ gives you a direct toll-free technical help line answered by electronic technicians who are experts in antenna tuners. We're here to help keep your MFJ product performing flawlessly -- no matter how long you own it.

Call your dealer for your best price

In stock at ham dealers everywhere! Order your MFJ-949E today or simply pick one up at your favorite dealer or hamfest -- no shipping, no waiting, no





If you don't need a dummy load but want all the other features of the MFJ-949E choose the new MFJ-948.

The MFJ-948 features a peak reading lighted meter with a built-in lamp switch, 1- year unconditional guarantee and made in the U.S.A. Remember, with MFJ you're getting proven performance and

reliability from the most trusted name in antenna tuners. AC adapter not included. MFJ-1312C.

Tune any antenna with your Automatic Tuner! MFJ greatly extends matching range of your Automatic Antenna Tuner -- you can match ANY antenna automatically! No pre-tuning, no manual tuner needed ... impedance -- up or down by as much as 10 times!



Does your HF rig's automatic antenna tuner have limited matching range?

Can't auto-tune your antenna on all bands?

Have to pre-tune your antenna with a manual tuner before your automatic tuner will work?

MFJ's latest innovation greatly extends the matching range of your automatic antenna tuner - you can match nearly any antenna automatically!

MFJ's new AutoTuner Extender™ transforms your antenna

une up your antenna



This new MFJ-212 MatchMaker[™] lets you tune up your antenna tuner without transmitting a single milliwatt!

You can't cause ORM - there's no radiated power. You can precisely tune your antenna tuner for a 1:1 SWR -- no additional "tweaking" needed.

Protect your transceiver and antenna tuner. Avoid dangerous overheating and arcing caused by high SWR and long tune-ups.

MFJ's new 6 Meter antenna tuner for the Magic Band gives you low SWR with practically any coax fed antenna -- mobile whips, dipoles,



verticals, vees, random wires, verticals, beams.

82.2

eter Antenna Tuner

and into your antenna for more DX.

With low SWR, your rig will be more efficient. It'll run cooler and last longer. You'll protect your expensive transceiver from overheating due to high SWR.

A lighted Cross-Needle SWR/Wattmeter shows SWR, forward and reflected power simultaneously in 300/60 and 30/6 Watt ranges and has an ON/OFF lamp switch.

With MFJ's built-in bypass switch, you can bypass your tuner and connect your transceiver directly to your antenna.

The MFJ-906 handles 100 Watts FM and 200 Watts SSB PEP. Works with all solid state and tube rigs and is perfect for home and mobile stations. Covers 50-60MHz. Measures 8"x21/2"x3"

Measures 8 x 2 1/2 x 3 inches. Lamp uses 12 VDC

MFJ-903, Same as MFJ-906 but less SWR/Wattmeter and bypass With low SWR, you'll get more power out of your 6 Meter transceiver switch. Measures 5 x 2 1/2 x 3 inches.

Choose 144/220 MHz or 440MHz Tuner



Random Wire Tuner

Operate all MFJ-16010 bands 1.8-30 MHz anywhere with any transceiver using a random wire and this MFJ antenna tuner that's small enough to carry in your hip pocket -- 2x3x2 inches.

Match high and low impedances by interchanging input and output. Has meters. Easy plug-in installation. SO-239 connectors



Mobile Antenna Matcher

Use this MFJ **MFJ-910** compact Mobile Antenna Matcher at the base of your mobile whip to lower your SWR and to provide more power into your

antenna. Your solid state rig runs more efficiently, puts out more Handles up to 200 watts output. power with less heat. Matches mobile antennas 10 through 80 21/2x21/2x11/2 inches.

MFJ-921 or MFJ-924



This new MFJ-921 Dual Band VHF tuner covers both 2 Meters and the 220 MHz band. Has a built-in SWR/Wattmeter. It handles 200 watts, matches a wide range of impedances, and is excellent for mobile and base operation. SO-239 input/output connectors. Wing nut post for ground. Eggshell white and black aluminum cabinet. Measures a compact 8x21/2x3 inches. It comes with MFJ's famous No Matter What[™] full one year unconditional guarantee.

MFJ-924. Similar to MFJ-921 but covers only 440 MHz band.

designed for flatest frequency response and lowest loss.

without transmittina!

your automatic tuner.

capacitors.

tuners.

Meters with up to 300 watts.

a bypass position.

It's easy to use. Plugs between your transceiver and antenna tuner. Adjust your tuner for a null in receiver noise by ear or S-meter and you have 1:1 SWR!

Puts nearly any antenna into the matching range of

it -- you're ready to auto-tune. Never manually pre-tune with an external tuner again!

By transforming your antenna impedance so your tuner can be used in a low Q mode, you can handle more power without arcing your tuning

It also extends the range of manual antenna

An OFF position grounds your antenna to bleed off static

and protect your receiver. OFF also connects your transceiver

to an external dummy load for safety. The MFJ-914 also has

The MFJ-914 is a heavy duty, wide band, wide range

impedance transforming device. It has been very carefully

You can use any transceiver from 160 through 10

It's easy to use. Just bypass your auto-tuner and turn the MFJ-914 knob for minimum SWR. That's

Tuning noise is modulated to make it easy to recognize. What if you accidentally transmit? Will you burn up your MFJ-212? No!

MFJ's exclusive RF*GuardTM automatically bypasses your MFJ-212 to prevent damage.

Works with all transceivers from 160 through 6 Meters. Measures 31/3x11/4x4 inches. Uses 9-12 VDC, 9 volt battery or 110 VAC with MFJ-1312B.

MFJs Cross-Needle 1.8-60 MHz SWR/Wattmeter



MFJ-815B • Read Peak /Average Power • Built-in Meter Lamp

Dual Band SWR/Wattmeter



Large 3 inch meter MFJ-817 This lighted MFJ-817 144 and 440 VHF/ UHF Cross-needle SWR/ wattmeter features large 3 inch meter. Reads SWR and peak or average for forward and reflected power simultaneously-- all at a glance. Power ranges: 200/20 forward and 50/5 watts reflected. Push button selects range, meter lamp on/off and peak/average power. Meter lamp uses 12 VDC or 110 VAC with MFJ-1312. 7!/ax4!/2x3!/2 inches.

VHF SWR/Wattmeter



MFJ-812B MFJ-812B is the world's most popular -- and most affordable -- VHF SWR/Wattmeter. Has built-in Field Strength meter. Covers 2 Meters and 220 MHz. Reads forward and reflected power in 2 ranges -- 30 or 300 watts. Reads SWR from 14 MHz thru 220 MHz. Also reads relative field strength from 1 to 220 MHz. Has binding post for field strength antenna. Two color meter. 4½x2¼x3 inches.

This MFJ-815B Cross-Needle SWR/Wattmeter features a large 3 inch lighted meter. It gives you accurate SWR and power readings over a wide frequency range.

Reads SWR and *peak* or average for forward *and* reflected power simultaneously-- all at a glance.

Power ranges: 200/2000 watts forward and 50/500 watts reflected. Reads SWR from 1:1 to 8:1. Covers 1.8 to 60 MHz. Has mechanical adjustment to accurately zero meter.

Push button selects range, meter lamp on/off and *peak/* average power. SO-239 connectors. Meter lamp uses 12 VDC or 110 VAC with MFJ-1312. Black aluminum cabinet measures 7¹/₄x4¹/₂x3¹/₂ inches. Made in USA.

Why buy a copy-cat? This MFJ original gives you the most for your money and you get MFJ's famous No Matter What^m one year unconditional guarantee.

HF SWR/Wattmeter



MFJ-816 MFJ-816 HF wattmeter lets, you read forward and reflected

power on 2 scales -- 30 and 300 watts -- and SWR from 1.8 to 30 MHz. Toroid current pickup gives uniform sensitivity. Easy push-button operation. Sturdy eggshell white and black aluminum cabinet. SO-239 connectors. 2-color meter scale. Compact size -- 41/2x21/4x3 inches -- makes it ideal for portable use.

Cross-Needle Meter

MFJ Cross-Needle HF, VHF, UHF SWR/Wattmeters Covers HF thru VHF ... 1.8-60MHz, 144 MHz, 440 MHz



MFJ-864

- Cross-Needle Meter
- Covers HF/VHF/UHF
- Dual Sensors for HF and VHF/UHF
- Schottky diodes for best accuracy

This new MFJ Cross-Needle SWR/ Wattmeter covers HF thru VHF -- 1.8 to 60 MHz, 144 MHz, 440 MHz Bands -- for an incredibly low price! You can read forward and reflected

forward and reflected power and SWR

simultaneously at a single glance. It features separate HF and VHF/UHF directional couplers, each with its own set of SO-239 coax connectors.

This lets you connect your HF and VHF/ UHF transceivers at the same time. You can then monitor SWR and power of either transceiver at the flick of a switch. Others have a single set of connectors -- you have to plug and unplug to use separate HF or VHF/UHF rigs.

Power ranges -- 30/300 watts forward and 6/60 watts reflected. Each power range for each band is *individually* calibrated. Schottky diodes are used for best accuracy.

Single knob operation makes it easy to use and the meter is lighted for easy reading.

The attractive all metal black cabinet has a tough yinyl cladding that won't scratch or chip off. You won't find a tougher, longer lasting finish anywhere. Meter lamp uses 12 VDC or 110 VAC with MFJ-1312B. Measures 7¹/₄x2¹/₂x2 ¹/₄ inches.

MFJ-862 covers 144/220/440 MHz

MFJ-862



Similar to MFJ-864 but covers 144 MHz, 220 MHz, 440 MHz. 30/300 watts forward, 6/60 watts reflected ranges. $53/4 \times 21/2 \times 21/4$ inches. Has one sensor for all three bands.

MFJ-860 covers 1.8 to 60 MHz





Similar to MFJ-864, but for 1.8-60 MHz. Push button selects 30/300 watts forward, 6/60 watts reflected ranges. $4^{1/2} \times 2^{1/4} \times 3$ inches.

MFJ SWR Analyzers

MFJ 440 MHz UHF SWR Analyzer"

New MFJ UHF SWR Analyzer[™] lets you read the SWR of any antenna from 420 MHz MFJ-219/N to 450 MHz ...

The New MFJ-219 UHF SWR Analyzer lets you read the SWR of any antenna from 420 MHz to 450 MHz -- just plug in the coax of your antenna, set the frequency and read the SWR on the MFJ-219.

This fully portable MFJ-219 lets you read SWR where is really counts -- directly at the antenna's base or feedpoint. Even small changes are critical at UHF, and can make a big difference in the way your antenna system performs. Now you have the perfect tool to do the job right.

The MFJ-219 uses the latest high-tech microwave integrated circuits and microstrip technology to produce an affordable UHF SWR Analyzer[™] for only. MFJ-219/N, with "N" connector.

Has jack for external frequency counter. Use 9 volt battery or 110 VAC with MFJ-1312B. 71/2x21/2x21/4 inches.

MFJ 10-160 Meter HF SWR Analyzer **MFJ-207**

If you're an HF man, this compact MFJ-207 HF SWR Analyzer will help you build antennas that'll make working DX almost routine.

Just plug in your coax to find the SWR of any HF antenna on any ham band 10-160 Meters. Has jack for external frequency counter. Use 9 volt battery or 110 VAC with MFJ-1312B. 71/2x21/2x21/4 inches.

MFJ 2 Meter VHF SWR Analyzer

MFJ-208

MFJ-208 2 Meter VHF SWR Analyzer™ finds the SWR of any antenna from 138-156 MHz.

Jack for external frequency counter. Use 9 volt battery or 110 VAC with MFJ-1312 B. 71/2x21/2x21/4 inches.

For Commercial VHF Radio

Same as MFJ-208 but for commercial VHF. MFJ-217, covers 30-50 MHz and MFJ-21, covers 150-170 MHz.

Just plug in your coax to find the SWR of any HF antenna on any ham band 10-160 Meters. Has jack for external frequency counter. Use 9 volt battery or 110 VAC with MFJ-1312B. 71/2x21/2x21/4 in.

MFJ RX Noise Bridge

MFJ-202B



Let's you quickly adjust your dipole, inverted vee, beam, vertical, mobile whip or random wire for maximum performance. Tells whether to shorten or lengthen your antenna for minimum SWR. Measure resonant frequency, feedpoint resistance and reactance. Works with any receiver or transceiver.

Individually hand-calibrated resistance scale, expanded capacitance range (±150 pf) and exclusive built-in range extender.

MFJ Antenna Current Probe

This MFJ Antenna MFJ-206 Current Probe lets you monitor RF antenna currents--no connections needed! Determine current distribution, RF radiation pattern and polarization of antennas, transmission lines, ground leads, building wiring, guy wires and enclosures.

11

Indicate transmission line radiation due to high SWR, poor shielding or antenna unbalance. Detect re-radiation. Pinpoint RF leakage in shielded enclosures. Locate the best place for your mobile antenna. Use as field strength meter. 4x2x2 inches. Use 9V battery (not included).



Add this MFJ-346

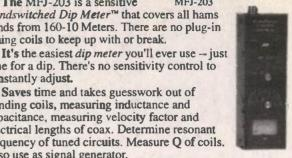
MFJ-346 frequency counter to your station and get high accuracy frequency measurements to 600 MHz with 10 digit precision.

Compatible with MFJ SWR Analyzers Dip Meter™, Antenna

Resistance Meter™ and Antenna Bridge™.

Four gate times, .1 Hz resolution, high accuracy 1 ppm 10 MHz crystal time base. Use 9 volt battery or 110 VAC with

MFJ-1312B. 4x11/2x51/4 inches.



Has detachable coupling coil, dual FET oscillator, op-amp meter amplifier and jack for external frequency counter. Use 9 volt battery or 110 VAC with MFJ-1312B. 71/2x21/2x21/4inches.

MFJ Bandswitched Dip Meter^{**}

MFI-203

MFJ 1.8-170 MHz SWR Analyzer

If you don't need a built-in **MFJ-209** frequency counter but want 1.8-170 MHz continuous coverage and smooth vernier tuning,

It'll help get your antennas in tip-top shape. Same as MFJ-249 without LCD frequency counter. Has jack for external frequency counter. Use 8 AA cells or 110 VAC with MFJ-1312B. 4x21/2x63/4 inches.



MFJ Antenna Bridge

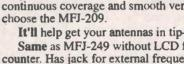
Now you can quickly optimize MFJ-204B your antenna for peak performance with this portable, totally self-contained antenna bridge. Your antenna coax lead connects directly to this unique Antenna Bridge.

No other equipment needed. Take it to your antenna site. Determine if your antenna is too long or too short, measure its resonate frequency and antenna resistance to 500 ohms. It's the easiest, most convenient way to determine antenna performance. Built-in resistance bridge, null meter, tunable oscillator-driver (1.8-30 MHz). Use 9 volt battery or 110 VAC with optional AC adapter, MFJ-1312. 4x2x2 inches.









The MFJ-203 is a sensitive

tuning coils to keep up with or break.

constantly adjust.

Bandswitched Dip Meter™ that covers all hams

bands from 160-10 Meters. There are no plug-in

tune for a dip. There's no sensitivity control to

Saves time and takes guesswork out of

electrical lengths of coax. Determine resonant

frequency of tuned circuits. Measure Q of coils.

winding coils, measuring inductance and

Also use as signal generator.

capacitance, measuring velocity factor and

handy



MFJ HF/VHF SWR Analyzer with RF Resistance Meter

Read your antenna SWR from 1.8-170 MHz... 10-digit LCD frequency counter... RF Resistance Meter[™]... smooth reduction-drive tuning... simple-to-use...



MFJ-259

If you work with antennas, MFJ's revolutionary new SWR Analyzer^m is the best invest- ment you'll ever make! Now you can diagnose a wide range of antenna problems instantly with one easy-to-use instrument. What the MFJ-259 Does The MFJ-259 gives you a

complete picture of your antenna's performance anywhere between 1.8 and 170 MHz -- you can even check SWR outside the ham bands without violating FCC rules. Set the bandswitch and tune the dial-just like your transceiver. SWR is displayed instantly!

RF Resistance Meter[™] Does 2:1 SWR mean 25 ohms or 100 ohms? The new MFJ-259 tells you at a glance!

Now you can measure RF resistance up to 500 ohms at minimum SWR -- instantly -- on MFJ's *exclusive* side-by-side RF Resistance and SWR Meters!

Take the guesswork out of building matching networks and baluns for your antennas.

Watch the effects of spacing on radiation resistance as you adjust your antenna.

Here's What You Can Do ...

Find your antenna's true resonant frequency from the shack. Tune the antennas on your

MFJ-66

1.8-170 MHz SWR Analyzer MFJ-249 MFJ-249 HF/



VHF SWR Analyzer™ has all the features of MFJ-259 but less RF resistance meter. Includes 1.8-170 MHz continuous coverage, 10-digit LCD frequency counter and smooth vernier tuning. It's fully portable, powered internally by 8 AA batteries or 110 VAC with MFJ-131. Take

it to remote sites, up towers, on DX-peditions - anywhere your antennas are located.

MFJ 1.5 to 250 MHz Dip Meter



Originally developed during the 1920's using vacuum tubes, the grid dip meter

MFJ-201

quickly became the most widely used piece of test equipment in radio because of its versatility.

Now MFJ brings you a modern day solid state version that covers a frequency range of 1.5 to 250 MHz in 6 bands,

As a Dip Meter you can determine resonant frequencies of tuned circuits and antennas or use it as a variable RF signal source.

As an Absorption Wavemeter, you can locate sources and frequencies of RF energy, parasitic oscillations and harmonics.

You'll save a lot of time and take the guesswork out of pruning antennas, winding coils, tracking down parasitics and measuring inductance and capacitance.

An easy-to-use thumb wheel tuning knob and a frequency readout dial that's color coded to the plug-in tuning coils make measurements quick and accurate.

You can use its built-in sine wave audio generator as an audio source or to AM modulate the dip oscillator.

There's an earphone jack for monitoring AM signals, sensitivity adjustment and battery check function. Uses 9 volt battery. Measures $2 \times 2 \frac{1}{2} \times 7$ inches.

Here are some of its many uses ... determine resonant frequency of tuned circuits and adjust antennas for optimum performance ... determine electrical quarter and half wave lengths of transmission lines ... measure the velocity factor

tower and watch SWR change instantly as you make each adjustment. You'll know exactly what to do by simply watching the display.

Tune critical HF mobile antennas in seconds -- without subjecting your transceiver to high SWR.

Measure your antenna's 2:1 SWR bandwidth on a single band, or analyze multiband performance over the entire spectrum from 1.8 to 170 MHz!

Measure inductance,

capacitance, resonant frequency of tuned circuits, transmission line velocity factor/impedance/loss.Test RF chokes, transformers, baluns.

Adjust your tuner for a perfect 1:1 match without creating QRM.

And this is only the beginning! The MFJ-259 is really *four* test instruments in one: an accurate RF signal generator, a high resolution 170 MHz frequency counter, *RF Resistance Meter*[™] and an *SWR Analyzer*[™].

Free Manual

MFJ comprehensive 18 page instruction manual is packed with useful applications – all explained in simple language you can understand!

Dip Meter Adapter

Plug a dip meter coupling coil into your MFJ SWR Analyzer[™] and turn it into a sensitive and accurate bandswitched dip meter. With a dip meter you'll

save time and take the guesswork out of winding coils, measuring inductance and capacitance. Determine resonant frequency of tuned circuits and measure

Q of coils. Set of two coils cover 1.8-170 MHz depending on your MFJ SWR Analyzer[™].

and MFJ's exclusive RF Resistance Meter[™]. Carrying Pouch MFJ-298 Tote your MFJ-259, MFJ-249, or MFJ-209 SWR Analyzer[™] anywhere with the

For free manual write or call MFJ.

Take It Anywhere

The MFJ-259 is fully portable, powered internally by 8 AA batteries or 110 VAC with MFJ-1312B.

It's in a rugged all metal cabinet

that's a compact 4x21/2x63/4 inches.

DX-peditions -- any- where your

For rough service, pick up a convenient MFJ-29, or MFJ-29B,

padded carrying pouch to keep your MFJ-259 close at hand and looking

How Good is the MFJ-259?

good, many antenna manufacturers

production line -- saving thousands

of dollars in instrumentation costs!

technicians use them worldwide.

Get More by Paying Less

1.8 to 170 MHz coverage, simple

operation, instantaneous readings,

a high accuracy frequency counter

With the MFJ-259, you get full

use them in their lab and on the

Professional installer and

MFJ SWR Analyzers[™] work so

antennas are located.

like new

Take it to remote sites, up towers, on

MFJ-29B custom Carrying Pouch.

Made with a special foam-filled fabric, the MFJ-29B cushions blows, deflects scrapes, and protects knobs, meters and displays from harm.

Wear it around your waist, over your shoulder, or clip it onto the tower while you work--the fully-adjustable webbed-fabric carrying strap has snap hooks on both ends.

Has clear protective window for frequency display and cutouts for knobs so you can use your MFJ SWR Analyzer™ without taking it out of your pouch.

MFJ-29, less protective window and cutouts for knobs. Must remove MFJ SWR Analyzer™ from pouch to use.

Protect your investment and keep your analyzer safe and looking like new!

(continued from MFJ-201)

of transmission lines ... measure capacitance and inductance ... measure mutual inductance or coefficient of coupling of coupled coils ... measure the Q of a coil ... use it as a signal generator to align receivers and for supplying RF for antenna measurements ... use it as a field strength meter ... use it as a crystal oscillator ... use it as a neutralization indicator for transmitters and linear amplifiers without turning on your transmitter ... find the frequency of parasitic oscillations in tube and solid state transmitters and linears amplifiers ... you can even use it to locate metal and trace hidden wiring or metal pipe.

MFJ's Heavy Duty Coax Antenna Switches give you a center ground position, automatic grounding of unused positions, handles 2.5 KW PEP and works to over 500 MHz.



Mount this 4-position SO-239 switch on your operating desk and you'll have more than the convenience of being able to instantly select any of 4 antennas or the center ground position--you'll also get the replaceable lightning surge protection device that helps protect against distant lightning induced surges and static.lt handles a full 2.5 KW PEP. Extremely low SWR. Isolation is rated from better than 60 dB at 30 MHz to better than 50 dB isolation at 500 MHz. Negligible insertion loss. 50 ohm. MFJ-1704N. Like MFJ-1704 with "N" type connectors.

1 KW Dummy Load MFJ-250X VERSALOAD KW dummy load lets you tune up fast! Extends life of finals! Run 1-KW CW or 2 KW PEP for 10 minutes. 1/2 KW CW or 1 KW PEP for 20 Minutes. Continuous duty with 200 watts CW or 400 watts PEP. Complete with derating curve. Quality 50 ohm non-inductive resistor. Use transformer oil (not included). Low VSWR to 400 MHz. Under 1.2:1 to 30 MHz 1.5:1 30-300 MHz., 2:1 300-400 MHz. Ideal for testing both HF and VHF rigs. SO-239 connector. Vented for safety. Removable vent cap. Carrying handle. 71/2 inches high by 65/8 diameter.

MFJ-250, includes transformer oil (no

PCB).

1.5 KW UHF/VHF/HF Dry Dummy Load **MFJ-264**

Ham radio's most versatile 50 ohm dummy load does it all -- works with all radios from 160 meters thru 650 MHz and from QRP to full 1500 watt legal limit.

SWR below 1.3 to 650 MHz and below 1.1 at 30 MHz. Handles 100 watts for 10 minutes, 1500 watts for 10 seconds. Strong lightweight aluminum construction. 3x3x9

inches. Comes with MFJ's famous No Matter What[™] one year unconditional guarantee. Made in USA. MFJ-264N. With "N" connector.

New MFJ Low Pass Filter

If your harmonics MFJ-704 are causing TVI problems, an MFJ-704 could keep your neighbors happy while you have fun hamming. The MFJ-704 Super Lowpass Filter simply plugs between your rig and antenna. It suppresses TVI, RFI, telephone and other interference by reducing unwanted

harmonics going to your antenna. At the same time your HF signal passes on through with low loss so you can

MFJ RFI Free Choke Eliminates RFI MFJ-701



MFJ-701 RFI-Free Choke Kit makes it easy to eliminate common RFI problems. You simply wind the offending cable around MFJ's RFI suppressing toroid to get rid of RFI.

You get four square ferrite toriods that's formulated especially for eliminating RFI from 5 to 200 MHz. Each toriod separates into halves to make it easy to wind on all kinds of cable--including computer ribbon, TV coax, power cord, telephone wire, VCR video cables and stereo audio cables. Then the halves mounts in a tough snap-together plastic frame to form a first rate RFI suppressor.

For severe RFI problems and to accomodate large diameter cables, individual toriods snap together into a stack. Includes helpful "How to Eliminate RFI" guide to aid you in getting rid of difficult RFI.



MFJ-250X

The MFJ-1702B 2-position Coax Switch has a new Center Ground Position! It handles 2.5KW PEP, 1 KW CW. It has better than 60 dB isolation at 300 MHz and better than 50 dB at 450 MHz. 50 ohm. The unused terminal is automatically grounded for static and RF

protection. It has less than 0.2 dB insertion loss and SWR below 1.2:1. The MFJ-1702B has heavy cavity type construction and uses SO-239 connectors. Mounting holes. 3x2x2 inches.

MFJ-1702BN. "N" connectors, covers DC-1.1 GHz.



This MFJ-1700B has two ceramic rotary switches that let you select 1 of 6 antennas and 1 of 6 transceivers in any combination. You can also plug in an antenna tuner, wattmeter, linear, etc. so it is always connected to the antenna and transceiver selected. Handles 2KW PEP for 50-75 ohm loads. Unused terminals automatically grounded. SO-239 connectors. 1.8-30 MHz. 10x3x11/2 inches.

MFJ-1701. Six position switch. 1.8-30 MHz. Unused terminals grounded. SO-239. Handles 2 KW PEP, 1 KW CW. 50-75 ohm loads.

Dry 300W VHF/HF Dummy Load

Air cooled, MFJ-260C non-inductive resistor in perforated metal housing with SO-239 connectors. Full load for 30 seconds, derating curve to 5 minutes MFJ-260C (300 W). SWR: 1.1:1 to 30 MHz, 1.5:1 30-650 MHz. 2¹/4x2¹/4x7 in. MFJ-260CN. With "N" connector. MFJ-5803. 3 foot coax with connectors.



MFJ-1702B

MFJ-1702BN

snag rare DX. Nine Chebyshev poles, MFJ's exclusive Teflon Dielectric Technology[™] capacitors, Hi-Q inductors, ground plane shielding, an RF tight cabinet give you excellent TV1 and RFI protection. These Exclusive Teflon Dielectric Technology[™] capacitors give you extremely low loss and eliminate voltage breakdown and capacitor heating--even at full legal power with a 2:1 SWR load! The result? You get lowest possible RF loss, excellent harmonic attenuation and years of trouble-free and TVL-free service. Handles full

attenuation and years of trouble-free and TVI-free service. Handles full legal power from 1.8-30 MHz. SWR below 1.3 to 30 MHz into 50 ohms. Attenuates above 40 MHz. 3x3x9 inches. Handy mounting tabs. MFJ's No Matter What[™] one year unconditional guarantee. Made in USA.

MFJ W9INN Balun Box

MFJ-912



Let's you use coax from your antenna tuner to the MFJ-912 mounted outside the building. The MFJ-912 then converts the

unbalanced coax to the balanced transmission line (ladder line). Provides the same function as an internal balun except it is located away from tuner. Giant 2 core balun wound with teflon wire connected to high voltage ceramic feedthru insulators handles full legal power with ease, 31/4x21/4x7 inches.

CW Transceivers lew MF. New improved ultra-hot receiver . . . enjoy DXing or Ragchewing wherever you go . . . brush

up on CW and upgrade ... no-compromise performance ... rediscover the thrill of ham radio ... great radio ... terrific price ...

MFJ-9040, MFJ-9030, MFI-9020 MFJ-9017, MFJ-9015

• NEW! 5 Bands ... Models for 40, 30, 20, 17, 15 Meters

• Write for Free manual

Hams everywhere are getting into QRP! Why not join the fun? You'll be amazed at how micro-processor mumbo-jumbo. easy it is to work the world running only 5 Great Sensitivity: New hotter-than-ever easy it is to work the world running only 5 watts! Countries you've worked in the past become fair game once again as you go for QRP-DXCC. And, you're not limited to the home QTH! QRP stations are so light and compact, you can take them anywhere -- on trips, vacations, backpacking, even biking! Best QRP Radio Ever

Read what Radio Journals around the world are saying about these exceptional

world are saying about these exceptional rigs: "All the right stuff... The MFJ-9020 QRP transceiver is a great rig and destined to become a classic." Bob Gobrick, VE2DRB/ WA6ERB, for *QRP Quarterly*. "A good dollar value ... This is a well-designed, well-built radio ... Getting the MFJ-9017 on the air is a breeze... if the weat looking for a rig to take on your pext you're looking for a rig to take on your next vacation, think about one of the MFJ series." Bruce S. Hale, KB1MW, for QST.

'Particularly pleasant ... I enjoyed this little rig ... I consistently received very pleasing comments on the quality of the signal -- and the receiver coped very well with heavy QRM on 14 MHz." Rob Mannion, G3FXD, for *Practical Wireless*. "I'm impressed ... The MFJ-9020 puts back into Ham Radio something long ago

lost -- FUN! The MFJ-9020 may be the best transceiver." Michael Bryce, WB8VGE, for 73 reduction drive VFO capacitor glides slowly Amateur Radio Today.

"Compact and very sturdy ... I really enjoyed using the MFJ-9020 ... It is a real radio." George Dobbs, G3RJV, for Radio Communications.

In fact, the MFJ CW rig is a real radio -with all the high-performance features you expect from expensive multi-band transceivers costing hundreds of dollars more! This means you can operate for hours on end without fatigue.

Here's What You Get ... Easy Operation: The most user-friendly




radio you'll ever own! Sets up in seconds -- no

superhet receiver brings even the weakest signals in at full volume (we've added a

Transceiver, tuner, power pack fastens together to form tiny 6x61/2x81/2 inch integrated CW station. Save! Buys complete

MFJ CW Station. Includes MFJ CW Transceiver, MFJ-971 tuner, MFJ-4114 power pack, portable antenna order MFJ-9140B, 40M; MFJ-9130B, 30M; MFJ-9120B, 20M; MFJ-9117B, 17M; MFJ-9115B,15M.



Smooth and Stable VFO: Wide-spaced

RIT: True RIT tuning control with centerdetent makes listening or calling off-frequency a snap

Easy on your Ears: Smooth AGC tracks only the signals you want to hear -- it never locks onto strong signals outside the audio bandpass. MFJ's Instant Recovery AGCTM snaps the receiver back at full gain after transmitting.

Built-in Speaker: High-efficiency 3 inch speaker driven by 100 milliwatts of audio speaker driven by 100 milliwatts of audio pumps out plenty of volume. Even the weakest best deal. Then, get ready to have some fun!

signals on the band come through loud and clear.

Rugged Transmitter: Motorola power amplifier transistor delivers full QRP output, tolerates opens and accidental shorts without damage.

Sinewave Sidetone: Pure 700 Hz CW sidetone makes sending as much fun as receiving!

Semi-QSK: Set adjustable hold transmit/receive switching to suit your normal sending speed or set it for full QSK during contests

Easy to Power: MFJ transceivers use very little power -- only 50 milliamps average on receive and 1.2 amp peak on transmit. Perfect

super-quiet FET post-amp stage to une in the making this the best CW receiver going). Excellent Selectivity: Tight CW audio filter, and you can switch in four-poles of active audio filtering for true single- reception. Add the MFJ-412 Curtis chip iambic keyer Add the Add the MFJ-412 Curtis chip iambic keyer Add the Add the MFJ-412 Curtis chip iambic keyer Add the Add the

module, and plug in your favorite set of paddles! Both modules install in seconds -without soldering or modifications.

Rugged Construction: MFJ CW radios are built on G-10 double-sided plate-through board in our plant. It's

rugged, and it's made right here in the USA! Fully Guaranteed: Each transceiver is fully backed by our one year unconditional No Matter What[™] guarantee. If anything goes wrong with your radio during the first year, we'll repair or replace it (at our option) - no matter what!

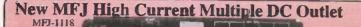
Frequency Coverage

Choose your favorite band! The 40 and 5 Meter models cover Novice and Tech Plus bands segments, making them perfect "first radios" for the new ham. MFJ-9040 covers 40 Meters:

7.000-7.150 MHz; MFJ-9030 covers 30 Meters: 10.100-10.150 MHz; MFJ-9020 covers 20 Meters: 14.000-14.075 MHz; MFJ-9017 covers 17 Meters: 18.068-18.110 MHz; MFJ-9015 covers 15 Meters: 21.000-21.200 MHz

Get a Free Manual Want to know more? Write or call MFJ for a free transceiver manual (please specify band). This comprehensive booklet has operating instructions, advice on setting up your station, DX-hunting tips, antenna suggestions, theory of operation, diagrams, parts lists, alignment procedures and more!

Call Your Favorite Dealer Today



The MFJ-1118, is MFJ's most versatile and highest current Deluxe Multiple DC Power Outlet. It lets you power two HF and/or VHF transceivers and six or more accessories from your transceiver's main 12 VDC power supply. You get two pairs of super heavy duty 30 amp VDC power supply. You get two pairs of super neavy duty 50 amp 5-way binding posts for powering your transceivers. Each pair is individually fused and RF bypassed. They handle a total of 35 amps. An LED indicates power "ON". Six pairs of heavy duty, RF bypassed 5-way binding posts lets you power your accessories. They handle a total of 15 amps and are protected by a master fuse, have an ON/OFF power switch and an LED power indicator. You get 6 feet super heavy eight gauge color-coded cable with ring tongue terminals. Built-in 0-25 VDC monitor meter, binding posts space for standard dual banana jack. Heavy duty aluminum construction. 121/2x23/4x21/2 in. 1 year unconditional warranty. Made in USA.



This new MFJ-1116 Deluxe Multiple DC Power Outlet gives you 8 DC outlets for powering your accessories. Hooks to your rig's main 12VDC power supply. You can monitor DC Voltage on its built-in voltmeter. Has power switch and 15 amp fuse. Outlets are 8 pairs of heavy duty 5-way binding posts with standard spacing for dual banana jacks. D C outlet are RF by passed. $13^{1}/_2 \times 2^{3}/_4 \times 2^{1}/_2$ inches. Made in USA

MFJ-1112, like MFJ-1116 but without ON/OFF switch, voltmeter and fuse. It has 6 pair outlets.

MFJ 20 Meter SSB Travel Radio ... the most powerful 12 watt radio you'll ever own ... hot receiver ... potent speech processing!

MFI-9420

New Bands: 40 Meter and 75 Meter Available!

Turn on the MFJ-9420, and you'll marvel at how well it performs.

Weak stations roll in with surprising clarity, faithfully reproduced by the MFJ-9420's single-conversion receiver.

On transmit, MFJ's exclusive Constant Current™ speech processor cuts through noise and ORM like a far more powerful radio.

Now you can take world-class DX performance along on your next vacation or business trip; the MFJ-9420, microphone, power supply, and antenna easily fit into your brief case or carry-on luggage.

At home, in the car, or on the road, you'll be amazed at what the MFJ-9420 can do!

Here's what you get ...

Simple Operation: There's no "microprocessor mumbo-jumbo" with the MFJ-9420 -- you'll have it set up and operating in minutes!

Truly Portable: It's the smallest rig of its kind! The MFJ-9420 - plus microphone, power supply, AND antenna -- easily fit into a small brief case or gym bag

Great Sensitivity: The MFJ-9420 features a quiet double balanced mixer front-end, single-conversion clarity, and plenty of gain with a powerful audio amplifier. If a signal is there, you'll pull it in loud and clear!

Analog S-Meter: You get a real calibrated S-meter -- not a useless LED bargraph -- that makes peaking a tuner or finding the best beam heading clear-cut. The meter also monitors speech processing levels during transmit.

Excellent Selectivity: Eight poles of tight IF filtering cuts adjacent chatter and focuses transmitter power where you need it most.

Smooth VFO: No annoying "synthesizer jump" or obscure keypad commands to deal



with. Enjoy effortless tuning with a custom-built reduction-drive ball-bearing VFO capacitor.

Powerful Audio: You get big audio - even in noisy locations - from a special Signetics audio chip and a rugged 3 inch speaker.

RF Speech Processing: MFJ's exclusive Constant Current™ RF speech processing

DESIGNER'S COMMENTS

Most SSB radios are designed for a specific power level... 100 Watts for example. The MFJ-9420 is different. We identified several popular lightweight power sources we identified several popular lightweight power sources that are especially easy to pack up and carry – like D-Cell NiCaAd packs or the MFJ-4110 wall adapter. We then set out to build a transmitter from the ground up that would wring every last possible ounce of intelligibility and talk-power from those sources. It's a different approach, but it really worked! The MFJ-9420 literally "roars" for its size, blowing away radios running a lot more power. Add an ultra-clean single-conversion receiver with a powerful audio amplifier, and the result is pretty amazing!"

... Rick Littlefield, KIBQT

slashes through noise and QRM like a full-sized radio running many times more power. Every milliwatt of available power is focused into clear ultra-intelligible speech. Low Current Requirements: You'll

never have to lug around a heavy bulky power supply to run your radio. The MFJ- 9420 transmitter was especially designed from the ground up to deliver maximum talk power from popular easy-to-carry power sources such as NiCaAd D cells or the special MFJ-4110 wall ad apter supply.

Rugged Transmitter: The bullet-proof PA transistor runs cool and easily tolerates 3:1 VSWR and accidental feedline shorts or opens.

Proven On-Air Design: You may have already worked a MFJ-9420 without knowing it. Designer Rick Littlefield, K1BQT, literally developed the MFJ-9420 on-air, under the same real-world operating

conditions you'll experience every day!

Built To Last: Conservative design, premium plate-through PC board, quality components, handsome brushed-aluminum panel and a tough vinyl-clad case ensure years of dependable service.

MFJ-9420 covers 14.150 - 14.350 MHz, MFJ-9440 covers 7.150 - 7.300 MHz, MFJ-9475 covers 3.750 - 4.000 MHz. 12 watts PEP output. One watt audio output at 10% THD. Draws 50-100 ma on receive and 2.2 amp peak on transmit at 13.8 VDC. 21/2x61/2x6 inches.

MFJ No Matter What™ Guarantee

MFJ will repair or replace (at our option) your MFJ-9420 no matter what for a full year. Free MFJ SSB Travel Radio[™] Manual

Manual includes operating instructions, setting up your station, DX techniques, antenna suggestions, trouble shooting guide, theory of operation, alignment procedures, parts placement, schematic, parts list and more

For a free manual write or call MFJ. **CW** Adapter

Install the optional plug-in MFJ-415, for MFJ-9420/MFJ-9420X, Shipping Code A, CW adapter, and jump to the low end of 20 Meters for some CW action! Module includes semi-break-inT/R switching, sidetone generator, key jack and CW/SSB switch. Dynamic SSB Microphone

Serious DXers know not all microphones sound alike. The MFJ-290 was selected



because its on-air characteristics especially complement the superb speech processing system. You'll like the way it sounds -- and love the way it cuts thru noise and QRM. A winning combination!

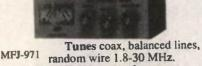
Special offer MFJ-9420X/ MF.J-9440X/MFJ-9475X --both microphone and SSB

Travel Radio™. Microphone only. MFJ-290, add s/h available separately. **Get Yours Today**

Order your SSB Travel Radio today. At home or on the go, you'll enjoy countless hours of operating pleasure.

MFJ SSB and CW Transceivers Operating Accessories

MFJ Portable Antenna Tuner



Cross-Needle SWR/Wattmeter has two switchable ranges: 30, 300 or user selectable 6 watt ranges. Tiny 6 x 61/2 x 21/2 inches matches MFJ SSB and CW Transceivers. Fastens to MFJ SSB and CW Transceivers and/or MFJ-4114 Power Pack to form single unit. MFJ-27 handle for MFJ SSB and CW Fransceiver stations available separately.



Matching portable Battery/AC Power Pack for MFJ CW and SSB Transceivers or other low power rigs. Provides power from Ni-cad D cells, regular or alkaline D cells or 110 VAC. Has charging circuit for Ni-cads D cells. 6 x 61/2 x 31/2 inches. For A/C operation only, order MFJ-4110.

MFJ Portable Antennas

Efficient low SWR folded dipole. Lightweight, easy to carry, easy to put up. Perfect for MFJ CW Transceivers and SSB Travel Radio™. Order MFJ-1774, 40-Meter; MFJ-1773, 30-Meter; MFJ-1772, 20-Meter; MFJ-1771, 17-Meter; MFJ-1770, 15-Meter; MFJ-1776, 6-Meter.

Power Packs fasten to MFJ CW Transceivers and/or MFJ-971 to form single unit. Batteries not included.

MFJ Keyer/Bencher Paddle Combo

MFJ and Bencher team up to bring you America's most popular keyer in a compact package for smooth easy CW...





MFJ-422CX

The best of all CW worlds--a deluxe MFJ Keyer in a compact configuration that fits right on the Bencher iambic paddle! You can buy the combination or just the keyer for your Bencher.

MFJ Keyer is small in size, big in features. It gives you adjustable weight and tone and has front panel volume and speed controls (8-50 WPM). You also get built-in dot-dash memories, speaker, sidetone and push button selection of semi-automatic/tune or automatic modes. Ultra-reliable solid state keying: grid-block, cathode and solid state transmitter (-300V, 10 mA max, +300V, 100 mA max.). Fully shielded. Use 9 volt battery (not included) or 110

MFJ Deluxe Electronic Keyer

MFJ-407C You get everything you need to send beautiful CW from



this Deluxe MFJ Keyer -- easy access front panel controls, all keyer modes, dot-dash memories, jam-proof spacing, weight control, sidetone, built-in speaker and more

You get speed, weight, tone and volume controls and tune, semiauto and on/off switches all on the front panel for easy access

By plugging in a dual paddle squeeze key such as the MFJ-564, you can use the fully automatic *iambic* mode. In this mode, dot-dash a dash finishes or insert a dash before a dot finishes.

Also, squeezing both paddles generate alternating dots and dashs.

MF.I Econo Electronic Keyer II

The MFJ-401C MFJ-401C Econo Keyer II lets you send iambic. automatic, semi-automatic or

manual with your squeeze, single lever or straight key.

You get iambic operation with squeeze key. Dot-dash

insertion. Semi-automatic "bug" operation provides automatic dots and manual dashes

Econo MFJ keyer also features dot-dash memories, self-completing dots and dashes, jam-proof spacing. Instant start. RF proof.

WPM. Volume control gives you a wide range. A tune switch lets you key your transmitter for tuning.

Internal controls: Weight control adjusts dot-dash ratio, makes your

VAC with MFJ-1312B.

Beautiful functional engineering. The keyer mounts on the paddle base to form a small $(4^{1/8}x2^{5/8}x5^{1/4}$ inches) attractive combination that is a pleasure to look at and use. You can buy the combo or just the MFJ Keyer (MFJ-422CX) to fit on your Bencher or MFJ-564 iambic paddle

Paddles have fully adjustable contacts, lucite paddles, heavy steel base with non-skid feet. Select MFJ-564 (chrome base); Bencher BY-1 (black base); Bencher BY-2 (chrome base).

This lets you send characters such as C, K, and R with a single squeeze. It turns an inexperienced fist into a professional sounding CW operator.

You can use the automatic mode with a single or dual paddle. You automatically generate dots and dashes by pressing the paddle. You can switch into a semi-automatic "bug" mode to generate dots

automatically and dashes manually. Or you can use a "straight key" mode and manually generate your

in dots and dashes,

The MFJ-407C gives you dot-dash memory, self-completing dots and dashes, jam-proof spacing and instant start keying. You can select

type A or type B keying to match your sending style. The weight control lets you adjust your dot-dash-space ratio to

make your signal distinctive to bust through pile ups. It also lets you compensate for the turn-on delay of your transmitter. Has tune switch for tuning your transmitter or antenna tuner. RF proof. Built-in speaker for sidetone. Keys solid state and tube transmitters. Uses 9 volt battery or 110 VAC with MFJ-1312B. Attractive black cabinet measures 7x2x6 inches.

New MF.I's Deluxe Iambic Paddles Ideal for all MFJ Keyers and Memory Keyers

MFJ Deluxe MFJ-564 lambic Paddles feature a full range of adjustments in tension and contact spacing, self-adjusting nylon and steel needle bearings, contact points that almost never need cleaning,



precision machined frame and non-skid feet on heavy chrome base. MFJ-422CX keyer and MFJ-490X memory keyer designed to be mounted on these paddles.

Continued from MFJ-401C

Front panel controls. Smooth linear speed control selects from 8 to 50 signal distinctive to penetrate QRM. Tone control for desired side tone pitch. Ultra-reliable solid state keying: grid-block, cathode, solid state nsmitters (-300V, 10 mA max, +300V, 100 mA max.).

Use 9 volt battery (not included) or 110 VAC with MFJ-1312B. Measures a compact 4x2x31/2 inches.

MFJ-557 Deluxe Code Practice Oscillator Deluxe Morse straight key for code and sending practice features a heavysteel base, tone and volume controls and an earphone jack ... MEL-557

The MFJ-557 Deluxe Code Practice Oscillator features a Morse straight key on a non-skid heavy steel base that stays put on your table. The MFJ-557 lets you practice sending code at home, work, riding in your car -- practically anywhere -- because it's so easy to take it along wherever you go. A volume control lets you adjust it from barely audible to blaring full sound. You can practice without bothering anyone. A tone control gives you a wide adjustment, from high "squeaky" to low "booming" tones. You even get an earphone jack for private listening. Plug in an external speaker (like MFJ-280) for extra volume in the classroom.

It runs on a 9 volt battery (not included) or 110 VAC with MFJ-1305 that plugs into a jack on the side. When you're finished cleaning up your sloppy fists with the MFJ-557 Deluxe Code Practice Solid. 81/2x21/4x33/4 inches. Black. It comes with MFJ's one year Oscillator, hook the straight key to your transmitter and go on the air



sounding just like you were born working QSOs.

Don't pass up this super buy. Built-in speaker. Adjustable contacts. unconditional guarantee.

MFJ Menu Driven Memory Keyer



*Patent Pending MFJ-492

MFJ's new Menu Driven Memory Keyer[™] lets you immediately enjoy your MFJ-492 without reading an instruction manual -- there's no keypad, no complex sequences, nothing to remember.

You simply select a menu by pressing a button. An LED lights to show you which menu is active. You select a feature by pressing a feature button. It's as easy as using a computer touch screen! Each menu is clearly printed on the front panel - there's no confusion.

From the menu you can save and play messages . . . decrement serial numbers set speed, weight, sidetone . . . enter iambic, semi-auto, handkey, message queue, paddle command modes ... turn on/off sidetone, transmitter tune, keying output on/off .

select iambic A or B, reverse paddle, Morse trainer and store starting serial number.

You can bypass the menu by keying in simple two letter commands. When you select a feature the keyer tells you its status in CW.

Memory expandable to over 8000 characters

You can expand the MFJ-492 standard 192 characters in four soft sectored message memories to over 8000 characters in eight message memories by simply plugging in the MFJ-80, Memory Expansion Kit. Memories backed-up by lithium battery.

Smooth Speed Control

Matching your CW speed to a QSO is best done by ear. The MFJ-492 lets you match speed by turning a knob or by using MFJ's Analog SetTM. In this mode, pressing the dot or dash paddle smoothly increases or decreases speed from 5 to 100 WPM. You can also customize the range of the speed knob for precise control.

A powerful Morse code trainer lets you practice or teach code in Farnsworth or normal mode.

You can select letters, numbers, punctuation marks or prosigns or any combination for practice. You can use standard 5 character groups, more realistic random 1 to 8 character groups or select specific six character sets to work on.

You can instant-replay a random session to check your copy.

You can store custom code practice sessions in memory for later replay.

> Here's what you can do with Message Memories

Menu Driven Memory Keyer/Bencher Paddle Combo The best of all CW worlds -- nearly all the **MFJ-490** features of the MFJ-492 Menu Driven Memory Keyer in a compact configuration that fits right on the Bencher iambic paddle! You can buy the combination or just the keyer for your Bencher.

You get message memories, Morse trainer, sidetone, automatic serial numbering – plus more. $5x3x5^{1/2}$ in. Uses 9 volt battery, 12 VDC or 110 VAC with MFJ-1312B. MFJ-490, Keyer/Bencher Combo. MFJ-490X, Keyer only. Memory expansion kit not available.

*Patent Pending

Message Repeat[™] lets you repeat messages continously. You can also insert pauses within a message. This lets you call CQ, listen for an answer and then resume calling CQ by pressing a single button. Each pause can be up to an hour - it makes a perfect Automatic Beacon.

Message Call^m calls other messages and Message Queue plays messages in sequence. You can store QTH, rig, weather and other information in separate message memories and play these in any sequence you want! Message Edit[™] lets you correct mistakes

while recording a message -- you don't have to start all over if you make a mistake.

While you're playing a memory message you can break-in at any time and insert comments from your paddle and then resume playing your message.

You can insert commands within a stored message. As you play it back, these commands will execute. For example, you can insert

automatically incrementing serial numbers, replay messages continuously, call and play other messages, insert pauses or combine all these in one message!

When you play your messages back, automatic word and character spacing make your CW sound like perfect code. Or you can adjust the spacing for a more distinctive individual sound that DX stations will notice.

Plus more ...

You get contest serial numbering (0-9999) with auto-increment. You can send an N for 9 and a T for 0 to save time.

MFJ's Analog Set[™] lets you adjust speed, weight and sidetone just as smoothly as a knob -- dot/dash paddles are used as an up/down control.

> You get built-in sidetone, speaker, front panel volume control knob and adjustable 300-3000 Hz tone.

You can use automatic, semiautomatic bug or handkey modes, reverse dot/dash paddles, select iambic A or B or non-iambic modes.

You can adjust weight from 5 to 95% and compensate for transmitter distortion with a special transmitter compensation feature.

A tune feature lets you key your transmitter for tuning.

You can turn off the keying output so you can practice without keying your transmitter or unplugging your keyer.

You get direct and grid block keying. Keys solid state and tube rigs.

Special MARS characters are recognized and can be used in messages

Uses 9 volt battery, 12 VDC or 110 VAC with MFJ-1312B. 61/2x21/2x63/4 in.

MFJ-80, Memory Expansion Kit. Expands your MFJ-492 to 8000 characters and adds four additional message.

MFJ-492X. MFJ-492 with MFJ-80 Memory Expansion Kit installed.

MFJ-78. Full function Remote Control puts message memories and menu control at your finger tips for real convenience.

You get all the features of the MFJ-492 plus these

You get 32,000 characters of memory.

Powerful Morse Code Trainer 'J Super Menu Driven Memory Keyer™/Keyboard



*Patent Pending

Plug-in a standard IBM **MFJ-493** compatible 101 AT type keyboard and you have an extremely powerful full featured standalone keyboard keyer. All commands, functions and memories can be done through the keyboard. Plus you get additional message memories and features.

Built-in serial port lets you combine the power of your computer with the MFJ-493. Use your computer to compose, build and store a complete library of often used messages, generate custom code practice sessions and exams and download to MFJ-493, control your kever, automatically set up keyer for different operators during contest, display, edit and save message memories and keyer settings.

As you key in CW, ASCII is also being sent to the serial port. You can use your computer to record an entire transmission.

In addition to the powerful Morse Code Trainer, in the MFJ-492 you get ...

... an FCC Exam Simulator that sends random QSOs exactly like the FCC exams. When you can copy these random QSOs, you're ready to pass your exam and upgrade!

... MFJ's QSO Simulator makes learning Morse code really fun. It's like making real on-the-air contacts. You can answer a CQ or call a station and enjoy a nice a QSO. You'll get operating experience while boosting your code speed.

... a new Word Recognition Mode gives you hundreds of commonly used words in amateur radio for you to practice recognizing entire words instead of individual letters. With practice you can learn to copy words in your head without writing it down and carry on an entire CW conversation without paper -- just like the

pros.

Compact 71/2x21/2x63/4 inches. Use 12 VDC or 110 VAC with MFJ-1315.

MFJ-79, full function Remote Control. Optional keyboard, MFJ-551, MFJ RFI suppressed keyboard to match your MFJ-493.

Optional serial cable: MFJ-5409, for 9-pin serial port. MFJ-5425, for 25-pin serial port.

MFJ-551





Super CW Keybo

... two line LCD display ... includes RFI suppressed keyboard ... eight 250 character nonvolatile message memorie ... 150 character type-ahead buffer ... iambic keyer ... powerful Morse Code Trainer ...

MFJ-452X Send effortless CW as soon as you turn on this MFJ Super CW MFJ-452 with keyboard Keyboard -there's no computer to boot up, no program to load -- just start typing.

You get a standalone MFJ CW Keyboard that includes an RFI suppressed keyboard, a two line 16 character LCD display, eight 250 character nonvolatile message memories, a 150 character type-ahead buffer, iambic keyer, plus a powerful Morse Code Trainer and much more for an incredibly low price! Paddle not included.

Big 200 Character type-ahead Buffer Even "hunt and peck" typists can send

perfect sounding CW because a large 150 character type-ahead buffer smoothes out your typing and gives you time to compose.

MFJ Perpetual Memory™

Eight 250 character message memories let you store often used messages.

MFJ's unique nonvolatile Perpetual Memory[™] saves your messages and settings up to 20 years without power or batteries.

Unlike short term memory, you won't lose your messages and settings every time you turn power off.

LCD Display

Only MFJ gives you an easy-to-read LCD display that simultaneously shows what



you're typing in on one line and what you're sending out on another line.

You can review stored messages, keyboard settings and spot typing errors that you can quickly correct by backspacing.

LCD display is mounted on a sloped front panel and has a contrast control.

MFJ AutoCommand[™] MFJ AutoCommand" lets you execute

commands stored within a message. For example, you can insert pauses and incrementing serial numbers, play messages continuously or call other messages

Includes RFI Suppressed Keyboard

Keyboard included -- you won't have to supply your own keyboard.

It has excellent RFI suppression -- it won't lockup or send characters you don't want because of RF and you won't hear digital hash in your receiver.

SingleTouch™ Function Keys No complex keystrokes! MFJ's

SingleTouch" function keys make it simple to

MFJ Dedicated CW Kev board MFJ-451X 1110 CONTRACTOR (11 1999CT

MFJ-451 with keyboard

For an incredibly low price, you get a dedicated CW Keyboard that includes an IBM-AT compatible keyboard, a 200 character type-ahead buffer and two 100 character nonvolatile message memories plus much, much more.

You can send effortless CW as soon as you turn it on -- there's no computer to boot up, no program to load -- just start typing. If you make a mistake simply backspace to correct it.

Even "hunt and peck" typist can send perfect sounding CW because its huge type-ahead buffer smooths out uneven typing and gives you plenty of time to compose your thoughts.

You can repeat stored messages and insert automatic serial numbers and pauses (up to 99 minutes and 99 seconds) into stored messages.

There's no complex keystroke sequences to remember -- One Touch" function keys make it simple to store and recall messages, set speed,

3300 Hz and serial number from 0 to 9999. Has buffer and memory full audible indicators. Keys solid state and tube rigs. AT101 compatible keyboard plugs into compact 31/2x21/2x31/2 inch interface. Use 12

> VDC or 110 VAC with MFJ-1312B. MFJ-452X, not including keyboard. MFJ-452, including keyboard. Paddle not included for MFJ-452/452X

store and recall messages, set speed, weight

and tone, setup serial numbering, turn on/off

transmitter tune, keying and handkey mode.

Prosigns

Commonly used prosigns are assigned

keys for easy use. You can also create any

prosign by pressing Alt and any characters.

For fast break-in, plug in an iambic

paddle and use it as a full featured keyer.

Powerful Morse Code Trainer

You can practice or teach Morse code in

Select letters, numbers, punctuations or

prosigns or any combination for practice. Use

standard 5, random 1 to 8 character groups or

Plus much more

You can vary speed from 5 to 100 WPM.

weight from 5 to 95%, sidetone from 300 to

Has speaker, sidetone, volume control and

message, insert your comments with your

paddle and then resume playing.

Farnsworth or normal mode.

select specific six character sets.

jack for external speaker or earphones.

You can pause your playing buffer or

Full Featured Iambic Keyer

weight and tone, setup automatic serial numbering, turn on/off transmitter tune, transmitter keying and handkey mode.

Hi-tech nonvolatile memory saves messages and settings for up to 20 years without power or batteries.

Commonly used prosigns are assigned to character keys. You can also create any prosigns by pressing Alt and any characters.

For fast break-in operation, you can plug in an iambic paddle and use it as a full featured keyer complete with dot-dash memories

You can pause while your buffer or stored message is playing, insert your comments and then resume playing.

A built-in speaker with sidetone and front panel volume control lets you monitor your sending. You can also plug in an external speaker for room filling volume.

You can key nearly any modern solid state or older tube type transmitters with the MFJ-451.

You can vary speed from 5 to 100 WPM, weight from 5 to 95%, sidetone from 300 to 3300 Hz and serial number from 0 to 9999. It has buffer and memory full audible indicators.

The IBM-AT compatible keyboard plugs into a compact 31/2x11/4x31/2 inch cabinet that contains the electronics. Keyboard supplied may vary from the one shown here. Use 12 VDC or 110 VAC with MFJ-1312B, MFJ-451 CW Keyboard include keyboard. MFJ-451X CW interface only without keyboard.

CW Keyboard with LCD Display QSO Simulation and 32K RAM

MFJ-498X

Want the world's most powerful CW keyboard with all the features of the MFJ-452 Super CW Keyboard, 32K of lithium battery backed up message memory, plus much, much more?


Choose the MFJ-498 and you'll also get . . . an FCC ExamSimulator[™] that sends random QSOs exactly like FCC exams -- when you can copy these random QSOs, you're ready to pass your exam and upgrade . . . MFJ's QSO SimulatorTM simulates on-the-air contacts -- answer a CQ, call a station, enjoy a QSO and get operating experience while boosting your code speed... MFJ's new WordRecognition™ mode gives you hundreds of commonly used words -- learn to copy entire words in your head without writing it down, just like the pros. 61/2x21/2x63/4. Use 12 VDC or 110 VAC with MFJ-1315.

MFJ-498 with keyboard

MFJ's exclusive AnalogSet- speed control lets you customize your speed range.

MFJ-498X, without keyboard. MFJ-498, including keyboard. Paddle not included for MFJ-498/498X

MFJ Personal Morse Code Tutor Learn Morse code anywhere with personal pocket size Morse Code Tutor



Learn Morse code anywhere with this pocket size MFJ Personal Morse Code Tutor[™]!

When you have a spare moment, no matter where you are, you can enjoy a code practice session . . . at home, going to work, in a hotel, on vacation, on a plane, car, train, bus or just waiting.

This pocket size tutor takes you from zero code speed with a beginner's course to Extra Class with customized code practice.

A Random QSO Mode lets you practice copying plain English QSOs to get you ready for your FCC code exam.

You also get a *Word Recognization Mode* that lets you practice *copying* entire words -just like the pros on 40 Meters.

Beginner's Course

There's a special beginner's course based

on the easy-to-learn EISH-TMO Method as described in American Radio Relay League publications. It's a powerful learning tool that teaches you letters and numbers by association and relation -- you'll be copying code in no time.

Customized Practice

You can customized random practice sessions by selecting letters, numbers, punctuations or prosigns or in any combination. You can select standard 5 character groups or more realistic random 1 to 8 character groups

with normal spacing or Farnsworth spacing. You can vary speed from 5 to 60 words per

minute and set volume and sidetone from 300 to 3300 Hz so it's just right for you.

Realistic Plain English QSOs

You can practice copying *realistic* on-the-air style plain English QSOs.

They'll help get you ready for your FCC code exam. When you're comfortable copying these, you're ready to pass your exam and upgrade!

Copying these on-the-air QSOs will also give you plenty of confidence before you make your first contact.

MFJ Word Recognition ModeTM

You can select MFJ's Word Recognition Mode¹⁴. It gives you hundreds of commonly used words in amateur radio for you to practice recognizing entire words instead of individual letters.

With practice you can learn to copy words in your head without writing it down and carry on an entire CW coversation without paper -- just like the pros on 40 Meters.

Easy-to-Use Menu

It's so easy-to-use you won't need to read your instruction manual!

You simply select a menu and then activate a feature within that menu using just two pushbuttons. There's no keypad, no complex sequences, nothing to remember.

Pocket Size

You can take it anywhere because it's only 3x1/4x5/2 inches. It easily fits in your briefcase, travel bag or pocket. It uses a 9 volt battery (not included) or 110 VAC with optional MFJ-1312. You can use earphones for private practice without distrubing anyone or you can use its built-in speaker for group practice.

Tapes Can't Compare

Unlike tapes, you'll never memorize these computer generated code practice sessions.

You can select the character sets you need the most practice on and set the speed and tone for each session.

Tapes just plays the same recorded sessions over and over. You'll pay as much for a few sets of tapes as you would for a MFJ-411 Personal Morse Code Tutor[™]. In the long run, it's less expensive and more effective to own a MFJ-411.

Get Yours Today

No matter where you are, use your spare moments to learn code and upgrade so you can enjoy more ham band privileges.

Call now and order your MFJ-411 MFJ Personal Morse Code Tutor[™] code tutor today.

MFJ Voice Keyer unfair During Contest

MF1-411

Gain an unfair advantage during a contest by cloning your voice Has pre-wired microphone connector, programmable for most radios... Kenwood, Icom, Yaesu, Alinco



MFJ-432

Store frequently used phases like "CQ Contest this is AA5MT" ... "You're 59" ... "QTH is Mississippi."

Let this new MFJ Voice Memory Keyer™ call CQ, send your call and do contest exchanges for you

in your own natural voice!

Operate most of a contest by pressing a few buttons and still have your voice after the contest.

You can store four natural sounding messages in a total of 20 seconds. EEPROM technology keeps messages stored for up to 10 years -- no backup battery needed.

You can also repeat a message continuously. It makes it soooo easy to call long CQs during poor band conditions.

It's easy to use -- just plug your 8 pin microphone cable into the MFJ-432 and plug its cable into your transceiver's 8 pin mic connector. Internal jumpers let you customize it to your rig.

Built-in speaker lets you monitor stored messages. Has jack for remote control operation. Uses 9 volt battery (not included) or 110 VAC with MFJ-1312B. 61/2x21/2x61/2 inches.

MFJ Deluxe Hybrid Phone Patch

Has pre-wired microphone connector, programmable for most radios . . . Kenwood, Icom, Yaesu, Alinco



MFJ-624D

MFJ-624D Deluxe Hybrid Phone Patch gives you crisp, clear, hum-free audio, and that's what phone patching is all about. It's jumper selectable for Kenwood, Icom, Yaesu and Alinco rigs with 8 pin mic connectors.

You can use either VOX or push-to-talk. RF pi-filters and PC board construction eliminates RF feedback. Use with virtually any rig.

Bullt-In VU meter monitors phone line levels to prevent crosstalk. Adjust null depth for maximum isolation between receiver and transmitter. Separate transmitter and receiver gain controls eliminate the need to readjust your rig after patching. Null control. Standard phone Connection, RJ-11. Jacks for speaker, audio in and audio out. 8 x 2 x 6 inches. Use 12 VDC, 9 volt battery or 110 VAC with MFJ-1312B.

This USA made MFJ-624D gives you more quality and more features than competing phone patches that cost much more. MFJ-624D is FCC approved. Get yours today!

Standble DSP filter Only MFJ gives you tunable and programmable "brick wall" DSP filters MFJ's tunable super DSP filter

automatically eliminates Patent pending heterodynes, reduces **MFJ-784B** noise and interference simultaneously on SSB, AM, CW, packet, AMTOR, PACTOR, RTTY, SSTV, WeFAX, FAX, weak signal VHF, EME, satellite -- nearly any mode.

You get MFJ's tunable FIR linear phase filters that minimize ringing, prevent data errors and have "brick wall" filter response with up to 57dB attenuation 75 Hz away.

Only MFJ gives you 5 tunable DSP filters. You can tune each lowpass, highpass, notch, and bandpass filter including optimized SSB and CW filters. You can vary the bandwidth to pinpoint and eliminate interference.

Only MFJ gives you 5 factory pre-set filters and 10 programmable pre-set filters that you can customize. Instantly remove **ORM** with the turn of a switch!

You get MFJ's automatic notch filter that searches for and eliminates multiple heterodynes.

You also get MFJ's advanced adaptive noise reduction. It silences background noise and **ORN** so much that SSB signals sound like local FM.

The automatic notch and adaptive noise reduction can be used with all relevant tunable pre-set filters.

Automatic gain control (AGC) keeps audio level constant during signal fade.

Automatic notch filter

MFJ's automatic notch filter searches for and eliminates multiple heterodynes in milli-seconds. It's so fast, that even interfering CW and RTTY signals can also be eliminated.

With up to 50 dB attenuation, you'll copy stations otherwise masked by heterodynes.

Voice signals aren't degraded because the notch is extremely narrow.

Turn on automatic notch and you'll never hear unwanted heterodynes of tuner-uppers.

You can selectively remove unwanted tones using the two manually tunable notch filters -- an MFJ exclusive. Knock out unwanted CW stations while you're on CW.

Adaptive Noise Reduction

Turning on noise reduction silences background noise. It reduces fatigue and makes noisy signals readable.

Noise reduction works in all filter modes and on all random noise -- white noise, static,



Add "brick wall" DSP filtering to any TNC or multimode data controller. Copy signals buried in noise and QRM -- signals you can't even hear!

Under severe QRM, DSP greatly improves copy of Packet, AMTOR, PACTOR, GTOR, Clover, RTTY, SSTV, WeFAX, FAX, CW -- nearly any digital mode.

The MFJ-781 DSP Multimode Data Filter™ gives you an arsenal of 100 incredibly sharp No*Ring[™] linear phase FIR filters.

You can choose 20 filters to include on the front



impulse, ignition noise, power line noise, hiss. The LMS algorithm gives you up to 20 dB of noise reduction. Noise reduction is adjustable to prevent signal distortion.

Tunable highpass/lowpass filters

For Voice and Data, nothing beats MFJ's exclusive tunable highpass/lowpass FIR linear

NEW MFJ-784B Features

- Tunable Spotting Tone[™] an MFJ invention -- accurately tunes even the narrowest CW filter
- MFJ's exclusive Adaptive Tuning[™] -- Center frequency tuning automatically becomes finer as you narrow bandwidth -- makes extremely narrow filters easy-to-use
- Improved automatic notch with variable aggressiveness.
- New quieter audio amplifier gives you full 21/2 Watts output
- Speaker ON/OFF button, phones always active
- Accurate easy-to-use input level indicator
 Filter Talk[™] function sends precise filter settings in Morse code Filter automatically bypasses during transmit for monitoring CW sidetone, voice or data by sensing PTT line
- Improved manual notch in the CW mode

 Manual notch and automatic notch can be used simultaneously Noise reduction.automatic notch and tunable manual notch can

- be used in Memory mode
- Adjustable line level output
- More Mark-Space frequencies and baud rates for data filters

phase "brick wall" filters.

You can tune the lower cutoff frequency 200 to 2200 Hz and the upper cutoff frequency 1400 to 3400 Hz. This lets you create custom filters for Voice, Data and other modes.

Signals just 75 Hz away literally disappear -they are reduced 57 dB!

Unlike other filters, speech is not distorted by unequal time delay.

copy by removing noisy high and low speech frequencies that contain little information.

On crowded HF bands, you can "slice-off overlapping SSB signals to improve copy.

You can highpass filter out hum, pulses, rasp and other irritating low frequency noise.

Tunable bandpass filters

Narrow band signals like CW and RTTY jump out of QRM when you switch in MFJ's exclusive tunable FIR bandpass filters.

panel switch for easy turn-the-knob selection.

You can choose from ...

from 64 data filters with 16 Mark/Space pairs, 4 shifts, 4 baud rates. Interference is 40 dB down 60 Hz outside passband.

from 32 CW filters with 8 CW tones (300-1000 Hz) and 4 bandwidths (50-500 Hz). 50 dB down 50 Hz outside passband.

... filters optimized for these specialized modes VHF Packet, Clover, WeFAX and SSTV. 45 dB down 75 Hz outside passband. Plugs between transceiver and multimode.

Input and output level controls. Accurate easy-to-use input level indicator. Automatic gain control (AGC) keeps audio

level constant during signal fade.

ON/OFF/Bypass switch provides true bypass. MFJ-1312B.

You can tune the center frequency from 300 to 3400 Hz, and vary the bandwidth from 30 Hz to 2100 Hz -- from super-tight CW filters to wide razor-sharp Data filters.

As you narrow the bandwidth, interfering signals drop out, because, just 60 Hz away, they're down by over 47 dB.

You can use narrower band- widths to fight tough QRM because these linear phase filters don't distort signals

with unequal time delays. Even with the narrowest 30 Hz

bandwidth, you'll never have a problem with ringing.

One position gives you two tunable filters you can use together. For example, tune one to mark, one to space and set the bandwidth tight for an incredibly sharp RTTY filter.

15 pre-set filters - factory set or you program

You can select from 15 pre-set filters. Use for SSB, AM, CW packet, AMTOR, PACTOR, RTTY, SSTV, WeFAX, FAX or any mode.

If you don't like our pre-set filters, you can program your own --an MFJ exclusive! Save center frequency/bandwidth, lowpass/ highpass cutoffs, auto/manual notch,

noise reduction - all filter settings - in 10 programmable filters.

Only MFJ gives you both tunable filters to eliminate nearly any QRM and convenient pre-set filters customized for any mode.

Plus more . . .

A push-button bypasses your filter -- lets you hear the entire unfiltered signal.

21/2 watt amplifier, volume control, input level control, speaker jack, PTT sense line, line level output. 91/2x21/2x6 inches.

Plugs between your transceiver or receiver and external speaker or headphones. Use 12 VDC or 110 VAC with MFJ-1315. Cable Pack, MFJ-5184, includes receiver cable, DC cable, and 2 open-end TNC cables.

Firmware Upgrade For MFJ-784, order MFJ-55. Gives you most features of the MFJ-784B.



Plug a MFJ-780 "brick wall" DSP filter into your MFJ-1278/B multimode and you won't believe your eyes when you see solid copy from signals completely buried in QRM! The MFJ-1278 /B automatically selects the correct DSP filter for Packet, AMTOR, PACTOR, RTTY, ASCII, FAX. Color SSTV, Navtex or CW. Get the MFJ-780 now and watch your MFJ-1278/B copy signals that other multimodes can't.

Has built-in automatic self-test for all digital circuitry and controls. 41/2x21/2x5 inches. Uses 10-16 VDC or 110 VAC with

When signals are weak, you can improve

Tap into Secret Shortwave Signa

Turn mysterious signals into exciting text messages with this new MFJ Multi Reader™

MFJ-462B



Ever wonder what those mysterious chrips, whistles and buzzing sounds are on the shortwave bands?

Much of it is RTTY, ASCII, CW and AMTOR(FEC) signals passing commerical, military, diplomatic, weather, aeronautical, maritime, amateur and other traffic.

Tap into these "secret" Signals

Plug this self-contained MFJ MultiReader™ into your shortwave receiver's earphone jack. Then watch these mysterious signals turn into exciting text messages as they scroll across an easy-to-read LCD display. You don't need a computer, interface, program, special cables or any other equipment.

Eavesdrop on the World

Eavesdrop on the latest breaking news as press agencies from all over the world relay them on RTTY -- it's like having a private wire service in your home.

You'll hear the world's commerical and government press agencies transmitting unedited news in English -- China News Agency in Taiwan, Telam Press in Argentina, Iraqui News Agency in Iraq, TANJUG Press in Serbia plus many others.

Copy RTTY weather stations from Antarctica, Mali, Congo and many others. Listen to military stations passing traffic from Panama, Cyprus, Peru, Capetown, London and others. Listen to hams as they chat to their friends, listen in on diplomatic, research, commercial and maritime traffic.

Listen to maritime users, diplomats and amateurs send and receive error free messages using various forms of TOR (Telex-Over-Radio).

Monitor Morse code communications from hams, military, commercial,

aeronautical, diplomatic and maritime coastal stations from all over the world --Australia, Russia, Hong Kong, Japan, Egypt, LCD display has contrast adjustment for Norway, Israel, Africa, Portugal, USA, Spain easy reading. and others.

There's plenty of exciting non-voice traffic on shortwave that'll keep you fascinated ... traffic your friends can't read unless they have a decoder.

All you need is your receiver and the MFJ-462B MultiReader[™]

Printer Monitors 24 Hours a Day

The MFJ's exclusive TelePrinterPort" lets you monitor any station 24 hours a day by printing their transmissions -- even if you're not there or you're fast asleep. Only the MFJ-462B gives you this wonderful feature without costing you an arm and a leg.

Simply plug your computer's Epson compatible printer into the MFJ-462B TelePrinterPort™ and you're ready to print. MFJ MessageSaver

You can save several pages of text in 8K of memory for re-reading or later review using MFJ's exclusive MessageSaver^M.

High Performance Modem

You'll consistently get solid copy from MFJ's high performance PLL phaselock loop modem technology.

It really digs out weak signals buried in noise and even tracks slightly drifting signals. Both mark and space tones are copied to give you greatly improved decoding under adverse conditions. Easy to use, tune and read

It's easy to use -- just push a button to select modes and features from a menu.

It's easy to tune -- a precision tuning indicator makes tuning your receiver for best



copy on all modes quick and easy.

It's easy to read -- the 2 line 16 character

Copies Standard Shifts and Speeds

You can copy most standard shifts and speeds in all modes and you get MFJ AutoTrak[™] automatic Morse code speed tracking. Even with sloppy fists you'll be surprised at the copy you'll get with its powerful built-in software.

Use 12 VDC or use 110 VAC with MFJ-1312B AC adapter, 61/4x21/2x61/4 in.

Receiver cable, MFJ-5162. Cable connects MFJ-Multi-Reader to your radio's external speaker (3.5mm jack).

Printer cable, MFJ-5412.

Toll-free Help Line

If you even need help using your new MFJ MultiReader, you can call MFJ's exclusive toll-free technical help line 800-647-TECH(8324) and talk to a friendly MFJ Customer Service Technician.

No Matter What [™] Guarantee

You get MFJ's famous one year No Matter What™ unconditional guarantee. That means we will repair or replace your MFJ MultiReader™ (at our option) no matter what for a full year.

Try it for 30 Days

You're not taking a chance when you buy from MFJ Enterprises, Inc. Order an MFJ-462B MultiReader[™] from MFJ and try it in your own setup -- compare it to any other product on the market regardless of price. Then if you are not completely satisfied, simply return it within 30 days for a prompt and courteous refund (less shipping). So order today and try it -- you'll be glad you did.

Audio Filters



MFJ All Band Transceiver/Preselector

MFJ-1040B

MFJ-1045C



Lets you copy weak signals. Rejects out-of-band signals, images. 1.8 to 54 MHz. Up to 20 dB gain. Gain control. Dual gate MOSFET, bipolar transistors for low noise, high gain. 20 dB attenuator. Connect 2 antennas, 2 receivers. Coax and phone jacks. Automatic bypass when transmitting to 350 watts. Delay. Jack for PTT. 9-18 VDC or MFJ-1312, \$12.95.

MFJ-1045C. No attenuator, xcvr auto bypass, delay or PTT.

(continued from MFJ-722)

This MFJ-752C all mode dual tunable filter lets you zero in and pull out your favorite stations and notch out interference at the same time. Two independently tunable filters let you peak, notch, low or high pass signals to eliminate heterodynes and interference-even on the most crowded bands. Tune both filters from 300 to 3000 Hz. Vary bandwidth from 40 Hz to almost flat. Notch depth to 70 dB. Works with any rig. 2 watts for speaker. Inputs for 2 rigs. Switch selectable. Switchable noise limiter for impulse noise through clipper removes background noise. OFF bypasses filter. Use 9-18 VDC or 110 VAC with MFJ-1312B. 10 x 2 x 6 in.

MFJ-722. The MFJ-722 "Optimizer" switch selectable SSB/CW filter offers razor sharp filtering with switch-selectable bandwidths (80, 110,

50, 180 Hz centered on 750 Hz), steep-skirted SSB filtering. 300-3000 Hz tunable 70 dB notch filter. Plug into phone jack. Speaker. Built-in 2 watt amp. Headphone jack. Use 9-18 VDC or 110 VAC with MFJ-1312B,.

MFJ World Band ExplorerTM Mobile Shortwave Converter Enjoy World Band shortwave listening from all over the world as you drive ...



Enjoy World Band shortwave radio listening from all over the world as you drive

This MFJ World Band Explorer™ converts your AM/FM car radio into a World Band shortwave receiver at a push of a button.

You'll hear late breaking news as it happens from all over the world, listen to a soccer game from Germany, enjoy a concert from Vienna and learn about the culture of other nations.

These and many interesting, informative programs on the shortwave World Bands are there waiting for you to tune in and enjoy.

Unlike local FM and AM radio stations that fade out after a few miles and broadcast the same monotonous programming, you can enjoy thrilling World Band shortwave stations throughout an entire trip, day or

MFJ-956 LM/MW/SW Preselector/Tuner

MFJ-956

This MFJ-956 shortwave/ medium wave/long wave Pre-selector/Tuner lets you boost your favorite stations while

rejecting images, intermod and other phantom signals. It greatly improves

reception of signals from .15 to 30 MHz, especially below 2 MHz. Connects between receiver and antenna. Has tuner bypass and ground receiver positions. Measures a compact 2" x 3" x 4".



"World Radio TV Handbook" says MFJ-1024 is a " at rate easy-to-operate active antenna ... quiet ... excellent dynamic trange ... good gain ... very low noise factor ... broad frequency coverage ... excellent choice. Mount it outdoors away from electrical toise for maximum signal, minimum noise. MFJ-1024 covers 50 K z to 30 MHz. Receives strong, clear signals, 20 dB attenuator, gain c trol, ON LED. easy-to-operate active antenna ... quiet ... excellent dynamic range

Switch selects two receivers and auxiliary or active antenne 6x3x5 inches. Remote unit has 54 inch whip, 50 feet of co 3 x 2 x 4 inches. 12 VDC or 110 VAC with MFJ-1312.

300KHz-200MHz Active Antenna

Wish you could hear everything your expensive general coverage transceiver or receiver is capable of receiving?

Your ham band only antenna does great in the ham bands ... but plug this new MFJ all band active antenna into your general coverage transceiver or receiver and you'll hear strong clear signal from all over the world from 300 KHz to 200 MHz -- including low, medium, shortwave and VHF bands.

MFJ-1022



Control unit is

and connector.

night. Enjoy programming not found on AM, FM or tapes. The MFJ-306 World Band Explorer[™] covers the entire 19, 25, 31 and 49 Meter international shortwave broadcast bands.

On these World Bands, you'll hear stations from all over the world at various times of the day and year – including: Europe, Africa, Middle East, Asia, Australia, North and South America. The World Band Explorer[™] is easy to install. Just unplug your car radio antenna and plug it into the MFJ-306. Then insert the MFJ-306

cable into your radio antenna jack and connect 12 VDC

It's easy to use. Push a button to choose a band and tune in exciting World Band stations on your car radio.

It works with all automotive radios including the newer digital tuning radios and older radios with tuning dials. A built-in clarifier knob lets you tune in World Band stations lodged

between standard AM stations on newer digital radios. It measures just 5x1/2x3/2 inches -- small enough to fit anywhere in

your vehicle and it has a push button to select World Band reception or your AM/FM radio. It gives you excellent sensitivity and selectivity when used with your automotive receiver. Has standard Motorola antenna plug and jack.

Order your MFJ-306 World Band Explorer today and enjoy exciting programs from all over the world.

MFJ Receiver Antenna Tuner/Preamplifier



MFJ-959B

Don't miss rare DX due to signal power loss between your receiver and antenna. The MFJ-959B provides proper impedance matching so you transfer maximum signaturom antenna to receiver. Covers 1.6 to 30 MHz. 20 dB preamp with gain ontrol boosts weak stations. 20 dB attenuator prevents overload. Selection 2 antennas, 2 receivers. 9 x 2 x 6 inches. Use 9-18 VDC or 110 V. C with MFJ-1312.

Indoor tuned Active SWL Antenna

MFJ-1020B

With this new MFJ-1020B tuned indoor active antenna you'll rival reception of outside wire antennas hundreds of feet long and pick up signals loud and clear from all over the world.

The prestigious World Radio TV Handbook says MFJ-1020 is a "fine ue... fair price... best offering to date... performs very well indeed." MFJ's unique *tuned* circuitry minimizes intermod, improves selectivity value and reduces noise outside the tuned band.

You can also use it as a tuned preselector with an external antenna. It covers 0.3 to 30 MHz including VLF, AM broadcast, all shortwave and all amateur radio bands. It has Tune, Band, Gain, On-Off/Bypass controls and SO-239 coax connectors. Use 9 volt battery, 9-18 VDC or 110 VAC with MFJ- 1312B. 5x2x6 inches. Includes telescoping whip.

MFJ invented the tunable active antenna! Numerous copies have been made without success - including the most recent ones. Why? Because MFJ has made continuous improvements where others have not. This new MFJ-1020B has been completely redesigned with new technology. It uses a dual gate MOSFET and a gigahertz bandwidth buffer. It improves gain and selectivity, reduces noise and intermod, and is NOT prone to self-oscillations that can severely damage your receiver.

You'll enjoy up-to-the-minute international shortwave newscast, ship-to-shore, airline, commercial RTTY and even military traffic. Use your data controller to receive FAX new photos, weather maps, Navtex and much more.

Take this tiny all band antenna with your wherever you go. Use it with your rig to listen on the ham bands or to enjoy some shortwave listening

Also improves weak noisy scanner radio reception from low band to high band VHF -- hear signals you couldn't hear before

A J-310 FET handles strong signals and a new noiseless feedback circuit gives you excellent low noise reception. A 4.5 GHz MRF-901 transistor lets you receive really weak signals well into VHF. Has ON/OFF switch, power on LED, SO-239 coax connector and

detachable 20 inch telescoping antenna. Uses 9 volt battery or 110 VAC with MFJ-1312B. 31/3x11/4x4 inches.

MFJ Shortwave Regenerative Receiver Kit



MFJ-8100K

Remember hunching over your regenerative receiver for hours with a pair of phones pressing uncomfortably against your ears?

You could hear just about anything that fancy superhets could hear. Sure, you had to play around with the regeneration control just right and have a steady hand to tune but you could hear'em.

Don't you wish you could relive some of this fun and excitement of your youth -- share some of it with your kids and grandkids?

Well, you can -- with the MFJ-8100 World Band Shortwave Radio Kit.

Spend a fun evening with your child or grandchild and help him put this simple kit together. When you two finish, watch him glow with excitement as he tunes the world bands -- just like you did -and remember for life. It might even inspire him into a career in electronics.

This baby performs. It has an RF stage to really pick up the

MFJ Super Sensitive Scanner Antenna

MFJ-1864

Your scanner will come alive with signals you never knew existed when you use this new super sensitive antenna.

You'll hear distant mobiles -- even handhelds -- as they talk to base stations.

You'll pull in weak ground signals from distant control towers and air-traffic centers even hear both sides of conversations!

The MFJ-1864 combines new weak- signal technology -- an extremely low noise amplifier -- with a resonant high gain omni-directional antenna.

You get 20 dB of extremely low noise amplification that'll let you hear signals down to the noise level.

The sensitive high gain antenna operates as two collinear 5/8 wave elements fed in phase on the 108-174 MHz aircraft/VHF high bands and as resonant halfwave elements on 30-50 MHz VHF low band.

For really long range reception, you can mount your antenna up extra high outdoor in the clear and feed it with long runs of inexpensive coax.


Coax loss won't degrade your signal. That's because weak signals are amplified at the antenna *before* going into your coax. Sidemounts to your existing tower, TV mast or any 1 to 1¹/₂

inch pole with one U-bolt (supplied). 8' high, 2' boom.



For Mobile Scanners Maximum Gain ⁵/s Wave₁₄. Gives maximum gain of any single element mobile antenna on 108-174 MHz. Resonant ¹/4 wave on 30-50 MHz. 48", magnet mount. MFJ-1828B, BNC; MFJ-1828M, Motorola.

All Band Mobile. Cellular look-a-like. 25-1300 MHz highest gain 406-512, 108-174 MHz, 19". Magnet mount. MFJ-1824BB, BNC; MFJ-1824BM, Motorola.



- Covers all or part 75/80, 49, 40, 30, 31, 20, 25, 22, 19, 17, 16, 15, 13 meter bands
- Listen to AM, SSB, CW, WWV, RTTY and packet
- Smooth vernier reduction drive
- Smooth regeneration control, RF Stage

weak ones and it goes into regeneration smoothly without pops or dead spots. Stations all over the world will come in loud and clear with just a 10 foot wire antenna.

With a 10 foot wire antenna, you'll be amazed at what you can hear -- stations all over the world will come in loud and clear.

Listen to international shortwave broadcasts, hams on SSB and CW, WWV, RITTY, packet and much more. Covers all or part of 75/80, 49, 40, 30, 31, 20, 25, 22, 19, 17, 16, 15, 13 Meters in five bands.

40, 30, 31, 20, 25, 22, 19, 17, 16, 15, 13 ters in five bands. It has vernier reduction drive, bandswitch, volume and RF gain controls, uses a 9 volt battery and is built into a rugged aluminum cabinet.

Two earphone jacks let you and your child or grandchild listen together with your Walkman style earphones or plug-in speakers. $7x6x2^{1/2}$ inches.

Order one as a special gift for your child or grandchild ... or for yourself.

MFJ-8100K, kit; MFJ-8100W, wired and tested.

2 Meter Repeater Monitor Receiver Kit

MFJ-8400K



Enjoy a fun evening building this high quality tunable 2 Meter receiver kit and you'll have a super sensitive repeater monitor that'll rival receivers costing hundreds of dollars more.

It makes an ideal second receiver for your kitchen or bedroom so you can keep up with what's happening on 2 Meters. It's perfect for monitoring packet.

Loan one to a prospective ham -- you'll whet his appetite by getting him involved.

Look at these impressive features you get for an incredibly low price . . .

A low noise, high gain RF preamp gives you excellent 0.1 microvolt sensitivity -- lets you hear weak signals loud and clear.

An air variable tuning capacitor with a velvet smooth 8:1 reduction drive makes tuning easy and comfortable with no noticeable drift.

Dual conversion superhet receiver with sharp ceramic filters and crystal controlled second oscillator gives you excellent selectivity and stability.

MFJ's exclusive TailFree^{TA} squelch eliminates annoying squelch tails. A shaped audio response reduces background noise on weak signals.

A 19-inch 1/4 wave whip antenna is included. A 50 ohm antenna input lets you plug in an external groundplane or Yagi so you can reach out and pull in outlying repeaters.

Has tune, squelch and volume controls. Built-in speaker. High quality components with glass expoxy PC board and attractive all metal cabinet. Excellent step-by-step instructions including directions for aligning your receiver without instruments. Uses 9 volt battery, 9-12 VDC or 110 VAC with optional MFJ-1312B.

MFJ-8400K, kit; MFJK-8400W, wired and tested.

FREE instruction manual available for more details.

MFJ FAX, WeFAX, RTTY, CW, ASCII Interface This new MFJ-1214 Multimode Computer Interface lets you use your computer and radio to receive, display and transmit brilliant full color news photos and incredible WeFAX weather maps with all 16 gray levels. It also receives and transmits RTTY, ASCII and CW... ... Complete with software, power supply and computer cables for an incredible ...



This new MFJ Multimode MFJ-1214PC lets you join the exciting new world of digital hamming for an incredibly low price

You'll enjoy RTTY, ASCII and CW, as well as WeFAX and Color FAX.

Is it going to rain? The WeFAX mode lets you see for yourself when you receive highly detailed weather maps that even show you cloud densities in all 16 gray levels.

You can transmit and receive brilliant full color FAX photos and exchange them with your ham buddies around the world.

Full featured RTTY Baudot and ASCII modes are perfect for ragchewing and contesting. You can even read tomorrow morning's newspaper copy as it is trans- mitted to newspapers by shortwave RT

Turn yourself into a CW powerhouse with the easy to use and versatile CW mode. It's perfect for contesting and DXing.

What do you need to transmit and receive these exciting digital modes? Your radio, computer and the MFJ-1214 package. That's all. Everything is included. All you do is plug it

all in, run the friendly software, and tune in a station. Then sit back and enjoy the wonderful world of digital communications as digital transmissions come to life on your computer screen

Everything you need is included You get the MFJ-1214 multimode, software, computer and radio interface cables (you have to add a connector for your particular radio) and AC power supply.

You also get MFJ's unmatched full one year No Matter What™ Guarantee.

16 Gray Level Weather FAX The MFJ-1214 lets you receive and transmit

WeFAX weather maps and wire photos with all 16 gray levels. You'll be thrilled when the cloud mass over your house appears on your computer screen with cloud densities displayed.

with MFJ-1312



16 gray scale weather map received off HF with the MFJ-1214, radio and computer. FAX picture can be zoomed, reversed, colorized or retransmitted.

A timer function lets you begin automatic reception of weather maps at any time of your choice. They can then be automatically saved to disk, printed out on your printer, or both.

Full Color FAX Photos You'll can transmit and receive brilliant full color FAX photos and exchange them with your ham buddies around the world. The MFJ-1214 supports the display of up to 32,000 colors, depending on your computer graphics. The timer function lets you set your MFJ-1214

to automatically receive pictures at any time. They can then be automatically sav- ed to disk, printed out on your printer, or both.

Versatile Zoom function--gives you


incredible details of pictures and maps A zoom function lets you isolate and en-large and display any part of a picture or map.

Radioteletype (RITY) You'll enjoy the versatile RITY mode. MFJ-1214 gives you all standard shifts and speeds. "Sync" and "QRM" features give you greatly

- improved copy under poor conditions.
- A superb on-screen tuning indicator makes it super easy to lock stations in perfectly

You also get a full fledged text editor that lets you enter, save and transmit text files.

"Shorty" messages let you create and transmit short messages during receive. These messages can be instantly saved to disk for later use.



Tuning indicator for RTTY makes tuning easy. No more guessing--RTTY Automatic Signal Analyzer™ lets you simply tune and enjoy.

ASCII

You can transmit and receive all 7 bit ASCII using the same features as are in the RTTY mode. This gives you ARRL bulletins and other ASCII transmissions.

CW

The MFJ-1214 makes working CW a breeze-even if you're rusty.

Automatic speed tracking locks onto received CW. CW regeneration gives you a nice clean tone with no ORM-sounds like a code practice oscillator.

Tuning is easy with on-screen tuning that tells you when you're locked in. Also a unique Tune-by-Ear[™] feature lets you smoothly tune in CW by matching received tone with regenerated tone

The CW Keyboard mode lets you send perfect CW effortlessly. You get type ahead, adjustable sidetone, transmitter tune and you can transmit message files conveniently stored on disk.

Optional Pre-wired Radio Cable

Solves your wiring headache with the MFJ pre-wired MFJ-1214-to-radio cables. See page 36 for details. TNC/Mic switch allows you to switch between Microphone and MFJ-1214 without disconnecting cables. MFJ-1272B

Order Yours Now

MFJ-1214PC works with IBM and compatible computers. FAX operation requires system with 512K RAM and 10 MHz or faster and VGA graphic system. Order your MFJ-1214PC today.

RTTY/ASCII/CW Computer Interfaces

The The MFJ-1224 computer interface lets you use your IBM compatible

or Commodore 64/128 computer as a full featured RTTY, ASCII, CW station

for transmitting and receiving with your HF or VHF rig. Copies all RTTY shifts and speeds. Copies on both mark and space. Sharp

8 pole active filter for 170 Hz shift and CW. Built-in tuning indicator for all

modes. Normal/Reverse switch eliminates retuning for inverted RTTY. Plugs

between your rig and computer. 8x11/ax6 inches. Use 12-15 VDC or 110 VAC

MFJ-1225. Receive only RTTY/ASCIL/CW Computer Interface. Same as



MFJ-1224 but for receive only. 41/2x11/4x41/2 inches.

MFJ-1225

MFJ-1224

MFJ-44X



A simple properly tuned RTTY receiving demodulator can outperform a more expensive unit that's tuned off frequency, especially under noisy conditions.

Serious RTTY operators use cross-pattern tuning on an oscilloscope display. They simply tune for maximum cross-pattern size and they're precisecly tuned in for best copy.

RTTY Cross-Pattern Tuning Scope Adapter

With MFJ's new RTTY Cross-Pattern Scope Adapter you can have the same precision tuning indicator at very low cost.

It plugs between your received audio and any oscilloscope with separate X and Y inputs to display a cross-pattern on your scope.

Analyze your Signal at a Glance



The cross-pattern tells you when there is no RTTY signal - only noise and speech, when you are receiving you have a weak noisy RTTY signal that's not limiting. Has audio in, filter out, mark and space scope out jacks.

Audio in and filter out level controls. On/Off/bypass switch. "ON" LED. Use 9 volt battery or 110 VAC with AC adapter MFJ-1312B.

Following software includes cable to computer. For MFJ-1224, order MFJ-1285 for IBM compatible or MFJ-1265 for Commodore 64/128/VIC 20 disk. For MFJ-1225, order MFJ-1285B for IBM compatible or MFJ-1265B for Commodore 64/128/VIC 20 disk.

3x4x1 inch cabinet Order MFJ-44X, (pictured) for MFJ-1278s and other RTTY demodulators or order MFJ-44, plug-in Scope Adapter module for

21 MFJ-1278B, installs internally.



Prod	luct	Price £
DT-I		84.95
MFJ-	10	5.95
MFJ-	1020B,	89.95
	1022	
	1024	
	1040B	
MFJ-	1045C	79.95
MFJ-	105B	24.95
MFJ-	107B	12.95
MFJ-	108B	24.95
MFJ-	1112	36.95
	1116	
MFJ-	1118	72.95
	112	
	114X	
	1202	
	1213	
ME.I-	1214PC	139.95
ME.I-	1224	109 95
	1225	
	1264	
	1264B	
MEL	1265	10.05
MEL	1265B	10.05
	1266	
	1267	
	1268	
	1268M	
	1269	
MEJ-	1270CQX	259.95
NIFJ-	1270CTX	229.95
MFJ-	1270CX	129.95
	1271	
	1272B	
	1272BX	
	1272BYH	
	1272BYV	
	1272BZ	
MFJ-	1272M	44.95
MFJ-	1272MX	49.95
	1272MYH	
MFJ-	1272MYV	49.95
MFJ-	1272MZ	49.95
	1276TX	
MFJ-1	1276X	. 189.95
	1278BDSPX	
	1278BTDSP	
MFJ-1	1278BTX	. 389.95
	278BX	
MFJ-1	1281	44.95
MFJ-1	1282	29.95
MFJ-1	1282B	49.95
MFJ-1	1282BD	39.95
MFJ-1	282D	19.95
	283	

	121212
Product	Price £
MFJ-1284	
MFJ-1284D	
MFJ-1284M	
MFJ-1284MD	
MFJ-1284W	
MFJ-1284WD MFJ-1285	
MFJ-1285B	
MFJ-1285M	
MFJ-1286	
MFJ-1287	
MFJ-1287B	
MFJ-1287BD	
MFJ-1287D	
MFJ-1288	
MFJ-1288M	10.95
MFJ-1289	69.95
MFJ-1289D	
MFJ-1289M	
MFJ-1289MD	
MFJ-1290	29.95
MFJ-1290D	
MFJ-1292	
MFJ-1315X	
MFJ-16010	
MFJ-1610	
MFJ-1610M MFJ-1611	
MFJ-1611M	
MFJ-1612	
MFJ-1612M	
MFJ-1613	
MFJ-1613M	
MFJ-1614	
MFJ-1614M	
MFJ-1615	
MFJ-1615M	55.95
MFJ-1621	89.95
MFJ-1630	
MFJ-1631	
MFJ-1632	
MFJ-1633	
MFJ-1634	
MFJ-1635	
MFJ-16801	119.95
MFJ-1680K MFJ-1680Y	110.05
MFJ-1681	
MFJ-1682	
MFJ-1683	
MFJ-16831	
MFJ-1683K	
MFJ-1683Y	
MFJ-1700B	72.95
MFJ-1701	44.95
MFJ-1702B	26.95
MFJ-1702BN	
MFJ-1704	
MFJ-1704N	
MFJ-1710	
MFJ-1712	
MFJ-1714	21.95

	12 19 19
Product	Price £
MFJ-1716	
MFJ-1717	
MFJ-1718	
MFJ-1724B	
MFJ-1724BB	
MFJ-1728B	
MFJ-1729	
MFJ-1730	
	46.95
	19.95
	29.95
	29.95
	34.95
	49.95
MFJ-1765	
	129.95
	44.95
	44.95
	44.95
	44.95
	44.95
	44.95
MFJ-1778	
	259.95
	319.95
	179.95
MFJ-1793	
MFJ-1798	289.95
MFJ-1824BB	29.95
MFJ-1824BM	29.95
MFJ-1828B	
MFJ-1828M	36.95
MFJ-1864	89.95
MFJ-20	
MFJ-201	
MFJ-202B	64.95
MFJ-203	105.95
MFJ-204B	
MFJ-205	
MFJ-206	
MFJ-207	
MFJ-208	
MFJ-209	
MFJ-210	
MFJ-212	
MFJ-217	
MFJ-218	
MFJ-219	
MFJ-219N	
MFJ-2400	
MFJ-249	
MFJ-250	
MFJ-250X	
MFJ-259	
MFJ-260C MFJ-260CN	
MFJ-264	09.95

Product MFJ-264N	Price £
MFJ-264N	79.95
MFJ-27 MFJ-280	
MFJ-283	
MFJ-284	
MFJ-285	
MFJ-285L	29.95
MFJ-285W	29.95
MFJ-286	29.95
MFJ-287	
MFJ-287L	
MFJ-29	22.95
MFJ-290 MFJ-29B	34.95
MFJ-30	
MFJ-3036	
MFJ-306	84.95
MFJ-31	10.95
MFJ-3101	
MFJ-311	
MFJ-32	
MFJ-3210 MFJ-3211	10.95
MFJ-3212	10.95
MFJ-3213	10.95
MFJ-3214	10.95
MFJ-3215	
MFJ-323	69.95
MFJ-33	16.95
MFJ-3301	
MFJ-3302	
MFJ-3303 MFJ-3304	16.95
MFJ-34	16.95
MFJ-346	
MFJ-35	
MFJ-3502	. 16.95
MFJ-3504	
MFJ-36	
MFJ-37	
MFJ-38	
MFJ-401C MFJ-407C	
MFJ-40A	
MFJ-40B	
MFJ-40C	
MFJ-40CX	. 24.95
MFJ-40E	
MFJ-411	
MFJ-4110X	
MFJ-4112X	
MFJ-4114X MFJ-412	
MFJ-415	
VIFJ-416	
MFJ-41B	. 34.95
MFJ-41C	. 24.95
MFJ-41E	
MFJ-422C	
MFJ-422CX	
MFJ-42C MFJ-42E	
VI-0-42C	. 34.95

ľ

1

					Martin State		
	Price £	Product	Price £	Product		Product	Price £
MFJ-43		MFJ-5084MZ		MFJ-80		AL-811HX	
MFJ-432		MFJ-5084X		MFJ-8100K		AL-811X	
MFJ-44		MFJ-5084Y		MFJ-8100W		AL-82XQ	
MFJ-44X		MFJ-5084YH		MFJ-812B MFJ-815B		ALS-500MX	
MFJ-451	112.95	MFJ-5084YV		MFJ-815B		ALS-600X	
MFJ-451X		MFJ-5084Z MFJ-5086		MFJ-817		ATR-15	439.95
MFJ-452		MFJ-5086M		MFJ-840		CF-5X	
MFJ-452		MFJ-5086MX	16 95	MFJ-8400K		ICP-240	
MFJ-45B	34.95	MFJ-5086MYV	16.95	MFJ-8400W		QSK-5PC	299.95
MFJ-45C	179 95	MFJ-5086MZ		MFJ-841		QSK-5X	
MFJ-462B	179.95	MFJ-5086X		MFJ-860		RCS-4X	
MFJ-46A		MFJ-5086Y		MFJ-862	54.95	RCS-8VNX	
MFJ-46B		MFJ-5086YH		MFJ-8621		RCS-8VX	and the same of th
MFJ-46C		MFJ-5086YV	16.95	MFJ-864		MIR	ACT
MFJ-47A	59.95	MFJ-5086Z		MFJ-9015		MIK	
MFJ-47B		MFJ-5100		MFJ-9017		A-1015-G	
MFJ-47C		MFJ-5100X		MFJ-901B		A-1015-G	
MFJ-48		MFJ-5100YH		MFJ-9020		A-1015-R	699.95
MFJ-48B		MFJ-5100YV		MFJ-903		B-1016-G	
MFJ-48BE		MFJ-5100Z		MFJ-9040		B-1016-R	
MFJ-48E		MFJ-5162 MFJ-52		MFJ-906		B-1030-G	
MFJ-48X MFJ-490		MFJ-5205		MFJ-910		B-1060-G	
MFJ-490X	110 9.95	MFJ-5215		MFJ-9115BX		B-108-G	
MFJ-492	109 95	MFJ-5222		MFJ-9117BX		B-215-G	
MFJ-492X		MFJ-5224	12.95	MFJ-912	44.95	B-215-R	
MFJ-493		MFJ-5226		MFJ-9120BX		B-2516-G	
MFJ-498	199.95	MFJ-5268	12.95	MFJ-9130BX		B-2516-R	
MFJ-498X	169.95	MFJ-52B	49.95	MFJ-914		B-2530-G	
MFJ-49B		MFJ-53831		MFJ-9140BX		B-2560-G B-34	80.05
MFJ-49BM		MFJ-5383K		MFJ-916		B-34-G	109.95
MFJ-50		MFJ-5383Y		MFJ-921 MFJ-924		B-5016-G	
MFJ-5022		MFJ-5383YB MFJ-5409		MFJ-924 MFJ-931		B-5030-G	
MFJ-5022X MFJ-5022YV		MFJ-5409 MFJ-5412	12.05	MFJ-934		B-5060-G	
MFJ-50227 V	16.95	MFJ-5413	12.95	MFJ-94		D-100-ATVN	449.95
MFJ-50222	16.95	MFJ-5414		MFJ-9406X		D-100ATV-NR	
MFJ-5024X		MFJ-5425		MFJ-941E		D-100ATV-R	
MFJ-5024Y		MFJ-55		MFJ-9420X	249.95	D-1010-ATVN.	
MFJ-5024YV		MFJ-551	49.95	MFJ-945E		D-1010-N	
MFJ-5024Z		MFJ-557		MFJ-948		D-1010-NR	
MFJ-5026		MFJ-564	59.95	MFJ-949E		D-1010ATV-NF D-15-N	
MFJ-5026X		MFJ-56A		MFJ-956		D-26-N	
MFJ-5026Y		MFJ-56B		MFJ-959B MFJ-9600B		D-3010-N	
MFJ-5026YV		MFJ-56C MFJ-5803		MFJ-962C		D-3010-NR	
MFJ-5026Z MFJ-5080		MFJ-5803		MFJ-971		KP-1/10M	
MFJ-5080		MFJ-59M		MFJ-986		KP-1/2M	
MFJ-5080MX		MFJ-624D		MFJ-989C		KP-1/440	
MFJ-5080MYV		MFJ-66				KP-1/6M	
MFJ-5080MZ		MFJ-68		AMERI		KP-2/10M	
MFJ-5080X		MFJ-701		ADL-1500		KP-2/2M	
MFJ-5080Y	16.95	MFJ-704		ADL-1500X		KP-2/440	
MFJ-5080YH		MFJ-722		AL-1200X		KP-2/6M M-120-G	
MFJ-5080YV		MFJ-726		AL-1200XQ AL-1500X		MP-120-G	249.95
MFJ-5080Z		MFJ-752C		AL-1500X		MP-2	
MFJ-5082 MFJ-5084		MFJ-78 MFJ-780		AL-800HX		MP-3	
MFJ-5084		MFJ-781		AL-800X		MP-4	
MFJ-5084MX		MFJ-784B		AL-80BX	1449.00	All prices include 17.5	% VAT. Photocopies
MFJ-5084MYV .		MFJ-79		AL-80BXQ	1695.00	of order form and vouc	chers are acceptable.
				23			and the start

MFJ HT Compact Speaker/Mics

Here's a Compact Speaker/Mic that fits compfortably in your hand and has a full size speaker for crystal clear audio.

No need to remove your handheld from your belt to talk or monitor calls. Clip it near your ears so yu can easily hear every call with the volume turned down.

First-rate electret mic element and full size speaker gives superb audio transmit and receive. Plus ... earphone jack, PTT, lightweight retractable cord. Gray. 11/4x2x3 in.

MFJ-284 fits Icom, Yaesu, Radio Shack, Alinco, and Standard . MFJ-286 fits Kenwood.



MFJ HT Mini Speaker/Mics so small and so lightweight you'll forget they're

there--until you get a call. Excellent audio from electret mic element and speaker. Has swiveling lapel/pocket clip, PTT button with transmit LED, earphone jack, lightweight retractable cord. Available with L or regular

connector. Tirry 2x14/xx1/4 inch. Order MFJ-285/ MFJ-285L for ICOM, Yaesu, Alinco, and Radio Shack, and Standard; MFJ-287/ MFJ-287L for Kenwood; MFJ-283 for split plugs Alinco; MFJ-285W for available - order "L" mo IC-W2A

MFJ-283, MFJ-285, MFJ-285L, MFJ-285W, MFJ-287, or MFJ-287L

L connector also

HT Range Extender: Telescoping antennas for handhelds

A. The Long RangerTM 2 Meter Halfwave, MFJ-1714. For really long range this MFJ endfed halfwave is hard to beat. It outperforms a 5/8 wave on a handheld because the 5/8 wave needs a ground plane. The MFJ halfwave doesn't. It's shorter, lighter, has more gain and places less stress on your antenna connector than a 5/8 wave antenna. When collapsed, it performs like a rubber duck. 40" extended, 101/2"

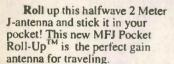
Β. C Shipping Code A

pping Code A collapsed. B. The Dual BanderTM for 2 Meters and 440 MHz, MFJ-1712. Got a new dual band handheld or separate units? One antenna fits all. It's a 1/4 wave for 2 Meters and a 5/8 wave with gain for 440 MHz. 71/4" collapsed, 19" extended.

C. The Pocket Linear^{TM 3/8} Wave, 2 Meters, MFJ-1710. Carry this pen size antenna in your pocket like a ballpoint pen. When you're using your rubber duck, on the fringe and noisy, put on The Pocket Linear™, extend it to 241/2" and carry on your QSO. Has pocket clip. 51/4" collapsed.

MFJ 2-Meter Pocket Roll-Up **Halfwave J Antenna**

MFJ-1730



Get home station performance on the go. Just hang your Pocket Roll-Up in the clear, plug the handy BNC connector into your handheld and enjoy some great QSOs.

It's omni directional and has significant gain over a 1/4 wave. It doesn't need a cumbersome ground plane so it's convenient for indoors and works great with handhelds.

AC Line Monitor

Guard against low

MFJ-850

audio and convenience voltage "brown out" conditions and surges that can damage with this economical your expensive electrical equipment. Just plug in this MFJ-850 and it shows on a surface, plug in the 3.5 mm phone you your line voltage. Leave it plugged plug and enjoy. Mounting plates with in for constant monitoring. It comes with a one year guarantee. Color coded scale reads voltage from 95-135 volts. ohm impedances. Handles 3 watts. 30 inch cord. 21/2 x 2 x 3 in. 2% accuracy. 21/021/4x11/2 in.



Compact Speaker

MFJ-280

Enjoy superb

On 2 Meters you get an efficient full size 1/4 wave antenna for full size performance. MFJ-1717 is

Dual Band HT "Flexible" Ducks™

A. MFJ-1717. High Gain Dual Band 144/440 MHz

"Flexible" Duck Antenna for Handhelds. When other rubber ducks just give you noise, you'll enjoy dependable QSOs with the MFJ-1717. Only 153/4 inches in length, it's

a halfwave on 440 MHz that gives you a hearty 2.15 dBi

precisely-tuned at the factory for low SWR. High-Q, low loss construction gives you maximum radiated power and a BNC connector. It's rugged! It'll take all the bending, twisting, flexing and tugging you can dish out, and just pop right back up. The radiator is protected by a durable synthetic rubber compound and has a hard protective safety tip. A strong rigid base protects the matching network from flexing and changing frequency

B. MFJ-1716, MFJ Dual Band 144/440 MHz "Flexible" Duck HT Antenna. Similar to MFJ-1717.

83/4 inch length. 1/4 wave on 440 and efficient loaded 1/4 wave on 2 Meters, C. MFJ-1718. Add this strong, flexible "Shorty" 41/4 inch rubber duck to your 2 Meters handheld and enjoy outstanding signals! Its super efficient, high-Q helical wound radiator specially impedance-matched to handhelds for maximum gain.

MFJ 144/440 MHz Duplexer

This MFJ-916 duplexer lets you use a dual band 2 Meter/440 MHz antenna with separate 2 Meter and 440 MHz transceiver without a built-in duplexer.

You can also use separate 2 Meter and 440 MHz antenna with a dual band 2 Meter/440 MHz transceiver that has only one RF output,

A heavy duty die cast enclosure houses the low pass networks that separate or combine the 144 MHz and 440 MHz signals.

It has a low loss SO-239 connector for the combined signal and PL-259 connectors for separate 144 MHz and 440 MHz connectors.

All ports are 50 ohms and it can handle 200 watts PEP combined.

2 Meter Handheld Power Meter

MFJ-840 MFJ-840 lets you accur- ately check the

power output of your 2 meter handheld into a 50

mobile speaker. Just set the magnetic base ohm dummy load. Lets you check your battery charge so you can estimate how much longer you can use your handheld 2-sided tape allow mounting on non-metal on batteries. 5 watts full scale. BNC surface. Screws included. Matches 8 and 4 connector. Compact 2"x 21/4"x 11/2" makes it easy to take along. Attractive black color,



SWR/Wattmeter MFJ-841

MFJ-841 connects directly in line between your hand-held and antenna. Read SWR

up to 6:1 and power output to 5 watts. 2" x 21/4" x 11/2" Black. Three position switch selects SWR, SWR set or forward power, SWR set pot.




B.

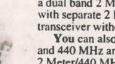
Shipping Code A





2 Meter Handlheld





gain

MRAGE...35 Watts for handheld Add this Mirage amp to your 2 Meter handheld and get 35 watts output ... Talk further, longer, clearer ... 18 dB GaAsFET preamp ... All modes: FM, SSB, CW ... Mobile bracket ... Reverse polarity protection ... Works with all handhelds ..

				V
MIRAGE 8-34-G	650°	Pre-Amp	ХЭНТ Сн. 👞	
144 - 148 MHz	2 Met	er Power As	plifter	

1			B-34-	G			1000
Power Curve typical Mirage B-34-G output power							
Watts Out	18	30	33	35+	35+	35+	35+
Watts In	1	2	3	4	5	6	7

For an incredibly low price, you can boost your 2 Meter handheld to 35 watts -- the power of an expensive mobile!

Your handheld becomes a powerful mobile or base when you need it -- for a lot less money.

The Mirage B-34-G is perfect for both HTs and all mode SSB/CW/FM 2 Meter rigs. A built-in low noise GaAsFET receive

preamp gives you 18 dB gain for weak signals. Works with HTs up to 8 watts. Power Curve gives typical output power. 51/4x13/4x43/4 inches.

Power Curve -- typical Mirage B-5016-G output power

Watts Out 130 135 140 145 150 155 160 165 170

30 35 40

Here's why the Mirage B-34-G is **MIRAGE RUGGED!** First-class strip-line techniques and

modular construction -- gives you superb RF performance and unsurpassed reliability.

... Custom wrap around heatsink - runs cool for extra long life

... Reverse Polarity Protection -- this Mirage feature can save your amp -- and your pride -- if you connect power backwards.

... Low input SWR - keeps your handheld safe from overheating

. Positive-action RF sense transmit/receive switch -- ensures precision transceiving.

. LED indicators -- On-Air, receive preamp and power -- gives you confidence

... Pushbuttons - select FM/SSB, receive preamp on/off and power on/off

- ... Free mobile mounting bracket
- ... Full one year MIRAGE warranty
- ... Legendary MIRAGE ruggedness

35 watts, FM only.

B-34. 35 watts out for 2 watts in. Like B-34-G, FM only, less preamp, mobile bracket. 31/8x13/4x41/4 inches.



	_		-				
Power C	urve	typ	ical M	lirage E	D-35	output	power
Watts Out (2Meters)	30	40	45	45+	45+	45+	45+
Watts Out (440 MHz)			1	35+			
Watts In	1	2	3	4	5	6	7

- 45 Watts on 2 Meter/35 W on 440 MHz
- Automatic Band Selection
- Single Connector for dual band radios and antennas
- Full Duplex Operatrion 5x13/x5 inches
- Reverse polarity protection
- Includes mobile bracket
 "On-Air" LEDs · Works with all FM handhelds up to 7 watts
 - One year Mirage Warranty

Add this Mirage dual band amp and boost

your handheld to a powerful mobile or base -45 watts on 2 Meters or 35 watts on 440 MHz!

Mirage's exclusive FullDuplexAmp[™] lets you talk on one band and listen on the other band at the same time -- just like a telephone conversation! (Requires compatible HT)

time delay gives you smooth transmit/receive switching. Also has remote external keying.

Place your B-5016-G out of the way. Remote Control turns Power On/Off, pre-amp On/Off, selects SSB/FM. RC-1, with 18-foot cable.

Extra heavy-duty heatsink spans entire length of cabinet. Draws 17 to 22 amps from 13.8 VDC. 12x3x51/2 inches

More 160 Watt, 2 Meter Amplifiers ...

B-2516-G. For 10 to 35 watt mobile or base stations, 160 watts out for 25 watts in.

B-1016-G MIRAGE's most popular dual purpose HT or mobile/base amplifier. 160 watts out/10 W in. For 0.2-15 watt transceivers.

B-215-G. MIRAGE's most popular handheld amp. 150 watts out/2 watts in; 160 watts out/3.5 W in. For 0.25 to 5 watt handhelds.

Amateur TV Amps



Industry standard ATV amps D-1010-ATVN, 82 watts PEP out / 10 in. D-100-ATVN, 82 watts

PEP out / 2 in. (without sync compression)

Call your dealer for your best price!

MIRAGE has the world's most rugged VHF /UHF amplifiers -- and the largest line -- 51 models ... 6 Meters through 70 cm, all modes FM/SSB/CW, continuous duty repeater, Amateur TV, even commercial.



nger and clearer on all - and hear weak signals eard before!

Low noise GaAsFET preamp gives you excellent 0.6 dB noise figure for pulling out weak signals. Select 20 dB or 15 dB gain to minimize receiver overload and intermod

The B-5016-G is legendary for its ruggedness. We know of one that has been in constant use since 1979!

Your B-5016-G is fully protected with features found only in pricey commercial amps.

The Mirage B-5016-G prevents damage from high SWR or excessive input power by bypassing the power amplifier. LED warns you.

Your expensive power transistors are protected from overheating by MIRAGE's Therm-O-Guard"

ing and kicks in 160 watts of power. Adjustable



25

20

B-5016-G

Watts In

Bust through 6 Meters with 150 watts of brute power and work exotic DX! The A-1015-G is the world's most popular all mode FM/SSB/CW 6 Meter amplifier. For 1 to 15 watt

45

50 55 60

transceivers. 150 watts out for 10 in. A-1035-G 350 watts out for 10 in. Both 12x3x51/2 inches.

70 cm Amplifiers (420-450 MHz) MIRAGE's most



popular 70 cm amp -- the D-3010N -- gives 100 watts out for 30 in. For 5 to 45 watt mobile/base. D-1010-N 100 watts out for

10 in. Dual purpose -- for handhelds or mobile/base. D-26-N, 60 watts out for 2 in. for handhelds Prices and specifications subject to change. © 1996 Mirage Communications

MIRAGE's most popular amplifier gives you 160 watts of brute power for 50 watts input! The B-5016-G is ideal for your 20 to 60 watt 2 Meter mobile or base station. Power Curve The B-5016-G knows when you're transmittchart shows typical output power for your input. Low noise GaAsFET Preamps

220-225

430-450

High gain ultra low noise **GaAsFET** preamps for receiving weak signals. Selectable gain prevents receiver intermod. 15 to 22 dB gain. Less than 0.8 dB noise figure. Automatic RF switching up to 160 watts. Choose In-Shack model or Mast-Mount (includes remote control) model to reduce loss. KP-2 Rugged die-cast enclosure. Frequency In Shack Mast Mount (MHz) 28-30 **KP-1/10M KP-2/10M** 50-54 **KP-2/6M KP-1/6M** 144-148 **KP-1/2M KP-2/2M**

KP-1/220

KP-1/440

KP-2/220

KP-2/440

Watts	on 2 Me
	You'll talk further, lor modes FM, SSB or CW better than you've ever he

600 WATTS OUT.

Ameritron's new ... AL-811 linear amplifier gives you

plenty of power to bust thru ORM.

You get a quiet desktop linear that's so compact it'll slide right into your operating position -- you'll hardly know it's there until ORM sets in. And you can conveniently plug it into your nearest 120 VAC outlet -- no special wiring needed.

You get three tough 811A transmitting tubes, extra heavy duty power supply, all HF band coverage, pressurized ventilation, tuned input, dual illuminated meters, adjustable ALC and much more ... for an incredibly low price.

The first 600 watts makes the most difference

The AL-811 gives you 600 watts PEP output --that's nearly 2 full S-units over your barefoot rig.

That could mean the difference between hearing, "You're Q-5 armchair copy" and, "Sorry can't copy you, too much QRM."

Now you won't have to stand aside while the "big guns" steal your DX. You'll be able to log some of those stations first.

Going from 600 watts to the full legal limit gives you less than one S-unit increase. But is that fraction of an S-unit worth the 3 to 4 times more

money it'll cost you? The AL-811 gives you a powerful punch at a price that's easy on your wallet.

All band, all mode coverage The AL-811 covers all HF bands (10/12 meters with easy user mod). There's no compromise on WARC and most MARS bands -- you get a 100% rated output.

You can operate the AL-811 on all modes. You get 600 watts output PEP SSB and 500 watts output CW. You even get 400 watts on demanding continuous carrier modes like RTTY, SSTV, FM and AM.

How the low cost 811A tube resists premature failure - even when your amplifier is mistuned 811A tubes resist premature failure in

two ways

First, they're constructed with widely spaced elements that minimize the chance of elements touching and causing a short -even if the plate gets hot enough to melt.

Second, they use a directly heated thoriated tungsten filament cathode that prevents the electron emitting layer from instantly stripping off -- even if mistuning causes a sudden, severe current overload

The Ameritron AL-811 is excellent for the newcomer because it's tough enough to withstand momentary mistuning. And the tubes are so inexpensive that you can replace one for mere pocket change.

The Ameritron advantage: extra heavy duty power supply that gives you peak performance year after year


The heart of the AL-811 power supply is its heavy duty power transformer with a high silicon

A full wave bridge using 52.5 ufd of total capacitance (four 210 ufd, 470 volt capacitors) produces 1500 volts under full load and 1700 volts no load. That's excellent high voltage regulation!

Full height computer grade filter capacitors with screw terminals are used -- not short stubby, light duty soldered-in "high technology" capacitors that can't dissipate the heat generated by high current.

The rectifier diodes are rated for a massive surge current of 200 amps. They won't blow even if you accidentally short the high voltage supply. Wire wound, 7 watt, 50 K ohm equalizing

resistors safely protect each filter capacitor -- not 2



watt, 100 K ohm carbon composition resistors that can open and cause your filter capacitors to explode or fail

The Ameritron AL-811 power supply is built tough so you get peak performance year after year.

Tuned input provides

excellent load for any rig A Pi-Network tuned input provides a 50 ohm load for your rig. Even fussy solid state rigs can deliver their full drive to AL-811.

Low loss slug tuned coils -- tunable from the rear panel -- let you optimize performance. High quality low drift silver mica capacitors maintain proper tuning.

800 WATTS OUT

from FOUR fully neutralized 811A tubes.

Only the Ameritron AL-811H gives you four fully neutralized 811A transmitting tubes. You get absolute stability and superb performance on higher bands that can't be matched by un-neutralized tubes,



Ameritron mounts the 811A tubes vertically-not horizontally -- to prevent hot tube elements from sagging and shorting out. Others, using potentially damaging horizontal mounting, require special 811A

tubes to retard sagging and shorting. A powerful 20 CFM computer grade blower-not an open frame phonograph motor -- draws in cool air to pressurize the cabinet and efficiently cool your 1A tubes for extra long life. 81

You also get efficient full size heavy duty tank coils, full height computer grade capacitors, heavy duty high silicon core power transformer, slug tuned input coils, operate/standby switch, transmit LED, ALC, dual meters, QSK compatibility with QSK-5 plus much more.

Output tank: optimum Q on each band The low loss pi-network output tank of the

AL-811 has been carefully designed for optimum Q on each band and built with quality RF components.

The result is peak performance over each band, wide impedance matching range and exceptionally smooth tuning with efficiencies close to 70%. Even a 3:1 SWR load won't damage the tubes or tank components.

A ball bearing vemier reduction drive makes plate tuning precise and easy

Quiet pressurized ventilation keeps your tubes safely cooled

quiet fan pressurizes the cabinet with over 20 cubic feet per minute of cool air.

This large volume of air flow keeps the 811A tube temperature safely below the tube manufacturer's rating -- even with a key down carrier at 500 watts output.

Two illuminated meters

Two illuminated meters give you a clear picture of your AL-811 operating conditions so you can tell right away if something is wrong.

The Grid Current meter continuously checks for improper loading. The other meter switches between high voltage and plate current to warn of abnormal conditions.

Ameritron exclusive Adapt-A-Volt[™] power transformer Too high line voltage stresses components and causes them to wear out and fail. Too low line voltage causes a "soft-tube" effect -- low output and signal distortion.

Ameritron's exclusive Adapt-A-Volt[™] power transformer has a special buck-boost winding that lets you compensate for stressful high line voltage and performance robbing low line

voltage. This makes your components last longer and gives you peak performance - regardless of your line voltage.

Plus more ...

An Operate/Standby switch lets you run barefoot, but you can instantly switch to full power if you need it.

A transmit LED tells you when your rig is

keying your AL-811. A 12 VDC keying relay makes it compatible with all solid state and tube rigs. A built-in back-pulse cancelling diode protects your rig's keying circuit.

Shielded RF compartment. One year limited warranty. Compact 16" D x 133/4" W X 8" H. 30 pounds. UPS shippable. Shipped with transformer installed and wired for 120 VAC. Draws 8 amps at 120 VAC. Export model Al-811X wired for 240 VAC and includes 10 and 12 meters.

Made in USA

Made in USA. You're keeping your money here at home and helping fellow Americans. If you buy a foreign made product, how do you get service? Are you willing to pay expensive freight and duties to a foreign country for service?

Call your dealer for your best price Get 600 watts of real power and the most for your money. Call your favorite dealer for your best price and order your AL-811 today.



... the high power specialists 116 Willow Road • Starkville, MS 39759 (601) 323-8211 · FAX: (601) 323-6551 Free Catalog/Nearest Dealer: 800-647-1800 8 a.m. - 4:30 p.m. CST, Monday - Friday

Prices and specifications subject to change @ 1995 Ameritron

Ameritron doubles average SSB power...

AL-80B kilowatt output desktop linear can double your average SSB power output with high-level RF processing ... runs cooler because its Eimac 3-500Z tube completely turns off between words ...

Ameritron's al AL-80B kilowatt *output* desktop linear can *double* your average SSB power output with high-level RF processing using Ameritron's exclusive *Dynamic ALC*[™].

You get cooler operation because the AL-80B's exclusive *Instantaneous RF Bias*[™] completely turns off the Eimac 3-500Z tube between words. It saves hundreds of watts wasted as heat.

You get a full kilowatt PEP *output* from a whisper quiet desktop linear. It's a compact 8¹/a"H x 14"D x 15½"W and plugs into your nearest 120 VAC outlet. Covers all bands 160-15 Meters, including WARC and MARS (user modified for 10/12 Meters with license).

You get 850 waits *output* on CW, 500 waits *output* on RTTY, an extra heavy duty power supply, genuine Eimac 3-500Z tube, nearly 70% efficiency, tuned input, Pi/Pi-L output, inrush current protection, multi-voltage transformer, dual Cross-Needle meters, QSK compatibility, Two-Year Warranty, Made in USA, plus much more.

Dynamic ALCTM doubles average SSB power

The AL-80B's exclusive Dynamic ALC^{**} gives you high-level low-distortion RF processing. When activated, it can more than double your average SSB power and produce up to 6 dB improvement in intelligibility. It maximizes your talk power without distortion and splatter.

A convenient front panel control lets you adjust your output power level.

Instantaneous RF BiasTM eliminates heat

The AL-80B's exclusive Instantaneous RF Bias[™] completely turns off the Eimac 3-500Z tube (except filaments) between words and dots and dashes. It eliminates hundreds of watts wasted as heat to give you cooler operation and longer component life.

Gutsy Heavy-Duty Power Supply

The guts of the AL-80B is its heavy *heavy* duty power supply. A 26 pound transformer using a high silicone steel core, computer grade capacitors, heavy duty bleeders and ten 3 amp, 1000 V power rectifiers give you a stiff 2700 volts fully loaded. Many amplifiers using *two* 3-500Zs use such small power supplies they don't deliver much more power output than the AL-80B.



AL-80B

Genuine Eimac® 3-500Z Tube

The AL-80B uses a genuine Eimac[®] 3-500Z tube warranted by Eimac[®] - not cheaper less reliable 3-500Zs used by some competitors.

70% efficiency

The AL-80B is built on a rugged steel chassis. It has a separate RF compartment that's fully shielded to keep RF from leaking out. This keeps RFI and TVI to a minimum.

Superb RF design and layout, Hi-Q tank circuit and commercially rated RF power components give you nearly 70% plate efficiency over the entire operating range. Your power goes into your antenna instead of heating up your amplifier.

A whisper quiet internal fan draws in cool air over power supply components and pressurizes the 3-500Z tube compartment to remove heat for longest life.

Tuned Input lets your rig deliver full output A 50 ohm broadband Pi-Network tuned input is used. Even the fussiest solid state transmitter will deliver full power to your AL-80B.

Pi/Pi-L Output Network

A carefully designed Pi/Pi-L output network using the optimum Q for each band gives you exceptionally smooth tuning, extremely wide matching range, full band coverage and peak performance at all power levels.

Ball bearing venier reduction drives with logging scales on both the plate and load controls make tuning

precise and easy. It also lets you rapidly returne to your favorite frequency.

Step-Start Inrush Protection[™] Step-Start Inrush Protection[™] stops damaging inrush current with a start up sequence that's easy on your tube and power supply components.

Multi-Voltage Power Transformer Excessive line voltage stresses components and causes them to wear out. Low line voltage causes a "soft-tube" effect -- low output and signal distortion.

Ameritron's exclusive Multi-Voltage Power Transformer lets you optimize for different line voltage. Select from 14 different primary voltages from 90-140 VAC and 205-250 VAC.

The high voltage secondary can be wired to reduce plate voltage for efficient operation below 400 watts for use outside the USA.

Dual Illuminated Cross-Needle Meters

Ameritron's dual illuminated cross-needle meters give you *four separate meters* to monitor your operating conditions - you can tell right away if something is wrong.

Grid current, plate current and forward PEP output power are *continously* monitored to tell you of improper loading and abnormal conditions.

The fourth meter can be switched to monitor your 3-500Z tube DC plate voltage, reflected PEP power and the SWR of your antenna, ALC voltage to your rig and the grid current that starts ALC action - you get a clear operating picture of your AL-80B.

QSK Compatible

The fast open frame T/R (transmit/receive) relay in the AL-80B switches nearly as fast as some vacuum relay QSK T/R switches.

For lightning fast QSK operation use the optional external electronic PIN diode QSK-5 T/R switch or the internal QSK- 5PC.

Plus more

Operate/Standby switch lets you run barefoot, but can instantly switch to full power if you need it. Has transmit LED; 12 VDC, 200 mA accessory

jack, 12 VDC keying relay for solid state and tube rigs; tough, nearly indestructible Lexan-overaluminum front panel. Two year limited warranty.

AL-800H AL-800 Output power: 1250 wats PEP single Heave-duty power supply: User 32 (b, grain

Two tubes Single tube 3CX80 1500 Watts plus 1250 Watts All WARC Ge



Output power: 1250 watts PEP, single 3CX800A7 1500 watts plus, two 3CX800A7s

All band operation: 160-15 meters including WARC bands. User modifiable for 12 and 10 meters. Genuine Eimac tube(s): Model AL-800 has single Eimac 3CX800A7; Model AL-800H has two

Eimac 3CX800A7s Tuned input circuit: Adjustable slug tuned input

circuit Output network: Pi/Pi-L gives you smooth

tuning and wide matching range.

Tube protection: Grid current limiting circuit protects your tubes. ALC control: Front panel adjustable, true ALC

ALC control: Front panel adjustable, true ALC control.

Vernier Reduction drives: Tuning and loading reduction drives make adjustments smooth and easy.

Heavy-duty power supply: User 32 lb., grain orientated, silicone steel core transformer, and high capacitance computer grade filter capacitors.

Multi-voltge operation: 14 user selectable AC line voltage from 90-140 Vac; 200-250 Vac.

Air cooled: Quiet pressurized ventilation keeps tubes safely cooled.

Dual illuminated cross-needle meters: Two cross-needle meters that read peak forward power, reflected power, SWR, high voltage, grid current and plate current.

Step-Start Inrush Protection™: Stops damage to your amplifier from inrush current.

Attractive Lexan front panel decal Compact desktop size: 8.5"H x 16.5"D x

14.25"W One year warranty

MERITRON offers the best selection of legal limit linear

These 3 rugged linears all use a super heavy duty Hypersil*power supply capable of 2500 watts!

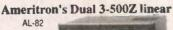
Ameritron's most powerful amplifier

AL-1500



Ameritron's super power amplifier uses the herculean Eimac[®] 8877 ceramic tube.

It's so powerful that 65 watts drive gives you full legal output -- and it's just loafing because the power supply is capable of 2500 watts PEP.





This linear gives you full legal output using a pair of Eimac*3-500Zs. Some competing linears using dual 3-500Zs don't give you 1500 watts because their lightweight power supplies can't use the tubes to their full potential. Ameritron's 3CX1200A7 linear



Get ham radio's toughest tube with the Ameritron AL-1200--the Eimac 3CX 1200A7. It has a 50 watt control grid dissipation. What makes the Ameritron AL-1200 stand out from other legal limit amplifiers? The answer : a super heavy duty power supply that loafs at full legal power - it can deliver power of more than 2500 watts PEF two tone output for a half hour.

ble slug tuned input er vou smooth


Amentron no tune Solid State FET Amplifier

No tuning, no fuss, no worries -- just turn on and operate ... Incredibly low includes AC power supply, 600 Watts output, continuous 1.5-22 MHz coverage, instant bandswitching, no warm up, no tubes to baby, fully SWR protected, extremely quiet, very compact

- Ameritron's revolutionary ALS-600 is amateur radio's only linear amplifier that uses four rugged TMOS RF power FETs -gives unequaled no tune solid state performance
- Includes Ameritron's no tune FET Amplifier and a 120
 ALS-600
 ALS-600
 (Includes AC power supply for home operation

Instant bandswitching, no tuning, no warm up -- just turn on and operate

- Output Power -- 600 Watts PEP, 400 Watts CW
- Continuous Coverage -- 1.5 to 22 MHz; 10/12 Meters with easy-to-install optional kit.
- SWR Protection -- prevents amplifier damage if you switch to wrong band, use wrong antenna or have high SWR
- Over Power Protection -- if output forward power or reflected power exceeds safe level, output power is automatically reduced to prevent amplifier damage by controlling ALC to exciter
- Extremely quiet -- low speed, low volume fan is so quiet you'll hardly know it's there, unlike noisy blowers used in other amps
- Very Compact -- 6 x 9¹/₂x12 inch amplifier takes up less desktop space than your transceiver and weighs about the same -- only 12¹/₂ pounds
- Illuminated Cross-Needle SWR/Wattmeter -- lets you read SWR, forward and reflected peak power simultaneously
- Operate/Standby Switch -- lets you run "barefoot", but you can instantly switch to full power if you need it
- Front Panel ALC Control -- exclusive Ameritron feature --
- convenient front panel control lets you adjust your output power
- Transmit, ALC, SWR LED indicators -- keeps you informed
 12 Vdc output jack -- lets you power low current accessories
- Separate ALS-600PS power supply (included) can be placed conveniently out of the way and plugged into your nearest 120 Vac outlet -- no special wiring needed
- Made in USA
- Enjoy 600 Watts of *no tune* solid state power. Call your favorite dealer for your best price and order your ALS-600 with power supply today



ALS-600PS Heavy Duty Power Supply ALS-600PS power supply included with ALS-600 amplifier



• Massive choke input filter greatly improves voltage regulation and reduces pe AC line current • Ameritron's exclusi Multi-Voltage Power Transformer lets you compensate for stressful high line voltage au performance robbing low line voltage •

Step-Start Inrush ProtectionTM stops damaging inrush currents and extends life of power supply components • Illuminated Cross-Needle Meter monitors voltage and current of 50 Vdc line • Extremely quiet fan • Very compact 6 x 9 ½ x12 inches -can be placed conveniently out-of-way • Wired for 120 Vac, supplies 50 Vdc at 25 amps to ALS-600 amplifier • Also use on 100-130 Vac and 220-250 Vac, 50/60 Hz • Draws less than 12 amp at 100 Vac and less than 6 amps at 230 Vac • Includes prewired cable to plug into ALS-600 amplifier • Made in USA

Ameritron Mobile no tune Solid State Amplifier

Ideal mobile amplifier -- uses 13.8 Vdc mobile electrical system, very compact 3¹/2x9x15 inches, extremely quiet, 500 Watts output, continuous 1.5-22 MHz coverage, instant bandswitching, no tuning, no warm up, SWR protected

ALS-500M



- Mobile no tune Solid State Amplifer -- uses four rugged 2SC2879 high power linear RF power transistors
- Instant bandswitching, no tuning, no warm up -- just turn on and operate -- makes mobile QSOs safer
- Very Compact -- just 3¹/₂x9x15 inches -- fits in nearly any mobile installation; weighs only 7 pounds, that's less than some mobile HF transceivers
- Extremely quiet --quiet low speed, low volume fan stays off and silent until temperature rises
- Output Power -- 500 Watts PEP, 400 Watts CW
- Continuous Coverage -- 1.5 to 22 MHz; 10/12 Meters with easy-to-install optional kit.
- Load Fault Protection -- disables and bypasses amplifier if antenna has excessively high reflected power or if bandswitch is set lower than exciter frequency -- virtually eliminates damage because of operating error; has Load Fault LED indicator
- Thermal Overload Protection -- disables and bypasses amplifier if temperature is excessively high; automatically

resets when temperature drops to safe level; has Thermal Overload LED indicator

- Excellent harmonic suppression -- multiple section output network and push-pull output circuit gives excellent harmonic suppression
- DC current meter lets you monitor collector current
- ON/OFF Switch-- bypasses amplifier for "barefoot" operation without having to disconnect high current power supply cables
- Remote ON/OFF Control -- lets you remotely control ON/ OFF function for out-of-the-way mounting of amplifier
- Exciter Drive -- less than 100 watts input gives full output
- Power Supply Requirements -- requires 14 Vdc at 80 amperes peak current for PA transistors and separate line for 14-16 Vdc at 4 amperes for control and bias circuits
- Made in USA
- Call your favorite dealer for your best price and order your ALS-500M today



28

AMERITRON RCS-8V note Coax Switch



Replace 5 coax feedlines with one! Ameritron's Remote Coax Switch lets your remotely switch up to five separate

antennas -- so you can replace RCS-8V five coax feedlines with a single coax.

> Eliminate a tangle of troublesome coax and have a simple and neat installation --

with just a single coax feedline.

The RCS-8V consists of two units -- the weatherproof switching box that mounts on your tower or mast and the control unit that's placed at your operating station.

VSWR is less than 1.2 from DC to 250 MHz and slightly higher at 450 MHz with less than 0.1 dB loss at 150 MHz -- if you operate HF to VHF/UHF. This RCS-8V is for you.

It handles 5 KW below 30 MHz and 1 KW at 150 MHz. You can ground unused positions or leave them open.

The indoor control unit is all metal to prevent RFI and TVI. It also has LEDs to indicate the antenna you've selected.

A Lexan scratch proof front panel has a markable surface for labeling your antennas.

The RCS-8V operates from 120 Vac power source or RCS-8X for 220/240 Vac. Uses any 6 conductor control line (not supplied) and allows safe operation with 14 volts control voltage.

RCS-8VN, same as RCS-8V but with N-type connectors in place of SO-239 coax connectors.

SPECIFICATIONS:

Number of antennas positions: 5 Loss at 150 MHz: less than .05 dB. VSWR: under 1.2 to 1 from DC to 250 MHz. Impedance: 50 ohms.

Power Capability: 5 KW below 30 MHz, 1 KW at 150 MHz.

Power requirements: 120 Vac 50/60 Hz at five watts.

Connectors: SO-239 for RCS-8V; "N" for RCS-8VN.

Coax Switc em RCS-4

er: Troi A TA RELAY AUX

remote controlled coax switch that selects one of four outputs by supplying all

control voltages through the coax. The elimination of control cables gives your a fast, neat and inexpensive installation with only one coaxial line for four antennas.

You get two units -- the switching box that can be tower, mast or wall mounted and the control console that is located at your operating station.

The attractive indoor console has bright LED antenna selector indicators. A steel enclosure provides 100% shielding to prevent RFI and TVI. Switching time is 50 ms. SO-239 connectors provide reliable connections.

The weatherproof switching box uses three heavy duty 10 ampere contact relays on a rugged G-10 fiberglass circuit board.

The Ameritron RCS-4 is a Quality components are used throughout the entire unit to ensure maximum life for the sometimes difficult-to-reach switching box.

> The RCS-4 operates from 120 Vac or RCS-4VX for 220/240 Vac power sources and allows safe operation with 14 volts control voltage. Frequencies from 1.8 through 30 MHz are covered by this excellent station accessory. Handles 1500 watts continuous.

SPECIFICATIONS: Number of antenna positions: 4 Loss at 30 MHz: less than .05 dB VSWR: 1.1:1 from 1.8-30 MHz Impedance: 50 ohms Power Capability: 1500 Watts

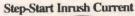
average continuous

Antenna select time: 50 ms.

Power requirements: 120 Vac 50/60 Hz at 5 watts.

Connectors: SO-239.

AMERITRON brings you the finest high power accessories!



ICP 120/240

Stops power up inrush current and absorbs momentary high voltage spikes to your amplifier. ICP-120 for 110-120V or ICP-240 for 220-240 VAC.

Legal Limit Dummy Load



Self-contained,

connects externally

OSK-5

to most HF 2.5 KW PEP, 2 KW CW. Six times faster than vacuum relay. 6 x 4 x 9.5 inches.

Legal limit antenna tuner



Ameritron, the high-power specialist, brings you the ATR-15 antenna tuner that's designed for legal-limit amplifiers. Heavy duty silver-plated bandswitch virtually eliminates switch failure. High power transmitting capacitors. 1.8-30 MHz. Peak reading SWR/wattmeter. Six position antenna switch. Selectable 1:1 or 4:1 balun, 5.25 x 13.25 x 13.5 Inches. Meter uses 12 VDC.



ADL-1500X

Oil cooled 50 ohm dummy load. Handles 1500W for 5 min. SWR under 1.2 up to 30 MHz. Low SWR to amplifiers. Handles 400 MHz. 7.5"H x 6.63" D. ADL-1500X without oil ADL-1500 with oil

QSK-5 Pin Diode T/R Switch

MFJ Super Hi-Q Loop[®] Antenna

... 36 inch diameter -- it's the smallest, high efficiency 10-30 MHz continuous coverage antenna ever made for ham radio ...

MFJ-1786

- Tiny 36" diameter, covers 10-30 MHz continuously
- Automatic Band Selection™, SWR/Wattmeter
- Round conductor more efficient than flat strip
- · Welded butterfly capacitor, no rotating contacts
- All welded construction
- No control cable needed

nly 36 inches in diameter, the MFJ U Super Hi-Q Loop[™] is the smallest high efficiency 10 to 30 MHz continuous coverage antenna ever manufactured for ham radio.

Its rugged all welded aluminum construction is ideal for home installations where space is limited -- apartments, small lots, mobile homes, attics, closets.

You can take it with you and have it up and operating in minutes from nearly anywhere -- on trips, vacations, from hotels, DX-peditions, camping, motorhomes.

Vertical mounting gives you both low angle radiation for excellent DX and high angle radiation for close-in local contacts it's like having a vertical and dipole combined into one. You can also mount it horizontally for omnidirectional coverage

The MFJ Super Hi-Q Loop™ is a remotely tuned high-Q antenna with a narrow bandwidth that reduces transmitter harmonics, receiver overloading and interference.

It does not need a ground, radials, counterpoise or antenna tuner. It covers 10-30 MHz continuously including the WARC bands with low SWR and handles 150 watts.

More Radiated Power

You radiate more power because the MFJ Super Hi-Q LoopTM has a more efficient radiator. Its large 1.050 inch diameter round radiator has less RF loss resistance than a thin flat-strip radiator.

Built like a Tank

It's built like a tank with extra thick wall aluminum tubing, all welded construction, no mechanical joints, welded butterfly capacitor with no rotating contacts.

No Control Cable Needed You don't need a separate

control cable -- the coax feedline carries both RF power and tuning control signals.

Superb Tuning Capacitor

Each plate in MFJ's superb tuning capacitor is welded for low loss and polished to prevent high voltage arcing -- you get a smaller, lighter more refined tuning capacitor with a wider tuning range.

Tuning capacitors with unpolished plates and sharp edges require much greater spacing between plates to prevent arcing.

Super Remote Control (included) makes MFJ Super Hi-Q Loop™ extra easy-to-tune

MFJ's exclusive Automatic Band Selection™ auto-tunes the MFJ-1786 to your desired band and lets you know with a beep. Dual Fast and Slow tune push buttons make it easy to tune.



Built-in SWR/Wattmeter A two range Cross-Needle SWR/Wattmeter is built-in so you won't need a separate SWR meter. No Control Cable Needed You don't need a bulky control

Super Loop" Remote Control cable because the coax feedline carries both RF power and tuning control signals.

No Power Cord Needed

You don't need a separate power cord because it uses AA batteries (not included). You can also use an isolated power supply included with your MFJ-1786. 6x6x3 inches.

The consequences? The capacitor is larger, bulkier, heavier and has more stray capacitance to limit tuning range.

MFJ's superb tuning capacior is welded to the radiator for super high efficiency, has nylon bearing, anti-backlash mechanism, limit switches and a continuous no-step DC motor for smooth precision tuning.

It's a nightmare tuning a loop antenna that

uses a stepper motor and is plagued with backlash -- especially, if your desired frequency is between motor steps.

A heavy duty 1/8 inch thick ABS plastic housing with ultraviolet inhibitors protects the tuning unit from the weather.

MFJ-1782 Super Hi-Q Loop™

Same as MFJ-1786 Super Hi-Q LoopTM but has remote control with fast tune and slow tune buttons. Separate control cable is not required. Does not have SWR/Wattmeter or Auto Band Selection[™]. MF.I-1782.

No Matter What™ Guarantee You're protected by MFJ's

famous one year No Matter What" unconditional guarantee. That means we will repair or replace your MFJ Super Hi-O

Loop[™] (at our option) no matter what for a full year.

Call Your Dealer for Your Best Price Enjoy ham radio no matter how little space you have. Call your dealer for your best price and get your MFJ Super Hi-Q Loop™ today.

MF.J Box Fan Portable Loop

No, it's not a fan - MFJ-1780 it's a high efficiency portable loop antenna that's about the same size and shape as a $2x^2$ foot box fan, complete with carrying handle.

Carry it like a suitcase, tuck it in a corner of your car or check it as baggage on a plane.

When you get there, set it on a

table or desk and enjoy ragchewing or DXing. All welded construction, covers 14-30 MHz continuously including WARC bands, handles 150 watts. Remote control has fast/slow tune buttons. Separate control cable not needed. Power supply included with your MFJ-780.



MF.J Portable Antenna DXCC, WAZ, WAC, WAS have been won with MFJ's portable antenna! MEL1621 The MFJ-1621 lets you operate in



almost any area electrically free area--apartment, campsite, resort hotel, even at the beach. It lets you work 40, 30, 20, 17, 15, 12 and 10 meters by using a telescoping whip antenna that extends to 54 inches. The antenna is mounted on a self-standing 6x3x6 inch cabinet. It also features a built-in antenna tuner, field strength meter and

50 feet of RG-58 coax cable. Handles 200 watts.

The MFJ-1621 is a complete portable multi-band antenna system. It can be used in practically any location. Just place in any electrically clear location, set the bandswitch, tune the capacitor for maximum field strength and operate!

MFJ halfwave vertical Antenna

6 bands: 40, 20, 15, 10, 6, 2 Meters . . . No radials or ground needed! The feedline is further decoupled and isolated from

Operate 40, 20, 15, 10, 6, 2 Meters with this MFJ-1796 ground independent halfwave vertical antenna -- no radials or ground ever needed!

It's only 12 feet high and has a tiny 24 inch footprint! You can mount it anywhere from ground level to the top of a tower -- on apartments, condos, small lots, even on a motorhome. You can take it anywhere -- vacations, field day, DX-pedition, camping, nearly anywhere you go.

Frequency selection is fully automatic -- there are no moving parts, nothing to adjust -- all you do is transmit. It handles up to 1500 watts PEP. You'll work your share of DX because its low angle of radiation really reachs out and brings in DX.

During a contest, you'll love being able to quickly work one station after another from all directions because of its omni directional pattern.

It's so easy to put together that you can have it on the air in an afternoon.

How does MFJ achieve maximum efficiency in such a compact multiband antenna?

The key is end loading -- the most efficient form of loading known. The entire length of the antenna is always radiating power. There are no lossy traps to reduce effective length.

End loading provides multibanding and full electrical half wavelength on each HF band. An optimum combination of capacitive hat and inductive end loading delivers a close 50 ohm match without a lossy impedance matching network.

Efficient high-Q loading coils are wound on low loss fiberglass forms. Large 11/8-inch diameter aluminum radiators are used to keep losses to a minimum.

No Radials or Ground ever Needed!

The MFJ-1796 is balanced and center fed to totally eliminate the need for radials, counterpoises or a groundplane -- you don't have the kind of ground losses that's common with a quarter wave vertical.

No Feedline Radiation

There is no feedline radiation that causes pattern distortion and wastes power. The bottom loading unit is mounted at right angle to the radiator. This provides a low impedance point to decouple the 50 ohm Teflon® coax feedline.

MF.I's G5RV Antenna

Operate all bands through 10 Meters, even 160 Meters, with a single wire antenna! The famous G5RV



MFJ-1778

size 80 Meter dipole. Use it as an Inverted Vee or Sloper, and it's even more compact.

And it's no wonder

With an antenna tuner, you can operate all bands 80 through 10 Meters and even use it on 160 Meters as a Marconi with a tuner and ground.

MFJ's fully assembled, full legal limit G5RV.

Just add some coax feedline and some rope or other nonconductor, and you're on the air.

the antenna with a highly efficient air-wound choke balun. This attentuates RF on the outside of the coax and minimizes feedline radiation that waste power.

Easy to Adjust

It's very easy to optimize the MFJ-1796 for your favorite part of the band. Frequency adjustments are nearly independent -- adjusting one band has minimum effect on the resonant frequency of the other bands unlike most other multiband antennas.

Built to Last

The coils are wound on tough low loss fiberglass forms using highly weather resistant Teflon® covered wire.

Full halfwave on 2 and 6 Meters On 2 Meters and 6 Meters, MFJ's unique stub

decoupling and efficient full size halfwave elements really get you out with low angle radiation for lots of DX.

The most for your Money

The MFJ-1796 gives you the most for your money--no other multiband, automatic bandswitching, ground independent DX antenna even comes close

No Matter What™ Guarantee

You get MFJ's famous one year No Matter WhatTM unconditional guarantee. That means we will repair or replace (at our option) your MFJ-1796 halfwave vertical antenna no matter what for a full year.

Continuing Service

MFJ Customer Service Technicians will help you keep your MFJ halfwave vertical performing flawlessly -- no matter how long you own it. Just call our toll-free help line 800-647-TECH (8324) -- an MFJ exclusive.

Made in USA

MFJ halfwave verticals are made in the USA. Help our fellow Americans by keeping our money here -- buy Made in USA.

Call Your Dealer for Your Best Price Today

Enjoy DXing and ragchewing on six bands from your apartment, condo or anywhere. Call your favorite dealer for your best price and order your MFJ halfwave vertical today!

Super 80/40 Meter Vertical Antenna

Designed as a high performance antenna for MFJ-1792 80 and 40 Meters, the MFJ-1792 features a full size quarter wave radiator for 40 Meters -- that's a full 33 feet of ruthless radiating power -- no other quarter wave vertical radiates better.

End loading -- the most efficient form of loading -- is used for 80 Meters. It's accomplished by a virtually lossless 41/2 foot capacitance hat and a high-Q coil wound with Teflon® covered wire on a low loss fiberglass form.

The entire length of the antenna is always radiating power.

It has a unique built-in L-network for lowest SWR, is made of high strength 6061-T6 aluminum tubing, super strong solid fiberglass insulating rod and stainless steel hardware. Handles 1500 watts PEPSSB. Includes heavy duty mount. Requires guying.

For maximum performance on these low bands, you need to use radials, counterpoises or a ground screen.

80/40/20 Meter Vertical Antenna

Same as MFJ-1792 but includes full size 20 Meter quarter wave radiator. MFJ-1793.

Teflon® is a registered trademark of Dupont.

MFJ-1796

10 Bands -- 1 MFJ Antenna *Full size performance* ... *No ground or radials Operate 10 bands: 75/80, 40, 30, 20, 17, 15, 12, 10, 6 and 2 Meters with one antenna Separate full size radiators* ... *End loading* ... *Elevated top feed* ... *Low Radiation*

Angle ... Very wide bandwidth ... Highest performance no ground vertical ever ...

MFJ-1798 **Operate** 10 bands - 75/ 80, 40, 30, 20, 17, 15, 12, 10, 6 and 2 Meters - with this MFJ-1798 vertical antenna and get full size performance with no ground or radials!

Full size performance gives you high efficiency for more power radiated. The result? Stronger signals and more Q-5 QSOs.

Full size performance also gives you exceptionally wide bandwidths so you can use more of your hard earned frequencies.

You get very low radiation angle for exciting DX, fully automatic bandswitching, omni-directional coverage, low SWR and full 1500 watts PEP SSB power handling.

Full size performance is achieved by using separate full size radiators for 2 through 20 Meters and highly efficient end loading for 30, 40 and 75/80 Meters. You get highest possible efficiency and exceptionally wide bandwidths.

MFJ's unique Elevated Top Feed^{**} puts the maximum radiation point high up in the clear where it does the most good -- your signal gets out even if you're ground mounted.

Self supporting and just 20 feet tall, the MFJ-1798 mounts easily from ground level to tower top -- on small lots, backyards, apartments, condos, roof tops, tower mounts.

Separate Full Size Radiators

Separate full size quarter wave radiators are used on 20, 17, 15, 12, 10 and 2 Meters. On 6 Meters, the 17 Meter radiator becomes a 3/4 wave gain radiator.


The active radiator works as a stub to decouple everything beyond it. *In phase* antenna current flows in all parallel radiators.

This forms a very large equivalent radiator and gives you incredibly wide bandwidths.

These radiator stubs provide automatic the top of the antenna. bandswitching -- there is absolutely no loss MFJ's Elevated To due to loading coils or traps. MFJ's elevated to maximum current point

End Loading

End loading - the most efficient form of



loading – provides highly efficient performance on 30, 40, 75/80 Meters with excellent bandwidth, low angle radiation and automatic bandswitching.

MFJ's unique Frequency Adaptive L-Network[™] provides automatic impedance matching for lowest SWR on these bands.

Tuning to your favorite part of these bands is simple and is done at the *bottom* of the antenna.

MFJ Elevated Top Feed

The feedpoint is elevated all the way to the top of the antenna.

MFJ's Elevated Top Feed[™] places the maximum current point high up in the clear where maximum radiation takes place -- a big plus, especially, if your antenna is mounted low to the ground. Low Angle of Radiation MFJ's Elevated Top Feed[™] gives you a very low angle of radiation -- even if you ground mount it. Don't be surprised if you routinely work scarce DX.

No Ground or Radials Needed

You don't need a ground or radials because an effective counterpoise that's 12 feet across gives you *excellent* ground isolation.

You can mount it from ground level to roof top and get awesome performance.

No Feedline Radiation

The feedline is decoupled and isolated from the antenna with MFJ's exclusive *AirCore*[™] high power current balun. This highly efficient balun is wound with Teflon[®] coax. It *can't* saturate, no matter how high your power.

This important decoupling attentuates RF on the outside of your coax and minimizes feedline radiation that wastes useful power and distorts your pattern.

Easy to Tune

Frequency adjustments are nearly independent and very simple – adjusting one band has minimum effect on the resonant frequency of other bands.

Built to Last

Incredibly strong solid fiberglass rod and large diameter 6061 T-6 aircraft strength aluminum tubing is used in the main structure. It's self-supporting -- no guy wires needed.

Efficient high-Q coils are wound on tough low loss fiberglass forms using highly weather resistant Teflon[®] covered wire.

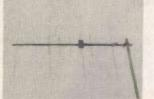
The MFJ-1798 is built to last. You'll enjoy many years of trouble free DXing and ragchewing with yours.

One year No Matter What[™] guarantee. Made in U.S.A.

Teflon is a registered trademark of Duponi.

MFJ dual band 144/440 MHz Yagi

... 7 elements on 440 MHz... 4 elements on 2 Meters



Get two Yagis for the price of one put two Yagis in the space of one with single coax feed! Get 7 elements on 440 MHz and 4 elements on 2 Meters.

MFJ's exclusive dual band balanced feed with FerriteChoke^m decoupling prevents pattern skewing and gives you low SWR. ¹/₄ inch diameter driver MFJ-1768 elements give wide bandwidth. This National Bureau of Standards design is optimized for maximum gain, high front-to-back ratio and clean symmetrical pattern.

Mounts vertically for FM/Packet or horizontally for SSB with single included U-bolt on 1 to 1^{1/2} inch mast or tower leg.

High strength 6061-T6 aluminum 5 foot, 1¹/₈ inch diameter boom. 2 pounds. Elements are electrically isolated from boom. Made in USA.

High strength 6061-T6 aluminum tubing is used for the compact 5 foot long, 1% inch diameter boom -- it won't come down in windy areas and during ice storms. You can mount it vertically for FM or horizontally for SSB with a single included U-bolt on any 1 to $1\frac{1}{2}$ inch mast or tower leg.

It weighs just 2 pounds and is made in USA.

It goes together easily. You'll have it up and on-the-air working DX in less time than it takes to go to the store and bring home a six-pack.

Get extra "oomph" and get through. Order yours today. Get two Yagis for the price of one and enjoy the convenience of two Yagis-in-one and single coax feed!

FJ 5/8 Wave Groun You get a 300 watt 5/8 wave ground plane 2 Meter home station antenna. Other 5/8 wave ground

planes can't work any better -- no matter how much they cost ...

Look at all you get for an incredibly low price! You get a 300 watt 5/8 wave ground plane base antenna for 2 Meters that gives you the maximum possible calculated gain of any single MFI-1750 element antenna.

Other 5/8 wave ground planes can't work any better no matter how much they cost.

You get a shunt fed matching network for the lowest possible SWR over the entire 2 Meter band. Plus, it bleeds off unwanted static.

You get MFJ's Rapid-Tune-Radiator" for quick accurate tuning.

You get a ceramic antenna insulator for low RF loss. The result? Maximum radiated power.

You get super easy installation to any 1" to 11/2" inch mast with single U-bolt (included). Made in USA. Mast

Improved 1/4 wave ground plane

You get an improved 300 MFJ-1740 watt 1/4 wave ground plane for 2 Meters that'll bring up repeaters as well as or better than any 1/4 wave ground plane -- even if it cost twice as much.

The improved MFJ 1/4 wave ground plane minimizes feedline radiation for more useful radiated power, reduced TVI and noise pickup by the coax shield.

Here's how:

The radial angle is raised from the

conventional 45 degrees to 28 degrees to reduce inductive coupling. Then, the radiator is shortened and the radials are lengthened to move the feedpoint from the voltage node so capacitive coupling cancels the remaining inductive coupling. This minimizes feedline radiation.

You'll get years of dependable QSOs because its strong lightweight aluminum parts are protected from corrosion by MFJ's Permanent Molecular Bonding Technology™ -- this protective coating is so durable it may outlast you!

You get MFJ's Fast-Tune-Radiator" that makes tuning to your favorite part of the band a snap. You get MFJ's low loss ceramic antenna insulator for maximum radiated power. You get single U-bolt mounting that makes it soooo easy to install on any I" to 11/2" mast. Made in USA.

You get MFJ's No Matter What™ one year unconditional guarantee.

The improved MFJ 1/4 wave ground plane is your very best buy. It's the most inexpensive way to put out a potent FM signal on 2 Meters. Can be cut for 220 or 440 MHz. Cutting Chart included. Get yours today.

Stacked 5/8 Wave for 2 Meters gives twice the omni-directional gain of a single 5/8 wave

MFJ's stacked 5/8 wave

MFJ-1764

radiators give you more than twice the omni-directional gain of a single 5/8 wave radiator! Wide 10 MHz 2:1 SWR bandwidth . . . excellent ferrite

choke balun feedline decoupling ... shunt choke for bleeding off unwanted static ... strong lightweight aluminum.

Fully assembled -- simply attach radiators -- no

tuning required. Mounts vertically for FM/Packet or horizontally for SSB. Installs with single U-Bolt on 1 to 11/2 inch mast or tower leg. 11/2 lbs., two 47 inch radiators, 23 inch boom. Made in USA.

Also works as excellent 6 Meter full halfwave centerfed antenna

MFJ-1766 gives you *four times* the gain of a single 5/8 wave. Includes 2 MFJ-1764, phasing cables. Doubles gain on 6 Meters MFJ-1765 phasing cables for 2 MFJ-1764s, other 2M ant.

You get strong lightweight aluminum construction that's protected by MFJ's Permanent Molecular Bonding Technology™. This super durable finish actually bonds won't come off unless metal comes off! You get MFJ's famous No Matter What™ one year unconditional guarantee. That means we will repair or replace your MFJ-1750 (at our option) no matter what happens for a year. value in a 5/8 wave base station ground plane. Remember, other competitive 5/8 wave ground planes can't work any better. Also available for 220 MHz, MFJ-1752.

Portable 3 element beam for 2 Meters

Check out MFJ's new portable 3 MFJ-1763 element beam for 2 Meters. Its unique design lets you set it up or take it down in seconds!

Elements simply screw into the boom. It's easy to store and sturdy enough to use as your base station antenna.

The extra gain and directivity from this 3 element beam could get you through when a vertical can't. It'll make the difference



not supplied.

itself to aluminum molecules -- it

Get you the most incredible

between"you're breaking up ... can't copy you" and "OK, go ahead with your traffic. Solid copy."

You can center mount it and use it vertically on FM or horizontally for SSB. By rotating it you can minimize QRM. Unique design also lets you end mount it vertically or horizontally on the leg of a tower ... great for packet and PacketCluster™


It's compact 2³/4 foot boom gives you a calculated gain within 1 dB of a four element Yagi with a boom nearly twice as long.

Extra thick elements maintain high gain and directivity over virtually the whole 2 Meter band. A ferrite choke balun gives you excellent feedline decoupling. Coax coupling is further reduced by mounting the SO-239 connector behind the reflector.

Elements and boom are made from strong lightweight aluminum. They're protected by MFJ's Permanent Molecular Bonding Technology -- MFJ's exclusive new coating that's so tough it won't come off unless metal comes off.

Weighs just 2 pounds. Boom is 301/2" x 13/4" x 11/4". Mounts easily to mast or leg of a tower with single included U-bolt. Mast not included. Made in USA.

You can take the MFJ-1763 2 Meter portable Yagi with you wherever you go and have the "oomph" and directivity of a beam.

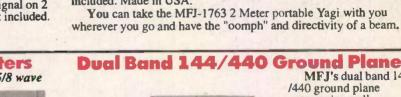


MFJ's dual band 144 /440 ground plane antenna is small, lightweight and super easy to mount to any 1 to 11/2 inch mast with a single included U-bolt -you'll have it up and operating anywhere in just minutes. You can even mount it inside to get on the air quickly.

You get extra long range on 440 MHz with a high gain halfwave over quarter wave antenna and solid quarter wave performance on 2 Meters.

The ground plane is sloped to give you low SWR across both bands and to minimize feedline radiation. This gives you more useful radiated power, reduced TVI and noise pickup by the coax shield.

The MFJ-1754 is made of strong lightweight aluminum parts protected from corrosion by MFJ's exclusive Permanent Molecular Bonding Technology[™]. Its stainless steel Easy-Tune[™] radiator is 19 inches long and has a built-in integral phasing coil for 440 MHz.



MFJ-1278B with DSP multi-mode data controller Only MFJ gives you DSP and 10 digital modes -- Packet, PACTOR, AMTOR, RTTY, Color SSTV, 16 Gray Level FAX/ Weather FAX, ASCII, Navtex, CW, and Memory Keyer ...

Now with DSP **GPS** Compatible

MFJ-1278B/DSP with DSP

MFJ-1278B less DSP

Combining "brick wall" DSP filters with the world class MFJ-1278B gives you ham radio's most powerful multi-mode data controller -- the new MFJ-1278B/DSP -- for an incredibly low price.

You won't believe your eyes when you see solid copy from signals completely buried in QRM!

This MFJ-1278B/DSP, your transceiver and computer are all you need for exciting digital QSOs!

You'll discover a whole new world of ham radio. You'll communicate in ways you never knew existed.

The MFJ-1278B/DSP and MFJ-1289 MultiCom™ software are packed with features available only from MFJ.

You get 10 digital modes ... Packet, PACTOR, AMTOR, RTTY, color SSTV, 16 Gray Level FAX/Weather FAX, CW, ASCII, Navtex and Memory Keyer . . . plus an enhanced 32K mailbox that's expandable to 512K

You'll have fun joining worldwide packet networks and exchanging color SSTV pictures with your buddies.

You'll marvel at full color FAX news photos as they come to life on your screen, and you'll see weather changes on highly detailed weather maps in all 16 gray levels.

You'll eavesdrop on late breaking news as it happens on RTTY.

You'll enjoy error-free HF OSOs on

MFJ-1278BT Turbo with MFJ-1278BT fast 2400 baud modem



Only the MFJ-1278BT, gives you a built-in 2400 baud modem. Runs high speed packet without modifying your radio. Get the MFJ-1278BT and operate 300, 1200 and 2400 baud packet. The 2400 baud modem is also available separately, Order MFJ-2400,, for any MFJ TNCs and MFJ multi-modes.

PACTOR and AMTOR and enjoy receiving packet mail in your mailbox.

Wanna copy some CW? Just relax and read your screen.

MFJ-1278B, no DSP.

MFJ-1278BT, built-in 2400 baud modem. no DSP.

•Color SSTV, transmits and receives

.16 Gray Levels FAX/SSTV Modem .

full color packet pictures

•Exclusive MFJ hardware features

-Built-in parallel printer port

modem --- 2400 or 9600 baud

-CW iambic paddle input

-IC sockets used throughout

-Free 110 VAC power supply •Exclusive MFJ software features

-Built-in packet connect bell

AMTOR, RTTY, ASCII

-Dedicated MARS mode

-Call Alert BeeperTh

character strings

-Automatic Digipeater™ routing

-Stored parameters for each mode

-Scotty Color: 1 and 2

-Martin Color: 1 and 2

•Real-time Packet pictures

-Robot Color: 36, 72 seconds -Robot B/W: 8, 12, 24, 36 seconds

color AP wire photos, color SSTV

20 LED precision tuning indicator

-receive all 16 gray levels of weather FAX,

-SVGA, VGA, EGA, CGA high resolution

-Individual radio port output level controls

-TAPR internal modem header for high speed

-Monitor amplifier, volume control, speaker

jack for monitoring receive/transmit data

10 user programmable message memories

MF.I-780, "brick wall" DSP data filter. Plugs inside MFJ-1278B or MFJ-1278

MF.J-1289, MultiCom™ PC software brings out the full power of MFJ-1278B series. Includes PC cable.

Only MFJ gives you all these features ...

New Features Exclusive MFJ-1278B Features •Sharp "brick wall" DSP filters(MFJ-1278/DSP) •PACTOR mode with mailbox

- •32K Packet mailbox expandable to 512K -allows separate callsign, auto mail forwarding and reverse mail forwarding, Remote Sysop access, Sysop paging, chat mode, mailbox C-text
- •Mail-WaitingTM LED indicator •64K battery backed up RAM
- •1 Megabit system EPROM
- •External accessible reset
- •Up to 19.2K baud terminal operation •Color SSTV with VIS tones for picture autostart
- Selectable European RTTY tones
- •Optional plug-in crosspattern scope tuning adapter
 - Standard MFJ Features
- •Standard MFJ hardware features -Built-in 300 and 1200 baud packet modem Two software selectable radio ports -Noise threshold control improves HF
 - operation
 - True DCD for excellent HF operation -RS-232 and TTL serial ports -Fast-StartTM Manual
- •Standard MFJ software features ... -Anti-CollisionTM gets packets through faster -Auto terminal baud rate: 300, 1200, 2400, 9.6K. 19.2K

-KISS interface for TCP/IP, NetRom, MSYS -Host mode

-Normal or reverse FSK output

MFJ No Matter What GuaranteeTM One year unconditional guarantee -MFJ will repair or replace your MFJ-1278B (at our option) no matter what for a full year

Exclusive Optional Items

-AutoMonitor alarmTM detects incoming

-Simultaneous QSOing and file transfering

-Automatic Signal AnalysisTM for packet,

- · Real-time clock, MFJ-43
- · Plug-in Scope tuning adapter, MFJ-44
- · 2400 baud internal modem, MFJ-2400
- 9600 baud internal modern MFJ-9600B

Optional Pre-wired Radio Cables

Solves your wiring headache with the MFJ pre-wired MFJ-1278B-to-radio cables. See page 36 for details. TNC/Mic switch allows you to switch between Microphone and MFJ-1278B or without disconnecting cables. MFJ-1272B.

MFJ-1278 and Multicom Upgrade*

Upgrade your MFJ-1278 to include PACTOR and the enhance mailbox MFJ-56A (32K); MFJ-56B (128K); MFJ-56C (512K).

New MultiCom[™] upgrade release 3.2. New features: Hi-Color SSTVSimultaneous dual multi- mode or TNC operation for DOS. New FAX module with auto receive, color FAX, BMP format compatible. YAPP binary file compatible. Order MFJ-49B for MultiCom[™] 3.2 upgrade. *Upgrade available for current MFJ-1278 and MultiCom user with proof of purchase.



MFJ Packet Only Transceiver Enjoy high performance packet from 1200 to 9600 baud on 2 Meters, 24 hours/day, for an incredibly low price ...

MFJ-8621

Runs all data rates from 1200 to 9600 baud

Why tie up your expensive 2 Meter rig on a single packet channel?

For an incredibly low price, you can dedicate MFJ's Packet OnlyTM transceiver to your favorite packet channel for continuous 24 hour/day duty.

MFJ's new Packet Only™ radio is a 2 Meter FM data transceiver built exclusively for high performance packet.

You can run all data rates from 1200 to 9600 baud right out of the box!

MFJ-8621 is compatible with all TNCs having hardware DCDs. Also compatible with most TNCs having software DCDs.

Getting started couldn't be easier -- just plug in an appropriate TNC cable (also available), your antenna, 12 VDC and you're ready to enjoy error-free packet.

You get up to 5 watts output -- ideal for packet. It's plenty to cover your operating area without disrupting distant nodes.

It's ready to operate on 145.01 MHz with pre-installed crystals . For other packet channels, order plug-in crystals from MFJ -- for each packet frequency.



MFJ's exclusive packet only design gives you outstanding performance!

Here's why .

... Direct modulation lets you use all data rates from 1200 to 9600 baud without modification.

... Ultra-fast PIN diode switching gives you near instantaneous changeover between transmit and receive.

... Dual conversion receiver, 0.25 uV low noise preamp, double-tuned front end -gives you excellent weak signal reception and freedom from intermod.

Narrow 10.7 MHz IF filter and special full data-bandwidth 455 KHz IF filter -- gives you optimum passband and steep skirts for error-free data reception.

. Unsquelched audio feeds directly to your TNC for lightning-fast DCD response.

. The receiver local oscillator is crystal-controlled. It runs full-time -- no start-up drift or synthesizer lock-up delay. Once you're set-up, there's nothing

to adjust. Just turn it on and off.

. You'll get dependable performance 24 hours /day. The MFJ-8621 never gets tired!

MFJ-112

It's great for portable packet. It's a tiny 5x5x11/2 inches, draws just 15 ma on receive and less than 1 amp on transmit on 12 VDC.

Don't waste hundreds of dollars on an expensive 2 Meter radio just to get on packet. Order MFJ-8621 for your dedicated packet station.

Accessories


Pre-wired cables for MFJ-8621 to TNC. Order MFJ-5100 for all MFJ TNCs/PK12/ PK96/PK900/PacComm/other TAPR TNC-2 compatibles. Order MFJ-5100X for PK-232; Order MFJ-5100Z for PK-88; Order MFJ-5100YV for KAM/KPC3/ KP9612. Order MFJ- 5100YH for KPC9612 9600 baud port.

MFJ-4110. 110 VAC Power Supply for MFJ-8621.

APRS ready MFJ-8621 APRS MFJ-8621 is ready-to-use as a dedicated Automatic Packet Reporting System transceiver. We've done all the work! Transmit/Receive crystals pre-installed for 145.79 MHz. Transmitter and Receiver have been precisely aligned. Order MFJ-8621X1.

MFJ 24 Hour Wall Clock MFJ World MapClock

MFJ 12/24 Hour LCD Clocks **MFJ-108B** MFJ-107B



Read both UTC and local time at a glance with the MFJ-108B dual clock that displays 24 and 12 hour time simultaneously. Or choose the MFJ-107B single clock that shows you 24 hour UTC time.

Mounted in a brushed aluminum frame, they feature huge, easy-to-see 5/8 inch LCD numerals and a sloped face that makes it easy-to-read across the room.

You can synchronize them to WWV for split-second timing. Both are quartz controlled for excellent accuracy. Long life battery included. MFJ-108B measures

41/2"x1"x2", MFJ-107B measures 21/4"x1"x2"

MFJ-105B

A. This new MFJ-112 DXers' World Map Clock not only shows you the time at any QTH throughout the world -- it also gives you an attractive world map so you can see the place where your contact is! Also shows day of week, month, date and year. Time displays hour/minute/second. User selectable for 12 or 24 hour display format. Also has day-light-saving-time feature.

Easy push-buttons let you move east and west on the map display to a QTH in every time zone. The flashing map segment instantly designates the selected time zone. Attractive gold color with brown trims. Great for gift or use as logging clock. Measures 41/2"W x 33/8"H x 21/4"D.

B. The MFJ-105B is a true 24 hour quartz wall clock. The huge 10 inch diameter face gives excellent visibility across a computer or radio room. A single "AA" battery (not included) provides over one year operation.

MFJ-116

12/24 Hour Clock has giant 2.3 inch red LED digits!

You can see this clock across the street!

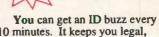
Giant 2.3 inch red LED digits -- nearly the width of a 2 Meter handheld -- are the

MFJ-114 largest and brightest we've seen anywhere. Select 12 hour or 24 hour UTC time. An adjustable base lets you customize your viewing angle.

Built-in mounting holes let you hang your clock on any wall in your room.

Separate hour set and minute set buttons make setting time quick and easy.







10 minutes. It keeps you legal,

NEW-

and you won't miss that extra-important QSO you need to make. Big 5/8 inch LED digits can be seen across the room and even in the dark, and can show either 12 or 24-hour time.

- Two Alarm Settings -- volume can be either high or low. The high volume setting is extremely loud!
- Battery Backup -- You won't lose a second, even if you lose power Compact Size -- case is only 41/2 x 2 x 4 inches

MFJ's new TNC/M Switch between your TNC or Mic by pushing a button! Just plug these pre-whed cables into your rig's microphone connector

Switch between your microphone and TNC by pushing a button! You won't have to unplug your microphone and plug in your TNC everytime you want to work packet or other digital modes.

Pre-wired Radio-to-TNC cables

These new MFJ cables are pre-wired for most 8 pin rigs and HTs. You won't have to wait to get your cable wired because MFJ solves that little problem

TNC Cables



TNC Type Radio	All MFJ TNCs and multimodes	KAM VHF ⁵ / KAM HF ⁵ / KPC3 ⁵ / KPC9612 ⁵	РК-232	PK900/PK96/ PK12/DSP232 /PacCom/ other TNC-2 compatibles
Alinco ⁸ / Standard HTs	MFJ-5022	MFJ-5022YV	MFJ-5022X	MFJ-5022
Icom ¹ /Yaesu/ Radio Shack HTs	MFJ-5024	MFJ-5024YV	MFJ-5024X	MFJ-5024B
Kenwood ² HTs	MFJ-5026	MFJ-5026YV	MFJ-5026X	MFJ-5026
Yaesu 8-pin	MFJ-5080	MFJ-5080YV MFJ-5080YH	MFJ-5080X	MFJ-5080
Icom ³ 8-pin	MFJ-5084	MFJ-5084YV MFJ-5084YH	MFJ-5084X	MFJ-5084
Kenwood/Alinco 8-pin	MFJ-5086	MFJ-5086YV MFJ-5086YH	MFJ-5086X	MFJ-5086
Yaesu 8-pin modular	MFJ-5080M	MFJ-5080MYV	MFJ-5080MX	MFJ-5080M
Icom ⁴ 8-pin modular	MFJ-5084M	MFJ-5084MYV	MFJ-5084MX	MFJ-5084M
Kenwood 8-pin modular	MFJ-5086M	MFJ-5086MYV	MFJ-5086MX	MFJ-5086M
Radio Shack 8-pin modular	MFJ-5088M	MFJ-5088MYV	MFJ-5088MX	MFJ-5088M
MFJ-8621 Data Radio 5-pin DIN	MFJ-5100	MFJ-5100YV ⁶ MFJ-5100YH ⁷	MFJ-5100X	MFJ-5100

 I. does not include IC-W2A
 4, does not includeIC-100H, IC-2700H
 6. YV for KP9612 1200 baud port

 2. does not include 2500
 5. YV for KAM VHF port, YH for KAM HF
 7. YH models for KPC9612 9600 baud

 3. does not include 25A, 255A port. Other Kantronics use YV models
 8. Excludes DJ-100, 120T, 200, 500

Open End Cables with Radio Connectors

MFJ-5082, open end cable with 8-pin mic connector MFJ-5224, open end cable for lcom / Yaesu / Alinco / Radio Shack handhelds

MFJ-5226, open end cable for Kenwood handhelds

MFJ-5268, open end cable with 8-pin modular mic plug for Yaesu, Kenwood, Icom, and Radio Shack

MFJ-5222, open end cable with split connectors for Alinco and other handhelds

MFJ-5205, general purpose open end with 5-pin DIN connector

and into your TNC and you're ready to go -- no more hunting for hard-to-find

connectors and wiring up complicated cables. Works with HF, VHF and UHF radios with 8 pin mic connectors --including Kenwood, ICOM, Yaesu, Alinco, Radio Shack and others. For radios with 8-pin RJ-45 modular telephone jack, select the new "M" models. Plug-in jumpers let you quickly set-up for virtually any radio. Factory set

for Kenwood and Alinco. Includes easy-to-follow instructions. Has audio-in and speaker jacks. 31/4x11/4x4 inches. Select your switch from the chart below:

TNC Type Radio Mic Conn	All MFJ TNCs/ PK900/PK12/ Pk96/PacComm/ other TNC-2 compatibles	KAM VHF ¹ / KAM HF ^{1/} KPC3 ¹ / KPC9612 ¹	РК-232	PK-88
8-pin round mic plug	MFJ-1272B	MFJ-1272BYV MFJ-1272BYH	MFJ-1272BX	MFJ-1272BZ
8-pin modular mic plug	MFJ-1272M	MFJ-1272MYV MFJ-1272MYH	MFJ-1272MX MFJ-1272MZ 1. YV for KAM VHP port. YH for KAM HF p Other Kantronics use YV models	

MFJ's High Speed Packet Modems

MF.I-2400 or MFJ-9600B High Speed modem is designed to plug inside all MFJ TNCs or multi-modes. Easy to install. NO modification is needed to your controller.



G3RUH compatible 9600 baud modem. Specially designed for the MFJ-1278/1278B and other MFJ TNCs. Plugs right into MFJ-1278/1278B for very easy installation. Screws, cable and LED included. Not all radios compatible with 9600 baud.

The MFJ-2400 modem gives you 2400 baud packet. By communicating faster you lessen congestion on crowded frequencies, reduce the chance for errors and more efficiently utilize our ham frequencies. Once installed in your TNC you'll still get 300 and 1200 baud for full compatibility with other TNCs.

MFJ-1271 turns your Commodore 64/ 128 into a packet TNC! MFJ-1271

Turn your Commodore 64/ 128 into a full feature TNC!

36

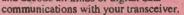


Just plug in this MFJ-1271 modern and boot up the Digicom/64 software (not included) to enjoy VHF or HF packet at 1200 and 300 bauds.

You get a high performance modem featuring a true DCD circuit with adjustable threshold control. It reduces sensitivity to noise and dramatically increases completed QSOs especially on HF. A DCD detect LED tells you when you're receiving a good signal. Plugs into cassette port and uses 12 VDC or 110 VAC with optional MFJ-1312.

The MFJ-1271 uses Digicom/64 software available from shareware/ freeware/public domain suppliers.





Excellent JVFAX software lets you see

fabulous full-color FAX and SSTV pictures on your PC. View, edit, store FAX/SSTV images. Has MFJ-1213 "on-the-fly" skew correction, Auto-Receive, Auto-Save,

Automatic Tuning Control and Auto-Sync. MovieMode Shipping Code A creates slideshow movies using pictures you have received.

Use powerful HamComm software to receive Baudot, ASCII, AMTOR ARO/FEC, SITOR A/B, NAVTEX, SHIP and SYNOP. Has spectrum and scope functions.

JVFAX and HamComm software (not included) are widely available from BBSs or shareware/freeware/public domain suppliers.

FJ TNCs for VHF/HF Pack MF.I-1270C super TAPR TNC clone has a world wide reputation as the most reliable packet TNC in

the world! Thousands used as digipeaters, nodes, BBS and in all kinds of commerical applications working 24 hours a day -- many work for years without a single failure ...

Now GPS Compatible

- ROM expands to 512K
- External accessible reset
- Built-in monitor amplifier
- Front panel ON/OFF switch
- Enhanced DCD circuit for HF
- Supports 19,200 baud terminals
- 64K RAM expands to 128K or 512K

he MFJ-1270C super TAPR TNC clone has a world wide reputation as the most reliable TNC in the world!

Thousands are dedicated as digipeaters, nodes, BBS and used in all kinds of commercial applications working 24 hours a day – many work for years without a single failure.

The Most for Your Money

The most reliable TNC in the world gives you the most for your money. See for yourself .

Fully TAPR TNC-2 Compatible

You get full TAPR TNC-2 compatibility - all software and hardware designed for the TAPR TNC-2 standard works without modification. You get X1J, NETROM, theNET and Rose Switch compatibility that turns your MFJ-1270C into a Layer Three and Four networking node.

VHF and HF operation. You get high performance VHF and HF modems as standard equipment - for double fun. You get a true DCD circuit that dramatically


reduces sensitivity to noise and dramatically increases completed QSOs.

FREE AC Power Supply

You get a *free* 110 VAC power suppy at no extra cost. With other brands, the AC power supply could cost vou extra.

New enhanced Personal Mailbox

The enhanced Easy Mail[™] personal mailbox lets you use a dedicated call-sign for your mailbox. Your mailbox can stay on while you operate packet. It will also auto forward or reverse forward mail to and from other BBSs. A check mail LED blinks when you have mail. More features: remote sysop access, sysop paging, mailbox C-text, chat mode and many other features not available in other TNCs. The mailbox memory is expandable to 128K or 512K.



MFJ-1270C

WeFAX gives you Weather Maps You get a WeFAX mode that lets you print full fledged weather maps from your HF radio to screen or printer or save to disk using an MFJ Starter Pack.

Plug-in Modem - - 2400 or 9600 Baud

You can add MFJ's optional internal 2400 baud or 9600 baud modem just by plugging it in and making a few simple connections.

KISS interface and MFJ Host Mode

You get a KISS interface that lets you run TCP/IP and MYSYS and MFJ's Host Mode that makes it easy to write efficient application programs.

MFJ Anti-Collision[™] Technology You get MFJ's Anti-Collision[™] technology that

prevents packet collisions and improves performance on husy channels.

Plus more You also get 32K RAM, 1C sockets for easy service, 256K ROM, speaker jack, lithium battery backup, RS-232 and TTL serial ports, radio cable (you have to add a connector for your radio), Fast-Start[™] Manual plus much more. Use 12 VDC or 110 VAC. 9½x1½x7½ in.

One Year Unconditional Guarantee

You get MFJ's famous No Matter What™ one year unconditional guarantee.

Enjoy Packet for a long, long time

If you want a TNC that'll work 24 hours a day without failure -- one that has more features than any other -- get the ultra reliable MFJ-1270C today and enjoy packet for a long, long time.

2400 Baud Turbo" TNC

MFJ-1270CT. Has all the features of the MFJ-1270C plus built-in fast 2400 baud modem. Operate 300, 1200 and 2400 baud packet with the MFJ-1270CT. Radio modification is not necessary when operating 2400 baud packet.



Has all the features of the MFJ-1270C, the most reliable TNC in the world, plus built-in 9600 baud G3RUH compatible modern. Operate 300, 1200 and 9600 baud.

TNC ACCESSORIES **MFJ Starter Packs**

An MFJ Starter Pack, gets you on the air instantly. You get interface cable, software on disk instantly. You get interface cable, somware on use and instructions -- just plug it all in and start enjoying packet. Order MFJ-1284 for IBM or compatibles, MFJ-1282 for Commodore 64/128, MFJ-1287 for MFJ-1280 for Amiga. NEW! Macintosh or MFJ-1290 for Amiga. MFJ-1284W, MFJCOM for Windows.

2400 and 9600 Baud Modems

MFJ-2400, operates 300, 1200 and 2400 baud packet and works with any radio. MFJ-9600B, \$109.95, G3RUH compatible 9600 baud modern. Not all radios compatible with 9600 baud. Both plug into MFJ TNCs for easy installation

Mailbox Memory For MFJ-1270C/1276. Plugs into RAM socket for extra mailbox memory. MFJ-45A (32K), MFJ-45B (128K), MFJ-45C (512K).

Real Time Clock

MFJ-43, ends re-setting TNC clock everytime you turn it on. Maintains correct time even when TNC is off. Plugs into RAM socket. Works with MFJ TNCs and TAPR TNC clones.

FM Deviation/Temperature/Volt Meter

MFJ-52B, plug this board into your TNC configured as TheNet X-11 Node and users can check their transceiver packet FM deviation. Checks temperature and voltage. Requires X-1J or later nodeware. See CQ Magazine, Nov. 1993

Firmware Upgrade

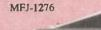
For older MFJ TNCs. MFJ-40C, \$19.95, gives you enhanced mailbox and supports mailbox up to 512K

Mailbox Memory Expansion Board For older MFJ TNCs. MFJ-47A, 32K RAM;

MFJ-47B,128K RAM; MFJ-47C, 512K RAM. Complete with firmware.

PACKET plus PACTOR TNC

all the features of the MFJ-1270C HF/VHF TNC plus ... PACTOR ... precision tuning indicator ...





Now you can have all the features of the MFJ-1270C, the most reliable packet TNC in the world, plus PACTOR, precision tuning indicator for HF.

PACTOR is an exciting new HF mode. PACTOR combines the best of Packet and AMTOR plus more. It's impressive under weak signals. You get error correction, faster baud rate, data compression and full 8-bit word transmissions. The results? Faster throughput than either Packet or AMTOR and excellent weak signal operation.

A high resolution 20 LED bargraph tuning indicator lets you tune in HF signals fast, Just tune your radio to center a single LED and you're precisely tuned in to within 10 Hz - and it show you which way to tune! You also get an extra 32K of memory for your enhanced Easy Mail^m personal packet mailbox. Your buddies can leave you more and longer messages -- you'll never have to worry about running out of memor

MFJ-1276T, same as MFJ-1276 but has built-in fast 2400 baud modem. Lets you operate 300, 1200, and 2400 baud packet.

Software That Brinas the MF MFJ Multicom requires no set-up -- just load and use this new MFJ-1278B software -- you

get multi-gray level FAX, Hi-resolution SSTV, dual port operation, and tons more ...



16 Gray Levels WeFax map received on 16.410 MHz MFJ-1278B & Multicom™ transmit and receive 16 Gray Levels FAX.



Easy and simple . . . MulticomTM Operating menu - each mode gives you 10 programmable function buffers.

MFJ-1289

New Features for MultiCom 3.2 Hi resolution Color SSTV •Receives AVT color SSTV in 90 and 94 seconds format

MFJ-1289 MultiCom[™] multi-mode control software gives you super easy-to-use menu operation of all 10 digital modes: Packet, Pactor, Amtor, 16 gray levels FAX, Hi resolution SSTV, RTTY, ASCII, CW, Navtex and full featured Contest Memory Keyer.

Receive exciting up to date weather FAX right in your shack!

See high resolution weather FAX and AP and UPI news photos on your screen -- digest the latest breaking news or check the up to date weather condition -- right in your ham shack using your HF rig.

The MFJ-1278B with gray-level modem using MFJ-1289 MultiCom[™] program let you see -- and transmit -- multiple gray weather FAX and photo FAX with 16 gray levels. Your MultiCom[™] manual shows you exactly where to tune to see these fantastic pictures


You can transmit and receive 16-gray level weather FAX map that shows you actual cloud density with gray levels -- not just two level representations. The new MultiCom FAX module is loaded with features like . ten auto timers to start reception FAX picture at any time of the day. Multicom 's FA format is PCX compatible. FAX pictures you received can be exported to most paint programs for titling or coloring. Your favorite GIF or TIF picture can be converted and transmitted with MultiCom; MultiCom's auto-start will auto start and sync to FAX pictures everytime. Slanted FAX received can be straighten up with MultiCom's "Fix-slant" feature. MultiCom™ even let you color your own weather map.

MultiCom[™] is all you need to operate color SSTV with the MFJ-1278B

You no longer have to spend an outrageous amount on SSTV equipment. MFJ-1278B and MultiCom[™] offer you Hi resolution color SSTV. MultiCom[™] transmits and receives Hi resolution Color SSTV like Robot Color, 72S, 36S, Robot B/W 24S,



16 Gray Levels AP Wire PhotoFAX received on 20.738 MHz. See tomorrow's news today.



Dedicated Multicom FAX menu. Getting on FAX and SSTV is as simple as pressing one or two keys.

12S, 8S, Scotty Color 1, 2; Martin Color 1, 2. It also receives color AVT 90 and 94 seconds formats.

MultiCom[™] SSTV features auto start, auto format detection and automatic sequential picture capturing. VIS tones allows receiving station to auto start the SSTV you sent. The auto-view automatically determine the SSTV picture format for viewing on your computer screen.

Create Your Own Picture for

Transmitting with Multicom ... Create your favorite pictures with your video camera and a digitizer or with a graphics program. Save them to disk on PCX or BMP format. Multicom and MFJ-1278B can transmit your picture in SSTV, FAX or packet picture mode.

Packet Picture Transfer Join the fun of packet picture passing. See brilliant full color pictures paint across your screen as they are being received. MultiCom[™] supports 256 color SVGA, VGA pictures.

Want dual port operation? MultiCom[™] can do it...

Connect the MFJ-1278B to one comm port and another TNC to another comm port on your computer, MultiCom™ will operate both TNCs and two radios simultaneously. You can monitor VHF packet on the top screen and operate any other text modes on the bottom screen.

MFJ Call-Alert": Sounds an alarm when characters you specify are received


Only MultiCom[™] gives you the new MFJ Call-Alert[™] that sounds an alarm through your computer speaker if a character sequence you specify is received by your MFJ-1278B.

Now you can monitor any channel for DX reports on a certain call, a favorite packet buddy or a ragchew on a specific subject.

MFJ Auto-Set[™] let you instantly switch modes without tediously retyping command parameters one at a time.



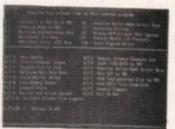
Hi resolutionColor SSTV pictures received on 14.230 MHz. Robot 72S. MultiCom supports most common SSTV formats



MultiCom™ lets you carry on two digital QSOs simultaneously using two multimodes or TNCs and two comm ports.



256 Color VGA Packet Picture received in real-time packet. Only MFJ-1278B and MultiComTM has this feature.



Need help? Alt-H brings up the on-line Help Menu that makes the MFJ-1278B very easy to use.

You can use Auto-Set[™] to set up a second MFJ TNC for a function like Easy-Mail[™]. MFJ Auto-Router[™] lets you store

digipeater node routes for instant digipeating MFJ's exclusive Packet Multi-Plex™ lets you send and receive packet messages during binary file transfer.

Now you can exchange programs by packet without having your QSO cut off completely. YAPP protocol is supported with MultiCom's binary file transfer.

MFJ MultiCom's built-in Multi-WordTM word processor is the only word processor specifically designed for multi-mode communications.

Plus more ...

You also gets disk utilities for graphics screen capture and conversion to packet picture format, sample pictures, effective packet through-put readout, screen colors set, sound on/off switch, DOS gateway, RS-232 cable, complete instructions and much more.

MFJ-1289 MultiCom™ requires an MFJ-1278B or other MFJ TNC (features limited by TNC) and an IBM or compatible computer with 512K RAM. Color SSTV and multi-gray level FAX require VGA graphic system. Hi resolution SSTV requires Hi-color card.

Order MFJ-1289 for 5¹/4" HD disk or MFJ-1289M for 3¹/2" HD disk.

MacMulticom , MultiCom64™ and MultiComAm ... new MultiCom packages give most of the capabilities of the IBM compatible MultiCom[™] for your Macintosh, C64/128 or Amiga computer.

They come complete with interface cable and friendly instructions -- everything you need. Here are the models available: Macintosh: MFJ-1287B MacMulticom™; C64/128: MFJ-1282B MultiCom64™.

Multicom 3.2 Upgrade MFJ-49B, available to current users with proof of purchase.

MFJ 6 Meter SSB Adventure Radio[™]

... MFJ breaks the six-meter SSB price barrier with the MFJ-9406 Adventure Radio. Compare with transceivers costing far more, and you'll quickly discover the MFJ-9406 is all business!



MFJ-9406

Turn it on. Distant stations roll in loud and clear, thanks to the MFJ-9406's quiet crystal-mixed single-conversion receiver.

Pick up the mic and transmit. MFJ's Constant Current[™] speech processing raises 10 Watts PEP to new heights – delivering the punch of a much more powerful radio.

Explore exotic 50 MHz band openings --Tropo, Sporadic E, F2, TE, Aurora, Meteor Scatter, and more.

Ragchew with the locals, or hunt down new grid squares from far-away places. From home, car, or, mountain top, the MFJ-9406 is built to perform! Best of all, it won't cost you an arm and a leg to get started!

Here's what you get

Full CW/SSB coverage: VFO tunes 50.0 - 50.3MHz, covers CW, propagation beacons, SSB.

Potent signal: 10 Watts PEP output. MFJ's exclusive Constant-CurrentTM syllabic speech processing gives you up to 6 dB more punch to cut through noise, fading and QRM.

Hot receiver: Crystal-mixed single-conversion superhet with low-noise preamp digs deep into the noise floor to capture weak signals! If a station is there, you'll hear it!

Easy to operate: No microprocessor mumbo-jumbo . . . just turn on and tune in.

Low power drain: Mountain-top all day on a light weight NiCd pack or operate from home with the compact MFJ-4110 wall adapter supply.

Excellent selectivity: A sharp HF proven

SSB ladder filter reduces QRM and passband noise -- unlike some "all-mode" radios.

TVI protection: Built-in 7-element 50 MHz low-pass filter knocks down TVI -- lets you operate when YOU want to!

Real S-meter: Full-sized analog S-meter helps you steer your beam with pin-point accuracy and give meaningful signal reports. Meter also monitors speech processing.

Smooth tuning: Reduction-drive analog VFO gives you full control. Spot signals quickly and zero in smoothly without annoying tuning rate shifts or stair-stepping.

Optional adapter: Install this module, and switch to Semi-QSK CW instantly without changing modes or fiddling with the RIT. Just plug in a key and start sending!

External amplifier: Jack provides a key-line for activating 6 Meter SSB amplifiers such as the Mirage A1015-G/A1035-G.

Built to last: Conservative design, premium G-10 plate-through pc board, quality components, handsome brushed-aluminum panel, tough vinyl-clad case gives years of service.

Compact: At only $2\frac{1}{2} \times 6\frac{1}{2} \times 6$ inches, the MFJ-9406 fits in just about anywhere.

Fully guaranteed: Your MFJ-9406 is fully backed by MFJ's exclusive one-year No Matter WhatTM guarantee. This means we will repair or replace (at our option) your MFJ-9406, no matter what happens, for one full year.

Get yours today: 6 Meter SSB is growing in popularity like never before. Join

Quick Index

Computer Interfaces	
Dummy Loads	10
Filters	
HT Accessories	25, 34
Keyers/Keyboards/Keys	
Licensing Products	
Packet Radio	
Receiver Kits	

the fun. Order your MFJ-9406 or MFJ-9406X today!

Free 6 Meter Adventure RadioTM manual Take a closer look before you buy! Manual includes hook-up and operating instructions, antenna tips, troubleshooting guide, circuit description, schematic, alignment information. For a *free* copy, just write or call MFJ.

ACCESSORIES

CW adapter: MFJ-416. Operate CW -- a must for DXers. Plugs-in, no soldering. Provides semi-QSK break-in

and sidetone. Handheld dynamic SSB microphone: MFJ-290, (3s/h) is especially matched to compliment the *Constant Current*[™] speech processor used in the MFJ-9406.

Special Offer!! MFJ-9406X!!

Includes MFJ-9406 and MFJ-290 mic.

AC portable power supply: MFJ-4110, is a rugged wall adapter transformer and voltage regulator module that delivers 13.8 volts to power the MFJ-9406. Powerful, yet small. Fits in your coat pocket!

MFJ portable power pack: Built for the MFJ Adventure Radio[™], the MFJ-4114, provides AC power from 10 NiCd D-cells and NiCd re-charging. Fastens to MFJ-9406 cabinet. Batteries not included.

MFJ 6 Meter Antennas:

MFJ-1776, lightweight folded dipole. MFJ-1728B, mobile magnet mount, full ¹/₄ wave on 6 Meters, also ⁵/₈ wave on 2M.

MFJ 6 Meter Antenna Tuner:

MFJ-906, Lighted 2 Range Cross-Needle SWR Wattmeter bypass switch, 100 Watts FM, 200 Watts SSB, 8 x 2½ x 3 inches.



MFJ-903. Same as MFJ-906 less SWR/ Wattmeter bypass switch. Measures 5 x 2½ x 3 inches. See page 4 for more details.

Above a	ccessories	are s	hippin	ig code	A .
---------	------------	-------	--------	---------	------------

SWL Products	2
SWR/ WattMeters7, 9	
Switches10, 29, 36	5
Software	•
Transceivers / Receivers11-12, 40	0
Miscellaneous4, 8, 11, 16, 29, 34 Ordering Information	

Amplifiers	1, 25-29
Antennas	
Antenna Accessories	
Antenna Tuners	
Books	
Cables	
Clocks	
Code Practice Product	ts13-16, 22



MAIL ORDER FORM										
TITLE: MR/MRS/MISS/MS/OTHER: INITIALS: SURNAME:										
ADDRESS:										
POSTCODE:										
QUANTITY:	QUANTITY: MODEL No.: DESCRIPTION:		PRIC	PRICE:		POSTAG	iE:	£ FREE		
1000			£			TOTAL:		£ .		
		No.		Service.	£			PHONE	No.:	
				1	£	Sit		DATE:		1 1
					£	-		SIGNATURE:		
			1.2.1		£	991				E All the set
PLEASE FIND ENCLOSED CHEQUE/POSTAL ORDER - NUMBER:										
PLEASE DEBIT MY CREDIT/DEBIT/CHARGECARD: CARD TYPE eg VISA:				g VISA:						
CARD No.:		100		1			ISS	SUE No.:		
VALID FROM: / EXPIRES: / BANK OF ISSUE eg BARCLAYS:										
PLEASE TICK BOX(ES) AS REQUIRED: SECONDHAND LIST: PRICELIST: CREDIT FORMS:										
SEND TO: WATERS & STANTON, SPA HOUSE, 22 MAIN ROAD, HOCKLEY, ESSEX, SS5 4QS, UK.										