12 x 8 Diesel Pump

Vacuum Assisted

Product Description

Diesel engine driven centrifugal pump equipped with vacuum-assisted priming system. Trailer mounted for easy transportation having the following additional features: Run dry mechanical seal, Auto-start control, monitoring of fuel level, engine load, run time, oil and coolant temperature, and telemetry system.

Technical Data

Operating Parameters

Min. / Max. Flow	1725 gpm / 8410 gpm
Min. / Max. Shutoff Head	201 ft (87psi) / 456 ft (197psi)
Maximum Casing Pressure	200 psi
Maximum Temperature	200°F
Maximum Solid Size	4 inch
Min. / Max. Pump Speed	1200 rpm / 1800 rpm

Pump & Accessory Specifications

Suction / Discharge Size	12 inch / 8 inch
Impeller Diameter	20 inch
Vacuum System - Type / Capacity	Diaphragm / 50 CFM

Casing	Ductil
Impeller	CA6N
Wear Ring	Cast I
Shaft	4340
Mechanical Seal Faces	Tungs
Mechanical Seal Lubrication	ISO V
O-rings & Gaskets	Buna
Check Valve Body	Ductil
Check Valve Flapper	Buna-
Check Valve Type	Swing

Driver Properties

Driver Type
Driver Make
Model
Max. Continuous Rating
Total Displacement
Aspiration
Number of Cylinders
Safety Shutdowns
Fuel Consumption
Run Time
Fuel Type
Fuel Capacity

Ductile Iron	
CA6NM Stainless Steel	
Cast Iron	
4340 Alloy Steel	
Tungsten-Carbide vs Silicon-Carbide	
ISO Viscosity Grade 32 or Lower (synthetic recommended)	
Buna-N & Viton	
Ductile Iron	
Buna-N	
Swing type	

Type A

Diesel Engine
John Deere
6135HF485
600 hp
13.5 liters
Turbocharged and air-to-airaftercooled
6
Low Oil Pressure, High Temp.
29.2 gal/hr @ 1800 rpm
10.3 hours @ 1800 rpm
No. 2 Diesel: NO BIODIESEL
300 U.S. gallons



Notes

- Performance data based on water at 60°F
- Run time indicated is for reference and could vary based on speed and engine loads
- Maximum temperature is the equipment material limitation. Based on the application, process, product and NPSH requirements, the maximum allowable temperature could be lower
- This pump is also available with a 20 CFM venturi-compressor priming system
- There are other trailer variants, so double check dimensions on the actual unit being rented.

Type B

Diesel Engine
Scania
DC16
650 hp
16.4 liters
Turbocharged charge-air cooled
8
Low Oil Pressure, High Temp.
28.7 gal/hr @ 1800 rpm
10.4 hours @ 1800 rpm
No. 2 Diesel: NO BIODIESEL
300 U.S. gallons



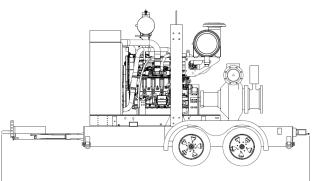
UnitedRentals.com | 800.UR.RENTS © 2018 United Rentals, Inc.

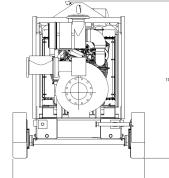
8NHTH - Data Sheet

12 x 8 Diesel Pump

Vacuum Assisted

Dimensional Drawing

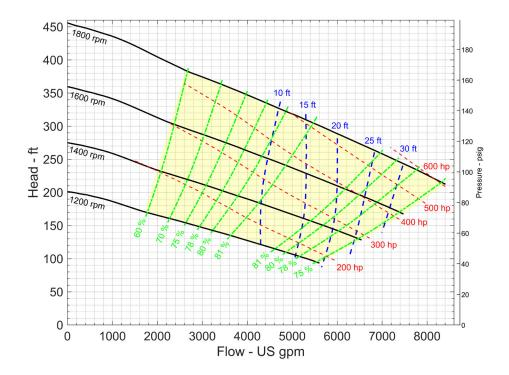




Dimensional Details

Туре А	
Total Weight wo/Fuel	12420 lbs
Total Weight w/Fuel	14550 lbs
Overall Height	108 inch
Overall Width	91 inch
Overall Length	213 inch
Type B	
Total Weight wo/Fuel	12420 lbs
Total Weight wo/Fuel Total Weight w/Fuel	12420 lbs 14550 lbs
0	
Total Weight w/Fuel	14550 lbs
Total Weight w/Fuel Overall Height	14550 lbs 115 inch

Performance Curve



i annp marco	
Pump Model	8NHTH
Operating Speed	Variable
Min. Speed	1200 rpm
Max. Speed	1800 rpm
Impeller Rated Dia.	20 inch
Impeller Type	Enclosed
No. of Impeller Vanes	2
Solid Dia.	4 inch
Specific Speed	2062 US Units
Suction Size	10 inch
Discharge Size	8 inch

Pump Make



100 First Stamford Place, Ste 700 Stamford, Ct 06902 | USA

UnitedRentals.com | 800.UR.RENTS © 2018 United Rentals, Inc.

Cornell