
500W Power Supply for Shuttle XPCs

The Shuttle XPC Accessory PC63J is a high-end power supply with a maximum output wattage of 500W suitable for certain XPCs with H-, J-and R-series case. With a low noise level of only 30dB, it is ideal for use in any noise-sensitive environments such as a library and offices. Thanks to its 80 PLUS Silver certification for power-efficient devices, this power supply is also suitable for ENERGY STAR® compliant systems. Benefit from less power consumption and less energy costs using PC63J.

Feature Highlight

Input	 Input Voltage: 100~240V AC Input Current: 8A / 4A (115/230V AC) Frequency: 60~50 Hz Active PFC (Power Factor Correction) 			
Output	 Total combined output (3.3/5/12V): 500W Total combined output (3.3/5V): 130W Max. Current: +12V1: 16A / +12V2: 16A / +12V3: 17A / +3.3V: 18A / +5V: 16A / +5VSB: 2.5A (Standby) / -12V: 0.3A Hold up time: >17ms (full load, 115V AC) +12V Rise time: <20ms (full load) Protection: OTP/OPP/UVP/OCP/SCP/OVP 			
Energy efficiency	• 80PLUS Silver compliant [1]: the PSU provides at least 85/89/85% efficiency at 20/50/100% load. aligns to the power supply requirements of Energy Star 4.0			
Connectors	 Mainboard ATX 4+4 pin (12V) + 20 pin 3x S-ATA, 2x Molex, 1x FDD, PCIe 6+6+2 Cable length designed for the XPC 			
Environ- mental	 Operating Temperature: 10~50°C Storage Temperature: -40~70°C MTBF: >100.000 hours (75% load, 25°C) Noise: <30dB at 50cm for 200W Load 			
Safety/EMI	 EMI/RFI: FCC class B, CE, BSMI, CCC Safety: cUL, TÜV, CB, BSMI, CCC 			
Other	 Dimension: 200 x 82 x 53 mm (l x w x h) Weight: 1.1kg net, 1.2kg gross 			
Compatibility	 Supported Shuttle XPC models: <u>H series:</u> SH67H3, SH67H7, SN78SH7, SG45H7, SP45H7, SX58H7(Pro) <u>J series:</u> SG41J1/J4, SH55J2, SX58J3 <u>R series:</u> SH61R4, SH81R4, SZ68R5, SZ77R5, SX79R5, SH87R6, SZ87R6, SH97R6, SH110R4, SH170R6 (Plus), SZ170R8(V2), SZ270R8, SZ270R9, SH300 Series (see next page) Cable lengths designed for the Shuttle XPC 			



Page 1 | 17 December 2020

8

Tel. +49 (0) 4121-47 68 60 Fax +49 (0) 4121-47 69 00 sales@shuttle.eu

|||∎||87993||80007

Ш з

Notification: For many years Shuttle XPC cube Barebones have been using power supplies (PSUs) that are also available as retail products **PC61J** (300 W) and **PC63J** (500 W). However, a changed EU standard requires a change of the power supply type – with the same power characteristics, but with different dimensions. Since the end of 2020, Shuttle XPC cube Barebones of the SH300 series will be shipped in stages with a new power supply type that is no longer compatible with PC61J and PC63J (see table).

Product Name	Launch Date		Product Stickers			Shuttle PSU accessory compatible?	
Product Name			UPC Code	Part No.	Serial No.	PC61J (300 W)	PC63J (500 W)
SH310R4	Dec'18	Type 1, 300 W	88799300 159 -3	74R-SH310R4-00 3 -SHU-001	SH310R40 3 01	Yes	Yes (Upgrade)
	Mar'19	Type 1, 300 W	88799300 164 -7	74R-SH310V2-00 2 -SHU-001	SH310V20 2 01	Yes	Yes (Upgrade)
SH310R4V2	TBA	Type 2, 300 W	88799300 267 -5	74R-SH310V2-005-SHU-001	SH310V20 5 01	No	No
SH370R6	Jun'18	Type 1, 300 W	88799300 152 -4	74R-SH370R6-002-SHU-001	SH370R60 2 01	Yes	Yes (Upgrade)
SH370R6V2	Jul'19	Type 1, 300 W	88799300 174 -6	74R-SH370V2-00 3 -SHU-001	SH370V20 3 01	Yes	Yes (Upgrade)
	Nov'20	Type 2, 300 W	88799300 266 -8	74R-SH370V2-008-SHU-001	SH370V20 8 01	No	No
SH370R6 Plus	Sep'18	Type 1, 500 W	88799300 154 -8	74R-SH370R6-00 3 -SHU-001	SH370R60 3 01	Yes (Downgrade)	Yes
SH370R6V2 Plus	Aug'19	Type 1, 500 W	88799300 182 -1	74R-SH370V2-00 4 -SHU-001	SH370V20 4 01	Yes (Downgrade)	Yes
	ТВА	Type 2, 500 W	88799300 268 -2	74R-SH370V2-00 9 -SHU-001	SH370V20 9 01	No	No
SH370R8	Apr'19	Type 1, 500 W	88799300 161 -6	74R-SH370V2-00 2 -SHU-001	SH370R80 2 01	Yes (Downgrade)	Yes
	Nov'20	Type 2, 500 W	88799300 265 -1	74R-SH370V2-00 7 -SHU-001	SH370R80 7 01	No	No


Shuttle XPC cube Barebones SH300 series:

Shuttle XPC cube Barebone SH300 Series – Power Supply Comparison



Previous model (Type 1)

Suitable Power Supply available as Retail Products: PC61J (300 W) and PC63J (500 W)



New version (Type 2)

Suitable Power Supply available as Spare Parts.

Shuttle[®]

Easy installation of PC63J



• Place the power supply in position. Secure from the back with three Phillips head screws.



② Feed the HDD cable through the reverse hole as shown and attach to storage devices.



③ Attach the 20-pin ATX and 2x2-pin (or 1x4-pin) power supply plugs to the mainboard.




In Finally, secure again from top with Phillips head screw.



Images are for illustration purpose only.

Universal ATX12V plug



The ATX12V plug of the power supply consists of two 4-pin plugs, which can be combined to one single 8-pin plug. They can easily be separated again by using long-nosed pliers (as shown in the photo).

Page 4 | 17 December 2020

Power Supplies for XPCs with H, J and R chassis

Power Supply	PC61J	PC63J			
Output wattage	300W	500W			
Efficiency logo	80 PLUS Bronze	80 PLUS Silver			
Additional power connectors for graphics cards	6-pin (75W)	6-pin (75W) and 6+2-pin (150W)			
Compatible Shuttle XPCs	 Upgrade kit for SG41J1, SG41J4, SH61R4 Standard-power supply for SH67H3, SH67H7, SN78SH7, SG45H7, SP45H7, SH55J2, SH87R6, SH110R4, SH170R6 	 Upgrade kit for SG41J1, SG41J4, SH61R4, SH67H3, SH67H7, SN78SH7, SG45H7, SP45H7, SH55J2, SH87R6, SH97R6, SH110R4, SH170R6 Standard-power supply for SX58H7 (Pro), SX58J3, SZ68R5, SZ77R5, SX79R5, SZ87R6, SH170R6 Plus, SZ170R8(V2), SZ270R8(P) 			

Please refer to the support list for detailed graphics card support information.

[1] Note: The PC63J power supply (500W) complies with the requirements for the 80 PLUS Silver logo. This also applies for PC63J that are labeled with an 80 PLUS Bronze logo.

Test report: <u>http://www.plugloadsolutions.com/psu_reports/SHUTTLE_PC63I1005_500W_ECOS%203460_Report.pdf</u>

Page 5 | 17 December 2020