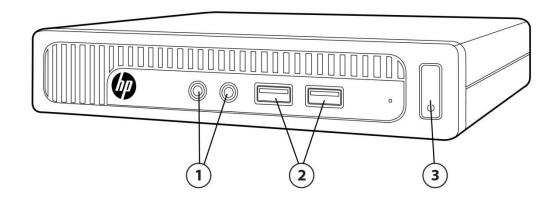
HP EliteDesk 800 G1 Desktop Mini Business PC



- 1. 3.5mm headphone output and microphone jacks
- 2. (2) Front USB 3.0 ports; one featuring Fast Charge capability
- 3. Power button and PC status LED

Not Shown

Slots (1) internal M.2 connector for optional wireless NIC

(1) internal M.2 connector for optional SSD drive

Bays (1) 2.5" internal storage drive bay

Rear I/O (4) USB 3.0 ports

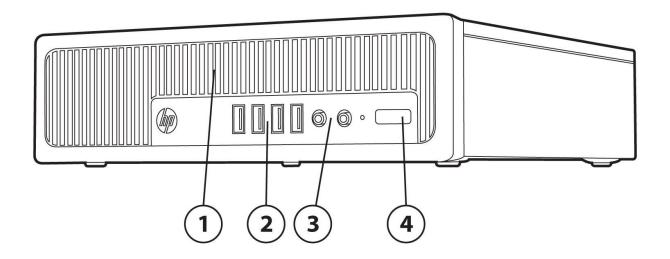
(1) VGA video port; (2) DisplayPort with multi-stream video ports

(1) RJ-45 network connector

3.5mm audio out jack

VESA Support for VESA 100 mounting system on bottom of PC chassis

HP EliteDesk 800 G1 Ultra-slim Desktop Business PC



- 1. Slim drive bay supporting an optical disk drive (located behind removable bezel)
- 2. (2) USB 3.0 ports, (2) USB 2.0 ports
- 3.5mm headphone output and microphone jacks
- 4. Power button and PC status LED

Not Shown

Slots

- (1) internal mSATA connector
- (1) internal PCI Express mini-card connector
- (1) MXM graphics connector

Bays

(1) 2.5" internal storage drive bay

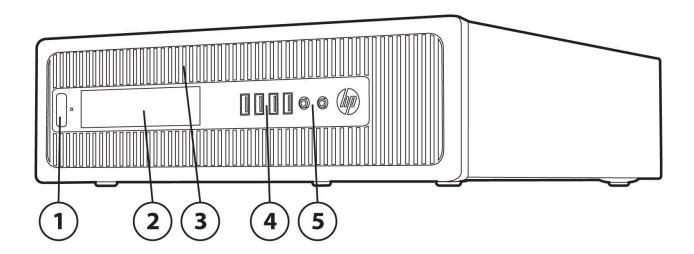
Rear I/O

- (2) USB 3.0 ports; (4) USB 2.0 ports
- 11.00 (
 - (1) VGA video port; (2) DisplayPort with multi-stream video ports
 - (1) RJ-45 network connector
 - 3.5mm audio in/out jacks
 - PS/2 keyboard and mouse ports

VESA

Support for VESA 100 mounting system on top and bottom of PC chassis

HP EliteDesk 800 G1 Small Form Factor Business PC



- 1. Power button and PC status LED
- 2. 3.5" external drive bay; used for installing a Media Card Reader or 2nd data storage drive
- 3. Slim drive bay supporting an optical disk drive (located behind removable bezel)
- 4. (2) USB 3.0 ports, (2) USB 2.0 ports
- 5. 3.5mm headphone output and microphone jack

Not Shown

Slots (2) PCI Express x16 graphics connectors; one wired as a x4

(2) PCI Express x1 accessory connectors

Bays (1) 2.5" internal storage drive bay

(1) 3.5" internal storage drive bay

Rear I/O (2) USB 3.0 ports; (4) USB 2.0 ports

(1) VGA video port; (2) DisplayPort with multi-stream video ports

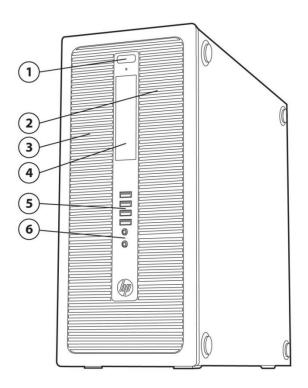
(1) RJ-45 network connector

(1) RS-232 serial port

3.5mm audio in/out jacks

PS/2 keyboard and mouse ports

HP EliteDesk 800 G1 Tower Business PC



- 1. Power button and PC status LED
- 2. Slim drive bay supporting an optical disk drive (located behind removable bezel)
- 3. 5.25" half height external drive bay (located behind removable bezel)
- 4. 3.5" external drive bay; used for installing a Media Card Reader
- 5. (2) USB 3.0 ports, (2) USB 2.0 ports
- 6. 3.5mm headphone output and microphone jack

Not Shown

Slots (2) PCI Express x16 graphics connectors; one wired as a x4

(2) PCI Express x1 accessory connectors

(1) PCI accessory connector (optional)

Bays (1) 2.5" internal storage drive bay

(2) 3.5" internal storage drive bays

Rear (2) USB 3.0 ports; (4) USB 2.0 ports

I/O (1) VGA video port; (2) DisplayPort with multi-stream video ports

(1) RJ-45 network connector

(1) RS-232 serial port

3.5mm audio in/out jacks

PS/2 keyboard and mouse ports

Overview

At A Glance

- Choice of four chassis form factors: Desktop Mini, Ultra-slim Desktop, Small Form Factor and Tower
- PC chassis and all internal components and modules are manufactured with low halogen content
- HP developed and engineered UEFI BIOS supporting security, manageability and software image stability
- Intel® Q87 chipset supporting Intel 4th generation Core processors, featuring integrated Intel HD Graphics and Intel® vPro™ Technology (available with select processors)
- Intel® Ethernet Connection I217L GbE LOM integrated network connection
- DDR3 Synchronous Dynamic Random Access Memory (SDRAM)
- Multi-independent monitor support via VGA and dual digital DisplayPort video interfaces with multi-stream
- DTS Studio Sound audio management software
- Standard and high efficiency energy saving power supply options
- SFF and TWR models can be configured with multiple data drives in a RAID array
- Optional Intel Smart Response Technology disk cache modules
- ENERGY STAR® qualified and certified EPEAT® Gold models
- Guaranteed lengthy purchase lifecycles and image stability



Standard Features and Configurable Components

OPERATING SYSTEMS

Preinstalled When Purchased

Windows 8.1 Pro (64-bit)*

Windows 8.1 (64-bit)*

Windows 7 Ultimate (32-bit)**

Windows 7 Ultimate (64-bit)**

Windows 7 Professional (32-bit)**

Windows 7 Professional (64-bit)**

Windows 7 Professional (32-bit) (available through downgrade rights from Windows 8.1 Pro)***

Windows 7 Professional (64-bit) (available through downgrade rights from Windows 8.1 Pro)***

Windows 7 Home Premium (32-bit)**

Windows 7 Home Premium (64-bit)**

FreeDOS 2.0

Novell SUSE Linux Enterprise Desktop 11

*Not all features are available in all editions of Windows 8.1. Systems may require upgraded and/or separately purchased hardware, drivers and/or software to take full advantage of Windows 8.1 functionality. See microsoft.com.

**Not all features are available in all editions of Windows 7. This system may require upgraded and/or separately purchased hardware to take full advantage of Windows 7 functionality. See microsoft.com/windows/windows-7/ for details.

***This system is preinstalled with Windows 7 Pro software and also comes with a license and media for Windows 8.1 Pro software. You may only use one version of the Windows software at a time. Switching between versions will require you to uninstall one version and install the other version. You must back up all data (files, photos, etc.) before uninstalling and installing operating systems to avoid loss of your data.

CHIPSET

	<u>DM</u>	<u>USDT</u>	SFF/TW
Intel® 087 Express	X	X	Х

PROCESSOR

Intel® 4th Generation Core™ i7 Processors	<u>DM</u>	<u>USDT</u>	SFF/TWR
Intel® Core™ i7-4765T Processor	X		
Up to 3.0 GHz Max. Turbo Frequency (2.0 GHz base frequency)			

8 MB cache, 4 cores, 8 threads

Intel HD Graphics 4600

Supports DDR3 memory up to 1600 MT/s data rate

Supports Intel® vPro™ Technology and Intel® Stable Image Platform Program (SIPP)

Intel® Core™ i7-4770 Processor

Up to 3.9 GHz Max. Turbo Frequency (3.4 GHz base frequency)

8 MB cache, 4 cores, 8 threads

Intel HD Graphics 4600

Supports DDR3 memory up to 1600 MT/s data rate

Supports Intel® vPro[™] Technology and Intel® Stable Image Platform Program (SIPP)

Intel® Core™ i7-4770S Processor

Up to 3.9 GHz Max. Turbo Frequency (3.1 GHz base frequency)

8 MB cache, 4 cores, 8 threads

Intel HD Graphics 4600

Supports DDR3 memory up to 1600 MT/s data rate



X

X

Standard Features and Configurable Components

Supports Intel® vPro™ Technology and Intel® Stable Image Platform Program (SIPP)

Intel® 4th Generation Core™ i5 Processors Intel® Core™ i5-4570 Processor Up to 3.6 GHz Max. Turbo Frequency (3.2 GHz base frequency) 6 MB cache, 4 cores, 4 threads Intel HD Graphics 4600 Supports DDR3 memory up to 1600 MT/s data rate Supports Intel® vPro™ Technology and Intel® Stable Image Platform Program (SIPP)	<u>DM</u>	<u>USDT</u>	<u>SFF/TWR</u> X
Intel® Core™ i5-4570S Processor Up to 3.6 GHz Max. Turbo Frequency (2.9 GHz base frequency) 6 MB cache, 4 cores, 4 threads Intel HD Graphics 4600 Supports DDR3 memory up to 1600 MT/s data rate Supports Intel® vPro™ Technology and Intel® Stable Image Platform Program (SIPP)		х	
Intel® Core™ i5-4570T Processor Up to 3.6 GHz Max. Turbo Frequency (2.9 GHz base frequency) 4 MB cache, 4 cores, 4 threads Intel HD Graphics 4600 Supports DDR3 memory up to 1600 MT/s data rate Supports Intel® vPro™ Technology and Intel® Stable Image Platform Program (SIPP)	X		
Intel® Core™ i5-4670 Processor Up to 3.8 GHz Max. Turbo Frequency (3.4 GHz base frequency) 6 MB cache, 4 cores, 4 threads Intel HD Graphics 4600 Supports DDR3 memory up to 1600 MT/s data rate Supports Intel® vPro™ Technology and Intel® Stable Image Platform Program (SIPP)			Х
Intel® Core™ i5-4670S Processor Up to 3.8 GHz Max. Turbo Frequency (3.1 GHz base frequency) 6 MB cache, 4 cores, 4 threads Intel HD Graphics 4600 Supports DDR3 memory up to 1600 MT/s data rate Supports Intel® vPro™ Technology and Intel® Stable Image Platform Program (SIPP)		х	



Standard Features and Configurable Components

Intel® 4th Generation Core™ i3 Processors Intel® Core™ i3-4130 Processor	<u>DM</u>	<u>USDT</u> X	SFF/TWR X
3.4 GHz base frequency		•	
3 MB cache, 2 cores, 4 threads			
Intel HD Graphics 4400 Supports DDR3 memory up to 1600 MT/s data rate			
Supports DDRS memory up to 1000 M1/3 data rate			
Intel® Core™ i3-4130T Processor	x		
2.9 GHz base frequency			
3 MB cache, 2 cores, 4 threads			
Intel HD Graphics 4400			
Supports DDR3 memory up to 1600 MT/s data rate			
Intel® Core™ i3-4330 Processor		X	X
3.5 GHz base frequency			
4 MB cache, 2 cores, 4 threads			
Intel HD Graphics 4600			
Supports DDR3 memory up to 1600 MT/s data rate			
Intel® Core™ i3-4330T Processor	x		
3.0 GHz base frequency			
4 MB cache, 2 cores, 4 threads			
Intel HD Graphics 4600			
Supports DDR3 memory up to 1600 MT/s data rate			
Intel® Core™ i3-4340 Processor		х	X
3.6 GHz base frequency			
4 MB cache, 2 cores, 4 threads			
Intel HD Graphics 4600			
Supports DDR3 memory up to 1600 MT/s data rate			
Intel® 4th Generation Pentium™ Processors	DM	USDT	SFF/TWR
Intel® Pentium G3220 Processor		X	×
3.0 GHz base frequency			
3 MB cache, 2 cores, 2 threads			
Intel HD Graphics			
Supports DDR3 memory up to 1333 MT/s data rate			
Intel® Pentium G3220T Processor	X		
2.6 GHz base frequency			
3 MB cache, 2 cores, 2 threads			
Intel HD Graphics			
Supports DDR3 memory up to 1333 MT/s data rate			
Intel® Pentium G3420 Processor		x	X
3.2 GHz base frequency			
3 MB cache, 2 cores, 2 threads			
Intel HD Graphics Supports DDR3 memory up to 1600 MT/s data rate			
באטע באטע אוויייטין ען נט ויסטט איז איז udta rate			
Intel® Pentium™ G3420T Processor	X		



X

X

X

QuickSpecs

Standard Features and Configurable Components

2.7 GHz base frequency 3 MB cache, 2 cores, 2 threads Intel HD Graphics Supports DDR3 memory up to 1600 MT/s data rate

Intel® Pentium G3430 Processor 3.3 GHz base frequency 3 MB cache, 2 cores, 2 threads Intel HD Graphics Supports DDR3 memory up to 1600 MT/s data rate

GRAPHICS

System Integrated Graphics	<u>DM</u>	<u>USDT</u>	SFF/TWR
Intel HD Graphics on all models (integrated on processor)	X	X	X
Ontional Discrete Granhics Solutions	<u>DM</u>	<u>USDT</u>	SFF/TWR

AMD Radeon HD 7650A (MXM)

NOTE: When this MXM graphics card is installed in the USDT all three monitor ports are active. The discrete ATI graphics will operate the top DisplayPort while the Intel integrated graphics will operate the bottom Multi-Stream DisplayPort and the VGA output. AMD Radeon HD 8350 (1GB) PCIe x16

X AMD Radeon HD 8490 (1GB) PCIe x 16 X NVIDIA NVS 310 (512 MB) PCIe x16 X NVIDIA NVS 315 (1GB) PCIe x 16 X NVIDIA GeForce GT630 (2 GB) FH PCIe x16 TWR only

Adapters and Cables	<u>DM</u>	<u>USDT</u>	SFF/TWR
HP DMS-59 to Dual DisplayPort Cable			X
HP DMS-59 to Dual DVI Cable			X
HP DMS-59 to Dual VGA Cable			X
HP DisplayPort to DisplayPort Cable	X	X	X
HP DisplayPort to DVI-D Adapter	X	X	X
HP DisplayPort to HDMI Adapter	X	X	X
HP DisplayPort to VGA Adapter	X	X	X
HP Serial Port Adapter			X
HP Parallel Port Adapter			X

STORAGE

Hard Disk Drives (HDD)	<u>DM</u>	<u>USDT</u>	SFF/TWR
320 GB 7200 rpm HDD		X	
500 GB 7200 rpm HDD	X	X	X
500 GB 7200 rpm SED HDD	X	X	X
500 GB 10K rpm HDD			X
1 TB 7200 rpm HDD			X



Standard Features and Configurable Components

1 TB 10K rpm HDD			X
2 TB 7200 rpm HDD			X
Solid State Hybrid Drives (SSHD)	<u>DM</u>	<u>USDT</u>	SFF/TWR
500 GB SSHD (8 GB cache)	X	X	X
1 TB SSHD (8 GB cache)	X	X	X
Solid State Drives (SSD) & Self-encrypting Solid State Drives (SED)	<u>DM</u>	<u>USDT</u>	SFF/TWR
120 GB Opal SED	X	X	X
128 GB SSD		X	X
128 GB Opal SED	X	X	X
128 GB M.2 PCIe SSD	X		
160 GB SSD		X	X
180 GB Opal SED	X	X	X
256 GB SED		X	X
256 GB Opal SED	X	X	X
Optical Disc Drives	<u>DM</u>	<u>USDT</u>	SFF/TWR
Slim DVD-ROM		X	X
Slim BDXL Blu-ray Writer		X	X
Slim SuperMulti DVD Writer		X	X
Removable			
HP Slim Removable SATA HDD Frame/Carrier		X	X

MEMORY

Form Factor	Туре	Maximum	# of Slots
Desktop Mini	DDR3 non-ECC Up to 1600 MT/s	16 GB	2 SODIMM
Ultra-slim Desktop	DDR3 non-ECC Up to 1600 MT/s	16 GB	2 SODIMM
Small Form Factor	DDR3 non-ECC Up to 1600 MT/s	32 GB	4 DIMM
Tower	DDR3 non-ECC Up to 1600 MT/s	32 GB	4 DIMM

NOTE: For systems configured with more than 3 GB of memory and a 32-bit operating system, all memory may not be available due to system resource requirements. Addressing memory above 4 GB requires a 64-bit operating system.

Memory modules support data transfer rates up to 1600 MT/s; actual data rate is determined by the system's configured processor. See processor specifications for supported memory data rate.

PERFORMANCE

Intel® Smart Response Technology Disk Cache Modules	<u>DM</u>	<u>USDT</u>	SFF/TWR
32GB 2.5" Solid State Disk Cache			X
32GB mSATA Solid State Disk Cache		X	



Standard Features and Configurable Components

NETWORKING/COMMUNICATIONS

Ethernet (RJ-45)	<u>DM</u>	<u>USDT</u>	SFF/TWR
Intel I217LM Gigabit Network Connection (standard)	X	X	X
Intel Ethernet I210-T1 PCIe x1 Gb Network Interface Card (optional)			X
Wireless			
Intel Centrino Advanced-N 6205 802.11 a/b/g/n PCI Express x1 Wireless Network Connection (optional)			X
Intel Wireless-N 7260 802.11 a/b/g/n PCIe — Clink Card (optional)			X
Intel Centrino Advanced-N 6205 802.11 a/b/g/n PCI Express Mini Card Wireless Network Connection (optional)		X	
Intel Wireless-N 7260 802.11 a/b/g/n Mini PCIe NIC Card (optional)		X	
Intel Wireless-N 7260 802.11 M.2 a/b/g/n NIC Card (optional)	X		

NOTE: Either the integrated network connection or the Intel Centrino wireless NIC is required to support Intel vPro Technology features.

Audio/Multimedia	<u>DM</u>	<u>USDT</u>	SFF/TWR
HD audio with Realtek ALC221 codec (all ports are stereo)	X	X	X
DTS Studio Sound audio management technology	X	X	X
Microphone* and headphone front ports (3.5mm)	X	X	X
Line-out and Line-In rear Ports* (3.5mm)	Line out only	X	X
Multi-streaming capable*	X	X	X
Internal speaker (standard)	X	X	X

^{*} The front microphone port is re-taskable as a Line-in, Microphone-in or Headphone-out port. Rear audio input ports are retaskable as a Line-in or Microphone-in port. External speakers must be powered externally. Multi-streaming can be enabled in the Realtek control panel to allow independent audio streams to be sent to/from the front and rear jacks. This allows for different audio applications to use separate audio ports on the system. For example, the front jacks could be used with a headset for a communications application while the rear jacks are being used with external speakers and a multimedia application.

KEYBOARDS AND POINTING DEVICES

Keyboard	<u>DM</u>	<u>USDT</u>	SFF/TWR
HP PS/2 Keyboard		X	X
HP USB Keyboard	X	X	X
USB Smart Card (CCID) Keyboard	X	X	X
HP USB and PS/2 Washable Keyboard	X	X	X
HP Wireless Keyboard and Mouse Combo*	X	X	X
*Keyboard contains 25% post-consumer recycled plastic material.			
Mice	<u>DM</u>	<u>USDT</u>	SFF/TWR
HP PS/2 Mouse		X	X
HP USB Mouse	X	X	X



Standard Features and Configurable Components

HP USB 1000dpi Laser Mouse	X	X	X
HP USB and PS/2 Washable Mouse	X	X	X

HP BIOS

Key features of the HP BIOS include:

- Deployment and manageability HP BIOS provides several technologies that help integrate the HP EliteDesk 800 G1
 Business PC into the enterprise, such as PXE, remote configuration, remote control, and F10 Setup support for 12
 languages.
- Select models feature either Intel Standard Manageability or Intel Core vPro Processor Technology.
- Stability HP BIOS supports the HP stable product roadmap by releasing only critical BIOS changes to the factory and advanced change notification.
- UEFI specification 2.1
- Computrace agent For tracking and tracing services, available in select countries, separate software and purchase of a subscription is required.
- Thermal and power management The HP BIOS provides and enables thermal and power management technologies so component temperatures are managed for high reliability and to assist in operating the HP Business Desktop computer in any enterprise environment.
- Acoustic performance Industry leading acoustic emissions across the range of operating conditions.
- Serviceability HP BIOS provides diagnostic and detailed service information.
- Upgrades and recovery HP BIOS provides numerous ways to upgrade HP Business Desktop computers, including BIOS updates from within DOS (DOSFlash), BIOS updates from within Windows (HPQFlash), HP Client Manager, and fail-safe recovery. In addition, the HP Business Desktop BIOS Utilities tool enables replicated BIOS setup throughout the Enterprise; it is available from within the BIOS software and from the support website.
- HP BIOS uses PKI signing of the BIOS for trusted BIOS upgrades and recovery.

Additional HP BIOS Features

- Power-On password Helps prevent an unauthorized user from powering on the system.
- Administrator password Also known as the setup password, this helps prevent unauthorized changes to the system configuration. If the administrator password is not known, the BIOS version cannot be changed and changes cannot be made to BIOS settings using F10 setup or under the OS.
- Advanced Configuration and Power Interface (ACPI) Represents a significant innovation in power and configuration
 management, allowing operating systems and applications to manage power based on activity and usage. HP Elite
 models use ACPI to provide power conservation features.

S5 Max Power Savings setting supports EU Lot6 requirement and allows the computer to power down below 1W is S5 (when turned off). When S5 Max Power Savings feature is enabled power to slots is turned off along with WOL functionality.

SECURITY

	<u>USDT/DM</u>	SFF/TWR
Trusted Platform Module (TPM) 1.2	X	X
SATA port disablement (via BIOS)	X	X
Drive lock	X	X
RAID configurations		X
Intel® Identify Protection Technology (IPT) ¹	X	X
Serial, parallel, USB enable/disable (via BIOS)		X
Optional USB Port Disable at factory (user configurable via BIOS)	X	X
Removable media write/boot control	X	X
Power-On password (via BIOS)	X	X



Standard Features and Configurable Components

X X Setup password (via BIOS) TWR only HP Chassis (1 bay) Security Kit Solenoid Hood Lock / Sensor **USDT** only X Support for chassis padlocks and cable lock devices X X

ENVIRONMENTAL & REGULATORY

ENERGY STAR® qualified models available

EPEAT® registered where applicable/supported. See epeat.net for registration status by country.

Low halogen (chassis, all internal components and modules)

TAA compliant

PORTS

I/O Ports - Standard

	<u>DM</u>	<u>USDT</u>	<u>SFF/TWR</u>
USB 2.0	N/A	2 (front); 4 (rear)	2 (front); 4 (rear)
USB 3.0	2 (front) with one featuring Fast Charge capability; 4 (rear)	2 (front); 2 (rear)	2 (front); 2 (rear)
Serial (RS-232)	N/A	N/A	1
PS/2	N/A	1 keyboard (purple) 1 mouse (green)	1 keyboard (purple) 1 mouse (green)
Video	1 ea. VGA 2 ea. DisplayPort with multi-stream	1 ea. VGA 2 ea. DisplayPort with multi-stream	1 ea. VGA 2 ea. DisplayPort with multi-stream

NOTE: When configured with an Intel Celeron, Pentium or 4th generation Intel Core i3 CPU only two of the available video output ports are active

	Front: headphone/mic	Front: headphone/mic	Front: headphone/mic
Audio	Rear: line in/out	Rear: line in/out	Rear: line in/out
	3.5mm diameter	3.5mm diameter	3.5mm diameter
Network Interface	RJ-45	RJ-45	RJ-45

I/O Ports - Optional

	<u>DM</u>	<u>usdt</u>	SFF/TWR
2nd Serial (RS-232)	N/A	N/A	1
Parallel	N/A	N/A	1
SLOTS			

	<u>DM</u>	<u>USDT</u>	<u>SFF</u>	<u>TWR</u>
PCI Express Mini Card	N/A	1	N/A	N/A
MXM Graphics	N/A	1	N/A	N/A
mSATA	N/A	1	N/A	N/A
M.2	1 ea. M.2-2230 (for WLAN) 1 ea. M.2-2280 (for storage)	N/A	N/A	N/A
PCI Express x1 (v2.0)	N/A	N/A	2 ea. 2.5" low profile	2 ea. 4.2" full height



¹Models configured with Intel Core processors have the ability to utilize advanced security protection for online transactions. IPT, used in conjunction with participating web sites, provides double identity authentication by adding a hardware component in addition to the usual user name and password. IPT is initialized through an HP Client Security module

Standard Features and Configurable Components

			6.6" length 10W max. power	6.6" length 10W max. power
PCI Express x16 (v2.0) (wired as a x4)	N/A	N/A	1 ea. 2.5" low profile 6.6" length 35W max. power	1 ea. 4.2" full height 6.6" length 35W max. power
PCI Express x16 (v3.0)	N/A	N/A	1 ea. 2.5" low profile 6.6" length 35W max. power	1 ea. 4.2" full height 6.6" length 75W max. power
Optional PCI (v2.3)	N/A	N/A	N/A	1 ea. 4.2" full height 6.6" length

NOTE: The TWR can support a single graphics card up to 75W. When configured with dual graphics cards support is limited to 35W for each.

BAYS

	<u>DM</u>	<u>USDT</u>	<u>SFF</u>	<u>TWR</u>
3.5" Media Card Reader	N/A	N/A	1 ea.	1 ea.
5.25" Half Height ODD	N/A	N/A	N/A	1 ea.
Slim ODD	N/A	1 ea.	1 ea.	1 ea.
Secure Digital (SD) Reader	N/A	1 ea.	N/A	N/A
2.5" internal storage drive	1 ea.	1 ea.	1 ea.	1 ea.
3.5" internal storage drive	N/A	N/A	1 ea.	2 ea.

SERVICE AND SUPPORT

On-site Warranty 1: Three-year (3-3-3) limited warranty delivers three years of on-site, next business day 2 service for parts and labor and includes free telephone support 3 24 x 7. Three-year onsite and labor are not available in all countries. Service offers terms up to 5 years by choosing a Care Pack. To choose the right level of service for your HP product, visit HP Care Pack Central: hp.com/go/cpc

NOTE 1: Terms and conditions may vary by country. Certain restrictions and exclusions apply. Other warranty variations may be offered in your region.

NOTE 2: On-site service may be provided pursuant to a service contract between HP and an authorized HP third-party provider, and is not available in certain countries. Global service response times are based on commercially reasonable best effort and may vary by country.

NOTE 3: Technical telephone support applies only to HP-configured and third-party HP qualified hardware and software. Toll-free calling and 24 x 7 support may not be available in some countries.

OPERATING SYSTEMS



Standard Features and Configurable Components

Preinstalled Windows 8.1 Pro (64-bit)*

Windows 8 .1 (64-bit)*
Windows 7 Ultimate (32-bit)**
Windows 7 Ultimate (64-bit)**
Windows 7 Professional (32-bit)**
Windows 7 Professional (64-bit)**

Windows 7 Professional (32-bit) (available through downgrade rights from Windows 8.1 Pro)*** Windows 7 Professional (64-bit) (available through downgrade rights from Windows 8.1 Pro)***

Windows 7 Home Premium (32-bit)**
Windows 7 Home Premium (64-bit)**

FreeDOS 2.0

Novell SUSE Linux Enterprise Desktop 11

For all Preinstalled operating systems HP provides Microsoft WHQL certified (where applicable) drivers on <u>hp.com</u> at the time of product announcement.

Web Support Windows 7 Enterprise (32-bit or 64-bit)

Windows 8 (64-bit)
Windows 8 Pro (64-bit)*
Windows 8 Enterprise (64-bit)**

For all Supported operating systems HP performs testing of the OS, and makes available all HP value add software (OS dependent). Certified drivers are made available on hp.com within 30 days of product announcement.

Certified Novell SUSE Linux Enterprise Desktop 11¹

Red Hat Enterprise Linux 641

For all Certified operating systems HP will submit hardware to the operating system vendor for testing and certification. All drivers would be obtained from the operating system vendor, not supplied by HP. Certification will be posted by the operating system vendor.

Test & Document Windows® Vista Enterprise (32-bit or 64-bit)

Windows® Vista Professional (32-bit or 64-bit)

For all Test & Document operating systems HP will perform functional testing of the operating system on the HP business PC platform. Any issues found will be documented in an Engineering Advisory and/or Service Advisory and posted to <a href="https://documented.nc.nlm

*Not all features are available in all editions of Windows 8.1. Systems may require upgraded and/or separately purchased hardware, drivers and/or software to take full advantage of Windows 8.1 functionality. See microsoft.com.

**Not all features are available in all editions of Windows 7. This system may require upgraded and/or separately purchased hardware to take full advantage of Windows 7 functionality. See microsoft.com/windows/windows-7/ for details.

***This system is preinstalled with Windows® 7 Pro software and also comes with a license and media for Windows 8.1 Pro software. You may only use one version of the Windows software at a time. Switching between versions will require you to uninstall one version and install the other version. You must back up all data (files, photos, etc.) before uninstalling and installing operating systems to avoid loss of your data.

¹The following features are not supported by Novell SUSE Linux Enterprise Desktop:

- Intel Gigabit CT Desktop NIC
- Broadcom NetXtreme Gigabit Ethernet Plus
- HP Media Card Reader
- HP Client Security
- HP Blu-ray Writer playback of commercial movies
- DisplayPort video interface
- HP 2nd serial port adapter



Standard Features and Configurable Components

Power Management features

Systems configured with Linux do not qualify for ENERGY STAR®

The following features are not supported by Red Hat Enterprise Linux 64:

- TPM v1.2 embedded Security Chip
- Intel Gigabit CT Desktop NIC
- HP Wireless 802.11b/g/n NIC
- HP Media Card Reader
- HP Blu-ray Writer
- HP 2nd serial port Adapter
- HP USB Smart Card (CCID) Keyboard
- Power Management features

Systems configured with Linux do not qualify for ENERGY STAR®

SOFTWARE COMPONENTS AND APPLICATIONS WITH WINDOWS

Included	Windows 7	Windows 8.1
Security	Computrace (status tracing) ¹ Device Access Manager Drive Encryption ⁴ File Sanitizer (Activated via Wizard) Disk Sanitizer (external version) ² Microsoft Security Essentials HP Client Security	Computrace (status tracing) ¹ Device Access Manager Drive Encryption ⁴ File Sanitizer (Activated via Wizard) Disk Sanitizer (external version) ² Microsoft Defender Secure Erase HP Client Security
MultiMedia	Cyberlink Power DVD, BD Cyberlink Power2Go (Secure Burn)	Cyberlink Power DVD, BD Cyberlink Power2Go (Secure Burn)
Communication		HP Wireless Hotspot
HP Value Add	HP ePrint Driver ³ HP PageLift HP Support Assistant HP Recovery Disk Creator	HP ePrint Driver ³ HP PageLift HP Recovery Manager HP Support Assistant HP QuickStart
3 rd Party	Adobe Flash Player Bing Search for Internet Explorer 10 Box PDF Complete, Corporate Edition Skype	Bing Search PDF Complete, Corporate Edition Skype
Microsoft Products	Buy Office	Buy Office

¹ Computrace agent is shipped turned off, and must be activated by customers when they purchase a subscription. Subscriptions can be purchased for terms ranging from one to five years. Service is limited, check with Absolute for availability outside the U.S.

³ Requires an Internet connection to HP web-enabled printer and HP ePrint account registration (for a list of eligible printers, supported documents and image types and other HP ePrint details, see hp.com/qo/eprintcenter).Requires optional broadband module. Broadband use requires separately purchased service contract. Check with service provider for coverage



² Available via download

Standard Features and Configurable Components

and availability in your area. Separately purchased data plans or usage fees may apply. Print times and connection speeds may vary

⁴ Drive Encryption is planned to be available in October 2013. Requires Windows. Data is protected prior to Drive Encryption login. Turning the PC off or into hibernate logs out of Drive Encryption and prevents data access.



Technical Specifications – Core vPro Processors

INTEL 4th GENERATION CORE vPRO PROCESSORS

All HP EliteDesk 800 G1 Business PC models featuring this technology include processors that are part of the Intel 2013 Stable Image Platform Program (SIPP) designed to ensure the stability promise inherent in the value proposition of the HP EliteDesk 800 G1 Business PC, thus making these models the most stable, secure, and manageable platforms available to enterprises today.

Intel® Advanced Management Technology (AMT) v9.0 – An advanced set of remote management features and functionality which provides network administrators the latest and most effective tools to remotely discover, heal, and protect networked client systems regardless of the system's health or power state. AMT 9.0 includes the following advanced management functions:

- Power Management (on, off, reset)
- Hardware Inventory (includes BIOS and firmware revisions
- Hardware Alerting
- Agent Presence
- System Defense Filters
- SOL/IDER
- Cisco NAC/SDN Support
- ME Wake-on-LAN
- DASH 1.1 compliance
- IPv6 Support
- Fast Call for Help a client inside or outside the firewall may initiate a call for help via BIOS screen, periodic connections, or alert triggered connection
- Remote Scheduled Maintenance pre-schedule when the PC connects to the IT or service provider console for maintenance. Remote PCs can get required patches, be inventoried, etc by connecting to their IT console or Service Provider when it's convenient.
- Remote Alerts automatically alert IT or service provider if issues arise
- Access Monitor Provides oversight into Intel® AMT actions to support security requirements
- PC Alarm Clock
- Microsoft NAP Support
- Host Base set-up and configuration
- Management Engine (ME) firmware roll back
- Wireless AMT functionality on Desktop (WoDT)
- Enhanced KVM resolution



Technical Specifications - Graphics

Intel HD Graphics					
VGA Controller	Integrated				
DisplayPort		Multimode capable; supports HDCP, Display Port Audio (2 streams), HBR2 link rates and Multi-Stream Technology for a maximum of 3 displays (including the integrated panel)			
Bus Type	N/A				
RAMDAC	N/A				
Memory	system memory The amount system memory installed, BIC pre-allocated for graphics use at boot time by the BIOS for P playback of protected video c	Intel graphics do not have dedicated memory but utilizes some of the computer's system memory The amount of memory used for graphics depending on the amount of system memory installed, BIOS settings, operating system, and system load. 32 MB is pre-allocated for graphics use at system boot time. Additional memory can be allocated at boot time by the BIOS for PAVP (Protected Audio Video Playback) support for playback of protected video content. Additional memory is allocated for graphics as needed using Intel's Dynamic Video Memory Technology (DVMT), to provide an optimal balance between graphics and system memory use.			
	Microsoft Windows	5 7	Windows 8.1		
Maximum Graphics Memory	Up to 1.7GB		Up to 1.8GB		
		Note: the actual amount of maximum graphics memory can be less than the amounts listed above depending upon your computer's configuration.			
Maximum Color Depth	32 bits/pixel	32 bits/pixel			
Graphics/Video API Support	 The Processor Graph core enabling substa Up to 16 EU support. Next Generation Inte video playback and e experience Encode/tran Playback of Superior ima DirectX Video Acceler Full AVC/VC Advanced Scheduler Windows 7, Windows DirectX 11.1 OpenGL 4.0 Open CL 1.2 	 Next Generation Intel Clear Video Technology HD Support is a collection of video playback and enhancement features that improve the end user's viewing experience Encode/transcode HD content Playback of high definition content including Blu-ray Disc Superior image quality with sharper, more colorful images DirectX Video Acceleration (DXVA) support for accelerating video processing Full AVC/VC1/MPEG2 HW Decode Advanced Scheduler 2.0, 1.0 Windows 7, Windows 8, Linux OS Support DirectX 11.1 OpenGL 4.0 			
Note: other resolutions may be	Supported Display Resolutions available but are not recommended		Rates not have been tested and qualified by HP		
Resol		a ac ancy may i	Refresh Rates		
800x	600		60 Hz		
1024	x768	60 Hz			
1152		60 Hz			
1200%00			COLL		



1280x600

60 Hz

Technical Specifications - Graphics

1280x720	60 Hz
1280x800	60 Hz
1280x960	60 Hz
1280x1024	60 Hz
1360x768	60 Hz
1366x768	60 Hz
1400x1050	60 Hz
1440x900	60 Hz
1600x900	60 Hz
1600x1200*	60 Hz
1680x1050	60 Hz
1920x1080	60 Hz
1920x1200*	60 Hz
1920x1440*	60 Hz
2560x1440*	60 Hz
2560x1600*	60 Hz
* Only supported on displays connected to the external DisplayPort connector.	

AMD Radeon HD 7650A Graphics Card		
Form Factor	MXM 3.0	
Graphics Controller	AMD Radeon HD 7650A	
Core Clock	600MHz	
Memory Clock	800MHz	
Memory	2GB, DDR3, 128-bit wide	
Bus Type	мхм	
Max. Power	35W	
Power Source Support	12V and 19V	
3D API Support	DX11, SMS	
HDCP Support	Yes	
Display Max. Resolution	Digital 2560 x 1600 Analog 2048 x 1536	
Supported Graphics APIs	DX11, OpenGL, full 1080p BD (H264) playback in hardware, Multi-Stream DisplayPort support	
Note : other resolutions ma	Supported Display Resolutions and Refresh Rates y be available but are not recommended as they may not have been tested and qualified by HP	

Refresh Rates

Technical Specifications - Graphics

000 v		CO II-	
800 x 600 1024 x 768		60 Hz 60 Hz	
1024 x 768 1280 x 720		60 Hz	
1280 x 768 1280 x 1024		60 Hz	
		60 Hz	
1360 x		60 Hz	
1440 x		60 Hz	
1600 x		60 Hz	
1680 x		60 Hz	
1920 x	1080	60 Hz	
NVIDIA NVS 310 Graphic	s Card		
Introduction	The NVIDIA® NVS™ 310 Graphics Card is a PCI Express low profile form factor graphics add-in card targeted as an active low cost graphics solution for the corporate business and enterprise markets. The NVIDIA® NVS 310 graphics card is an ideal solution for customers requiring a small form factor graphics add-in card for either standard or small form factor PC designs.		
Performance and Features	The NVIDIA® NVS 310 Graphics Card offers 512 MB of ultrafast DDR3 memory and is capable of supporting up to 2 displays. DisplayPort connector supports multimode technology to support connection to DVI-D, VGA and HDMI monitors with optional adapters in kits NR078AA, FH973AT, BP937AA, AS615AA.		
	For a DisplayPort to DisplayPort connections use the optional DisplayPort Cable Kit VN567AA.		
Form Factor	Low Profile: 2.713 × 6.15 in		
Graphics Controller	NVIDIA® NVS 310		
Memory Clock	875MHz		
Memory Size	512 MB DDR3	512 MB DDR3	
Memory Bandwidth	14 GB/s		
Max. Power	19.5W		
Display Max. Resolution	Up to 2560 x 1600 (digital display) per display		
Display Output	Up to 2 displays in the following configurations		
	DisplayPort output:	 Drives two DisplayPort enabled digital display at resolutions up to 2560 × 1600 at 60 Hz with reduced blanking, when connected natively using the 2 DisplayPort connectors on the NVS 310 graphics card Supports 2 monitors up to resolution of 1920 × 1200 at 60 Hz with reduced blanking using DisplayPort Multi-Stream topology technology. 	



Technical Specifications - Graphics

DVI-D output:	 Drives two digital display at resolutions up to 1920 × 1200 at 60 Hz with reduced blanking using DisplayPort to DVI-D single-link cable adaptors Drives two digital display at resolutions up to 2560× 1600 at 60 Hz with reduced blanking using DisplayPort to DVI-D dual-link cable adaptors
HDMI output:	 NVS 310 is capable of driving two high definition (HD) panels up to resolutions of 1920 × 1080P at 60 Hz using DisplayPort to HDMI cable adaptors
VGA display output:	 Drives two analog display at resolutions up to 1920 × 1200 at 60 Hz using DisplayPort to VGA cable adaptors

Supported Display Resolutions and Refresh Rates

Resolution		Maximum Refresh Rates (Hz) by Connection			
	DisplayPort to VGA	DisplayPort to DVI-D	DisplayPort to HDMI	DisplayPort	
640 x 480	85	60	60	60	
800 x 600	85	60	60	60	
1024 x 768	85	60	60	60	
1280 x 720	85	60	60	60	
1280 x 1024	85	60	60	60	
1440 x 900	75	60	60	60	
1600 x 1200	60	60	60	60	
1680 x 1050	60	60	60	60	
1920 x 1080	60-R	60-R	60	60	
1920 x 1200	60-R	60-R		60	
1920 x 1440				60	
2048 x 1536				60	
2560 x 1600				60	

Technical Specifications - Graphics

Introduction		
	The NVIDIA GeForce GT630 DP (2GB) PCIe x16 Card Graphics Card provides a full height, PCI Express x16 graphics add-in card solution based on the NVIDIA Kepler Architecture GPU. The card is designed to support three display connections through its DVII, and two DisplayPort connectors. An ideal solution for desktop PC customers seeking enhanced 2D and advanced 3D graphics performance, the NVIDIA GeForce GT630 DP (2GB) PCIe x16 Cards are an excellent choice for business users who want run multiple displays from a single graphics board. Engage in Web conferencing or video or photo editing, while improving your everyday business PC experience with better graphics and excellent visual display quality.	
Performance and Features	The NVIDIA GeForce GT630 DP (2GB) PCIe x16 Cards deliver superior PCI Express (PCIe) Gen 3 features including:	
	 Unprecedented flexibility for new applications and enhanced performance Support for NVIDIA surround technology Run multiple displays from a single graphics card Full 16 lane PCIe Generation 3 bus support with peak bandwidth support Wireless Display ready for future support 	
Form Factor	PCIe x16 Card	
Graphics Controller	NVIDIA Kepler Architecture GPU	
Core Clock	875 MHz	
Memory Clock	891 MHz	
Memory Size	2 GB DDR3 128 bit	
Memory Bandwidth	28.5 GB/s	
Display Max. Resolution	2560 x 1600 digital, 2048 x 1536 analog	
Display Support	Integrated 400 MHz RAMDAC	

Supported Display Resolutions and Refresh Rates

Resolution	Maximum Refresh Rates (Hz)	
	Analog Connection	Digital Connection
640 x 480	85	60
800 x 600	85	60
1024 x 768	85	60
1280 x 720	85	60
1280 x 1024	85	60
1440 x 900	75	60
1600 x 1200	85	60



Technical Specifications - Graphics

1680 x 1050	75	60
1920 x 1080	85	60-R
1920 x 1200	85	60-R
1920 x 1440	85	60
2048 x 1536	75	60
2560 x 1600	N/A	60

NVIDIA NVS 315 1GB PC	le x 16 Graphics Card	
Introduction	Get efficient dual-display graphics performance in a PCI Express low-profile graphics card with the NVIDIA NVS 315 PCIe x16 1 GB Graphics Card, an ideal desktop graphics solution for professional business and commercial applications.	
Performance and Features	The NVIDIA® NVS 315 Graphics Card offers 1 GB of ultrafast DDR3 memory and is capable of supporting up to 2 displays.	
	DisplayPort connector supports multimode technology to support connection to DVI-D, VGA and HDMI monitors with optional adapters in kits NR078AA, FH973AT, BP937AA, AS615AA.	
	For a DisplayPort to DisplayPort connections use the optional DisplayPort Cable Kit VN567AA.	
Form Factor	Low Profile: 2.713 × 6.15 in	
Graphics Controller	NVIDIA® NVS 315	
Memory Clock	875MHz	
Memory Size	512 MB DDR3	
Memory Bandwidth	14 GB/s	
Connectors	DMS-59 , with support for dual VGA, dual DVI or dual Display Port with the appropriate adapter cable	
Display Max. Resolution	Up to 2048 x 1536 VGA; 1920 x 1200 DVI; 2560 x 1600 DisplayPort	
Display Output	Up to 2 displays in the following configurations	
	 Dual DVI: Drives two DVI displays using optional HP DMS59 DVI Dual-head Connector Cable DL139A Dual DisplayPort: Drives two DisplayPort using optional HP DMS-59 to Dual DisplayPort kit XP688AA 	

Supported Display Resolutions and Refresh Rates



Technical Specifications - Graphics

Resolution	Maximum Refresh Ra	ites (Hz) by Connection
	Analog Connection	Digital Connection
640 x 480	85	60
720 x 480	85	60
720 x 576	85	60
800 x 600	85	60
1024 x 768	85	60
1280 x 720	85	60
1280 x 768	85	60
1280 x 1024	85	60
1440 x 900	75	60
1600 x 1024	85	60
1600 x 1200	85	60
1680 x 1050	75	60
1920 x 1080	85	60-R
1920 x 1200	85	60-R
1920 x 1440	85	N/A
2048 x 1536	75	N/A
2560 x 1440	N/A	60*
2560 x 1600	N/A	60*
		* Display Port Only

AMD Radeon HD 8350 1GB PCie x16 DH Graphics Card		
Introduction	Get stable 2D and advanced 3D graphics performance from the AMD Radeon HD 8350 1 GB PCIe x16 DH Graphics Card, a low profile, PCI Express x16 graphics add-in card based on the AMD Radeon HD 8350 GPU, great for Web conferencing or video and photo editing.	
Form Factor	PCie x16	
Graphics Controller	AMD Radeon HD 8350	
Core Clock	GPU engine operates at 523 MHz	
Memory	1GB, DDR3, SDRAM	
Memory Clock	875 MHz	
HDCP Support	Yes	
Display Max. Resolution	Digital 1920 x 1200 Analog 2048 x 1536	



Technical Specifications - Graphics

Supported Display Resolutions and Refresh Rates

	Analog Connection	Digital Connection
640 x 480	85	60
720 x 480	85	60
720 x 576	85	60
800 x 600	85	60
1024 x 768	85	60
1280 x 720	85	60
1280 x 768	85	60
1280 x 1024	85	60
1440 x 900	75	75
1600 x 1024	85	60
1600 x 1200	85	60
680 x 1050	75	75-R
920 x 1080	85	60-R
1920 x 1200	85	60-R
1920 x 1440	85	N/A
2048 x 1536	75	N/A
2560 x 1440	N/A	N/A
2560 x 1600	N/A	N/A

AMD Radeon HD 8490 1GB PCie x16 Graphics Card		
Introduction	Get impressive graphics and high resolution dual-display performance in a low profile, PCI Express x16 graphics add-in card based on the AMD Radeon HD 8490 Graphics Processor. Improve your everyday PC, Web conferencing, and video or photo editing.	
Form Factor	PCie x16	
Graphics Controller	AMD Radeon HD 8490	
Core Clock	GPU engine operates at 875 MHz	
Memory	1GB, DDR3, SDRAM	
Memory Clock	900 MHz	
HDCP Support	Yes	
Display Max. Resolution	Digital 2560 x 1600 Analog 2048 x 1536	



Technical Specifications - Graphics

Supported Display Resolutions and Refresh Rates

Analog Connection		Digital Connection	
300 x 200	85	60	
320 x 240	85	60	
100 x 300	85	60	
540 x 480	85	60	
20 x 480	85	60	
20 x 576	85	60	
800 x 600	85	60	
024 x 768	85	60	
280 x 720	85	60	
280 x 768	85 60		
30 x 1024	85		
440 x 900	75	75	
500 x 900	85	60	
00 x 1024	85	60	
00 x 1200	85 60		
80 x 1050	75	75-R	
20 x 1080	85 60-R		
20 x 1200	85 60-R		
20 x 1440	85 N/A		
48 x 1536	75 N/A		
660 x 1440	N/A	60	
560 x 1600	N/A	60	



Technical Specifications – Hard Disk and Solid State Storage

Introduction:

HP Serial Advanced Technology Attachment (SATA) Hard Drives maximize the performance of HP Business PCs by providing the technologies to meet your increasing storage demands with high-capacity drives offering superior reliability and performance.

SATA provides faster data transfer speeds, better system cooling airflow, more bandwidth, more headroom for speed increases in future generations and better data integrity. A next-generation technology, the SATA interface connects hard drives to the PC platform enabling easy aggregation of multiple hard drives into a single PC. This offers you the additional benefits of dedicated bandwidth, the ability to more easily identify device failures and scalability. The HP EliteDesk 800 G1 Series Business PC supports the latest SATA 6.0Gb/s specification.

HP Drive Lock

HP Serial ATA Hard Drives offer enhanced security via a new Drive Lock. When enabled, this ATA security feature set prevents software access to user data on the drive until one or two user-defined passwords are provided.

SMART IV Technology

Self-Monitoring Analysis and Reporting Technology (SMART) hard drive technology allows hard drives to monitor their own health and to raise flags if imminent failures are predicted. If the drive determines that a failure is imminent, the SMART hard drive technology enables the intelligent manageability or management software to generate a fault alert. While the current versions of SMART hard drives do a good job monitoring the data on the hard drive media, the ever increasing emphasis on reliability and quality has promoted HP to implement SMART IV technology which constantly checks that the data flow from host interface to media and media to host interface is not compromised. This is accomplished by inserting a 2 byte parity code into every 512 byte block in the data path of the hard drive's Cache RAM. This unique parity checking performed by HP's SMART IV technology hard drives, allows for more complete error detection coverage encompassing the entire data path between the host and the hard drive.

Smart IV is also known as IOEDC: I/O Error Detection Code.

Native Command Queuing

NCQ or Native Command Queuing is a SATA protocol extension that allows the hard drive to have several write or read commands outstanding at the same time. In contrast, normal non-queued operation requires each command to be completed before the next command is issued by the host system. Queuing allows the drive to complete the commands in the order that allows for best overall throughput. It also involves an advanced method of transferring data to or from the host, called First Party Direct Memory Access (FPDMA), which allows the hard drive and the host controller to manage the data transfers for multiple outstanding commands, without involving the host processor. NCQ can contribute to better performance but the results are dependent on many factors, including the access patterns of the various applications and operating system functions that are initiating drive accesses. Enabling NCQ features in the hard drive requires AHCI support from the host system BIOS, controller, and driver. AHCI support is typically implemented in RAID configurations.

Note: GB = 1 billion bytes. Actual available capacity is less.

Redundant Array of Independent Drives (RAID)

Flexible implementation:

- DriveLock is supported while in RAID mode. Users can manage the DriveLock password from within F10 Setup. Locked drives will be displayed as such in the RAID option ROM interface.
- Hard drive information can be viewed within F10 Setup while in RAID mode. Previously, the hard drives will not appear in Drive Configuration when switching to RAID mode.
- DPS Self-Test can be executed on physical hard drives while in RAID mode.



Technical Specifications – Hard Disk and Solid State Storage

The RAID Setup Utility (accessed through CTRL-I) can be protected by the F10 Setup password.

NOTE:

RAID 1 is the only RAID configuration offered via factory configurations. The pre-configured systems:

- Are only available on the SFF and TWR form factors. The USDT and DM form factors do not support RAID as they do not allow for multiple common storage drives.
- Are complete RAID systems and have both drives installed. If the TWR is configured with three hard disk drives, the third
 drive is would be un-partitioned and not part of the RAID array
- Have the necessary Option ROM configuration.
- Are pre-loaded and pre-installed with all required Intel software.
- Include a preinstalled operating system that is mirrored mode out of the box.

HP 1TB 10K rpm SATA 6.0Gb/s 3.5" Hard Disk Drive			
Unformatted Capacity	1 TB		
Rotational Speed	10,000 rpm		
Interface	Serial ATA (6.0 Gb/s)		
Synchronous Transfer Rate (Maximum)	Up to 600 MB/s	Up to 600 MB/s	
Buffer Size	64 MB		
Cache	Adaptive		
C. 1 /	Single Track:	1.2 ms	
Seek Time (typical reads, includes controller overhead,	Average:	3.6 ms	
including Settling)	including settling) Full-Stroke: 9.0 ms		
Height (nominal)	0.6 in/1.53 mm	0.6 in/1.53 mm	
Interdal (conscional)	Media diameter: 2.5 in/63.6 mm		
Width (nominal)	Physical size: 2.75 in/69.9 mm		
Operating Temperature	41° to 131° F (5° to 55° C)		

HP 500 GB 10K rpm SATA 6.0Gb/s 3.5" Hard Disk Drive		
Unformatted Capacity	ormatted Capacity 500 GB	
Rotational Speed	10,000 rpm	



Interface	Serial ATA (6.0 Gb/s)		
Synchronous Transfer Rate (Maximum)	Up to 600 MB/s		
Buffer Size	64 MB	64 MB	
Cache	Adaptive		
Cook Thurs (Austral woods	Single Track:	1.2 ms	
Seek Time (typical reads, includes controller overhead, including cottling)	Average:	3.6 ms	
including settling)	Full-Stroke:	9.0 ms	
Height (nominal)	0.6 in/1.53 mm		
Milds (nominal)	Media diameter: 2.5 in/63.6 mm		
Width (nominal)	Physical size: 2.75 in/69.9 mm		
Operating Temperature	41° to 131° F (5° to 55° C)		

HP 320-GB 7.2K SATA 6.0Gb/s 2.5" Hard Disk Drive		
Capacity	320,072,933,376 byte	25
Rotational Speed	7,200 rpm	
Interface	Serial ATA 2.0 (6.0 Gb)	/s)
Buffer Size	16 MB	
Logical Blocks	488,397,168	
Saala Tima (Amaina) maada	Single Track:	2.0 ms
Seek Time (typical reads, includes controller overhead, including settling)	Average:	12 ms
including Settling)	Full-Stroke:	22 ms
Height (nominal)	0.374 in/9.5 mm	
Width (nominal)	Media diameter: 2.5 in/63.5 mm	
Width (nominal)	Physical size: 2.75 in/70 mm	
Operating Temperature	41° to 131° F (5° to 55° C)	



HP 500-GB 7200 RPM SATA 2.5" Self-Encrypting (SED) Hard Disk Drive		
Capacity	500,107,862,016 bytes	
Rotational Speed	7,200 rpm	
Drive Type	Self-Encrypting Drive (S	EED) with SATA interface
Interface	SATA Interface conform	ing to Serial ATA International Organization: Serial ATA Revision 2.6
Segmented Buffer with write cache	32768 KB - A portion of buffer capacity used for firmware	
Number of Sectors	976,773,168	
Seek Time (typical reads)	Single Track:	1.0 ms
	Average:	13 ms
	Full-Stroke:	25 ms
Media Diameter	2.5 in/63.5 mm	
Height	0.267 in/6.8 mm, ±0.2mm	
Width	2.75 in/69.85 mm, ±0.25mm	
Length	3.945 in/100.2 mm, ±0.25mm	
Weight	3.35 oz/95 g (max)	
Operating Temperature	32° to 140° F (0° to 60° C)	

HP 500-GB 7.2K SATA 6.0Gb/s 2.5" Hard Disk Drive			
Capacity	500,107,862,016 by	500,107,862,016 bytes	
Rotational Speed	7,200 rpm	7,200 rpm	
Interface	Serial ATA 2.0 (6.0 Gb/s)		
Buffer Size	16 MB		
Logical Blocks	976,773,168		
Cash Time (horizolare)	Single Track:	2.0 ms	
Seek Time (typical reads, includes controller overhead, including settling)	Average:	12 ms	
	Full-Stroke:	25 ms	



Height (nominal)	0.374 in/9.5 mm	
Width (nominal)	Media diameter: 2.5 in/63.5 mm	
	Physical size: 2.75 in/70 mm	
Operating Temperature	41° to 131° F (5° to 55° C)	

HP 1-TB SATA 6G 2.5" 8GB Solid State Hybrid Drive (SSHD)			
Formatted Capacity	1 TB		
Spindle Speed	5,400 rpm +/- 0.2%		
Drive Type	Solid State Hybrid Drive	(SSHD) technology with NAND Flash	
Interface	Serial ATA (SATA)		
Cache Buffer	64 MB		
NAND Flash Commercial Multilevel Cell (cMLC)	8 GB		
Number of Sectors	976,773,168		
	Single Track: 2.0 ms		
Seek Time (typical reads)	Average: 12 ms		
Height	0.374 +/008 in (9.5 +/- 0.2 mm)		
Width	2.750 +/- 0.010 in (69.85 +/- 0.25 mm)		
Length	3.951 +0.008 / -0.010 in (100.35 +0.20 / -0.25 mm)		
Weight	0.254 lb/115 g (max)		
Operating Temperature	32° to 140° F (0° to 60° C)		

HP 500 GB SATA 6G 2.5" 8GB Solid State Hybrid Drive (SSHD)		
Formatted Capacity 500 GB		
Spindle Speed	5,400 rpm +/- 0.2%	
Drive Type	Solid State Hybrid Drive (SSHD) technology with NAND Flash	
Interface	Serial ATA (SATA)	



Cache Buffer	64 MB	
NAND Flash Commercial Multilevel Cell (cMLC)	8 GB	
Number of Sectors	976,773,168	
	Single Track: 2.0 ms	
Seek Time (typical reads)	Average: 12 ms	
Height	0.268 +/008 in (6.8 +/- 0.2 mm)	
Width	2.750 +/- 0.010 in (69.85 +/- 0.25 mm)	
Length	3.951 +0.008 / -0.010 in (100.35 +0.20 / -0.25 mm)	
Weight	0.209 lb/95 g (max)	
Operating Temperature	32° to 140° F (0° to 60° C)	

HP 500-GB 7.2K rpm SATA 6.0Gb/s 3.5" Hard Disk Drive		
Capacity	500,107,862,016 bytes	
Rotational Speed	7,200 rpm	
Interface	Serial ATA 3.0 (6.0 Gb/s)	
Buffer Size	16 MB	
Logical Blocks	976,773,168	
	Single Track:	2.0 ms
Seek Time (typical reads, includes controller overhead,	Average:	11 ms
including settling)	Full-Stroke:	21 ms
Height (nominal)	1 in/2.54 cm	
Width (nominal)	Media diameter: 3.5 in/8.89 cm	
wiuth (Hollinal)	Physical size: 4 in/10.2 cm	
Operating Temperature	41° to 131° F (5° to 55° C)	



Unformatted Capacity	120 GB	
Architecture	Multi Level Cell (MLC) NAND Flash with wear leveling 10 channel controller	
Interface	Serial ATA 2.0 (3.0 Gb/s)	
Dimensions (W x H x D)	2.74 x 0.37 x 4 in (6.98 x 0.95 x 10.2 cm)	
Weight	0.18 lb (80 g)	
	Sustained Sequential Read:	Up to 250 MB/s
	Sustained Sequential Write:	Up to 70 MB/s
Bandwidth Performance	Random Read:	Up to 35K IOPs
	Random Write:	Up to 6.6K IOPs
Latency	Read:	65-ms
	Write:	85-ms
Power	DC power requirement:	5 VDC 5%-100 mV ripple p-p
	Total power consumption:	0.15W (active); 0.075W (idle)
Useful Drive Life	35TB written, up to 20GB/day for 5 years	
	Operating Temperature:	32° to 158° F (0° to 70° C)
Environmental (all conditions, non-condensing)	Relative Humidity:	5% to 95%
	Maximum Wet Bulb Temperature (operating):	84° F (29° C)
	Shock:	1,500 G/0.5-ms

^{*} For solid state disk drives, GB means 1 billion bytes. 128GB is the unformatted capacity of this drive before a portion of the drive is reserved for flash management features. Actual capacity will vary by content

^{**} The product achieves a mean time between failure (MTBF) based on population statistics not relevant to individual units.

HP 128 GB Solid State Drive	
Unformatted Capacity	128 GB*
Architecture	Multi Level Cell (MLC) NAND
Interface	SATA 6 GB/sec



Dimensions (W x H x D)	2.75 x 0.276 x 3.96 in (6.985 x 0.7 x 10.05 cm)	
Weight	0.16 lb (73 g)	
Bandwidth Performance	Sustained Sequential Read:	Up to 450 MB/ss
	Sustained Sequential Write:	Up to 260 MB/s
	Random Read (4KB):	up to 46K IOPs
	Random Write (4KB):	up to 56K IOPs
Latency	Read:	55ms (TYP)
	Write:	55ms (TYP)
Power	DC power requirement:	Min 4.5 V; Max 5.5 V
	Total power consumption:	160 mW (Active) ; <85 mW; (Idle)
Useful Drive Life	1.2 million device hours**	
Environmental (all conditions, non-condensing)	Operating Temperature:	32° to 158° F (0° to 70° C)
	Relative Humidity (operating):	5% to 95%
	Shock:	1,500 G/1.0 msec
Regulations	UL, CSA, EN 60950-2000, CISPR Pub 22 Class B, CNS 13438, AS/NZS	
negutations	CISPR 22:2002 Class B, Korea KCC, CE Mark	

^{*} For solid state disk drives, GB means 1 billion bytes. 128GB is the unformatted capacity of this drive before a portion of the drive is reserved for flash management features. Actual capacity will vary by content

^{**} The product achieves a mean time between failure (MTBF) based on population statistics not relevant to individual units.

HP 160 GB Solid State Drive			
Unformatted Capacity	160 GB*		
Architecture	Multi Level Cell (MLC) NAND	Multi Level Cell (MLC) NAND	
Interface	SATA 3 GB/sec		
Dimensions (W x H x D)	2.74 x 0.37 x 4 in (6.98 x 0.95 x 10.2 cm)		
Weight	0.18 lb (80 g)		
	Sustained Sequential Read:	Up to 250 MB/s	
Bandwidth Performance	Sustained Sequential Write:	Up to 70 MB/s	
	Random Read (4KB):	up to 35K IOPs	



	Random Write (4KB):	up to 6.6K IOPs
Latency	Read:	65 ms
	Write:	85 ms
	DC power requirement:	5 VDC 5%-100 mV ripple p-p
	Total power consumption:	0.15 Watt (Active); 0.075 Watt (Idle)
Useful Drive Life	35TB written, up to 20GB/day for 5 years **	
	Operating Temperature:	32° to 158° F (0° to 70° C)
Environmental (all conditions, non-condensing)	Relative Humidity (operating):	5% to 95%
	Shock:	1,500 G/0.5 msec
Regulations	UL, CSA, EN 60950-2000, CISPR Pub 22 Class B, CNS 13438, AS/NZS CISPR 22:2002 Class B, Korea KCC, CE Mark	

^{*} For solid state disk drives, GB means 1 billion bytes. 128GB is the unformatted capacity of this drive before a portion of the drive is reserved for flash management features. Actual capacity will vary by content

^{**} The product achieves a mean time between failure (MTBF) based on population statistics not relevant to individual units.

HP 256 GB SATA 2.5" Self-Encrypting (SED) Solid State Drive		
Unformatted Capacity	256,186,209,271 bytes	
Architecture	Self-Encrypting (SED) Solid State Drive with 25nm MLC NAND Flash and SATA interface	
Interface	Serial ATA 2.0 (3.0 Gb/s)	
NAND Flash	25nm MLC NAND Flash	
Height	.275 in/7mm	
Width	2.75 in/69.85 mm	
Length	3.95 in/100.5 mm	
Weight	0.161 lb (73 g)	
	Sustained Sequential 128k Read:	Up to 450 MB/s
Bandwidth Performance	Sustained Sequential 128k Write:	Up to 260 MB/s
	Random 4k Read:	Up to 46K IOPs
	Random 4k Write:	Up to 56K IOPs
Latency	Read:	55 µs



Technical Specifications – Hard Disk and Solid State Storage

	Write:	55 µs
Power	SATA power consumption:	160 mW (active average); <85 mW (idle average)
Useful Drive Life	72TB written, up to 40GB/day for 5 years	
	Operating Temperature:	32° to 158° F (0° to 70° C)
Environmental (all conditions, non-condensing)	Relative Humidity:	5% to 95%
	Shock:	1,500 G/1 ms

HP 500-GB 7.2K rpm SATA 6.0Gb/s 3.5" Hard Disk Drive		
Capacity	500,107,862,016 byte	5
Rotational Speed	7,200 rpm	
Interface	Serial ATA 3.0 (6.0 Gb/s	5)
Buffer Size	16 MB	
Logical Blocks	976,773,168	
	Single Track:	2.0 ms
Seek Time (typical reads, includes controller overhead, including settling)	Average:	11 ms
including setting/	Full-Stroke:	21 ms
Height (nominal)	1 in/2.54 cm	
Width (nominal)	Media diameter: 3.5 in/8.89 cm	
width (Hollinat)	Physical size: 4 in/10.2 cm	
Operating Temperature	41° to 131° F (5° to 55° C)	

HP 1-TB 7.2K rpm SATA 6.0Gb/s 3.5" Hard Disk Drive		
Capacity	1,000,204,886,016 bytes	
Rotational Speed	7,200 rpm	
Interface	Serial ATA 3.0 (6.0 Gb/s)	
Buffer Size	32 MB	



Technical Specifications – Hard Disk and Solid State Storage

Logical Blocks	1,953,525,168	
	Single Track:	2.0 ms
Seek Time (typical reads, includes controller overhead, including settling)	Average:	11 ms
including settling)	Full-Stroke:	21 ms
Height (nominal)	1 in/2.54 cm	
Milds (accessed)	Media diameter: 3.5 in/8.89 cm Physical size: 4 in/10.2 cm	
Width (nominal)		
Operating Temperature	41° to 131° F (5° to 55° C)	

HP 2-TB 7.2K rpm SATA 6.0Gb/s 3.5" Hard Disk Drive		
Unformatted Capacity	2 TB	
Rotational Speed	7,200 rpm	
Interface	SATA 6Gb/s NCQ	
Cache, Multisegmented (MB)	64 MB	
Seek Time (augrage)	Read <8.5 ms Write <9.5 ms	
Seek Time (average)		
Height	1.028 in/26.11 mm	
Width	4.0 in/101.6 mm	
Depth	5.787 in/146.99 mm	
Weight	1.38 lb/626 g	
Operating Temperature	32° to 140° F (0° to 60° C)	



HP Slim SuperMulti DV	D Writer Drive		
Height	12.7mm height		
Orientation	Either horizontal or vertical		
Interface type	SATA/ATAPI		
Disc recording capacity	Up to 8.5 GB DL or 4.7 GB sta	ndard	
Dimensions (W x H x D)	5.04 x 0.5 x 5.0 in (128 x 12.	7 x 127 mm) without bezel	
Weight (max)	0.42 lb (190 g)		
	DVD-RAM	Up to 5X	
	DVD-R DL	Up to 6X	
	DVD+R	Up to 8X	
	DVD+RW	Up to 8X	
Write speeds	DVD+R DL	Up to 6X	
	DVD-R	Up to 8X	
	DVD-RW	Up to 6X	
	CD-R	Up to 24X	
	CD-RW	Up to 24X	
	DVD-RAM	Up to 5X	
	DVD-RW, DVD+RW	Up to 8X	
	DVD-R DL, DVD+R DL	Up to 8X	
Read speeds	DVD+R, DVD-R	Up to 8X	
	DVD-ROM DL, DVD-ROM	Up to 8X	
	CD-ROM, CD-R	Up to 24X	
	CD-RW	Up to 24X	
Access time	Random	DVD-ROM: 170 ms (typical), CD-ROM: 170 ms (typical)	
(typical reads, including	Full Stroke	DVD-ROM: 320 ms (typical), CD-ROM: 320 ms (typical)	
settling)	Stop Time	6 seconds (typical)	
	Source	Slimline SATA DC power receptacle	
Power	DC Power Requirement	5 VDC ± 5%-100 mV ripple p-p	
	DC Current	5 VDC (< 1000 mA typical, 1600 mA maximum)	
	Temperature	41° to 122° F (5° to 50° C)	
Environmental conditions	Relative Humidity	10% to 80%	
(operating - non-condensing)	Maximum Wet Bulb Temperature	84° F (29° C)	



HP Slim Blu-ray BDX	(L Drive		
Height	12.7mm height		
Orientation	Either horizontal or vertical		
nterface type	SATA/ATAPI		
Disc recording capacity	Up to 128 GB QL, 100 GB TL, 5	O GB DL or 25 GB standard SL	
Dimensions (W x H x D)	5.04 x 0.5 x 5.0 in (128 x 12.7	x 127 mm) without bezel	
Veight (max)	Up to 0.37 lb (170 g) without b	oezel	
		Triple-layer	Quadruple-layer
	BD-R	Up to 4X	Up to 4X
	BD-RE	Up to 2X	Not supported
		Single-layer	Double-layer
	BD-R	Up to 6X	Up to 6X
	BD-RE	Up to 2X	Up to 2X
	DVD-R	Up to 8X	Up to 6X
	DVD-RW	Up to 6X	Not supported
	DVD+R	Up to 8X	Up to 6X
lvita anada	DVD+RW	Up to 8X	Not supported
Write speeds	DVD-RAM	Up to 5X	
	CD-R	Up to 24X	
	CD-RW	Up to 24X	
		Triple-layer	Quadruple-layer
	BD-R	Up to 4X	Up to 4X
	BD-RE	Up to 4X	Not supported
		Single-layer	Double-layer
	BD-ROM	Up to 6X	Up to 6X
	BD-R	Up to 6X	Up to 6X
Read speeds	BD-RE	Up to 6X	Up to 6X
	DVD-ROM	Up to 8X	Up to 8X
	DVD-R	Up to 8X	Up to 8X
	DVD-RW	Up to 8X	
	DVD+R	Up to 8X	Up to 8X
	DVD+RW	Up to 8X	
	BDMV (AACS Compliant Disc)	Up to 6X/2X (Read/Play)	



	DVD-RAM	Up to 5X	
	DVD-Video (CSS Compliant Disc)	Up to 8X/4X (Read/Play)	
	CD-R/RW/ROM	Up to24X	
	CD-DA(DAE)	Up to 20X/10X (Read/Play)	
Access time	Random	BD-ROM: 205 ms (typical), DVD-ROM: 185 ms (typical), CD-ROM: 165 ms (typical)	
(typical reads, including settling)	Full Stroke	BD-ROM: 350 ms (typical), DVD-ROM: 345 ms (typical), CD-ROM: 340 ms (typical)	
	Source	Slimline SATA DC power receptacle	
Power	DC Power Requirement	5 VDC ± 5%-100 mV ripple p-p	
	DC Current	5 VDC -1200 mA typical, 2000 mA maximum	
	Temperature	41° to 122° F (5° to 50° C)	
Environmental conditions	Relative Humidity	10% to 80%	
(operating - non-condensing)	Maximum Wet Bulb Temperature	84° F (29° C)	

HP Slim DVD-ROM Drive		
Height	12.7mm	
Orientation	Either horizontal or vertical	
Interface type	SATA/ATAPI	
Dimensions (W x H x D)	5.04 x 0.5 x 5.0 in (128 x 12.7 x	127 mm) without bezel
Weight (max)	Up to 0.37 lb (170 g) without be	ezel
	DVD+R/-R/+RW/ -RW/+R DL /-R DL	Up to 8X
Read speeds	DVD-ROM	Up to 8X
	CD-ROM, CD-R	Up to 24X
	CD-RW Up to 24X	
Access time	Random	DVD-ROM: 170 ms (typical), CD-ROM: 170 ms (typical)
(typical reads, including settling)	Full Stroke	DVD-ROM: 320 ms (typical), CD-ROM: 320 ms (typical)
	Source	Slimline SATA DC power receptacle
Power	DC Power Requirement	5 VDC ± 5%-100 mV ripple p-p
	DC Current	5 VDC - <1000 mA typical, < 1600 mA maximum
Environmental (all conditions	Temperature	41° to 122° F (5° to 50° C)
non-condensing)	Relative Humidity	10% to 80%



Maximum Wet Bulb Temperature (operating)	84° F (29° C)
---	---------------



Technical Specifications – Memory

System Memory Support

The HP EliteDesk 800 G1 Business PC supports the 4th generation Intel® Core™ processor family. Based on a new PC microarchitecture, the processor is designed for a two-chip platform consisting of a processor and Platform Controller Hub (PCH). Unlike previous generations, the 4th generation Intel® Core™ processor includes an Integrated Memory Controller (IMC). The IMC supports DDR3/DDR3L protocols with two independent, 64-bit wide channels each accessing one or two DIMMs.

- Two channels of non-ECC DDR3/DDR3L unbuffered dual in-line memory modules (UDIMM) or DDR3/DDR3L unbuffered small outline dual in-line memory modules (SO-DIMM) with a maximum of two DIMMs per channel
- Single-channel and dual-channel memory organization modes
- Data burst length of eight for all memory organization modes
- Memory data transfer rates of up to 1600 MT/s; actual supported data transfer rate determined by the configured processor.
- 64-bit wide channels
- DDR3/DDR3L system memory I/O voltage of 1.5V
- · Theoretical maximum memory bandwidth of:
 - o 21.3 GB/s in dual-channel mode assuming 1333 MT/s
 - 25.6 GB/s in dual-channel mode assuming 1600 MT/s

Platform Memory Support

- The Small Form Factor (SFF) and Tower (TWR) platforms support up to four (4) industry-standard DDR3-SDRAM DIMMs.
- The Ultra-slim Desktop (USDT) and Desktop Mini (DM) support up to two (2) industry-standard DDR3-SDRAM SO-DIMMs.

CAUTION: You must shut down the computer and disconnect the power cord before adding or removing memory modules. Regardless of the power-on state, voltage is always supplied to the memory modules as long as the computer is plugged in to an active AC outlet. Adding or removing memory modules while voltage is present may cause irreparable damage to the memory modules or system board.

NOTE: For systems configured with more than 3 GB of memory and a 32-bit operating system, all memory may not be available due to system resource requirements. Addressing memory above 4 GB requires a 64-bit operating system.



Intel® I217LM GbE Netw	ork Connection (integrated)		
Connector	RJ-45	RJ-45	
System Interface	Integrated on PCA		
Controller	Intel I217LM GbE platform LAN co	onnect networking controller	
Memory	24 KB FIFO packet buffer memory	y	
Data rates supported	10/100/1000 Mbps		
IEEE Compliance	802.1P 802.1Q 802.2 802.3 802.3ab 802.3az 802.3u		
Bus architecture	PCI Express and SMBus		
Data transfer mode	PCIe-based interface for active state operation (S0 state) and SMBus for host and management traffic (Sx low power state)		
Power requirement		Requires 3.3V and 0.9V or just 3.3V with integrated regulators Power consumption 0.733 Watts	
Boot ROM support	Yes		
Network transfer mode	Full-duplex	Full-duplex	
Network transfer mode	Half-duplex (not supported for th	ne 1000BASE-T transceiver)	
	10BASE-T (half-duplex) 10 Mbps		
	10BASE-T (full-duplex) 20 Mbps		
Network transfer rate	100BASE-TX (half-duplex) 100 M	bps	
	100BASE-TX (full-duplex) 200 MI	ops	
	1000BASE-T (full-duplex) 2000 Mbps		
Environmental	Operating Temperature:	0° to 85° C	
Liivii viiiilelitat	Operating Humidity:	60% RH	
Management	WOL, auto MDI crossover, PXE, M	ulti-port teaming, RSS, Advanced cable diagnostic	
Alerting	ASF 2.0 support; AMT 9.0 support		



Connector	RJ-45	RJ-45	
System Interface	PCI Express x1		
Controller	Intel® I210 Gigabit Ethernet Cont	roller	
Memory	Integrated Dual 48K configurable	transmit receive FIFO Buffers	
Data rates supported	10/100/1000 Mbps		
IEEE Compliance	802.1P 802.1Q 802.2 802.3 802.3AB 802.3u 802.3x flow control		
Bus architecture	PCI-E 2.1		
Data path width	X1, 250 MB/s, Bi-directional inter	X1, 250 MB/s, Bi-directional interface	
Data transfer mode	Bus-master DMA	Bus-master DMA	
Hardware certifications	FCC, B, CE, TUV-c, TUVus Mark Ca	FCC, B, CE, TUV-c, TUVus Mark Canada and United States, TUV-GS Mark for European Union	
Power requirement	Aux 3.3 V, 3.0 Watts in 1000 base	e-T and 1.0 Watts in 100 Base-T	
Boot ROM support	Yes 10BASE-T (half-duplex) 10 Mbps 10BASE-T (full-duplex) 20 Mbps		
	10BASE-T (half-duplex) 10 Mbps		
	10BASE-T (full-duplex) 20 Mbps		
Network transfer rate	100BASE-TX (half-duplex) 100 M	100BASE-TX (half-duplex) 100 Mbps	
	100BASE-TX (full-duplex) 200 MI	100BASE-TX (full-duplex) 200 Mbps	
	1000BASE-T (full-duplex) 2000 Mbps (actual rate limited by PCI bus)		
	Operating Temperature:	32° to 132° F (0° to 55° C)	
Environmental	Operating Humidity:	85% at 131° F (55° C)	
Management	WOL, PXE, DMI, WFM 2.0		
	e-N 6205 Wireless Network I	utaufaaa Cauuaatiau	



Wireless LAN Standards	IEEE 802.11a/b/g/n	
	IEEE 802.11 e, 802.11i, 802.11d, 802.11h	
Interoperability	Wi-Fi certified (802.11 a/b/g/n WMM, WPA, WPA2 and WPS)	
	Tested with wireless access points from several major manufacturers	
	OS compatible with Microsoft Windows, Win7 and XP	
	Cisco Compatible Extensions Program compliant (802.11a/b/g only) with Microsoft Windows XP and Windows 7	
Frequency Band	2.4 GHz and 5 GHz	
Antenna Structure	2 transmit; 2 receive (2x2)	
Data Rates	802.11b: 1, 2, 5.5, 11 Mbps	
	802.11a/g: 6, 9, 12, 18, 24, 36, 48, 54 Mbps	
	802.11n: 66 possible data rates, ranging from 6 Mbps to 300 Mbps, depending on the combination of Bandwidth, Modulation Coding Scheme, and Guard Interval used, as defined in IEEE 802.11n specification	
Modulation	Direct Sequence Spread Spectrum DBPSK, DQPSK, CCK, OFDM, BPSK, QPSK, 16-QAM, 64-QAM	
Security	Supports 64- and 128-bit WEP, WPA, WPA2, hardware-accelerated AES (support for key sizes of 128bits), TKIP, 802.1x authentication types EAP-TLS, EAP-TTLS, PEAP, MSCHAP, PEAP-MSCHAPv2, LEAP, EAP-FAST, EAP-SIM, EAP-AKA PAP, CHAP, TLS, GTC	
	Support for Cisco Security Features (proven compatibility with Cisco Aironet infrastructure products through the Cisco Compatible Extensions Program Version 4) with Microsoft Windows XP only.	
Sub-channels	Multinational support with frequency bands and channels compliant to local regulations.	
Media Access Protocol	CSMA/CA (Collision Avoidance) with ACK	
Network Architecture Models	Ad-hoc (Peer to Peer) Infrastructure (Access Point Required) Intel® My Wifi Technology (iPAN)	
Roaming	Provide seamless roaming between like access points (same frequency band)	
Output Power (for CCK)	15 dBm	
Output Power (for OFDM; power varies by data rate)	15 dBm	
Power Consumption	Transmit: 2.3 Watts (average, with one spatial streams)	
	Receive: 1.9 Watts (average with two receive chains)	
	Idle mode: 30mW – 40mW (average)	
	Radio off: 20 mW (max)	
Power Management	ACPI compliant power management 802.11 compliant power saving mode	



Antenna Connections	3 U.FL type connectors, 50 ohm nominal impedance			
Range	802.11 a - Typical (@6 Mbps)	600 feet - Outdoor Open Area 150 feet - Indoor, Office environment		
	802.11 b - Typical (@1 Mbps)	1200 feet - Outdoor Open Area 300 feet - Indoor, Office environment		
	802.11 g - Typical (@1 Mbps)	1200 feet - Outdoor Open Area 300 feet - Indoor, Office environment		
Form Factors	USDT:	MiniPCI-Express		
	CMIT & SFF:	PCIe		
Weight	0.013 lb (4.0 g)	0.013 lb (4.0 g)		
Dimensions	1.1 x 1.2 in (26.8 x 30.0 mm)			
Operating Voltage	3.3V +/- 9%, 1.5V +/- 5%			
Temperature	Operating: 32° to 176° F (0° to 80° C) Non-operating: -40° to 176° F (-40° to 80° C)			
Humidity	Operating: Non-operating:	10% to 90% (non-condensing) 5% to 90% (non-condensing)		
	Microsoft Windows XP	Microsoft Windows Win 7		
Configuration Utility	 Microsoft Windows XP Wireless Network Connection Manager Intel PROSet for Microsoft Windows XP (required for Cisco Compatible Extensions support) 	Intel IHV extensions for Win7 available to support Cisco Compatible Extensions		



Technical Specifications - Audio

High Definition Audio		
Туре	Integrated	
HD Stereo Codec	Realtek 2-channel ALC221 codec	
Audio I/O Ports	Front microphone-In (150-K ohm Input Impedance)	
	Rear Line-In/Microphone input (150-K ohm Input Impedance, function is configurable by audio driver)	
	Rear Line-Out* (190 ohms Output Impedance, expects at least a 10-K ohm load)	
	Front Headphone-Out (0.5 Ohm Output Impedance, expects at least a 32 ohm load) Front Microphone/Headphone jack is re-task able to provide Microphone input, line-in or Headphone output to support connecting two headphones to the front of the system. When configured as a second front headphone output, both front headphone outputs are always driven with the same signal.	
	All ports are 3.5mm	
Internal Speaker Amplifier	1.5W amplifier for the internal speaker only. External speakers must be powered externally. Rear Line-in audio port is re-taskable as either Line-in or Microphone-In.	
Multi-streaming Capable	Multi-streaming can be enabled in the Realtek control panel to allow independent audio streams to be sent to/from the front and rear jacks.	
Sampling	8 kHz - 192 kHz	
Wavetable Syntheses	Yes – Uses OS soft wavetable	
Analog Audio	Yes	
# of Channels on Line-Out	Stereo (Left & Right channels)	
Internal Speaker	Yes	
External Speaker Jack	Yes	



HP USB Keyboard			
	Keys	104, 105, 106, 107, 109 layout (depending upon country)	
Physical characteristics	Dimensions (L x W x H)	18.12 x 6.47 x 0.96 in (46.03 x 16.43 x 2.44 cm)	
	Weight	2 lb (0.9 kg)	
	Operating voltage	+ 5VDC ± 5%	
	Power consumption	50-mA maximum (with three LEDs ON)	
Electrical	System interface	USB Type A plug connector	
Electricat	ESD	CE level 4, 15-kV air discharge	
	EMI - RFI	Conforms to FCC rules for a Class B computing device	
	Microsoft® PC 99 - 2001	Functionally compliant	
	Keycaps	Low-profile design	
	Switch actuation	55-g nominal peak force with tactile feedback	
	Switch life	20 million keystrokes (using Hasco modified tester)	
Mechanical	Switch type	Contamination-resistant switch membrane	
	Key-leveling mechanisms	For all double-wide and greater-length keys	
	Cable length	6 ft (1.8 m)	
	Microsoft PC 99 - 2001	Mechanically compliant	
	Acoustics	43-dBA maximum sound pressure level	
	Operating temperature	50° to 122° F (10° to 50° C)	
	Non-operating temperature	-22° to 140° F (-30° to 60° C)	
	Operating humidity	10% to 90% (non-condensing at ambient)	
Environmental	Non-operating humidity	20% to 80% (non-condensing at ambient)	
	Operating shock	40 g, six surfaces	
	Non-operating shock	80 g, six surfaces	
	Operating vibration	2-g peak acceleration	



	Non-operating vibration	4-g peak acceleration	
	Drop (out of box)	26 in (66 cm) on carpet, six-drop sequence	
	Drop (in box)	30 in (76.2 cm) on concrete, 16-drop sequence	
Approvals	UL, CSA, FCC, CE Mark, TUV, TUV GS, VCCI, BSMI, C-Tick, KC		
Ergonomic compliance	ANSI HFS 100, ISO 9241-4, and TUVGS		
Kit contents	Keyboard Installation Guide		
	Warranty Card	Safety and Comfort Guide	

HP PS/2 Keyboard			
	Keys	104, 105, 106, 107, 109 layout (depending upon country)	
Physical Characteristics	Dimensions (L x W x H)	18.22 x 6.47 x 1.1 in (46.28 x 16.43 x 2.79 cm)	
	Weight	2 lb (0.9 kg) minimum	
	Operating voltage	+ 5VDC ± 10%	
	Power consumption	50-mA maximum (with three LEDs ON)	
	System interface	PS/2 6-pin mini din connector	
	ESD	CE level 4, 15-kV air discharge	
Electrical	EMI - RFI	Conforms to FCC rules for a Class B computing device	
	Microsoft PC 99 - 2001	Functionally compliant	
	Keycaps	Low-profile design	
	Switch actuation	55-g nominal peak force with tactile feedback	
	Switch life	20 million keystrokes (using Hasco modified tester)	
	Switch type	Contamination-resistant switch membrane	
	Key-leveling mechanisms	For all double-wide and greater-length keys	
	Cable length	6 ft (1.8 m)	
	Microsoft PC 99 - 2001	Mechanically compliant	
Environmental	Acoustics	50-dBA maximum sound pressure level	



	Operating temperature	32° to 104° F (0° to 40° C)
	Non-operating temperature	-22° to 149° F (-30° to 65° C)
	Operating humidity	15% to 80% (non-condensing at ambient)
	Non-operating humidity	15% to 90% (non-condensing at ambient)
	Operating shock	N/A
	Non-operating shock	65 inch 2.9 ms, six surface; 30g 266 inch/second; 50g 266 inch/second six surface
	Operating vibration	2-g peak acceleration
	Non-operating vibration	Starting at 5 Hz, vary the frequency of vibration from 5 to 500 Hz and back to 5 Hz at a Logarithmic sweep rate of 1 octave per minute.
	Drop (out of box)	26 in (66 cm) on carpet, six-drop sequence
	Drop (in box)	29.93 in (76 cm) on concrete, 16-drop sequence
Approvals	CUL, ICES-003 Class B, FCC, CE Mark, TUV GS, VCCI, BSMI, C-Tick, KC	
Ergonomic compliance	ANSI HFS 100, ISO 9241-4, and TUVGS	

HP USB Smart Card (CCID) Keyboard			
	Protects against unauthorized access with smart card technology		
		 Delivers even greater security when combined with a HP ProtectTools smart card and the HP ProtectTools Security Software 	
	Combination of usernar	Combination of username and password or pin with a smart card or security token	
Key Benefits:	Secures online transact	ions using digital signatures and certificates	
	Conforms to industry st	andards for ease of setup and use	
	 Delivers long product life and quiet operation with high-impact materials and lubricated keys 		
	Spill drain feature		
	Keys	104, 105, 106, 107, 109 layout (depending upon country	
	Form factor	USB basic smart card keyboard	
Physical Characteristics	Colors	Carbonite/Silver	
	Dimensions (H x W x D)	18.2 x 6.3 x 1.3 in (46.3 x 16.1 x 3.3 cm)	
	Weight	2 lb (0.9 kg) minimum	

	Operating voltage	+ 5VDC ± 5%	
	Power consumption	100-mA maximum (with four LEDs ON)	
	System interface	USB Type A plug connector	
Electrical	ESD	CE level 4, 15-kV air discharge	
	EMI - RFI	Conforms to FCC rules for a Class B computing device	
	Microsoft PC 99 - 2001	Functionally compliant	
	Languages	30+ available	
	Keycaps	Standard design	
	Switch actuation	55 g nominal peak force with tactile feedback	
Mechanical	Switch life	20 million keystrokes (using Hasco modified tester)	
	Switch type	Contamination-resistant membrane	
	Key-leveling mechanisms	For all double-wide and greater-length keys	
	Cable length	6 ft (1.8 m)	
	Microsoft PC 99 - 2001	Mechanically compliant	
	Acoustics	43-dBA maximum sound pressure level	
	Operating temperature	50° to 122° F (10° to 50° C)	
	Non-operating temperature	-22° to 140° F (-30° to 60° C)	
	Operating humidity	10% to 90% (non-condensing at ambient)	
	Non-operating humidity	20% to 80% (non-condensing at ambient)	
Environmental	Operating shock	40 g, six surfaces	
	Non-operating shock	80 g, six surfaces	
	Operating vibration	2-g peak acceleration	
	Non-operating vibration	4-g peak acceleration	
	Drop (out of box)	26 in (66 cm) on carpet, six-drop sequence	
	Drop (in box)	42 in (107 cm) on concrete, 16-drop sequence	
SmartCard Function	Support	All ISO 7816 smart cards	



	Interface		Reads from and writes to all ISO7816-1, 2, 3, 4 memory and microprocessor smart cards (T=0, T=1)	
	Chipset	SCM STCII		
	Standard APIs supported	PC/SC, EMV2000, SET		
		USB Port		
	Power	Short circuit detection (preader)	Short circuit detection (protects smart card and reader)	
		Power supply compliant mA)	with IS07816 and EMV (5V, 60	
		Supports 3-V and 5-V ca	rds	
	Power consumption	100-mA maximum draw		
		From card	9600 bps to 330,000 bps	
	Communication	From computer	12 Mbps (USB transfer speed)	
	Landing mechanism	Contact device	Friction contact	
		Card insertions rating	Up to 100,000 insertion cycles	
	Interface modes	CCID protocol		
	Reader performance interface	USB connection		
		Europe	2004/108/EC	
	Electro-magnetic standards	USA	USAFCC part 15	
Approvals	CE-Mark, UL, CSA, FCC, CE Mark, TU	V, TUV GS, VCCI, BSMI, C-Tick	, MIC, EMV2000, USB-IF	
Ergonomic Compliance	ISO 9241-4, TUVGS			
Kit Contents	Keyboard, I/O Security and Docume	entation CD, warranty card		
HP USB PS/2 Washable				
	Keys	104 (US) Layout, 105 (EU) layout – depending upon country		
Physical Characteristics	Dimensions (L x W x H)	17.67x 6.62 x 1.38 in (449 x 168 x 35 mm)		
	Weight	1.7 lb (0.77 kg) minimum	1.7 lb (0.77 kg) minimum	
Electrical	Operating voltage	+ 5VDC ±5%		
Electricat	Power consumption	50-mA maximum (with thre	e LEDs ON)	



Technical Specifications - Input/Output Devices

	System interface	USB Type A plug connector		
	ESD	CE level 4, 15-kV air discharge		
	EMI - RFI	Conforms to FCC rules for a Class B computing device		
	Microsoft PC 99 - 2001	Functionally compliant		
	Keycaps	Stepped -profile design		
	Switch actuation	55-g nominal peak force with tactile feedback		
	Switch life	20 million keystrokes		
Mechanical	Switch type	Contamination-resistant switch membrane		
mechanicat	Key-leveling mechanisms	For all double-wide and greater-length keys		
	Cable length	7 ft (2.2 m)		
	Microsoft PC 99 - 2001	Mechanically compliant		
	Acoustics	43-dBA maximum sound pressure level		
	Operating temperature	50° to 122° F (10° to 50° C)		
	Non-operating temperature	4° to 149° F (-20° to 65° C)		
	Operating humidity	10% to 95% (non-condensing at ambient)		
	Non-operating humidity	0% to 95% (non-condensing at ambient)		
Environmental	Operating shock	40 g, six surfaces		
Environmentat	Non-operating shock	80 g, six surfaces		
	Operating vibration	2-g peak acceleration		
	Non-operating vibration	4-g peak acceleration		
	Drop (out of box)	26 in (66 cm) on carpet, six-drop sequence		
	Drop (in box)	42 in (107 cm) on concrete, 16-drop sequence		
Operating system support	Windows® 7, Windows Vista, Windows	Windows® 7, Windows Vista, Windows XP Professional		
Approvals	UL, cUL, FCC, CE, TUV GS, VCCI, BSMI, C-Tick, KCC, USB-IF, WHQL, EN/IEC 60601-1, IP66/NEMA4X			
Ergonomic compliance	ANSI HFS 100, ISO 9241-4, and TUVGS			

HP Wireless Keyboard and Mouse Dimensions (H x L x W) 1.09 x 18.1 x 6.47 in (27.87 x 460.3 x 164.3 mm) Keyboard Weight – Without Two AA 1.94 lb (880 g) **Alkaline Batteries** Dimensions (H x L x W) 1.46 x 4.53 x 2.47 in (37 x 115 x 62.9 mm) Mouse Weight – Without Two AA 0.15 lb (67 g) **Alkaline Batteries** Dimensions (H x L x W) 0.33x 1.79 x 0.72 in (8.4 x 45.5 x 18.4 mm) Receiver Weight 0.21 oz (5.9 g)



	Cable Length – Minimum	6 ft (1.8 m)	
	Range	32.8 ft (10 m)	
	Windows 7 Home Basic*, Windows 7 Home Premium*, Windows 7 Professional Edition 32*, Windows 7 Professional Edition 64*, Windows 7 Ultimate Edition 32*, Windows 7 Ultimate Edition 64* Windows Vista or Windows XP		
System Requirements	Available USB port for the receiver		
bystem medam ements	CD-ROM Drive		
	*This system may require upgraded and/or separately purchased hardware and/or a DVD drive to install the Windows 7 software and take full advantage of Windows 7 functionality. See microsoft.com/windows/windows-7/ for details.		
	Product Safety	UL; CSA /TUV (Europe only); CE Mark; CB Report	
	Ergonomics	ANSI; ISO (Europe only); GS Mark (Germany only)	
	EMC	FCC; CE; ACA (-tick); BSMI; KC; VCCI	
	CE Mark	EN 55022:2010; EN 55024; EN 301489-1; EN 61000	
	Design Guidelines for PCs	PC 99 – connector overmold colors; PC 2001 – full functionality	
	Telecom	All local telecom requirements and approvals for intended markets	
Approvals	USA	FCC Title 47 CFR, Par 15, Subpart C; other local requirements	
	Country Support	US, Belgium, Switzerland, Spain, Denmark, Netherlands, France, Germany, Italy, Portugal, Sweden, Norway, Finland, UK, Poland, Czech Republic, Turkey, Greece, Austria, Bulgaria, Cyprus, Estonia, Hungary, Ireland, Latvia, Lithuania, Luxemburg, Malta, Romania, Slovakia, Slovenia, Vietnam, HK, Australia, NZ, Malaysia, Singapore, Indonesia, Philippines, Thailand, Canada, China, Japan, Korea, Taiwan, India, Venezuela, Ecuador, Russia, Ukraine, Israel, Croatia, United Arab Emirates, Peru, Brazil, Chile, Argentina, Mexico, South Africa, and up to 193 countries worldwide.	
Environmental	Keyboard contains 25% post-consumer recycled plastic material.		

HP PS/2 Mouse				
Dimensions (H x L x W)	1.46 x 2.48 x 4.53 in (3.70 x 6.2)	9 x 11.50 cm)		
Weight	3.53 oz (100g; +10g/- 5 g)	3.53 oz (100g; +10g/- 5 g)		
Environmental	Operating temperature	-32° to 104°F (0° to 40° C)		
Environmental	Non-operating temperature	-4° to 140°F (-20° to 60° C)		



	Operating humidity	10% to 90% (non condensing at ambient)	
	Non-operating humidity	10% to 90% (non condensing at ambient)	
	Operating shock	40 g, 6 surfaces	
	Non-operating shock	80 g, 6 surfaces	
	Operating vibration	2 g peak acceleration	
	Non-operating vibration	4 g peak acceleration	
	Drop (out of box)	80 cm height onto asphalt tile over concrete or equivalent, 5-drop in 5 direction except the cable face	
	Operating voltage	5 VDC ± 10%	
	Drop (out of box) Operating voltage Fower consumption System consumption ESD EMI-RFI Microsoft PC99 - 2001 Resolution 80 cm height or equivalent, 5-divided to provide the provided of the equivalent, 5-divided on the equivalent on the equivalent of the equivalent on the equivalent of the equivalent on the equivalent of t	100mA	
-1	System consumption	PS/2 mini-din connector	
Electrical	ESD	CE level 4, 15 kV air discharge	
	EMI-RFI	Conforms to FCC rules for a Class B computing device	
	ESD EMI-RFI	Functionally compliant	
	Resolution	800 DPI	
	Tracking speed	10 in/s (25.4 cm/s) maximum	
	Acceleration	±15%	
	Switch actuation	65±20 gf	
Mechanical	Switch life	3,000,000 operations (using Hasco modified tester)	
	Switch type	Low force micro-switches	
	Tracking mechanism life	80 km	
	Cable length	6 ft (1.8 m)	
	Microsoft PC99 - 2001	Mechanically compliant	
Scroll wheel	Width	6 mm	
Scioli wileet	Diameter	22.5 ± 0.2 mm	



Technical Specifications - Input/Output Devices

	Maximum rotation force	50 gf-cm	
	Switch type	Light force micro-switch	
	Switch life	1 million operations	
	Mechanical life	Minimum 200,000 revolutions	
Regulatory Approvals	UL/cUL, FCC, CE Mark, TUV/GS, VCCI, KCC, BSMI, C-Tick		

HP USB Mouse			
Dimensions (H x L x W)	1.5 x 4.5 x 2.5 in (3.7 x 11.5 x 6.3 cm)		
Weight	0.22 lb (0.10 kg)		
Cable length	70.9 in (180 cm)		
System requirements	Available USB port		

HP USB 1000dpi Laser Mouse				
Dimensions (H x L x W)	1.47 x 4.53 x 2.47 in (37.3 x 114	1.47 x 4.53 x 2.47 in (37.3 x 114.97 x 62.86 mm)		
Weight	3.360 oz (102g)	3.360 oz (102g)		
Cable length	70.9 in (180 cm)	70.9 in (180 cm)		
System requirements	Available USB port	Available USB port		
	Operating Temperature	32° to 104° F (0° to 40° C)		
Environmental	Non-operating Temperature	-4° to 140° F (-20° to 60° C)		
	Operating Humidity	10% to 90% (non-condensing at ambient)		
	Resolution	1000dpi		
Mechanical	Tracking Speed	45 cm/sec		
	Cable Length	70.9 in (180 cm)		

HP USB PS/2 Washable Mouse



Dimensions (H x L x W)	1.56 x 2.44 x 4.61 in	(3.95 x 6.21 x 11.7 cm)	
Weight	4.44 oz (126 g)		
	Operating temperature	-32° to 104°F (0° to 40° C)	
	Non-operating temperature	-4° to 140°F (-20° to 60° C)	
	Operating humidity	10% to 90% (non-condensing at ambient)	
	Non-operating humidity	10% to 90% non-condensing	
Environmental	Operating shock	40 g, 6 surfaces	
	Non-operating shock	80 g, 6 surfaces	
	Operating vibration	2 g peak acceleration	
	Non-operating vibration	4 g peak acceleration	
	Drop (out of box)	80 cm height onto asphalt tile over concrete or equivalent, 5-drop in 5 direction except the cable face	
	Operating voltage	5 VDC ± 10%	
	Power consumption	100mA	
Electrical	System consumption	PS/2 mini-din connector or USB	
	ESD	CE level 2 8 kV air discharge	
	EMI-RFI	Conforms to FCC rules for a Class B computing device	
	Microsoft PC99 - 2001	Functionally compliant	
Machania	Resolution	1000 ± 20% DPI	
	Tracking speed	14 in/s (35.56 cm/s) maximum	
Mechanical	Acceleration	2 g	
	Switch actuation	70 g nominal peak force	



	Switch life	3,000,000 operations (using Hasco modified tester)
	Switch type	Low force micro-switches
	Tracking mechanism life	8.8 ft total 70 cm+ 2m extension
	Cable length	Mechanically compliant
	Microsoft PC99 - 2001	1000 ± 20% DPI
	Width	6 mm
	Diameter	1 in (25.4 mm)
Scroll wheel	Maximum rotation force	48 rats/sec
	Switch type	Light force micro-switch
	Switch life	3 million operations
	Mechanical life	Minimum 200,000 revolutions
Regulatory Approvals	FCC, CE Mark, ICES-00	03-B, IP66/NEMA4X



Technical Specifications – Power

Unit Environment and Operating Conditions

General Unit Operating Guidelines

- Keep the computer away from excessive moisture, direct moisture and the extremes of heat and cold, to ensure that unit
 is operated within the specified operating range.
- Leave a 10.2 cm (4 in) clearance on all vented sides of the computer to permit the required airflow.
- Never restrict airflow into the computer by blocking any vents or air intakes.
- Do not stack computers on top of each other or place computers so near each other that they are subject to each other's re-circulated or preheated air.
- Occasionally clean the air vents on the front, back, and any other vented side of the computer. Lint, dust and other foreign matter can block the vents and limit the airflow.
- If the computer is to be operated within a separate enclosure, intake and exhaust ventilation must be provided on the enclosure, and the same operating guidelines listed above will still apply.

Temperature Range Operating: 50° to 95° F (10° to 35° C)*
Non-operating: -22° to 140° F(-30° to 60° C)

Relative Humidity Operating: 10% to 90% (non-condensing at ambient)
Non-operating: 5% to 95% (non-condensing at ambient)

Maximum Altitude Operating: 10,000 ft (3048 m)
(unpressurized) Non-operating: 30,000 ft (9144 m)

^{*}Operating temperature is de-rated 1.0 deg C per 300 m (1000 ft) to 3000 m (10,000 ft) above sea level, no direct sustained sunlight. Maximum rate of change is 10 deg C/Hr. The upper limit may be limited by the type and number of options installed.

Power Supply	DM		USDT	SFF	TWR
Standard Efficiency	65W active PFC 87% efficient	Integrated graphics: Discrete graphics:	135W active PFC 87% efficient 180W active PFC 87% efficient	240W active PFC	320W active PFC
				240W active PFC	320W active PFC
80 PLUS Gold	N/A	N/A		87/90/87% efficient at 20/50/100% load (115V)	87/90/87% efficient at 20/50/100% load (115V)
				89/91/90% efficient at 20/50/100% load (230V)	89/92/90% efficient at 20/50/100% load (230V)
				240W active PFC	320W active PFC
80 PLUS Platinum	N/A	N/A		90/92/89% efficient at 20/50/100% load (115V)	90/92/89% efficient at 20/50/100% load (115V)
				90/93/91% efficient at 20/50/100% load (230V)	90/94/91% efficient at 20/50/100% load (230V)
Operating Voltage Range	90 - 264 VAC	90 - 264 VAC		90 - 264 VAC	90 - 264 VAC
Rated Voltage Range	100 - 240 VAC	100 - 240 VAC		100 - 240 VAC	100 - 240 VAC
Rated Line Frequency	50/60 Hz	50/60 Hz		50/60 Hz	50/60 Hz
Operating Line Frequency	47 – 63 Hz	47 – 63 Hz		47 – 63 Hz	47 – 63 Hz
Rated Input Current	N/A	N/A		4A	5.5A
Rated Input Current with Energy Efficient* Power Supply		135W: 2.4A 180W: 2.9A		4A	5.5A
Current Leakage (NFPA 99)	< 250 μΑ	< 250 μΑ		< 275 μΑ	<450=>275uA



Technical Specifications – Power

Power Supply FanN/AN/A92=>70mm variable speed92mm variable speedPower cord lengthN/AN/A6.0 ft. (1.83 m)6.0 ft. (1.83 m)

External Power Adapter

 Dimensions
 6.7 x 2.6 x 1.5 in
 N/A
 N/A

 Total Cord Length
 12 ft 8 in
 12 ft 8 in
 N/A
 N/A



Technical Specifications – Weights & Dimensions

Weights & Dimensions

(configured with 1 HDD & 1 ODD; DM configured with 1 HDD only)

	<u>DM</u>	<u>usdt</u>	<u>SFF</u>	<u>TWR</u>
Chassis (W x H x D)	6.9 x 1.3 x 7.0 in 175 x 34 x 177 mm	9.9 x 2.6 x 10 in 251 x 66 x 254 mm	13.3 x 3.95 x 14.9 in 338 x 100 x 379 mm	6.7 x 15.7 x 17.4 in 170 x 399 x 442 mm
System Volume	62.79 cu in 1.05 L	257.5 cu in 4.2 L	782.7 cu in 12.8 L	1828 cu in 30 L
System Weight*	Pending	6.8 lb 3.1 kg	16.7 lb 7.6 kg	20.5 lb 9.3 kg
Max Supported Weight (desktop orientation)	N/A	77.0 lb 35.0 kg	77.0 lb 35.0 kg	77.0 lb 35.0 kg
Tower Stand (H x W x D)	Pending	1.1 x 4.9 x 6.7 in 27 x 125 x 170 mm	1.1 x 7.0 x 7.9 in 29 x 178 x 200 mm	N/A
Packaging (H x W x D)	Pending	8.6 x 15.7 x 19.7 in 218 x 398 x 500 mm	9.0 x 19.7 x 23.4 in 229 x 500 x 594 mm	11.6 x 19.7 x 23.2 in 295 x 500 x 590 mm
Shipping Weight	Pending	14.4 lb 6.5 kg	17.9 lb 8.1 kg	28.8 lb 13.1 kg
Palletization Profile	Pending	6-units per layer 10-layer max. 60-units per pallet	4-units per layer 10-layer max. 40-units per pallet	4-units per layer 8-layer max. 32-units per pallet



Technical Specifications – Miscellaneous Features

Management Features

- Advanced Configuration and Power Management Interface (ACPI). Allows the system to wake from a low power mode.
 Controls system power consumption, making it possible to place individual cards and peripherals in a low-power or powered-off state without affecting other elements of the system.
- Intel Wired for Management support; industry wide initiative to make Intel architecture based PCs, servers and mobile computers more inherently manageable out-of-the-box and over the network
- Dual State Power Button: acts as both an on/off button and a suspend-to-sleep button

Serviceability Features

- Dual colored power LED on front of computer to indicate either normal or fault condition
- Diagnostic LED Explanation Table:
 - o Number of 1-second red LED blinks followed by a 2-second pause, then repeats:
 - 2 processor thermal protection activated
 - 3 processor not installed
 - 4 power supply failure
 - 5 -- memory error
 - 6 video error
 - 7 PCA failure (ROM detected failure prior to video)
 - 8 invalid ROM, boot block recovery mode
 - 9 system not fetching code
 - 10 system hang while loading an option ROM
- HP PC Hardware Diagnostics UEFI:
 - This utility enables hardware level testing outside the operating system on many components. The diagnostics can be invoked by pressing F2 at POST, and is available as a download from HP Support
- System/Emergency ROM
- Flash ROM
- CMOS Battery Holder for easy replacement
- Flash Recovery with Video Configuration Record Software
- 5 Aux Power LED on System PCA
- Processor ZIF Socket for easy Upgrade
- Over-Temp Warning on Screen (Requires IM Agents)
- Clear Password Jumper
- DIMM Connectors for easy Upgrade
- Clear CMOS Button
- NIC LEDs (integrated) (Green & Amber)
- Dual Color Power and HD LED To Indicate Normal Operations and Fault Conditions
- Color coordinated cables and connectors
- Tool-less Hood Removal
- Front power switch
- System memory can be upgraded without removing the system board or any internal components
- Tool-less Hard Drive, CD & Diskette Removal
- Green Pull Tabs, and Quick Release Latches for easy Identification

Additional Features

Towerable Orientation Product can be oriented as either a desktop (horizontal) or a tower (vertical)

 $Implementation \ of \ the \ industry \ standard \ ATA \ Security \ feature \ set. \ When \ enabled, \ it$

Description

prevents software access to user data on the drive until one or two user-defined

passwords are provided.

Drive Protection SystemDPS Access through F10 Setup during Boot



Drive Lock

Technical Specifications – Miscellaneous Features

A diagnostic hard drive self-test. It scans critical physical components and every sector of the hard drive for physical faults and then reports any faults to the user

Running independently of the operating system, it can be accessed through a Windows-based diagnostics utility or through the computer's setup procedure. It produces an evaluation on whether the hard drive is the source of the problem and needs to be replaced

The system expands on the Self-Monitoring, Analysis, and Reporting Technology (SMART), a continuously running systems diagnostic that alerts the user to certain types of failures

SMART Technology (Self-Monitoring, Analysis and Reporting Technology)

Allows hard drives to monitor their own health and to raise flags if imminent failures were predicted

SMART I - Drive Failure Prediction

Predicts failures before they occur. Tracks fault prediction and failure indication parameters such as re-allocated sector count, spin retry count, calibration retry count

SMART II - Off-Line Data Collection

By avoiding actual hard drive failures, SMART hard drives act as "insurance" against unplanned user downtime and potential data loss from hard drive failure

SMART III - Off-Line Read Scanning with Defect Reallocation IOEDC: I/O Error Detection Circuitry

Detects errors in Read/Write buffers on HDD cache RAM

SMART IV - End-to-End CRC for hard drives

Interface in F10 setup provides confirmation of SMART IV support.



Technical Specifications – Environmental Data

Environmental Data

Eco-Label Certifications & Declarations This product series has received or is in the process of being certified to the following approvals and may be labeled with one or more of these marks:

- US ENERGY STAR®
- IT ECO declaration
- EPEAT® Gold registered in the United States. See <u>epeat.net</u> for registration status in your country

System Configuration

The configuration used for the Energy Consumption and Declared Noise Emissions data is based on a typically configured PC featuring a hard disk drive, a high efficiency power supply, and a Microsoft Windows® operating system.

Model	Energy Consumption (typically configured)	115 VAC	230 VAC	100 VAC
DM	Normal Operation	Pending	Pending	Pending
	Sleep (ENERGY STAR® low power mode)	Pending	Pending	Pending
	Off	Pending	Pending	Pending
USDT	Normal Operation	15.16 W	15.72 W	15.08 W
	Sleep (ENERGY STAR® low power mode)	0.98 W	1.01 W	0.97 W
	Off	0.80 W	0.83 W	0.80 W
SFF	Normal Operation	22.90 W	22.78 W	23.08 W
	Sleep (ENERGY STAR® low power mode)	1.64 W	1.73 W	1.64 W
	Off	0.70 W	0.77 W	0.70 W
TOWER	Normal Operation	25.74 W	28.27 W	26.01 W
	Sleep (ENERGY STAR® low power mode)	1.66 W	1.76 W	1.65 W
	Off	0.68 W	0.78 W	0.67 W

Note: Energy efficiency data listed is for an ENERGY STAR® compliant product if offered within the model family. HP computers marked with the ENERGY STAR® Logo are compliant with the applicable U.S. Environmental Protection Agency (EPA) ENERGY STAR® specifications for computers. If a model family does not offer ENERGY STAR® compliant configurations, then energy efficiency data listed is for a typically configured PC featuring a hard disk drive, a high efficiency power supply, and a Microsoft Windows® operating system.

Model	Heat Dissipation*	115 VAC	230 VAC	100 VAC
DM	Normal Operation	Pending	Pending	Pending
	Sleep	Pending	Pending	Pending
	Off	Pending	Pending	Pending
USDT	Normal Operation Sleep	52 BTU/hr 3 BTU/hr	54 BTU/hr 3 BTU/hr	64 BTU/hr 3 BTU/hr



Technical Specifications – Environmental Data

	Off	3 BTU/hr	3 BTU/hr	3 BTU/hr
SFF	Normal Operation	78 BTU/hr	78 BTU/hr	79 BTU/hr
	Sleep	6 BTU/hr	6 BTU/hr	6 BTU/hr
	Off	2 BTU/hr	3 BTU/hr	2 BTU/hr
TOWER	Normal Operation	88 BTU/hr	97 BTU/hr	89 BTU/hr
	Sleep	6 BTU/hr	6 BTU/hr	6 BTU/hr
	Off	2 BTU/hr	3 BTU/hr	2 BTU/hr

^{*}NOTE: Heat dissipation is calculated based on the measured watts, assuming the service level is attained for one hour.

Declared Noise Emissions (in accordance with ISO 7779 and ISO 9296)		Sound Power (LWAd, bels)	Sound Pressure (LpAm, decibels)
Model	(Typically configured)		
DM	Idle	Pending	Pending
	Fixed Disk (random writes)	Pending	Pending
USDT	Idle	3.6	27
	Fixed Disk (random writes)	3.6	27
SFF	Idle	3.6	26
	Fixed Disk (random writes)	3.6	26
TOWER	Idle	3.6	25
	Fixed Disk (random writes)	3.6	26
Longevity and Upgrading	This product can be upgraded, possibly	extending its useful life by several	years.

Spare parts are available throughout the warranty period and or for up to "5" years after the end of production.

This battery(s) in this product comply with EU Directive 2006/66/EC

Batteries

Batteries used in the product do not contain:

- Mercury greater the 1ppm by weight
- Cadmium greater than 20ppm by weight

Battery Size	CR2032 (coin cell)		
Battery Type	Lithium		

Model Additional Information

DM • Pending

- This product is in compliance with the Restrictions of Hazardous Substances (RoHS) directive 2002/95/EC.
- This HP product is designed to comply with the Waste Electrical and Electronic Equipment (WEEE) Directive 2002/96/EC.
- This product is in compliance with California Proposition 65 (State of California; Safe Drinking Water and Toxic Enforcement Act of 1986).
- This product is in compliance with the IEEE 1680 (EPEAT) standard at the Gold where HP registers commercial desktop products. See epeat.net for registration status in your country.



USDT

Technical Specifications – Environmental Data

- Plastics parts weighing over 25 grams used in the product are marked per ISO 11469 and ISO1043.
- This product contains 12.2% post consumer recycled plastic (by wt.)
- This product is 95.4% recyclable when properly disposed of at end of life.

Packaging Materials

- External:
 - PAPER/Corrugated 1526.2 g
- Internal:
 - PLASTIC/Polyethylene low density
 177 g
- The PAPER/Corrugated material contains at least 49.42% recycled content.
- The PLASTIC/Polyethylene low density material contains at least 60.42% recycled content.

SFF

- This product is in compliance with the Restrictions of Hazardous Substances (RoHS) directive 2002/95/EC.
- This HP product is designed to comply with the Waste Electrical and Electronic Equipment (WEEE) Directive -2002/96/EC.
- This product is in compliance with California Proposition 65 (State of California; Safe Drinking Water and Toxic Enforcement Act of 1986).
- This product is in compliance with the IEEE 1680 (EPEAT) standard at the Gold where HP registers commercial desktop products. See epeat.net for registration status in your country.
- Plastics parts weighing over 25 grams used in the product are marked per ISO 11469 and ISO1043.
- This product contains 14.8% post consumer recycled plastic (by wt.)
- This product is 94.1% recyclable when properly disposed of at end of life.

Packaging Materials

- External:
 - PAPER/Corrugated 2300 g
- Internal:
 - PLASTIC/EPE-Expanded Polyethylene 110 q
 - o PLASTIC/Polyethylene low density 56 g
 - o PLASTIC/Polypropylene 15 g
- The PAPER/Corrugated material contains at least 38.38% recycled content.
- The PLASTIC/EPE-Expanded Polyethylene material contains at least 60.42% recycled content.
- The PLASTIC/Polyethylene low density material contains at least 60.42% recycled content.

TOWER

- This product is in compliance with the Restrictions of Hazardous Substances (RoHS) directive 2002/95/EC.
- This HP product is designed to comply with the Waste Electrical and Electronic Equipment (WEEE) Directive -2002/96/EC.
- This product is in compliance with California Proposition 65 (State of California; Safe Drinking Water and Toxic Enforcement Act of 1986).
- This product is in compliance with the IEEE 1680 (EPEAT) standard at the Gold where HP registers commercial desktop products. See epeat.net for registration status in your country.
- Plastics parts weighing over 25 grams used in the product are marked per ISO 11469 and ISO1043.
- This product contains 14.9% post consumer recycled plastic (by wt.)
- This product is 95.5% recyclable when properly disposed of at end of life.

Packaging Materials

- External:
 - PAPER/Corrugated
 2280 g

Technical Specifications – Environmental Data

- Internal:
 - o PLASTIC/EPE (Expanded Polystyrene) 144 g
 - o PLASTIC/Polyethylene low density 40 g
 - PLASTIC/Polypropylene 15 g
- The PAPER/Corrugated material contains at least 53.5% recycled content.
- The PLASTIC/EPE (Expanded Polystyrene) material contains at least 60.42% recycled content.
- The PLASTIC/Polyethylene low density material contains at least 60.42% recycled content.
- The PLASTIC/Polypropylene material contains at least 60.42% recycled content.

RoHS Compliance

Hewlett-Packard is committed to compliance with all applicable environmental laws and regulations, including the European Union Restriction of Hazardous Substances (RoHS) Directive. HP's goal is to exceed compliance obligations by meeting the requirements of the RoHS Directive on a worldwide basis. By July 1, 2006, RoHS substances will be virtually eliminated (virtually = to levels below legal limits) for all HP electronic products subject to the RoHS Directive, except where it is widely recognized that there is no technically feasible alternative (as indicated by an exemption under the EU RoHS Directive).

Material Usage

This product does not contain any of the following substances in excess of regulatory limits (refer to the HP General Specification for the Environment at:

hp.com/hpinfo/globalcitizenship/environment/supplychain/gen_specifications.html):

- Asbestos
- Certain Azo Colorants
- Certain Brominated Flame Retardants may not be used as flame retardants in plastics
- Cadmium
- Chlorinated Hydrocarbons
- Chlorinated Paraffins
- Formaldehyde
- Halogenated Diphenyl Methanes
- Lead carbonates and sulfates
- Lead and Lead compounds
- Mercuric Oxide Batteries
- Nickel finishes must not be used on the external surface designed to be frequently handled or carried by the user.
- Ozone Depleting Substances
- Polybrominated Biphenyls (PBBs)
- Polybrominated Biphenyl Ethers (PBBEs)
- Polybrominated Biphenyl Oxides (PBBOs)
- Polychlorinated Biphenyl (PCB)
- Polychlorinated Terphenyls (PCT)
- Polyvinyl Chloride (PVC) except for wires and cables, and certain retail packaging has been voluntarily removed from most applications.
- Radioactive Substances
- Tributyl Tin (TBT), Triphenyl Tin (TPT), Tributyl Tin Oxide (TBTO)

Packaging

HP follows these guidelines to decrease the environmental impact of product packaging:

- Eliminate the use of heavy metals such as lead, chromium, mercury and cadmium in packaging materials.
- Eliminate the use of ozone-depleting substances (ODS) in packaging materials.
- Design packaging materials for ease of disassembly.
- Maximize the use of post-consumer recycled content materials in packaging materials.
- Use readily recyclable packaging materials such as paper and corrugated materials.



Technical Specifications – Environmental Data

- Reduce size and weight of packages to improve transportation fuel efficiency.
- Plastic packaging materials are marked according to ISO 11469 and DIN 6120 standards.

and Recycling

End-of-life Management Hewlett-Packard offers end-of-life HP product return and recycling programs in many geographic areas. To recycle your product, please go to: hp.com/go/reuse-recycle or contact your nearest HP sales office. Products returned to HP will be recycled, recovered or disposed of in a responsible manner.

> The EU WEEE directive (2002/95/EC) requires manufacturers to provide treatment information for each product type for use by treatment facilities. This information (product disassembly instructions) is posted on the Hewlett Packard web site at: hp.com/qo/recyclers. These instructions may be used by recyclers and other WEEE treatment facilities as well as HP OEM customers who integrate and re-sell HP equipment.

Hewlett-Packard Corporate **Environmental** Information

For more information about HP's commitment to the environment:

Global Citizenship Report

hp.com/hpinfo/qlobalcitizenship/gcreport/index.html

Eco-label certifications

hp.com/hpinfo/globalcitizenship/environment/productdesign/ecolabels.html

ISO 14001 certificates:

hp.com/hpinfo/globalcitizenship/environment/operations/envmanagement.html



After-Market Options (availability may vary by region)

Communication Devices	DM	USDT	SFF/TWR	Part Number
Intel Ethernet I210 – T1 Gbe NIC			x	E0X95AA
Intel 6205 802.11 a/b/g/n PCIe x1 NIC			X	E0X93AA
Graphics Solutions	DM	USDT	SFF/TWR	Part Number
AMD Radeon HD 8350 Graphics (PCIe x16)			Х	E1C63AA
AMD Radeon HD 8490 Graphics Card			Х	E1C64AA
Nvidia NVS 310 Graphics (PCIe x16)			X	A7U59AA
Nvidia NVS 315 Graphics (PCIe x16)			X	E1C65AA
HP USB Graphics Adapter		X	X	NL571AA
HP DisplayPort Cable Kit	Χ	X	X	VN567AA
HP DisplayPort To Dual Link DVI-D Adapter	Χ	X	X	NR078AA
HP DisplayPort To DVI-D Adapter	Χ	X	X	FH973AA
HP DisplayPort to HDMI Adapter	Χ	X	X	BP937AA
HP DisplayPort to VGA Adapter	Χ	X	X	AS615AA
HP DMS-59 to Dual DVI Cable			X	DL139A
HP DMS-59 to Dual DisplayPort Adapter			Х	XP688AA
Data Storage Drives and Accessories	DM	USDT	SFF/TWR	Part Number
HP 500-GB 7.2K rpm SATA 6.0Gb/s 3.5" Hard Disk Drive			Х	QK554AA
HP 1-TB 7.2K rpm SATA 6.0Gb/s 3.5" Hard Disk Drive			х	QK555AA
HP 1-TB 10K rpm SATA 6.0Gb/s 3.5" Hard Disk Drive			х	C2T91AA
HP 128-GB SATA 3.0Gb/s Solid State Drive	Х	Х	Х	QV063AA
HP 160-GB SATA 3.0Gb/s Solid State Drive	X	X	Х	QV064AA*
HP 500-GB SATA 3.0Gb/s Solid State Hybrid Drive	X	X	Х	E1C62AA
HP Slim Removable SATA Hard Drive Enclosure (frame & carrier)	••	X	Х	C1N41AA
HP Slim Removable SATA Hard Drive Enclosure (carrier only)		X	X	E3F39AA
HP Chassis (1bay) Security Kit			TWR only	AR639AA
*Not available in all regions.			·	
Input Devices	DM	USDT	SFF/TWR	Part Number
- HP USB Keyboard	Χ	Х	Х	QY776AA
HP USB Gray Keyboard	Χ	X	Х	B6B64AA
HP USB Smart Card (CCID) Keyboard	Χ	Х	х	BV813AA
HP USB Keyboard and Mouse Kit	Χ	X	Х	B1T09AA
HP USB Washable Keyboard	Χ	X	х	VF097AA
HP USB and PS/2 Washable Mouse	Χ	X	Х	BM866AA
HP USB and PS/2 Washable Keyboard and Mouse Kit	Χ	X	Х	BU207AA
HP PS/2 Mouse		X	Х	QY775AA
HP USB Mouse	Χ	Χ	Χ	QY777AA
HP USB 1000dpi Laser Mouse	Χ	Χ	Χ	QY778AA
HP Wireless Keyboard and Mouse Combination*	Χ	Χ	Χ	QY449AA
*Keyboard contains 25% post-consumer recycled plastic material				



After-Market Options (availability may vary by region)

System Memory	DM	USDT	SFF/TWR	Part Number
HP 4GB DDR3-1600 (PC3-12800) DIMM			Х	B4U36AA
HP 8GB DDR3-1600 (PC3-12800) DIMM			Х	B4U37AA
HP 4GB DDR3-1600 (PC3-12800) SODIMM	Χ	Х		B4U39AA
HP 8GB DDR3-1600 (PC3-12800) SODIMM	X	Х		B4U40AA
Market and the Book to a			-	
Multimedia Devices	DM	USDT	SFF/TWR	Part Number
HP Slim DVD-ROM Drive		Х	X	VP033AA
HP Slim SuperMulti DVD Writer Drive		Х	X	QS209AA
HP USB HD 720P v2 Business Webcam	Χ	Х	X	D8Z08AA
HP Business Headset	Χ	Х	X	QK550AA
HP USB Business Speakers	Χ	Х	X	D9J19AA
Removable Media Storage	DM	USDT	SFF/TWR	Part Number
HP 14-n-1 Media Card Reader			X	TBD
Security Devices	DM	USDT	SFF/TWR	Part Number
HP USDT Rear Port Controller Cover		X		VN571AA
HP Solenoid Lock and Hood Sensor (USDT/SFF)		X	SFF only	E0X97AA
HP Solenoid Lock and Hood Sensor (TWR)			TWR only	E0X96AA
HP SFF Wall Mount/Security Sleeve			SFF only	VN570AA
HP UltraSlim Cable Lock	Χ	Χ	Х	H4D73AA
Stands and Accessories	DM	USDT	SFF/TWR	Part Number
HP Ai2 Convenience Stand	Х			Pending
HP Integrated Work Center Stand (SFF)			SFF only	QP897AA
HP USDT Tower Stand		Х		VN568AA
HP SFF Tower Stand			SFF only	VN569AA
HP DM Tower Stand	Х		,	
HP 600/800 Tower Bezel Kit			TWR only	E1C66AA
HP 800/600 SFF Bezel Kit			SFF only	E3F27AA
HP 800 USDT Kit		Х	,	E3F28AA
HP Serial Port Adapter (RS-232 compatible)			х	PA716A
HP Parallel Port Kit			х	KD061AA
HP PCI Expansion Kit			TWR only	E1V16AA
Belkin USB to Serial Adapter	Χ	X	-	EM449AA
LANDesk Software (E-Delivery)			Dar+ I	Numher
LANDesk Management Suite License - 1-499 Nodes E-Delivery			Part Number QY369AAE	
LANDESK Management Suite License - 1-499 Nodes E-Delivery LANDesk Management Suite License - 500-999 Nodes E-Delivery				
-				70AAE 71AAE
LANDack Management Suite License - 1000-1999 Nodes E-Delivery				71AAE 72AAE
LANDesk Management Suite License - 2000-4999 Nodes E-Delivery			ŲY3	72AAE

LANDesk Management Suite License - 5000-9999 Nodes E-Delivery

QY373AAE

After-Market Options (availability may vary by region)

LANDesk Management Suite 1 Year Maintenance - 1-499 Nodes E-Delivery LANDesk Management Suite 1 Year Maintenance - 500-999 Nodes E-Delivery HZ826AAE LANDesk Management Suite 1 Year Maintenance - 1000-1999 Nodes E-Delivery HZ827AAE LANDesk Management Suite 1 Year Maintenance - 2000-4999 Nodes E-Delivery HZ828AAE LANDesk Management Suite 1 Year Maintenance - 5000-9999 Nodes E-Delivery HZ829AAE LANDesk Security Suite 1 Year Subscription HZ830AAE LANDesk Patch Management 1 Year Subscription - 1-499 Nodes E-Delivery HZ831AAE LANDesk Patch Management 1 Year Subscription - 500-999 Nodes E-Delivery HZ833AAE LANDesk Patch Management 1 Year Subscription - 2000-4999 Nodes E-Delivery HZ833AAE LANDesk Patch Management 1 Year Subscription - 2000-4999 Nodes E-Delivery HZ834AAE LANDesk Patch Management 1 Year Subscription - 5000-9999 Nodes E-Delivery HZ834AAE	LANDesk Security Suite License E-Delivery	QY379AAE
LANDesk Management Suite 1 Year Maintenance - 1000-1999 Nodes E-Delivery LANDesk Management Suite 1 Year Maintenance - 2000-4999 Nodes E-Delivery HZ828AAE LANDesk Management Suite 1 Year Maintenance - 5000-9999 Nodes E-Delivery HZ829AAE LANDesk Security Suite 1 Year Subscription HZ830AAE LANDesk Patch Management 1 Year Subscription - 1-499 Nodes E-Delivery HZ831AAE LANDesk Patch Management 1 Year Subscription - 500-999 Nodes E-Delivery HZ832AAE LANDesk Patch Management 1 Year Subscription - 1000-1999 Nodes E-Delivery HZ833AAE LANDesk Patch Management 1 Year Subscription - 2000-4999 Nodes E-Delivery HZ834AAE	LANDesk Management Suite 1 Year Maintenance - 1-499 Nodes E-Delivery	HZ825AAE
LANDesk Management Suite 1 Year Maintenance - 2000-4999 Nodes E-Delivery LANDesk Management Suite 1 Year Maintenance - 5000-9999 Nodes E-Delivery HZ829AAE LANDesk Security Suite 1 Year Subscription HZ830AAE LANDesk Patch Management 1 Year Subscription - 1-499 Nodes E-Delivery HZ831AAE LANDesk Patch Management 1 Year Subscription - 500-999 Nodes E-Delivery HZ832AAE LANDesk Patch Management 1 Year Subscription - 1000-1999 Nodes E-Delivery HZ833AAE LANDesk Patch Management 1 Year Subscription - 2000-4999 Nodes E-Delivery HZ834AAE	LANDesk Management Suite 1 Year Maintenance - 500-999 Nodes E-Delivery	HZ826AAE
LANDesk Management Suite 1 Year Maintenance - 5000-9999 Nodes E-Delivery LANDesk Security Suite 1 Year Subscription HZ830AAE LANDesk Patch Management 1 Year Subscription - 1-499 Nodes E-Delivery HZ831AAE LANDesk Patch Management 1 Year Subscription - 500-999 Nodes E-Delivery HZ832AAE LANDesk Patch Management 1 Year Subscription - 1000-1999 Nodes E-Delivery HZ833AAE LANDesk Patch Management 1 Year Subscription - 2000-4999 Nodes E-Delivery HZ834AAE	LANDesk Management Suite 1 Year Maintenance - 1000-1999 Nodes E-Delivery	HZ827AAE
LANDesk Security Suite 1 Year Subscription HZ830AAE LANDesk Patch Management 1 Year Subscription - 1-499 Nodes E-Delivery HZ831AAE LANDesk Patch Management 1 Year Subscription - 500-999 Nodes E-Delivery HZ832AAE LANDesk Patch Management 1 Year Subscription - 1000-1999 Nodes E-Delivery HZ833AAE LANDesk Patch Management 1 Year Subscription - 2000-4999 Nodes E-Delivery HZ834AAE	LANDesk Management Suite 1 Year Maintenance - 2000-4999 Nodes E-Delivery	HZ828AAE
LANDesk Patch Management 1 Year Subscription - 1-499 Nodes E-Delivery HZ831AAE LANDesk Patch Management 1 Year Subscription - 500-999 Nodes E-Delivery HZ832AAE LANDesk Patch Management 1 Year Subscription - 1000-1999 Nodes E-Delivery HZ833AAE LANDesk Patch Management 1 Year Subscription - 2000-4999 Nodes E-Delivery HZ834AAE	LANDesk Management Suite 1 Year Maintenance - 5000-9999 Nodes E-Delivery	HZ829AAE
LANDesk Patch Management 1 Year Subscription - 500-999 Nodes E-Delivery LANDesk Patch Management 1 Year Subscription - 1000-1999 Nodes E-Delivery HZ832AAE LANDesk Patch Management 1 Year Subscription - 2000-4999 Nodes E-Delivery HZ834AAE	LANDesk Security Suite 1 Year Subscription	HZ830AAE
LANDesk Patch Management 1 Year Subscription - 1000-1999 Nodes E-Delivery HZ833AAE LANDesk Patch Management 1 Year Subscription - 2000-4999 Nodes E-Delivery HZ834AAE	LANDesk Patch Management 1 Year Subscription - 1-499 Nodes E-Delivery	HZ831AAE
LANDesk Patch Management 1 Year Subscription - 2000-4999 Nodes E-Delivery HZ834AAE	LANDesk Patch Management 1 Year Subscription - 500-999 Nodes E-Delivery	HZ832AAE
·	LANDesk Patch Management 1 Year Subscription - 1000-1999 Nodes E-Delivery	HZ833AAE
LANDesk Patch Management 1 Year Subscription - 5000-9999 Nodes E-Delivery HZ835AAE	LANDesk Patch Management 1 Year Subscription - 2000-4999 Nodes E-Delivery	HZ834AAE
	LANDesk Patch Management 1 Year Subscription - 5000-9999 Nodes E-Delivery	HZ835AAE
LANDesk Patch Management 1 Year Subscription - 5000-9999 Nodes E-Delivery HZ835AAE	LANDesk Patch Management 1 Year Subscription - 5000-9999 Nodes E-Delivery	HZ835AAE

 $\hbox{@ Copyright 2013 Hewlett-Packard Development Company, L.P. All rights reserved.}\\$

The information contained herein is subject to change without notice and is provided "as is" without warranty of any kind. The warranties for HP products are set forth in the express limited warranty statements accompanying such products. Nothing herein should be construed as constituting an additional warranty. HP shall not be liable for technical or editorial errors or omissions contained herein. Microsoft, Windows and Windows 7 are registered trademarks or trademarks of Microsoft Corporation in the U.S. and/or other countries. Intel and Core are registered trademarks or trademarks of Intel Corporation in the U.S. and/or other countries. Bluetooth is a registered trademark of Bluetooth SIG, Inc., in the U.S. and other countries. All other product names mentioned herein may be trademarks of their respective companies.

