

Simpson Model 305RC Tube-Tester with "No Backlash"\*

Roll Chart

With the addition of the new Simpson "No Backlash"\* Roll Chart to the 1947 version of our Model 305, this famous instrument becomes beyond question the finest tube-tester on the market in its price range. Read the description of this new Roll Chart in the panel below.

Model 305RC provides for filament voltages from volts to and including 120 volts. It tests loctale, single ended tubes, bantams, midgets, miniatures, ballast tubes, gaseous rectifiers, acorn tubes, Christmas tree bulbs, and all popular radio receiver tubes.

Like other Simpson tube-testers, the Model 305RC incorporates 3-way switching which makes it possible to test any tube regardless of its base connections or the internal connections of its elements. This method, the result of exhaustive research and expensive construc-tion, protects the Model 305RC against obsolesence to a degree not enjoyed by competitive testers. No adapters or special sockets are required. In addition to having a complete set of sockets for every tube now on the market, this tester has a spare socket, to provide for future tube developments.

The Model 305RC has provision for testing pilot lamps of various voltages as well as Christmas tree bulbs. It tests gaseous rectifiers of the OZ4 type-also tests ballast tubes direct in socket for burnouts and opens. Has neon bulb of proper sensitivity for checking shorts. This tube-tester is fused, and has the latest improved circuit. It provides for line adjustment from 100 to 130 volts, with smooth vernier control.

Model 305RC is distinguished for its beautiful exterior. It has a two-tone metal panel in red and black on a satin-finished background. Sockets and controls are symmetrically arranged for quick operation. The large, modern, fan-shaped instrument has an exceptionally long scale. It has "good" and "bad" English markings, also a percentage scale for matching and comparing tubes. Cases, both portable† and counter style, are made of strongly built hardwood, durably and beautifully finished.

Size, 11"x11"x6". Wt. 10 lbs. Shipping wt., 15 lbs. Dealer's net price, portable or counter model ..... \$59.50 For 60 cycle 115 volt current only.

For 220 volt or 60 cycle, add..... Standard Model 305, with book-type speed chart 49.50

> Counter Model 305RC. Same instrument as portable model, but set in fine walnut finished hardwood case, with tilted, easyto-use panel.

> †Finished hardwood cases are standard on portable models. When these are not available, the instrument is housed in attractive simulated-leather covered case.

SIMPSON ELECTRIC COMPANY

5200-5218 W. Kinzie Street, Chicago 44, Illinois In Canada, Bach-Simpson, Ltd., London, Ont.



Gearing is such that only 6 turns of selector wheel will run the entire length of the 121/2 ft. chart.

Easy to read. The clear Lucite window is just wide enough to show 2 tube settings, or both settings on a multi-purpose tube.

Entire unit removable by taking out four screws.
 Just lift from receptacle to make new entries or

Chart ingeniously tostened to rollers, affording easy replacement and constant alignment.

Rigid, light-weight construction. Gear driving mechanism incorporates heavy-duty precision bross gears and parts.

install new chart.



Do you want a good-pay job in Radio—or your own money-making Radio Shop? Mail Coupon for a FREE Sample Lesson and my FREE 64-page book, "How to Be a Success in RADIO—Television, Electronics." See how N.R.I. gives you practical Radio experience at home—building, testing, repairing Radios with BIG KITS OF PARTS I send!

#### Many Beginners Soon Make Good Extra Money In Spare Time While Learning

The day you enroll I start sending EXTRA MONEY JOB SHEETS. You LEARN Radio prin-DONE! JOB SHEETS. You LEARN Radio principles from my easy-to-grasp, illustrated lessons—PRACTICE what you learn with parts I send—USE your knowledge to make EXTRA money fixing neighbors' Radios in spare time while still learning! From here it's a short step to your own full-time Radio Shop or a good Radio Job!

#### Future for Trained Men is Bright in Radio, Television, Electronics

It's probably easier to get started in Radio now than ever before because the Radio Repair business is booming. Trained Radio Technicians also find profitable opportunities in Police, Aviation, Marine Radio, Broadcasting, Radio Manufacturing, Public Address work. Think of even greater opportunities as Television and Electronics become available to the public! Send for free books now!

#### Find Out What N. R. I. Can Do For You

Mail Coupon for Sample Lesson and my 64-page book. Read the details about my Course. Read letters from men I trained, telling what they are doing, earning. See how quickly, easily you can get started. No obligation! Just MAIL COUPON NOW in an envelope or paste it on a penny postal. J. E. Smith, President, Dept. 7DX, National Radio Institute, Pioneer Home Study Radio School, Washington 9, D. C.

My Course Includes Training in

Frequency Modulation

MEASURING INSTRUMENT
yourself early in the course—use it for practical Radio work on neighborhood Radios to pick
up EXTRA spare time money!

# SUCCESS in RADIO Train You at Home Sample Lesson FREE



Gives hints on Receiver Servicing, Locating Defects, Repair of Loudspeaker, I. F. Transformer, Gang Tuner, Condenser, etc., 31 illustrations. Study it—keep it—use it—without obligation! Mail Coupon NOW for your copy!

#### GET BOTH 64 PAGE BOOK

Mr. J. E. SMITH, President, Dept. 7DX National Radio Institute, Washington 9, D. C.

Mail me FREE, without obligation, Sample Lesson and 64-page book about how to win success in Radio and Tolevision-Electronics. (No salesman will call. Please write plainly.) ..... Zone ..... State

How & Be a Success in RADIO TELEVISION

APPROVED FOR TRAINING UNDER GI

# SYLVANIA NEWS RADIO SERVICE EDITION

APR. Prepared by SYLVANIA ELECTRIC PRODUCTS INC., Emporium, Pa.

1947

# A PERFECT COMBINATION FOR A COMPLETE SERVICING JOB: SYLVANIA TUBES PLUS SYLVANIA TESTING EQUIPMENT

Now, in addition to selling the best in tubes, radio servicemen can simplify their testing and troubleshooting job with the latest and finest in testing equipment.

The same high standard of manufacture that has always distinguished Sylvania Radio Tubes

has been incorporated into these accurate, new instruments. This Sylvania high-quality combination — tubes plus testing units — means that you will be able to give methodical, dependable service easily and economically. Remember to take advantage of this combination now.

#### COUNTER TUBE TESTER

Here's the last word in counter testers — made by the men who have tested tubes by the million. Not only does it test every type of radio tube in common use today, but provision has been made to permit quick adaptation to new tube types.

The Sylvania Counter Tester Model 139 is styled as carefully as it is engineered. Its smart two-tone green panel, with its white dial markings, is in harmony with the surroundings of the most progressive radio store. Compact, Portable Tube Tester Model 140 also available.



#### POLY (MULTI-PURPOSE) METER

The Sylvania Poly (MULTI-PURPOSE) Meter Model 134 provides, in a single compact instrument, the means of making a multitude of electrical measurements and tests. Electrical values measured include audio, A.C. and R.F. voltages (up to 300 mc); D.C. voltages from 0.1 to 1,000; direct currents from 0.1 milliampere to 10 amperes; resistances from ½ ohm to 1,000 megohms.

Instrument is compactly built, attractively styled, includes all essential accessories.



#### OSCILLOSCOPE, TYPE 131

This instrument is especially useful in rapid receiver alignment and trouble-shooting. Controls are easily accessible. Hood shades face of 3-inch cathode ray tube permitting use of instrument in well-lighted room. The cathode ray tube is shock-mounted and shielded against stray fields.

Cabinet is steel construction, ventilated with louvers, and finished in attractive pearl-gray baked enamel. Easily carried; weighs only 18 pounds. Eight-foot power cord provided for quick installation.



SEE YOUR SYLVANIA DISTRIBUTOR, or write to Radio Tube Division, Emporium, Pa.

SYLVANIA FELECTRIC

MAKERS OF RADIO TUBES; CATHODE RAY TUBES; ELECTRONIC DEVICES: FLUORFREENT LAMPS, FIXTURES. WIRING DEVICES; ELECTRIC LIGHT BULBS



# C-D'S ANSWER TO THE SERVICEMAN'S NEED FOR MONEY-MAKING IDEAS

Yes Mr. Serviceman—"The Capacitor" is the magazine that's published solely for you—to help you speed up servicing procedures—to help you build up a profitable business.

It is the ideal magazine for servicemen because it isn't cluttered up with lengthy how-to-build-it articles for experimenters and gadgeteers. Instead its articles are down-to-earth, condensed, factual—dealing entirely with situations that face professional servicemen—and approaching these situations from the serviceman's viewpoint.

Put "The Capacitor" to work in your shop — building your income—NOW. Don't wait. Mail coupon TODAY—your free subscription will start immediately.

DO YOU ASK THESE QUESTIONS?—What's wrong with that new FM job that came in last week? Why does that old t-r-f set keep breaking into oscillation?

ELECTROLYTIC

#### PUBLISHED FOR SERVICEMEN — ABSOLUTELY FREE MAIL COUPON BELOW

How can I step up store traffic? Where can I sell that spare signal generator? Every serviceman asks questions like these almost daily. "The Capacitor" is the place to find the answers.

"EASY READING—SIMPLIFIES CIRCUITS"—"I want to thank you for mailing me copies of 'The Capacitor.' The special items are of particular interest because of their easy reading and their simplification of otherwise complex circuits." A paragraph from one of the many servicemen letters received every day.

THE TRADING POST—Free ads for servicemen! Whether you have something to sell, want to buy something—or if you're looking for a new helper—send the information to "The Capacitor" and it will be published in The Trading Post which appears in each month's issue.

GET THIS COUPON IN THE MAIL TODAY

that old teref set keep breaking	g into oscillatio
1910	
CORNELL-DUBILIER	MICA
WORLD'S LARGEST MANUFACTOR	PAPER
CAPACITORS	DYEAROL

Cornell-Dubilier Electric Corporation Dept. RC-4
South Plainfield, New Jersey
Please start my FREE subscription to "The Capacitor"
at once,
Name
Address
CityState

# TELEVISION ELECTRONICS Learn **L**

1'LL TRAIN YOU AT HOME IN YOUR SPARE TIME



#### HERE'S PROOF OF THE QUALITY OF H.R.T.I. TRAINING

1st, 2nd and 4th Prizes Won by H. R. T. I. Students In Open Contest

With over 250 students and graduates from many Radio schools, as well as experienced radio men, competing to find the best Radio Technicians in Cuba ... 7 out of the first 10 prizes were won by H.R.T.I. Graduates! These PROVEN RESULTS speak for themselves! You can't afford to gamble with your future. Choose the Radio School with the success record ... H.R.T.I.

#### WHAT WINNER OF FIRST PRIZE SAYS:



"Your training methods are so practical, and so clear, that no one should have difficulty in learning. I found everything so easy that it makes me feel that anyone who takes your course can be sure of success.

LUIS ILLADA, Havana, Cuba

#### WHAT SECOND PRIZE WINNER SAYS:

"I am very happy about my success, but it is to you and the H.R.T.I. staff that I owe my success. I am decolv grateful to H.R.T.I. for I ave received all and MORE than you promised when I enrolled."



ALFREDO RODRIGUEZ, Oriente, Cuba

#### WHAT WINNER OF FOURTH PRIZE SAYS:

"The 1st, 2nd and 4th prizes were won by H.R.T.I. students! This shows that H.R.T.I. is one of the best schools! Over 250 radio technicians competed. Among them were real experts of established radio shops as well as students of nearly every known school. You will notice, from the enclosed newspaper, that the 4th prize was won by me, and I owe it all to your easy method of teaching.

GODFREDO REYES, Oriente, Cuba

bring you modern, up-to-the-minute instruction,

into Radio Find out about the money-making opoughly, faster!

portunities Radio offers you. Learn how you can qualify for a good-pay job or start a business of your own without capital. Send below coupon for my big FREE book, "Your Opportunities in Radio & Television," which tells of radio's vast opportunities and how HOLLYWOOD RADIO & TELEVISION INSTITUTE has been training men for success in Radio for over 17 years, in over 40 different countries, through its proven 2-WAY METHOD—LESSONS PLUS HOME SHOP PRACTICE!

#### YOU PERFORM OVER 300 RADIO TESTS AND EXPERIMENTS

I send you 9 kits of radio parts with which you make hundreds of interesting, fascinating tests and experiments. You learn the "whys and hows" of radio first hand. by doing. Thus, you learn more thor-

#### MANY H.R.T.I. STUDENTS EARN MONEY IN SPARE TIME WHILE LEARNING

From the very start, through special "Spare Time Work Sheets," I show you how to earn money in spare time by doing good-pay radio jobs that abound in nearly every neighborhood. Many students earn \$5, \$10, and more a week while learning. A mighty good way to lay the foundation for a future radio business of your own.

Now is the time to start preparing for YOUR career in this fast-growing industry. Take the first step-send coupon for my big FREE Book today.

#### YOU GET 9 KITS OF RADIO PARTS WITH WHICH YOU PERFORM OVER 300 EXPERIMENTS



Left: You build this coupled audio stage. (Experiment No 260)



Above: You build this tuned radio stage, re-generative detector and audio amplifier. (Experiment No. 329)

Left You build this A C. Power Supply.

#### TOU LEARN BY DOING

You build these and many other radio circuits and testers with the 9 kits I send you, to help you learn faster, more thoroughly. All kits become your property.



C. H. Mansfield, President, Dept. F-1 Hollywood Radio & Television Institute 810 West 6th St., Los Angeles 14, Calif.

Send me your FREE book, "Your Opportunities in Radio, Tele vision & Electronics" which explains your 2-way training method. (No salesman will call)

Name	Age
Address	
City Zone State	
DON'T PUT IT OFF, MAIL THIS COUP	ON AT ONCE!

different countries say about this famous course. Just paste coupon on a postcard or send in envelope. No salesman will call HOLLYWOOD RADIO & TELEVISION INSTITUTE 810 West 6th Street, Los Angeles 14, California

HOLLYWOOD IS A WORLD CENTER

of radio broadcasting and manufacture-television-motion pic

ture production. Thus, H.R.T.I. is in an excellent location to

Before you decide on any course you owe it to your future to find out about H.R.T.I. training. Read what graduates in 40

> APRIL. 1947 RADIO-CRAFT

# Old-Timers say: "Keep up the good work!"

SAMS
Radio Engineer's Service
PHOTOFACT FOLDER SET

Seasoned Servicemen get
Invaluable Help from
PHOTOFACT \* FOLDERS

Exclusive
PHOTOFACT
Features

"PHOTOFACT FOLDERS far exceed any service data I ever saw in my 15 years' experience in the radio field. Keep up the good work!"—Edmund H. Barnard, Gloucester, N. J.

"PHOTOFACT FOLDERS are all but human. They're the best I've ever seen—and I've seen everything since the early days of radio."—Ben Davis, Galena Park, Texas.

"Have never seen anything like it in 20 years of servicing. A gift from heaven."—Saunders Radio & Sound Co., Baltimore, Md.

"In 20 years of servicing radios, I've never seen diagrams so clear and easy to read, so complete in every detail. How can you put out so much for so little?"—Hollis L. Hicklin, Cristobal, Canal Zone.

#### COMPLETE

Everything you need in one handy, unified form—large schematics, pictorials keyed to parts lists and adjustment data, complete listings of parts values and replacements, alignment, stage gain, circuit voltage and resistance analysis, coil resistances, dial cord stringing, disassembly instructions, record changer analysis and repair.

#### ACCURATE

All sets are actually taken apart and analyzed by experts in the Sams laboratories. Every part is measured, tested and quadruple-checked for accuracy. All data is original. This means the data you get is right.

#### CURRENT

PHOTOFACT FOLDERS are issued twice monthly, as the new receivers come off production lines. You don't have to wait for information. As receiver changes are made, you get correction and addition sheets for your files. Your data is always up to the minute,

#### EASY TO USE

All diagrams are coded to numbered parts lists. Everything is positively identified for fast work. All folders are set up in uniform, easy-to-follow style: big type, big illustrations—no hunting, guessing or eye strain—no more loss of time and temper.

RADIO
PHOTOFACT SERVICE

In Canada—write to A. C. SIMMONDS & SONS, 301 King Street East, Toronto, Ontario Hundreds who have been in radio servicing for ten years and more express complete satisfaction with Photofact Folders. They say it's the best service they've ever found for saving time and money—and they ought to know.

Whether you're an old-timer or newly established, you'll find Photo-FACT FOLDERS indispensable—equal to another man in your shop for less than 9c per day. They will save you hours of time and effort: place at your fingertips all the information you need to do a better job—information compiled from a personal analysis of each receiver.

PHOTOFACT FOLDERS are the result of actually examining and testing \*Trade Mark Reg.

sample sets that are brought to our laboratories. They cover all the latest radios, phonographs, record changers, recorders, communications systems and power amplifiers as they hit the market. And they come to you in sets of 30 to 50 at only \$1.50 per set. This low cost includes membership in the Howard W. Sams Institute, which entitles you to free service on special problems affecting your business.

PHOTOFACT FOLDERS actually cost you nothing because they pay for themselves over and over again in timesaved. Spend less time, do better work at more profit. Order your PHOTOFACTS today. See your distributor, or use the convenient coupon,

#### Set No. 15 Due March 10 - Set No. 16 Due March 25

MAIL THIS ORDER FORM TO YOUR DISTRIBUTOR TODAY. If you do not know his name and address, send it directly to Howard W. Sams & Co., Inc., 2924 East Washington Street, Indianapolis 6, Indiana, and we will see that your nearest distributor gets it. In Canada write to A. C. SIMMONDS & SONS, 301 King Street East, Toronto, Ontario. Canadian Price, \$1.75.
Send Set No. 15 Send Set No. 16 Send me Volume 1 (including Sets Nos. 1 to 10 inclusive) with De Luxe Binder, \$18.39.  (Circle one or more of following) Send Set No. 11, 12, 13, 14 (\$1.50 a set)  (Circle one or more of following) Send Set No. 1, 2, 3, 4, 5, 6, 7, 8, 9, 10 (\$1.50 a set)
My (check) (managed and and (cont.) (
(If you send cash, be sure to use registered mail.)
PLEASE PRINT
Name
Address
City Zone State









#### HERE'S THE EASIEST, MOST PRACTICAL WAY OF ALL TO PREPARE FOR GOOD PAY in RADIO ELECTRONICS and TELEVISION!

I train your mind by putting you to work with your hands on a big 6-Tube Superheterodyne Receiver. And, believe me, when you get busy with real Radio Parts — 8 big Kits of them — you really LEARN Radio and learn it RIGHT! You get the practical stuff you need to be useful in Radio, and that's what It takes to make money. You don't have to warry about what to do with these 8 Kits of Parts. Step by step, I show you how to build circuits, test, experiment, trouble-shoot. And you don't need any previous experience. The Sprayberry Course starts right at the beginning of Radio! You can't get lost! Simplified lessons, coupled with real "Shop" practice, makes every aubject plain and easy to understand and remember. Soon after you begin Sprayberry Training, I'll send you my sensational BUSINESS BUILDERS.

A BUSINESS OF YOUR OWN . . . OR A GOOD RADIO JOB

You'll find out how to get and do neighborhood Radio repair jobs for nice profits and rich experience while learning. This sort of work can easily pave the way for a Radio Service business of your own. But with Sprayberry Training, you're limited. You can swing into any one of the swiftly branches of Radio. INCLUDING Radio, expanding Electronics

Television, FM, Radar, Industrial Electronics. Be wise!

Decide now to become a fully qualified RADIO - ELECTRONI-CIAN. Get full details about my Training at once! Mail coupon below for my 2 big FREE

#### YOU BUILD THIS USEFUL TEST EQUIPMENT!



I give you a fine, moving-coil type Meter Instrument on Jewel Bearings — with parts for a complate Analy-zer Circuit Continuity Test-er. You learn how to sheck and correct Racelyer defects with profassional accuracy with prof



You'll get valuable experience and passional
Generator and multipurpose Tester.
Makes a breeze out
of fixing Radios and
you don't have to
spend morey on
outside, readymade equipment

#### GET THESE VALUABLE FREE BOOKS

Here's a valuable and wonderfully complete new book which explains in simple English how to read and understand any Radio Set Diagram. Includes translation of all Radio symbols. Send for this volume at ance. It's freef Along with it, I will send you another Big Free book describing in detail my Radio-Electronic Training.

	5		9	•	U	P	O	N
SPRA	YBERRY	ACADE	MY OF	RAD	10			

F. L. Sprayberry, President, Room 2047, Pueblo, Calarado Please rush my FREE copies of "How to MAKE MONEY in RADIO, ELECTRONICS and TELEVISION," and "HOW to READ RADIO DIAGRAMS and SYMBOLS."

Name		Age ,
Address		
City	(Mail in envelope ar paste on pe	



YES, it's a fact that you may not have realized... but every minute your soldering iron is busy, you are busy making money. And you can make even more money if you will suggest to your customers a complete "FIND AND FIX" treatment for sets.

A complete "FIND AND FIX" reveals parts about ready to go as well as those that are shot, saves your customers extra trips, prevents the embarrassment of parts going sour right after leaving your shop.

IRC's Volume Control Cabinet, Resistor Assortment Kits and Basic Kit cut down unnecessary trips to your distributor for parts, give you more time for soldering... for making your time pay. Order from your local IRC Distributor today. International Resistance Company, 401 N. Broad Street, Philadelphia 8, Pennsylvania. In Canada: International Resistance Company, Ltd., Toronto, Licensee



#### The IRC Volume Control Kit

18 All-purpose controls, 6 switches and 5 special shafts in an attractive factory-packed steel cabinet.\*

#### The 3 IRC Balanced Resistor Assortments in Resist-O-Cabinets\*

- No. 1. 59 assorted insulated composition and power wire wound resistors, including adjustable types.
- No. 2. 100 of the most used ranges in 1/2 watt insulated composition and insulated wire wound resistors.
- No. 3. 83 top quality resistors in the 1-watt range.



#### The IRC Basic Kit

471 "basic" resistors in a wide variety of types and ranges, plus 6 additional bands for adjustable types.

All metal cabinet.

\*Cabinets are furnished at no charge, not sold separately.



INTERNATIONAL RESISTANCE COMPANY

Wherever The Circuit Says 1

Convigit, 1947, International Resistance Company



RADIO-CRAFT for APRIL, 1947

TRAINING, INC.

CHICAGO 14, ILLINOIS

State\_

☐ If a discharged Veteran of World War II, check here.

Zone

☐ If under 16, check here

for special information.

#### **APRIL** • 1947

Editorial: Superadio	17
Radio-Electronics Monthly Review	19
New! Crystron Lapel Radioby Mohammed Ulysses Fips, I.R.E., A.I.E.E.	24
Electronics	
	20
Antenna Principles, Part V—Directional Arrays for 300 Mc and Higher. by Jordan McQuay	20
Television for Today, Part XI—Electromagnetic and Electrostatic Deflection Systems by Milton S. Kiver	37
Heat-Operated "Radar"	46
Amateur Radio	
The Postwar Radios—Reviewing the Hallicrafters S-40.	28
BC-625 on 144 Mcby L. W. May, Jr., W5AJG	35
Servicing	
Lamp Bulb Resistors by John B. Parchman	23
Radio Data Sheet 345 (Admiral Model 6RT44-7BI)	40
Neglected Servicemen by E. H. Ehle	44
Tregiction Selficement.	77
Sound	
New "Prismatone" Organ	22
A Small Recording Studio, Part II—The Technique of Making a Phonograph Record	24
	34
Multi-Station Intercoms, Part II—Master-Remote Systems and Circuitsby Richard H. Dorf	33
Test Instruments	
Vest-Pocket A.CD.C. Volt-Ohm-Milliammeterby William Lyon	26
New Ideas in a V.T. Voltmeter	30
Construction	
Construction	
De Luxe Phono Oscillator. by W. G. Eslick	42
Departments	
Transatlantic News	39
Available Radio-Electronic Literature	47
The Question Box.	48
New Radio-Electronic Devices	50
World-Wide Station List Edited by Elmer R. Fuller	52
Radio-Electronic Circuits	54
Try This One	56
New Radio-Electronic Patents	72
Communications.	76
Book Reviews	<b>7</b> 9
RADCRAFT PUBLICATIONS, INC. Hugo Gernsback, President; M. Harvey Gernsback, Vice President;	6



Incorporating

TELEVISION NEWS SHORT WAVE CRAFT RADIO & TELEVISION

HUGO GERNSBACK

Editor-In-Chief

FRED SHUNAMAN

Monagina Editor

M. HARVEY GERNSBACK Consulting Editor

ROBERT F. SCOTT, W2PWG

Technical Editor

I. QUEEN, W2QUX Editorial Associate

ELMER FULLER

Shortwave Editor

ANGIE PASCALE

Production Manager

G. ALIQUO

Circulation Manager

JOHN J. LAMSON Advertising Director

ALFRED STERN

Promotion Manager

#### On THE COVER:



The "Prismatone," tronic musical instrument which operates with light beams and photocell wands. Chromatone by Alex Schomburg from photo by W. Illes.

RADCRAFT PUBLICATIONS, INC. Hugo Gernsback, President; M. Harvey Gernsback, Vice President; G. Aliquo, Secretary

Contents Copyright, 1947, by Radcraft Publications, Inc. Text and illustrations must not be reproduced without permission of Copyright owners.

RADCRAFT PUBLICATIONS, INC. • PUBLICATION OFFICE 29 Worthington Street, Springfield 3, Mass. • EDITORIAL AND ADVERTISING OFFICES 25 West Broadway, New York 7, N. Y. Telephone Rector 2-3690.

BRANCH ADVERTISING OFFICES: Chicago: 308 W. Washington Street, Suite 1413, Chicago 6, III. Tel. Randolph 7363, Cleveland: Burdette Phillips, Manager, 405 Erie Bldg., Cleveland, Ohio. Tel. Main 9645, Detroit: Frank Holstein, Manager, 307-8 Boulevard Bldg., Detroit, Mich. Los Angeles: Ralph W. Harker, Manager, 506 South Hill St., Los Angeles 14, Calif. Tel. Tucker 1793. San Francisco: Ralph W. Harker, Manager, 582 Market St., San Francisco 4, Calif. Tel. Garfield 2481.

RADIO-CRAFT, April, 1947, Volume XVIII, No. 7. Published Monthly on 28th of month preceding date of issue. Allow one month for change of address, When ordering a change, please furnish an address stencil impression from a recent wrapper. All communications about subscriptions should be addressed to the Circulation Manager, Radio-Craft, 25 West Broadway, New York 7, N. Y.

SUBSCRIPTION RATES: United States and possessions, Mexico, Central and South American countries, \$2.50 a year; \$4.00 for two years; \$6.00 for three years. Canada, 3.00 a year; \$5.00 for two years; \$7.50 for three years, All other foreign countries, \$3.25 a year; \$5.50 for two years; \$8.25 for three years. Special rates for members of the Armed Forces in U.S., or those addressed by A.P.O. or F.P.O. mail, \$2.00. Entered at Post Office, Springfield, Mass., as second-class matter under the Act of March 3, 1879.

FOREIGN AGENTS: Great Britain: Atlas Publishing and Distributing Co., Ltd., 18 Bride Lane, Fleet St., London E.C.4. Australia: McGill's Agency, 179 Elizabeth Street, Melbourne. France: Brentano's, 37 Avenue de l'Opera, Paris 2e. Holland: Technisch Bureau Van Baerle, Bemelmans & Co., Heemsteedsche, Dreef 124, Heemstede. Greece: International Book & News Agency, 17 Amerikis Street, Athens, So. Africa: Central News Agency, Ltd., 369 Smith Street, Durban, Natal. Universal Book Agency, 70 Harrison Street, Johannesburg. Middle East: Steimatzky Middle East Agency, Jaffa Road, Jerusalem. India: Magazines Distributors, 5 Bombay Mutual Annexe, Gunbow Street, Fort, & Combay I.



Television - Industrial Electronics; Power, Control, Communications — new equipment and methods demand new technical ability and experience. Keep up to date with the latest.

#### MODERN RADIO **EQUIPMENT FOR YOU** TO USE AND KEEP



The very essence of National Shop Method Home Training is EXPERIENCE. You get actual experience by working with modern Radio and Electronic equipment—building many types of circults. You may build a fine, long distance MODERN SUPERHETERODYNE, signal generator, miniature radio transmitter, audio oscillator, etc.—many other standard actual operating pieces of equipment—conduct cathodo ray and other experiments. This practical work advances with your training—YOU LEARN BY DOING1 BY DOING!

#### **Shop Method Home Training**

By a Real Established Resident School with its own FM Studios, Shops and Laboratories.

TRAIN WITH ADVANCED TECHNIQUE

The good jobs in Radio Electronics now go to the men who are equipped to handle them. It takes training and experience. National Schools, one of the oldest and largest trade schools in the country, makes it possible for you to get this training right in your own home IN YOUR SPARE TIME.

National maintains modern resident

set this training right in your own home IN YOUR SPARE TIME.

National maintains modern resident training Studios, Shops and Laboratories where instructors and engineers are working constantly to improve training methods. SHOP METHOD HOME TRAINING is a logical extension of this practical system.

A FREE lesson that shows you how practical and systematic this new training method is will be sent you without obligation. You may keep and use this lesson to prove to yourself just how practical National Training really is. Get one of the many NEW JOBS that demand new techniques and methods in Modern Radio. Get your share of the NEW BUSINESS that servicing the new sets and equipment demands. Experts agree that Radio, Television and Electronics present opportunities

much greater than ever before?
Radio is expanding with far-reaching improvements in reception. No one knows yet how great the Television market will be. Electronics will touch almost every walk of life—in industry and in the home.

TURN YOUR INTEREST IN RADIO INTO A CAREER THAT WILL ASSURE YOU SUCCESS AND SECURITY.

#### FIND OUT WHAT NATIONAL TRAINING CAN DO FOR YOU

TRAINING CAN DO FOR YOU Where do you stand today in modern industrial progress? What does the future hold for you? You owe it to yourself to investigate this opportunity. With National Training YOU GET AHEAD FAST—you may step into a good position or start a business of your own, with little capital, even before you complete your National Course.

Fit yourself for a career of independence, good earnings, success and security in one of the fastest growing fields in industry. For full information, just send your name and address on the

just send your name and address on the coupon and mail it TODAY.



This blg book presents the facts about the field of Electronies and your opportunities in it together with full Information about the advanced National Training, Read it and make up your own mind that National Training will equip you for a great future, No salesman will call on you from National. The book is FREE with your sample lesson. Clip and mall the count TODAY!



#### See What National Training Has Done For These Men

National Shop Method Home Training wins good jobs, in-dependence and security. Take the word of National men who have established records in their favorite Radio, Televibranches of sion, or o Electronics. other



From O. K. Ivey, Washington, D. C., comes this endorsement: "I believe National offers the best offers the best course to be had ...Keep up the good work."

Here's a state-ment from R. R. Wright, Black-foot, Idaho: "Due to my training at National I was selected to in-struct in the laboratory work of Navy and Marines."



Clifford Hannah,
Portage La Prairie, Manitoba,
Canada, writes:
"My training has
brought results as
I'm in time for
another raise thanks to National's encouragement and
thorough training."

APPROVED FOR

UNDER GI BILL

Joseph Michel. Joseph Michel,
Jr., Granite City,
Ilitnois, writes:
"I am enthused
with National
training I am
now earning \$225
a month as a radio operator
and technician and \$20 a week
more in my shop at blome,




Read what other enthusiastic students have written about National Training in the big 40 page book we will send you.

	and mall the coupon TODAY!	
LOS ANGELE	AL SCHOO 5 37, CALIFORNIA EST 1905	
National Schools, Dept.		(Mail in envelope or paste on ponny post card)
Mail mo FREE the two	o books mentioned in your ad include will call on me.	ling a sample lesson of your course.
NAME	•	AGE
ADDRESS		· · · · · · · · · · · · · · · · · · ·
CITY Include	your zone number	STATE
Check here if v	eteran of World War II	

## "COMMUNICATIONS" LUES AT DISPOSAL PRICES!

#### MICROWAVE PARTS AND EQUIPMENT



formation supplied. Listed at \$200. Our Price \$25.50

with magnet \$37.30 with magnetron listed at \$95. OUR PRICE \$20.00 Magnet, for magnetrons, cach \$1.0 715-B Pulse Power Tube. \$9.50 KLYSTRON oscillator tubes 2K25/723nb designed for 3 cm operation. New, with complete data. Listed at \$38.00 \$7.75 Duplexer using 1B24 for 3 cm \$10.00 724B ATR Tubes, used in duplexers, each \$1.50 each \$1.50
30 mc oscillator-amplifier with 2
6AC7's. Uses 723ab. Wave guide input, xtal detector. With 6AC7's \$10.00
With 6AC7's and 723ab. \$16.50
Thermistor Beads (D-170396), for use
with UHF and Micro-Wave Equip
ment (List \$3.00). In separate sealed
containers. 95

#### 3 CM wave guide sections

Silver Plated Directional Couplers with a 20 DB drop with:

A. Wave Guide. 90° bend 15"..\$4.00

B. 15° bend in wave guide 15" \$4.40 C. 30° bend in wave guide 10" long ......\$3.95 D. 90° bend in wave guide 15"

	coupler	······	\$5.50
E.	T Section wi	th choke	ter-
G.	150° bend with	90° twist	31/2"

nipple and coax coupler...\$3.95 H. 2½ foot 3 cm wave guide choke to cover fitting.....\$4.95 J. 5 foot 3 cm wave guide section, per foot..........\$1.95

K. Slotted Dipole Antenna 3 cm.\$4.00 90° bend in wave guide 15" \$5.00

M. 10 cm. Wave guide, per ft. \$2.00 16 ft. lengths.

Send for List

#### RELAYS

A. SPDT Leach 1353
115V/60 eps. coin
filter contact 10 A.
Rating. This relay is
actually DPDT with
a Bridge between the
two poles. Easily converted to DPDT.



cps\$1	.25
C. SPDT contacts; coll rated	30
D. SPST Latching relay made by Kurman. Make coil 115v/60c; DCR 1500 ohms. Break coil 115	
vdc 10 ma; DCR 5000 ohms 2 E. DPST Telephone type; 2 p. 1 cl;	. <b>9</b> 5
l open cont. rating 5a at 50v. coil rating 8.5 ma (at 12K ohms),	OS.

#### TECHNICAL MANUALS

BC 191 (same as 375) SCR 193 (combines 312)	
RCVR and 191 TXmtr)	.50
SCR 528	.50
	.50
8CR 538	.50
ZA-1 Landing equipments	.50

#### SPECIAL ITEMS

SPECIAL ITEMS
Visors for 5 inch 'scopes\$ .75 Tube shields for 2AP1
Broadcast band Dush-button tuning units, inductive or capacitive types \$1.49
Helmholz Phase Shifting Colls \$2.25
Mushroom rubber earphone cushions for lightweight sets. 2 pr
Diheptal sockets with 1½ ft. leads for 3BP1 and 5CP1
Oscilloscope chassis, completely punched, for use with a 2 inch tube. Octal sockets included 15"x11"x9"
Microwave Signal Generator—2700 to 3000 mc. Regulated power supply— 115 V/60c. Contains output meter. Made by Western Electric. Value \$400. \$75.00
Microphone element T-30-K for throat mike selling 2 for
Microphone unit MC-419 for lip microphone
140 mmf split stator variable mldget condenser
Silver button mica condensers, 175-180-185 mmf.         05           Lots of 100         \$4.50
Silver button mica condensers: 400 and 500 mm, each
Feed-through glass insulator 7½" long. Beehlve external section \$1.10
Black crackle finished cabinet for relay rack mounting 19" W x 25" H x 15" D with hinged door in back \$6.00

#### **Ohmite Wire-Wound** Rheostat

Model	H	250	Ohms	25	Wa	tt.			. \$	.98
Moc'el	Н	125	Ohms	25	Wa	tt.				.98
Model	J	1800	Ohms	50	Wa	tt.				1.25
Mo 'cl	K	3000	Ohms	10	10 1	Vai	tt.			1.98
Mo 'el	Ι,	250	Ohms	150	Wa	itt.				2.25
Model	1.	22 O	nms 30	0 11	/att					3.00
Model	P	1200	Ohms	22	5 W	ntt				2.75
								0		



#### **DP 12**

#### Famous Navy High Power Direction Finder

The DP-12 is a Navy direction finder, made by RCA with a frequency range of 100-1500 kc. The input voltage is (115V, 60 c). The tube line-up is 3-6c6; 4-6D6; 2-76; 1-6AF6; 1-1523. This unit is equipped with loop output junction box, flexible transmission line, input transformer, deck bearings, cable drums, operating pedestal, hand wheel, azimuth scale, loop antenna assembly, and loop pedestal. This unit is a buy for any seagoing vessel 5195.00

#### NEW U.S. NAVY MODEL RAK-7 SHIP RECEIVER



#### CW-3 RELAY RACK RECEIVER



This superhet receiver will amerate on any sixed frequency from 1900 kc. to 18.500 kc. Uses 7 to ex. Operating frequency is determined by Xtal. With 2 columns from 5.4 to 10 mc. 9.4 to 10.5 mc. archable. Priced new with spare tunes to 10 mc. 10 mc

#### HI-VOLTAGE TRANS-FORMERS

3200 volts. AC 150 M.A. 115 volt. prinary, 68 cycles. Designed for half wave operation with 150 M.A. output each, two transformers hooked up with secondaries in series and primaries in parall will give 3.000 volts, output at 300 M.A. from a full wave rectifier. These are conservative, cuntimous commercial ratings. 37.25 Jeterson Power Transformers 115 v 80cv/660 vct-85 Ma./6.3v-7.3A/5v-2A/6.3v-3.3A 

#### CHOKES

LATORS, ETC.

Modulation xfmr: typical for 211's
cl. A50V ... \$1.35

Modulation xfmr: pr. 811's to 813. 5.00

Audio output transformer Split pri.
1500 OHMS each side. Secondary
impedance 85 ohms center-tapped
-6:1 ratio. 100-watts output... 5.50

Line to Voice coil transformer. Pri
600 ohms. Sec. 6 ohms. 1200 Test
voit ... 1.45

#### Test Set EE65 Made by Conn. T & E Corp. \$29.50

This unit is used for checking and main-taining field telephone systems by test-ing for all types of fatures in the lines, such as opens, shorts, grounds, crosses with other lines, capetity between lines, insulation resistance, and many of the other faults possible in a phone system.

#### Army-Navy Type Headphones Type HS23

Leather covered headband, detachable rubble cushious, ligh weight headset with 2.000 ohm DCR, 8000 impedance, with 6 ft, cord and P1-55.

New in cartous . \$2.50
Used—in Kood condition . 1.50

#### TURE SPECIALS

	ODE DI FOIVED	
Tube	Аррго.	Your
Type	List	Cost
PAPI	\$12.00	\$3.75
3BP1	15.00	3.95
3FP7	27.00	2.98
5HP1	20.00	4.95
5BP4	29.00	7.95
5CP1	45.00	4.95
5C1°7	48.00	6.00
5FP4	35.00	4.85
5PP7	32.00	3.95
5JP2	48.00	8.98
837	2.80	1,35
872A	7.50	2.45
705A	22.50	6.75
241B.WE	85.00	40.00
861	155.00	85.00
Sockets f	or 5CP1, 5BPL. 3BP1, 705	a.
820		3 95 09

#### Hi-Volt Oil Condenser

Til- Y OIT VII Underser

15..15m6000vde GE

pyranol 26F435 . \$4.50

15..15m6000vde GE

pyranol 26F435 . \$4.50

15..15 mf 8000vde

Sprague Vitamin 0 5.25

GE. Pyranol 23F47

2mf400vList 830 5.25

GE. Tyranol 23F49

2mf 5000v, List 827 4.75

CD TC 50010 1 mf 5000v. List 830 4.50

GE. 14F191 . tmf 10000v. List 837 6.75

Synchro Capacitor Mark 1 Mod. 2, type 3 C 10-10-10-Mf. Delia contected made by GE 00v. 80c. \$4.00

NEW POWER SUPPLY for LM-18 freq. meter. Output: 290 v @ 20 ma; 13 v. @ 600 ma. Input: 105-125 v. @ 60 cps; 260 ma; 27.6 W.r tube; shock

type 84 rectifier tube; shock mounted. Complete with input and output (plugs) \$14.75


Oil Filled Condensers

1	mf	300	vde											\$0.25
2	mf	300	vde											
4	mf	300	vdc											.35
4	mf	400	vde											
5.5	mf	400	vde											1.15
2	mi	550	vde											.30
.25	mf	600	vdc											
.85	mf	600	vde											,30
1	mf	600	vde											
2	mf	600	vde											
3	mf	600	vde											.65
4		600			уТ				•					.70
	mf		vde		yı									
- 6	mf	600	vde		y r									.95
8.8	mf	600	vdc											
1.5	mf	600	vde											1.75
1	mf	1000						,				,		
2	mf	1000												
1	mf	1500												1.05
- 4	mi	1500	vdc											.30
2	mf	800	ac/I	0	0.0	)				 ٠,				.95
4	277 9	1500	vde											1.30
1	mf	2000	vde											1.20
. 1	mf	2500												1.20
			Dry I											
500	mf													1.95
400										-	*	-	*	0.00



#### SONAR SOUND DETECTION

#### RA-58-A HI-VOLTAGE POWER SUPPLY



Ideal for breakdown Insulation testing, or as a source of power for a pulse transmitter. This unit supplies continuously variable voltages between 500 and 15.000 volts DC at 35 ma. A voltage Doubler circuit using two 705a rectifers and two I m codensers is employed. RMS ripple voltage at maximum power is 60%. THIS UNIT OPERATE FROM 115 v/60c. Variable voltage is obtained by means of a Variac in the primary circuit of the high voltage transformer. Size is 21°x17 ½°x20° deer between 500 by the low price of the low price of \$116

#### "2 FOR A DOLLAR" SPECIALS

Modulation Xformer 807 to pr. 807's Inp. Xformer Single Button to Grid 20:1. Audio Coupling Xformer 600 ohms CT to 150, 4,000, 250 choke 2 Hy, @ 160 ma.

2 FOR A DOLLAR

All merchandise guaranteed. Mail orders promptly filled. All prices F.O.B. New York City. Send Money Order or Check. Shipping charges sent C.O.D.

SEND FOR FLYER

#### COMMUNICATIONS EQUIPMENT

131-C Liberty St., WH 4-7658, New York City 7, N.Y.

# What does it take to WAKE you up?

Present-day expansion of the radio-electronics industry is almost UNBELIEVABLE. The tremendous growth of the art is so rapid and in so many directions that already the demand for TECHNICALLY QUALIFIED radiomen has created a condition wherein there are many MORE GOOD JOBS than there are capable men to fill them.

By the end of 1947 the total number of broadcasting stations (AM, FM and Television) will have almost tripled since shortly before the war. Airlines and airports are rapidly installing new radio communications and radar equipment. Every major railroad has adopted radio communications, as have large trucking and taxicab companies. Manufacturing is at an alltime high as millions of home receivers, broadcasting equipment, etc., are produced. Television receivers are now in regular production.

All of this means that OPPOR-TUNITY IS HERE . . . Now!

Every page in this magazine could be filled with such astounding facts concerning career opportunities available to trained radiomen. The point is, what are you going to do about it? Just figure out for yourself how many good jobs are waiting to be filled. You can't say, "I don't need more training." EVERY radioman needs to increase his technical knowledge if he wants to keep ahead of the competition that is bound to come . . . if he wants to go after — and GET — the better jobs that offer good money and personal security.

If you have a commonplace job. If you have the ambition to hold a position of greater responsibility with higher pay... then a CREI spare time program for self-improvement will help you accomplish your ambition at this opportune time. It costs you nothing to read the interesting facts. Write today for the list of CREI radioengineering courses.

#### MAIL COUPON FOR FREE BOOKLET

If you have bad professional or amateur radio experience and want to make more money, let us prove to you we have the training you need to qualify for a better radio job. To help us intelligently answer your inquiry — PLEASE STATE BRIEFLY YOUR BACKGROUND OF EXPERIENCE, EDUCATION AND PRESENT POSITION.



VETERANS! CREI TRAINING AVAILABLE UNDER THE "G. I." BILL!

#### Capitol Radio Engineering Institute

An Accredited Technical Institute

DEPT RC-4, 16th and Park Road, N. W., Washington 10, D. C.
NEW YORK (7): 170 BROADWAY • SAN FRANCISCO (2): 760 MARKET ST.

CAP	110	ΓI	KADI	U	ENG	INE	ERING	INST	ITUTE
	_	-			-	-	-		

16th & Park Road, N. W., Dept. RC-4, Washington 10, D. C.

Gentlemen: Please send me your free booklet, "CREI training for your better job in RADIO-ELECTRONICS", together with full details of your home study training. I am attaching a brief resume of my experience, education and present position.

			the present po.	3161011.
CHECK	$\Box$	PRACTICAL	RADIO ENGINEERING	
COURSE		PRACTICAL	TELEVISION ENGINEE	DINIC
	_		LECE VISION ENGINEE	KING

NAME	
STREET	
CITY	ZONE STATE

I am entitled to training under the G.I. Bill.

# HERSHEL Hors BETTER BARGAINS ... BIGGER BUYS



Turning Unit BC 375. Approx. 65
M.M.F.D. cond., coils, RF chokes
M.M.F.D. cond., coils, RF chokes
dials, essi'd mice condensers
dials, essi'd mice condensers
MVDC, over \$50.00 in
ports. Cat. No., TU.101

#### CONDENSERS

Cot.	Cap. MFD.	Working Volts	Cost
C110		5000 Oil	\$3.95
C111	3	4000 Oil	\$4.95
C112		1000 Oil	44c
C114	8	600 Oit	95c
C115	2	600 OII	49c
Wassinghe	MIN T MI	D 6000 volts WVD	\$7.95
Westingho	use I MI	D 10,000 volts WV	DC\$12.95

#### VARIABLE CONDENSERS

100 MMFD variable APC type, Cat.	59c
30 MMFD variable APC type, Cat.	25c
12 MMFD variable 1/4° shaft, Cat.	30c

#### CHOKES

95c	Cat.	choke,	150M	HY	o. FC-201	Tho
\$1.49	Çat.	choke,	175M	HY	rdarson 8 lo. FC-202	Tho-
39c					rdarson 1 lo. FC-203	
\$4.95	Cat.	chake,	350M	Н	rdarson 8	Tho



#### **THORDARSON** T 48003

2H-7H 550 MA swing choke size 4½ x 5½ x 5½ squore block crackle case. Cat. No. FC-205.

\$595



#### MICA CAPACITATOR .002 MFD 3000W VDC, Cat. No. 49c

#### IF TRANSFORMER

Mounted in aluminum shield can 1500 KC, with air trimmer, impedence coupled type. Cat. No. T-19.

#### **30MC IF TRANSFORMER**

in square atuminum can, silver 29c sing tuned. Cat. No. T-20.....

#### RECEIVER AND TRANSMITTER


SCR-522. 100-156 MC receiver ond transmitter complete with 18 tubes. Used, in good condition. \$295 Cat. No. RT-10.

#### HALLICRAFTER RECEIVER

R45/ARR7—cantains stal filter, variable I.F. selectivity A.V.C. and A.N.L. Osc. patterned after SX28A Hallicrafter, voltage regulator complete with tubos and power supply components for 110V operation. Cat. No. \$139.50 SX28A.

Mich. Sales add 3% Sales Tax

#### all Orders 7.0.B. Detroit



Minumum Order 1200

> BUY NOW AND SAVE

BM-IFF TRANSMITTER AND RECEIVER

FILAMENT


TRANSFORMER Special \$7495 RCA modulation transformer is conservatively rated at 550 Watt audio to ma

RCA modulation transformer is conservatively rated at 550 Watt audio to modulate that new KW rig.

Really rugged construction with protective flashover gaps, which are adjustable. Terminals and gaps are mounted on a "Mycalex" terminal board. The laminations that moke up this transformer are of high audio quality and are extremely thin, moking it impossible for the care to "chatter or talk."

Audio Wars—550 Sec. #1—450 Mils Sec. #2—80 Mils Turns Rotto—Pri: Sec. #1-1:1 Pri: Sec. #2.5:1 Pri: Sec. #2.75 Mils Sec. #2—80 Mils Turns Rotto—Pri: Sec. #1-1:1 Dri: Sec. #2.75 Mils Sec. #2.80 Mils Turns Rotto—Pri: Sec. #1-1:0 Dri: Sec. #2.75 Mils Sec. #2.80 Mils Sec. #2.80 Mils Turns Rotto—Pri: Sec. #1-1:0 Dri: Sec. #2.75 Mils Sec. #2.75

3 LBS. ASST. RADIO HARDWARE




Westinghouse meter, 0-1 MA movement, 2° round cose, scale catibrated 0-140 and 0-500. In-cludes mounting hard-ware, Cat. No. M-J01. Western Electric meter, 4"

\$2<sup>95</sup>

round, zero center, 0.1/2 MA each side, Cat. No. M-102.

Westinghouse meter, 0-1 RF amps, 2' round case, internal thermocouple, in original box. Includes mounting hardware. Cat. No. M-103. \$295

READRITE 2" SQUARE METER O-5......59c



#### DYNAMOTOR

Power supply—inputs 6 or 12 V, output 500 VDC at 160 MA, mounted on box with circuit breakers, relays, interference filter and two 10 ff. cables, U, S. Govt. surplus, Cat. No. DM: 101.

#### PIN STRAIGHTENER

For miniature tubes—Gov't cost \$4.80 our price—Cat. No. 49c

#### SELSYN MOTORS

The Ideal way of Indicating the position of rotery beams, wind indicator, etc. (400 cycle). Line cord and instructions for 110 2 VAC operation furnished.—Cat. No. SM-for

#### **Hot Spot Specials**

Ass't resisters ½ wan fully insulated, in popular changes, Cat. No. R-5— per 100.....\$1.49 Ass't mica condensers, Cat. No. C-12-per 100.....\$1.9 Ass I mice concensors, Col. No. 1.95
per 100. \$1.95
Water sockets, 4-5-6-7 and 8 prong.
Col. No. WF-4—per 100. \$2.95
12" Utah P. M. Speaker, Ainico #5
with 6f6 output transformer. Col.
No. 5T-100. \$6.95
Ass't knobs push on wood and plastic.
Col. No. KP-100—per 100. \$1.95 6J4.....\$1.50 6J6 . . . . . . . . 95c 955-9004 tubes. Cat. No. T-99.....65c Sockets for acorn tubes. Cat. No. 

Write for FREE Bulletin

#### TRANSFORMERS

Thordarson 6.3 V-4 amps., 6.3 V-4.5 amps., 9.7 V-.5 amp., pri. 110 V AC 25 or 60 cy.—Cat. No. FT-11..... Thorderson prl. 110 V 60 cy.— sec. 6.3 V 6 A, CT—Cat. No. FT-12.

\$1.49

Thordarson 110 V 60 cy. prl., sec. §1.2.5 V, 10 A Ct, 3000 V ins., sec. §2 10 V 3.25 A, Two 5 V 3 A; 6.3 V I A— Cat. No. FT-13.

\$4.95

\$1.95

#### SHALLCROSS ACRA-OHM

AAIKE AA	COND K	.3131 OK3
2,000 ohm	25,000 ohm	70,000 ohm
3,300 ohm	30,000 ohm	75.000 ohm
9,000 ohm	50,000 ohm	100,000 ohm
15,000 ohm	60,000 ohm	160,000 ohm
18,000 ohm	65,000 ohm	600,000 ohm
200		3 \$100

± IW 39c ea.

for 7

#### BUTTERFLY CONDENSERS



Type A frequency range 76 to 300 megacycles to be used with 955 tubes. Cat. Na. BC-1.

Type B frequency range 300 to 1000

megacycles to be used with 368AS door knob tebe. Cat. No. BC-2.

95ca.

#### BC-375-E GENERAL ELECTRIC MOPA TRANSMITTER

MOPA TRANSMITTER

Used as licison transmitter in bombers and ground stations. Frequency range of 200-500 Kc. and 1,500-12,500 Kc. is covered by means of 7 ptg-in tuning units furnished. By slight modification operation on 10 and 20 melers is possible. Osciliotor is self-excited temperature componsated type. Power amplis neutralized class "C" using 211 tube and is equipped with antonna coupling circuit to match practically any antenna. Modulatur lectass "B" using two 211 tubes. Power supplis 24 V. DC dynamotor which furnishes 1,000 V. at 350 M. A. However, transformer 1,000 V. at 350 M. A. However, transformer 5 wats CW, but may be pushed to 150 watts. Complete with tubes, dynamotor, seven tuning units, and

Complete with tubes, symmetric seven funing units, and \$4995 grand new.

#### R44/ARR-5 HIGH FREQUENCY

receiver. Patterned after 5-36A by Hallicrafters. Receives FM and AM signois in the spectrum between 28 and 145 magacycles. Circuit has 14 Jubes including voltage regulator for high frequency ascillator. Has two position selectivity control. Conclains no Internal power supply. Has acorn tubes RF., Osc., and Mixer. Complete with components for power supply including transformer, choke, filter \$1000.

DETROIT 8, MICHIGAN 5249 GRAND RIVER

20% DEPOSIT REQUIRED ON ALL C. O. D. ORDERS

# Start Your Own RADIO SERVICE SHOP

Includes TEST EQUIPMENT, TUBES, PARTS, TOOLS

3 complete going-in-business packages. (If necessary they can be changed to suit yo

There never was a better apportunity than now to start a profitable business of your own. No fuss, no worry, Here's everything you need. Details upon request. Write, wire or phone!



#### Featherweight Miniature

#### TEST INSTRUMENTS

Compact - Accurate - Priced Right!

- Deweled Meter e Range Selector Switch
  All multipliers bridge tested for 1 % accuracy
  Zero adjustment = built in batteries
  Molded bakelite case only 3-15/16° x
  2-7/8° x 2°



#### MODEL 450A

Volt - Ohm -Milliammeter A fine instrument having a sensitivity of 1000 ohms per


Rangest Volts DC 0-5/10/50/500/1000; Mills DC, 0-1; Ohms full scale, 0-5000/50,000/500,000; Ohms center scale, 30/300/3000.

NET complete with batteries 9.75

#### MODEL 451A AC-DC

Volt - Ohm -

A dependable instrument of A dependable instrument of wide utility—sensitivity 1000 ohms per volt.
Ranges: Volts AC, DC, and Output Ranges.
0-10/50/100/500/1000;
Ohms full scale, 500,000.
Ohms center scale, 7200.



#### MODEL 451B

Same instrument as above but has 2500 ohms per volt

NET complete with batteries...... 15.15



Volt - Ohmmeter A superb instrument -100 microampere meter gives 10000 ohms per volt sensi-

tivity.
Ranges: Volts DC.
0-10/50/100/500/1000; Ohms full scale, 0-2000/20,000/200,000/2 Megs; Ohms center scale, 30/300/3000/30,000.

NET complete with batteries. ..... 13.65

#### MODEL 312

Volt - Ohm-Milliammeter

An economy pocket meter featuring a 2" moving vane meter. Reads: AC-DC volts,

0-25/50/125/250; Mills AC-DC, 0-50; Ohms, 100,000; mfd. .05-15. Jacks provide range selection.

NET Complete with cord and plug..... 6.00

#### TURNTABLESTAND



All steel -adjustable -holds turntable 15' above bench -tilts to any position -speeds work -saves time -- prevents damage to parts -- pays for itself on first job -- you need several at this low price.

#### PHILCO BEAM OF LIGHT

Selenium cell only, no holder, postpaid... \$1.80 (Puts new life into Phileo Changers) Sapphire needle only, no mirror, postpaid \$1.20

#### SHORT WAVE RECEIVERS



Hallicrafters \$-38. .... \$47.50 8-40 (Replaces S-20R)..... 89.50 

#### SELENIUM RECTIFIERS



Direct permanent replacement for 11726 -- 11723, etc. No filament -- no socket -- no trouble.

1 to 5 1.08 6 to 49 98c 50 or more 90c

#### V. M. AUTOMATIC CHANGER



A Two Post Changer with well-made mechanism—plays 10° or 12° records intermined. Low pressure crystal pickup. Size 14° x 14°. Packed two to a factory-sealed carton, factory guaranteed.

SPECIAL 1595 CARTON 2995



#### INTERFERENCE FILTERS

A plug type filter eliminates noise when used in line cord of small motors, vacuum cleaners, etc. A "natural" for increased net each...... 82c

#### SLIDE RULE DIALS



Crowe No. 534—direct ratio drive—antique bronze escutcheon 23% x 4'—pointer travel 33%. NET with pilot lamp bracket... \$1.47

#### JEWELLED PILOT 5 LIGHT ASSEMBLIES

- Candelabra screw base for 110 volt lamp.
  - Mount in 1" hole.
  - Lamps removable from front of panel.
  - Available marked 1-2-3 or 4 on back

YOUR CHOICE net

190

Include full remittance with orders of \$3.00 or less. Include 25% deposit with all C.O.D. orders of \$3.00 or more.

#### RADIO TUBES



Get our monthly list of available tubes and discounts. Larg-est available stock of standard brand tubes maintained at

SEND FOR FREE BARGAIN BULLETIN SUPPLY & ENGINEERING CO., Inc. 125 SELDEN AVE. DETROIT 1, MICH.

# SPRAGUE TRADING POST



# STOP RADIO NOISES FROM FLUORESCENT LAMPS!

Radio noises caused by fluorescent lamps CAN be suppressed—easily, quickly and effectively. No lost time or motion. Just install a Sprague IF-37 Filter on each fixture, connecting it directly across the incoming leads. IF-37's are especially designed for the job—and you'll be pleasantly surprised how effective they are in suppressing "hard-to-stop" interference that is so often conducted down the power lines, even to remotely located receivers. Buy them from your nearest Sprague jobber today.



#### SWAP - BUY - SELL

FOR SALE—Stancor =510 P.P. amplitler transformer input with 8" 15w P.M. steaker. Want Rider's manuals =11 and 10: station set-up allocator: 4. 6 or 8 power binoculars. Scope or what have you'r John Repa, Jr., Main St., Richlandtown, P.

WANTED—Stancor battery eliminator to be used as power for car radios when lesting on bench. Young Radio Service, 729 W. Dominick St., Rone, N. Y.

WANTED—Rider manuals—any numbers. For sale: ItCA 5" scope #160; also Philtee siz, gen. 970, like new, E. Vockeroti, 1746 N. Campbell 8t., Chicago 47, Ill.

FOR SALE—Appliance tester complete with instructions. Tests irons, toasters, electric clocks, etc. Only \$5. 8al Badlo Service, 1431 Park Ave. Cranston, R. L.

WANTED—Capacitor checker, any make in kood condition such as BCQ, BF50. CF-1-80 or BN. Also need a point-topoint analyzer and sheaker tester. E. Sujak, 5321 W. 30th Place, Cicero 50, 111.

PART TIME WORK WANTED—Radio mech. Braduate wishes part time job (Saturdays & evenings) in radio service miss, Brooklyn 25, N. Y. (Pr. 4-2025).

FOR SALE—Radio City Products #702 fig. generator, good as new, \$45, or what have you? II. W. Colp, Bridgewater, Nova Scotla, Canada.

WANTED for each or trade: 1 fil. trans. 1.1 to 120v sec. 120v. pri. AC. Also power trans. 120v. PRI-70v and 6.5v secondary. Also 50 m.a. 3½ meter. 1-600v DC. J. R. Reed. 2178 W. 3rd St., Duranko. Colo.

FOR SALE—Ghirardi's "Radio Physics Course" \$2: various other books and magazines. Write for list Phileo =60 table mobel radio, broadcast and short wave, \$12: Hill tank receiver and transmitter, new and complete. \$59. Write for list of other radio articles for sale. Afred Livingstone, 12-01 Ellis Ave., Fair Lawn, N. J.

WANTED—Zenith chassis 5905 with or without tubes and speaker. Cash. State burier and condition of set. Mullins Radio Service. 152 Ella Hanson. Tullahoma.

POSITION WANTED—Electronic technician, Melville grad, AAF radar, first class 'phone license, \$40, New York area, Sicc. Altmann, 1110 College Ave., New York 56, N. Y.

WANTED—Flash-O-Graph (neon) tube, part 3-1424 MS belonging to Fada Radio, model RA, a very old receiver, Will pay each Bettencourt's Experimental & Radio Shop, 75 Rockland St., S. Dartmouth. Mass.

FOR SALE OR EXCHANGE—Magnavox 33-1/3 rpm record player and playback machine. Has built-in 35 mm. still projector. Complete with tubes, loud speaker and connecting cable. Excellent for class lecture work, etc. Lew's B. Thornton. 138-25 Union Turmpike. Flushing, N. Y.

wanted—Complete set of Rider manuals; also Wilcox-Gay portable recorder A-103 dual speed, Herman's Radio Service, 803 W. Locust St., Illoomington, Ill.

FOR SALE—Triplett radio tester in carrying case including v-o-m. signal generator and tube tester in cover. Used very little, \$25. H. J. Krausert, 416 Wilson Ave.. Green Bay, Wisconsin.

WILL TRADE latest N.H.I. course on Badlo and Television for cut-film camera or home recorder. Stanley J. Radwanski. 1536 S. Spanlding Ave., Chicago 23, III.

WANTED-Two tubes, 6N6 or 6AB6 or 6H5. II. & W. Radio & Appliance Co., Julius J. Hoewitz. P.O. Box 1108, San Ankelo, Texas.

FOR SALE—Following tubes at 20% off list: ID5GI: 395; ILD5: IB4T; IE7GT: ID7G: 75; 26; 617G; 683; 6P5G; 685; I28G7: 128F5; 68F5; 6U6; 53; 46; I2A6; 2A4G; 12Z3; 5Z23; 6N7G; 6A4; 6F7; 514G; 39/44; 42 and 43, Joseph Anderson, New Sweden, Malne.

FOR SALE—Weston analyzer, hrand new, #172, \$55. Peter P. Loden, 8749 Crispin St., Philadelphia 36, Pa.

FOR SALE OR SWAP—Radio engineering, electrical and radio servicing books, also assorted Audels books. All new, 1/3 of list, or will swap for test eqpt. Walter farael, 97 Washington Ave., Winthrop 52, Mass.

FOR SALE—One 5Y3 tube; 700v 90 ma, CT. transformer with 5 and 6.3v CT. windings (at 2-3 amps.); 10 HY 100 ma, filter choke; 40 mh, 50 ma, choke; two 100mmf, var. sink, spaced midgets; 50 mmf, var. midget; 15 mmf, doublespace var. condenser. Lee Kent, 6507 N. Bell Ave., Chicago, III.

FOR SALE—400 new and used tubes at low prices. Will sell all or in small amounts. Also have some parts and a few nesed meters. Write for details. Arnold Castner. P.O. Box 297, Hillshoro. N. H.

HELP WANTED—Need radio service man for thriving shot in small midwestern city. Write giving full details of experience and educational background. King's Radio Service. P.O. Box 361, Montpeller, Idaho.

WANTED—RCA Victor service notes for 1939. Cash or trade. What do you need? Nadybol Radlo. 2710 No. Central Park Ave., Chicago 47. Ill.

FOR SALE—Hickek #4900.8 radio set tester, ae & de volts 0 to 2500. 1M per volt; ohms 0 to 10 meg., also cap, and O.P. Adam W. Miller, First St., Meadville, Pa.

FOR SALE—Hickok 188X signal generator complete with D.R. output meter and 100/1000 KC crystal calibrator, now condition, \$100. Precision 912P tube checker complete with latest charts, less than year old, \$37.50, 25% down, balance C.O.D. Cupples Radio Service, 2607 Broadway, Galveston, Texas.

WANTED—Input I.F. transformer and osc. coil assembly for Majestic 15. Cush or trade. What do you need? Hiddle Radio Service, 15 George St., Milford, N. H.

FOR SALE OR TRADE—L912 Precision tube toster. Perfect condition: 5-tube 1947 model ECA radio & automatic record changer, walnut cabinet, cost \$89.50, sacrifice at \$79.50, Like new, W.J. Phillips, Box 433, Belington, W. Va.

FDR SALE—Radio-Craft and Service magazines, 1936 to 1946, 15c per copy or \$1.50 per year. All lave covers. Radio News, 1922 to 1930, 10c per copy, or \$1 per year. Majestic clussis 420 gc-dc battery portable, all new tubes, \$24. Also, phonograph cabinet. \$6. Write for details. Lawrence Roeshot, 77 Church St. Wilkes-Barre, Pa.

WANTED—Short wave receiver. Have Arkus A2F. 35mm. Ft and other camera eitht. to trade. Also scarce tubes and parts to trade or soil. H. Gurshewits, 247 Chester St., Brouklipa 12, N. X.

FOR SALE—U.T.C. type PA-2L6 output transformer. \$11; Hallierafters S-4lW receiver, \$28; Simpson #260 v-0-u mere with case, new, \$40; Chekatube #Clil tube checker, \$10. Eugene Wille, \$435 N. 47th St., Milwaukee 10. Wisc.

WORK WANTED—Want spare time radio service work in shop or appliance store in Racine, Kenosha. Milwaukee area of Wisconsin. Saturdays or evenings only. Myron C. Jones, 924 Racine St., Racine, FOR SALE—Seventy-five 3" meters, all kinds of amateur radio parts. The Radio Laboratory, 912 W. 151st St., East Chicago, Indiana.

WANTED—Used tube tester and oscilloscope. Cash or trade. What do you need? Robert Heckman, Earlville, 111.

FOR SALE—W.R.L. MT100 multitester v.o.m.. cust \$18.75, brand new with pair \$1 test leads. Will send postpaid for \$15. Adam Palmer, 1'.0. Box 63. Blacklick, Pa.

FOR SALE—Closing out all my stock at list less 40% or better in quantities. All new tubes including 185: 1H5: 6A7: 68K7: 68U7: 68U7: 77: 12A5: 125K7: 128U7: 6AK5: 6AK6: 6AK6: 6AK6: 6AK6: 6AK6: 6AK6: 25L6: 25L6:

WANTED — Table model tele-receiver. Name, make, model, condition, price and channels covered. Have for sale 75 5016's. new: 50 35Z5's, new. 30% off list, J. W. Smith, 1602 W. Pratt St., Baltimore 23, Md.

URGENTLY NEEDED—New or fairly new 3" or 4" magnetic speaker in good condition and highly sensitive to weak signals as used in some circuits shown in science makazines before the war. Herod Stepanian, Rt. #3, Box 443, Tulare, Calif.

FOR SALE—LL Cooke electrical course, 75 lessons, \$18; 8 vols, McGraw-Hill "Fractical Electricity", \$17; 7 vols, Power Plant Oberation, \$15; 7 vols, Hawkins Electrical Guides, \$3.50. Ed. Tischler, 56 Carey Ave., Wilkes-Barre, 1/a.

FOR SALE—Gen. Ratio arm hox. 7 steps each side c.t. 1000 oluns. Type R10, \$15. Gen. Radio variometer type 107F total ind. at 100° 0.37 millihen. \$15. W.C. Nielson, 60 Kay St., Newport, R. I.

#### YOUR OWN AD RUN HERE FREE

The Sprague Trading Post is a free advertising service to our radio friends. Providing only that it fits in with the spirit of this service, we'll gladly run your own ad in the first available issue of one of the six radio magazines in which this feature appears. Write CARE-FULLY or print. Hold it to 40 words or less, and confine it to

radio subjects. Make sure your meaning is clear. No commercial advertising or advertising offering merchandise to the highest bidder is acceptable. Obviously, Sprague assumes no responsibility in connection with merchandise bought or sold through these columns or the resulting transactions.

Send your ad to

Dept. RC-47, SPRAGUE PRODUCTS COMPANY, North Adams, Mass.

(Jobbing distributing organization for products of the Sprague Electric Co.)

ASK FOR SPRAGUE CAPACITORS and \*KOOLOHM RESISTORS by name!

# SUPERADIO

## A Recent Discovery May Herald a New Radio Era

By HUGO GERNSBACK

N December 18, 1946, Johns Hopkins University of Baltimore announced the discovery of what they termed a new method of radio reception.

By using it, radio broadcast waves may be picked up and detected without the use of radio tubes, electric current, antenna, or condensers.

The discovery was made accidentally by Dr. Donald H. Andrews, Professor of Chemistry, and Dr. Chester Clark of the University staff, with Peggy McEwan, a laboratory technician. They were experimenting with an infrared bolometer, developed during the war for "seeing" in the dark. Connected to the bolometer was a strip of Columbium nitride. The latter, about the size of a pin, was placed in a *cryostat*, which is an instrument that cools objects down to about 15 degrees above absolute zero, or roughly minus 444.4 degrees Fahrenheit.

A loudspeaker was in the bolometer circuit because the scientists found this arrangement more useful than a more complex visual method of checking their results. The experimenters were astounded when suddenly the loudspeaker began to emit a radio program from the local station WBAL.

Later experiments confirmed the fact that the strange phenomenon was due to the tiny strip of Columbium metal, which when cooled to a few degrees above the absolute zero point, became *superconductive*. In this state the metal becomes highly sensitive to radio frequency currents and acts as a receiver capable of operating a small loudspeaker. Other stations aside from WBAL were brought in on the speaker in subsequent experiments.

The bolometer used by the Johns Hopkins scientists is a copper mounting about one inch in diameter. It contains a threadlike ribbon of Columbium nitride, connected to two wire leads. This is the heart of the bolometer, which is exceedingly sensitive to infra-red waves. But that it was even more sensitive to radio waves caused a sensation!

Said the scientists—with commendable restraint:

"No claim is made for the device as a revolutionary discovery which will change all accepted methods of radio reception.

"But the inescapable fact is evident that a small ribbon of Columbium which has been nitrided does, under proper operating conditions, become radio-receptive."

To better understand what happens when metals are cooled to a temperature approaching absolute zero, I quote from my article in the February, 1928, issue of SCIENCE & INVENTION (page 883):

"Science now knows that outer space contains no heat whatsoever, and that all space is at an absolute zero,\* which, expressed in figures, is minus 459.4 degrees

\* Recent astronomical researches indicate the temperature in open space of the universe is 3 to 4 degrees above absolute zero.—H. G. Source: Professor Donald Menzel, Harvard Observatory.

Fahrenheit. These are well-known facts, and have been known for years, but the experiments of excessive degrees of cold by Professor Kamerlingh Onnes at the University of Leyden, made during the past few years, have given us a great deal of food for thought. Professor Onnes, by means of liquefying helium, has been able to approach absolute zero closely, reaching the low temperature of minus 457.6 degrees F. At such extremely low temperatures, a number of astonishing things begin to happen.

"It is well known that an electric current heats. If the conductor passes enough current it becomes white hot, as for instance the filament in an incandescent lamp. But if you took the same electric lamp bulb into outer space hundreds of miles above the earth's surface and tried to light it up with the identical current, a most surprising thing would be seen. You would find that it no longer would light, for the simple reason that at such extreme colds, all conductors of electricity lose their resistance entirely. Professor Onnes was able to send tremendous currents through very thin conductors that would ordinarily have become white hot and burned up or volatilized. Under such extreme colds, conductors are termed supra-conductors, because they become supraconductive to the electric current. But that isn't all. Inasmuch as metallic wires in absolute zero lose all resistance, once an electric current is started in a conductor, that current will keep on flowing without stopping. Here we have a sort of perpetual motion, but of course it requires so much power to obtain it that it would not be practical."

The unimaginative will no doubt say that radio is not likely to be revolutionized by the discovery of the Johns Hopkins scientists. It may be contended that the expensive and cumbersome apparatus to generate the excessive cold would make such a radio receiver totally impractical. Granted for the moment. But what will the story be in 10 or 15 years when new research has shown that the same results can be had with comparatively simple and inexpensive means? Radio progress has a habit of picking up unusual odds and ends and turning them into spectacular results. Without the old Edison effect, there would have been no radio tube. Without Hertz's spark coil there would have been no electromagnetic waves to detect and consequently no wireless nor radio.

At this moment the radio phenomenon of the Columbium metal—while superconductive—is not understood at all by scientists. There are several theories on the action, but none so far has given a full explanation. In due time the veil will be lifted—and then we will have real surprises. When that time comes our radio receivers will certainly be totally revolutionized—our entire concepts of (Continued on page 73)

IRE MEMBERS of New England will meet at Cambridge, Mass., on May 17. This is a postponement of the original May 3 date announced in this magazine. The group, now known as the North Atlantic Section of the Institute of Radio Engineers, will gather at the Hotel Continental.

Six technical papers will be read and a large space devoted to exhibits by New England radio and electronic manufacturers. Non-members of the IRE are invited, but advance registration is considered essential as facilities are limited.

The Cincinnati Section of the IRE are also holding a May meeting. Their technical conference will be devoted to problems of television, and will be held May 3.

COLOR TELEVISION licenses have been granted a French concern by Columbia Broadcasting System, it was learned last month. The company, Sadir-Carpentier of Paris, has been granted manufacturing rights for television transmitting and receiving apparatus under all the present Columbia patents.

The company, it was said, will prepare proposals to the French government authorities for establishment of a national color television broadcasting system in France.

A group of the firm's engineers, led by M. Jean A. Widemann, in charge of the television department, are due in the United States early this spring to make a detailed study of CBS techniques, it was reported.

FACSIMILE NEWSPAPERS will be available to the public on a straight subscription basis this Fall, John S. Knight, publisher of the Miami Herald, declared last month. His Herald, he said, has already started experimental transmissions and expects to be the first regular facsimile newspaper.

Bringing the morning paper from the breakfast table to the bed itself, facsimile "is the most radical change in newspaper publishing methods since the invention of typesetting machines," he said.

Members of the *Herald* have already been working several months on problems and details of the revolutionary new method of newspaper publication.

## -RADIO-ELECTRONICS

#### Items Interesting to

AMERICAN BROADCASTING in Europe was described last month as "only fair" by Everett Holles, news editor of station WBBM, Chicago. In Vienna, he states, the Russians have a station which is listened to by 80 percent of the population, while the American radio in nearby Salzburg devotes its broadcasts largely to folk music and food recipes. He also characterized the American broadcast station in Berlin as a "crackerbox."

Reports of the first broadcast to Russia from the new station in Munich, coming through at about the same time as Mr. Holles' report, indicate that overall Russian response was favorable but the programs needed livening up.

A critique from State Department officials in Moscow reported that the announcers' accent was very good, and superior to the BBC, but the British broadcasters, they added, had superior diction. They also reported that there was too much dramatic effort which tended to overemphasize delivery and distract attention from program content. Reception was described as "only fair."

Russians were reported to feel that although the talk on American historical background was "interesting" it was also confusing and long-winded.

LOWER PRICE TRENDS in radio receivers were seen last month with the announcement of a 20-percent cut in the price of a popular Emerson model. Lower prices have also been set on a number of less well-known brands, in some cases the cut being greater than 20 percent.

The Emerson cut, according to the president of the company, Benjamin Abrams, was made to widen the consumer market and step up production to a point where suppliers of raw materials and components would be warranted in quoting lower bids as a result of manufacturing and overhead economies on their own volume.

The transmitter which broadcasts one of the frequencies from WWV. Radio-frequency stage is at left, a.f. amplifier center and the control panel at

right.



Investigators discovered that the 110-mc signals were beat against a 103-mc oscillator in the plane receivers to produce an i.f. of approximately 7 megacycles. Signals from WGYN, on 96.1 mc, produce the same i.f. when beaten against the 103-mc oscillator. It is presumed that the receiver input circuits were not sufficiently selective to reject signals from the broadcast station 14 megacycles off the tuned frequency, the "mirror image" twice the intermediate frequency from the channel.

The trouble, which is suspected to be one of the factors which led to the crash-landing of an American Airlines DC-3 plane on a beach near New York City last January, has been cleared up by filter circuits in the receivers.


STANDARD FREQUENCIES broadcast by the Bureau of Standards station WWV have been increased to 8, ranging from 2.5 to 35 mc. The 4 new frequencies are 20, 25, 30 and 35 megacycles. Accuracy of the standard broadcast frequencies has been increased fivefold, and is now better than 1 part in 50 million.

A total of eight radio frequencies (2.5, 5, 10, 15, 20, 25, 30 and 35 mc) is now given. Seven or more transmitters are on the air at all times, day and night. This insures reliable coverage of the United States and extensive coverage of other parts of the world.

The services are: 1. standard radio frequencies, 2. time announcements, 3. standard time intervals, 4. standard audio frequencies, 5. standard musical pitch, 440 cycles per second, corresponding to A above middle C, 6. radio propagation disturbance warning notices. All of the frequencies are useful for field intensity recording by persons interested in studies of radio propagation. The 4 highest frequencies are broadcast particularly for this purpose. The radio frequencies and other data are:

	adio	Tin		Power	Audio	
free	quency	broad		output,		
n	ic/sec.	ES	ST	kw.	cycles/sec.	
2.	5 7	pm to	9 am	1.	440	
5	7	pm to	7 am	10.	440	
5	7 :	anı to	7 pm	10.	440 and 4000	
10	co	ntinu	ously	10.	440 and 4000	
15	cc	ntinu	ously	10.	440 and 4000	
20	cc	ntinu	ously	0.1	440 and 4000	
25	co	ntinu	ously	0.1	440 and 4000	
30	C	ontinu	ously	0.1	440	
35	C	ontinu	ously	0.1	440	
	-		1.1	2 41	33731737	

The station call letters, WWV, and other announcements in voice are given each hour and half hour.



# MONTHLY REVIEW-

#### the Radio Technician -

ELECTRONIC COMPUTERS for weather forecasting may be a step toward control of weather according to Dr. V. K. Zworykin of RCA. "The hope for effective weather control rests in the fact that the condition preceding many of the weather processes which it may be desirable to control is essentially unstable," he explained. They are "characterized by the accumulation of large amounts of potential energy during an extended period.

"Thus, while the energy finally released may be enormous, that required to trigger the release may be quite modest. Furthermore, the magnitude of the triggering energy required will greatly depend on the time and place at which it is applied. Since the electronic forecaster should make it possible to observe the effect of applying given amounts of energy at different points of the weather map almost instantaneously, it will point the way to the most economic measures which will lead to the desired change in the evolution of the weather."

Control methods might include blackening or whitening strategic areas, causing convection currents in the air above them.

HOW DE FOREST DISCOVERED and perfected the vacuum tube oscillator is told by F. J. Mann in a story reviewing the history of the Federal Telephone and Radio Corporation in last month's issue of Electrical Communication.

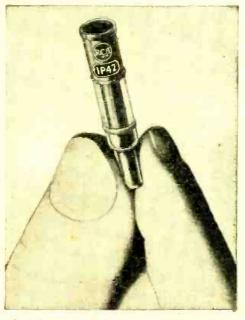
The vacuum tube oscillator, came into being in 1912 while Dr. de Forest was head of research in the laboratory of the Federal Telegraph Company, predecessor of Federal Telephone and Radio Corporation. The audion had recently been adapted to use as an amplifier and investigation was under way to find means of eliminating annoying howls and squealing which accompanied the tube's amplifying functions. Dr. de Forest soon determined that the tubes were producing not only audible squeals but inaudible radio frequencies as well. Thus was born the device which, together with the audion amplifier, introduced the science of electronics.

NINE OUT OF TEN PEOPLE intend to buy a television receiver sooner or later, according to a recent survey by students of New York's City College. Only 6 per cent, however, were ready to buy immediately. Prices they were willing to pay ranged from \$150 to \$500, with the majority wanting a set at less than \$250.

A RADAR - BEACON AIRLINE across the entire United States will be set up this year, according to the Navy Bureau of Aeronautics.

A PEANUT PHOTOTUBE, recently released by the Radio Corporation of America, is expected to have new uses in industry. The new electron tube, designated RCA-1P42, is the smallest phototube ever offered commercially. About the size of a .22 caliber long rifle cartridge, it has a maximum diameter of only ¼ inch and an overall length just under 1-13/32 inch. It is activated by light entering through a tiny window at its larger end.

Comparing favorably with larger phototubes in sensitivity, the tiny new tube is expected to find many applications in business and industry, particularly in devices and machines where the size of former phototubes has been a problem. In multiple-circuit control devices, the new tube makes possible either smaller devices or more circuits in the same space. In animated signs, for example, where each phototube is individually wired to a light in the corresponding position on the signboard, many more of the new smaller 1P42 tubes may be used in a given area. When light, projected through slides or film, falls on and activates the more closely spaced tubes, sharper and clearer pictures can be reproduced on the lighted signboard.



The new photocell has a diameter of 1/4 inch.

SCIENTIFIC AWARDS were granted last month by the Institute of Radio Engineers to Dr. Albert Rose of the RCA Laboratories, Princeton, N. J., and J. R. Pierce, Technical Staff of the Bell Telephone Laboratories. The two scientists were granted the Morris Liebmann Memorial Prize for 1946, Dr. Rose for his work in developing the Orthicon television camera tube, and Mr. Pierce for his development of the travelling-wave tube.

Twenty-five engineers and scientists were also elected to Fellowships in the

IRE. These included: Benjamin DeF. Bayley and Frank H. R. Pounsett of Canada; Pedro J. Noizeux of Argentina; Sir Robert Watson-Watts of England and the following from the United States: George P. Adair, George L. Beers, Lloyd V. Berkner, Edward L. Bowles, Robert F. Fields, Donald G. Fink, W. W. Hansen, Capt. David W. Hull, USN; Fred V. Hunt, Karl G. Jansky, Ray D. Kell, Charles V. Litton, James W. McRae, I. E. Mouromtseff, D. E. Noble, R. M. Page, J. A. Pierce, C. A. Priest, W. W. Salisbury, E. N. Wendell and R. S. Burnap.

CHIEF SIGNAL OFFICER of the U.S. Army is now Major General Spencer B. Akin, who succeeds Major General Harry C. Ingles, retired.



General Akin, New Chief Signal Officer.

General Akin was born in Greenville, Mississippi in 1889. He graduated from Virginia Military Institute and was appointed a second lieutenant of infantry in 1910. His career included service in the Philippines (1911) at various points in the United States, the Canal Zone, and, in 1941, again in the Philippines area.

He became Signal Officer of the U. S. forces in the Far East, later accompanying General MacArthur to Australia and acting as his Chief Signal Officer. He also served as Chief of Signal Intelligence Service and of Radar and Radio Counter-Measures Service in the Far East, the Southwest Pacific Area and the Army Forces of the Pacific.

During World War II, in addition to his other duties, he established and became Chief of the Research Section of General Headquarters, Southwest Pacific Area.

For his services in the defense of the Philippines he was awarded both the Distinguished Service Cross and the Distinguished Service Medal. General Akin has received no less than 7 other U. S. and foreign decorations, including the Philippine Commonwealth Distinguished Service Star. Most of these awards and decorations were won during the Second World War.

# ANTENNA PRINCIPLES

Part V—Directional Arrays for 300 Megacycles and Higher

#### By JORDAN McQUAY

NTENNAS designed to operate in the u.h.f. region of the radio spectrum—above 300 megacycles—employ most of the basic principles of antenna technique but also introduce some entirely new concepts of radio transmission and reception. Chief among these is the high degree of directivity obtained through use of antenna arrays.

An array—as described in previous articles of this series—is an arrangement of antenna elements. One or more radiating dipoles in conjunction with one or more reflectors, directors, or other dipoles, are used to provide, through their combined action or interaction, considerable directivity and consequent large antenna gain. An array may consist of a large number of elements (Photo A) or a minimum of two elements (Fig. 2).

As in other antennas, a transmitting array is the same as a receiving array, both electrically and structurally. Their functions are reciprocal.

The size of an antenna array is directly proportional to the operating wavelength. Theoretically, an array might be constructed for use at any wavelength. Practically, however, this tends to be impractical for waves longer than about 1 meter (or frequencies smaller than 300 mc) because of the direct relationship between wavelength and the physical size of the antenna elements.

For instance, an adequate directional array for operation at 100 meters might

Photo by U.S. Army Signal Corps
Photo A-Billboard array used by Army radar.

conceivably be a quarter-mile long and almost as high!

Primarily for this reason, use of complex directional arrays is usually confined to the transmission and reception of radio waves less than 1 meter in length. And the full range of usefulness of arrays extends down to about 10 centimeters in length.\*

Radio waves less than 1 meter in length have quasi-optical characteris-

tics. They act very much like infrared light waves.

With a suitable radiating array, u.h.f waves may be confined and focused into a very narrow beam of r.f. energy, and then directed toward a similar receiving array. These radio waves travel along direct or semioptical paths. There is no ground wave. Propagation does not depend upon the sky wave, as in the low frequencies.

Arrays used for either transmission

or reception are mounted at least 12 wavelengths above ground in normal practice. Thus, they are considered as functioning in free space and independent of ground effects.

Dipole elements, whether radiating or parasitic, are usually constructed of conductive tubing. Metal rods can also be used, however, since microwave energy is confined to the *outside* of such metals.

All elements of an array are mounted in a fixed position. If mobility in any direction is desired, the entire array is moved without disturbing the relative positions of the elements: dipoles, reflector, or directors.

U.h.f. signals transmitted by an array of horizontally mounted dipoles are horizontally polarized, and such signals can be clearly and strongly received only by an array consisting of horizontally mounted receiving dipoles. Similarly, an array of vertically arranged elements will send signals that

\* At wavelengths of less than 10 centimeters, arrays are replaced by parabolic reflectors, lens systems, horns, and other radiating devices which will be discussed in the next issue of RADIO-CRAFT.

are vertically polarized and can be received well only by a vertically arranged receiving array.

Horizontally polarized waves are more generally used in u.h.f. practice because, unlike their vertical counterpart, they are not attenuated when passing close to the earth's surface.

Thus, the position (horizontal or vertical) of the various elements of an array in any plane determines the

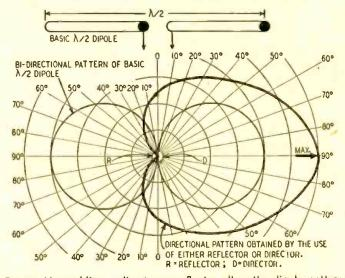


Fig. I—How adding a director or reflector alters the dipole pattern.

polarity of the microwaves sent or received.

The number and structural arrangement of the elements determine the pattern of field strength or field intensity. Thus they affect the power gain and the degree of directivity of the array. Extremely directional antenna arrays may have directional patterns only a few degrees in width (generally measured at half-power points).

Even though u.h.f. arrays provide a limited range of transmission, this high degree of directivity is a distinct advantage. It permits multiple use of the same wavelength by countless stations having only small geographic separation. The high resolving power of u.h.f. waves has made possible radar and other navigational aids for airplanes and ships at sea. In this uncrowded region of the radio spectrum, wide bands are available for single channels useful to television, facsimile, and carrier telephony.

Directivity provides either an effective increase in transmitter power or receiver sensitivity, depending upon use of the antenna array. The same directional characteristics apply to receiving

as well as transmitting arrays, resulting in very large power gain between the two points.

Use of ultra high frequencies simplifies general system design, since the physical dimensions of the components or elements of the circuits are of the same order as the length of the radio waves passing through the equipment.

For this reason, in u.h.f. technique it's desirable to have a visual conception of the actual length of the radio waves being transmitted or received.

Simplest of all antennas is a halfwave dipole isolated completely in free space.

If it were possible to feed energy either to one end or the center of such a theoretical dipole, radiation would take place at right angles to the dipole.

Since, in normal u.h.f. practice, the radiating dipoles are usually situated in a horizontal position with respect to the earth, this theoretical dipole (and all arrays that follow) will be considered in terms of the horizontal position. (All dipoles and arrays discussed transmit or receive horizontally polarized waves.)

The complete shape of the radiation pattern of the theoretical dipole in free space resembles a doughnut, with the dipole passing through the center (RADIO-CRAFT, December 1946, p. 23). A horizontal cross section of the pattern resembles a figure eight in shape, and is bidirectional (Fig. 1).

#### Reflectors

This bidirectional radiation of a halfwave dipole may be affected by reflectors or directors, parasitic elements assisting in the unidirectional concentration of energy.

A reflector is placed behind a radiating dipole, in a position opposite in direction to the desired field of maximum intensity. But a director is placed

before, or in front of, the radiating dipole, in a position toward the desired field of maximum intensity. Neither type of element is electrically connected to the radiating or receiving circuit.

The simplest type of reflector consists of a single piece of rod or tubing, very similar in shape and general appearance to the radiating dipole. However, the reflector is slightly longer than the radiating dipole.

Such a reflector is mounted parallel to and about one-quarter wave behind the dipole. A typical arrangement (Fig. 2) employs a reflector 5 percent longer than the center-fed half-wave dipole. spaced 0.2h behind the radiator. The reflector is entirely parasitic in nature. It absorbs power from the dipole and then reradiates it, acting somewhat like a second dipole. Length and spacing of the reflector cause the reradiation to have a phase and polarity relation with the original radiation such that the two fields of intensity add in the desired direction of power gain and cancel in the opposite direction.

Only a small amount of energy travels beyond the reflector, because the two fields cancel when they are of opposite polarity and phase. However, reflected energy arrives back at the dipole with the same polarity and in phase with the radiating dipole, adding to the field intensity in a direction opposite to the reflector. The resultant field-strength pattern (Fig. 1) reveals pronounced directivity at right angles to the dipole.

#### **Directors**

A director is similar in shape and construction to a reflector, but is slightly shorter than the radiating dipole. The director is placed parallel to and about one-tenth wave in front of the dipole. It is a parasitic element, unconnected to a source of circuit energy, and consists of a single

sists of a single picce of rod or tubing.



British Official Photo
Photo B-Radar antenna in Beaufighter nose.

A typical arrangement (Fig. 2) employs a director 5 percent shorter than the center-fed half-wave dipole, spaced 0.1 $\lambda$  in front of it.

The director acts as a second dipole by absorbing power from the radiating dipole and then reradiating it. However, due to length and spacing of the director the reradiation has a phase and polarity relation with the original radiation such that the two fields of intensity add in one direction and cancel in the opposite direction. The resultant field-strength pattern is similar to the pattern with a dipole and a reflector.

An example of the practical use of a radiating dipole and a director is the radar antenna (Photo B) used on many airplanes, where economy of space is a factor.

In summary, directors and reflectors exert somewhat similar influences on a radiating dipole when used separately. When used in combination, directional

(Continued on page 69)

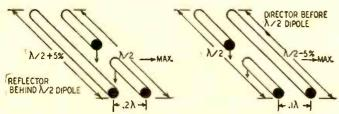
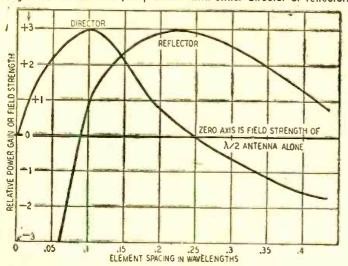



Fig. 2-Same directivity is provided with either director or reflector.



British Official Photo
Photo C, above—A 4-element Yagi array under RAF night-fighter nose.

Fig. 3, left-Effect of spacing of parasitic element on antenna gain.

# New "Prismatone" Organ



New and Simple "Tone-Wheel" Electronic Musical Instrument Combines Sound With Striking Color Effects

The projector which produces the Prismatone's modulated light band.

HE Prismatone promises to be by far the most attractive of all the lower-priced electronic music instruments. Like all electronic instruments, however, it requires a skilled operator. Music is picked up from its keyboard of colored light with a pair of photoelectric cells. The colors, incidentally, are only for the musician's benefit-white light would produce the same tones, but the colors enable the player to distinguish notes more easily.

This instrument is the invention of Leslie Gould, well known Connecticut inventor of many electronic devices. RADIO-CRAFT in the past has described several electronic musical devices invented by Mr. Gould; last August we printed his newest development, the Sonicator, a radar-like instrument for small boats.

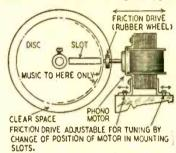
The instrument works on the tonewheel principle. A translucent disc spinning ahead of a light breaks up the light into rapidly alternating patterns of light and shade. If the pattern on the disc is uniform, the frequency of the pattern projected through the edge of the disc is greater than that projected nearer the center, because of the greater speed at which the outer parts of the wheel move. Two photoelectric cells mounted on convenient handles are held in the light beam and pick up the interrupted pattern. They then translate it into electrical voltages of the same frequency, which are amplified to produce musical notes.

A small lantern-slide projector is the heart of this instrument. A slotted mask limits the projected light to a broad band, which is broken up by the tone wheel. The dark portions of the wheel separate the "keys," while dyes on the translucent portion give them their

Tone-wheel instruments have been constructed of metal, with holes to pass the light. The Prismatone can be adapted to this type of wheel by covering the slot with a strip of transparent plastic, which can be colored in rows to produce the keyboard.

Mr. Gould's instrument uses the tone wheel shown below. It is made of a heavy plastic resembling transparent

celluloid. The pattern was impressed on it by coating the disc with a sensitizing emulsion and transferring the pattern




I-End view showing slot and rim drive.


photographically from a hand-drawn negative. The wheel is mounted in a small lantern-slide projector, as shown in Fig. 1 and the two photos.

A small phonograph motor drives the wheel. By mounting it on a slotted base, its rubber rim drive can be moved in and out on the tone wheel to vary the speed. That is how the instrument is tuned. Such tuning has the advantage that all

(Continued on page 63)



Front view. Friction drive slides in or out on wheel rim for tuning.




This photo of the tone wheel may be used as a pattern for reproduction.

#### How to Convert the SCR-522's Transmitter to Amateur Use

ERHAPS the v.h.f. set best known and most widely used during the recent war was the equipment known under the Army designation of SCR-522. This over-all designation was given to a fairly compact and very efficient little unit operating in the region 100 to 156 mc. The SCR-522 comprises the following units:

Transmitter—BC-625 (Type T.5017)
Receiver—BC-624 (Type R-5019)
Dynamotor unit PE-94 (Type 5016)
Rack—FT-244 (Type 5009)
Case CS-80 (Type TR-5043)
Control Box BC-602 (Type 5003)
Jack Boxes (crew interphone) BC-629,
BC-630 and BC-631

Recently, the SCR-522's were turned loose on the surplus market at astonishingly low prices, considering the nature of the equipment, thereby giving the hams of this country an opportunity for getting on 144 mc with excellent rigs. Complete SCR-522's, including transmitter and receiver as well as dynamotor and accessories, can be picked up at anywhere from \$25 to \$90, depending upon the individual surplus dealer. Separate units, such as the BC-625 transmitters or the BC-624 receivers, may be found at some surplus stores for as little as \$10. In one instance



Top switches: Oscillator, Frequency Multiplier, Power Amplifier. Bottom: Meter and Crystal.

(Oklahoma City) these units sold for \$5 each. Needless to say, one could not begin to build such equipment at these prices.

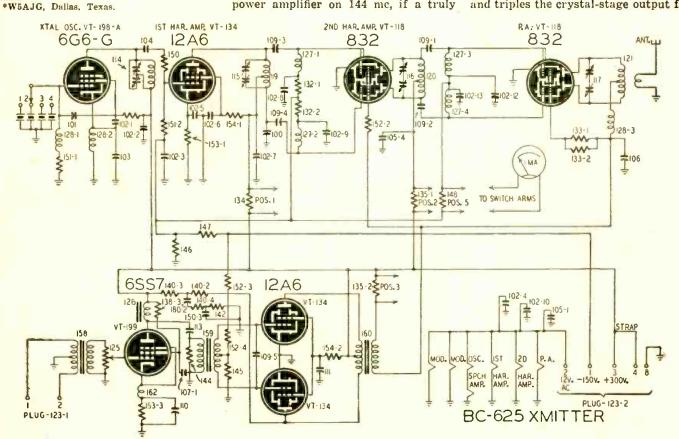
The BC-625 transmitter, with practically no changes to speak of, makes an excellent little low-power job for the mobile or home station. Being crystal-controlled with built-in modulator and excellent signal stability, it will give an admirable account of itself. Alternatively, it may be used to drive a husky power amplifier on 144 mc, if a truly

rock-crushing signal is wanted.

The BC-625 transmitter has seven tubes. These are:

The first stage uses a crystal oscillator tube VT-198-A (6G6-G). The plate circuit operates at twice the crystal frequency—such crystal frequency being between 8.000 and 8,255 kc to fall within the 144-148-mc amateur band—thus bringing the output of the first stage to 16 mc.

The second stage is a VT-134 (12A6) and triples the crystal-stage output fre-



Complete schematic of the converted BC-625. Very little work was necessary to make this an excellent transmitter on the 144-mc band.

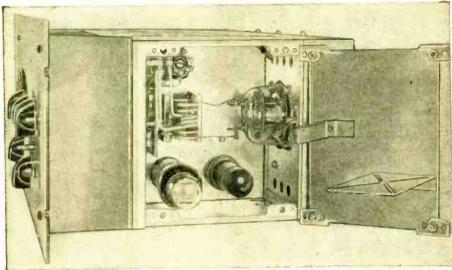
quency of 16 mc. That is, the second-stage output is multiplied to 48 mc.

The third stage is also a tripler, but here the v.h.f.-type tube 832 (VT-118) is brought into play. This is a very efficient little bottle, by now well known to the amateurs, and works wonderfully well in the v.h.f. spectrum. This 832 stage, being a tripler, converts the incoming 48-mc energy from the output of the second stage to the desired final frequency of 144 mc. The plate circuit of this stage utilizes a hairpin line-type

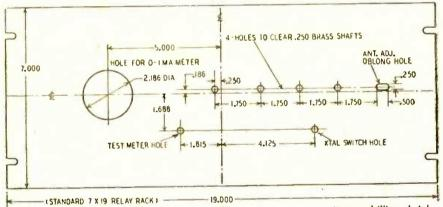
of tank condenser for maximum tripler efficiency, although a butterfly-type split-stator condenser is bridged across it for tuning purposes.

The final r.f. stage makes use of another 832 (VT-118) operating straight through for a power amplifier. This feeds the antenna which can be anything from a 20-ohm to 500-ohm load. Variable coupling is provided by a swinging link and all coils and lines are silverplated throughout.


The audio section of the BC-625 con-



End view of final amplifier compartment showing 832 amplifier. Note shield on the cover.



This front panel drawing is dimensioned so the constructor may use it as a drilling sketch.



Top view of transmitter, showing how extension shafts are fastened to the original dials.

sists of the speech amplifier tube, a type VT-199 (6SS7), which is actuated by a carbon mike, a 500-ohm line from the station speech amplifier, or equivalent. This stage is then coupled to the pushpull modulator stage consisting of two type VT-134's (12A6's), which in turn modulates the plate and screen of the final 832 r.f. amplifier as well as the screen of the 832 tripler driver stage which drives the final. This is a trick seldom seen in amateur practice, but which it might be well to emulate on the v.h.f.'s.

Hardly any changes are required to adapt this Army SCR-522 to the 2-meter band. Here at W5AJG, these modifications took the following lines, although after a look or two at the equipment, each ham no doubt will have his own ideas.

Since fixed-station operating is desired from the home location, and because of a future possibility of changing the role of the 522 from a complete transmitter to a driver for more power (everybody dreams of more power), it was decided not to use the rack (FT-244), nor the case (CS-80), but to remove the transmitter (BC-625) and mount it upon a standard 7x19-inch relay-rack aluminum panel.

#### Layout and construction

The panel was laid out according to the drilling sketch on this page and two mounting brackets were made to bolt to the transmitter chassis. All controls are brought out to the front panel and tuning is done in the conventional way. The photographs showing the modified views will bring out the details clearly. At this point it is well to mention the push-button ratchet-type tuning system originally used. An ingenious arrangement to be sure-one that could be applied to ham use, no doubt-but to avoid complications and too heavy brain work, it was scuttled in favor of regular tuning knobs.

As well as shifting to any of four preset channels, this push-button arrangement also selected the proper crystal at the same time and also tuned the BC-624 receiver—but that is another story.

A new 4-position crystal switch is brought out through the front panel for selection of any one of 4 crystals from 8,000 to 8,225 kc. The original crystal switch was removed and the wiring merely substituted on the new switch. In the old arrangement, the 3 crystals not in use were grounded. In the modified arrangement, this was not done—mainly to simplify the contact arrangement needed.

The oscillator and frequency-multiplier tuning knobs as well as the final amplifier plate tuning are lined up in a group of four along the middle right of the panel. These shafts were made by sawing the correct length of ¼-inch brass welding rod and drilling and tapping one end for 8/32 threads. Each shaft is thus merely screwed down tight to its proper tuning-condenser control in the original transmitter, since each shaft

(Continued on page 75)

# TELEVISION FOR TODAY

#### Part XI—Electromagnetic and Electrostatic Deflection Systems

COMPLETE electrostatic deflection system, combining the synchronizing and deflecting circuits is shown in Fig. 1. Detection and clipping occur in the synchronizing pulse detector which is one half of a 6H6. The time constant of R1 and C1, in the detector load network, produces a bias across C1 which permits conduction through the tube only at the synchronizing pulses. At these moments, the charge on C1 is replenished and the pulse of current develops a pulse across R2. From R2 the pulse is transmitted through L1 and the .05-µf condenser to the 1852 pulse amplifier. L1 maintains the high-frequency response of the transfer network from the detector. Square waves contain many harmonics and loss of the higher-frequency components would round out the steep sides of the pulse and destroy the sharp, clean trigger action. The 1852 amplifies the pulse while completely removing any vestiges of image signal that may still be attached to it. The output network of the 1852 consists of a 5,000- and a 20,000-ohm series resistor. The pulses are separated by R-C filters in the branches leading to the horizontal and vertical sweep oscillators. The grid circuit of the horizontal oscillator has a high-pass filter composed of a 50-unf condenser and a 2,200-ohm resistor. Because of the extremely low time constant, only the sudden changes at the start and end of each pulse are effective in producing pips across the 2,200-ohm resistor.

At the input to the vertical sweep oscillator, we find a long time-constant filter, determined by a 2.2-megohm resistor and a 0.001-µf condenser. A second 2.2-megohm resistor is shunted to ground to complete the d.c. path for any electrons caught in the grid circuit.

Both sweep oscillators are cathodecoupled multivibrators. Each is synchro-

#### By MILTON S. KIVER

nized by a negative pulse, which drives one half of the multivibrator into cut-off and forces the other half into conduction. This discharges the saw-tooth generating condensers C2 and C3 and causes the beam to retrace into position for the following line, C2 is the chargedischarge condenser in the horizontal circuit; C3 performs the same function in the vertical circuit. Condenser C2 is charged through the 470,000-ohm resistor and the 500,000-ohm width control during the interval that the half of the multivibrator to which it is attached is nonconducting. The position of the movable arm of the potentiometer determines how fast C2 charges. This in turn controls the horizontal sweep of the electron beam. In the vertical system, there is no direct control of the charging of C3. Instead, the height control is connected as a volume control and the proper amount of saw-tooth voltage tapped off.

#### The sweep circuit amplifiers

The 6F8-G horizontal sweep amplifier is a conventional double triode functioning as an amplifier and phase inverter to develop a balanced output for the horizontal deflection plates of the cathode-ray tube. Tracing the leads from C4 and C5, we note that, besides going directly to the horizontal deflection plates, they are also attached, through 2.2-megohm resistors, to a centering network. The saw-tooth deflection voltages are placed across the 2.2-megohm resistors while a d.c. centering voltage is fed through the resistors to the plates.

In the vertical deflection system the layout is almost identical, the only difference, necessitated by the variation in saw-tooth frequency being in values of certain parts.

The method of centering the electron beam is simple. Two parallel 1-megohm potentiometers form a resistance network. A third parallel branch across the potentiometers contains two 470,000ohm resistors in series with each other. From the connection between the two 470,000-ohm resistors, leads run to one horizontal and one vertical deflection plate. From the movable arm of each of the 1-megohm potentiometers there is a connection to the other vertical or horizontal deflection plate. As long as the movable arm of each potentiometer is at its midpoint, no difference of potential will exist between either the two vertical or the two horizontal plates. If the beam does not position correctly, adjustment of the proper centering or positioning potentiometer will bring the beam to its proper place.

The centering controls are placed as close to the highest cathode-ray tube potential as possible to avoid affecting adversely the electron beam. Physically, in the cathode-ray tube, the deflection plates are located well within the electric field of the second anode. To reduce distortion of the field as much as possible, static voltages on the plates are at the second-anode voltage. The saw-tooth deflection voltages then vary the deflection-plate potential for a linear deflection of the beam.

In certain television receivers, with small screens, single-ended amplifiers are used. In such a receiver, one plate of each deflection set must be tied directly to the second anode while the second plate of the set is varied above or below this fixed potential for deflection of the beam. When the beam is at either edge of the screen, the potential of the second plate may vary considerably from that of the other plate or the second anode. The accelerating field is then distorted and the beam is thrown out of focus. The visual result is a

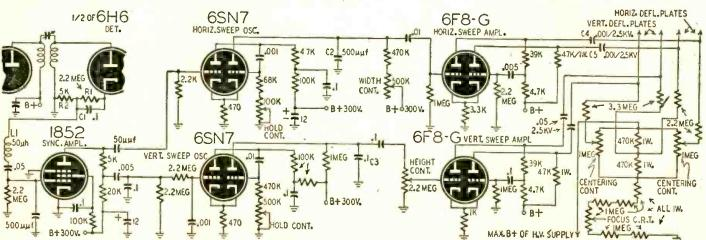


Fig. I—A typical system for electrostatic deflection of the cathode ray. This method is employed in many small television receivers.

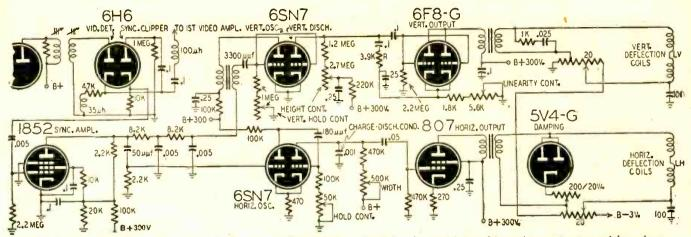


Fig. 2—Complete electromagnetic deflection system. This is better adapted to larger tubes and is used in most commercial receivers.

blurred image at one edge. With balanced deflection, the field is symmetrical and beam defocusing at the edges does not occur.

#### Magnetic deflection systems

A complete electromagnetic deflection system is shown in Fig. 2. Essentially it contains the same sequence of circuits found in the electrostatic system and, as such, requires little additional explanation. However, we are now dealing with a set of deflection coils instead of deflection plates, so certain differences do exist. One is the type of voltage that must be applied across the deflection coils to obtain proper deflection of the electron beam. With deflection plates, a saw-tooth voltage variation across the plates produced a corresponding variation in the electric field between them. Since the electron beam follows in step the electric field variations, the proper pattern is traced out.

Suppose we apply the same deflection voltage to a set of deflection coils. The pattern, as seen on the cathode-ray screen, will have marked traces of nonlinearity because a saw-tooth voltage across an inductance does not produce a saw-tooth current. The electrical inertia of inductance will not permit the current through the circuit to change instantaneously. If we apply a rectan-

flecting coils. Each is shown in Fig. 3, together with an equivalent diagram of the output circuit. In the triode amplifier (Fig. 3-a) the resistance of the tube (about 10,000 ohms) represents a significant amount of resistance. The inductance L is the reflected impedance of the coil and, for all practical purposes, is purely inductive. Hence, the load into which the tube must work contains a resistance and an inductance. The current through the inductance must be a saw-tooth current, since this, transferred through the transformer to the deflecting coil itself, will deflect the beam in the proper manner. The object, then, is to determine what form of voltage, applied to the input terminals (in this case, the grid of the tube), will produce a saw-tooth current through the transformer primary.

The development of this voltage is shown in Fig. 4. The separate voltages necessary for the resistor and the coil are shown. By combining both voltages within one wave form, we will obtain a saw-tooth current when applied across a combined resistance and inductance. This, then, is the voltage that must be applied to the grid of the final amplifier.

The problem of developing this wave shape from the synchronizing pulse of the incoming video signal can be determined by circuit analysis using differ-

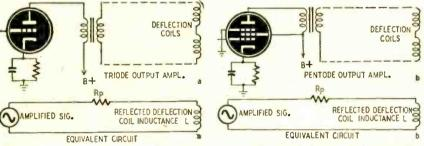


Fig. 3—Typical triode and pentode output sweep amplifiers and their equivalent circuits.

gular pulse of voltage across a coil, the current through it will be saw-tooth in form. In practice, however, we do not have a purely inductive deflecting circuit, but rather inductance and resistance. Consequently, modification of the square-topped wave is necessary. The exact modification needed will depend upon the resistance and the circuit. Let us consider the two types of output amplifiers which are used to drive the de-

ential calculus. The result indicates that if a resistor and a condenser are connected in series and placed across the output of the synchronizing oscillator, the desired wave form will be obtained. Hence, in the vertical system of Fig. 2, the charge-discharge circuit (C, R) is composed of a 0.1-µf condenser in series with a 3,900-ohm resistor. Note that the full voltage from both resistor and condenser must be taken. Previ-

ously, for the electrostatic case, only the condenser voltage was necessary.

The importance of obtaining proper wave form cannot be overestimated, especially with large-screen tubes. An improper wave form will show up as nonlinearity or bunching together of the elements, producing a distorted image. Since it is difficult to generate exactly the right wave form, a correcting network is generally included between the point where the deflecting voltage is generated and the final sweep amplifier. The control provided for adjustment is known as the linearity control. In Fig. 2, the 5,600-ohm potentiometer in the cathode circuit of the 6F8-G output tube is the linearity control. With it, the operating point of the amplifier can be shifted along the curved portion of the tube characteristic until the deflecting voltage is "distorted" into proper form.

Close inspection of the entire deflection circuit of Fig. 2 reveals that while the vertical network conforms to the preceding discussion, the horizontal network does not. Here we find only a charge-discharge condenser, without the series resistor. It would seem that the proper wave form is not being generated in this branch of the circuit. Let us examine the output tube of the horizontal system. Since the 807 is a pentode, the circuit of Fig. 3-b will apply. The internal resistance of the pentode is extremely high and completely dominates the plate-circuit impedance. Consequently, a saw-tooth voltage applied to the grid of the tube will produce the required saw-tooth current in the plate circuit. This, in turn, will be coupled to the horizontal deflecting coil. Note that the entire difference between the vertical and horizontal output amplifiers lies in the relative magnitude of the plate resistances. If we replace the pentode with a triode, the deflecting waveform will have to be modified accordingly.

One additional circuit in the electromagnetic deflecting networks requires attention. This is the damping circuit. Damping circuits are needed because of the tendency of the coils to break into oscillation when subject to the rapidly changing voltages during each retrace period. The distributed capacitance and inductance of each coil forms a resonant circuit which is shocked into oscillation.

(Continued on page 62)

# N Britain there are no sponsored broadcast programs. All home-produced radio entertainment is fur-

nished by the BBC in return for the annual fee of \$4, which we pay for the license to use a receiving set. Since nearly 11,000,000 people take out such licenses each year, the BBC's annual income is not too bad. The aim of the BBC is to put on the air daily three alternative programs-high-brow, lowbrow, and middle-brow-which can be received well in any part of these islands by ordinary sets. The high-brow program is a recent innovation and one of the big surprises of the day is the warm welcome given to it by all sections of listeners. Owing to postwar hold-ups we have not yet reached the stage at which the three alternative programmes are available in every remote corner of the country from triple high-power transmitters. The middlebrow and the low-brow programs, however, are radiated by 100-kw stations and can be heard well nearly everywhere-but not quite everywhere.

Britain contains many large areas in which deep, narrow valleys are separated from one another by ranges of hills. There is, further, the big problem of built-up areas, in which the attenuation of radio signals is acute. This is particularly true in the London neighborhood: about 30 percent of our population lives within a 30-mile radius of London.

The London triple transmitter is situated a dozen miles north of the capital at Brookman's Park. Until recently its 877-kc 100-kw middle-brow transmission has been poorly received in homes 40 miles or more away to the south, though in other directions reception has been entirely satisfactory. Fading after dark has been the main trouble. To combat this the BBC has just erected the last word in antifading antennas.

This takes the form of a 500-foot lattice-steel mast which can be readily tuned as a half-wave vertical radiator: 877 kc corresponds to 342.1 meters, or 1,122 feet. The mast is divided into two sections. The lower part, 400 feet in height, stands on 3 hollow cylindrical insulators, each 1 foot high. Between the two sections of the mast is another

# Transatlantic News

#### From our European Correspondent, Major Ralph Hallows

triplet of low-capacitance insulators.

At the junction between the two sections is a platform carrying a variable inductor. At the top of the upper section are radial booms, each 30 feet long, made of tubular steel and joined at their ends by peripheral wires. The ends of the booms are telescopic. The booms and their wires form an adjustable capacitance loading.

The variable inductance coil is connected between the upper and lower portions of the mast. With these and the telescopic booms at the top the inductance and capacitance loading can be so regulated as to provide that distribution of current in the antenna which gives the desired elevational polar diagram, with maximum ground wave and minimum sky wave.

The radiator thus can be closely adjusted to secure the greatest possible no-fading range. The new antenna has proved highly successful, perfectly steady reception being now secured in large areas where fading was once prevalent.

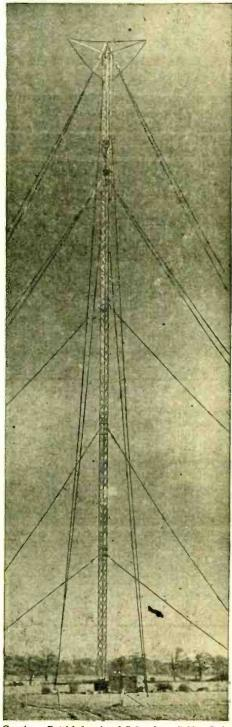
#### Fishing by radar

Around the coasts of Britain swim vast shoals of herrings, which move always in a clockwise direction as they make their interminable circuits of these islands. So persistent is the instinct inherited through millions of years that herrings placed in a glass aquarium tank continue to circle it clockwise as long as they live. The fishing fleet follows them round the coast, starting its annual voyage off the northwest coast of Scotland and working its way right around. The fishermen have now pressed into their service the echosounding machine, which works on the radar principle. One of their big difficulties is that the shoals swim at different depths at different times. When they are near the surface it is not difficult to locate them visually; but often they travel considerable distances at great depths. Then the fishermen might spend days finding them by ordinary methods. The principle of the echo sounder is well known. In the Marconi Visagraph type an audio oscillator transmits waves straight downward from the bottom of the ship. These rebound from the sea floor and are picked up by a receiver. It passes them through an amplifier to a visual indicator, recording the travel time of the waves translated into depths. It has been found that if there is a shoal of fish below the ship, two echoes are received, a strong one from the sea floor and a fainter one from the fish. The instrument has been adapted to give a continuous graph, showing the depth at which the shoal is moving. By steaming to and fro a vessel can ascertain the

size of the shoal from the area which it occupies. The echo sounder is now being used most successfully for locating not only herring shoals, but also those of other fish.

#### Planes and television

At one time it was believed that radio relays would be used as links between (Continued on page 67)



Courtesy British Insulated Callendar's Cables, Ltd.
The BBC's two-section anti-fading antenna.

# RADIO DATA SHEET 345



#### **FEATURES:**

inches deep

Automatic Record Changer
7-Tube Receiver
2—65K7
65A7
2—65Q7
6V6
5Y3
Aeroscope Antenna
Two Tuning Bands
535 to 1600 kilocycles
9 to 12.5 Mc. (25 and 31 meter shortwave band)
Cabinet

20 inches wide, 123/4 inches high, 185/8

#### ADMIRAL MODEL 6RT44-7B1

#### ALIGNMENT PROCEDURE

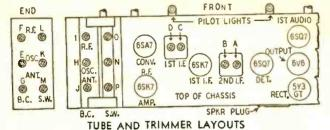
- 1. Loop must be connected during alignment.

  Check the set screws that hold the tuning drum to the shaft to see that they are tight and that the drum has not slipped on the shaft. The correct position of the drum can be seen on the manufacturer's stringing diagram.
- gram.

  2. In the closed position the stop on the rear of the dial drum must be against the stop post.

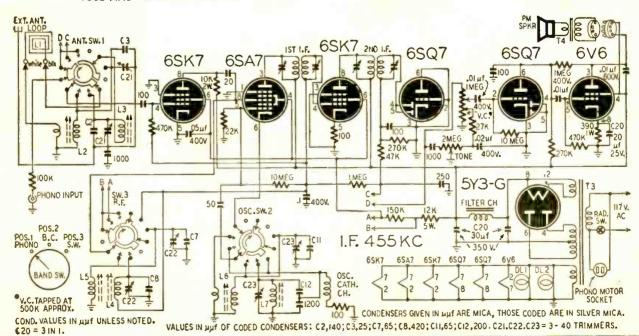
  3. With the gang wide open, all slugs should be 1½ inches out of their coil forms. If there is
- any serious deviation or if there has been any tampering, turn the adjusting screws until this distance is correct.
- 4. Be sure both the set and the signal generator are thoroughly warmed up before starting alignment.
- 5. Turn receiver Volume Control full on.
- Use lowest output setting of signal generator that gives a satisfactory reading on meter.
- 7. Proceed in sequence as outlined below.


Step	Connect Signal Generator To	Dummy Antenna Between Radio and Signal Generator	Signal Generator Frequency	Tuning Gang Setting	Adj. Trimmers in Following Order to Max.	
_	Set Band Chang	ge Switch to Broadcast	455 kc	Set Pointer	A, B, C, D	
1	6SA7 Pin No. 8	0.1 Mf	100 AC	to Upper Limit	., 2, 0, 2	
2		eding to step 3 check pointer Adjustment."	iter travel as ou	tlined in manufact	urer's data	
3	Black Loop Lead	Black Loop Lead 20 MMf If not available wrap		Set Pointer to Upper Limit	E, F, G	
4	Black Loop Lead	several turns of gen- erator lead around the black loop lead.	1300 kc	Set Pointer to 1300 mark on Slide Rail	Н, І, Ј	
5	Set Band Cl	nange Switch to Short Wa	ave Position.			
6	Black Loop Lead	400 ohms	12.5 mc	Set Pointer to Upper Limit	K, L, M	
7	Black Loop Lead	400 ohms	12.0 mc	Set Pointer to 1300 mark on Slide Rail	N, O, P	



#### REPLACING TUNING SLUG

If it becomes necessary to change a tuning slug proceed in the following manner: Set the gang to its wide open position, unsolder and remove the old slug. Set the slug adjusting screw about half way down. Place the new slug in such a position that 1% inches of its length is above the coil form. Solder it in this position, making sure that it does not slip during the operation and that the slug wire is straight. Proceed to realign the set as shown in the chart.





Television today is clearer, sharper, and brighter-thanks to the improved kinescope, or picture tube, perfected at RCA Laboratories.

#### The Picture Tube that brought "life" to television

The screen on your home television table model receiver is the face of a large picture tube. And the skater you see on the face of the tube is the *identical twin* of the skater being televised.

Pioneering and research in RCA Laboratories led to the development of this tube which allows none of the original realism to be "lost in transit." It reproduces everything the television camera sees, shows you every detail, keeps the picture amazingly lifelike and real.

An RCA Victor television receiver brings you all the action, drama and ex-

eitement that you'd enjoy if you were at the event in person—and on top of that it's all brought to you in the comfort of your own home...you don't have to move from your favorite chair.

RCA Laboratories has made possible outstanding advances in every phase of television. And for television at its finest, be sure to select the receiver bearing the most famous name in television today—RCA Victor.

Radio Corporation of America, RCA Building, Radio City. New York 20. Listen to the RCA Victor Show. Sundays, 2:00 P. M., Eastern Standard Time, NBC Network.



Exclusive "Eye-Witness" feature on all RCA Victor home television receivers "locks" the picture in tune with the sending station. It assures you brighter, clearer, steadier pictures. If television is available in your vicinity, ask your RCA Victor dealer for a demonstration.




RADIO CORPORATION of AMERICA

#### **TRANSVISION** TELEVISION KIT

Offers you a High Quality

#### TELEVISION RECEIVER

Ready for Easy. Rapid Assembly



Easy-to-Assemble: No knowledge of television required, COMPLETE easy-to-follow INSTRUCTION SHEET gives you all the knowledge you need.

This Kit INCLUDES SOUND, all component parts, and the following:-

- 1. Specially designed Television An-
- 2. A \$30,00 Lectrovision seven-inch Picture Tube . . . plus ALL other tubes.
- 3. Pre-tuned R-F unit.
- 4. Finished front panel.
- 5. All solder and wire . . . and sixty feet of low loss lead-in cable.

Operates on 110V.: 50-60 cycles A.C. COMPLETE KIT Your cost \$159.50



WEBSTER Model 50 \$21.60



Compact and efficient, this new record changer gives trouble-free operation. true fidelity of reproduction, and is gentle to records.

#### IMMEDIATE INSTALLATION

We can now add phono-music to your radio or replace your old record changer with a new Webster Model 50. Drop in today and talk it over.

10% DEPOSIT WITH ALL ORDERS?



**509 ARCH STREET** 

PHILADELPHIA 6. PA.

LO 3-0513 LO 3-4559

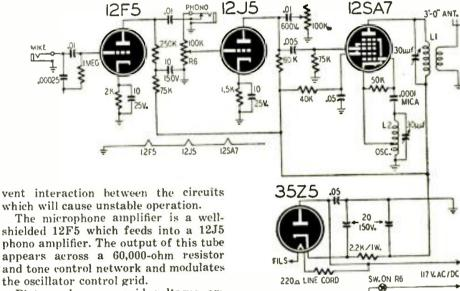
#### DE LUXE PHONO OSCILLATOR

RECENTLY we constructed several phono oscillators using the 6A8, 35L6, and 117L7 in various circuits. All of these were found to be lacking in some respect.

It occurred to us that an electroncoupled oscillator with a resonant plate should work well when high-level modulation is applied to the control grid.

In its final form, the oscillator was a 12SA7 with a tapped coil in a conventional e.c.o. circuit. The plate circuit was fed through the secondary of a single-layer broadcast - band antenna coil. The grid and plate coils are mounted at right angles to each other to prewith a very sensitive portable receiver and a good signal was heard up to 80 feet. At 100 feet, it could hardly be heard and it was inaudible at 125 feet.

An oscillator of this type may radiate for quite some distance. The FCC formula (157,000 divided by the frequency in kilocycles) is used to determine the maximum legal radiation distance in feet. If the unit is operated on 1500 kc, the distance would be 157,000  $\div$ 1500 kc or 105 feet. If the signal can be heard at this distance, the length of the antenna should be reduced. Under no circumstances can it be allowed to interfere with any other person's re-



which will cause unstable operation.

shielded 12F5 which feeds into a 12J5 phono amplifier. The output of this tube appears across a 60,000-ohm resistor and tone control network and modulates the oscillator control grid.

Plate and screen grid voltages are supplied by a 35Z5 connected in a halfwave rectifier circuit.

All parts are mounted on a 10-inch chassis to prevent crowding. Shielding grid leads and running filament wires close to the chassis and well away from grid and plate leads will reduce hum in the microphone amplifier circuit. No fader control was used since we did not plan to use the microphone and phonograph at the same time. When the phono jack is plugged in, the output lead from the 12F5 is opened.

The oscillator is turned on and allowed to warm up for a short period. A broadcast receiver is tuned to a clear channel around 1,500 kc. (In some areas a suitable clear channel cannot be found on the high end of the band. In this case a 350-just trimmer should be used across the plate coil and a 500-my trimmer across the oscillator coil.—Editor)

The oscillator trimmer is tuned until the carrier hiss is heard. Modulation is applied from a phonograph and the plate trimmer adjusted for maximum volume. If the radio has a tuning indicator, the trimmer adjustment is made for maximum needle deflection or minimum shadow. An antenna less than a yard long may be connected to the primary of the antenna coil.

The audio amplifiers provide more than enough output to modulate the oscillator fully. The oscillator was tested

ceiver, even within the 105-foot distance, as such interference immediately makes it illegal. In almost every case, too much radiation is caused by too long an antenna. Cut it down or take it off altogether! It is also a good idea to operate the oscillator as close to the receiver as convenient, making strong radiation unnecessary .-- W. G. Eslick

#### U.H.F. RECORD REACHED

Highest frequencies used in television transmission have now attained almost a hillion megacycles, according to a report from the Allan B. Du Mont Laboratories. The high-frequency waves are, of course, ordinary light which is being used in a new system of relaying television programs. A cathode-ray tube is used to transmit the television-modulated light beam, and a photocell to receive it and turn it back to electric impulses for retransmission from local television stations.

The light-beam technique, according to Dr. T. T. Goldsmith, director of research for the laboratories, will make possible a marked reduction in the cost of inter-city television broadcasting, will simplify the sending of color, and will improve the fidelity of telecast images.

# NOW AVAILABLE for Immediate Delivery!

THE NEW MODEL 670

# SUPER-METER



The Model 670 comes housed in arugged, crackle-finished steel cabinet complete with test leads and operating instructions. Size 5½" x 7½" x 3".

\$2840 NET A Combination

VOLT-OHM MILLIAMMETER plus CAPACITY REACTANCE INDUCTANCE and DECIBEL MEASUREMENTS

#### Added Feature:

The Model 670 includes a special GOOD-BAD scale for checking the quality of electrolytic condensers at a test potential of 150 Volts.

#### Specifications:

D.C. VOLTS:  $\theta$  to 7.5/15/75/150/750/1,500/7,500 Volts

A.C. VOLTS: 0 to 15/30/150/300/1,500/3,000 Volts

OUTPUT VOLTS: 0 to 15/30/150/300/1,500 3,000 Volts

D.C. CURRENT: 0 to 1.5/15/150 Ma. 0 to 1.5 Amperes

RESISTANCE: 0 to 500/100,000 ohms 0 to 10 Megohms

CAPACITY: .001 to .2 Mfd. .1 to 4 Mfd. (Quality test for electrolytics)

REACTANCE: 700 to 27,000 Ohms 13,000 Ohms to 3 Megohms

INDUCTANCE: 1.75 to 70 Henries 35 to 8,000 Henries

DECIBELS: —10 to +18 +10 to +38 +30

to 458

PLEASE PLACE YOUR ORDER WITH YOUR REGULAR RADIO PARTS JOBBER. IF YOUR LOCAL JOBBER CANNOT SUPPLY YOU. KINDLY WRITE FOR A LIST OF JOBBERS IN YOUR STATE WHO DO DISTRIBUTE OUR INSTRUMENTS OR SEND YOUR ORDER DIRECTLY TO US.



### SUPERIOR INSTRUMENTS CO.

Dept. RC 227 FULTON ST., NEW YORK 7, N.Y.



No previous experience needed

Send coupon today! Examine Ghirardi's hig, 972-page RADIO PHYSICS COURSE for five full days. See how this one goant book at ONLY \$5 can give you complete, basic training to pave the way for a brilliant future in Television, Radio, Frequency Modulation, Facsimile, Broadcasting, Communication, Servicing, Industrial Electronics, etc. Prove to yourself that training doesn't need to be expensive to be really good!

#### 9 OUT OF 10 RADIO MEN CAN'T

Actually, this famous book has given more people their start in Radio-Electronies than any other book or course ever published. On an actual survey among 817 men already in radio, 724 of them 9 OUT OF 10—answered that Ghirardi's RADIO PHYSICS COURSE is their choice as the finest, easiest to understand training on the market—and far better than any other book or course they have ever seen!



#### LEARN FAST! LEARN RIGHT!

as fast as you can read! You'll be pleasantly sur-prised how RADIO PHYSIC COLESE helps you master subtects that other courses in his seem very complicated. Starting with Basic Electricity Starting with Basic Electricity over 300 pages it these you through the cuttire Radio-Electronics field. Everything is made crystal clear. Nothing is omitted or condensed, You buy it for only \$5 complete—ON OUR MONY BACK GUARANTEE. You progress as fast as spare reading time permits. Many students have completed it in a few weeks 972 pages, 508 illustrations and 856 self-test ratios quantities with the complete of the complete tlong make stury coubly easy Rush coupon. You cannot lose!

#### MAIL ORDER—Rush Coupon

Dept. RC-47. Murray Hill Books, Inc., 232 Matista. Ave., New York 16, N. Y.

Enclosed and S.S. (285.5) foreigm for Church's 972-pact RMHO PHYSICS (2018s) books on send Co.D. for S5 plus postage one foreign C.D. vi. Si. plus postage one foreign C.D. vi. in either event, it not satisfied, it is understood thay return book in 5 days for complete refund of my money. MONEY-BACK GUARANTEE

#### **NEGLECTED SERVICEMEN**

#### An appeal for more service from the Distributor

By E. H. EHLE\*

HAT is the most important tool or piece of equipment in the radio parts industry? The soldering iron! Most industries depend on certain fundamental methods of connection: the plumber relies on screw threads; the electrical industry clamps its connections. In our industry (with the possible exception of tubes to sockets) every connection must be soldered.

Recognition of the relationship of the number of soldering irons in use and the length of time each is functioning to the volume of business done by distributors and parts manufacturers leads to a series of interesting questions and conclusions. What are we, as an industry, doing to keep the soldering iron hot and in operation? What are any of us doing to make certain that more parts are soldered in more places hourly? Over 70 distributors in 22 states agreed that:

- 1. The serviceman spends about half his time-4 to 5 hours a day-at the
- 2. Most servicemen could use additional personnel at the bench.
- 3. Servicemen have an average of about one week's work ahead of them.
- 4. Less than 10 percent are aggressively selling radio service.
- 5. Those who sell appliances probably will go for the quick dollar when appliances are available and consider the bench a "poor relation."

Remember, these are averages, but averages-not exceptions-make up our national volume of husiness.

The serviceman wants to work from 8:30 am to 5:00 pm, but he is in a fastmoving industry full of new ideas. He wants to see new products! Must be be forced to do so during his productive, time? Or should distributors take a leaf from the books of our most successful merchants, and arrange to open at noon and stay open till 10:00 pm once or twice a week?

The serviceman wants an adequate supply of parts. Has he had them? No! Why are his inventories-and those of his distributor-lean? Because he and the distributor recognize that some parts prices may be too high. If true, the condition should be corrected. If not. both distributor and serviceman should be told, so they may rebuild inventories safely and have available parts on hand, thus saving man-hours at the bench.

The sale of vacuum-tube devices will expand only to the degree they can be kept in service. Industrial and commercial applications for electronic timeand money-savers must depend on the availability of standard repair parts and an organization of men who can use these parts intelligently and quickly 24 hours a day. None of us would use

\*Vice-President, International Resistance Co., Philadelphia, Penna,

indoor plumbing unless we were confident that both repair parts and a plumber were immediately available. The same holds true for electronic de-



Mr. E. H. Ehle, author of this article.

The serviceman will grow to whatever stature necessary, or, if the occupation is established as a legitimate community function with industry backing, others will be attracted who can be counted on to do their share in the forthcoming electronic era. One of the best places to secure such trained manpower is from the ranks of the amateur or-to define him more clearly-the hobbyist. Here again the industry as a whole is neglecting a golden opportunity.

The average man with a few extra dollars and a hobby works from 9:00 am to 5:00 pm. He can't find time to talk to a distributor about a rig or parts to buy. No one is available to help or encourage him. In a very few instances is the distributor's "ham shack" open one night a week. Take a look at the other hobby stores in your community! They are holding their customers by merchandising methods geared to customer needs. Are we?

#### Consider these facts:

- 1. The plumber is a respected man in his community who has a place of business, operates his shop on a businesslike basis, and isn't afraid to look his banker in the eye.
- 2. The same is true of the filling station business, the electrical contractor, the painter, the plasterer, the paper hanger, the carpenter, and a host of other small businessmen.
- 3. What are you as a distributor or your organization doing to:
- (a) Provide adequate business and technical training to servicemen and would-be serv-

44

- (b) Select with care servicemen you sell?
   (c) Help those servicemen you do select to handle their operations on a businesslike basis? basis?
- Help them develop more business? Encourage the interest of a higher-type personnel in electronic service as a pro-
- (f) Elevate the standing of the service business to a professional status?
- 4. Are you training your salesmen to help their service accounts in such problems as:
- Proper stocking of repair parts.

- (a) Proper stocking of repair parts.
  (b) Improved appearance of their stores.
  (c) Proper window and store decorations.
  (d) How to greet and handle customers.
  (e) How to go after the hundreds of thousands of radio sets requiring service now.
  (f) How to justify and get a loan at the bank.
  (g) Proper charge for repairs.
  (h) Proper setup of shop including recommended test equipment.
  (i) How to collect overdue accounts.

These are but a few questions and suggestions concerning a rapidly developing business. I hope they will serve to stimulate further thinking and action which will benefit the service profession and the independent parts distributor, and will accelerate the introduction and use of many new electronic devices,

Condensed from the NEDA Bulletin.

#### **BRITISH AMATEUR CALLS**

American radio fans have curious ideas about certain aspects of British ham life. Even the Call Book blunders badly in referring to our "Districts" based on the number contained in the allotted call signs. These numbers have no significance, and thus it is possible to find G2, 3, 4, 5, and 6 all in the same town! Don't ask why! That's the way the Postmaster General issued them; they started with the 2's and worked wn!

Then again, there are the three-letter ealls, another source of perplexity to U.S. hams. Prewar transmitting licenses were issued without examination, other than the applicant satisfying the Postmaster General that he needed it for experimental purposes. If everything was satisfactory, an A.A. (artificial aerial) license was issued together with a three-letter call. This permitted playing round with transmitting gear using an artificial aerial only. Further application was needed for a full radiating license and this was usually granted after six months or so, following a code test.

A.A. licenses now have been discontinued and applicants have to pass two tests, technical and code. Exemption may be permitted in either or both, if the applicant can produce recognized qualifications proving his proficiency. Many of the three-letter calls now on the air are prewar A.A. license holders who do not have to take the technical test.

The examination consists of a 3-hour paper set by the City and Guilds of London Institute, and is held periodically at a number of centers throughout the country. In the first, 145 of the 182 candidates passed.—R.E.G. Coop.





MORE THAN 10,000 ITEMS. Everything in radio and electronic supplies to serve the needs of engineers, servicemen, dealers, soundmen, amateurs, and builders. Complete stocks of all the leading makes. Guaranteed quality. Lowest prices. Get everything you need from one dependable source—ALLIED—Radio's Leading Supply House for everyone in Radio!



#### HAM GEAR

Earliest delivery on latest communications receivers, transmitters and Amateur station equipment. Time payment plan: trade insaccepted.Expert Amateur Service.

#### **HOME SETS**

New 1947 radios and radio-phonos. Radios for radio men! Handsome styles. Wonderful performance. Outstanding complete line of radio values!





NEW P. A. EQUIPMENT. Entirely new line of complete Packaged Sound Systems for every public address requirement, New styling, new design features. Everything in amplifiers, speakers, microphones, accessories. New intercom systems. New professional-type sound apparatus. Everything for the Soundman!



#### **HANDY RADIO BOOKS**

Radio Formulas and Data. Dictionary of Radio Terms Radio Circuit Handbook. Radio Builders' Handbook Simplified Radio Servicing. Radio Data Handbook. ALL 8 BOOKS No. 37-799. \$1.00

#### HELPFUL CALCULATORS

These radio reference alds provide valuable data quickly:

Paraflet Posistance and Series
Capacitance Calculator, No. 37-960...25c

R-F Resonance and Coil Winding Calculator, No. 37-955.....25c

ALLIED	RADIO	CORP
~	KADIO	CORF.

833 W. Jackson Blvd., Dept. 2-D-7

Chicago 7, Illinois

☐ Send FREE 1947 RADIO CATALOG

Send Books checked above

Send 6 Books No. 37-799

☐ Send Calculators checked above ∫

....enclosed

ALLIED RADIO

Everything in Radio and Electronics

City.....State......

RADIO-CRAFT for APRIL,

45



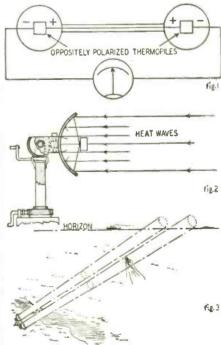
#### **HEAT-OPERATED "RADAR"**

THE idea of using heat radiation to detect the presence or approach of a body was presented to the Patent Office in April, 1934. A patent for it was recently issued to Harold A. Zahl of Fort Monmouth, N. J., who has assigned it to the U. S. Government as represented by the Secretary of War. The length of time involved suggests that this idea may have been kept as a war secret for some time.

The detection of a target by heatwave radiation seems entirely feasible. The greatest distance known to have been covered by radio waves is only from the earth to the moon and back, whereas for a number of years astronomers have measured the heat radiation from stars too distant to be visible.

Heat radiation is indicated by a thermopile which consists of a large number of thermocouples in series. Either antimony and bismuth or bismuth and silver are sensitive couples. It is possible to measure a less than .000001-degree change by suitable circuits. Ordinarily the thermopile works into a sensitive direct-current meter, but when the d.c. is interrupted and amplified much greater sensitivity is obtained.

To eliminate the background of ambient temperature which would be measured otherwise, Mr. Zahl has conceived the idea of using two similar thermopiles to buck each other. Therefore, when no heat-emitting or heat-absorbing body is present, the indication is zero as shown in Fig. 1. The two collectors are parabolas resembling microwave radar antennas (Fig. 2).



The presence of a body is indicated in one of two ways: either through direct radiation from the body, such as a smokestack of a ship (See Fig. 3.) or through absorption of temperatures when the reflector is aimed at sky, landscape or sea.

The waves detected include those of infra-red frequencies, and the method is effective at night, during fogs, etc. The possible range is equal to that of radar u.h.f. systems.

A disadvantage of heat detection is that the distance of the object is unknown unless two stations are used and triangulation resorted to. On the other hand, this method is far more simple and less costly than radar.—I.Q.

### AVAILABLE LITERATURE

You may secure copies of these bulletins simply by listing their numbers on your letterhead (do not use postcards) enclosing remittances where necessary, and mailing to Available Literature, c/o RADIO-CRAFT, 25 West Broadway, New York 7. This saves the work of writing separate letters to each manufacturer.

### 265-RADIO SYMBOLS GUIDE

A two-page pamphlet prepared and distributed by Sun Radio and Electronics Co. It reproduces symbols that have been standardized by the ASA and includes symbols for such late electronic developments as velocity modulated tubes, ignitrons and magnetrons.

---Gratis

### 266—STANDARD RATE BOOK

A booklet suggesting standard rates for radio servicing, based on Chicago. Published by Oelrich Publications. Labor is calculated at \$3.00 per hour, and various bench and minimum charges suggested. Of the 44 pages of the booklet, 26 are devoted to proposed charge schedules for various types of radio apparatus, with listings of general service to be performed.—Price \$1.00.

### 267-ELECTRON TUBE GUIDES

Two 15-page tube guides are published by RCA. Form PG-101 gives characteristics and tube-base connections for transmitting-type power amplifiers as well as voltage regulators, thyratrons, ignitrons, and gas rectifiers. Form No. 1275-C lists socket connections and characteristics of receiving-type tubes and some kinescopes. Lightface type is used on tube designations of discontinued tube types to indicate those tubes that soon may be obsolete.—Price 10 cents each.

### CORRECTION

An error appeared in the diagram of the "Multitester" Plus V.T.V.M." on page 83 of the January issue. The diagram shows the center terminal of the lower section of Sw1 connected to J1. This connection should be open and the line from J1 connected to the right-hand terminal of the lower section. This terminal was shown open on the original diagram.

In the third paragraph of the first column of the same page, Sw1 is called a d.p.d.t. switch. This is actually a double-pole three-position switch.

Our thanks to Mr. Joseph Jahoda, of Maspeth, N. Y., for calling our attention to the error in the diagram.

# Announcing... THE NEW TURNER MODEL 20X HAND MICROPHONE



# a little mike with a BIG future

We're mighty proud of this new addition to the line of Microphones by Turner. Small in size yet big in performance it inherits those qualities of sound engineering and careful workmanship that have made the name Turner a symbol for precision and dependability.

The New Model 20X is designed to appeal to owners of home recorders and amateur communications equipment. It has innumerable applications in offices and factories and for paging and call system work. Sound pressure tests reveal remarkable performance characteristics for a low priced unit. Its circuit features a Metalseal crystal which withstands humidity conditions not tolerated by the ordinary crystal. Response to voice and music is smooth and flat within ±5db from 40-7000 c. p. s. Level is 54db below 1 volt/dyne/sq. cm. Finished in lustrous brown baked enamel, the Model 20X is light in weight and natural to hold. It may be hung on a hook. Furnished complete with 7 ft. attached shielded cable.

WRITE FOR BULLETIN

### THE TURNER COMPANY

902 17th Street N. E. • Cedar Rapids, Iowa



### THE PASSWORD TO SOUND PERFORMANCE"

LICENSED UNDER U.S. PATENTS OF THE AMERICAN TELEPHONE AND TELEGRAPH COMPANY, AND WESTERN ELECTRIC COMPANY, INCORPORATED. CRYSTALS LICENSED UNDER PATENTS OF THE BRUSH DEVELOPMENT COMPANY.



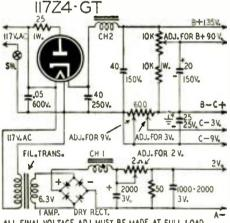
Question Box queries will be answered by mail and those of general interest will be printed in the magazine. A fee of 50c will be charged for simple questions requiring no schematics. Write for estimate on questions that may require diagrams or considerable research.

BATTERY ELIMINATOR

Please print a diagram of an a.c.d.c. power supply to be used with a Philco Model 37-38 battery receiver. The filament drain is 0.72 ampere at 2 volts. The high-voltage supply should give 135 volts tapped at 90 volts. The current drain is 20 ma, Bias requirements are 3 and 9 volts .- E.P.R., Cincinnati, Ohio

A. Here is a power-supply circuit that has been drawn to your specifications.

Filament voltage is supplied by connecting a dry-disc rectifier across the output of a 6.3-volt 1-ampere filament transformer. CH 1 is made by removing the windings from a small choke and replacing this winding with as many turns of No. 22 enamel wire as can be wound in the core space. A 2-ohm variable resistor permits the filament voltage to be adjusted to 2 volts.



ALL FINAL VOLTAGE ADJ. MUST BE MADE AT FULL LOAD

Variable controls are provided for adjustment of intermediate B-plus voltage and bias voltages. All adjustments should be made under load.

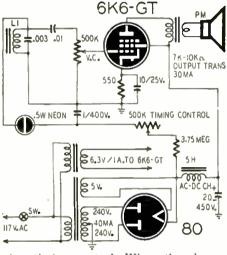
Many of the exposed metal parts of this eliminator are live and should be insulated from bodly contact. Do not use an external ground on the receiver unless a blocking condenser is connected in the ground lead.

### DARKROOM TIMER

I would like to have a circuit showing how I may construct a visual and audible timer for use in a darkroom. I have a small a.c. power supply that delivers 240 volts at 40 ma. Can this be used to supply power for the timer?-F.D., Jersey City, N. J.

Here is a diagram of a timer that

should serve your purposes. The 1-uf paper condenser charges at a rate determined by the setting of the 500,000-

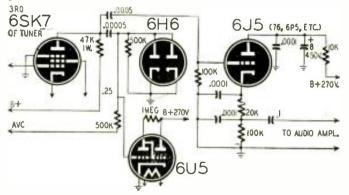


ohm timing control. When the charge on the condenser equals the ignition voltage of the neon bulb, the bulb ignites and discharges the condenser. The charging cycle begins again and will continue indefinitely. The charging and discharging surges will react on the grid circuit of the 6K6 to produce audible pulses with a tone determined by the inductance of choke and the capacity of the shunting condenser.

The tone choke L1 may be any highimpedance a.f. choke or one winding of an old a.f. transformer. If your power transformer does not have a 6.3-volt winding, a small filament transformer should be used.

### TUNER ALTERATIONS

I am planning to construct the hi-fi t.r.f. tuner described on page 401 of the March, 1946 issue, Can you suggest a means of replacing, the diode detector with a 615 connected as an infinite impedance detector? I would like to retain



the 6H6 as a.v.c. rectifier and add a 6U5 tuning, indicator, - H.R.E., Toronto, Canada.

A. The circuit shown has been drawn to your specifications. If the 6U5 overloads on comparatively weak signals, try connecting its grid to the opposite side of the 500,000-ohm resistor.

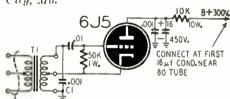
### **COIL DATA**

Please print coil data for the 1-tube set on page 467 of the April 1946 issue, to cover the broadcast band with a 365puf condenser.—B.A.G., Tuscaloosa, Ala.

A. The loop antenna may be wound with about 50 turns of No. 16 to No. 22 insulated wire. It is assumed that you are using a case which would give a loop size of about 3 by 4 inches. Turns may be added or removed to get proper coverage. The feedback tap is made at a point between 12 and 16 turns from the grid end as required to give stable regeneration. The other tuned circuit may use a standard r.f. coil.

### 1,000-CYCLE OSCILLATOR

I would like to have a diagram of a simple 1,000-cycle oscillator to use with the Electronic Multichecker described in the 1946 Radio Electronic Reference Annual.— C.J.H., Kansas City, Mo.



THE NOTE TO BRIDGE (TRY ANY 2 LEADS)

A. Here is a circuit of an oscillator that may be used as a source of 1,000cycle current. The value of C1 will determine the frequency of the tone. If the inductance of T1 is 25 henries, the oscillator will tune to the required fre-

quency with a 0.001-uf condenser for C1.

T1 may be a push-pull interstage transformer or one designed to couple a pair of push-pull plates to a universal line. Any two leads on the output side of the transformer may be connected to the bridge.

### NEW! CRYSTRON LAPEL RADIO

(Continued from page 25)

The converter tube, like the hotcathode types, is a multi-element device A small Columbite rectifier crystal in its control-grid circuit rectifics the incoming signal and permits it to modulate the oscillations produced in the triode circuit.

The oscillator is a modified Hartley, with plate at r.f. ground potential. Because a condenser direct from plate to ground produced too strong oscillations, it was tapped off at a point on the plate resistor determined by experiment.

After mixing in the converter, the signal goes to the second tube, an i.f. amplifier hooked up in a bridged-T circuit, which is tuned very sharply to 100 kc. Gain measurements with a vacuum-tube voltmeter are hard to make because the meter loads the high-resistance circuits, but the stage has a gain of at least 100 and may be nearly twice that. The measuring difficulty is practically the same as that the serviceman experiences in ordinary receiver circuits with the old 1,000-ohm-per-volt meter.

The power amplifier has a larger radioactive element in its crystode, and has a lower amplification factor and internal resistance than the other tubes.


I revived the almost-forgotten condenser speaker for the little radio. This (Continued on page 57)

### MORE SMASH BUYS at National Radio Distributors

### FAMOUS NATIONAL RADIO KITS

NOW-Immediate Delivery from

Stock
COMPONENT PARTS MOUNTED
ON CHASSIS FOR EASY WIRING



COMPONENT PARTS MOURING
ON CHASSIS FOR EASY WIRING
All Radio Kits complete, including beautiful plastic cabinet, bullt-in loop antenna, new Alnico speaker, and full instructions for assembly. For 110-125 voits AC/DC.

White Pinstic Cabinets now available, \$1.00 additional, MODEL N.R.-7-5 TUBE SUPPRIETEROPYNE, user 128A7, 128K7, 128Q7, 50L6 & 3525 tubes. Your net \$11.95 Kit of 5 Matched tubes

MODEL N.R.-5-5 TUBE "TWO BAND" SUPERHETERO-DYNE, user Subes as above.

BAND 1-559/1800 K.C.

Band 2-6/18 Megacyrles
BAND 1-559/1800 K.C.

11.46, 81.81. These and other hard-to-ket tubes available now.

F.T.R. Scienium Rectifiers—75 ma. Ea. S.88, 6.49 Ea. S.80.

F.T.R. Scienium Rectifiers—75 ma. Ea. S.88, 6.49 Ea. S.80.

F.T.R. Scienium Rectifiers—75 ma. Ea. S.88, 6.49 Ea. S.80.

SPEAKERS: 4" or 5" P.M. Alnico V Ea. S.1.49, 6" P.M. Alnico V. Ea. \$1.49. G. P.M. Bullar type paper condensors. 0.0025 to .1 mfd. Absolutely fresh stock; all fully flow of the condensors. 0.0025 to .1 mfd. Absolutely fresh stock; all fully flow of the condensors. 0.0025 to .1 mfd. Absolutely fresh stock; all fully flow of the condensors. 0.0025 to .1 mfd. Absolutely fresh stock; all fully flow of the condensors. 0.002 flow o

records: sturdy brass fittings; with lock & key.
En. \$3.50.

BROILER CORDS: 6' High & Low sides. Reavy duty type
for all type broilers. Ea. \$.69. 10 for \$6.50.

AUTO ANTENNA6: 3 section 60' long. A triple chromed
Admiratly brass finish. Low loss lead. List \$4.00.
YOUR NET En. \$1.79. Lots of 3 km. \$1.75.

ESSICO SOLOBERING IRONS: 65 Watt, Plug Tip En. \$1.85

Write for NEW FREE CATALOG. It's just out.
Please send at least 25% with order. We will ship balance
C.O.D. We ship all over the world, usually same day as
order is received. Cable address: Enardee. N. Y.

1

### **National Radio Distributors**

899 r Southern Blvd., New York 59, N. Y.



repair man as a recipe book is to a

Over 400 pages are chock-full of this factual Case History repair data on over 4,800 receivers, auto radios and record changers of 202 different manufacturers—practically every radio set in use today! Over 300 additional pages contain hundreds of repair charts, tube charts, data on tuning alignment, transformer troubles, tube and parts substitution data, color codes—all designed to help you repair any radio ever made EASIER, BETTER and FASTER. Ideal for either busy service shops or for beginners. Only \$5 complete—on our 6-Day Money-back Guarantee basis.

### DO EVERY JOB EASIER, BETTER, FASTER

cook!

744 big, man-ual-size pages!

Ghirardi's RADIO TROUBLESHOOTER'S HAND-BOOK (above) is the ideal book for training new helpers, repairing either cheap or expensive sets quickly and profitably, eliminating needless test time and equipment—and MAKING MORE MONEY.

# ALL THE SCIENCE OF RADIO-ELECTRONIC SERVICING GIANT BOOK

### LEARN AT HOME ... without an Instructor

Alfred A. Ghirardi's MODERN RADIO SERVICING gives you a COMPLETE, MODERN EDUCATION in truly gives you a COMPLETE, MODERN EDUCATION in truly professional radio-electronic service methods of the kind that will be your "Open, sesame!" to the big-money opportunities that only well-trained servicemen are in a position to grasp. It is a complete, scientific servicing course from A to Z. You'll be surprised how easily understandable it makes every phase of the work even if you have had no previous service training. And, if you are already in the husiness, you'll be pleased to leave how this hig. 130 pages business, you'll be pleased to learn how this big 1300-page book will serve as a "refresher" course. Not only will it help you handle repair jobs quicker, better and more profitably, but it also will give you the necessary basic training to equip you for profitable industrial electronic work. Specifically written and designed for home study. wors. Specifically written and designed for nome study.

1300 pages; 706 clear illustrations. 720 Self-Test Review
Questions make it easy for you to check your progress
every step of the way. Fully indexed. Only \$5 on our
famous 5-Day Money-back Guarantee.

City & Dist. No. ..... State

1300 pages Over 500 illustrations!

### ENDORSED BY EXPERTS

MODERN RADIO SERVICING brings you the kind of professional "Know How" that will pay big dividends for that will pay big dividends for years to come. Covers test instruments and their use, preliminary trouble checks, scientific circuit analysis and trouble-shooting, parts repair and substitution, how to start a successful service business and hundreds of other

the special price of only \$9.50, Send coupon today!

### MONEY-BACK GUARANTEE MURRAY HILL BOOKS, Inc., Dept. RC-47, 232 Madison Ave., New York 16, N. Y. Description of the books checked; or send O.D. (U.S.A. only) for this amount plus postage. I may turn the books for refund within 5 days if not fully visible that Let TROUBLESHOOTER'S RADIO TROUBLESHOOTER'S HANDBOOK \$5 HANDBOOK save you time on common service jobs! Let MODERN RADIO SERVIC-ING train you for complete (\$5.50 foreign) MODERN RADIO SERVICING \$5 (\$5.50 foreign) MONEY-SAVING COMBINATION OFFER: Both of the above big books, only \$9.50 (\$10.50 foreign) professional, electronic work. Get BOTH BIG BOOKS at



### ARMY RADIO PHONES

They're Weather—Water and Shock Proof

They're Weather—Water and Shock Proof
When we say they are made to Army specifications, that's enough assurance they must be
of best quality. These Army Radio Phones
are perfect and were O.K.'d by Signal Corps
Inspectors. These Dynamic Mikes and Receivers. were used on aircraft and tank intercommunication systems. Use them for recording, for hatteryless phone, for pocket size set
loud speaker or talk through your radio set.
We bought a good many of these Radio Phones,
they are brand new. and cost a great deal
more than you can get them for.
A complete dynamic hand mike,
2 earphones, lieadband, cord set.
A wonderful buy for only

G.E. 1/25 Watt neons with wire leads or

NATIONAL = 686 POWER SUPPLY VIBRATORTYPE Input 6VDC, Out-put 165V 50 Ma. For your Battery or Mobile Receiver List price \$56.93

### SELSYNS

115VAC Type 5 per pair \$5.00

115VAC Type II-I per pair \$9.00

OHMITE Adjustable 50 Watt 25 OHM Re-

OHMITE Adjustable 50 Watt 25 OHM Resistor

10 FOR \$1.25
Circuit Breakers—Heineman Magnetic. 115
V.A.C. Choice of 5, 7, 20, 35 amps each 95c
0-1 Ma. McClintock 2" Bakelite Meter \$2.45
0-3 Ma. Gruen 2" Bakelite Meter 1.95
NATIONAL ACN Dials \$2.98
NATIONAL ARS slug tuned Coit Forms 1.00
NATIONAL Ak2 slug tuned 75 to 220
mc Coils 1.70
NATIONAL ARS slug tuned 37 to 110
mc coils 1.45 me coils

OIL CONDENSERS 

 10 MFD 600 V.D.C. Cornell Dubilier
 \$ .98

 2 MFD 2000 V.D.C. Cornell Dubilier
 .1.75

 8 MFD 1500 V.D.C. Aerovox
 3.25

 10 MFD 1500 V.D.C. Cornell Dubilier
 3.45

 0.1 MFD 7500 V.D.C. Aerovox
 1.50

 IN 23 XTAL DIODE 3 for 51c 4x4x2 Black Crackle Steel Cabinet. Removable top and bottom complete with screws....49c 10 FOR \$4.00

FREE and RATE GYRO



Schwein 24 Volt Gyro. \$5.00 Complete in case,

If not rated 25% with order, balance C.O.D.
All prices F.O.B. our warehouse New York.
No order under \$2.00
We ship to any part of the globe

EEDS RADIO


75 Vesey St., Dept. 45 COrtland 7-2612 New York City 7

# VEW RADIO-ELECTRONIC DEVICES

### FM-AM TUNER

Browning Laboratories, Inc. Winchester, Mass.

The Model RJ-12 FM-AM tuner is designed for high-fidelity reception in the new high-frequency FM band as well as the standard broadcast band. Separate r.f. and i.f. systems are used for both bands. The r.f. section for FM uses miniature tubes. The tuning range on the FM band extends from 87 to 109 megacycles and on the broadcast band from 530 to 1650 kilocycles. The Armstrong circuit employed in the FM section uses two cascade limiters to ensure maximum noise rejection. Bandwidths of i.f. amplifiers are such that highfidelity audio output is realized. A stage of r.f. is used on both FM and AM. One Antenna is used for FM and AM.



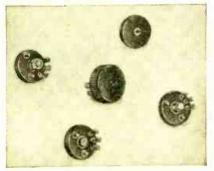
The dimensions of the tuner exclusive of power supply are; height 7%, width 131/2, depth 9 inches. The power supply is a small separate unit.—RADIO-CRAFT

### MIDGET VOLUME CONTROL

Centralab, Div. of Globe-Union, Inc. Milwaukee, Wis.

The Model 1 Radiohm is specifically designed as a high-quality volume attenuator for hearing aids, pocket radio receivers and miniature amplifiers. It is smaller than a dime and is designed to accommodate many variations in specifications. It is a perfect companion for sub-miniature tubes, batteries and other components. The new unit will be available in 500-ohm to 5-meg sizes.

Other features are three mounting




positions, optional cam for external switch and internal rotation stop.-RADIO-CRAFT

### ELECTRONIC MULTIMETER

Hickok Electrical Instrument Co. Cleveland, Ohio

The new Model 203 electronic multimeter measures wide ranges of capacity, resistance, inductance, a.c. and d.c. voltage and current. The d.c. and a.c.



input impedances are 15 megohms and 12 megohms, respectively. Voltages, a.c. and d.c., and milliamperes, d.c., are measurable in ranges of 0-3, 12, 30, 120, 300 and 1200. Resistances are measured in seven ranges from 1.0 ohm to 10,000 megohms.

Operating from a 105-125 volt a.c. line the power consumption is 20 watts. Five tubes are used, including two rectifiers and a voltage regulator .-RADIO-CRAFT

### PLASTIC EARPHONES

Telex, Inc. Minneapolis, Minn.

The Telex Monoset is worn under the ehin rather than over the head. Designed like a stethoscope, the set has two hollow tubes stemming from a tiny round speaker and adjustable to the



proper head width. The ends are tipped with clear plastic earpieces which fit directly into the ears.

The entire unit, including speaker and miniature plug-in cord attachment, weighs only 1.2 ounces. This device can be used in practically any application where conventional earphones would be employed.—RADIO-CRAFT

### RADIOMEN'S HEADQUARTERS OF WORLD WIDE MAIL ORDER SERVICE!!!

### SERVICEMEN

### Check This Column for Lowest Prices on Quality Parts

TUBES: A warehouse full, including the new miniatures, Order all types you need. We'll try to supply you combletely. Special this month: Sylvania 6V6gt—3 for \$2.00; RK-75 or 207 Transmitting tubes only \$2.50 each; 6L6G—99c; 6SD7 (replaces) TUBES:

Special this month: Synamia or and this month: Synamia or and transmitting tubes only \$2.50 each; 61.6G—99c; 6SD7 (replaces 6SK7;—59c.

POWER TRANSFORMERS—Half-shell type, 110 V. 60 ey.
Centertapped HV winding. Specify cither 2.5 or 6.3V flament when ordering.

For 4-5 tube sets—650 V. 40MA. 5V & 2.5 or 6.3V ... 1.75

For 6-7 tube sets—650 V. 45MA. 5V & 2.5 or 6.3V ... 1.75

For 6-7 tube sets—650 V. 45MA. 5V & 2.5 or 6.3V ... 1.93

For 7-8 tube sets—675 V. 50MA. 5V & 2.5 or 6.3V ... 1.93

For 9-15 tube sets—700 V. 100MA. 5V & 6.3 or two 2.5 V. 2.65

For 9-15 tube sets—600 V. 150. A. 5V & 6.3 or two 2.5 V. 2.65

For 9-15 tube sets—600 V. 150. A. 5V & 6.3 or two 2.5 V. 2.85

For 9-15 tube sets—600 V. 150. A. 5V & 6.3 or two 2.5 V. 2.85

For 9-15 tube sets—600 V. 150. A. 5V & 6.3 or two 2.5 V. 2.85

For 9-15 tube sets—600 V. 150. A. 5V & 6.3 V.

FIRANSFORMERS—All types in stock A UTO-TRANSFORM
ERS; Steps up 110 to 220v. or steps covin 220v to 110v—51.95.

FIL. TRANS; 6.3v. 8 Amps.—51.98; 5v, 10 Amps.—51.98;
Universal Output Trans. R Watt—80c; 18 Watt—51.29; 30 Watt

51.69. AUDIO TRANSFORMERS: S. Plate to S. Ortd. 3:1
79c; 8. Plate to P.P. Grids—79c; Heavy Duty Class AB or two 2.5 V. 10 Amps.—51.98;
MIKE—TRANSFORMER for T-17 Shure microphone, similar to UTC ouncer type—52.00.

M.CROPHONES—All types, nationally known brands. Rullet crystal—55.45; Bullet Dynamic—\$7.45; Mike Jr.—60c; Handy Mike—90c; Lapel Mike—93c; Shure T-17 Mikes, with push to talk sylich—99c.

MIKE—906: Lapel MiKe—93c: Shure T-17 MIKes, with push to talk switch—99c.

CONDENSERS—PAPER TUBULAR 600 wV—001—8c: .002—8c: .002—8c: .003—8c: .003—8c: .003—8c: .005—8c: .006.

50mtd 150v—43c: 8mrd 473v—35c: 16mrd 350v—65c: 01L-CONDENSERS: 4mrd 600v—49c.

FILTER CHOKES: 200. 300. 400. 500 ohm light duty—59c: 200 or 300 ohm heavy duty—99c: 250 MA. 35 ohm. made for U.S. Navy, fully shielded—\$1.95; 75 ohm. 125 MA—25c. or 25 for \$4.25: 8 amp. froncore A—filter—25c.

110 V. CIRCUIT BREAKERS of Masthelio type: Following Current Ratings in Stock: 1.25, 3, 4, 8 Amps. Please specify. \$1.95:

Si. 95.
SEVEN ASSORTED 1.F. TRANSFORMERS—\$1.98; Five Asst. Oscillator Coils—69e.

Asst. Oscillator Coils—69e.

PERMEABILITY TUNERS—Attractive side-rule dial. compactly replaces dial. tuning condensers. oscillator and antenna coils in broadcast band receivers. Special \$3.43.

WILLARD rechargeable 2 volt storage batteries for G.E. portable radios \$2.95.

SPEAKERS-PM dynamic type-4"—\$1.55; 5" \$1.55; 6"—\$1.95; 8"—\$3.95; 10"—\$5.95; 12"—\$7.50.

CRYS-AL PICK-UPS—Two nationally known makes, one \$1.90, the other at \$2.29.

CRYS.AL PICK-UPS—Two nationally known makes, one \$1.90, the other at \$2.29. PHONO-MOTORS—Illov. 60 Cycle, with turntable—\$4.25. HEADPHONES—Illighest quality Signal Corps headests with sponse rubber ear cushions. 12" cord and plux \$1.00. 5" rubber covered patehords with phone plug and socket—25c. RELAYS—Guardian SPST 12"-24v. has heavy duty 15 Amp. Contacts—\$1.25; Guardian 12 to 24v D.C. triple make, single break relay, 5 for \$3.75; Signa supersensitive 2000 ohm D.C. SPDT Relay. (May be adjusted to operate on less than 1 Milliamperc)—\$2.50. 6. POLE, DOUBLE THROW, Telephone Type 2000 ohm Relays, Super Sensitive, \$2.50 cach, or two for \$4.50. SELENIUM RECTIFIERS—Dry disc type 1½" by 1", 1.2 Amp. maximum, suitable for converting DC relays to AC opplications, and also may be used in low current charges—90c.

meters to AC applications, and also may be used in low current chargers—90e.

METER RECTIFIERS—Full wave, may be used for replacement, or in construction of all types of test equipment—\$1.25. liaif Wave—90e.

FILTER CHOKES—200, 300, 400, 500 ohm light duty—59e; 200 ohm hvy, duty—99e; 250 MA, 35 ohms DC res. Made for U.S. Naty, Fully shielded—\$1.95.

LINE FILTERS—119V—each unit contains two 2 mfd, oil filled condensers and a 15 amp. Iron core choke. This filter has innumerable uses such as oil burner line filter, etc. A ten dollar value for 98e.

has innumerable uses such as oil burner line filter, etc. A ten doilar value for 98c.

PHONO AMPLIFIERS—A real AC, 110V, 60 Cycle, 6 Watt Amplifier suitable for PA systems and phonographs; with a husky power transformer. Complete with tubes—\$12.95.

PUBLIC ADDRESS AMPLIFIERS—25 Watts peak output, 5 tubes, separate controls for Microphone and Phono Inputs, 865.00 value for only \$32.00.

WIRE—NO. 18 POST, 2 conductor parallel zipcord, brown, 250' spools—\$5.25, 500' spools—\$9.95, No. 18 PO brown rayon covered barailel lampcord, 500' spools—\$12.25. No. 18 SV round rubber covered doubte wire for wash machines, vacuum cleanors, etc. 250' spools—\$5.95, Rubber covered mike cable 250' Spools—\$25.00. All kinds hook-up wire ic per ft. Slinde stranded conductor shielded lead with brown rubber over shield, super special, \$1.20 per 100 ft., \$10.00 per 1000 ft.

20 ASS'T. COIL FORMS—Including 11 Ceramic, 3 Polystyrone, and 6 Fiberall usefui sizes—45c.

VARIABLE CONDENSERS—330 MMFD. 5 Gang—\$1.95: 4 Gang—\$1.49: 3 Gang—\$4.99: 7.5 to 20 MMFD.

1750 V. extra long shaft Hammarlund—69e; infiniture variables—25 MMFD—39e: 50 MMFD—49e: 75 MMFD—59e: 100 MMFD—69e: 110 MMFD—79e.

TRANSMITTING R. F. CHOKES—1 pig. 350 MA—25e or 5

TRANSMITTING R. F. CHOKES—1 pie. 350 MA—25e or 5 for \$1.00.

for 31.00.

INTERRUPTION FREQUENCY COILS for super-regenerative receivers or the tremendously popular FM adapters for standard broadcast sets. Iron Core with 50 KC resonant frequency—326. Air Core. with 100 KC resonant freq.—29c. 30 MC IF TRANS-FORMERS—Double slug tuned—25c. VIDEO AMPLIFIER PLATE COILS—Slug tuned—25c.

REMOTE CONTROL UNIT—Aluminum Case 4"x3"x2" containing 2 potentiometers, triple pole switch, 4 knobs, gear mechanism, counter and phone jack—59c.


### 110 Volt Power Plant

110V. 60 Cycle generator direct-connected to gasoline engine. Worth a million for emergency or standby service for hospitals, theaters, hotels or for general service in hunting lodges, camps or boats. A gift at \$175.00. We can also supply the above unit for the same price with a direct coupled 32 rolt D.C. generator, in which case we include absolutely free our \$29.95 32 Volt D.C. to 10 Volt A.C. converter which can also be used to supply 110V. A.C. from batteries or farm lighting plants.

### **GENERAL ELECTRIC RT-1248 15-TUBE** TRANSMITTER-RECEIVER

TERRIFIC POWER—(20 watts) on any two instantly selected, easily pre-adjusted frequencies from 435 to 500 Mc. Transmitter uses 5 tubes including a Western Electric 316 A as final. Receiver uses 10 tubes including 955's, as first detector and oscillator, and 3—7H7's as IF's, with 4 slug-tuned 40 Mc. IF transformers, plus a 7H7, 7E6's and 7F7's. In addition unit contains 8 relays designed to operate any sort of external equipment when actuated by a received signal from a similar set elsewhere. Originally designed for 12 volt operation, power supply is not included, as it is a cinch for any amateur to connect this unit for 110 V AC, using any supply capable of 400 V DC at 135 MA. The ideal unit for use in mobile or stationary service in the Citizen's Radio Telephone Band where no license is necessary. Instructions and diagrams supplied for running the RT-1248 transmitter on either code or voice, in AM or FM transmission or reception, for use as a mobile public address system, as an 80 to 110 Mc. FM broadcast receiver, as a Facsimile transmitter or receiver, as an amateur television transmitter or receiver, for remote control relay hookups. for Geiger-Mueller counter applications, and it sells for only \$29.95. 10% less if ordered in lots of two or more. If desired for marine or mobile use, the dynamotor which will work on either 12 or 24V DC and supply all power for the set, is only \$15.00 additional.

BENDIX SCR 522—Very High Frequency Voice Transmitter-Receiver—100 to 156 MC. This job was good enough for the Joint Command to make it standard equipment in everything that flew, even though each set cost the Gov't. \$2500.00. Crystal Controlled and Amplitude Modulated—HIGH TRANSMITTER OUTPUT and 8 Microvolt Receiver Sensitivity gave good communication up to 180 miles at high altitudes. Receiver has ten tubes and transmitter has seven tubes, including two \$32's. Furnished complete with 17 tubes and four crystals for \$36.00. Dynamotor is \$8.50 additional. None sold without dynamotor. We include complete diagrams and instructions for the simple conversion of the 522 to 110V AC



### GENERAL ELECTRIC 150 WATT TRANSMITTER

Cost the Government \$1800.00 Now only \$44.50!

Now only \$44.50!

This is the famous transmitter used in U.S. Army bombers and ground stations, during the war. Its design and construction have been proved in service, under all kinds of been proved in service, under all kinds of seven plug-in tuning units which are included. Each tuning unit has its own oscillator and power amplifier coils and condensers, and antenna tuning circuits—all designed to operate at top efficiency within its particular frequency range. Transmitter and accessories are finished in black crackle, and the milliammeter, voltmeter, and RF ammeter are mounted on the front panel. Here are the specifications: FREQUENCY RANGE: 200 to 500 KC and 1500 to 12,500 KC. (Will operate on 10 and 20 meter band with slight modification). OSCILLATOR: Self-excited, thermo compensated, and hand calibrated. POWER AMPLIFIER: Neutralized class "C" stage, using 211 tube, and equipped with antenna coupling circuit which matches practically any length antenna. MODULATOR: Class "B"—uses two 211 tubes. POWER SUPPLY: Supplied complete with dynamotor which furnishes 1000V at 350 MA. Complete instructions are furnished to operate set from 110V AC. SIZE: 21½x23x9½ inches. Total shipping weight 200 lbs., complete with all tubes, dynamotor power supply, seven tuning units, antenna tuning unit and the essential plugs. These transmitters are priced to move fast: Order today and be the proud owner of one of the finest rigs obtainable.

### 6-BAND COMMUNICATIONS RECEIVER BC-348

Featuring coverage from 200 to 500 Kc. and 1500 to 18,000 Kc. on a direct reading dial with the finest vernier drive to be found on any radio at any price—extreme sensitivity with a high degree of stability—crystal filter—BFO with pitch control—standard 6 volt tubes. Contains a plate supply dynamotor in compartment within the handsome black crackle finish cabinet, the removal of which leaves plenty of room for installation of a 110V, 25 or 60 cycle power supply. These receivers, which make any civilian communications receiver priced under \$200.00 look cheap and shabby by comparison, are only \$44.50. Power supply kit for conversion to 110V, 25 or 60 cycle, is only \$8.50 additional.

SCR-274 N COMMAND SETS, including 3 separate 6 tube superhet receivers, 2 separate transmitters, each with 40 watts output, modulator and DC power supply. Bargain price all 6 pieces complete with tubes

### INSTRUMENT BARGAINS OF A LIFETIME!

BC-221 FREQUENCY METERS with calibrating crystal and calibration charts. A precision frequency standard that is useful for innumerable applications for laboratory technician, service man, amateur, and experimenter, at the give-away price of only... \$39.95 RADAR OSCILLOSCOPES—Complete with 27 tubes including 5-inch cathode ray tubes—\$39.95

300 MILLIAMPERE METERS—G.E. or Westinghouse, 31/2 inch diameter, flush mounting.

Priced at \$2.25 each, or 5 for \$10.00

\$ 4.95

BC-654 TRANSMITTER-RECEIVER—Complete with 17 tubes and 200 Kc. calibrating creatal \$39.95

BUFFALO RADIO SUPPLY, 219-221 Genesee St., Dept. 4C, BUFFALO 3, N.

### -- In New Jersey ... ..it's VARIETY ...

Sensationally New **TELEVISION** RECEIVER KIT



Ready easy, rapid assembly. No knowledge of television required. Complete easy-totion sheet you the knowledge

Reception is clear and sharp . . . comparable to a moving picture.

All necessary components are included: nothing is required except a screw driver, cutting pliers and a soldering iron. Only the highest quality standard parts are used—the list price value of these parts

alone is more than \$300. 110 volts, 60 cycles A.C.

Federal Teleco Selenium Rectifier Replaces Rectifier Tube ..... \$1.09 cach 

### **Guaranteed Volume Controls**

Less Switch ...48c 10 for ......\$4.45 10 for ......\$5.45 With Switch ... 59c 500,000, 100,000, 50,000, 25,000 ohms: % meg, 1 meg, 2 megs.

### RESISTOR CABINETS

wood construction. Six shelves, compartments \$3.89

### R.C.A.-T65 CABINET

Packed in original carton.

Beautiful inlaid veneer with srill cloth. Speaker baffle for 5" speaker.

\$4.95 each.

Three for \$14.00

Bargain! Guaranteed! 100 Assorted Bypass Condensers, 600 V ..... \$11.00

**Special \$6.95** 

20 x 20 150 WV. Electrolytic condensers, Fresh stock, guaranteed. Value \$8.75

### WELLER SPEED IRON

Saves Time and Money
Soldering heat in 5 seconds,
For Radio, Electronic, Telephone,
Telegraph, Test, Repair, Laboratory, etc.

\$12.95

net

### SUPERIOR Model 670 Super-Meter

A Combination Volt-Ohm Milliammeter plus Capacity Reactance Inductance and Decibel Measurements.



Complete with test leads and instructions

\$28,40

Write Dept. C-4, for our FLYER. 209 Deposit with order required. Please ad sufficient postage. Excess will be refunded

Variety ELECTRIC CO., Inc. 601 Broad St., Newark 2, N. J.

### WORLD-WIDE STATION LIST

Edited by ELMER R. FULLER

FEW changes have been made in schedules since the last issue. Paris, France is now heard best from 2100 to 2245 hours EST on two frequencies, 9.550 megacycles and 11.840 megacycles. Programs are in English, and are beamed to North America. Moscow is being heard on the cast coast on 7.240 megacycles from 1300 to 1800 and from 1815 to 2100. Radio Saigon is reported on 11.780 megacycles from 1800 to 2000 hours, with very good reception. Colonibo, Ceylon, is now being heard on a new frequency, 15.120 megacycles from 1330 to 1530 on Sundays only. Other hours may be in use soon, so watch for them.

Radio Martinique has moved from 9.170 megacycles to a new spot at 9.350 megacycles. They are heard signing off at 2100 hours. Switzerland is now heard from 2030 to 2200 on 9.650, 9.530, and 6.160 megacycles directed to North America. A program of tips on dx listening is being presented from Australia at 2010 on Saturdays from VLA9 on 21.600 megacycles; at 0025 on Sundays from VLC4 on 15.320 megacycles, VLG7 on 15.160 megacycles, VLA4 on 11.770 megacycles, and VLB9 on 9.610 megacycles; and at 1715 Saturdays to England on VLC10 on 21.680 megacycles, VLB6 on 15.200 megacycles, and VLA4 on 11.770 megacycles. These programs are conducted by Ernest Suffolk, who welcomes reports, which will be acknowledged over the air on his pro-

XGOY in Chungking is now being heard from 1045 to 1145 hours on 6.140 megacycles. News in English is given at 1100 hours. Chungking is also heard on 11.900 megacycles from 0500 to 0630 and from 1045 to 1145 hours.

The ten- and twenty-meter ham bands have been very active but with the usual run of hants being heard. Nearly every South American country is represented. An American ham was heard recently from Calcutta using the call VU2AY with 84 watts on 20-meter phone. This is what we call dx, and is the best reported here for some time. Let's have some reports on these ham bands, as well as the commercials. Several G.I.'s are being heard from Europe and the Pacific.

Keep up the good work, and let us hear from you. Send all correspondence to Elmer R. Fuller, Shortwave Editor, c/o Radio-Craft, 25 West Broadway, New York City, 7.

Freq.	Station	Location and Schedule	Freq. 5	Station	Location and Schedule
11.700	НР5А	PANAMA CITY, PANAMA; 0700 to	12.210		VIENNA, AUSTRIA: 1145 to 2030
11.700	GVW	2300 LONDON, ENGLAND; 2300 to 0030; 0600 to 0715; 0830 to 1015; 1130 to		WXFD TFJ	ADAK, ALASKA: 1800 to 0100 REYKJAVIK, ICELAND: Sundays 0900 to 0930
11.700	SBP VLG3	1600: 1800 to 2330 STOCKHOLM, SWEDEN; 2000 to 2100 MELBOURNE, AUSTRALIA; 0230 to	12,440	HCIB	QUITO, ECUADOR; 0600 to 1000; 1400 to 2330; Sundays, 0700 to 1630; 1700 to 2200
	H E 15	0345; 0100 to 0145 BERNE, SWITZERLAND; Tuesdays	13.050—	WNRI	NEW YORK CITY; European beam
11.720		and Fridays, 1000 to 1130; Saturdays, 1550 to 1625 KIEV, U.S.S.R.	13.050	KCBR	SAN FRANCISCO. CALIFORNIA Oriental beam. 2215 to 0100
11.720	PRL8	RIO DE JANEIRO, BRAZIL; heard at		WNRX	NEW YORK CITY; European beam,
11.720		WINNIPEG, CANADA: 1000 to 2000 LEOPOLDVILLE, BELGIAN CONGO: 0530 to 0730	15.000	WWV	washington, D. C. U.S. Bureau of Standards; frequency, time, and musical pitch; broadcasts continuous
11.740- 11.740 11.740	CELI74 HVJ	HAVANA. CUBA; 0630 to 0100 8ANTIAGO. CHILE; 1700 to 2400 VATICAN CITY; 0015 to 0025; 0830 to 0900; 1100 to 1145	15.110	GWG	ly day and night LONDON. ENGLAND: 0000 to 0400 0600 to 1015; 1100 to 1315; 1500 to
11.750	GSD	LONDON, ENGLAND: 1215 to 1600;	15.110	HCIB	QUITO, ECUADOR: 0500 to 1200 1330 to 2230
11.770	VLA4	MELBOURNE, AUSTRALIA; 1100 to 1200; 1530 to 1830; 2345 to 0045		HVJ	VATICAN CITY; 0830 to 0930; 1100 to 1145
11.780	HP5G	PANAMA CITY, PANAMA; 0745 to 1000; 1200 to 2230 MOSCOW, U.S.S.R.; 0900 to 1000;		GSF SBT	ORODON, ENGLAND; 2300 to 0400; 0600 to 0815; 0830 to 1745 STOCKHOLM, SWEDEN; 0130 to
11.820	GSN	2000 to 2130: 2200 to 0100. LONDON, ENGLANO: 2300 to 0030;	15.160	JZK	TOKYO, JAPAN; 1730 to 1815
11.000		0100 to 0500; 1030 to 1430; 1700 to 2030		TGWA GSO	GUATEMALA CITY, GUATEMALA 1200 to 2000 LONDON, ENGLAND; 2300 to 1200
11.830	CXA19	MOSCOW, U.S.S.R.; 2200 to 0600; 0730 to 0845; 1100 to 1600 MONTEVIDEO, URUGUAY; 0600 to		CKCX	1230 to 1745 MONTREAL. CANADA; 0800 to 1200
11.830		CONSTANTINE, ALGERIA: 0030 to	1	TAQ	ANKARA, TURKEY; 0000 to 0200; 0415 to 0730
11.840	VLC7	0300: 1200 to 1800 SHEPPARTON, AUSTRALIA; 0800 to		VLG6	TOKYO, JAPAN; 1800 to 0230 MELBOURNE, AUSTRALIA; 2100 to 2300
11.840		PARIS. FRANCE; 0000 to 0045; 0100 to 0145; 0545 to 0615; 1045 to 1130; 1315 to 1730; 1830 to 2345	15.230		MOSCOW, U.S.S.R.; 2200 to 2400 0530 to 0830; 0915 to 0930; 1030 to 1230
11.880		MOSCOW, U.S.S.R.; 2200 to 0600;		GSI	LONDON, ENGLAND: 0400 to 0430; 1030 to 1400
11.880	LRR	ROSARIO, ARGENTINA; 0600 to 1800 MOSCOW, U.S.S.R.: 2200 to 0230		VUD3 GWR	DELHI. INDIA; 2245 to 0030; 0130 to 0145; 0200 to 0400; 0445 to 0815 LONDON, ENGLAND: 0600 to 0900;
11.900	CXAID	CHUNGKING, CHINA; 0500 to 0630; 1045 to 1145 MONTEVIDEO, URUGUAY; 1830 to	13300	a W IN	1045 to 1330; 1400 to 1430; 1700 to
11.930-		2115 LONDON, ENGLAND; 0515 to 0530;	15.310	GSP	0100 to 0500; 0600 to 0815; 1200
11.960	HEK4	0600 to 0630; 0700 to 0730; 0745 to 0900 BERNE, SWITZERLAND; 1645 to	15.310	VL04	to 1315: 1615 to 1845 SHEPPARTON, AUSTRALIA: 2045 to 2145: 0010 to 0045: 1730 to 1800:
11.970		1715 except Saturdays BRAZZAVILLE. FRENCH EQUA-	15.310	HER6	1900 to 1915; 2200 to 2225 BERNE, SWITZERLAND; Saturdays,
		TORIAL AFRICA; 0000 to 0230; 0445 to 0800; 0930 to 1030; 1100 to 2020	15.320		MOSCOW, U.S.S.R.: 2200 to 2300: 0000 to 0500; 0530 to 0800; 0830
11.990 12.000	CSX CEII80	LISBON, PORTUGAL: 0800 to 1000 SANTIAGO, CHILE; 0600 to 0800; 1600 to 2300	15.340		to 1100 MOSCOW, U.S.S.R.; 2200 to 0800; 1000 to 1100
12.080 12.090	GRF	MOSCOW, U.S.S.R.; 0800 to 1100 LONDON, ENGLAND: 2300 to 1615;	15.350	0.5.5	PARIS, FRANCE; 0700 to 0900 LONDON, ENGLAND: 0100 to 0500:
		1700 to 2030	1 (5.450	GRD	9600 to 0700; 1700 to 1845

Freq.	Station	Location and Schedule
15.590	FZI	BRAZZAVILLE, FRENCH EQUA- TORIAL AFRICA; 0445 to 0800; 0930 to 1030
17.440 17.530	HVJ	VATICAN CITY: 0715 to 0845
17.550	121	BRAZZAVILLE, FRENCH EQUA- TORIAL AFRICA; 0000 to 0130;
17.700	GVP	0445 to 0745: 1100 to 1700 LONDON, ENGLAND: 0600 to 1115;
17.710		1200 to 1600 LONDON, ENGLAND: 0600 to 0815
17.730		LONDON, ENGLAND; 0100 to 0500; 0800 to 1215
17.760		PARIS, FRANCE: 0700 to 0900; 1100 to 1230
17.770	OTC	UEOPOLDVILLE, BELGIAN CONGO: 0500 to 0930: 1130 to 1645
17.790	GSG OLX5	LDNDON, ENGLAND: 0500 to 1030 LAHTI, FINLAND: 0130 to 0200;
17.810		0500 to 0545: 0800 to 1700 LONDON, ENGLAND: 0100 to 0400:
17.820		0500 to 1430
17.830	VUDIO	MONTREAL, CANADA; 0830 to 1500 DELHI, INDIA: 0400 to 0430; 0445
17.840		BRUSSELS, BELGIUM; 0500 to 0630;
18.020	GRQ	0045 to 0115; 1000 to 1245 LONDON, ENGLAND: 0100 to 0500;
18.080	GV0	0830 to 0845; 0900 to 1430 LONDON, ENGLAND; 1030 to 1245; 1300 to 1500
18,130	PMC	BATAVIA, NETHERLANDS INDIES:
21.470		2330 to 0930 LONDON, ENGLAND: 0500 to 1215
21.530	GSJ	LONDON, ENGLAND: 0500 to 0815 LONDON, ENGLAND: 0600 to 0900
21.550	GST	LONDON, ENGLAND; 1030 to 1130 LONDON, ENGLAND; 0100 to 0500;
26.100		1030 to 1130 LONDON, ENGLAND; 0615 to 1000

A 300-volt dry battery which weighs only 1 pound has just been announced by National Carbon Co. Known as the Eveready Mini-Max No. 493, it is 2 11/16 inches long, 2 11/32 inches wide and 3 15/16 inches high.

### WIRELESS PHONO OSCILLATOR-

CONSTANT ELECTRIC, Dept. C

### LATEST TELEVISION COMPONENTS



### AS USED IN THE NEW RCA 10" RECEIVERS

50° deflection yoke\$14.75
Focusing coil 7.95
lon Trap 5.10
Vertical output Transformer 8.50
Horizontal output Transformer with 9000 V. and 1 V. windings for sec-
ond anode supply 18.00
Five band RF Switch and Coil assembly 5.60
Cathode Ray tubes for Television and Oscil- loscopes from 1" to 15"
Also
Receiving Tubes Conneitors (Commis

Coaxial Cable

Capacitors (Ceramic, oil filled, mica, etc.) and other television

stial Cable components
Send 50c for complete catalog including diagrams for RCA. GE. Dumont, Stromberg-Carlson, Andrea, and Receivers.

World's First Specialized House in Television

### TELECTRONICS SERVICE AND SUPPLY CORP.

264 West 40 St. New York 18, N. Y. Phone PE-6-8730



### Thousands of Newest Items! Immediate Shipment!

Largest stocks of all leading lines of nationallyknown Radio Parts and Electronic Equipment on hand at all times at lowest prices for the amateur and professional radio man.

Just off the press-48 exciting pages of radio parts, equipment, and supplies for dealers, servicemen, amateurs, maintenance, testing, building and experimenting -Thousands of items NOW IN STOCK and ready for IMMEDIATE SHIPMENT! Big feature sections of Radio Sets, Communications Receivers, Amplifiers, Replacement Parts, Ham Gear, Record Players and Portables, Record Changers and complete Sound Systems. Page after page of bargains in top-quality standardmake radio parts and electronic equipment.

### Mail Coupon NOW for FREE COPY

Mail coupon below TODAY for your FREE COPY of this latest Concord Buying Guide and Bargain Catalog of Radio needs you can order for SAME DAY SHIP-MENT from complete stocks in Chicago and Atlanta:



# SURPLUS SURPLUS SURPLUS

### RADIO TRANSMITTER

BC 1306, complete with two tubes, 2E22 and VR 105 uses two 3A4's that are missing \$6.00

### MINE DETECTOR

Complete with tubes new

\$9.95

### NAVY INTERPHONE AMPLIFIER

Type R-7, complete with tubes less dynamotor (dynamotor 75c extra) \$2.00

### **KEYER**

TG-10, with photoelectric cell, has complete 20 watt amplifier, also 1/20 horse-power, 60 cycle AC motor enclosed in black crackle case 15" x 21" x 101/2", 110 volt, 60 cycle using a pair 6L6's in the output \$15.00 (less tubes)

### **POWER TRANS**

100 mill 2-6.3 5V 700 ct 60 cy-110V \$1.25

### **RESISTORS**

(assorted) Per thousand \$7.50

No order accepted less than \$5.00

Thousands of parts and tubes in stock. Tell us your needs.

Send check, money order or merely enclose currency (at your risk)

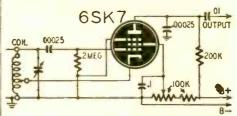
# RADIO CENTER

2530 EAST DAVISON
Phone TUIsa 3-0355
DETROIT 12, MICHIGAN

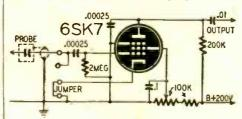
# RADIO-ELECTRONIC (IRCUITS

### TRACER FROM BLOOPER

While planning a new untuned signal tracer, I decided to see what could be done with an old seldom-used regenerative receiver (Fig. 1). The plug-in coil was removed and a tube base connected as a jumper to connect the cathode



to ground. A shielded probe was made and connected to the antenna post. The regeneration control became the gain control. With the tracer (Fig. 2) in



action it is possible to follow a signal from the antenna to the detector of a receiver.

When the coil is replaced the unit becomes a tuned tracer or signal generator.

WESLEY NEELANDS, Toronto, Canada

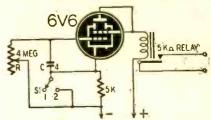
### 25-WATT AMPLIFIER

An output of 25 watts by the amplifier described is produced with minimum distortion. It can be constructed on a relatively small chassis. A pushpull input stage is used to eliminate phase inverters and coupling transformers. 6SQ7's were used in the input stage, but 6SF5's may be used. Input from a pickup or high-gain mike is through a

### TIME-DELAY CIRCUIT

The specially designed time-delay circuit illustrated operates a control relay a predetermined length of time after the control voltage has been applied. Upon removal of the control voltage, an equal time interval will elapse before the relay is deactivated.

With switch S1 in position No. 1, the bias developed across the cathode resistor charges condenser C through the control resistor R. This biasing voltage reduces the plate current of the tube to a point at which the relay contacts

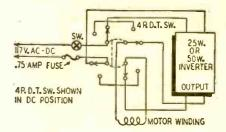


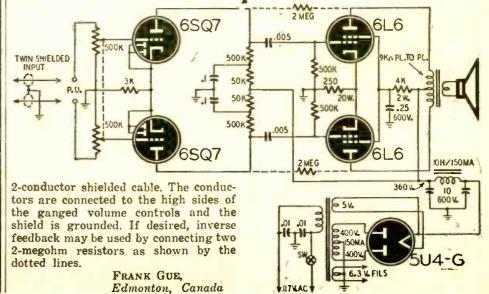
open. When the switch is thrown to position No. 2, the cathode resistor is shorted to permit the charge to leak off the condenser through the variable resistor. The relay closes when the plate current has risen to the proper value.

JOSEPH A. SIDERMAN, Eatontown, N. J.

### A.C.-D.C. PHONO MOTOR

Portable a.c.-d.c. phonographs are often equipped with a.c. motors which make them useless in d.c. districts. I have converted a portable unit so that (Continued on page 77)






1947

# Specials:

THIS EQUIPMENT HAS BEEN REMOVED FROM SURPLUS AIRCRAFT-AND IS SOLD AS USED . . . . .



### 221 FREQUENCY METER

125-20,000 KC operation, Accuracy of .01%. Furnished complete with tubes, original crystal and callbration charts



### PE-103 DYNAMOTOR UNIT

Brand new. Used to power your field or mobile rransmitter. Designed for use with the BC-654 transmitter and receiver, Input—6 v. Oc. 21 amps, 12 v. Oc. 11 amps, Output—50 v. Oc. 160 Ma. Filtered output, Hi-Current relay switches and overload protect switches self-contained in unit. Shipped in original overses moisture-proof contains Weight of unit \$3 lbs.

Price, Brand New... ...\$8.95 ea



### SCR-522 100-156 Me RECEIVER AND TRANSMITTER

One of the most interesting and useful pieces of surplus equipment. Designed for plans and ground sixten use, this unit offers remote control of any four pre-selected registration of the processing of the proce

80, 1024. Transmitter section, BC, 625, is voice amplitude modulated and has an output of 8.9 wats.

Tubes used and included, 2—832, 3—12A6, 1—6G6, 2—6571, 1—12Z6G7, 3—12SG7, 1—12C8, 1—9002, 3—9003, 1—12A11G7.

Used, with tubes, less dynamotor and remote control. .....\$22.50 ea.


Dynamotor for the above SCR-522:



### TRANSCEIVER - REC. -TRANS. BC-620-H

Portable, low power, frequency modulated, Range of approximately 5 miles. 2 channels, crystal controlled operation on any two of eighty different channels spaced 100 KC apart - range from 20-27.9 MC battery operated - either proper dry cells or 6 or 12 V, storage used with proper vibrator and power supply. 36 watt maximum output on 12 V. Input. Complete as shown, with tubes - less crystals

\$49.50 ea.



### INTERVALOMETER

Used to release bombs at pre-determined intervals-adaptable for use as a timing device in photography.



### 5-TUBE AIRCRAFT RECEIVER

200-400 KC operation

Complete with tubes for 24 V. operation


.. \$4.95

TRANSMITTING AND MISCELLANEOUS TUBES

\$3.50 ea.

.95 ea.

4.25 ea.



### BC-375-E GENERAL ELECTRIC MOPA TRANSMITTER

Ferquency range of 200,500 Kc, and 1,500,12,500 Kc, scowered by means of 7 plug on turing units furnished By slight modification operation in 10 and 20 meters is possible. Oscilator Is self-resized temperature componished free Power and is neutralized ethal "C" using 211 tibes and is equipped with antiental coupling clicuit to match practically any antenna Modification lists." "Similar lists of the properties of the proper

Transmitter output conservatively rated at 42.5 watts, phone 75 warts CW, but may be pushed to

\$29,75

TERMS: CASH with ORDER or 25% BALANCE C.D.D. All Items Shipped Collect



### TURBO AMPLIFIER

Used for parts—shipped complete with the following tubes:

PALMER, \$1.75 ea.







A ... 832A ...

.3BP1

B....807



Radio Company 130 W. New York St. Indianapolis 4, Ind.



IT PAYS TO SPECIAL SOMETHING DIFFERENT

There's good money in electric motor repair!
The field is not crowded—and what could be a finer more profitable addition to your already established radio service business? Every home you visit on radio work has many motor-driven appliances. Be the man who can repair them!
ELECTRIC MOTOR REPAIR, the unique new book by the publishers of the famous Ghirardi Radio-Electronic books, teaches you the work from the very beginning. Explains every detail of motor trouble diagnosing. repair and rewinding. Covers a-c and demotors, synchronous motors and generators and mechanical and electrical control systems.

electrical control systems.

### A "BENCH" BOOK

Based on what you can learn from this big book alone, you can train for prompt, profitable motor service. Quick reference guides for use right at the bench show exactly how to handle specific jobs. Invaluable for beginners or for daily reference in busy shops. Unique Duo-Spiral Binding divides book into 2 sections permitting text and the more than 900 diagrams and illustrations to be seen AT THE SAME TIME. and illustrations to be seen AT THE SAME TIME.

### "BORROW" IT FOR 5 FULL DAYS!



### RISK COUPON mail today

Dept. RC-47, Murray Hill Books. Inc. 232 Madison Ave., New York 16. N. Y.

D Enclosed is \$5 (\$5.50 foreign) for a copy of ELECTRIC MOTOR REPAIR Book; or \_\_\_ send C.O.D. for \$5 plus postage (no foreign C.O.D.\*s). in either event, if not satisfied, it is understood may return book in \$5 days for complete refund 

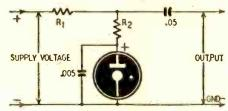
Name																	
Address	,	,	,	×	,		,							,	,		

# TRY THIS ON

### DISCARDED STARTERS

Discarded fluorescent starters can be used in radio and electronic apparatus either as voltage regulators or as a.f. oscillators.

Remove the can and condenser and connect the terminals across a source of variable d.c. voltage. Measure the voltag, across the terminals as the voltage is varied. Reverse the connections and repeat the tests to find which connection gives the best regulation. When the best connection has been determined, mark the terminal that is connected to the B-plus lead. The tube will fire at approximately 115 volts d.c. and extinguish at 80 volts. It will carry a 10ma current with a change of 5 volts from 0.1 ma to 10 ma, and is applicable to conventional voltage-regulator circuits. A starter may also be connected



as an a.f. oscillator whose frequency may be controlled by plate voltage or the value of R1 plus R2. The output voltage is determined by the ratio of R1 to R2. The table gives the values of R1 plus R2 to give a 400-cycle note for different supply voltages.

Supply Volts (d.c.) R1 plus R2 (ohms)

110	90,000
140	200,000
180	500,000
250	1,000,000

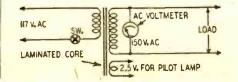
The tubes from starters are also useful in power supplies with poor regulation. Connect one of the units in series with a resistor connected as a bleeder across the 250-volt tap. This reduces the high starting voltage that often plays havoc with filter condensers. When the load is applied to the supply, the tube extinguishes, removing the bleeder load.

W. Z. BUGIELSKI, Grand Haven, Mich.

### ISOLATION TRANSFORMER

When servicing and operating a.c.d.c. radio and electronic equipment there is constant danger of shock or injury unless line polarity is strictly observed. This danger may be avoided by using an isolating transformer. One may be built from two power transformers with burned-out or shorted secondaries.

Select two transformers, preferably with capacities of 100 watts or greater.



One of these transformers should have core-type laminations; the other a shelltype core. Remove the secondaries from the one with the shell-type core, then carefully unwind the primary. Remove the secondaries from the transformer with the core-type laminations and in their place rewind the primary from the other transformer. In some case a winding may be found which can be slipped on the core leg "as is".

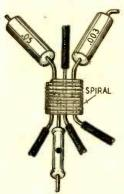
Apply 117 volts a.c. to one of the primaries and measure the voltage across the other while working into a light load. Reverse the windings and again read the voltage under load. If the voltage is low on the output winding, add a few turns to it to bring the voltage up to 117. A 200-ohm, 200-watt potentiometer inserted at the point X, and a 150-volt a.c. meter across the output winding will decrease the output voltage to any required level.

The unit may be improved by re-winding one of the low-voltage secondaries over either of the windings to supply voltage for a pilot lamp,

HYMAN HERMAN. Flushing, N. Y.

### SOLDERING KINK

Strongly soldered joints, especially where several components are tied together, can be made by using a spiral connector. A spiral connector is made by winding bare copper wire in a tight



springlike spiral about ¼ inch long. The diameter will depend on the number of wires to be joined. Leads from the components may be inserted into either or both ends and solder flowed into the spiral. This makes a good electrical connection that is mechanically strong.

> MARCEL STRUDLER, Tel-Aviv, Palestine.

### FADED TUBE NUMBERS

Many schemes have been suggested for reading type numbers on glass tubes after they have faded. I find that placing the tubes in an icebox for a short time will cause moisture to form on the tube, and the numbers will stand out clearly. Be sure to mark the number permanently on the base. A scratch awl or china marking pencil can be used.

BILL KEENE, JR., Wichita, Kansas

### NEW! CRYSTRON LAPEL RADIO

(Continued from page 49)

old speaker never had a fair chance, demanding as it did a high polarizing voltage at a time when there was nothing better than B-batteries to supply it. It consists of a thin metal sheet suspended close to and in front of a metal plate, with a high polarizing voltage between them. The voltage on the thin sheet is varied by the signal, causing it to be attracted and repelled by the heavy back plate. This vibration back and forth reproduces the speech or music. I used an electret for the back plate, and thus kept a voltage higher than 600 between it and the sheet of aluminum foil which formed the diaphragm of my improved speaker. Instead of the perishable rubber which was used in the old speakers as an insulating cushion between diaphragm and back plate, a war-developed plastic was used.

As soon as I finished the construction of the Crystron Lapel Radio I took it over to the Editor of RADIO-CRAFT and proceeded to demonstrate it to him. It (Continued on page 61)

Instructions So Complete

------

### Anyone Can Build Our **NEW MODEL S-5C RADIO**



Our model S-5C uses the universally accepted super-heterodyne circuit containing the following tubes: 12SA7, 12SK7, 12SQ7, 50L6, 35Z5 and tunes from 550 Kc. to 1600 Kc. Model S-5C (Illustrated) . . . complete kit less tubes. Bakelite cabinet and brand new illustrated instruction sheet, showing simple detailer, step-by-step diagrams.

OUR INSTRUCTION SHEET COVERS EVERYTHING

- Pictorial Diagram
- Schematic Diagram
- **Photographs**
- Step-by-step wiring instructions

Available at your local distributor or write to us for catalog M

Other Models Available

### RADIO KITS COMPANY

\*\*\*\*\*\*\*\*\*\*\*\*\*\*\*\*\*\*\*\*\*\*\* I'd like to show you how I've sold my unpatented

### INVENTIONS

GEORGE PEARCE

47J Bartholomew St. PEABODY, MASS. If five thousand people in America will benefit from your invention, you can sell it within sixty days.

# Metropolitan-

# **NO LOWER PRICES ANYWH**

THE NEW MODEL III

### AC-DC Quality MULTITESTER

A New Pocket-Size Volt-Ohm-Milliammeter with features never before available in an instrument of this size and price.



D.C. Voltmeter: 0.5-50-250-500-2,500 volts. A.C. Voltmeter: 0.10-100-500-1,000 volts. Outnut Voltmeter: 0.10-100-500-1,000 volts. D.C. Milliammeter: 0-1-10-100 milliammeters: 0.1-10-100 milliammeters: 0.1-10-100 milliammeters: 0-1-10-100 milliammeters: miliammeperes. D.C. Amperes: 0-110 ampere. Ohmmeter;
0.500-100,000 ohms; 0-1
megohm. Decidel Meter:
8 to +55 db. The scale
is calibrated for line of
500 ohms impedances. For
other impedances correstlon charts are supplied.
Model IIIP. In portable
case (not illustrated) ineluding testing leads and complete instructions \$19.85
Model 111A, open face as shown,
11 C. T.

The New Model B-45 **Battery Operated** SIGNAL GENERATOR

for servicing AM, FM and Television Receivers



R.F. frequencies from 150 Kiloevices to 50 Mega-cycles (150 Kc. to 12.5 Mc. on Fundamentals and from 11 Mc. to 50 Mc. on Harmonics), Com-plete with shielded test lead, self-contained, batteries and instructions. \$27.75

### The Model 689-1F WESTON OHMMETER



A convenient, pocket size obmmeter for checking drutts by the resistance and continuity method. The energy for the resistance readings is supplied by a self-contained 1.5 volt No. 2 standard large flashlight cell. Butlet to meet U.S. Army Requirements for Accuracy and Durability!

This Ohmmeter also has a double range 0-10 and 0-1000

ohms for the accurate measurement of low resistance values. Model 689-IF comes considered with operating instruction, test leads and LEATHER CARRY-

\$25.50 \$1 4.85

We carry nearly 5,000 instruments in stock. All models listed below are available for immediate delivery.

### PRECISION APPARATUS INICTOLIAGENITO

ı	INDIKUMENID	
1	8328-31 Range AC-DC Mulli-Range Tester	23.04
ı	814P-31 Itange AC-DC 600 volts AC and DC VOLT-	
ı		32.20
l	8561'-11 Itange Super-Sensitive, 600 volts AC-DC	
ı		49.94
ı	864-AC-DC VOLT-OHM-DECIBEL-MILLIAMMETER	
ı		59.60
j		61.20
1	E-200-A.MF.M. and Television Signal Generator	64.13
l	EV-10P-6000 rolts AC and DC Vacuum Tube Multi- Ranke-Meter	71.01
l	9201 Combination Dynamic Mutual Conductance Tube	21.01
ļ	Tester, Battery Tester and 33 Range AC-DC Multi-	
ı	Range Set Tester	84 20
ı	9541'-Combination Mutual Conductance Tube Tester.	Q-1.20
ı	Battery Tester and 37 Range Super-Sensitive AC-	
ı	DC Multi-Range Set Tester, 20,000 ohms ber volt	
	DC	99.20
ı		

### WESTON ELECTRICAL INSTRUMENTS

1				
697-Volt-Ohm	Milliammeter		\$2	6.45
779-Super Sens	sitive Analyza	er	Analyzer 18	6.45
785—Industrial	Circuit Tester		10	3.60
798—Mintual Co	nd. Tube Che	seker and	Analyzer 18	7.10

### SUPREME INSTRUMENTS

543-Multi-Tester		
589-Tube and Battery Tester	г 48.	95
599-Tube and Set Tester 565-Vacuum Tube Voltmeter		
576-Signal Generator		
804-Combination Tube and S	Set Tester 89.	50
546-Oscilloscope	89.	.75

### McMURDO SILVER CO.

	905-"Sparx" Dynamic Signal Tracer\$39.90
Ì	904-Capacitance Resistance Bridge 49.90 900-"Vomax" Vacuum Tube Voltmeter 59.85
Į	900 · Vomax Vacuum Tube Voltmeter 59.85
Į	906-A.MF.M. Signal Generator

### RADIO CITY PRODUCTS

447-Multi-Tester	\$17.95
448-Multi-Tester	
322-Dynoptimum Tube Tester,	41.51
461-P-Sensitive Multi-Tester	
664-Electronic Multi-Toster	45.00
705-Signal Generator	49.50
315-Rollehart Tube Tester	
802N-Combination Tube & Set Tester	
668-V.T.V.O. Capacity Meter	
805-Combination Tube & Set Tester	
665A-V.T. "Billionaire" Insulation Tester plus VTVM	92.61

### SUPERIOR INSTRUMENTS

1	CA-11-Signal Tracer	75
Ì	670—Super Meter 28. CA-12—Audible-Visual Signal Tracer 34.	40
ł	CA-12-Audible-Visual Signal Tracer	85
١	450—Tube Tester 39.	75
١	650—Signal Generator 48, 400—Electronic Multi-Tester 52,	50
ı	600-Combination Tube & Set Tester 62.	50

### SHALLCROSS MFG. COMPANY

ı	Decade Resistance Boxes Portable Galvanometers 630—Wheatstone Rridge 637—Kelvin Wheatstone 638-2-Kelvin Wheatstone		.50
ı	Portable Galvanometers		.50
1	630-Wheatstone Rridge		.00
ı	637—Kelvin Wheatstone B	ldge100	00.0
١	635-2-Keivin Wheatstone	riage	1.00

### ALLEN B. DUMONT LABORATORIES

185A-Electronic	Switch and Square	Wave Generator, 105.00
274-5" Oscillose	Ofe	\$115.50
WATERMAN OF	tooket" Osellloseone	55.00
MONITOR Cryst	alliner Signal Gene	rator 57.50
BLILEY Crystal	Controlled Signal C	enerator 69.50
1 200-Electronic	Measurements Mut	ual Conductance
Tube Tester		49.85

### ORDERS FILLED SAME DAY RECEIVED!

TERMS: 25% Deposit, Balance C.O.D. Or Full Payment with Order. SEND FOR FREE CATALOG



ELECTRONIC & INSTRUMENT CO.

Cable Address: METRONICS Phone: BArclay 7-5556

Dept. C. 6 MURRAY STREET NEW YORK 7, N. Y., U. S. A.


# "TAB"

**New Guaranteed** 

### **Electronic Parts**

That's A Buy

### BC-746-B DUAL CRYSTAL TUNING UNIT



Contains
Two plug
in
CRYSTALS
FT243/BT
Cut &
colls,
Variable
Cond
140mmf.
xtal socket
complete
complete

_			_	
With	carborundum	tinishing	etomo	Turn
0. 0614	Car bor gird will	Tettab tenti Sh	atome.	AND
BC74-R	units			\$2.25
CRVSTAL	S AMATEU	D ERFO'S	Evr-943	/BT
CASE IN THE	as MAINING	10 T. Têrradê ri	P V WAY	/ 40 1
Four fo	т			, 3.00
CRECENTAL	STD 200KC	Tola I Borra	Vacuum	5 95
CHISIAI	1 DID MOOTE	10030	4 mcddin	0.00

GE TRANSF 115V/60cy Pri HV insl as follows 4000V/2ma Shielded Navy C'Ray cased. . . . \$3.95 Auto transf 115/180/179/180V/1.95Amp cased 2.95 Transf GE Cased 90/80/70V/1Amp . . . . 2.95

6.8V-4V/10A, 6.5V/6A, 5V/3A, 5V/3A\$3.95
750VCT/220mia Cased
7.5 & 10V/8A-Prl 105 to 120V cased 4.95
10V/2.25A, 2.5V/10A, 6.3V/2A, 5V/3A &
760VCT Cased Halllerafters HV Ins 6.95
CONDSR oil 3mfd/330VAC/1000WVDC. 2 for 2.50
NAVY SP3" SYNCHROSCOPE NEW 59.50

OSCILLOSCOPE 3" KIT 3BP1 includes
Transf 115V 60ey Pr1, 375VCT/110ma.
1320V/8ma. 5V/3A. 2:5V/3.25A. 6:3V/
2:75A. 3BP1. 5Y3G. 2Y3G Tubes
CONDSRS. CHOKE. RESIST. LOW&
HV SUPPLY NEW GTD-THORDARSON NAVY PARTS SPECIAL \$16.95
PRI TRANSF 230V Inpt, 117/112/(03/
93V/7A. \$19.95

UTC 6L6 PP, 38000hmCT 18to45Watt, SEC
2.5, 6.5, 15.5, 62, 250 ohms Hi-Fi\$395
UTC LINE AUTOFORMER LVM-11/30watt
up to 10/500, 250, 167, 125, 100, 83, 71,
62 50ohmL 3.95
TRANSF LINE TO LINE 500/333/250/200/
1.25 50ohms ±1DB Cased Thermador mfger 1.95
STANCOR 2100V/10ma C'Ray cased HV ins., 5.95
IF'S 71/2 mc's, STAGGER TUNED, 3mc's band
width VIDEO TELEV IF 8 7 UNITS 6.95

TRANSF & CHOKES CASED 500V T/60
ma, 6.3V/4A & CHOKE 14Hys & Two 8mfd/ 450V Elect \$4.95
UTC PI'/P to PP/G 1:1 Radio cased 1.95
UTC Choke 250ma/2ily & 2Hy cased 1.95
UTC CHOKE 1811y/50ma cased 1.00
TRANSF 14 or 20V/8A-210 to 240V/50-60cy 4.95
TRANS CASED PRI 105 to 250V/50-60eys
Sec 2240VCT/500ma, 12V/14.5A, 19.2V/
2.5A, 2.5V/10A, 30V/50ma, wgt 50 lbs11.50

RCA 808 JAN-CRC New Gt'd fil. 7.5V/4amp. plate 1500V/200 watts Rated 140watts output each "UHF" (List \$7.75) "TAB" price \$2.75@. Two for \$5, with seekets, caps \$5.40 807 JAN Gtd new, 2 for \$2.00 8291t/3E29 Boxed Gtd new. 2.90 304TL Gtd new, 2 for 4.44 1825 (\$7807) New. 2 for 1.30 3BP1 new Gtd & SOCKET 2.99 5BP1 or 5CP1 new Gtd 3.95 2C26 Boxed new 10 Watts
UUHF. 2 for
6AK5 new Gtd @ \$1, 10 for8.90
6AG5 Boxed new JAN @ 81c. 10 for 7.49
2050, 2X2. RK60/1641. 68L7. 1E7G @ 1.25
36L6, 50L6, 3525, 12SQ7, 12SH7, 2 for 1.80
WE 717A DOOR KNOB tube new, 2 for 3.85
WE 703A UUHF DOOR KNOB tube new., 5.95
EDISON TIME DELAY RELAY 115V/10Amp 1.49
446A/2C40 Lighthouse tube (LP \$13.50) 2.85
956, 957, 938A, 959 & socket, each90
872A JAN Gtd new & socket, 2 for 5.75
866A JAN Gtd new & socket, 2 for 2.00
3B24 HV RECTIFIER 20000V/60ma 3.00
PULSE TRANS 0.4MU SEC HORIZ BTO
TELIV\$1.49

			300 0
2V3G JAN HV RECT 16500V			
6AL5 Boxed new Gtd. 3 for.			2.25
6H6. 3A4. 6C4. JAN Gtd new.	68c @	2 for	1.25
8A7. 3B8G, 6SN7, 6J6, 6V6	9000	New	.84
AG7, 6SQ7, VR105.VR150.	90c. 2	for	1.60
Y3GT RECTIFIER new Gtd.	59c @	2 for	1.00

6J4 JAN GTD, 2 for. 805 or 845 JAN & sockets, 2 for. 5BP4 JAN & SOCKET, 2 for. VR127A/100th new & Conetrs, 2 for	\$2.98
805 or 845 JAN & sockets. 2 for	8.95
5BP4 JAN & SOCKET, 2 for	6.49
VR127A/100th new & Conetrs, 2 for	5.98
GE Vacuum delay switch 15000V/10 Amp	3.95
SYLVANIA IN34 GERMANIUM CRYS-	
TALS	1.39

Strobofiash Condenser, 24mfd/660VAC/2000 w VDC (4 section) (\$30) Special	\$7.95
GE CONDSR PYR 28mfd/660VAC/2000	
VDC/4	9.90
WEinpt & PP Driver transfs 6V6/805	6.95
FOXBORO Mechanical Recorder with 110V/60	
cy motor-mech & Flect Recording (\$200)	69.95
WE Ouncer min PP/P to PP/G HiF1 (\$21)	1.49
HI-IMP SC Headsets with 8' cord & plug.	3.25
S.C. KEY with 6' Rubber cord & PL55 plug	.75
CHOKE GE 0.5Hy/1Amp, FOUR for	1.98
	_

COLLAPSIBLE ANT: AN-30 Telescopes to
9 ft\$1.49
GR VARIAC 200CU/860WATT\$14.95
TRANSTAT 110V Inpt. VAR. 88 to
132V/18.2 AMPS
VIBRAPACK & STORAGE BAT NEW
4V/40AH OUTPUT 156V/30ma, 3V/375
ma, 1.5V/200ma, 7.5V/20ma, NAVY
MANUAL new Complete TBY 9.95
TRY VIRRATOR & CKINOS THRE 2.50

TRANSP OFTEN AVA'S. PP/LINE/IOWatte \$1 40

IRANSF OUTET 0108-11/LINE/1011 aus 11.45
TRANSF LINE TO VOICE COIL CASED. 1.20
HAYDON SYNC MOTOR 12V/60cy/24
RPM/4W, 2 for
Constant IMP ROTARY BEAM COUPLER., 3.95
W.E. DYNAMIC MIKE 20' CABLE & STD 9.95
LS-3 PM 6"BPKR CASE & Transf 4.95
ANTENNA SECTIONS SC. MS-50-39 4 long.
12 for
WESTON 796 OAK CASE 84" sq. 2 comp's 4.50
KNOB KIT ASST'D BAK'&RUSH. 25 for 1.25
ROTARY SWITCH KIT, SIX TYPES for., 1.75
NAVY SEA TRUNKS "L.N. 22x16x12" 3.00
CONTROL KIT ARJ 50to2megohm pots, 10 for 2.50
FUSE ASSMIT 300 BUSS & LITTEL
FUSES 4A. 250&200ma
EXT CORD HVY DUTY SJ 16' & MALE &
EM plugs\$1.00
F.M plus



Precision Wire
Wound Resistors
IRC. SHALLCROSS
MEPCO, INST. RES. CO.,
OHMITE FOR METERS
BRIDGES. AMPLIFIERS

1/2%	**5%		110%	(REST 1%)
1500	2000		4000	4300**
5000	5100		7500	7950*
10000	15000		17000	30000†
50000	75000		100000	130000
140000	147000		166750	201000
229000	250000†		950000f	201000
"TAB"	SPECIAL 3	for	\$1.00	
	004000		*****	

"TAB"	SPECIAL 3	for \$1.00	
25000	294000	314000	333500
353500	400000	402000	422000
458000	478000	THRE	E for \$1.50
500000	600000	700000	3 for \$1.95
MEGG	144 B4 447	THORE 4.	

10Meg Ten	I% accy THREE for	1.75
12Meg 12KV	MEGOMAX MFAI	1.95
(\$24) one	H'metell Sealed Navy Resistors	1.69

WRITE FOR OTHER SIZES FROM STOCK



OHMS 1000 10000 100 M 1 Meg. 10 Meg.

Electronic Volt-Ohmmeter brand new U.S. Type 1-107-F Precision Unit. "Tab" special \$	
CONDER oil 3mfd/2000WVDC, 2 for CONDER oil 2mfd/5000WVDC, 2 for CONDERS of P CAPS NATIONAL&ALDEN'4, % 9/16". 70 for SOCKET KIT 25 ASSTD Ceramic, mica, B CONDENSER KIT BILVER & MICA CONDERS, 50 for RENISTOR KIT BT1/4&1Watt 50to2/megolini 100 for W.W. RFSISTOR KIT VIT TYPE, 20 for.	1.98 2.35 2.00
\$2 Min. order FOB N.Y.C. Add Postage all and 25% deposit Worth 2-7230. Send for e 99. Specialists in International Export, School lege and Industrial trade. Moneyback "TAB" antee.	orders atalog

"TAB" • Dept. RC4, 6 Church St., New York 6, N. Y., U. S. A. • "TAB" CORNER CHURCH AND LIBERTY STS., ROOM 200

### LAMP BULB RESISTORS

(Continued from page 23)

at the measured voltage. By the simple application of Ohm's law you can now determine the power output of the device. For example, let's consider that a voltage of 100 volts a.c. r.m.s. was measured across a 100-watt lamp bulb. This corresponds to 760 milliamperes and a resistance of 132 ohms. Ohm's law, when applied to alternating currents and voltages in a purely resistive load, is the same as for d.c. Therefore, the power output would be: power wolts times amperes or 100 x 0.760 = 76 watts.

If resistances or dissipation ratings desired cannot be found in the tables, arrangements in series, parallel, or series-parallel can be worked out to give almost any value.

Currents in circuits can also be measured with incandescent lamps when a suitable milliammeter or ammeter is not available. The lamps are connected in series with the load and the same procedure as outlined for determining power is used. The voltage drop across the lamps is measured and the value of current can be determined from the tables. For instance, with a voltage of 25 across a 200-watt lamp, the current from the tables would be 765 milliampere. (Continued on facing page)



	EQUIPMENT St., Dept. 104,		York	7,	N.	Υ.
Please send Catalog. I	me a FREE	eopy	of 3	of	Ite	947 ms

lliustr great	ated. help	de	serthed	and	priced	and	will be a "hard-to-	ŀ.
Name							,	

1-10-10-0	Ť																
Addres	19		,												,		

City ..... State .....

This technique can also be used to determine voltages in the absence of an a.c. voltmeter. Of course, it is necessary to calibrate the source of supply voltage for the standard lamp before beginning testing. In this case, the brilliance of the lamps is matched and the voltage read from the calibrated supply used for the standard lamp.




Fig. 3-Lamp used as a high-wattage resistor.

Possibly one of the oldest uses for incandescent lamps is as an inexpensive means of obtaining voltage drops. For example, we have a piece of apparatus which uses three tubes and desire to operate it from the regular power source with a series resistor or ballast lamp. The tubes naturally should be selected to have the same current rating, 300 milliamperes, 150 milliamperes, etc. For the sake of illustration, suppose a 25L6, 25Z5, and a 6SK7 tube were to be operated from a 115-volt a.c. supply. These tubes all draw 300 ma of filament current and have a combined voltage drop of 56. Therefore, a drop of 59 or 60 volts at 300 ma must be obtained in a dropping resistor. By referring to curves drawn from the data given in the tables, it is found that a 50-watt lamp would give a resistance of 204 ohms and a current of 295 ma for a voltage drop of 60. (Fig. 3.)

For accurate measurement of power





# FRE Month!

If a Veteran Check here.

# Olson Gives You a Big, Authoritative Book on How to Operate a Radio Shop Successfully

200 pages of practical advice and information, to help you make a go of your Radio and Appliance Shop. This book was recently prepared by recognized authorities in cooperation with the Radio Manufacturers Association. If you are in business for yourself, or planning to open a shop or store, YOU NEED THIS VALUABLE BOOK.

CONTENTS: Business For Yourself — Selecting a Location — Building, Equipment, Layout — Financing, Legal Organization, Regulation — Buying — Sources of Supply — Receiving and Stocking — Retail Salesmanship — Advertising and Sales Promotion — Window and Interior Display — Repair Services — Major Appliance Sales — Traffic Appliance Soles — The Farm Market — Personnel — Record Keeping — Credit Management and Expense Control — Development and Growth.

HOW TO GET IT: We will send you a FREE COPY of this book with each order for \$10 ar more, during the next 30 days. Yaur order must be written on one of our official order blanks, which is sent with our FREE Canfidential 48-Page Radia Repairman's Price Guide. Just mail the coupon!



# Clip this Coupon -PASTE ON A PENNY POSTCARD AND MAIL TODAY

### OLSON RADIO WAREHOUSE

73 E. MILL ST., DEPT. 75, AKRON, OHIO

Please send me Official Order Blank and Canfidential Radio Repairman's Price Guide. No charge, of course.

NAME	
ADDRESS	
CITY	STATE

### NEWARK'S SENSATIONAL SALE OF SURPLUS RECEIVERS and TRANSMITTERS

6-Band. 8-Tube SUPERHET BC-348 RECEIVER

\$4950

Here's the perfect rig for Hams ... for aircraft, marine, mobile use, etc. Has 6 Bands covering 200 ke to 18.0 mc (excluding BC). Highly sensitive receiver with extremely low noise level.

Features include: Crystal Band-Pass Filter, Voltage Regulated Osc., 2 Stages RF Mixed, 3 IF's, Bands, 8 Tubes, Built-in 28 volt Dynamator
—easily converted to 110 volt operation. Electrically Perfect and Guaranteed-removed from unused air; craft. An Amazing Buyl Approx. 50 lbs.

### FREQUENCY METER \$3950 BC-221

A really beautiful prectsion outfit that every amoteur should own. This Frequency Meter con be used as Signal Generator and VFO. Helps you meet FCC Regulations.

Meter has Crystal Calibration in all ranges, 125 ke to 20,000 kc. Includes original Calibration Charts and Crystal, which alone is worth almost our price for the entire unit. Works on 110 VAC, Vibrapack, or Batteries. Electrically Perfect and Guaranteed—removed from unused aircraft. Complete with Tubes, ready to operate. Don't miss lil



### Great Transceiver Value! SCR-274 N COMMAND SET

What a Buyl All this valuable gear for practically a songt Use these units as stand-by rigs or salvage the precision components. Either way you

unused oircraft. Parts olone warth many times the amaz-ing price. Limited Quantity, Get your order in NOWI

All-Purpose 2-ME

**SCR-522** 


RECEIVER

TRANSMITTER

3850

By all means get this

swell VHF Transceiver . . . one of the finest and most economical 2-Meter



### 75 WATT PHONE RIG



A complete transmitting outfit for CW or phone operation. Cast over \$2,000 to make. You pay less than 50¢ a watt... while stocks fast!

You Get... 7 Tuning Units, 200-12000 kc; 24 voit Dynamotor (easily converted to 110 voit aperation) with Relay, Filter, and Fuses; Antenna Tuning Units BC-306A; Complete Set of Tubes, Electrically Perfect and Guaranteed removed from unused aircraft. Wgt. about 400 lbs. A wonderful buy for any Hami for any Haml

See Newark's famous BARGAIN COUNTERS!

**NEW YORK** Offices & Warehouse 242 W. 55th St., N.Y. 191

Consists of 10-Tube Superhet Receiver with squelch circuit, 7-Tube XMitter, Remote Control Box, 28 volt Dynamotor (sosily converted to 110 volt operation). Complete aufit with 17 Tubes, Crystols. Perfect and Guaranteed—removed from unused aircraft. About 100 lbs. All for ane Bargain Price. CHICAGO 323 W. Madison St. Chicago 6, III. ELECTRIC COMPANY, INC.

New York City Stores: 115-17 W. 45th St. & 212 Fulton St.

# ORDER FROM New York or Chicago Now Deposit Required with C.O.D. Orders Send Full Amount of Order-Save C.O.D. Chgs. Prices Subj. to Change

Supplying Every Electronic Need

OR THE—
RADIO SERVICE MAN
AMATEUR
STUDENT
EXPERIMENTER

INDUSTRIAL WRITE FOR ILLUSTRATED PRICE LIST



DALLAS

2508 ROSS AVE.

TEXAS

Three new atomic age elements have now been named. Element 43, the first to be artificially made, is technetium, from the Greek word "artificial." Astatine, element 85, is from the Greek "un-

### TELEGRAPH KEYS

rigs you can buy today. Now available for a small fraction of the original cast,



Made to government specifications Bakelite base—89c ea. postpaid

THE GATEWAY CO. P. O. BOX 926

BROCKTON, MASS.

stable," and francium, element 87, was named by its discoverer, Mlle Perey, after France. Only element 61, discovered in the atomic pile, is now without

### LAMP BULB RESISTORS

(Continued from page 59)

output, current, and voltage, a series of power-measurement devices are available on the market. Examples of these are the power-measurement lamps made by Sylvania Electric (RADIO-CRAFT. March, 1944). These lamps are designated PM3, PM4, PM5, PM6, PM7. PM8, and PM9. They have two filaments in one bulb and operate on the principle (brilliance comparison) described in this article. Their resistance ranges from 36 ohms to 310 ohms. Their power ranges from 0.005 to 25 watts at frequencies from 15 to several hundred megacycles. Their voltage drops range from 0.5 to 55.

		Table ISTANCE	IN OH		
Lamp Size (Watts) 6 10 15 25 40 50 60 75 100 150 200	25 1315 758 500 302 160 132 108 91 71 44	50 1670 1020 675 394 217 177 149 124 97 62	75 1970 1210 790 475 220 185 151 115 77	100 2220 1350 890 530 327 263 217 174 132 88	120 2400 1440 960 576 360 288 240 192 144 96

	CURRE		MILLIAM		11
Lamp Size (Watts) 6 10 15 25	25 19 33 50 83	50 30 49 74	. 75 38 62 95	100 45 74 112	120 50 83 125 208
40 50 60 75 100 150 200	157 190 232 277 350 565 765	230 282 335 402 517 807	272 340 405 495 650 980 1320	305 380 460 575 760 1130 1525	335 415 500 625 835 1250 1670

# **BIG PROFITS**

### On These Fast-Moving Electrical Appliances

Travel-Maid Traveling Electric Iron. 4.15 Improved Steam Electric Iron..... 8.48 Mercury Automatic Electric Iron..... 3.29 No. 1106 Dominion Push-up Toaster. . 5.98 Faraday Electric Broilmaster..... 2.39 General Mfg. Automatic Elec. Iron... 4.97 Streamlined Electric Iron........ 2.37 Neco Stain, Steel Flip-Flop Toaster ... 2.94 Novel-Aire 5 Tube Super. Radio..... 13.79

Write for Illustrated Catalog on Radios. Phonographs, Electrical Appliances, Lamps, etc.

25% with order—Balance C.O.D. RADIO AND

### APPLIANCE, INC.

Wholesale Distributors

916 W. Belmont Ave., Dept. RC4, Chicago 14, 111.

1947

### ALL ITEMS LISTED BELOW NOW AVAILABLE FOR IMMEDIATE DELIVERY from STOCK

Our Policy: All units are sold subject to one year guarantee except when components are damaged through misuse. We do not solicit orders for any unit that does not meet our requirements for accuracy and honest value. Any item purchased from us is sold with the understanding that it may be returned for full refund after a 10 day trial.

The New Model B-45

### SIGNAL **GENERATOR**

Self-modulated-provides a highly stable signal. RF frequen-cies from 150 Kc. to 12.5 Mc. on Funda-mentals and from 11

mentals and from 11
Mc. to 50 Mc. on Harmonics. Modulation is accomplished by gridblocking action—equally effective for alignment of amplitude and frequency modulation as well as for television receivers. Self-contained batteries. All calibrations are etched on the front panel.

Complete, ready to operate .....



TUBE TESTER

SPEEDY OPERATION assured by newly de-signed rotary selector switch which replaces

switch which replaces
the usual snap, toggle,
or lever action switches.
Specifications:
 Tests all tubes up to
117 Volts.
 Tests shorts and leakages up to 3 Megohms in all tubes.
 Tests individual sections in multi-purpose tubes.
 New type line voltage adjuster.
: Tip Jacks on front panel for plugther phones or external amplifier Noise Test : ging in either phones or external amplifier will detect microphonic tubes or noise due to faulty elements and loose internal connec-

The New Model 450

Works on 90 to 125 volts 60
Cycles A.C. Complete with all operating instructions.



The New Model 670



# SUPFR

Combination VOLT-OHM MILLIAMME-TER plus CAPACITY REACTANCE INDUC-TANCE and DECIBEL

MEASUREMENTS.

### Added Feature:

The Model 670 includes a special GOOD-BAD scale for checking the quality of electrolytic condensers at a test potential of 150 Volts. and operating instructions

20% DEPOSIT REQUIRED ON ALL C.O.D. ORDERS

### GENERAL ELECTRONIC DISTRIBUTING COMPANY Dept. R. C. 98 PARK PLACE, NEW YORK 7, N.Y.

### NEW! CRYSTRON LAPEL RADIO

(Continued from page 57)

had worked exceedingly well in the laboratory and brought in every station within 200 miles with earsplitting volume. Fiercely proud of my revolutionary invention, I expected a fat check for my article.

I explained the new principle of the Crystron to the Boss, who listened interestedly, if incredulously. Finally near the end of my technical talk he interrupted me rather impatiently, as is his

Taking the big cigar from his mouth he snapped, "Well, Fips, let's hear that Lapel Radio, and make it snappy."

Smilingly I turned the knob. Nothing happened. I muttered, "Loose connection, probably. It worked O.K. half an hour ago." I then opened the set and fiddled around with it, while perspiration began to drip from my forehead and hands-but I couldn't get a sound from the damned thing. In this excruciating predicament, every porc now exuded hot, burning perspiration. My fingers and hands moved like a slowmotion film-it seemed tortuous minutes before I could straighten out my body from its previous bent position.

All the while the Big Boss, his face now an apoplectic purple, kept advancing menacingly. Already he had grabbed my precious Crystron Lapel Radio, which—as if by magic—had now (Continued on page 80)

### Nationally Known AUTOMOBILE ANTENNAS

Side Cowl—3 Section 66" Sturdy, Rustproof

\$4.75 LIST \$2.13 NET

Deluxe Side Cowl-4 Section 100" Sturdy, Rustproof

\$7.45 LIST \$3.36 NET

Top Cowl (Fender Mount)-3 Section 56

\$5.95 LIST \$2.58 NET

Universal Cowl or Fender Mount-3 Section 68"

\$5.95 LIST \$2.58 NET

All are complete, ready for installation. All are chrome-plated.

VIBRATORS-Standard 4-Prong,

\$1.40 each

10 FOR \$12.50

V DC Buffer Condensers 19 CENTS EACH-10 FOR .....\$1.50 100 FOR \$12.50-1000 FOR...\$100.00

STANDARD

DISTRIBUTOR

AND SPARK PLUG SUPPRESSORS

10 for \$1.50

100 for \$12.50

### CROWE REMOTE

CONTROL AUTO HEADS

For All Makes, All Years....\$3.82 each Tone Controls .......... 1.71 

SPECIAL-SPECIAL-SPECIAL St. Clair Vacuum Tube Voltmeter—6 DC Voltmeter Ranges—6 AC Voltmeter Ranges—Ohmeter Range from 0.1 Ohms to 1000 Megohms-Accuracy 2% Plus or Minus FORMERLY \$52.50, NOW \$42.50

A COMPLETE LINE OF TUBES ARE NOW AVAILABLE \*CORRECTION—HOLLYWOOD BROILERS—List Price \$19.95

Write for Our Latest Catalogue

612 W. Randolph

Dept. "C"

Chicago 6, Illinois



with more than 500 large, 8½° by quickly spoting troubles! This great book tells you where to look—how to find—what to dol 612 pages—8½° x 11° lectrical really 4 books in one: (1) New Step-by Step Trouble Shooting. (2) 500 Shop Prints. (3) Electrical and Radio Dictionary. (4) Spare Time 'Fill In' Jobs. Take it with you on every job—let it take you into the higher money bracket—put you in demand as 'doctor' for troubles. Written by the Coyne School—an Approved Veteran Training Institution—and backed by 48 years shop experience.

SEND NO MONEY Copne wants you to see for your-self how others have increased their earnings through this book. Read our FREE TRIAL OFFER COUPON below, and rush it to us today.

### 7-DAY FREE TRIAL COUPON COYNE ELECTRICAL SCHOOL, Dept. 47-72 Educational Book Div., 500 S. Paulina St., Chicago 12, Ili. Book Div. 10 St. Paulina St., Chicago 12, Ili. The property of the St. Paulina St., Chicago 12, Ili. The property of the St. Paulina St., Chicago 12, Ili. The property of the St. Paulina St., Chicago 12, Ili. The property of the St. Paulina St., Chicago 12, Ili. The property of the St. Paulina St., Chicago 12, Ili. The property of the St. Paulina St., Chicago 12, Ili. The property of the St.,

A new "memory tube" multiplies two 12-digit numbers in 0.00000001 second.

### TELEVISION FOR TODAY

(Continued from page 38)

If these oscillations extend beyond the blanking interval, they appear on the image. In the horizontal system, a bright bar of light will be seen at the left-hand side of the screen. In the vertical system. the effect will be at the top of the image. In either instance, the oscillations must be killed before the blanking voltage releases the electron beam.

In the horizontal system, the best method of damping the oscillations is

with a diode tube. In the circuit of Fig. 2, a 5V4-G is shunted across the secondary of the output transformer. The tube becomes a low-resistance shunting path whenever the plates become positive. During the nega-

tive half of the transient wave, the tube is non-conductive and its resistance is infinite. Hence, with proper connection of the tube across the secondary winding, there will be no loss of energy during the saw-tooth current build-up, but sufficient energy will be absorbed during the retrace period to prevent sustained oscillations.

In the vertical system, the change in current during retrace is not as rapid as in the horizontal system, therefore a simple R-C damping circuit is satisfactory. In Fig. 2, this R-C filter is composed of a 0.025-uf condenser and 1,000ohm resistor across the secondary terminals of the vertical output transformer. An R-C filter is not feasible in the horizontal network because it would prevent building up the much larger voltage required to bring about the reversal of current during the retrace interval.

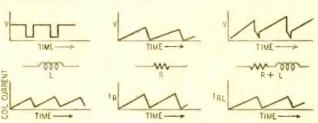



Fig. 4—How sawtooth voltage is obtained for magnetic deflection.

One final word about the electromagnetic deflection system. The electron beam is centered by passing a direct current through each coil. The current may be reversed by rotation of the centering potentiometer, or no current at all supplied if there is no need for centering. The centering potentiometer has a fixed tap. When the movable arm is at that tap, no d.c. flows through the coils. Opposite potentials are obtained on either side of the fixed tap.

### Use these low.priced Diagram Manuals To simplify and speed-up radio repairs



### Covering 1946, 1942, 1941, 1940, 1939, Each manual contains between 192 and 240 pages. Price each \$2.00

1926-1938

This volume \$2.50

\$2.50

Service radios faster, better, easier, save money and time, use these most-often-needed diagram manuals to get ahead in radio servicing. Clearly printed circuits, parts lists, alignment data, service hints are the facts you need to improve your servicing ability. Save hours each day, every day, let these six volumes furnish diagrams for 80% of all sets you will service.

See Your Radio Jobber or Send Coupon+

### Supreme Publications PUBLISHERS OF RADIO BOOKS, MANUALS, AND DIAGRAMS

9 S. KEDZIE AVE.

### NO RISK TRIAL ORDER COUPON

SUPI	REME PUB	LICATION	S, 9 S. Kedzi	e Ave., Chic	ago 12, ILL.
Ship th	e following	manuals:	(Money back	guaranteed)	
1946	□ 1942	7 1941	1940	□ 1939 ]	1926-1938

	1946	□ 1942		1941	19	40		1939		
-	Price	each	volume	only	\$2.00,	postpai	d	1		l

I am enclosing \$ send postpaid	<b></b>	am	enclosing	\$	send	postpaid
---------------------------------	---------	----	-----------	----	------	----------


☐ Sei	nd C.O.D.	1 :	am	enclosing	\$,		deposit.

### NEW "PRISMATONE" ORGAN

(Continued from page 22)

notes are tuned in one operation. A clear space is provided at the edge of the disc.

The wands below contain a pair of photoelectric cells and have holes drilled in their sides near one end to permit light to strike the cells. By intercepting the beam of light to a given key, the operator can produce any desired note. The shadow of the tube on the key acts as a guide. By turning the wand slightly, so that more or less light enters, volume can be controled. Output of the wands is to the high-impedance input of a high-fidelity amplifier. Since



The two photocell operating wands.

this may be any standard commercial model, no mention of the amplifier is made in this article.

For more spectacular effects, the operator may wear finger rings with small selenium barrier-cell photoelectric cells instead of the regular wands.

The present model has two full octaves, including sharps and flats (25 keys). A larger instrument can be built by using a larger tone wheel with a suitable motor and projector. Two or more projectors can also be used, with as many keyboards as desired. By superimposing these keyboards on the screen many new effects can be secured.

### Still the BEST BUY in a COMBINATION TESTER

RCP Model 802N COMBINATION

# TUBE-SET

Immediate Delivery



A complete tube tester and a complete set tester, with only 5 simple switches to operate for both tube and set tester combined.

RANGES

DC VM. 0/10/50/500/1000 at 1000 ohms per v. AC VM. 0/10/50/500/1000. DC MA. 0/1/10/100/1000 DC Ammeter 0/10. Ohmmeter 0/500/5000/1,000,000/10,000,000. Low ohm center.

D.B. Meter—8/15/15 to 29/29 to 49/32 to 55 db.

Four range output meter—same as AO volts. Size: 12%x12x5% inches. Weight: 11% lbs. Complete in handsome hardwood case, with test \$59.50 to operate. NET

ADSON RADIO 221 FULTON ST., NEW YORK 7, N. Y.



This Quiz Book is of inestimable value to students, trainees and those with experience as a means for checking knowledge and training. It is tops as a pre-examiner for radio license examinations. A highly practi-cal "True or False" type of question and answer treatise containing more than 1200 quizzes, plus the required circuit diagrams. This book points the way . . . acclaimed as a superior means for determining the scope of your Radio-Electronics "know how".

This Dictionary of Radio-Television-Radar is prepared especially for technicians, students, mechanics, operators, experimenters, trainees, amateurs and others associated with the radio-electronics industry . . ranged for ready reference and practical application in one streamlined up-to-date book containing Formulas, Symbols, Conversion Tables and various essential data, as well as definitions of terms and technical expressions encountered in the broad field of Radio-Electronics.

### You Need These Books... Order Them NOW!

Only \$2.00 for the Quiz Book and \$1.50 for the Dictionary at your dealer, or if he cannot supply you, order direct. Remit by money order or check-do not send cash.

RADIO-ELECTRONICS PUBLISHING CORP., DEPT. RC4, 15 PARK ROW, NEW YORK 7, N.Y.

# COMPARE!

Alnico 5 Magnet, \$125 5"P,M, each Minimum order, 3 Alnico 5 Magnet, 198 

All other sizes in stock, at money-saving prices.

### AUTO RADIO SUPPLIES

PRONG Universal non-sync. VIBRATORS \$1.39
Minimum order, 6

SPARK Plug SUPPRESSORS . 11 See our Catalog for full line of auto aerials.

### PHONO SUPPLIES

Phono Motor & Turntable ...\$3.39 Crystal Pickup Arms ...... 2.49 Webster No. 50 Changer. 21.17 Webster No. 56 Changer. 26.66 Webster No. 70 Changer . . 43.20

each changer.

1947

Free \$2.50 permanent needle with

Volume Controls

1 MEG. volume control 59c with switch and long shaft, ea. Minimum order, 6

15 ASSORTED \$195 Volume controls (less switches)

100 Insulated Resist Saving tors. 1/2. I & 2 \$1.95

20 Assorted Wire Wound resistors... 1.95 50 Popular Assorted Mica Condensers... 2.50

20 Assorted Tube 1.00 1.00 20 Assorted Trimmers .45 I.F.'s 455 KC.....

WIRE

400 ft. (approx.) of

wire in assorted colors and gauges, solid & stranded in 2 to 4 feet lengths, per pkg. ....

CONDENSERS
Tubular Paper (600 V.
Mrg. Price Ea. Per 3
.01 .08 \$ 6. 6.50 6.50 8.00 9.00 13.50 6.50 Mfg. .01 .02 .05 .1 .25 .001 .002 .005 .006 6.50 A 50 Hillinoi lytics 10 100 12 16 20 24 30 50 8 .38 .35 .38 .40 .50 .38 .43 .55 .60 .88 450v 450v 450v 450v 16 20 40 100 450v .49 4'Illinois'' Duals 16-16 | 50v | ... 20-20 | 150v | ... 30-30 | 150v | .58 .65 .70 .70 150v 450v 8-8 .45 450v 20-20-20 10% discount on all electrolytics if Durchased in lots of 10 or more. Mica Condensers, all sizes, 8e each.

### TUBES COMPARE SAVE!

\$1.07 \$ .90 5085 .....\$ .90 .....\$ .85 IA7GT IR5 305GT 354 6F7 ... .85 .90 MINIMUM ORDER, 10 TUBES .90 6SK7GT 70

-20% with order, Balance C.O.D.

Dept. C4 622 W. Randolph St., Chicago 6, III. PARTS, Inc. ELECTRONIC



50¢ each Nine Recent Titles

# 29 HANDY KINKS AND SHORT CUTS

UNUSUAL PATENTED CIRCUITS 1944-1946

RADIO QUESTIONS AND ANSWERS

ADVANCED SERVICE TECHNIQUE AMPLIFIER BUILDER'S GUIDE

AMATEUR RADIO BUILDER'S GUIDE

ELEMENTARY RADIO SERVICING

HOW TO BUILD RADIO RECEIVERS

Address

RADIO TEST INSTRUMENTS

Two more titles in this popular new series are rolling off the press. The two latest—described below—like the others, give you the most recent, reliable technical information and are as modern in appearance as 1947 radios and cars. The type is fresh, clear-cut, easy to read. The books are bound in flexible covers, smartly designed. In short, everything connected with these volumes is up-to-the-minute and practical to the nth degree. You'll find them constructive helps in building up your knowledge of radio.

### NO. 31 RADIO QUESTIONS

Here are the answers to questions most frequently asked of the "Question Box" editor of RADIO-CRAFT. The material selected is well diversified and chosen for practical application to workaday problems. Circuit diagrams are supplied with

### NO. 35 AMATEUR RADIO BUILDER'S GUIDE

A book for the amateur operator who builds his own. Practical and down-to-earth, it tells you how to build transmitters, receivers, and other ham gear. Construction data on a 430-me transmitter, an HK-24G e.w. transmitter, a miniature communications receiver. an acorn-tube preamplifier, and many others. Whether you're an amateur now, or just studying for your ticket, you'll want this book.

SEE YOUR DEALER

SEE YOUR DEALER
IF HE CAN'T SUPPLY YOU, USE COUPON

# AND ANSWERS

RADCRAFT PUBLICATIONS, Dept. 47 25 West Broadway, New York 7, N. Y. ( ) ALL NINE Send me the volumes (50c each, postpaid) checked. My dealer is unable BOOKS □ 29 □ 35 Your Name .....(Print Clearly) □ 30 □ 36 □ 31 □ 37 □ 32 Dealer's Name ..... 33 **38** 

### NEW IDEAS IN A V.T. VOLTMETER

(Continued from page 32)

which are too far from the desired value should be replaced by others; those near enough can be padded by placing another resistor in series or parallel with them. As the ohmmeter range switch will measure resistors as high as 100 megohins, its insulation should be of ceramic material or equivalent to prevent undue leakage.

There are two minor departures from conventional ohmmeter construction. The first is a provision made for an external battery and the other is the addition of a potentiometer, marked Battery Resistance Equalizer in Fig. 1.

The standard for the 100-ohm range is a 10-ohm resistor and consequently, the current drain from a 11/2-volt dry cell is 150 ma when there is no other resistance in series with it, as when adjusting the meter for "infinite" indication before each resistance measurement. Frequent repetition of this might exhaust the small meter battery in a short period. Therefore, insertion of a No. 6 dry cell is made possible for the lowest ohmmeter range by the jack (a regular phone jack with a "normally closed" break contact).

The internal resistance of a dry cell increases considerably with age. This battery resistance is placed in series with the standard for the lowest resistance range. It actually forms part of the standard, and therefore, the internal battery resistance may greatly impair the true readings before the meter battery is entirely exhausted. Hence the adjustable standard for this range which should preferably be used with an external cell and the need for a re-

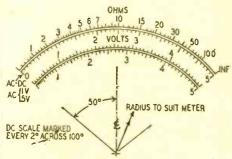


Fig. 5-Drafting details on the meter scale.

adjustment of the battery resistance equalizer each time a new measurement or a series of measurements is made.

### Hints for the constructor

Keep all input leads to the grids short to minimize stray pickups.

Avoid shielding, especially in close quarters, to prevent shorts.

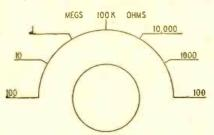
When going through the chassis use feed-through insulators, preferably of the ceramic type (I-1, I-2, and I-3 in the diagram).

Use only the very best quality of material available; mica condensers of the working voltage indicated, even if this voltage will never be approached. This provides excellent in-

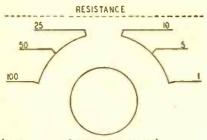
I enclose \$.....

sulation. For the same reason, hookup wire, resistors, etc., should all be of the very best; they will be cheapest in the long run.

Before starting, plan and make a sketch of what you want to make; a test bench instrument such as the one described here or a portable unit. For a portable unit which is to be used



(NOTE: MARKINGS EVERY 30° ACROSS 180°)




(NOTE: MARKINGS EVERY 30° ACROSS 150°)

### VOLTS Fig. 6-Markings for Volts and Ohms switches.

in small quarters the following omissions are suggested, some of which have already been indicated in the foregoing text:

Make the instrument "fixed," i.e., do away with all the readjustment potentiometers for the low-voltage calibrations and the volts x 10 adjustments, using fixed resistors instead.



The voltage range adjustors are well seen here.

Modify the probe support so that it can be mounted flush with the front panel. Omit the regulating tubes and replace them by a wire-wound center-tapped voltage divider.

### Calibration and scales


Fig. 5 shows the scales for the completed instrument and Fig. 6 the markings for the Volts and OHMS range

(Continued on page 66)

### "ROBERTS"

### COMBINED PORTABLE TUBE and CIRCUIT ANALYSER

The Most Modern Service Instrument Ever Offered to the Radio-Service.



Test Tubes for Current, any electrode, A/C & D/C, 11 ranges 0- 2.5 amps.

Tests electrodes for Volts, any electrode, A/C & D/C, 16 Ranges 0- 1000.

Does the above tests SI-MULTANEOUSLY

Checks resistance any electrode. Tube to Chassis. 3 Ranges 6-.5 megohm.

Can be used as Universal Meter, 2000 olims per Volt.

Meters protected against overload. B.S. Stan-dards, Moving Coif Movements.

Meters Glass Toughened, Scales 31/4", easily READ.

Invaluable valuable for testing A/C & D/C Radio Retesting ceivers.

All the ADAPTORS supplied with the "ROB-ERTS" are ready wired.

Guaranteed for 12 MONTHS. 12"x12"x-6½", Weight Approx.
13 lbs.

Until now, the fastest and most reliable Method of Analysing faults in Radio, has been the Signal Tracing method with the aid of PRODS.

We have gone one better in our endeavours to give the radio servicemen a BETTER ANALYSER. Our ADAPTOR SYSTEM worked in conjunction with the "ROBERTS SWITCH" (World Patents) puts this ANALYSER right at the TOP as the MOST MODERN & EFFECTIVE ANALYSER ever produced.

The "ROBERTS ANALYSER" has made the prod system in circuit testing OBSOLETE.

"ROBERTS" Method every Tube Circuit is fully tested without even disassembling the Chassis & all service-men will appreciate the simple and effective method of operation, apart from the time saving so often the difference between profit and loss.

RTS ANALYSERS" have been sold or ordered in the past six months by Radio men in now take pleasure in offering this ANALYSER to American Radio Service-men.

Price. F.O.B. Verdun, Canada, \$129.00 complete. All orders C.O.D. Some 35,000 "ROBERTS ANALYSERS" countries abroad. We now take pleasure it

### For further information write for our Bulletin: JOHN AMBLER, ADVANCED RADIO PRODUCTS

330 SIXTH AVE., VERDUN, QUEBEC, CANADA







Come to the famous

### A Lifetime Future!

Trained Radio men needed now. They will be needed too, in the years to come. Don't be caught napping. Get a Radio training now and be ready. Learn by Dolna. Free employment service for life after graduation. Many earn while learning. If you are short of money, ask about our Student Finance Plan. Now added Training in Electric Refrigeration. We are also equipped to train those who qualify under G. I. Bill. Men with Physical Disabilities may qualify for training at no cost to them for tuition and subsistence. Mail coupon for details.

SEND COUPON FOR FULL DETAILS

B. W. COOKE, Director, Radio Division

COYNE ELECTRICAL SCHOOL

500 S. Paulina St., Dept. 47-8H, Chicago 12, III. Send Big Free Book; also details about Coyne Part-Time Employment and Student Finance Plan. Send G. I. Bulletin Physical Disability

NAMEAGE	
ADDRESS.	
21.001	

### NUMBERS 2 and 3 OF THE

### Parade

THE NEW, COLORFUL EASY TO APPLY



FELT FLOCK FINISH

### COMPLETE FELT FLOCK SPRAY OUTFIT

Now you can do your own finishing of: Radio cabinets and speaker grilles, phonograph turntables and record cases, novelties, crafts, hobbles and numerous other items.

10 brilliant colors available. The kit (as pictured) contains patented WALSCO Felt Flock Spray Gun, together with necessary materials, such as undercoats, Ivory and brown felt flocks, brush, instructions, etc.,

CATALOG NO. K-50-List Price \$10.75

Write for full Information on these Items. Dept. 48



WALTER L. SCHOTT CO. BEVERLY HILLS. CALIF. CHICAGO 5, ILL.

### WALSCO STAPLE

DRIVER

- Pays for itself on the first job A sensational tool for installing wires and cables, that saves time and
- money. Used by Radio, Public address and Intercom Technicians.
- Staples into corners
- Staples into corners and other inacess-ible places. Staples on hard surfaces such as plaster, hardwood,
- etc. Can be loaded in 10 seconds.

The Walsco Staple Driver is a real time and trouble saving tool real time and trouble saving tool for the radioman. Also extremely useful for general stapling. This device automatically positions the staple after which it is driven to a pre-adjusted depth with one or two strokes of the palm of the hand. A small trigger controls the feeding mechanism. Wires and cables up to 1/4" in diameter can be quickly installed with the Walsco Staple driver.

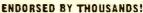
Price \$4.95 Declers Net (including box of staples)

### EASY TO LEARN CODE ELECTRONIC VOLT-OHMMETER

It is easy to learn or increase st with an Instructograph Code Teac Affords the quickest and most p tical method yet developed. For singers or advanced at the tical method yet developed. For be-ginners or advanced students.

Available tapes from beginner's alphabet to typical messages on all subjects. Speed range 5 to 40 WPM.

Always ready—no QRM.



The Instructograph Code Teacher literally takes the place of an operator-instructor and enables anyone to learn and master code without further assistance. Thousands of succeivaculard the code's with the Line.

### INSTRUCTOGRAPH COMPANY

4701 Sheridan Rd., Dept. RC, Chicago 40, III

### The MYSTERY of SELF

Unlock the secrets of self! Explore your mental world. Receive the keys to the hidden laws of life. Become the master of your affairs...the creator of your own happi-ness. FREE book explains. Write: Scribe O.T.V.

San Jose California

### SERVICE MEN!

RCA Radiotron Tungsol Sylvania Raytheon

New Astatic QT-J Nylon Crystals RADIO bulletin. EQUIPMENT

CHIEF ELECTRONICS

104 MAIN STREET, POUGHKEEPSIE, N.

### 12 lbs. RADIO PARTS \$2.00

A gold mine of parts for repairmen, amateurs, and experimenters . . sockets, condensers, resistors, transformers, coils, hardware, wire, etc., etc. An outstanding oargain in usable parts! Send \$2.00 cash, check or M.O. todayl (Pay small express charges on receipt.)

ELECTRONIC PARTS, Inc.

Dept. C4, 622 W. Randolph St.,

Chleage 6, ill.

1185

110 VOLTS AC 20 RANGES 0/5/10/50/100/500/1000/5000 voits DC and AC 0-1,000,000,000 ohms in six overlapping ranges. Sensitivity: over MILLION OHMS per VOLT on 5 voit range. POSTPAID

Complete kit includes all component parts, tubes, punched and drilled chassis and beautifully enameled panel. Easily assembled and wired.

panel. Easily assembled and wired.

Special slidelack circuit developed during war by scientist at the California Institute of Technology gives amazing sensitivity and flexibility while completely eliminating necessity of batteries and expensive meter. Each instrument is individually calibrated. Disi scale over nina inches longi

nina inches longi In addition to performing the usual volt-ohm functions, this instrument essily measures those voltages; SUPFR, HET OSCILLATOR, AVC. AFC. TRUE GRID BIAS AT THE GRID, BIAS CELLS without affecting the circuit, blessures, the exact leakage resistance of INSULATION, TUPES, CONDENSERS, it can be used with a signal generator for SIGNAL TRACING.

### STERLING ELECTRONIC COMPANY

166 N. Sierra Bonita Ave.. Dept. 2, Pasadena 4, Calif.

### ONLY ELECTRIC MOTOR



CONSTRUCTION KIT EASY TO ASSEMBLE FUN--EDUCATIONAL IDEAL GIFT

Runs on a Single Dry Cell (not included). Use it to run Toy Pumps, Padeys, Etc.

SEND CHECK-MONEY ORDER or CASH (at your own risk) to

The Hayde Chem. Co., Dept. U., Box 27, Kenmore 17, N.Y.

### WAR SURPLUS

Lathes, Milling Machines, Drill Presses, Sawing equipment, Motors and thousands of miscellaneous tiems, Also information on Helicopters, Sleeper Traiters, Garden Tractors, Power Lawn Mowers, Weiders, Jet Imputsion for Cars and Tractors, Farm Conveyors, Dump hoists for trailers and wagons, etc.

Dump holsts for trailers and vagous, etc.

THE WAYNE ENGINEERING CO.

DEPT. 1120

GREENVILLE. ON10

### \$3,00 FOR CARTOON IDEAS

RADIO-CRAFT prints several radio cartoons every month. Readers are invited to contribute humorous radio ideas which can be used in cartoon form. It is not necessary that you draw a sketch, unless you wish.

IDEAS NOT WANTED

No electrical or radio definitions wanted. Some of these were published in the past, but the subject is about extausted. All checks are payable on publication.

Address RADIO CARTOONS, RADIO-CRAFT, 25 West Broadway, New York 7, N. Y.

### NEW IDEAS IN A V.T. VOLTMETER

(Continued from page 65)

For calibration, a voltage supply of 100 and 10 volts both a.c. and d.c. of sufficient current output, together with a reliable standard meter for 100 volts a.c. and d.c., is required.

The 100-volt and 10-volt potentials can be subdivided by decade resistor dividers. These dividers can be made up for the 100-volt and the 10-volt supplies of 10 wire-wound resistors, compared and equalized by using an adequate reading on a regular ohmmeter scale. Remember that the higher the current capacity of the supply, the lower the resistance of the resistors of the decade units can be and the smaller the error will be when shunted by a highimpedance meter to be calibrated or checked.

With the above equipment available, precise readings are obtainable on the vacuum-tube volt-ohmmeter or other meter to be calibrated from 100 to 0 volts in steps of 10 volts and from 10 to 0 volts in steps of 1 volt.

A nice test bench and calibrating source of voltage and power, either regulated or nonregulated, may be easily devised when a few old power transformers, preferably with 5-volt and 2.5-volt center-tapped windings, a rectifier tube for the high-voltage d.c., and copperoxide rectifier for the low voltage are handy. The author made one out of three transformers, supplying 150 ma at 250 volt d.c., 0 to 20 volts a.c. (by putting the 2.5- and 5-volt windings in series) and 250, 500, 750, and 1,000 volts or more a.c. at about 100 ma.

### The paste-up meter markings

Professional-looking scales andmarkings as shown for this meter were made by careful drawing of the scale or marking at twice or more its original size. For the lettering, paste-up letters used in making show window signs and price tags were used. These were obtained in New York from the Tablet and Ticket Company, but as they are used by all stores, no doubt a local source of supply can be found by asking your store manager.

After these India-ink drawings were finished, a photostat negative of the exact size required was made, from which any number of black-on-white scales of the correct size may be obtained at any time. The markings were left in the deep brown background of the negative with white lettering by making a negative from a reduced positive. The reduced scale was pasted on the original metal scale plate of the meter.

No expensive drafting equipment or lettering sets were used in the making of these items, and they can be simulated easily by anyone with average drafting skill.

Should there be sufficient demand, a future article will be devoted entirely to the making of such scales and markings and the calibration of meters of high input resistance in general, using the meter here described and some other simple but generally useful equipment, as a practical

### TRANSATLANTIC NEWS

(Continued from page 39)

the transmitters of the television chain soon to come into being here. Now, it is almost certain that this will not be so. The reason? Interference caused by aircraft in flight. Have you ever seen it on a television screen? I saw a striking instance the other day. The scene on the screen became blurred and rather muzzy. It was particularly noticeable that well-lit stationary objects had a double outline. Moreover, the rather faint shadow outline of each was gradually moving in toward the real one. That reflection was caused by a lowflying plane, passing near an imaginary line between my aerial and the transmitter. The reflected waves, arriving by a longer path, produced the displaced secondary outlines. These moved inward as the plane's approach reduced the difference in length between the direct and reflected paths. Trials have shown that this sort of interference would be widespread with radio links and for that reason the television transmitters in different parts of the country will be interconnected by co-axial cables.

### Television screen sizes

Some extremely interesting information about television picture sizes was produced during the recent discussion of the subject by the Radio Section of the Institution of Electrical Engineers. There can be no doubt that people want a larger screen than is now available and that there will be no rush to buy televisors until they get it. Hitherto no one has been able to say why this should be: a 12 x 10-inch image viewed at about 8 feet has exactly the same angular dimensions to the eye as a home moving picture 3 feet x 2 feet x 6 inches viewed at 24 feet. But there is no question as to which is the more pleasant to watch. Why should this be? One speaker hit the nail on the head, I thought, clearing up a point which has not previously been explained. At 24 feet the eye adjusts itself to infinity focus, a restful condition. At the shorter distance it is always rather strained. The argument was clinched by another speaker who had tried cine pictures of 10 x 8 inches-viewed at a distance of 6 to 8 feet-on his family. Their objections were violent! There is no doubt in my mind that television will always be a semi-flop until we can give the viewer a screen measured in feet rather than in inches-and we cannot do that with the cathode-ray tube. Never in history has there been a bigger opportunity than the one which now awaits the inventor of a system which will emancipate television from the cathode-ray tube screen and the scanning time base.

### Miniature Spot-Welder

Some months ago rumors circulated of a small spot-welding apparatus, suitable for making the connections usually soldered in radio gear, which had been (Continued on page 68)

HARRISON HAS IT!

# HARRISON HAS IT!

We are Factory Authorized Distributors for the top quality manufacturers and we now have in stock lots more new, latest improved production ham gearl Visit our stores today, for everything you need. We promise you fresh, clean material—quicker—at the lowest current prices—and, above all, our sincere desire to be of friendly, helpful

As one of the world's largest distributors of Communications equipment, we are delivering plenty—right now! ALL MAKES—practically all models. If you want yours in the quickest possible time send your order to HARRISON!

Send in your parts orders, too-If it's new, if it's good, if it's made by a leading manufacturer-

### Harrison Has It!

### RECEIVERS

TA-1S375.00	HQ-129X, with speaker in cabinet
HALLICRAFTERS: SX-42 new FM-AM .54-110	SPC-400X New "Super-Pro" .55 to 30mc, with pack, and speaker in cabinet
less speaker S-86A, FM-AM-CW 27.8-143	NC-240 D. with speaker
B-37, FM-AM 130-210 mc. 591.75	1-10A, with tubes
S-40	RME 45, with speaker. 198.76 RME 84, with speaker. 98.70

### TO A NICAALTTEDS

	INMINISMITTERS
32V-1\$ 475.00	TEMCO: 75GA\$ 495.9
80K-1, complete with 310A-1 ex- piter 1.250.00	500GA
MECK 60T 150.00	transmitter-receiver, with tubes 59.8
OTHER MODELS AND	MAKES WILL BE IN STOCK AS THEY BECOME

Complete stock—quicker deliveries—lowest prices—top trade-in allowances—easy 6% Budget Plan, if desired—and my personal attention to your wishes, all insure your complete and lasting satisfaction with every transaction. I guarantee you'll like doing business with me!

> Send me your order, today. A small deposit (you name it) will bring you your new equipment. Balance C.O.D., or tell me what Budget Plan terms you want.

### HARRISON SELECT SURPLUS

75A

Read our ads past and future—for real values in selected surplus material. Selected furplus material. Selected furplus material selected furplus material selected perfect! You don't 'take a chance' when you buy Marrison Select Surplus!

Twenty-two years of experience serving Amateurs in all parts of the world is at YOUR command.

Vy 73 de

Bil Harrison, WZAVA



### A.C. CURRENT ANYWHERE!

With
Katolight Plants and Generator mish the same ki rrent as the high tes 500 watts to 10 so Manufacturers of nverters. Preg ngers. 32 and 11 C. Motors in 1/4, 17, H.P. A.C. Motors, ase in 11/2 and 2

KATOLIGHT

### ROTA-BASE

NEW HANDY LAB. DIAL. Simply turn the modial to the tube number desired on the ROTA-Indicated on the Property of the ROTA-Indicated on the "prong" diagram. Filament, grid, pathode, etc., to more than 300 tube types are g No more valuable time lost on lengthy readin thumbing of pages. ROTA-BASE setually give "prong" picture of the connections. PRICE ONLY \$1.00. Postage prepaid or sent C.0.D. postage. Money back if not delightfully pleased. REED MFG. CO. Los Angeles, Calif.

TRUTONE PRODUCTS CO.

S03 W. 42nd St. Dept. C New York 18, N. Y.

PREPAID ASSORTMENTS

GUARANTEED FIRST QUALITY

GUARANIEED FIRST QUALITY

1/3 Watt Resistors All Insulated

1/2 Watt Resistors All Insulated

2 Watt Resistors All Insulated

2 Watt Resistors All Insulated

2 Watt Resistors All Insulated

200 Voit Paper condensers

Mica Conde

SEND FOR TRUTONE COMPLETE RADIO AND ELECTRICAL LIST

Terms: 25% deposit required with order, Balance C.O.D. Merchandlse sent prepaid if full re-mittance accompanies order.

The most common trouble in television sets reported to date is rectifier failure.

### SCOOP!



A R M Y B C - 645
I.F.F. UNIT. Net
\$16.95, Early in the
war, when radar
picked up a plane,
there was no way
of knowing whether
it was friendly or
not, That was before B C - 645 was
invented. B C -

### SENSATIONAL SURPLUS BUY



SENSATIONAL SURPLUS BUY

BC-654-A, Transmitterliveciver 12 watts CW. 8

watts phone, 3800 to 6800

KC \$19-95. Used but in
apparently good order.
Offered with 3-307A tubes

to the superbut receiver tubes.
The 7 tube superbut receiver tubes.
The 7 tube superbut receiver lass 2 RF stages.
Designed for 1½ volt octal fubes. Could be converted to heater tubes.
Crystal and 0-3 RF thermocouple ammeter and 3-307A

tubes are worth the price we are ask nx for the whole
unit. First come first served. RC-654-A transmitterreceiver less power supply. Each. \$12.95

With all tubes and sparces. 16.95

### 1947, COMPLETE RADIO KITS



cabinet and speaker; Net \$11.95

5-TUBE AC RADIO KIT superhet circuit using new permeability tuning unit. Covers Droadcast 550 to 1700 KC. Beautiful wainut cabinet 12x1x8 65° A5 PM speaker. Loop ant. Everything complete. Includes 69A7. 68K7, 68G7, 6K6 and 5y3 and diagram Model K-5A.



KIT K-7A 7 tube AC superhet 650 to 1700 KC. Has push-pull audio stage with tone control and 6½ in alnico 5 PM speaker. Conventional circuit with AVC Similar in appearance to model K-5A except has slightly larger cabinet. Loop ant. Ecerything complete including diagram and tubes 68AT, 68KT, 618, 68NT, 2—6G6, 5Y3. A real value. . . . Net \$19.95

DELUXE AC-DC KIT J-D5
Beautiful walnut cabinet
and all the parts to build
a broadcast 550 to 1700
KC 5 tube AC-DC radio.
Superinet with side rule
dial. 2 gang busins, ed.
Line 2 gang busins, ed.
Lin



NEW PLASTIC CABINET AC-DC SUPERMET KIT. Cabinet size 7x8 ½x1014". Attractive silde rule dial. 2 gang taning condenser. Receives broadcast 550 to 1850 KC. Has latest Almico 5 PM speaker Loop antoning all parts simplifications of the second size of the second si



Two-Tube Phono Oscillator, 53,69

OMPLETE, WIRED and TESTED.

800 to 1500 KC. Model B-4. Has
audio gain stage for proper
power output. Complete with
tubes ready to operate. . \$3.69
Mike Oscillator model C-4 is
similar to model B-4 except has
added gain stage for crystal
added gain stage for crystal
and fader control \$4.95. Crystal
mike \$4.90 extrs.
2004. DESCET



20% DEPOSIT, BAL. C.O.D. WRITE FOR FLYER.

McGEE RADIO CO. 1225-C McGee St.; KANSAS CITY: MO.

### TRANSATLANTIC NEWS

(Continued from page 67)

evolved in Germany during the war and used for the construction of delicate electrical appliances in which complete reliability was essential. To track down the makers and to obtain technical details proved a long and difficult business, but I have at last been able to do this.

Here, published for the first time, are particulars of a device which played an important part in the production of several of Hitler's secret weapons.

The cylindrical handle of the tool is

made of plastic material and is about 10 inches in length by 1 inch in diameter. Fig 1 shows the working parts. A kind of steel nozzle at the end of the handle forms the welding head. Free to move in the aperture of the head is a rod carrying a carbon electrode. On the rod, which can be pushed forward into the aperture of the head by pressure on the actuating knob, is mounted the iron core of a solenoid. Two leads run through the handle to the lowvoltage side of a line transformer. One of these is connected direct to the rod carrying the carbon; the other is connected through the solenoid to the welding head.

The aperture of the head is placed over the work and the tool is pressed well down so that the head makes good electrical contact with at least one of the two parts to be welded. The actuating knob is now gently pressed with the forefinger. This causes the carbon totravel toward the work until contact is made. As soon as this happens, current passes through the windings of the solenoid, which now exercises a pull on the iron core mounted on the rod.

The rod is thus retracted and an arc is formed on the "break"; but the actuating knob rebounds from the pad of the fingertip (remember that the finger pressure must be light), bringing the carbon again into contact with the work. The result is an intermittent arc, between the carbon and the work, of heat sufficient to make the metal parts flow and become firmly welded together.



Fig. 1—Cross-section view of the small German radio spot-welder. The lug at left end is the work being done, not part of the tool.

Parts made of most of the commonly used metals and having cross sections not exceeding a diameter of 1/8-inch can be welded in this way in from 1/4 to 2 seconds, according to their nature and size. The only common metal that cannot be welded at all is zinc. Some metals, such as bronze and silver, do not weld easily; when they do have to be joined, this tool provides a ready means of making firm, secure joints by the process of hard-soldering.

The ordinary soft-soldered joint is always apt to be a weak spot in radio and electrical apparatus. With spotwelding dry joints just do not happen and, as no flux is required, there is no fear of subsequent corrosion.

Mechanically-minded readers may like to try their hands at making up small spot-welders on these lines. For their guidance, the carbon should have a diameter of about 6 millimeters and the low-voltage winding of the transformer should be able to supply up to 10 amperes of current at 20-35 volts. This seems a heavy load in comparison with the electric soldering iron, until you realize in welding no current whatever passes except in the brief periods in which a weld is actually in progress.



### CANNON-BALL

is a good Headset guaranteed to satisfy you. For sensitivity, clarity of tone, dependable performance, use a Cannon-Ball Headset. Folder R-4 illustrates complete line. Write

C. F. CANNON COMPANY SPRINGWATER, N. Y. leadset Headquarters

OVER 125 TITLES IN STOCK

SAMEDAY SHIPMENT ON 98% OF ALL MAIL ORDERS. Books of nearly all radio publishers. If you don't know price, send deposit and we'll ship C<sub>2</sub>O.D.

SEN CATALOG TO EDITORS AND ENGINEERS, Lid.



List \$2.20 .... List 2.20 .... List 2.20 .... List 2.20 .... Your Cost \$.99 Your Cost 1.09 Your Cost 1.09 Your Cost List 1.80 3.20 2.20 2.20 .95 3.20 3.20 2.65 1.80 2.65 2.20 1.35 1.09 .55 1.60 1.90 1.90 1.40 .99 1.40 List

Lifetime Sound Equipment Co.
911-913 Jefferson Ave., TOLEDO 2, DHIO

Thousands of other tubes and radio Write for bulletin No. 28.

### ANTENNA PRINCIPLES

(Continued from page 21)

radiation and consequent power gain are almost doubled because both reflector and director influence radiation similarly. The reflector element is generally 5 percent longer than the halfwave radiating dipole; the director 5 percent shorter in length. The important factor of phase is controlled by these dimensions plus the structural spacings between the parallel elements.

Spacing is important. And optimum spacing-in terms of relative field strength, or power gain-may be determined from the design chart, shown

For maximum power gain use of a reflector with a dipole requires a spacing between 0.2\lambda and 0.25\lambda. When a director is used, the spacing is more critical, the optimum value being about 0.1\(\lambda\).

Combining a director and a reflector to influence the radiation of a half-wave dipole causes a two-fold increase in both field intensity, directivity, and power gain. Because the three elements are

# Make Money In Radio

### These publications will show you how to do it

SERVICING THREE-WAY PORTABLE RADIOS, by Lyle C. Treakle. Chief Instructor Westson of how to handle these tricky little portables and make money from servicing them. Breaks down the circuits of each type, shows how to service each difficulty and how NOT to damage the set while repairing it. Available for immediate delivery. Postpaid \$2.95

FCC SIMULATED PRACTICE EXAMS—By Lyle C. Treakle. If you can pass these tests you can be reasonably sure of passing the official FCC examinations. Available for Elements 2, 3, 4, 5, 6. Five different "multiple choice" type exams for each element, with answer sheets for checking your results. State element for which exams are desired. Per 5 exams for any element, postpaid......... \$1.25

Order from

### DALE'S OF DENVER

**Publishers** 

510 15th Street

Denver 2, Colorado

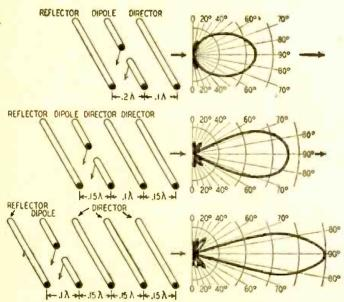


Fig. 4—Directivity is increased by increasing number of elements.

arranged parallel and in a horizontal plane, they are known as horizontal arrays. The array (Fig. 4) produces a horizontal radiation beam with a width of about 60 degrees, measured at halfpower points.

Addition of a second director provides greater power gain and more directivity. Dimensions of the second director are the same as those of the primary director, but the greater spacing between the two directors should be noted. Beam width of 40 degrees is typical.

Such an array is standard equipment for radar-equipped RAF night-fighters (Photo C), and is also used for other types of radar installations on aircraft, where available space is limited.

Use of three directors with a dipole and reflector further improves the directional effects of the horizontal array and provides a radiation beam approxi-

mately 15 degrees in width.

Four directors with a dipole and reflector are used on each of four "legs" of the extremely directional array of a U.S. Army combat radar set. Consisting

of 4 phased sets of horizontal arrays, the antenna can be considered as an array of arrays. The combined radiation pattern provides a very narrow beam less than 8 degrees in width.

Almost any number of directors can be used with a reflector and single radiating dipole. Some radio amateurs have used as many as 8 or 10 directors in a horizontal array. The practical limit is about 4 or 5 directors, all of the same dimensions.

# CODE CARD SYSTEM

Removable Self-Starter Strip exposes ends of Labels for you to peel! DON'T PICK. USE SELF-STARTER STRIP TO PEEL LABELS. 3 4 5 6 7 8 9 10 11 12 Gard System 2 3 5 6 7 8 9 8 9 3 4 5 6 7 8 9 5 6 7 2 3 4 5 6 1 7 8 9 1 2 3 4 5 6 7 8 9 10 1 DON'T PICK, USE SELF-STARTER STRIP TO PEEL LABELS.







Patents Pending

QUIK-LABELS code Wires, Leads, Circuits, Relays, Parts, etc., faster and cheaper. 

Pre-cut to exact size, QUIK-LABELS come on handy cards.

Ready to use, they stik-duik without moistening, replace slow and costly string tags, roll tapes, decals, stencils, metal tabs, etc. 
Resist dirt, grease, oil, abrasion. 

Self Starter Strip automatically exposes ends of Labels for you to grasp instantly—no more finger-picking.

### W. H. BRADY COMPANY Established 1914

Manufacturers of Self-Sticking Tape Products 802 N. 3rd STREET, MILWAUKEE 3, WISCONSIN I'm interested. Send me all the facts on QUIK-LABELS.

### Do you need= BINDING POSTS?



The KL PUSH POST with its Spring Action assures Constant Contact and quick connection. Manufactured in All Aluminum Type M

at 12c each.
Aluminum Body, Bekelite Top Type Si
at 15c each.
Type CP or Np. ALL BRASS—STAINLESS STEEL STRING & PIN. PROVEN
by 240 HR. SALT SPRAY TEST as NONCORNOSIVE at 28c each.

Manufacturers and Deglere Liberal

X. L. RADIO LABORATORIES 420 West Chicago Ave., Chicago 10, 111.

# Are You Missing The Best Values In Radio? SEND FOR THIS NEW FREE CATALOG NOW!

Here's the handiest, most complete radio buying guide in America. Contains over 10,000 items of nationally known quality. Brings to your door step the world's largest and most complete stocks of radio and electronic equipment. Save time, work and money—send for your free copy.





PARTS. America's biggest stock of quality parts and equipment. Everything for hams, soundmen, engineers, servicemen, experimenters. All leading makes at economy prices.



RADIO SETS. The new Lafayette Catalog is a regular parade of all the latest 1947 models, including phonoradios, portables, communication receivers. Latest styling—outstanding performance—wonderful values.



P.A. Sound systems for every type of public address installation. Complete listing of amplifiers, microphones, speakers, accessories. Many new developments listed for the first time.

Lafayette Radio

100 Sixth Ave. N. Y. 13 110 Federal St. Boston 10 24 Central Ave. Newark 2,N.J.

Paste Coupon on Penny Post Card

LAFAYETTE RADI	O, Dept.	ID-7
100 Sixth Ave., No	ew York 13	, N. Y.
Please send new of once.	Lafayette	Radio Catalog
Nome	****	
Address		
City	Zone	State

### MULTI-STATION INTERCOMS

(Continued from page 33)

The Talk-Listen switch is just beneath this, on the chassis apron. The cabinets come with speaker grill all cut and covered, so mounting these two switches just halfway between the right edge of the speaker opening and the right edge of the cabinet will give a balanced appearance.

If the time necessary is justified, the new Millen panel-marking transfers may be used to mark the On-Off switch switch plate may be cemented to the wood, over the selector switch shaft, with Duco or similar cement.

While the veneer on the cabinets is not bad wood, putting on a coat of clear shellac is a good idea. It helps protect the wood and gives a polished look.

The rear of the cabinets can be left open, but better voice quality, volume and appearance will result from closing them. White Bristol board or any fairly

heavy cardboard is satisfactory. Do not measure the board and cut it; the cabinets are not absolutely square. Lay the back of the cabinet on a sheet of the backing and trace the outline. Then cut with a razor blade and trim to fit. A miniature wood screw in each corner will hold the back in place. Be careful to make the guide hole for these screws in the center of the ply to avoid splitting it.

A hole may be cut in the backing to accommodate the line cord and the interconnecting cable. However, it is easier and just as satisfactory simply to cut away about 2 inches of the bottom all the way across, thus avoiding having the backing torn by the cables.

It will be noted that a multiconnector plug and socket are used to plug

the line system into the master units, while the remotes are simply connected

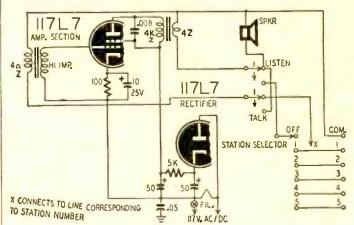



Fig. 4—A simple system which uses I tube at each end of the circuit.



An under-chassis view of 3-tube master unit of Fig. 1 (March issue).

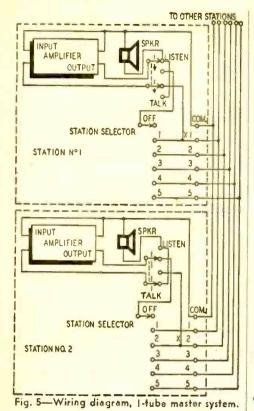
and the station selector numbers. If not, a standard Off, 1-to-5 position circular



AUDIO SALES CO. 11 WARREN ST. N. Y.

Temperature rise of water through which v.h.f. waves are passed is used to measure their power in a microwave wattmeter invented at Brooklyn Polytechnic Institute.





to two leads on a convenient terminal

strip. Connections to these remotes may be so made that a solid cardboard or Masonite back can be fitted permanently.

The next article of this series, to appear in an early issue, will show in detail the junction boxes and connections and will deal with the actual problems of installation and servicing.

Advertisements in this section cost 20 cents a wordfor each insertion. Name, address and initials must
be included at the above rate. Cash should accompany all classified advertisements unless placed by
an accredited advertising agency. No advertisement
for less than ten words accepted. Ten percent discount six issues, twenty percent for twelvo issues.
Objectionable or misleading advertisements not accepted. Advertisements for May, 1947, issue must
reach us not later than March 28, 1947.
Radio-Craft • 25 W. B'way • New York 7, N. Y.

TELEVISION RECEIVER COIL KITS INCLUDING complete set of 10 matched coils for 5 or 7" Television Receiver. Instructions wrapped around each coil include typical circuit application. Kits are shipped prepaid. \$4.95 each. Vision Research Laboratories. P.O. Box 52, Kew Gardens 16. New York.

TELEVISION RECEIVER EASILY CONSTRUCTED from our plans. Vision Research Labs announces new line of television booklets written especially for the ham experimenter. Booklets inow available (\$2.00 each): "Design and Construction of a 7" Television Receiver" and "Visual Alignment Sweep Generator." Booklets contain theory, practical details, Illustrations, schematic diagrams, etc. Vision Research Laboratories. P.O. Box 52. Kew Gordens 15, New York.

SPECIAL OFFER. BRAND NEW SURPLUS

Rew Gardens 15. New York.

SFECIAL OFFER BRAND NEW SURPLUS
General Electric 3-Inch Meters. 1 Milliampero Movement, Antikiare Glass, \$3.25. Box 4P.

REPAIRMEN, HAMSI GET KEEDED RADIO-ELECtronics books by mail. Send stamp for fillustrated catalox.

D. B. Nephews Publishing Company, Dept. C4, 300 Pacific Street, Brooklyn 2, N. Y.

CORRESPONDENCE COURSES AND SELF-INSTRUCtion books silightly used. Sold. Rented. Exchanged. All
subjects. Satisfaction guaranteed. Cash Paid for used
courses. Complete information and 100-page fillustrated
bargain catalog Freel Write—Nelson Co. Dept. 39. Chicago 5, 111.

barrain catalog Freel Write—Nelson Co., Dept. 39, Chicago 5, 111

WE REPAIR ALL TYPES OF ELECTRICAL INSTRUMENTS, tube checkers and analyzers. Hazelton Instruments tube checkers and analyzers. Hazelton Instrument Co., Electric Meter Laboratory, 140 Liberty Street, New York, N. Y. Telephone—Harclay 7-4239.

MAGAZINES (BACK DATED)—FOREIGN, DOMESTIC arts. Books, hooklets, subscriptions, pin-ups. etc. Catalog 10c (refunded). Cicerone's, 863 First Ave., New York 17, N. Y.

AMATEUR RADIO LICENSES. COMPLETE CODIC and theory preparation for passing amateur radio examinations. Home study and resident courses. American Badio Institute, 101 West 63rd Street, New York City. See our ad on page 80.

FREE WIOLESALE BULLETIN, TUBES, PARTS, Bargain prices, Henshaw Radio Supply, 3313 Delavan City, Kansas City, Kansas.

USED CORRESPONDENCE COURSES AND EDUCA-tional Books Bought, Sold, Rented, Catalog Free, Educational Exchange, Henagar, Ala.

Musical Distinction ABSOLUTE FIDELITY AMPLIFICATION DESIGNED BY A. C. SHANEY new and spectacular development in amplifiers now enables you to clearly identify all the instruments in a full orchestral As a result of nearly 20 years of specialized audio rest such and development, we can now place in your hands a new means to make the most fascinating, upliffing, and enjoyable journey into the realm of perfect sound reproduction -- through the medium of the most satisfying musical amplifier the world has ever known If you are one of those discriminating persons for whom anything less than the best is a disappointment, you are one for whom the ACA-100DC

CORP. of AMERICA

398 Broadway, New York 13, N. Y.

A. C. Shaney's FM-AM AMPLIFIER MANUAL is still available at 25c

"So may the outward shows be least themselves The world is still deceived with ornament" William Shakespeare

### VERIFIED SPEAKERS

Do not come in fancy cartons

Everything goes into their Efficient and Sturdy construction

That's why RADIO SERVICEMEN like them

### WRIGHT INC.

2232 UNIVERSITY AVENUE

ST. PAUL 4, MINN.

BUILD RADIO PHONOGRAPH, COMBINATION, COM-blete kits: catalog, itadion, 6922C, 21st Ave., Brooklyn 4, N. Y.

A GREAT MONEY SAVER. COMPLETE WITH TUBES, \$10.95. Details Radio, 9418 Ave A., Brooklyn, New York. MAGNETIC WIRE RECORDER KIT. \$200 value, \$49. P. O. Box 363, Hoboken, N. J.

RADIO MEN-LOWEST PRICES IN AMERICA. BIG Stock. Write for latest Catalogue. McGee Radio, 1330 Broadway, Denver, Colorado.

### SUPER-HET KIT, \$9.75!!

		30201		 ** AM
Kit of 4 m	atched tubes f	or above	kit	 \$3.95
Wireless Pl	hono Oscillato	r kit		 2.95
Above kit,	wired & test	ed		 3.95
Kit of mat	ched tubes for	wirele	SB	 2.35
3-Tube pho	mo amplifier	k1C		 2.75
Kit of mate	wired & teste ched tubes for	Dhone.		 3.75
	ched tubes to			

All kits are complete with instructions.

RADIONIC DESIGN
709 E. 5th Street
New York 9, N. Y.



### AMAZING NEW

Pocket or Purse sixe SMALL AS A PACK OF CIGARETTES! Weights only a few ounces—Benutiful black chrome plastic case. Uses new war born crystal diode. Bit-9-silde dial, NO tubes, batteries or electric "plug lins." Usually receives local broadcasts without outside aerial wires.

QUARANTEED TO PLAY

when used according to instructions sent with each radiol You can use it at home, in offices, hotels, cabins, in bed, etc.—lots of fun—real entertainment!

Send Only \$100 (cash, money order, check) and pay postman \$2.00 plus delivery fees on arrival or send \$3.00 for postpaid delivery. Complete as shown Reedy to Play with self contained personal phone. For Gitza-children will love it—grown-ups too! An exceptional value—order yours and enjoy the many good radio programs coming! Don't be with-out your Parkette Radio another day! (All foreign orders \$5.00 U.S. cash.)

Parkette Electric Co. Dept. RC.4 Kearney, Nebraska





# Dial Cable Kit Dial Belt Kit - Alignment Kit

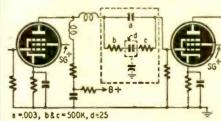
### New Radio-Electronic Patents

By I. QUEEN

### WIDEBAND COUPLING

Ahmet H. Nevzi, Philadelphia, Pa. Patent No. 2,405,515

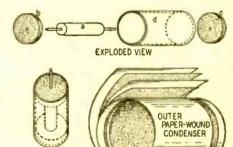
It is difficult to design a good video amplifier because of stray coupling and loss in the coupling between stages. To flatten out the frequency response it is necessary to reduce stray capaci-tance between components, leads and ground.



A typical coupling network is shown within the A typical coupling network is shown within the box in the first figure. It is composed of an R-C network in which the stray and distributed capacitance to ground must be kept low to avoid resonance effects and power loss. Typical component values are shown.

The figures show how the new design permits the construction of components having

much higher efficiency. The small coupling condenser is placed within the larger paper wound condenser. The two ends of the unit are carbon discs which are actually the two resistors used at either end of the network. Not only does this method simplify the assembly of the unit but it reduces the capacitance to ground of the several components and their leads. The result is higher gain over a wider band of frequencies.



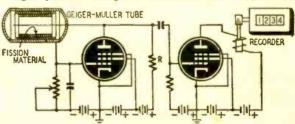
### **NEUTRON DETECTOR**

COMPLETE UNIT

William E. Shoupp, Pittsburgh, Pa. (Assignor to Westinghouse Elec. Corp.) Patent No. 2,408,230

The Geiger-Muller counter is widely used as a detector of ionized particles. Only very recently, however, the uncharged particles of an atom. the neutrons, have become important in atomic physics. They have an essential role in the production of atomic energy by nuclear disintegra-

This invention permits the detection of uncharged particles through a modification of



existing equipment. The inner glass surface of a Geiger-Muller tube is coated with an atomic fission material, such as uranium or thorium. Since neutrons pass readily through the glass envelope, they will break up atoms upon bombarding the inner coating, thus making available ionized particles. As in conventional devices, these particles are readily detected. It is necessary, however, to use a comparatively low voltage across the Geiger-Muller

tube to prevent it from recording unrelated particles or radiation such as gamma rays or X-rays which may be present. Each ionized particle within

the counter chamber causes a pulse of current through it with a resultant voltage drop across the grid resistor of the first tube. Resistor R is designed to produce a sufficiently large drop so that the voltage across the

### WAR SURPLUS SPECIAL \$25.00 OFFER

On receipt of \$25.00 we will ship you freight On receipt of \$25.00 we will ship you freight collect a large assortment of choice government surplus radio items, subject to your inspection and approval. After inspecting them, if you are not completely satisfied, return the shipment to us freight collect and we will refund your \$25.00. But we know after you see our choice assortment you will, surely want to keep it, therefore, we can afford to make this offer. You should be able to sell enough of the items that you do not need to pay for the entire lot.

Our warehouses are filled with thousands of choice government surplus radio items. Many of them we do not have in sufficient quantity to advertise nationally. And if we inventoried and cataloged them, their cost would be greatly increased. In this way you can purchase desirable war surplus radio material at the lowest possible price.

Therefore we make you what we consider a highly advantageous offer. If you mention a few items you prefer, we will try to include them in the shipment. State whether you want our commercial or ham assortment.

### THE ABELL DISTRIBUTING CO.

5 E. Biddle Street, Baltimore 2, Maryland



### SERVICE KIT Kit includes assortment of:

Kit includes assortment of:

100 Resistors. ½ and
1.-watt.
50 Condensers, paper,
mica and can.
10 Switches, toggle and
gang.
100 ft. Spaghetti,
rious sizes.
12 Knobs, round and
bar.
2 Ibs, Hookup wiro.
20 Fuses.
6 Volume Controls.
10 Tube Sockets.

Your Cost \$9.95 Complete

Free-Experimenter's Kit with First 500 orders.

Write for our catalog.

AMERICAN SALES CO. Chicago 9, III. 1811 W. 47th St.

### SCARCE TUBES

At Good Discounts All Popular Standard Brands

New Guaranteed Sealed Cartons

024. ILA6, ILN5, IP5, 2A3, 524, 6A8, 2A5, 2A6, 6E5, 6F5, 6J8, 6K5, 6K8, 6F5, 6Q7, 7A8, 7B8, 7B5, 7B7, 7C5, 7F8, 7G7, 12A8, 12F5, 12J7, 12T7, 12Z3, 14Q7, 14R7, 25A7, 25L6, 25Y5, 25Z5, 25Z6, 3Q, 3Z1, 3Z5, 35, 35A5, 35Y4, 35Z3, 43, 45, 47, 50A5, 50Y6, 55, 57, 58, 59, 70L7, 71A, 84, 117L7, 117M7, 117P7, 117P7, 11723, 117Z6, XXL and many others.

### THIS MONTH'S SPECIALS!

Five-tube All-American Kit

501.6, 3525, 128A7, 128K7, 128Q7... \$3.65

23Y3 exact replacement for 2525. List price
\$3.20 ... Your cost 75c
Acom Tubes guaranteed 554, 955, 956, 957, 49c each
6AK5 tubes guaranteed... 75c each
Hearing Aid tubes. All tyles.

501AX, 509AX 49c each
6AH6 Tubes 49e each SPECIAL DISCOUNT DN ALL LARGE ORDERS
WRITE OR WIRE FOR CATALOG WE SHIP ANYWHERE

### COMMERCIAL RADIO

36 BRATTLE ST., BOSTON 8, MASS.

### PEN-OSCIL-LITE

Extremely convenient test oscillator for all radio servicing; alignment • Small as a nen • Self powered • Range from 700 exycles audio to over 600 messacycles u.h.f. • Outnut from zero to 125 v. information.

GENERAL TEST EQUIPMENT Buffalo 9, N. Y. 38 Argyle Ave.

### Electronics Made Easy!



### Magi-Klips KIT

Build 18 Experiments at Home— No Tools!

RADIO RECEIVER. HOME BROADCASTER, PHOTOELECTRIC RELAY, CODE PRACTICE OSCILLATOR. SIGNAL TRACER. REMOTE CONTROL RELAY, Pinnoporaph Transmitter. Intercommunication Amelifier. Code Transmitter, Radio Frequency Oscillator, Telephone Line Amelifier. Electronic Switch, Phonograph Amplifier, Temperature Control Relay, Contact Detector. Electronic Metronome. Interval Timer (non-shot), Interval Timer (repeating).

7

With a Magi-Klips kit you cover the entire field of electronic encineering theory quickly in your space time. It's simple to arrange the components for each circuit. No soldering, No tedious whire, Kit operates on 110 v. AC or DC and includes 3355 rectier, 501.8 power amplifier, 1281.7 double triode, powerful 4" speaker-mike, plate relay, broadcast and SW coils, tuning condenser and generous supply of resistors, condensers, chokes, extra wire. Parts worth double the price of kit.

Kit's 48-page manual has complete instructions and diagrams easily followed by the heckner. Remember, you need no tools, except possibly a screw-driver, with a Magi-Klips electronic cx-perimenter's kit.

DEER & TAYLOR COMPANY 1340 Milvia St. Berkeley 9. Calif.
Please ship Magi-Kilps electronic kit (s).  I enclose \$
Name
Street
City

Geiger-Muller tube becomes too low to sustain the ionization. Therefore each pulse is detected separately. The greatly amplified pulses in the second tube plate circuit energize an electromagnet and operates the plunger which is coupled to a mechanical recorder.

### SUPERADIO

(Continued from page 17)

radio may well be changed completely. It is even possible that the radio phenomenon of superconductivity may be linked with another imperfectly understood old radio phenomenon:

Ever since radio broadcast started in the early twenties, newspapers from all over the world reported most unusual and unorthodox radio reception. In Boston, for example, a cold-water faucet a block away from a radio broadcast transmitter gave out music or speech when turned on. A few blocks away a housewife almost fainted when a frying pan on a gas stove emitted music and lectures that could be heard throughout the flat. Similar strange radio sounds have been reported in the press for years.

The radio engineer shrugs this off as "an imperfect contact effect". But it is not too easy to understand just why a faucet or a frying pan should become a sonorous loudspeaker without any radio apparatus and electric current-even if near a broadcast station.

Many years ago, on a trip from New York to Bermuda I was on deck of a steamer in a somewhat foggy night. Suddenly the overhead two-wire antenna became very audible! The operator was transmitting with an old de Forest spark transmitter. I was far away from the wireless shack, consequently I could not hear the transmitter itself. But the antenna gave out peculiar, weird, crackling sounds and I could follow the code easily. This phenomenon has been verified by others. It doesn't occur at all times, but only when conditions are right.

Others have heard speech and music issue from overhead radio antennas of broadcast stations at certain times.

All this proves that there can be radio reception without orthodox radio receiving instruments, such as radio tubes, conventional tuning devices, and electric current.

Evidently there is more to radio reception than meets the eye. To quote Shakespeare:

"There are more things in heaven and earth, Horatio.

Than are dreamt of in your philosophy."

For Call System or Phono. Amplifier

**\$2.95** 

 Complete with tubes
 Compact—wired Ready to Operate Uses 35Z5-50L6.

N. J. INDUSTRIAL CO. 309 ELM ST.

NEWARK 5, N. J.



### METERS

### AT BARGAIN PRICES

Look at this list!

A. C. VOLTMETER Triplett Model 331 J.P., 3\%", round flush bakelite case, white scale, 0-150 volts. Complete with external wire wound precision resistor to increase range to 300 Volts.

A. C. AMMETER Triblett Model 331 J.P. (same as above) 0.30 Amps A.C.

SPECIAL
OFFER
BOTH METERS

ONLY \$8.95

D. C. MILLIAMMETER DeJur Amsco Model 310, 34%, round flush bakelite case. 0-11 M.A. movement with 0-4 Kilovoit, white scare. Complete with paper roit ohm milliammeter scale and wiring diagram showing how to make an analyse.

SPECIAL \$3.95

MICROAMMETER General Electric Model DO-41, 3½", round flush bakehite caso, 150-0-150 microampere, 75 ohms resistance, zero center movement, Blance-Set Power"

marked "Balance—Set Power"

EACH \$4.50

MICROAMMETER G.E., DO-41, 3\%", 0-500 ndereampere. Scale 0-20 K.V. with paper V.O.M.A. scale
EACH \$4.95

### **MILLIAMMETERS**

MILLIAMMETERS

G.E., DO-41, 3½", round flush bakelite case, 0-1
M.A. movement, Knite edged pointer, spec. Black
scale with paper V.O.M.A. scale... EACH \$4.50
G.E., DO-41, 3½", round flush bakelite case, 0-1
M.A. Standard white scale... EACH \$4.95
G.E., DO-53, (3½" Square flush Eskelite case, 0-20
M.A.
G.E., DO-61, 3½", round flush bakelite case, 0-200
M.A.
Black Scale
G.E., DO-41, 3½", round flush bakelite case, 0-200
M.A.
D.C. KILOVOLTMETER DO-41, 3½", round flush
bakelite case, 0-2.5 K.V., Black Scale, with external precision, wire wound resistor. EACH \$3.95
A.C. VOLTMETER G.E., A0-22, 3½", round flush
bakelite case, 0-150 volts A.C.
EACH \$5.50
RUNNING TIME METER G.E., 3½", round flush
bakelite case. Up to 9.999,9 hrs. Operates on
10-12 volt, 60 cycle, ideal for counting the total
hours of operation of the power tubes on transmitters, etc.

MILLIAMMETER

### MILLIAMMETER

WESTINGHOUSE, 3\(\frac{4}{3}\). RX-35. Square Bakelite case, white scale, long narrow Spade pointer, 0-1 M.A. movement, 55 ohns resistance with standard 0-1 M.A. scale as illustrated, Complete with paper Volt-0hm Milliammeter scale. This meter was made for the Gov't to be used in various types of radio transmitters and receivers. EACH \$4.95 MILLIAMMETTER Westinghouse, Type NX-35. 3\(\frac{4}{3}\), round flush Bakelite case, 0-200 M.A. EACH \$3.95

MILLIAMMETER Westinghouse. Type NX-35. 34% round flush bakelite case, 0-200 M.A. EACH \$3.95
D.C. VOLTMETER Westinghouse, KX-35. 34% round flush bakelite case, 0-50 Volts. 200 ohms per volt. EACH \$3.95
D.C. VOLTMETER Westinghouse, KX-35. 34% round flush bakelite case, 200 Voits. 1000 ohms per volt. EACH \$3.95
D.C. KILOVOLTMETER Westinghouse, KX-35. 34% round flush bakelite case, 0-1.5 K.V. Complete with external wire wound precision resistor and mounting clips. EACH \$6.95
D.C. KILOVOLTMETER Westinghouse, KX-35. 34% round flush bakelite case, 0-1.5 K.V. With two external wire wound precision in Kilovolt resistors, to make this a dual range 0-1 & 0-2 Kilovoltmeter. Complete with mounting clips. EACH \$7.25
A.C. VOLTMETER Westinghouse, Type NA-35. 34% round flush bakelite case, 0-15 Volt A.C. EACH \$3.95
A.C. VOLTMETER Westinghouse, NA-35. 34% round flush bakelite case, 0-15 Volt A.C. EACH \$3.95
A.C. AMETER Westinghouse, NA-35. 34% round flush bakelite case, 0-15 Volt A.C. EACH \$4.50
DELIBEL METER Westinghouse, NA-35. 34% round flush bakelite case, 0-75 Amp. A.C. EACH \$4.50
DELIBEL METER Westinghouse, NA-35. 34% round flush bakelite case, 0-75 Amp. A.C. EACH \$4.50
DELIBEL METER Westinghouse, NA-35. 34% round flush bakelite case, 0-75 Amp. A.C. EACH \$4.50
DELIBEL METER Westinghouse, NA-35. 34% round flush bakelite case, 0-75 Amp. A.C. EACH \$4.50
DELIBEL METER Westinghouse, NA-35. 34% round flush bakelite case, 0-75 Amp. A.C. EACH \$4.50
DELIBEL METER Westinghouse, NA-35. 34% round flush bakelite case, 0-75 Amp. A.C. EACH \$4.50
DELIBEL METER Westinghouse, NA-35. 34% round flush bakelite case, 0-75 Amp. A.C. EACH \$4.50
DELIBEL METER Westinghouse, NA-35. 34% round flush bakelite case, 0-75 Amp. A.C. EACH \$4.50
DELIBEL METER Westinghouse, NA-35. 34% round flush bakelite case, 0-75 Amp. A.C. EACH \$4.50
DELIBEL METER Westinghouse, NA-35. 34% round flush bakelite case, 0-75 Amp. A.C. EACH \$4.50
DELIBEL METER Westinghouse, NA-35. 34% round flush bakelite case, 0-75 Amp. A.C. EACH \$4.50
DELIBEL METER Westinghouse, NA-35. 34% ro

or resistor network is provided . EACH \$4.50
SIGNAL STRENGGTH ("S") METER Simpson Model
25, 3½", round flush bakelite case. Use this on the
plate circuit of your receiver to show the relative
strength of incoming signals. Scale callinated—
6 to 100 DR above i microvoit. 5 M.A. Zero right
movement with translucent scale, for internal scale
illumination from rear of meter. Couplete with
socket, lamp & eircuit dagram. For further details
refer to pages 164-165 & Fig. 730 B of Radio
Amateur's Handbook.

### SURPLUS - NEW GUARANTEED

Gov't Inspected

All orders F.O.B., N. Y. 25% Deposit required on C.O.D.'s. Be sure to include sufficient postage, excess will be refunded.

### MARITIME SWITCHBOARD

336 Canal Street NEW YORK 13, N. Y.

### A SMALL RECORDING STUDIO

(Continued from page 34)

ticularly efficient way to ruin sapphire needles, as they are likely to shatter their points by digging into the base material.

The shavings are a particularly annoying part of recording. In a professional set-up they should be picked up with a suction pump and directed through a piece of hose to a metal container filled with water. These highly inflammable shavings are a fire hazard. They may be brushed toward the center of the turntable with a loosely held handkerchief, or with a so-called "chip chaser," a brush so placed on the table as to direct the shavings toward the center. For recording for professional users, the discs may be recorded from inside out so that the needle is moving away from the shavings.

### Cutting Speed and Record Size

The recording-frequency characteristic will depend somewhat upon the speed at which the recording is being made. At 78 r.p.m., the disc can be cut in to a 4-inch diameter, and the high-frequency response will be good. At 33 1/3 r.p.m., it is considered good practice not to record below an 8-inch diameter. With any lower speed of the record past the cutting head, the high-frequency excursions would be crowded together closer than the radius on the tip of the cutting needle, which is in the order of .002 inch. The playback pickup would not follow these extremely crowded excursions. The closer you get to the center of the record, the closer together the 10,000-cycle variations will be. When they are closer than .002 inch, the needle obviously cannot follow them. It is desirable, therefore, to increase the high-frequency amplitude by equalization, when nearing the center of the disc at 33 1/3 r.p.m., to counteract the falling high-frequency response of the disc. On some machines this is done contir yously by a mechanical arrangement. It can be done, however, by advancing the high-frequency boost control in small smooth steps to produce a recording in which the high-frequency response seems constant.

When you have cut a disc, see that it is protected from dust, which will cause a great increase in surface noise in a very short time. It is wise to instruct your customers to so protect their recordings.

Attractive labels can be printed or made photographically to provide free advertising and to remind your customers where to come when they require additional recordings.

Other equipment, such as a cathoderay oscilloscope for distortion observation, audio oscillators, vacuum-tube voltmeters, portable recorders, sound trucks, etc., would be desirable in a completely equipped recording studio, but that outlined here is adequate for a good job of commercial recording, and constitutes the basic set-up to which can be added all the many refinements.

### **AMATEURS** and RADIO REPAIRMEN

10 lbs. of Useful Radio Parts only \$1.79

INCLUDES:

★ 1 Back Geared Motor to operate on 24 volts D.C. or 110 volts A.C.

Resistors Chokes Condensers
Contact Points Sub Assemblies
Tuners, etc., etc.

GEORGE BROOKS & ASSOCIATES 220 SOUTH HALSTED STREET CHICAGO 6, ILLINOIS

Make any record player wireless with these brand new

### TWO-TUBE PHONO **OSCILLATORS**



Operates as far as 100 feet from a radio and can be used with Automatic Record Chansers, Players or Microphone. Uses 2 tubes. S5.95

Supplied in kit form with "easy-to-follow" instructions for assembly. Complete with all parts, instructions and tubes.

D. & D. RADIO

160 Duane St., Dept. C. New York 13, N. Y.

### BE YOUR OWN BOSS!

### MAKE MORE MONEY SI.00 In "CASH IN" you now get THE real money-makers doz



ALL "MEAT"!

value
now get THE real
money-makers — doz
ens of profitable tested
mail order plans, confidential business secrets, dozens of practical tested formulas,
successful tested formulas,
successful

Money Back Guarantee

NATIONAL PLANS COMPANY

Box 26RA, Ansonia Station

New York 23, N. Y

### RADIO SERVICEMEN! EXPERIMENTERS - INDUSTRIALS

Send today for our new illustrated 1947 CATALOG of RADIO and ELEC. TRONKC PARTS and SUPPLIES, Just off the press! Write today:

NATION-WIDE RADIO

Amateurs of the Midwest meet a two-day hamfest May 24 and 25, at Hawkeye Downs, home of the Iowa

The program calls for technical papers, banquet at Cedar Rapids, with ARRL President George Bailey as speaker, entertainment and special events.

### BC-625 ON 144 MC

(Continued from page 36)

was threaded for a preset locking device. The original ratchet tuning arrangement need not be removed at all, but merely disengaged from the tuning condensers.

In the original transmitter, a pair of pins was provided for plugging in a 0-1-ma test meter for tuning. Each circuit was then selected by a 6-position meter test switch. The test meter was external and used only when the set was in for repairs or a retuning job. As modified, this meter is made permanent on the panel and the leads permanently soldered to the meter receptacle pins. This meter test switch also gets a 14inch extension shaft through a brass coupling, so that it projects through the front panel.

### The meter switch positions

The six positions of the meter test switch correspond to the following circuits:

Position No. 1:
1st frequency-multiplier plate circuit.

1st frequency-multiplier plate circuit.
Position No. 2:
2nd frequency-multiplier plate circuit.
Position No. 3:
Power Amplifier plate circuit.
Position No. 4:
Not used (some earlier models used this position as antenna indicator; it was discontinued on later sets).
Position No. 5:
Power Amplifier grid circuit.
Position No. 6:
Not used.

Incidentally, panel lettering was done with the new Millen decalcomania panel marking kit (No. 59001). This probably is the best bet for panel marking yet devised for the average amateur without other facilities. Nice work results if a little care is used in applying the letters.

The antenna coupling is variable with

ed. A loop absorption wave meter is still a most useful and handy gadget to have around just to make sure.

Using a power supply which delivers 300 volts and around 260 ma, representative currents as read on the test meter will be:

Position	Normal Reading	Full Scale Represents (MA)	Actual Current (MA)
No. 1	0.4	50	40
No. 2	0.5	100	50
No. 3	0.6 to 0.7	100	100
No. 4 No. 5 No. 6	Not Used 0.6 to 1.0 Not Used	2	2

This will represent a power input to the final of 20 watts and it is safe to assume that of this amount, 12 watts is being delivered to the antenna.

### Power and bias supplies

A word regarding the filament and bias requirements: The filament energy is most easily obtained by connecting two small 6.3-volt filament transformers in series to provide the 12 volts required by the set in its original condition. No changes are required in the filament wiring. Since the total drain is only around 11/2 amperes, small transformers are quite capable of handling the work.

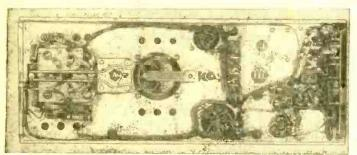
The plate supply can be any pack delivering 300 volts at 260 ma and the bias requirements is -150V. This negative bias voltage may be obtained by tapping below ground on the B-supply or by using B-batteries. While it is entirely feasible to reconstruct the circuit to provide for this necessary bias by various RI drops through additional

circuit resistors, it is strongly recommended that the original specifications be adhered to -that is, providing this amount of external bias by the method described.

Efficient harmonie multiplication depends a great deal on the proper bias

and drive, and most problems in getting on the 144-mc band and higher stem from insufficient and incorrect drive and/or bias. This set is engineered properly, and furthermore has proved itself in long and gruelling service. Should B-batteries be used for bias, one may expect long periods of service from them.

As it stands, the unit is a dandy little 12-15-watt crystal-controlled 144-mc transmitter. It will also serve nicely as a driver for more power later. As a mobile job, the unit is unsurpassed, and, in the event that occasion should ever demand emergency operation it should do a fine job as a QRR transmitter.




Bottom view-First 832 and its hairpin tank line are well shown here.

a setscrew. This is adjusted through the oblong hole which is shown on the righthand end of the panel. A screw driver adjusts this feature. The final tube is held in place in the BC-625 by a piece of Mycalex strip which is bolted to the right cover plate enclosing the final amplifier compartment. The photograph showing the final amplifier tube and tank circuit makes this clear. By turning four locking screws, tubes are easily changed, antenna coupling adjusted, etc.

### Tuning procedure

Tuning up is quite simple and straightforward. The circuits are designed so that there will he little likelihood of incorrect harmonics being select-





### Yours FREE To Try 7 Days

### APPLIED PRACTICAL RADIO Tells All in 3 Handy Volumes

Here is practical, working knowledge of RADIO as it is used TODAY—from basic-principles to latest advances in Television. The facts are boiled down, including the "know how" to construct, install and service all types of Radio and Television apparatus. Unique picture instruction method takes equipment apart to show what makes it work and how to keep it going.

going,



### **Everything New in Radio** Made Easy

The hundreds of interesting up-to-the-minute sub-The hundreds of interesting jects covered include Frequency Modulation. Television, Auto Radio, Public Address Systems. Multi-Band Receivers, High Frequency and Short Wave-everything in radio today from A to Z. Over 1000 pages with 600 illustrations and new diagrams.

10 to 1 GUARANTEE Set must earn 10 times its cost or Coyne sends money bock on its return at end of 1 year

### Send No Money—See Books Free

But don't take our word for what these great books can to for you—see them yourself. Just fill in coupon below and mall it today. Coyne sends you "APPLIED PRACTICAL RADIO" to look over 7 days FIREE. If you feel set isn't everything we say AND WORE just return it at our expense and you owe nothing. If you keep the set you need pay only 83 after 7 days and 83 per month (see coupon). You can't lose on this offer, so don't delay—send that coupon NOW.

COYNE ELECTRICAL

SCHOOL Radio Division, Dept. 47-T1 CHICAGO 12, 1LL.



SAME	, ,	 				,				·			AGE	
DDD														

TOWN. ZONE STATE

Send C.O.D. I'll pay postman \$9.75 plus C.O.D. fee. Same money back guarantee after 7-day trial.

PROMPT SERVICE ON ALL SPEAKER AND PHONO PICK-HP. REPAIRS

# LECTONE SPECIALS

Minimum Order \$2.00-20% Deposit Required on all orders. Please Add Sufficient Postage, WRITE DEPT. RC-4.





SERVICEMEN'S KITS

# 3—BAKELITE MICA CONDENSERS: 50
isstd. .00001 to .2mrd. 200-600WV.
electry marked
# 4—Tubular By-Pass Condensers: 50 assid.
.001 to .25mrd. 200-600WV. Standard Doll to .25mfd. 200-00007.
brands Scales. 25 asaid. airplane and silde-rule (acctate and glass included). The control of the c 2.98 sationarile and full-wision types.

8-Knobs 25 sastd. wood and bakelite.
incl. push-on, setscrew and push-button
types.

9-Wafer Sockets: 12 sastd. 4 to 7 prong
10-Wafer Sockets: 15 asstd. for colls, tubes,
transformers, etc.
11-Shield Cans: 15 asstd. for colls, tubes,
transformers, etc.
12-Mice Padders and trimmers: 15 asstd.
incl. multiple and ceramic base types
13-Wire-wound Resistors: 15 asstd. ohmages, 5 to 20 watts: incl. enameted and
10-To-move the Casts winnarked
11-Dail Windows; 12 asstd. sizes, incl.
fat and moulded acetale and convex glass
18-Bakelite Coll Forms: 18 asstd. popular sizes up to 3° diam.
19-Shelite Coll Forms: 18 asstd. popular sizes up to 3° diam.
19-Shelite Coll Forms: 18 asstd. popular sizes up to 3° diam.
19-Shelite Coll Forms: 18 asstd. popular sizes up to 3° diam.
19-Shelite Coll Forms: 18 asstd. popular sizes up to 3° diam.
19-Shelite Coll Forms: 18 asstd. popular sizes up to 3° diam.
19-Shelite Coll Forms: 18 asstd. popular sizes up to 3° diam.
19-Shelite Coll Forms: 18 asstd. popular sizes up to 3° diam.
21-Speaker Repair Kit. A real money and time saver. Contains: 20 asstd. paper rings, 10 spiders, 25 asstd. voice coil forms, 3 yds. fett strips, 20 chamois leather segments, kit of 16 shims and tube of spkr. cement. All for.
21-alctal Cased By-Pass Condensers: 20 asstd. paper wound. multi-section: 20022-Reelstor Assortment: 20 carbon and wire-wound, 1/3 to 3 watts. 2.95 1.00 1 98 1.00 1.49 1.95 1.29 2.49

TUBES: Perfect condition, but not in sealed cartons. Guaranteed for 90 days. Guaranteed for 90 days.

20, 27 or 56

24, 42, 75, 77, 78, 80, 5Y3, 6F5, 6H6, or
6K7

50, 6A3, 6A3, 6SA7 or 12SK7 .39 z 50, 6a3, 6a8, 68a7 or 128k7
Brand new RCA UK-200 tubes in scaled cartons,
Ideal triode detector, 8 for
WAFER SELECTOR SWITCHES, All with shafts,
Double pole, 5 position.
Double pole, 6 position.
Single pole, 11 position, 2 decks. 1.00 .39 RADIO HARDWARE TREASURE. Over 1000 screws. nuts. washers, lugs, etc. PLUS handy 36 com-partment cardboard kit box. .59 partment cardboard att box.

EXPERIMENTAL TUBES, 20 assid. sizes and base types for testing, research, etc. Fil. tested.

CAN AND CHASSIS FOUNDATION. 5 tube punched chassis and cover. Cadmitum plated steel. 117x chassis and cover. Cadmium plated steel. 11"x 01/2"x41/4" lolex Speaker Baffles, 14"x14"x4/2". Specify size Chassis — Chassis — Children Baffles, 14"x14"x½", Shechiy biga of speaker Baffles, 14"x14"x½", Shechiy biga of speaker Baffles, 10"72"; 8"x15" — ALUMINUM 94, 8"x10"—59; 8"x15" — RAKELITE PANKLIS, ½" Klossy brown, 7"x10" 7"x14"—69; 7"x18"—79; 9"x14" — 3 for. Speaker Grille Cloth. Decorative Kold or Bilver weave. Per square foot.

Victor Powor Transformer for models R-32, 45, 52 or 75, Unshielded DPDT TOGGLE SWITCHES (BAE) 6A/128V, external laks, bakelie case. Split ball 95 .35 .39 .59 .20 5.95 .39

16" N.B.C. RECORDINGS. For home. P.A. systems, demonstration, etc. Each contains 2 comblete, different 15 min. "Voice of the Army" dramatic programs with music. Over 60 different titles, such as: On the Beam, Dinner Date, etc. 33:1/3 RPM.



MAKERS OF CONES AND FIELD COILS 65-67 DEY STREET, NEW YORK 7, N.Y WORTH 2-0284-5

12,000 SQ. FT. OF RADIO PARTS

### **Another MILO First!**

# 10-ALNICO V.h'shoe, poles 1"x1 1/2"x23/4"

#11-Horseshoe ea. pole 11/16" O.D., 21/4"

# 12—(Similar to #5) %4\*x%\*x7/16\* # 14—Polished hvy duty bar. 3\*x1V4\*xVs\* (maxnetized lengthwise, wide or narrow sides)

The Sensational New

### **EDWARDS FM TUNER**

FOR-IMMEDIATE DELIVERY

\$52.50

Features:

- \* New Type Tuner (Three High Q Tuned Lines)

  \* Full FM Band Coverage 87.5 to 109 Megacycles ★ All tuning lines and contacts silver plated ★ Permeability tuned ceramic I F and discriminator
- transformers

AC operated 105-130 Volt—60 cycles Self contained power supply

B Tubes: 6AC5, 6J8 two 6SH7, 6SH7, 6AL5, 6V5, 7Y4. Shipping weight approximately 10 pounds. Orders Shipped in Rotation of Receipt. If not rated, 20% with order, balance C.O.D. Dept. C.

### Milo Radio and Electronics Corp.

200 GREENWICH ST., N. Y. 7, N. BEekman 3-2980-1 Cabre address "Milolectro New York"

CEOMICENEN	-
RADIO SERVICEMEN	
	0 50
Meissner I.F. Coils 465 K.C. Hl. Galn\$	0.39
Melssner Oscil, Coils 465 K.C. 3 Tap	.39
Speakers, Tebor Aluico V 4" or 5"	1.69
Mallory 10-10 450V-20-25V F.P. Cond	.85
Mailory 10-10 4504 -20 201 2.1. Cold	
Cadet 20-20-150V Condensers	.49
By Pass Cond 600V .0050102	.07
Centralab Vol. Cont. with switch-5 Meg	.59
Citizana Pia 300 de al 170 de 1 Meta 18 Meta	
Tubes-1T4-1R5-185-384	.97
Nationally known 5 and 6 tube radios	
Weise today for complete list of specials	
terror nable Diczoln Co Hellywood 28	Cal
JUACE KADIO DISTRIB. COHOLLANDE 20.	O IAIT
Tubes 174-185-185-381  Nationally known 5 and 6 tube radios  Write today for complete list of specials	1.95 .97

### RADIO TUBES

Most Critical Types in Stock 50L6.1A7,35Z5,etc. Brand New, in Sealed Cartons 100% GUARANTEED

Repairmen and Dealers, Write For Available List at Trade Discounts

RADIO-EXPERTS

178 E. 33rd St., Dept. C, Paterson 4, N. J.

# COMMUNICATIONS

.69

.98

.98 .49

SHOULD SAPPHIRE NEEDLES BE USED?

Dear Editor:

.98

5.95

1.29

The otherwise excellent article by J. C. Hoadley entitled "Sound System Improvement" was marred, in my opinion, by the writer's contention that sapphire and diamond tipped phonograph needles are "easy" on the records.

Several articles in recent technical publications have served to show that records can be easily ruined after a few plays with a hard-tipped needle. I believe a past issue of RADIO-CRAFT carried a testing laboratory's report that sapphire pointed needles were "excessive" in their record wear. The Bell Telephone System's Monograph B-998 (on recording and reproducing materials for disk recording) states that an abrasive material is included in commercial phono records, in order to grind the needle to fit the groove of the record, and to prolong record life. A new steel needle, being relatively sharp, has a point pressure on the record of from 20 to 100 tons per sq. inch. In a matter of seconds, this needle point area is so reduced that the pressure is lowered to about 5 tons per sq. inch. It would therefore seem obvious that a jewelled point (which is practically immune to wear by the record) will cause very large needle point pressures. However, maybe some other considerations enter into the picture.

Perhaps, Mr. Editor, RADIO-CRAFT could carry some scientific analysis of this controversial question. Until then, this writer will continue to use fibre needles which cannot injure the records, and apply treble accentuation in the interests of high fidelity.

EDWARD R. NEEDHAM, Drummondville, Quebec

### MR. HOADLEY REPLIES

Dear Editor:

In reference to Mr. Needham's letter, I would like to quote directly from page 52 of the November RADIO-CRAFT: "In the case of transcriptions, it is necessary to use a light weight pickup, preferably with a sapphire or diamond

needle." Transcriptions consist of either soft vinyl acetate original recordings or vinyl pressings containing no abrasive.

It is not considered good modern practice for a needle to fit the entire groove, but rather it should ride approximately half way between the top and the bot-



### U. S. SIGNAL CORPS 2-WAY TALKING SYSTEM

A Western Electric product. Use them for inter-office com-A Western Electric product. Use them for inter-office communication, house to garage, mother's room to baby's room, on the farm and many other places. Sensitive enough to pick up the slightest whimper. Sturdy all steel construction. Has push-to-talk switch. Speaker is built in. Tube line-up 5Y3, 6SJ7 and 6K6. Can be used as a 4-watt modulator for your ham rig. The small unit is a speaker-receiver. Connect as many as 10 speakers in parallel. Comes ready to operate. Just plug into 110 volt AC line. 100 ft. of speaker cable is supplied. Complete with master and one speaker-receiver.



\$495

RADIO PARTS ASSORTMENT

Hundreds of valu-able and useful ra-dio parts. Transdio parts. Trans-formers. coils, con-densers, wire, sock-ets, escutcheons, lugs, etc., etc.





### HS-30 HEARING AID TYPE HEADSET

Hi-fidelity, flat, from 100 to 10,000 cycles, impedance 128 Ohms, will operate across low impedance voice coil. With matching transformer impedance is 8000 ohms. Brand is 8000 ohms. new, complete with plug and transformer. \$1.98



HS-16 HEADSET

Noise-proof, rubber-cush-ioned, equipped with 2 match-ing transformers, magnesium earcaps. A superior headset, 8000 ohms imped-ance. Brand new... \$2.98

tom of the groove. Modern pickups designed to play these transcriptions operate at pressures from 0.3 to 1.0 ounce and consequently do not cause such high pressures to be exerted on the groove walls. Furthermore, it is an easily verified fact that sapphire has the lowest coefficient of friction of all the needle materials. The best pickups all use jeweled styli and you will find that broadcast stations play both transcriptions and shellac pressings with sapphire-needle pickups almost exclusively. A very popular pickup with these stations is the Western Electric 9A pickup which uses either a sapphire

also contains a sapphire needle. The use of a sapphire point presupposes a light pickup, preferably one with a built-in needle.

or diamond needle (Western Electric

builds Bell Telephone equipment). They

have brought out a new pickup, the 9B,

for use with shellac pressings, and it

In conjunction with the use of fibre needles, where do you suppose the shavings from the needle go? They are forced into the smaller groove modulations and firmly fixed there by the high unit pressures of each new point. This effectively removes the higher frequencies from the record and causes distortion of the remaining lower ones. A new steel needle does very much the same thing except that it leaves microscopic sharp steel cutting tools embedded in the record material. This increases the surface noise and is instrumental in more quickly destroying

### HOT SPECIALS

1619 Tube. Characteristics same as 6L6 only with a 2½ volt filament. Use as a replacement \$ 69 20.7 Megacycle double iron core tuned IF transformers. Four to a complete set. Use them for FM or Video, Can easily be trimmed down to 10 Megs tha single ceramic condenser.

\$2.98 \$1.79 6L6 Output transformer.... 2500 Ohm 100 Watt adjustable resistor.. \$ .49 Kit of 50-1 and 2 Watt resistors, sizes 25, \$1.00

BC-312, 342 I.F. Crystal Transformer, resonant at 470 KC. Replace that 1st I.F. with this unit and separate those crowded

\$6.49 ham-bands. \$6.49 Double Button Mike-to-Grid Trans...\$ .59

Pwr.-Trans. 350-0-350, 60Mils,6.3v @ 3a, \$2.15

RA-20 Power Supply—for Signal Corps Receiver BC-342. Replace battery pack on BC-312**\$14.89** to convert to 110v, AC operation.

Output Transformer—Pri. 10,000 Ohms, \$ .69

### 10 METER CONVERTER

27 to 30 Megacycles

Designed for Army surplus receivers such as the BC 342, BC 348, BC 312, etc. Uses a single 6SA7 fixed oscillator at 16 megs. Adjust plate output and grid input signal for maximum. Calibrate and tune the entire band on your receiver. The power for the converter comes from the receiver. Our special adapter secures the power from the receiver by a plug-in arrangement. When this is not possible instructions ill indicate the correct tapping point In ordering be sure to mention the model receiver.



Complete Instructions and \$1.00 Kit of parts and plans for complete operation, \$12.00 Complete unit wired and tested... \$18.00

### BROADCAST BAND CONVERTER

100 KC to 1550 KC

For owners of Arny-Navy surplus receivers. Adapter supplied uses a 68A7 tube miger-oscillator. Beats BC signal against 3 Megs. Tune in on short wave. Tested with BC-312, 342, NC100-ASD, BC-348 and others, 1s \$15.00 ordering state model.



Cash, Check or M.O. Write Dept. C.A

THOR ELECTRONICS 5051 N. Clark St., Chicago 40 III.

the next needle. It is interesting to note that broadcast stations replace their sapphire playback needles as often as once every four months, showing that they are not as hard as one might think. Authorities for the information on the shape of playback styli are Isabel L. Capps, owner of the company which grinds all the recording needles and

icweled playback needles, and Howard A. Chinn, Chief Audio Engineer, Columbia Broadcasting System, Inc. (Electronic Industries, November, 1946 issue; pages 64 and 65).

The situation is further clarified by the release of the new series of Vinvl pressings. The old shellac pressing is on the way out. These new pressings contain no abrasive, will yield almost noiseless reproduction with a light weight jewel-point pickup and will last almost indefinitely in the process.

J. CARLISLE HOADLEY, West Newton, Mass.

### RADIO-ELECTRONIC CIRCUIT

(Continued from page 54)

its motor can be used on either type of current by adding a small 117-volt a.c. inverter and a 4-pole 2-position switch to cut in the inverter for d.c. operation.

If the entire unit is designed to operate from a.c. lines, a heavier inverter may be used and the amplifier power cord connected across its output.

GEORGE A. FELIX, Valley Stream, N. Y.

### POWERFUL ALL-PURPOSE INDUCTION MOTOR

IDEAL FOR EXPERIMENTERS-101 USES



Sturdity constructed to precision standards, this self-starting shaded certil enough for a number of uses. Some of these are: Automatic Timing Opvices, Current interrupters, Window Disnibas, Photo-ell Control Devices, Electric Vibrators, Small Crinders, Buffers and Polishers, Miniature Pumps, Mechanical Molicians, and other applications.

Consumes about 15 watts of power and has a speed of 3,000 r.n.m. When neared down, this are the self-shaded of the self-shaded o

TEM NO. 147

### HUDSON SPECIALTIES

40 West Broadway, NEW YORK 7, N. Y.

### OPPED NOW


UKDEK NUW	
Signal Corps 1-222A Signal Generator	
8 to 15, 150 to 230 MC	95
300 Ohm Amphenol Twin Lead, per 100 ft 2.	90
75 Ohm Amphenol Twin Lead, per 100 ft 2.	00
1º23 Army Head Set, 8000 Ohm with 5 ft.	
Cord and plug 2.	95
3 Gang 410 MMFD. Per Section Condenser. Ex-	
cellent Quality 2.	95
2" PM Speaker (Bakelite cased) used in Walkie	
Talkie	95
24G Transmitting Tube.	.49
National ACN Dials 3.	00
4 MFD 600 Volt Ollfilled condenser, standard	
can mounting	59
	95
Complete line of RCA, TAYLOR, GE, and EIM	AC
Tubes. Write Us Your Needs in Any Ham Equipme	nt.

DOW RADIO

COLORADO PASADENA 4, CALIF.
Pasadena Phone—SYcamore 3:1196
Los Angeles Phone RYan 16683

Cost of television antenna installations may run from \$35 to \$50."

### HIGHBRIDGE'S BEST BUY NEW DYNAMIC TELEVISION KIT



COMPLETE

With Tubes-Parts-Cabinet

### **Exclusive Mail Distributors**

- Check These Outstanding Features:

  Three stages of video 1.F. amplification—3.5 MC bankwidth.

  Receiver may be aligned easily without use of signal generator.

  Complete resistance and voltage analysis chart for easy trouble shooting supplied with each kit. If transformers are slug tuned for ligh gain and maximum efficiency.

  Safety interlock switch supplied with each unit.

  Slimplicity of operation—only 5 controls on front panel.

Simplicity of operation—only 5 controls on front panel.

Behematic diagrams are broken down into simple circuits for case in wiring.

Picture is very stable—does not jump or tear out even under unusual receiving conditions.

4 Chainels—provisions for six.

Seventeen tubes including larke picture tube.

Picture tubes is seven inches in diameter and gives a picture 28 square inches in diameter and gives a picture 28 square inches in six of the conditionally guaranteed to be electrically and mechanically perfect.

Bet comes complete with all necessary information sheets, parts, drilled and punched chassis, beautifully finished front panel and modernistic cabinet. Hardware and other necessary items are also included. NOTHING ELSE TO BUY.

### SONAR SOUND DETECTION UNIT

In Original Overseas Packing

Ideal for detecting underwater sounds within an area of 15 miles. Using a kechelle salt xtal as the active unit the sound is transmitted up a 60 ft. cable. Completely enclosed in a solid rubber sheath. Originally used in harbor defense. Coupled with audio amplifier it has many valuable \$7.95 uses.

### SELECTRON SELENIUM RECTIFIERS

50	to	99	.85
6	to	49	.90
١	to	5	.99



Quotations on larger quantities
furnished upon request
USEFUL FOR: \* AC-DC Portables \* Intercoin
Power Supplies \* Console Rad.os \* Replaces 29
Types of Rect. Tubes

Gives Instant Reception—Requires No "Warm Up"
Replaces Tubo & Socket—Prolongs Life of Set
Requires Less Space—Increases Sensitivity
Made to Lust The Life of the Set



### NEW BATTERY BOOSTER

Powerful—Efficient— Economical

Economical

A comparison of the first automatic constant voltage battery charger which is especially designed to help car. truck or tractor owners keep 6 volt storage batteries fully charged 4"4"x5". Weighs 4 lbs. packed. Operates on 105-120 v AC 60 Cy. DC 6 v 4-2 amp. Complete with 6 ft. AC cord with molded rubber plus and 6 ft. DC cord with \$11.95 alligator clips.

Vision Research Laboratory design and construction of modern 5 or 7 inch television receiver Instruction Book and complete set of coils. Special \$6.95.

All Prices FOB New York City. N. Y.

HIGHBRIDGE RADIO - TELEVISION & APPLIANCE CO.

340 CANAL 343 CANAL

NEW YORK IS. NEW YORK

### INDEX TO ADVERTISERS

Abell Distributing Company Adson Radio Company	72 63
Bass & Weber Company, Inc. Advanced Radio Products Allied Radio Corporation	65
George Brodsky Advertising	45
Almo Radio Co	42
American Television Laboratories, Inc.	72
Turner Advertising Agency	71
Amplifier Corporation of America	79
Audel Publishers	70
Audio Sales Co. Bass & Weber Company, Inc.	6
Bass & Weber Company, Inc. Bell Telephone Labs N. W. Ayer & Son Brady, W. H.	69
Brady, W. H. Brady-Parkinson Company Brooks & Associates, George	74
The Schram Advertising Company Buffalo Radlo Supply International Advertising Agency	51
International Advertising Agency Burstein-Applebee Company	65
Frank E. Whalen Advertising Company C. F. Cannon	68
M. J. Werner Advertising Capitol Radio Engineering Institute	13
Henry J. Kaufman & Associates	66
Chief Electronics The Graphic Company of Advertising Cloudy and Institute of Radio Electronics	59
Cleveland Institute of Radio Electronics Kenneth Kolpein Advertising Commercial Radio	73
Goulston Company, Inc. Communications Equipment Company	12
Borough Advertising Company Concord Radio Corporation	53
E. H. Brown Advertising Agency	53
Cornell-Dubilier Reiss Advertising	3
Coyne Electrical School 62, Phil Gordon Advertising Agency	75
Coyne Electrical School	65
Crabtree Wholesale Radio	60 74
Pill Barris Advertising	69
Deer & Taylor, Inc. Spencer W. Curtiss Advertising DeForest's Training Institute	73
Laurete- & Calomon	9
Dow Radio Editors & Engineers, Ltd. 63, Electronic Parts, Inc. 63,	77
Campball & Reynolds Advertising	- 1
Esse Radio Co. Gary A. Ruben Advertising Gateway Company General Cement Mfg. Company	55
Gateway Company General Cement Mfg. Company	60 72
Sander Rodkin Advertising Agency General Electronic Distributing Company	16
General Cement Mrg. Company Sander Rodkin Advertising Agency General Electronic Distributing Company Bass & Weber Company, Inc. General Test Equipment Co.	73
Suzanne Hayman Advertising Harrison Radio Company Altomari Advertising Agency	67
Altomari Advertising Agency Haydn Chemical Co. Melvin F. Hall Advertising	66
Hershel Radio Company.	14
Hugh Allen Agency Highbridge Radio-Television & Appliance Co.	78
Hollywood Radio & Television	4
Hudson Specialties	77
Instructograph Company Turner Advertising Agency	66 B
International Resistance Company John Falkner Arndt & Company, Inc. Joyce Radio Distributing Company	76
Katolight	67
Katolight Greve Advertising Agency Lafayette Radio	70
Reiss Advertising Agency Leeds Radio Company Bass & Weber Company, Inc.	50
Lectone Kadio	76
Altomari Advertising Agency Lifetime Sound Equipment Company	68
The Miller Assess Comments	
The Miller Agency Company McGee Radio West leads Advertising Company	68
The Miller Agency Company McGee Radio Westigate Advertising Company McMurdo Silver Company Educations & Company	46
McGee Radio Westigate Advertising Company McMurdo Silver Company Edward Owen & Company B. Mulley & Company	46 over
McGee Radio Westigate Advertising Company McMurdo Silver Company Edward Owen & Company B. Mulley & Company	74
McGee Radio Westigate Advertising Company McMurdo Silver Company Edward Owen & Company P. R. Mallory & Company, Inc	74 57
McGee Radio Westigate Advertising Company McMurdo Silver Company Edward Owen & Company P. R. Mallory & Company, Inc	74 57
McGee Radio Westigate Advertising Company McMurdo Silver Company Edward Owen & Company P. R. Mallory & Company, Inc. Aitkin-Kynett Company Maritime Switchboard Metropolitan Elec. & Instrument Company Bass & Weber Company, Inc. Milo Radio & Electronics Corp. Burke and Wayburn Advertising Co. Murray Hill Books Company Harry P. Bridge Advertising	74 57 76
McGee Radio Westigate Advertising Company McMurdo Silver Company Edward Owen & Company P. R. Mallory & Company, Inc. Aitkin-Kynett Company Maritime Switchboard Metropolitan Elec. & Instrument Company Bass & Weber Company, Inc. Milo Radio & Electronics Corp. Burke and Wayburn Advertising Co. Murray Hill Books Company Harry P. Bridge Advertising Nation-Wide Radio Company The Schram Company	74 57
McGee Radio Westigate Advertising Company McMurdo Silver Company Edward Owen & Company P. R. Mallory & Company, Inc. Aitkin-Kynett Company Maritime Switchboard Metropolitan Elec. & Instrument Company Bass & Weber Company, Inc. Milo Radio & Electronics Corp. Burke and Wayburn Advertising Co. Murray Hill Books Company Harry P. Bridge Advertising Nation-Wide Radio Company Nation-Wide Radio Company	74 57 76 , 56 74

National Radio Institute  Van Sant, Dugdale & Company National Schools	
The Mayers Company	73
N. J. Industrial Company	
Newark Electric Company	60
The Charles Brunette Company	
Olson Radio Warehouse	59
Jessop Advertising Company	
Opportunity Adlets	71
Pa-Kette Radio Company	71
Arrow Advertising Company	
Pearce, Jr., George W	57
Precision Apparatus Company	70
Shappe-Wilkes, Inc.	

### RADIO SCHOOL DIRECTORY (See Page 80)

(See Page 80)

American Radio Institute
Sternfield-Godley

Baltimore Technical Institute
Boston Technical Institute
Candler System Company
Rand-Ries Advertisirg
Commercial Radio Institute
Don Martin School of Radio Arts
Hollywood Sound Institute
Nelson Advertising Service
Lincoln Engineering School
Buchanan-Thomas Advertising
Melville Radio Institute
Seidel Advertising
Milwaukee School of Engineering
Klau-Yon Pieterson Dunlap Associ

Klau-Van Pieterson-Dunlap Associates	
RCA Institutes	
United Radio-Television Institute	
	-
Radio Cerporation of America	54
Radio Corporation of America	41
J. Walter Ihomoson Advertising	64
Radio-Craft Library Series Radio Dealers Supply Co. Burke & Wayburne Advertising Agency	78
Rusto & Washusho Advertising Agency	/0
Radio Electric Service Co.	73
David Zibman Advertising	
David Zibman Advertising Radio-Electronics Publishing Corporation	63
George Elliott Advertising	
Radio-Experts	76
Radio Kits	57
Hamburg Advertising Agency Radio Parts Company	61
Sudney Levitt Advertising	01
Sydney Lovitt Advertising Radio Supply & Engineering Company	15
Karl G. Behr Advertising Agency	
Radionic Design	71
Karl G. Behr Advertising Agency Radionic Design Radionic Equipment Company	58
Republic Advertising Agency	_
Radolek Company	72
Turner Company	67
Reed Mfg. Co.	66
Rosicrucians, The Richard Jorgensen Advertising	00
Howard W. Sams and Company, Inc.	5
Aitkin-Kynett Company	
Schott, Walter Ross, Gardner & White Advertising Sheffield Radio & Appliance Company Sideau K. Lephy Advertising	66
Ross, Gardner & White Advertising	
Sheffield Radio & Appliance Company	60
Simpson Electric Company	
Kreicker & Meloan Advertising	ver
	16
Harry P. Bridge Advertising Agency	
Sprayberry Academy of Radio	7
Harry P. Bridge Advertising Agency	
Sprague Products Harry P. Bridge Advertising Agency Sprayberry Academy of Radio Harry P. Bridge Advertising Agency Sterling Electronic Company Superior Instruments Bass & Weber Company, Inc.	66
Superior Instruments	43
Bass & Weber Company, Inc.	62
Supreme Publications	PI
Sulvania Floritic Products Inc	2
Newell-Emmett Company	-
"TAB" Technical Apparatus Bldrs.	58
Sylvania Electric Products, Inc. Newell-Emmett Company "TAB" Tachnical Apparatus Bldrs. Bass & Weber Company, Inc.	
Telectronics Service & Supply Corp.	53
Burke & Wayburne Advertising Agency	-
Thor Electronics	77
McGiveran-Child Co. Trutone Products Company	67
Moselle & Eisen	0,
	47
W. D. Lyon Company	
Turner Company W. D. Lyon Company Variety Electric Company	52
Variety Electric Company	
Variety Electric Company Bass & Weber Company, Inc. Wayne Engineering Company	66
Variety Electric Company Bass & Weber Company, Inc. Wayne Engineering Company Wright, Incorporated	
Variety Electric Company Bass & Weber Company, Inc. Wayne Engineering Company Wright, Incorporated Kay Advertising	66
Variety Electric Company Bass & Weber Company, Inc. Wayne Engineering Company Wright, Incorporated	66
Variety Electric Company Bass & Weber Company, Inc. Wayne Engineering Company Wright, Incorporated Kay Advertising	66
Variety Electric Company Bass & Weber Company, Inc. Wayne Engineering Company Wright, Incorporated Kay Advertising	66 71 69

Competition is increasing. Write for catalogue for low price. quality Parts. Test Edulpment, Badio Kits. and Radio Receivers.

PADIO DEALERS SUPPLY COMPANY

City ...... Zone... State....

1947

# BOOK REVIEWS

DRAFTING FOR ELECTRONICS, by L. F. B. Carini, Ph. D. Published by Mc-Graw-Hill Book Co. Stiff cloth covers, 6 x 9 inches, 211 pages. Price \$2.50.

A book on drafting for radio and electronics has long been needed. This work is the more valuable because of the author's thorough knowledge of the principles behind the schematics. As he himself points out, "knowledge of the fundamentals of circuit development is to be regarded as desirable" to any draftsman who is to do justice to a radio schematic.

The book is useful both to the draftsman who wishes to do electronic or radio drawing and to the radioman who wishes to learn fundamentals of draftsmanship. Such fundamental matter as the selection and handling of drafting tools and materials, essentials of lettering, and preparation of drawing prints are presented. Three chapters are devoted to the schematic diagram, and two others to patent drawings and industrial electronics practice, respectively.

THE SERVICING OF TELEVISION RECEIVERS, prepared and published by the Service Division of Philo Corporation. Hard paper covers, 8½ x 11 inches, 140 pages. Price \$2.25.

This book is a timely addition to the bookshelf of the radio serviceman who may have occasion to install and service television receivers. The text is so prepared that it may be read with equal ease by a technical or non-technical reader. It is exceptionally well illustrated with photographs and diagrams.

The first of its five sections covers briefly the basic television system. The second gives a general over-all picture of the television video signal as it is picked up by the receiver and the third section provides a clear-cut step-by-step analysis of the receiving equipment, illustrated with block diagrams and basic, schematics. The authors discuss briefly the types and properties of television receiving antennas in the fourth section. The concluding section contains 30 pages of detailed reference material on servicing a television receiver.—R.F.S.

RADIO ELECTRONICS QUIZ BOOK, prepared under the supervision of R. L. Duncan. Published by Radio-Electronics Publishing Corporation. Heavy paper covers, 8½x11 inches, 108 pages, typewriter type. Price \$2.00.

This radio quiz book contains over 1,200 questions and answers in a "true or false" examination. It is divided into several sections: Basic Theory and Practice; Basic Radio Law; Radiotelephony; Advanced Radio Telephony; Radiotelegraph; and Advanced Radiotelegraph. The questions are numbered consecutively from 1 to 1,289. Two sections in the back of the book give the answers. The first states whether the statement is true or false; the second gives the correct answers for the false statements.


Schematic diagrams are provided for many of the questions. These are simple in form, showing fundamental circuits, single stages, or parts of two stages in transmitters and receivers.



Suggested by: W. D. Moss, Washington, D. C. Every time I tune in Frank Sinatra—it squeals.

### RADIO-CRAFT for APRIL, 1947

# 7 DAYS FREE EXAMINATION



1001 RADIO FACTS AND FIGURES

AUDELS RADIOMANS GUIDE—914 Pages, 633 Illustrations, Photos, Wiring Diograms, 38 Big Chapters, covering Radio Theory, Construction, Servicing, Including Important Data on Developments in Television, Electronics and Frequency Modulotion, Review, Questions and Answers, Calculations & Testing, Highly Endorsed—Indispensable for Ready Reference and Home Study.

\$4 COMPLETE - PAY ONLY \$1 A MONTH
Step up your own skill with the facts and figures of
your trade. Audels Mechanics Guides contain Practical Inside Trade Information in a handy form.
Fully illustrated and Essay to Understand. Highly
Endorsed. Check the book you want for 7 days'
Free Examination.

Send No Money. Nothing to pay postman.

# MAIL ORDER

AUDEL, Publishers, 49 W. 23 St., NEW YORK 10, N. Y.

Please send me postpaid for FREE EXAMINATION books marked (X) below. If I decide to keep them I agree to mail \$1 in 7 Days on each book ordered and further mail \$1 monthly on each book until I have paid price. Otherwise, I will return them.

RADIOMANS GUIDE, 914 Pages ELECTRICIANS EXAMINATIONS, 250 Pages WIRING DIAGRAMS, 210 Pages	\$4
WIRING DIAGRAMS 210 Pages	i
WIKING DIAGRAMS 710 Pages	- 1
FLECTRICAL DICTIONARY GOOD Target	
	2
ELECTRICAL POWER CALCILIATIONS A25 Pine	2
HANDY BOOK OF FLECTRICITY 1340 Page	Ã
ELECTRONIC DEVICES 216 Pages	7
ELECTRIC LIBRARY 12 vol. 7000 Page \$1.50	101
OIL BURNER GUIDE 384 Pages	1
REFRIGERATION & Air Conditioning 1280 Page	4
POWER PLANT ENGINEERS Guide Total Pages	7
PUMPS. Hydraulics & Alr Compressors 1658 Per	4
WELDERS GUIDE 400 Pages	7
BLUE PRINT READING 416 Pages	4
SHEET METAL WORKERS Handy Book 399 Dec	2
SHEET METAL PATTERN LAVOUTS 1100 Pge	4
AIRCRAFT WORKER 240 Pages	ĭ
MATHEMATICS & CALCULATIONS 700 Page	2
MACHINISTS Handy Book 1600 Pages	4
MECHANICAL Dictionary 968 Pages	4
AUTOMOBILE GUIDE 1540 Pages	4
DIESEL ENGINE MANUAL 400 Pages	2
MARINE ENGINEERS Handy Book 1280 Pages	4
SHIPFITTERS Handy Book, 272 Pages	i
MECHANICAL DRAWING COURSE 160 Pages	i.
MECHANICAL DRAWING & DESIGN 480 Pos	2
MILLWRIGHTS & Mechanics Guide, 1200 Pgs	4
CARPENTERS & Builders Guides (4 vols )	6.
PLUMBERS & Steamfitters Guides (4 vols.)	6.
MASONS & Builders Guides (4 vols.)	6.
MASTER PAINTER & DECORATOR, 320 Pgs.	2.
GARDENERS & GROWERS GUIDES (4 vols.)	6.
ENGINEERS and Mechanics Guides	
Nos. 1, 2, 3, 4, 5, 6, 7 and 8 complete	12.
Answers on Practical ENGINEERING	1.
ENGINEERS & FIREMANS EXAMINATIONS	1.
	ELECTRICAL POWER CALCULATIONS, 425 Pgs. HANDY BOOK OF ELECTRICITY, 1340 Pages ELECTRONIC DEVICES, 216 Pages EFRIGERATION & Air Conditioning, 1280 Pgs. POWER PLANT ENGINEERS Guide, 1500 Pages. PUMPS, Hydraulics & Air Conditioning, 1280 Pgs. WELDERS GUIDE, 400 Pages BLUE PRINT READING, 416 Pages BLUE PRINT READING, 416 Pages MATHEMATICS & CALCULATIONS, 700 Pgs. MACHINISTS HANDY BOOK, 1500 Pages MACHANICAL DICTIONARY, 968 Pages, AUTOMOBILE GUIDE, 1540 Pages MACHANICAL DICTIONARY, 968 Pages, AUTOMOBILE GUIDE, 1540 Pages MARINE ENGINEERS HANDY BOOK, 1280 Pages MECHANICAL DRAWING & DESIGN, 480 Pgs. MILLWRIGHTS & MECHANICAL DRAWING COURSE, 160 Pages MECHANICAL DRAWING & DESIGN, 480 Pgs. MILLWRIGHTS & MECHANICAL DRAWING COURSE, 160 Pages MECHANICAL DRAWING & OURSE, 160 Pages MECHANICAL DRAWING & OURSE, 160 Pages MECHANICAL DRAWING & OURSE, 160 Pages MECHANICAL DRAWING & DESIGN, 480 Pgs. MILLWRIGHTS & MECHANICS Guides (4 vols.) MASONS & Siteamfitters Guides (4 vols.) MASTER PAINTER & DECORATOR, 320 Pgs. GARDENERS & GROWERS GUIDES (4 vols.) ENGINEERS and Mechanics Guides Nos. 1, 2, 3, 4, 5, 6, 7 and 8 complete Answers on Practical ENGINEERING

# RADIO SCHOOL DIRECTORY



PREPARE NOW FOR SKILLED JOBS IN RADIO AND ELECTRONICS

INTENSIVE COURSES—Thorough, technical education for progressive men and women.

RADIO TECHNICIAN-The MRI General Caurse. Includes F.M. & Television. Prepare For FCC Broadcast Licenses.

2. RADIO & TELEVISION SERVICING-Prepares for employment as Repairmon on Standard Broadcost. F.M. & Television Receivers.

3. RADIO COMMUNICATIONS—Prepares for FCC Operators' License. Leads to position as Merchant Marine or Flight Radio Officer; Commercial Operator.

FUNDAMENTAL RADIO MATHEMATICS-The MRI Preparatory Course, Required pre-training for students lacking a basic mathe-matical background.

MELVILLE RADIO INSTITUTE 45 W. 45th St., N. Y. 19, BR 9-5080

"The Radio School Managed By Radio Men"

Licensed by the State of New York

MELVILLE RADIO INSTITUTE 45 West 45th St., New York 19, N. Y. GENTLEMEN.

Send me FREE Information about your school.

Name.....

Address.....



### RADIO-TELEVISION TECHNICIAN'S COURSE

- New Classes starting every 5 weeks.
   Women Students invited.
   Approved for veterans—Public Law No. 346 and No. 16.
   Write for Free Bulletin on Courses

HOLLYWOOD SOUND INSTITUTE, Inc.

1040 N. Kenmore Ave., Los Angeles

Dept. B

MO 1-2345

### CARRESPONDENCE COURSES IN RADIO and ELECTRICAL ENGINEERING

ELECTRICAL ENGINEERING wide electrical field. Prepare yourself at Low Cost, for secure future. Modern course. So simplified anyone can understand quickly. RADIO ENGINEERING Extra fine course in ratio. RADIO ENGINEERING Extra fine course in ratio. RADIO Engineering Course work. Trains you to be super-service man. real vacuum-tube technician. Servicemen needed badly. Diploma of completion. Many kraduates earning bik psy. WRITE Send postcard for Free Copies of WRITE Send postcard for Free Copies of WRITE Send postcard for Free Copies of Course perimental kits. etc.

Lincoln Engineering School, 80x 9310—98. Lincoln 2. Nebr.

### COMMERCIAL RADIO INSTITUTE

A radio training center for twenty-six years.

### . RESIDENT COURSES ONLY

Broadcast, Service, Aeronautical, Television and Marine telegraphy classes; Preparatory Course now forming, Liter-ature upon request. Veteran training, Classes now forming for July 1st.

Dept. C. 38 West Biddle St., Baltimore 1, Md.

### SOUND RECORDING SCHOOL

A practical 9 months' course in Sound Fundamentals, Recording, and Sound Transmission measurements; in a laboratory containing transmission sets, oscillators, square wave generator and intermodulation analyzer, and other equipment.

Two complete recording studios assimilating broadcast, motion picture and commercial sound recording, under the direction of II. M. Tremaine.

Approved for Veterans

DON MARTIN SCHOOL OF RADIO ARTS 1655 Cherokee St., Hellywood, Calif.

### NEW! CRYSTRON LAPEL RADIO

(Continued from page 61)

grown as big as a coffin. He was holding it between his two huge hairy, ape-like hands and with an insane, laughing yell swung it up and crashed it with a fearful splintering sound down on my head.

When I came to I was in a whitewalled room, lying on a high bed. My bandaged head was aching terrifically with a constant high-frequency throb.

"What happened . . . Where am I?" I murmured weakly.

### REFRIGERATION GETO AND AIR-CONDITIONING

Build your future in fast-growing industry. Prepare for high pay jobs or get into your pept, own business. Resident R4 Classes only.

BOSTON TECHNICAL INSTITUTE 4707 Euclid Ave., Cleveland 3. Ohio

### RADIO COURSES

Servicing, Broadcast Engineering, Commercial Decrating, Television
INDIVIDUAL LABORATORY WORKL-LEARN BY DOING!
DAY AND EVENING CLASSES

Approved by the Maryland State Department of Education and the Veterans Administration
FREE TO VETS—TEXTBOOKS, TOOLS, TEST SET
Write for Bulletin

BALTIMORE TECHNICAL INSTITUTE

Series Place—Dept. C. Baltimore 17, Maryland 1425 Eutaw Place-Dept. C.

"You slipped on a banana peel and fell down the whole length of the subway stairs-all 32 of them. At the bottom your head hit the steel-clad edge

of the last step and cracked your skull neatly — but not fatally," said the man in white. "Incidentally. this is the City Hall Hospital, and you had better rest now."

"One more question, Doctor-when did it happen, and what day is this?"

"The accident occurred the day before yesterday, and you've been uncon-

Minuteness of the receiver is seen by comparison with the hand.

RCA INSTITUTES, Inc. Offer thorough training courses in all technical phases of Radio and Television

AYS—EVENINGS

VETERANS: RCA Institutes is approved under G. I. Bill of Rights

For Free Catalog Write Deet. RC-47

RCA INSTITUTES, Inc. A Service of Radio Corporation of America
75 VARICK STREET NEW YORK 13. N. Y.

### LEARN-RADIO—TELEVISION—FM

Complete courses in all phases given in both day and evening classes. Veterans accepted under G.I. bill

United Radio Television Institute

225 Halsey Street

Newark 2. N. J.

RADIO Technician and Radio Communications courses. Register now for new classes starting first MONDAY of each month. Day and Evening Classes.

AMERICAN RADIO INSTITUTE

101 West 63rd St., New York 23, N. Y.
APPROVED UNDER GL BILL OF RIGHTS.



Specialize in Electronics, Radio, Electricity, Refrigeration, Heating and Air Conditioning, or Weiding, Prepare in one year for position as Technician, or in two additional years secure your B. S. Degree in ELECTRICAL ENGINEERING with major in Ma-

Write for booklet "Career Building"

### MILWAUKEE SCHOOL OF ENGINEERING "A TECHNICAL INSTITUTE" RC.447 N. Broadway and E. State, Milwaukee, Wis.

scious ever since. And today, if you didn't know it already, happens to be

APRIL FIRST."



# TELEVISIONDoes it Hold A Future For You?

# SPECIAL INVITATION TO WAR VETERANS

With extensive new training facilities under the personal supervision of the famed inventor of the radio vacuum tube, Dr. Lee de Forest, we are able to accept additional applications from Veterans for Television training under the G.I. Bill of Rights. For qualified men who are seriously considering entering a residence school, we have a limited number of Home Study Courses which are available free of charge. Your success with this course will not only help you to decide your own future in Television but will also aid us greatly in qualifying you for residence training.

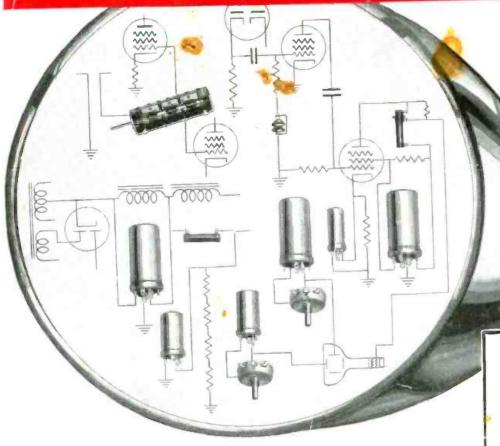
in qualifying you for residence training.

Send your name and address for your Eligibility Questionnaire. If you qualify under the simple rules, you may start your Home Study Television Course at once and entirely without cost or obligation to you.

American Television Laboratories, Inc.

5050 BROADWAY . CHICAGO 40, ILLINOIS

# Mallory Contributions to Television



NTICIPATING the day when servicing of television sets will be as common as present-day servicing of radio sets, Mallory has long been engaged in planning, designing and building television components.

The result of this foresight is shown in the typical television circuits illustrated above—circuits in which no less than ten different Mallory parts find an important place. Three of these parts—the Inductuner\*, the Videocoupler and the Grid Bias Cells—are of exclusive Mallory design.

The important point about these products is that they conform to standards for which Mallory is famous. Each in its own right is a true "Approved Precision Product." Each has the earmark of premium quality. You expect more and get more from Mallory components. That's true, too, of these television products.

\*Reg. U. S. Pat. Off.

Inductuner: By varying the inductance in a continuous manner. it provides infinite adjustment of frequencies of the Television, FM, Aircraft, Amateur and Police Bands
— from 44 to 216 megacycles.

Grid Bias Cell Assembly: [m. proves picture quality by low frequency response and effectively eliminating stray pick-up. Videocoupler: Widens frequency

response, resulting in better pieture definition.

FP 550 Capacitor: A unique decoupling and screen by pass eapacitor.

10 Watt Vitreous Enamel Resistor: Used as a voltage dropping or bleeder resistor in low voltage power

WP 540 Capacitor: Bypass for vertical centering.

WP 510 Capacitor: Bypass for horizontal centering.

WP 505 Capacitor: Bypass in compact container for video stage cathode circuit.

FP 135 Capacitor: Filter in low voltage power supply; effectively eliminates 60-cycle "hum band" distortion.

Carbon Controls: Used as tone, volume and contrast controls. (Not shown.)

Wire Wound Controls: Used for horizontal and vertical centering.

