

Brake Lathe Accessories



On-car lathe standard accessory package

A	20-3123-1	Trolley stand & support structure For AutoComp Elite [®] lathe	
В	179-15-2	Safety glasses	
C	20-1503-1	Lug nut kit	
		For use when existing lug nuts do not clear universal adaptor attachment bolts.	
		<i>Includes:</i> 76-131-2 – Lug nut, 1/2"-20 (4 ea.) 76-147-2 – Lug nut, 12 x 1.5mm (4 ea.) 76-299-2 – Lug nut, 9/16"-18 (5 ea.) 76-300-2 – Lug nut, 14mm x 1.5mm (4 ea.) 76-357-2 – Lug nut, 12mm x 1.25mm (4 ea.) 76-381-2 – Lug nut, 7/16"-20 (4 ea.) 76-381-2 – Lug nut, 14mm x 2.0mm (4 ea.) 76-409-2 – Lug nut, 12 x 1.75mm (4 ea.)	
D	221-781-2	Tool, 22 mm ratchet wrench	
Е	20-1418-1	Micro-round insert kit	
F	11-1564-2	Tool Holder, RH rotor for micro-round insert	
G	11-1563-2	Tool Holder, LH rotor for micro-round insert	
Η	175-484-2	Brush, 2"	
Т	221-743-2	Tool, 6 mm T-wrench	
J	221-637-2	Tool, 8 mm hex key	
Κ	216-145-2	Hook, double-ended	
L	221-753-2	Tool, 8 mm wrench	
Μ	11-1620-1	Stabilizer assembly	
		<i>Includes:</i> 16-1063-1-005 – Tube 34-183-2 – Knob 63-291-2 – Rod	
	46-475-2	Spacer washers (4 ea.) not pictured	
		Precision machined spacer washers are placed under flange adaptor when necessary, to clear studs with tall shoulders or hubs with exposed bolts.	





20-3613-1

Optional safety guard for ACE Lathes.* *Required in Quebec Canada.

Adaptor kits & accessories for Hunter on-car lathes

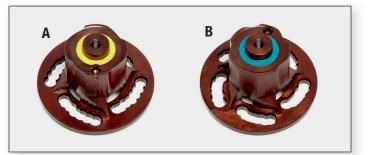


Pro adaptor kit - 20-3388-1

The optional Pro kit enables the servicing of most passenger cars and light trucks up to and including ½-ton ratings. Includes a complete line of light-duty truck and passenger car adaptors.

Kit includes:

Α	175-492-1	4-Lug flange adaptor
В	175-493-1	5-Lug flange adaptor
C	175-498-1	Flange adaptor 5x130 mm, 5x135 mm, 5x150 mm, 5x160 mm
D	175-499-1	Flange adaptor 3x4.50", 3x114.3 mm, 3x115 mm, 6x135 mm
E	175-502-1	Flange adaptor 4x5.50", 5x5.50", 6x5.50"
F	175-503-1	Flange adaptor 5x5.00", 6x5.00"
G	175-504-1	Flange adaptor 6x130 mm, 6x132 mm
Η	175-506-1	Flange adaptor 5x105 mm, 6x120mm



Passenger adaptor kit – 20-3301-1

Consists of two adaptors with coverage for a wide range of applications fitting most passenger car and some light truck 4x2 rotors.

Kit includes:

		4-Lug flange adaptor
В	175-493-1	5-Lug flange adaptor



Extended twin cutter tool assembly - 20-3092-1

This kit greatly expands the diameter and offset capacity of AutoComp Elite[®] lathes to service deep-offset rear rotors found on dually trucks. Also allows servicing of rear rotors with integral parking brakes commonly found in late model trucks.

✓ Maximum diameter: 16.25"
 ✓ Maximum thickness: 3.25"
 See Form 6133-T for application information.

Truck adaptor kits*



2500/3500 trucks 20-3461-1

175-495-1, 175-507-1, 175-509-1



Combo (Ford, GM, Ram) 20-3201-1 175-495-1, 175-496-1, 175-497-1

175-495-1, 175-496-1, 175-497-1 175-501-1, 175-505-1, 175-507-1 175-509-1, 175-510-1, 175-514-1



Ford 20-3202-1

175-495-1, 175-496-1, 175-501-1 175-509-1, 175-510-1, 175-514-1



GM 20-3203-1

175-505-1, 175-507-1, 175-509-1



Ram 20-3204-1 175-495-1, 175-500-1,

175-495-1, 175-500-1, 175-509-1, 175-510-1

Adaptor kits & accessories for Hunter on-car lathes

Passenger car & light truck adaptors



4-Lug flange adaptor 175-492-1

4x98 mm, 4x100 mm, 4x4.00", 4x4.25", 4x110 mm, 4x4.50", 4x114.3 mm, 4x120 mm

Fits most 4-lug vehicles.



5-Lug flange adaptor 175-493-1

5x100 mm, 5x4.25", 5x110 mm, 5x112 mm, 5x4.50", 5x114.3 mm, 5x115 mm, 5x120 mm, 5x4.75"

Fits most 5-lug vehicles.



Flange adaptor 175-502-1 4x5.50", 5x5.50", 6x5.50"

Acura, Cadillac, Chevrolet, Chrysler, Dodge, RAM, Ford, Geo, GMC, Honda, Hyundai, Infiniti, Isuzu, Jeep, Kia, Lexus, Mazda, Mitsubishi, Nissan, Plymouth, Suzuki, Toyota

Recommended for late model 4x4 with non-protruding hubs.



Flange adaptor 175-503-1 5x5.00". 6x5.00"

Buick, Cadillac, Chevrolet, Chrysler, Dodge, Ford, GMC, Isuzu, Jeep, Lincoln, Mercury, Oldsmobile, Pontiac, Saab, Volkswagen

Recommended for late model 4x4 with non-protruding hubs.



Flange adaptor 175-498-1

5x130 mm, 5x135 mm, 5x150 mm, 5x160 mm

Audi, Dodge, Ford, Freightliner, Lexus, Lincoln, Mercedes-Benz, Porsche, Toyota, Volkswagen



Flange adaptor 175-499-1

3x4.50", 3x114.3 mm, 3x115 mm, 6x135 mm

Buick, Cadillac, Dodge, SRT, Ford, Kia, Lincoln, Nissan, Pontiac, Saturn, Suzuki



Flange adaptor 175-500-1 4x5.50", 5x5.50", 6x5.50" Infiniti QX80

Recommended for early model 4x4 with protruding hubs.



Flange adaptor 175-501-1

6x6.50", 7x150 mm, 8x6.50", 8x170 mm

Ford F150 HD 7-Lug, F250.F350 LD 7-Lug

Recommended for late model 4x4 with non-protruding hubs.



Flange adaptor 175-494-1 5x6.50", 5x155 mm Bentley, Land Rover, Rolls Royce



Flange adaptor 175-495-1

7x150 mm, 8x6.50", 8x170 mm

Dodge/Ram 2500/3500, Ford F250/F350 E250/E350, Hummer H1



Flange adaptor 175-504-1

6x130 mm, 6x132 mm Buick, Chevrolet, Dodge, Ram, Freightliner, GMC, Saturn



Flange adaptor 175-506-1

5x105 mm, 6x120mm Buick, Cadillac, Chevrolet, GMC, Saab

Medium- and heavy-duty adaptors*



Flange adaptor 175-496-1 8x225 mm, 10x7.25", 10x225 mm *Chevrolet/GMC C3500 HD 4x2, Ford F450/F550*



Flange adaptor 175-505-1 5x8.00", 6x8.75" Chevrolet, GMC, Isuzu Box Trucks



Flange adaptor 175-508-1 6x8.75", 10x8.75"



Flange adaptor 175-510-1 8x225 mm, 10x225 mm



Flange adaptor 175-511-1 8x275 mm



Flange adaptor 175-512-1 8x285 mm, 10x11.25"



Flange adaptor 175-513-1 10x335 mm



Flange adaptor 175-514-1 8x200 mm, 10x7.25"



Flange adaptor 175-515-1 8x285 mm, 10x11.25"



Flange adaptor 175-509-1 8x6.50", 8x170 mm

Chevrolet, Dodge, Ram, Ford, GMC, Hummer, Jeep, Nissan, Medium Duty Trucks



Flange adaptor 175-497-1 6x205 mm Dodge, Ram, Freightliner




Flange adaptor 175-507-1 8x180 mm, 8x210 mm

Chevrolet, GMC HD Trucks and Dualies

BL Series Workbench lathe standard accessory package

Α	179-15-2	Shield - safety goggles
В	20-3639-1	Shield - plexiglass window assembly
C	76-377-2	Wrenchless self-aligning nut
D	221-639-3	Tool - insert pos rake 4 pack
Ε	175-484-2	Brush, 2 inch
F	126-47-2	Belt - micro v 26 inch
G	221-605-2	Tool - wrench 1 3/8 x 1 inch
Н	221-604-2	Tool - wrench 5/16 inch





BL33

(includes ACT / Digi-Cal 2.0 package, rotor capability, bench and dust collection hood) shown with optional adaptors

BL500 Workbench options

Lathe bench with backboard - 72-326-1

Includes chip tray, storage hooks and literature holder (if ordered separately).

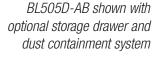
Optional bench drawer - 20-1236-1

Add additional storage space to your bench with an optional drawer. Easily bolts in place.

BL500 dust containment system* – 20-2122-1

- Designed to contain brake machining dust and metal particles that can potentially stain wet surfaces in the automotive shop environment
- Requires a conventional shop vacuum with 2.5" inlet hose; NOT supplied.


* 1-7/8" arbor kits not compatible with dust containment system



Lathe silencers for Hunter bench lathes

Hunter lathe silencers are ideal for damping out resonant vibration that can occur during the machining of drums and rotors.

Α	175-187-2	Silencer, truck drum
В	175-186-2	Silencer, drum band standard
C	175-188-2	Silencer, vented rotor band
D	175-276-1	Silencer, vented rotor, spring-type
Е	222-38-2	(Patented) Silencer, solid rotor, chain-type
		<i>Includes:</i> 222-39-2 – Rotor 7" O-ring 98-384-2 – Spring, 0.25" x 2.57" 98-385-2 – Spring, 0.25" x 3.75" 98-386-2 – Spring, 0.25" x 4.53" 98-387-2 – Spring, 0.25" x 6.44"
F	175-190-2	Silencer, rotor solid, large
G	175-189-2	Silencer, rotor solid, small
Η	20-1105-1	Silencer, rotor, anti-chatter kit for solid rotors
		Includes: 223-49-2 – Silencer, rotor 7" O-ring 223-50-2 – Silencer, rotor 8" O-ring 223-51-2 – Silencer, rotor 9" O-ring 58-134-2 – Silencer, rotor, solid, Magnetic bands (set of 3)
I	175-185-2	Silencer, clip-on disc and chip deflector



1


Adaptor kits & accessories for all Hunter bench lathes

Build a lathe package to match your service needs by selecting a required adaptor kit from the following. Adaptor kits may also be used to upgrade any existing lathe using a 1" arbor.

Elite Cone adaptor kit - 20-2615-1

Consists of hubbed and hubless adaptors covering a wide range of applications for most passenger cars, light-truck and larger light-trucks, including composites.

	1		
Α	20-2568-3	HunterPro [™] truck kit	
В	46-439-2	Spacer, 0.50"	
C	46-440-2	Spacer, 1.00"	
D	46-513-2	Spacer, 4.00"	
Ε	98-345-2	Spring	
F	20-1661-3	HunterPro [™] automotive kit	
G	175-276-1	Silencer, vented rotor, spring-type	
Η	175-186-2	Silencer, drum band	
Ι	175-236-1	Adaptor, drum, deep 1-ton (3.75" friction surface and wider)	
J	222-38-2	Silencer, solid rotor, chain-type	
Κ	175-308-2	Dual taper adaptor, 1.10" – 1.60"	
L	175-309-2	Dual taper adaptor, 1.20" – 1.70"	
Μ	175-310-2	Dual taper adaptor, 1.60" – 2.10"	
Ν	175-311-2	Dual taper adaptor, 1.90" – 2.50"	
0	175-312-2	Dual taper adaptor, 2.30" – 2.90"	
Ρ	175-313-2	Dual taper adaptor, 2.70" – 3.20"	
Q	175-314-2	Dual taper adaptor, 3.10" – 3.60"	
R	51-2185-2	F150 bearing support	
S	20-1424-1	Adaptor, rotor, '92 – current 3/4- to 1-ton GM 4WD; '94 – current 3/4- to 1-ton Dodge 2WD and 4WD (includes [192-116-2] Small Cone, 1.31" – 1.75")	
Т	175-185-2	Silencer, clip-on disc and chip deflector	
U	175-339-2	(not shown) Tool holder, drum, medium duty truck parking brk.	



Dual QuickChuck[™] adaptor kit – 20-2614-1

Consists of hubbed and hubless adaptors and three-jaw chuck mounting system. Covers a wide range of applications for most rotors, drums and flywheels for passenger cars, light trucks and larger light trucks.

Kit includes:

Α	175-192-2	Cup, extra large, 7.25"
В	175-231-2	Cup, 5.75"
C	175-233-2	Cup, 4.50"
D	192-111-2	Cone, 1.44" – 2.75"
Ε	98-345-2	Spring
F	51-2529-2	Plate, dual-sided truck
G	175-423-2	Dual QuickChuck kit
Η	51-2185-2	F150 bearing support
Т	46-439-2	Spacer, 0.50"
J	46-440-2	Spacer, 1.00"
Κ	46-513-2	Spacer, 4.00"
L	175-236-1	Adaptor, drum, deep 1-ton (3.75" friction surface & wider)
Μ	175-185-2	Silencer, clip-on disc
Ν	175-186-2	Silencer, drum band
0	222-38-2	Silencer, solid rotor, chain-type




Ρ	175-276-1	Silencer, vented rotor, spring-type and Chip Deflector
Q	175-308-2	Dual taper adaptor, 1.10" – 1.60"
R	175-309-2	Dual taper adaptor, 1.20" – 1.70"
S	175-310-2	Dual taper adaptor, 1.60" – 2.10"
Т	175-311-2	Dual taper adaptor, 1.90" – 2.50"
U	175-312-2	Dual taper adaptor, 2.30" – 2.90"
V	175-313-2	Dual taper adaptor, 2.70" – 3.20"
W	175-314-2	Dual taper adaptor, 3.10" - 3.60"

Basic adaptor kit - 20-1665-1

Consists of hubbed and hubless adaptors covering a wide range of applications fitting most passenger car rotors, drums and flywheels, including composites.

)-1661-3	HunterPro [™] automotive kit
75-186-2	Silencer, drum band
22-38-2	Silencer, solid rotor, chain-type
75-185-2	Silencer, clip-on disc and chip deflector
75-276-1	Silencer, vented rotor, spring-type
6-439-2	Spacer, 0.50"
6-440-2	Spacer, 1.00"
6-513-2	Spacer, 4.00"
75-308-2	Dual taper adaptor, 1.10" – 1.60"
75-309-2	Dual taper adaptor, 1.20" – 1.70"
75-310-2	Dual taper adaptor, 1.60" – 2.10"
75-311-2	Dual taper adaptor, 1.90" – 2.50"
75-312-2	Dual taper adaptor, 2.30" – 2.90"
8-345-2	Spring
	75-186-2 22-38-2 75-185-2 75-276-1 6-439-2 6-440-2 6-513-2 75-308-2 75-308-2 75-309-2 75-310-2 75-311-2 75-312-2



Adaptor kits & accessories for Hunter bench lathes

HunterPro F-150 adaptor – 20-2109-3

Addresses the 2004 and up Ford F-150 two-wheel-drive 6- and 7-lug front rotors with internal bearings, which are extremely difficult to setup and machine accurately with traditional brake lathe adaptors.

Kit includes:

Α	51-2184-2	Ford F-150 flange plate
В	51-2185-2	F150 bearing support

PATENTED HunterPro rotor adaptor – 20-1664-3

For hubless cast/composite auto and light truck rotors. Covers 90% of rotors in service today. Designed as an entry level or second adaptor set used in busy shops. Fits rotors with hub bore 1.85" - 3.75".

- Provides accurate mounting of cast and composite hubless rotors
- ✓ Fast setup ideal for high-volume shops

Kit includes:


Α	184-62-2	Captured cone and flange spacer
В	184-63-2	Flange spacer


Dual QuickChuck[™] adaptor – 175-423-2


The dual-sided, three-jaw chuck adaptor for hubless drums and rotors with center holes from 2.13" to 5.75" can obsolete all other adaptors for use with hubless drums. It offers the advantage of unparalleled centering ability combined with speed of setup. Recommended for use with Dual-Sided Truck Plate [**51-2529-2**].

Kit also includes:

Α	175-428-2	Jaws set, small size, 2.13" - 3.75" (shown installed in Three-Jaw Chuck - Side 1)
В	175-429-2	Jaws set, large size, 3.75" - 5.75" (shown installed in Three-Jaw Chuck - Side 2)
C	221-590-2	Tool, T-wrench, three-jaw chuck







Truck jaw kit – 20-1274-2

Truck jaws for **20-1273-1** for use in mounting hubless drums and rotors with center holes from 3.63" to 5.75". Only for use with QuickChuck adaptor [**175-198-2**].

Must be ordered as a numbered set.





Self-centering spacer 46-432-2

Compensates for over-tightening arbor nut and some mounting errors encountered during setups.



Taper adaptor – 97-431-2 Required to mount flywheel kit [**20-1407-1**] and pilotless drum kit [**175-255-1**]. Order **97-405-2** for BL500 models only.




Deep 1-ton drum adaptor 175-236-1

Required when turning drums in which the friction surface is wider than 3.75".



Bushings reducer kit 20-1333-1

Required when using 1-7/8" adaptors on 1" arbors. Set of three [**113-213-2**] adaptors.



Flywheel adaptor kit – 20-1407-1

Mounts flywheels with a pilot hole smaller than 1".

Requires 97-431-2 for BL505 or 97-405-2 for BL500 models only.

Includes:

A	175-247-2	Flywheel cone
В	175-253-2	Flywheel base



Extra-small cup 175-249-2 Cup, 3.50"



Extra-small cone 192-116-2 Cone, 1.31" to 1.75"



1" arbor x 9.3"
97-422-2 For the BL505/501 Series Lathes (pictured)
97-394-2 For use with BL500 model only

Arbor kits & accessories for Hunter bench lathes

1" arbor kits


PATENTED

HunterPro automotive kit - 20-1661-3

The ultimate in setup rigidity, this set covers most automotive rotors and drums in service today including most odd configured rotors. Fits most hubless cast/composite automotive rotors, drums and flywheels.

Kit includes:

Α	192-134-2	Cone, automotive centering, 1.84" - 2.20"
В	192-135-2	Cone, automotive centering, 2.12" - 2.47"
C	192-136-2	Cone, automotive centering, 2.37" – 2.75"
D	192-137-2	Cone, automotive centering, 2.65" - 3.00"
Ε	192-138-2	Cone, automotive centering, 2.92" - 3.30"
F	192-133-2	Cone, reversible centering, 2.00" – 3.98"
G	51-1892-2	Flange plate, 4.80"
Н	51-1893-2	Flange plate, automotive composite, 5.43"
I	98-383-2	Flange spring, 1.92" x 1.00"





PATENTED

HunterPro truck kit – 20-2568-3

This set covers light trucks up to and including 1-ton and super-duty trucks. Fits most hubless cast/composite light truck rotors, drums and flywheels.

Α	98-383-2	Flange spring, 1.92" x 1.00"
В	192-139-2	Cone, It. truck centering, 3.20" – 3.57"
C	192-140-2	Cone, It. truck centering, 3.47" – 3.85"
D	192-141-2	Cone, It. truck centering, 3.75" – 4.12"
Ε	192-142-2	Cone, It. truck centering, 4.03" – 4.40"
F	192-143-2	Cone, It. truck centering, 4.30" - 4.67"
G	192-144-2	Cone, It. truck centering, 4.57" – 4.95"
Η	192-145-2	Cone, It. truck centering, 4.85" - 5.22"
Т	192-146-2	Cone, It. truck centering, 5.12" - 5.50"
J	192-166-2	Cone, It. truck centering, 5.40" – 5.75"
Κ	51-1896-2	Flange plate, large It. truck, 6.50"
L	51-2529-2	Plate, dual-side truck, 7.25"





Extra-large cup and cone kit – 20-1378-1

For 1" arbors.

Α	192-118-2	Cone, 3.88" - 4.44"
В	192-119-2	Cone, 4.13" - 4.97"
C	192-120-2	Cone, 4.83" - 5.50"
D	175-192-2	Cup, extra large, 7.25"
Е	175-251-2	Cup, extra large, 6.25"



Hubbed 2WD/4WD rotor adaptor – 20-1424-1 '92-current 3/4- to 1-ton GM 4WD, '94-current 3/4- to 1-ton Dodge 2WD and 4WD; includes Small Cone, **192-116-2** (not shown).

Arbor kits & accessories for Hunter bench lathes


1-7/8" arbor kits*

Hubbed heavy-duty truck adaptor set - 20-1396-2

For mounting heavy-duty hubbed rotors and drums with center holes from 2.16" to 6.00". Cones can also be used for hubless rotors and drums with clamp cups [**175-220-2**], [**175-219-2**] and spring [**98-344-2**]. [**20-1490-1** or **20-1271-1**] 1-7/8" Arbor Kit required.

Kit includes:

Α	192-100-2	Cone, 2.16" – 3.37"
В	192-121-2	Cone, 2.25" – 3.62"
C	192-122-2	Cone, 3.60" – 4.50" (2 ea.)
D	192-123-2	Cone, 3.50" – 4.87" (2 ea.)
Е	192-124-2	Cone, 4.62" - 6.00" (2 ea.)




Hubless medium-duty truck adaptor set 20-1397-2

Use for mounting hubless medium-duty items with center holes from 3.83" to 5.00". [**20-1490-1** or **20-1271-1**] 1-7/8" arbor kit required.

Kit includes:

Α	192-125-2	Cone, 3.82" - 4.42"
В	192-126-2	Cone, 4.35" – 5.00"
C	175-220-2	Clamp cup, 6.25" (set of 2)
D	98-344-2	Spring



1-7/8" arbor kit* - 20-1490-1

1-7/8" HD arbor kit for the BL505/501.

Kit includes:

- **A 97-420-2** Arbor, 1-7/8" x 17"
- **B 221-584-2** Tool, spanner wrench
- **C 76-342-2** Nut, 1-7/8" arbor
- **D** 46-448-2 Spacer, 2"
- **E 46-449-2** Spacer, 3" (2 required)



1-7/8" arbor kit - 20-1271-1 (not shown)

Same as **20-1490-1**, except the arbor [**97-404-2**] has a smaller taper for the BL500 model.

Hubless heavy-duty truck adaptor set - 20-1398-2

For mounting hubless heavy-duty components with center holes from 4.88" to 8.25". [**20-1490-1** or **20-1271-1**] 1-7/8" arbor kit required. *Kit includes:*

Α	192-105-2	Cone, 4.88" - 5.50"
В	192-106-2	Cone, 5.44" – 6.03"
C	192-107-2	Cone, 5.97" – 6.50"
D	192-127-2	Cone, 6.50" - 7.44"
Ε	192-109-2	Cone, 7.00" – 7.64"
F	192-110-2	Cone, 7.58" – 8.17"
G	175-354-2	Clamp cup, 7.25" (2 ea.)
Η	175-219-2	Clamp cup, 9.25" (2 ea.)
I	98-344-2	Spring



11/16" arbor kits

11/16" arbor kit - 20-1489-1


11/16" arbor kit for mounting splined, hubbed rotors without having to remove the sealed bearings (BL505).

Kit includes:

- **A 192-115-2** Cone, 0.70" to 1.70"
- **B 46-446-2** Spacer, .75" (2 ea.)
- **C 46-447-2** Spacer, 1.50"
- **D** 76-341-2 Nut, arbor 11/16"
- **E 97-432-2** Arbor, 11/16" 7.13"

11/16" arbor kit – 20-1272-1 (not shown)

Same as 20-1489-1 except the arbor [97-400-2] has a smaller taper for the BL500 model.




Inserts & tool holders

Inserts, insert holders and tool holders are interchangeable and used for machining rotors and drum applications.

A B	221-603-2 221-643-3	Tool holder, drum, negative rake Tool holder, drum, positive rake
		(Standard with any BL500 series lathe)
C	221-581-2	Tool holder, rotor, LH, negative rake
D	221-641-3	Tool holder, rotor, LH, positive rake (Standard with any BL500 series lathe)
E	221-582-2	Tool holder, rotor, RH, negative rake
F	221-642-3	Tool holder, rotor, RH, positive rake (Standard with any BL500 series lathe)
G	175-339-2	Tool holder, drum, medium duty truck parking brake (For BL500 series lathes)
Η	221-580-2	Inserts, negative rake (0.030" radius tip), 4-pack
	221-639-3	Inserts, positive rake (0.015" radius tip), 4-pack, Standard (not shown)
I	221-617-2	Inserts, negative rake (0.030" radius tip), 24-pack
	221-640-3	Inserts, positive rake(0.015" radius tip), 24-pack (not shown)
J	221-538-3	Inserts, positive rake (0.030" radius tip) 6-pack
Κ	20-1418-1	Micro-round insert kit
	221-626-3	Inserts, micro-round, 10-pack
	221-628-2	Insert tool, torx #7, micro-round insert
	75-556-2	Insert screws, torx #7, flat head socket cap screw
L	11-1563-2	Tool holder, LH rotor micro-round insert
Μ	11-1564-2	Tool Holder, RH rotor micro-round insert
Ν	20-1991-1	3-sided insert & tool holder kit
	221-676-2	<i>(Not shown)</i> Tool holder, LH rotor, .060" radius
	221-677-2	(<i>Not shown</i>) Tool holder, RH rotor, .060" radius
	221-678-3	<i>(Not shown)</i> Inserts, positive rake, .060" radius (6 screws and 6 inserts)















Because of continuing technological advancements, specifications, models and options are subject to change without notice.

BullsEye, HammerHead, Dataset, Road Force and Road Force Touch are registered trademarks of Hunter Engineering Company.

0220AB