NETGEAR®

ProSAFE® Next-Gen Edge Managed Switches

Unmatched Gigabit performance and 10GBase-T scalability for virtualized servers, storage and sensitive audio/video deployments







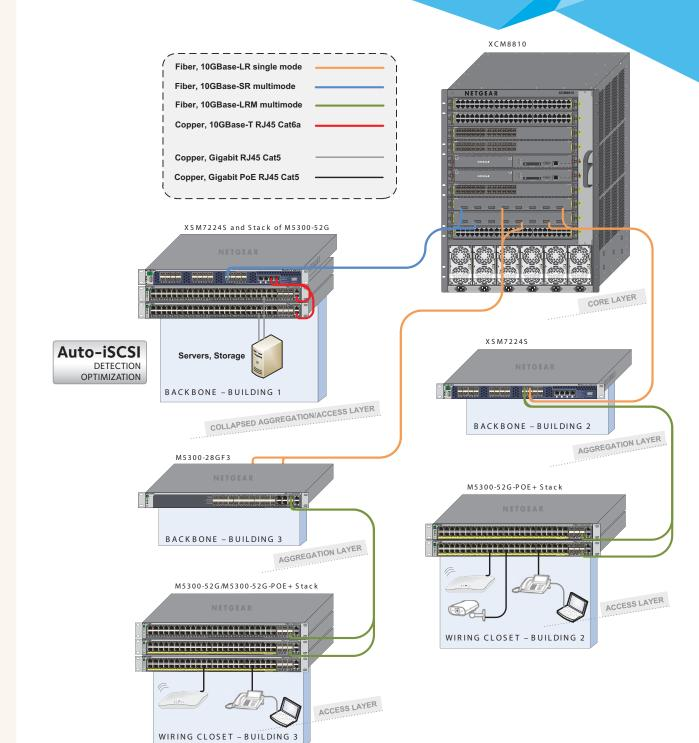
WARRANT

M5300 series

The NETGEAR® Next-Gen Edge M5300 series consists of seven fully managed stackable Gigabit Ethernet switches, with embedded 10 Gigabit Ethernet uplink connectivity. There are 24-port and 48-port models including Gigabit copper versions, powerful PoE+ versions with up to 1,520 watts and even a Fiber aggregation solution. They are ideal for all organizations considering reliable, affordable and simple 10 Gigabit Ethernet backbone architectures. As a proficient component of converged voice, video and data networking solutions, NETGEAR M5300 series delivers a resilient access layer in server rooms for virtualization, campus LAN environments and commercial buildings. Virtual Chassis stacking technology—including meshed stacking—scales both the entire network's performance and its redundancy.

Why 10 Gigabit Ethernet for edge distribution of mid-sized networks?

- Mid-sized organizations, hospitals and schools have the same bandwidth needs as large enterprises
- With the wide adoption of virtualization, audio-video-data convergence, and rapid growth of bandwidth intensive applications, there is a continued demand for faster network connectivity
- The widespread deployment of Gigabit to the desktop is becoming a bottleneck for any network access layer
- 10 Gigabit Ethernet represents the solution to many of the scaling challenges presented by the edge of today's networks



Get started today with NETGEAR M5300 series

NETGEAR 10 Gigabit Aggregation managed switches and NETGEAR Next-Gen Edge M5300 series managed switches are ideal for all organizations considering reliable, affordable and simple 10 Gigabit Ethernet backbone architectures. The move toward deploying 10GbE closer to the network's edge makes sense given the current requirements of modern networks. Such high-performance connections are necessary to enable the following business-critical applications:

- Desktop and workstations data workload aggregation
 - Bandwidth requirements among desktop users within organizations is increasing exponentially as workloads and associated applications require greater, more intense processing power
 - For example, PC backup programs that run continuously and automatically in the background place a such heavy strain on the network that, without 10 Gigabit Ethernet, can slow overall network performance
- IP voice and video applications
 - Bandwidth-rich IP voice and video applications stand to improve productivity and reduce costs
 - Executives can use teleconferencing, for example, to build stronger relationships with geographically dispersed teams, speed up decision-making and reduce travel time
 - Yet such media-rich applications can generate many megabytes of data in a very short amount of time, resulting in significant network bandwidth consumption

- Vertical Industry-specific applications
 - Many vertical industry-specific applications are extremely bandwidth-intensive and require higher-speed connectivity
 - For example, digital imaging applications used by the healthcare industry to enable procedures such as CAT scans and MRIs, or CAD and CAM programs used in the manufacturing industry, require more robust, powerful and real-time performance only possible over 10 Gigabit Ethernet connections
 - Deploying 10 Gigabit Ethernet at the aggregation layer will increase network
 performance and reliability; mid-sized businesses should look for a high-capacity,
 scalable architecture that can support continued growth and increasing bandwidth
 requirements over time
- In modern networks, key applications for 10 Gigabit Ethernet are:
 - -Low-cost aggregation of uplinks from Gigabit edge switches
 - Edge switch stacking for easier management and resiliency
 - -Low-latency interconnect switching for servers and network storage
 - Used as a foundation for virtualized applications in the server room

M5300 series intelligent switching solutions a Must

Successful 10 Gigabit Ethernet deployments require intelligent switching solutions with advanced features such as integrated security, high availability, delivery optimization, enhanced manageability, and support for new applications. Such solutions are most beneficial if they enable organizations to leverage their existing investments in network infrastructure. Key requirements include:

- · High performance backbone links
 - In desktop switching environments, wire-speed performance with full QoS control for all 10/100/1000 interfaces is critical
 - Switches that provide flexibility through the use of 10 Gigabit Ethernet Combo ports simplify integration with existing copper or fiber cabling
- High level of redundancy
 - Distributed link aggregation, redundant links and sub-second failover capabilities are essential to minimize downtime
 - They largely increase network reliability and availability

- · Stacking capability for network growth and reduced management
 - When switches function as a single stack, they are much easier to monitor and manage
 - Stacking also adds network resiliency and allows for easier network scaling

10 Gigabit Virtual Chassis hardware stacking technology and 10 Gigabit distributed link aggregation present an opportunity to scale both the entire network's performance and redundancy. M5300 series edge switches and servers benefit from greater bandwidth capacity with traditional active–active teaming (LACP–link aggregation control protocol) and load balancing. Stackable M5300 series switches allow for redundancy, distributing these multiple connections across the stack. The stack acts as a single logical switch and it's transparent for the server or the aggregation switch. Virtual Chassis stacking allows IT administrators to easily add more ports to their switch fabric, simplifying management and adding network resiliency.

True, Virtual Chassis Stacking

NETGEAR Virtual Chassis stacking technology provides resilient network architecture: up to 8 independent switches are consolidated around a single management IP address, which simplifies network operations. Up to 384 Gigabit ports and 16 available 10 Gigabit uplinks per virtual chassis for unparallel density at this price point.

Each 5300 series joins the Virtual Chassis architecture with a 48 Gbps switching stack interconnect: when 8 members in the stack, overall stacking "backplane" performance is 384 Gbps full duplex.

Within the stack, a switch is elected as the "Master": the master is responsible for the control plane and forwarding/routing tables for the stack members. As for a Chassis switch, the control plane and the management plane are unified but each switch performs its local, line-rate switching and routing.


Automatic Unit Replacement guarantees stack members' smooth replacement without manual reconfiguration. Stack master redundancy is also automatic with sub-second failover. As for a Chassis switch, VLAN tagging, port mirroring and link aggregation are available from every port to every port across the stack.



Virtual Chassis Stacking Technology

Full Mesh Topology

- In full mesh toplogy (4 ports 10GbE used per switch), each 5300 can join the Virtual Chassis architecture with a switching stack interconnect of up to 88 Gbps
 - Overall stacking "backplane" performance can scale up to 704 Gpbs



Virtual Chassis Stacking Technology

The stack acts as a single switch in the network

- One CLI and one web interface managing the virtual chassis
- The other switches in the network also "see" the stack as a virtual chassis
 - The virtual chassis has only one configuration file, and VLANs/LAGs/ Port mirroring are available across the member units as for "blades", similar to a typical modular chassis switch

NETGEAR Virtual Chassis stacking technology is flexible


- M5300 series switches intelligently join the Virtual Chassis architecture with a 48Gbps switching stack interconnect, when using local AX742 stacking kits for dual ring topology
- 10 Gigabit copper (10GBase-T) and 10 Gigabit fiber (SFP+) are also available for distant M5300 series units local and distant switches can join the same stack

NETGEAR Virtual Chassis stacking technology delivers a bi-directional, highly resilient topology

- · Higher throughput capacity with lower latency and jitter for VoIP and Multicast traffic
- Each switch in the stack understands the shortest path to forward traffic, bidirectionally both up and down
- Dual ring architecture (or better) ensures that if a switch fails within the stack, all others switches can still communicate with one another
- Automatic Unit Replacement (AUR) guarantees stack member's replacement without even a stack reboot or manual configuration
- Stack master redundancy is also automatic: with sub-second failover, the secondary master will take over and become the new master without any significant network interruption for the clients

Virtual Chassis functionality

- Within the stack, a switch is elected as the "Master": the master is responsible for the control plane and forwarding/routing tables for the stack members
- Simultaneously, another switch is selected as the "Secondary Master" for sub-second failover in the unlikely event the "Master" fails



- "Master" and "Secondary Master" unit can be manually selected within the stack, although the process is completely automatic by default for convenience
- As for a Chassis switch, the data plane, the control plane and the management plane are unified but each switch performs its local, line-rate switching and routing
- As for a Chassis switch, VLAN tagging, port mirroring and link aggregation are available from every port to every port across the stack

Distributed Link Aggregation

- Distributed trunking across the stack allows redundant uplinks without creating loops
 - LACP automatic load-balancing and port failover ensure greater bandwidth network layers and maximize redundancy without spanning tree
- Active-active connections radically improve performance for servers at the same time
- NETGEAR true Virtual Chassis Stacking technology delivers resiliency, simplicity and better performance throughout the entire network

M5300 Series Features

NETGEAR Next-Gen Edge M5300 series key features:

- 24 and 48 Gigabit models, 24 and 48 Gigabit PoE+ models up to full-power capacity, and one 24 Gigabit SFP fiber model
- Layer 2+ models with Layer 3 license upgrades available, or built-in Layer 3 models for the exact fit per application and best investment protection
- IPv4 routing in Layer 2+ package (static routing) and IPv4/IPv6 routing in Layer 3 package (dynamic routing)
- Enterprise-class L2/L3 tables with 32K MAC, 6K ARP/NDP, 4K VLANs, 12K route table size
- 4 or 24 uplink fiber (SFP) ports for Fast Ethernet or Gigabit optics
- 2 built-in uplink 10 Gigabit combo ports with either 10Gbase-T copper RJ45, or SFP+ fiber
- 2 additional uplink or stacking 10 Gigabit I/O bays for a large variety of modules and various 10 Gigabit installations
- Uplink capacity per switch is 4-port 10 Gigabit total, mixing 10GBase-T (RJ45), 10GBase-X (SFP+), 10GBase-CX4 (802.3ak) and 48 Gbps stacking ports

NETGEAR Next-Gen Edge M5300 series power and PoE+ features:

- 380W PoE+ budget built-in per switch and full PoE+ power budget capacity with external EPS
- Example: 96-port PoE+ in a 3 rack unit (RU) form factor and 30W power on all ports (2,880W budget) using two units M5300-52G-POE+ and one RPS4000
- Redundant power supply functionality with one hot-swap modular power supply
 - Optional single swith RPS option (RPS5412, one-to-one protection)
 - Optional four-switch RPS option (RPS4000, providing power backup up to four switches concurrently as for one-to-one mode)
 - Optional four-switch EPS option (RPS4000 in External Power Supply mode for PoE+ application of up to 2,880W PoE+ budget)

NETGEAR Next-Gen Edge M5300 series software features:

- Automatic multi-vendor Voice over IP prioritization based on SIP, H323 and SCCP protocol detection
- Voice VLAN and LLDP-MED for automatic IP phones QoS and VLAN configuration
- · Multi-hop RP multicast PIM routing advanced implementation for resilient video deployments
- Advanced classifier-based hardware implementation for L2 (MAC), L3 (IP) and L4 (UDP/TCP transport ports) security and prioritization
- Innovative multi-vendor Auto-iSCSI capabilities for easier virtualization optimization

NETGEAR Next-Gen Edge M5300 series management features:

- DHCP/BootP innovative auto-installation including firmware and configuration file upload automation
- Industry standard SNMP, RMON, MIB, LLDP, AAA and sFlow implementation
- Selectable serial RS232 DB9 and Mini-USB port for management console
- Standard USB port for local storage, logs, configuration or image files
- · Dual firmware image and configuration file for updates with minimum service interruption
- · Industry standard command line interface (CLI) for IT admins used to other vendors commands
- · Fully functional Web console (GUI) for IT admins who prefer an easy to use graphical interface
- Single-pane-of-glass NMS300 management platform with mass-configuration support

NETGEAR Next-Gen Edge M5300 series warranty and support:

- NETGEAR ProSafe Lifetime Hardware Warranty[†]
- Included ProSupport Lifetime 24x7 Advanced Technical Support*
- Included 3-Year Next Business Day Onsite Hardware Replacement**





Hardware at a Glance

		REAR									
Model name	10/100/1000 Base-T RJ45 ports	100/1000X Fiber SFP ports	100/1000/ 10GBase-T RJ45 ports	1000/ 10GBase-X Fiber SFP+ ports	Additional 10 Gigabit I/O bays	Modular PSU (hot-swap when RPS)	RPS connector	PoE budget	Management console	Storage (image, config, log files)	Model number
M5300-28G	24	4 (shared)	2 built-in	2 (shared) built-in	2 modules	1 (APS135W)	1 (RPS)	-	1 x RS232 DB9, 1 x Mini-USB (selectable)	1 x USB	GSM7228S v1h1
M5300-52G	48	4 (shared)				1 (APS135W)	1 (RPS)	-			GSM7252S v1h1
M5300-28G-POE+	24 PoE+ 380W	4 (shared)				1 (APS525W)	1 (RPS or EPS)	Up to 720W (EPS)			GSM7228PS v1h2
M5300-52G-POE+	48 PoE+ 380W	4 (shared)				1 (APS525W)	1 (RPS or EPS)	Up to 1,440W (EPS)			GSM7252PS v1h2
M5300-28GF3	4 (shared)	24				1 (APS135W)	1 (RPS)	-			GSM7328FS v2h1
M5300-28G3	24	4 (shared)				1 (APS135W)	1 (RPS)	-			GSM7328S v2h2
M5300-52G3	48	4 (shared)				1 (APS135W)	1 (RPS)	-			GSM7352S v2h2



M5300-28G is a "24 + 4x10GbE" version, Layer 2+ (Upgradeable to Layer 3)



M5300-52G is a "48 + 4x10GbE" version, Layer 2+ (Upgradeable to Layer 3)



M5300-28G-POE+ is a "24 + 4x10GbE" version, Layer 2+ (Upgradeable to Layer 3). All ports PoE+.



M5300-48G-PoE+ is a "48 + 4x10GbE" version, Layer 2+ (Upgradeable to Layer 3). All ports PoE+.



- $\cdot\,$ M5300 series rear view with two I/O bays; RPS connector
- Management ports (DB9, mini-USB); storage port (USB)
- Each M5300 series ships with its installed modular PSU
- Spare PSU units are available for hot swap HA with RPS
- External Power Supply (EPS) available for PoE+ versions



M5300-28GF3 is a "24 fiber + 4x10GbE" version, Layer 3



M5300-28G3 is a "24 + 4x10GbE" version, Layer 3



M5300-52G3 is a "48 + 4x10GbE" version, Layer 3

Software at a Glance

	LAYER 2+ PACKAGE						LAYER 3 PACKAGE				
Model name	IPv4/IPv6 ACL and QoS	IPv4/ IPv6 Mul- ticast filtering	Auto- VoIP Auto- iSCSI	VLANs	Conver- gence	IPv4 Static Routing	IPv6 Static Routing	IPv4 Dynamic Routing	IPv6 Dynamic Routing	IPv4/IPv6 Multicast Routing	Model number
M5300-28G							GSM7228S v1h1				
M5300-52G							GSM7252S v1h1				
M5300-28G-POE+	L2, L3, L4,	IGMP amd MLD	amd MLD Voice, MAC, Snooping, Ves Subnet,	Static, Dynamic, Voice, MAC,	LLDP-MED, RADIUS,	Yes (Port- based, Subnet,		GSM7228PS v1h2			
M5300-52G-POE+	ingress, egress,			Subnet, Protocol-based,				GSM7252PS v1h2			
M5300-28GF3	1 Kbps mode, MVR		QoQ, PoE timer Private VLANs	oE timer VLANs, Loopback)	V.	DID OCDE VIDOD	OCDE 2	Challere	GSM7328FS v2h1		
M5300-28G3						Yes (Port-based,		Configured 6to4	Static routes, PIM-SM,	GSM7328S v2h2	
M5300-52G3							Subnet, VLANs)	Multinetting	Automatic 6to4	PIM-DM	GSM7352S v2h2

Performance at a Glance

		TABLE SIZE									
Model name	Packet buffer	CPU	ACLs	MAC ARP/NDP VLANs DHCP server	Number of Routes (IPv4/IPv6)	RIP/OSPF application route scaling	Static Routes	Multicast IGMP Group membership	IP Multicast Forwarding Entries	sFlow	Model number
M5300-28G	16 Mb	800Mhz	100 ACLs	32K MAC 6K ARP/NDP VLANs: 4K DHCP: 16 pools 1,024 max leases	L3 route table size: 12,256		512	512 IPv4 2K IPv4 512 2K IPv6 IPv6	1K IPv4 or 512 IPv4 256 IPv6	32 samplers 52 pollers 8 receivers	GSM7228S v1h1
M5300-52G	32 Mb										GSM7252S v1h1
M5300-28G-POE+	16 Mb										GSM7228PS v1h2
M5300-52G-POE+	32 Mb	512M RAM	16,384 rules			RIP: 512 OSPF: 12,256					GSM7252PS v1h2
M5300-28GF3	16 Mb	128M Flash	sh ingress, egress								GSM7328FS v2h1
M5300-28G3	16 Mb										GSM7328S v2h2
M5300-52G3	32 Mb										GSM7352S v2h2

RPS4000 RPS/EPS unit for up to 4 concurrent switches

Ordering information

- Americas, Europe: RPS4000-100NES
- · Asia Pacific: RPS4000-100AJS
- Warranty: 5 years







- RPS mode: provide power backup for up to four switches concurrently
 - With same level of protection as with four dedicated, "one-to-one" RPS units
- EPS mode: provide supplemental PoE power up to four switches concurrently
 - Up to 2,880W shared PoE+ budget
 - When in EPS mode, RPS4000 supersedes each switch main PSU
 - Switch main PSU system power reverts to redundant power supply (RPS) function

Front view

- RPS4000 is 1RU unit with four (4) empty slots
- Power modules (APS1000W) are sold separately
- APS1000W requirement depends on RPS, EPS, PoE application

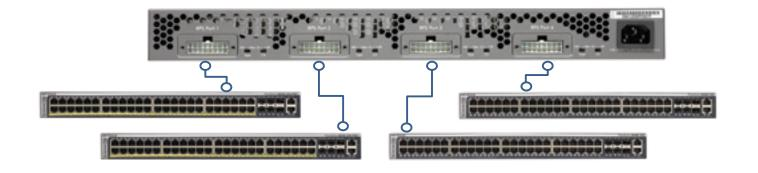
Rear view

- Four (4) embedded RPS connectors
- Switch selectors for RPS/EPS power modes
- · Switch selectors for power modules two-by-two bridging

Included:

- Four (4) RPS cables 60cm each (~2 ft)
- Rack mount kit
- Power cord

Number of APS1000W	1 POWER MODULE	2 POWER MODULES	3 POWER MODULES	4 POWER MODULES	
RPS mode (Redundant Power Supply)	Up to 4 switches (non-PoE versions)	2 switches (PoE versions)	3 switches (PoE versions)	4 switches (PoE versions)	
	M5300-28G or M5300-52G	M5300-28G-P0E+	M5300-28G-P0E+	M5300-28G-P0E+	
	or M5300-28GF3	or M5300-52G-P0E+	or M5300-52G-P0E+	or M5300-52G-P0E+	
	or M5300-28GF3	Complete protection	Complete protection	Complete protection	
	or M5300-28G3	12V system power	12V system power	12V system power	
	or M5300-52G3	and -56V PoE power	and -56V PoE power	and -56V PoE power	
	Complete protection 12V system power	and soviet power	and -50V FoE power	and -50V FoE power	
	Or: Up to 4 switches (PoE versions) but only for 12V system power, not PoE				
	M5300-28G-PoE+ or M5300-52G-POE+				
EPS mode (External Power Supply)	720W PoE budget available (total) for up to 2 switches (PoE versions)	1,440W PoE budget available (total) for up to 2 switches (PoE versions)	2,160W PoE budget available (total) for up to 4 switches (PoE versions)	2,880W PoE budget available (total) for up to 4 switches (PoE versions)	
	M5300-28G-PoE+	M5300-28G-PoE+	M5300-28G-PoE+	M5300-28G-PoE+	
	or M5300-52G-POE+	or M5300-52G-POE+	or M5300-52G-POE+	or M5300-52G-POE+	
Example for PoE applications:	One M5300-52G-PoE+	Two M5300–52G–PoE+	Three M5300-52G-PoE+	Four M5300-52G-PoE+	
	providing 720W	providing 720W each	providing 720W each	providing 720W each	
(802.3af full power)	48 ports full power	96 ports full power	144 ports full power	192 ports full power	
	802.3af PoE	802.3af PoE	802.3af PoE	802.3af PoE	
Example for PoE+ applications:	One M5300-28G-PoE+	One M5300-52G-PoE+	One M5300-28G-PoE+	Two M5300-52G-PoE+	
	(24 ports) providing 720W	(48 ports) providing 1,440W	providing 720W	providing 1,440W each	
(802.3at full power)	24 ports full power	48 ports full power	One M5300-52G-PoE+	96 ports full power	
	802.3at PoE+	802.3at PoE+	providing 1,440W	802.3at PoE+	
			72 ports full power 802.3at PoE+		



APS1000W Power Module for RPS4000

Ordering information

- Americas, Europe: APS1000W-100NES
- · Asia Pacific: APS1000W-100AJS
- · Warranty: 5 years



Capacity:

- 110V-240V AC power input
- Up to 960W DC 12V output power for up to 4 switches (RPS)
- Up to 720W DC -56V PoE budget output power for up to 2 PoE switches (EPS)



Inserting one APS1000Win RPS4000 power slot #1 (front view)

RPS4000 equipped with 4 APS1000W power modules (front view)

RPS5412 RPS unit for 1 switch by Optimal Power®

Ordering information

Americas: RPS5412-100NASEurope: RPS5412-100EUS

Asia Pacific: RPS5412-100AJS

• Warranty: 3 years



- Optimal Power® RPS unit certified by NETGEAR for M4100 series
- Includes the RPS cable for the switch RPS connector
- Provides seemless "one-to-one" redundant power to the Switch
- 56V DC power limited to 308W (maximum PoE budget)

Modular PSUs for M5300 series

APS135W Modular Power Supply

Ordering information

- · Worldwide: APS135W-10000S
- · Warranty: 5 years



- PSU unit for M5300 series non-PoE switches
- M5300-28G
- M5300-52G
- M5300-28GF3
- -M5300-28G3
- M5300-52G3
- Hot swap replacement when the switch is powered by an RPS unit

APS525W Modular Power Supply

Ordering information

- · Worldwide: APS525W-10000S
- Warranty: 5 years



- PSU unit for M5300 series POE switches
- M5300-28G-POE+
- M5300-52G-POE+
- Hot swap replacement when the switch is powered by an RPS unit

I/O Modules for M5300 series rear bays

AX742 v1h3 24 Gbps Stacking Kit	• AX742 is a bundle: 2 CX4 I/O modules AX744 + 1 stacking CX4 cable (1m - 3.3 ft)
	One AX742 Stacking Kit per switch is required for dual ring topology
Ordering information	• Each module half-duplex speed is 12 Gbps (24 Gbps full duplex) with 1m cable
Worldwide: AX742 Warranty: 5 years	 Dual ring stacking interconnect is 48 Gbps per switch (384 Gbps per stack) When one AX742 kit per switch (two modules)
	Longer version of the stacking cable is available as an option (AXC743)
AXC743	• 3 meter (9.8 ft) infiniband CX4 high quality cable with secured pull points (latch)
3m CX4 Cable	Fully compliant with CX4 10-GbE (IEEE 802.3ak Type 10Gbase-CX4) standard
Ordering information • Worldwide: AXC743-10000S	Allows for longer stacking distances when used with AX742 Stacking Kit Half-duplex speed 10 Gbps (20 Gbps full duplex) per AX744 module
• Warranty: 5 years	
AX743	• 1 port 10 Gigabit SFP+ for M5300 series rear I/O bays
SFP+ I/O Module	Compliant with 10-GbE SFP+ fiber optics (GBICs) MSA
	Supports passive Direct Attach copper cables (10GSFP+Cu)
Ordering information	Allows for distant (fiber) stacking or uplinks
Worldwide: AX743-10000S	
Warranty: 5 years	9
AX744	• 1 port 10 Gigabit CX4 for M5300 series rear I/O bays
CX4 I/O Module	Compliant with CX4 10GbE (IEEE 802.3ak Type 10Gbase-CX4) standard
	Allows for local (copper) stacking or uplinks
Ordering information • Worldwide: AX744-10000S	
Worldwide: AX744-100003 Warranty: 5 years	
AX745	• 1 port 10 Gigabit RJ45 for M5300 series rear I/O bays
10GBase-T I/O Module	Compliant with 10GBase-T (IEEE 802.3an-2006) standard
	Supports 100Mbps, 1000Mbps speeds
Ordering information	Supports 10GbE speed up to 100m (328 ft) with Cat6A RJ45 or better
• Worldwide: AX745-10000S	Supports 10GbE speed up to 30m (98 ft) with legacy Cat6 RJ45
Warranty: 5 years	Allows for local (copper) stacking or uplinks

GBIC SFP Optics for M5300 series

ORDERING INFORMATION	Multimo	Single mode Fiber (SMF)	
WORLDWIDE: SEE TABLE BELOW WARRANTY: 5 YEARS	OM1 or OM2 62.5/125μm	ΟM3 50/125μm	9/125µm
10 Gigabit SFP+	AXM763	AXM763	AXM762
TO digabit 3174	10GBase-LRM long reach multimode 802.3aq - LC duplex connector	10GBase-LRM long reach multimode 802.3aq - LC duplex connector	10GBase-LR long reach single mode LC duplex connector
	up to 220m (722 ft)	up to 260m (853 ft)	up to 10km (6.2 miles)
	AXM763-10000S (1 unit)	AXM763-10000S (1 unit)	AXM762-10000S (1 unit) AXM762P10-10000S (pack of 10 units)
		AXM761	
• Fits into M5300 series built-in SFP+ interfaces		10GBase-SR short reach multimode LC duplex connector	
(front) • Fits into AX743 I/O modules SFP+ interface		up to 300m (984 ft)	
(rear)		AXM761-10000S (1 unit) AXM761P10-10000S (pack of 10 units)	
Gigabit SFP	AGM731F	AGM731F	AGM732F
Cigable 311	1000Base-SX short range multimode LC duplex connector	1000Base-SX short range multimode LC duplex connector	1000Base-LX long range single mode LC duplex connector
A STORES	up to 275m (902 ft)	up to 550m (1,804 ft)	up to 10km (6.2 miles))
	AGM731F (1 unit)	AGM731F (1 unit)	AGM732F (1 unit)
• Fits into M5300 series SFP interfaces (front)			
Fast Ethernet SFP	AFM735	AFM735	
(in the second s	100Base-FX IEEE 802.3 LC duplex connector	100Base-FX IEEE 802.3 LC duplex connector	
255	up to 2km (1.24 miles)	up to 2km (1.24 miles)	
	AFM735-10000S (1 unit)	AFM735-10000S (1 unit)	
Fits into M5300 series SFP interfaces (front)			


AGM734 1000Base-T Gigabit RJ45 SFP

Ordering information

- · Worldwide: AX745-10000S
- Warranty: 5 years



- 1 port Gigabit RJ45 for M5300-28GF3 (SFP ports)
- · Supports only 1000Mbps full-duplex mode
- Up to 100m (328 ft) with Cat5 RJ45 or better
- Conveniently adds copper connectivity density to M5300-28GF3 fiber switch





- † Lifetime warranty for product purchased after 05/01/2007. For product purchased before 05/01/2007, warranty is 5 years.
- * 24x7 Lifetime Advanced Technical Support includes Remote Diagnostics performed by our technical experts for prompt resolution of technical issues.
- ** 3-year Next business day onsite hardware replacement support included: see http://onsite.netgear.com for coverage, availability and terms and conditions.