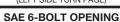
TREMEC TRANSMISSION (SPICER)

RIGHT SIDE ONLY (LEFT SIDE TURN PAGE)

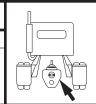




ES52-7A (301451), ES52-7B (301642)

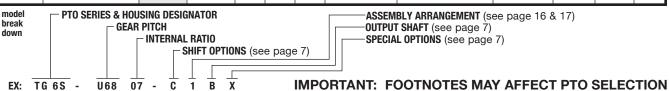
PTO DRIVE GEAR DATA:

34T 7.00P 17.5°PA 18° R.H. **LOCATION:** Front **PLMF:** 1.411 **PLV:** 652 FPM **RPM:** 488



6-BOLT	PTO	FOOT	SHAFT		IGINE		ADAPTER	SPACER	STUD KIT	SHIFT	@ 1,000 RP	M OF PTO
TYPE	MODEL NUMBER	NOTES	ROTATION	HI	LO	REV				TYPE	TORQUE	НР
SINGLE GEAR												
SINGLE SPEED MULTI GEAR	TG6N-S7107-C1BX TG6N-S7108-C1BX TG6N-S7109-C1BX TG6N-S7112-C1BH TG6N-S7113-C1BH TG6N-S7115-C1BH TG6N-S7118-C1BH	1, 2, 3, 4 1, 2, 3, 4	Opp Opp Opp Opp Opp Opp	41 51 53 65 74 84 98					Included Included Included Included Included Included Included	Cable Cable Cable Cable Cable Cable Cable Cable	230 230 205 210 210 195 175	44 44 39 40 40 37 33
SH SERIES												
CLUTCH SHIFT	CS6N-S7107-E1BX CS6N-S7109-E1BX CS6S-U6809-E1BX CS6S-U6812-E1BX	3, 4 3, 4 3 3	Opp Opp Crnk Crnk	39 49 58 76			40TS7168 40TS7168		Included Included Included Included	Power Power Power Power	300 275 275 275 275	57 52 52 52 52
1 FWD. 1 REV.	RL6D-U6805-L3BX	5	Crnk	36		36	40TS7168	23M60200S	20MK6602	Lever	200	38
ADAPTE	R TO CHANGE ROTATION	6	40TS716	88			REFER TO ADAPTER GEAR ASSEMBLIES IN INDEX					

8-BOLT		FOOT	SHAFT ROTATION	ENGINE %			ADAPTER	SPACER	STUD KIT	SHIFT	INTERMITTENT RATING @ 1,000 RPM OF PTO	
TYPE	MODEL NUMBER	NOTES		HI	LO	REV	ADAI ILII	OI AOLII	OTOD KIT	TYPE	TORQUE	HP
SINGLE SPEED MULTI GEAR												
1 FWD. 1 REV.												



FOOTNOTES:

- 1 This PTO requires a Special Housing and is not available in standard kit form.
- 2 TG Series Input Gear: #03T35540 Refer to kit program on pages 10 & 11.
- 3 Possible exhaust interference.
- 4 Use "3" arrangement PTO for direct mount pump clearance.
- 5 Do not use for continuous duty applications.
- 6 Change PTO to Standard housing (TG6S and CS6S) and to U68 input gear (TG #03T34284). Adapter requires 23M61000 + 23M60350 + 20MK6613 to mount to transmission (included with adapter). Multiply speed shown by 1.15.

SAE 6-BOLT OPENING



ES52-7A (301451), ES52-7B (301642)

PTO DRIVE GEAR DATA:

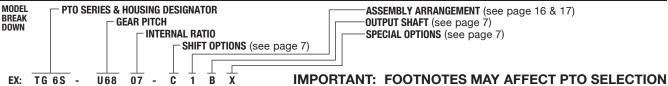
34T 7.00P 17.5°PA 18° R.H.

LOCATION: Front **PLMF:** 1.411 **PLV:** 652 FPM **RPM:** 488



6-BOLT	PTO	FOOT	SHAFT	ΕN	IGINE	%	ADAPTER	SPACER	STUD KIT	SHIFT TYPE	INTERMITTENT RATING @ 1,000 RPM OF PTO	
TYPE	MODEL NUMBER	NOTES	ROTATION	HI	LO	REV	ADAI TEN	SPACEN	310D KII		TORQUE	HP
SINGLE GEAR												
SINGLE SPEED MULTI GEAR	TG6N-S7107-C3BX TG6N-S7108-C3BX TG6N-S7109-C3BX TG6N-S7112-C3BH TG6N-S7113-C3BH TG6N-S7115-C3BH TG6N-S7118-C3BH	1, 2, 3 1, 2, 3 1, 2, 3 1, 2, 3 1, 2, 3 1, 2, 3 1, 2, 3	Opp Opp Opp Opp Opp Opp	41 51 53 65 74 84 98					Included Included Included Included Included Included Included	Cable Cable Cable Cable Cable Cable Cable Cable	230 230 205 210 210 195 175	44 44 39 40 40 37 33
SH SERIES												
CLUTCH SHIFT	CS6N-S7107-E3BX CS6N-S7109-E3BX CS6S-U6809-E3BX CS6S-U6812-E3BX	3 3	Opp Opp Crnk Crnk	39 49 58 76			40TS7168 40TS7168		Included Included Included Included	Power Power Power Power	300 275 275 275 275	57 52 52 52 52
1 FWD. 1 REV.	RL6D-U6805-L3BX	4	Crnk	36	_	36	40TS7168	23M60200S	20MK6602	Lever	200	38
ADAPTE	R TO CHANGE ROTATION	5	40TS716	68					REFER TO ADAPT	ER GEAR ASS	SEMBLIES IN	INDEX

8-BOLT	PTO	FOOT	SHAFT	ENGINE %			ADAPTER	SPACER	STUD KIT	SHIFT	INTERMITTENT RATING @ 1,000 RPM OF PTO	
TYPE	MODEL NUMBER	NOTES	ROTATION	HI	LO	REV			01021111	TYPE	TORQUE	HP
SINGLE SPEED MULTI GEAR												
1 FWD. 1 REV.												



FOOTNOTES:

- 1 This PTO requires a Special Housing and is not available in standard kit form.
- 2 TG Series Input Gear: #03T35540 Refer to kit program on pages 10 & 11.
- 3 Direct mount pump interferes with transmission flange at the rear of the PTO opening. Shaft high arrangement interferes with a bulge in the case. Direct mount PKS pumps with "S" Flange on PTO may be mounted towards the front of the vehicle or use adapter listed above, note change in rotation in either case.
- 4 Do not use for continuous duty applications.
- 5 Change PTO to Standard housing (TG6S and CS6S) and to U68 input gear (TG #03T34284). Adapter requires 23M61000 + 23M60350 + 20MK6613 to mount to transmission (included with adapter). Multiply speed shown by 1.15.