Rack PDUs MPX, MPH2 and MPE

Your product range for the highest data center demands

The key aspects of this product range are:

- High availability for connected electrical loads.
- Optimized energy and capacity management.
- Simplified integration into management tools.
- Simplified physical and electrical installation.

Overview: Emerson Network Power Rack PDUs for Europe

Features	MPX-R	IPX-Adaptive Rack PI MPX-B	DU MPX-E	MPH2-R	MPH2-Mana	ged Rack PDU MPH2-C	MPH2-B	MPE Rack PDU MPE	
Modular	•		•						
Remote interface			*						
Measurement per phase	•		•*	-					
Measurement per group				-					
Measurement per output	•			-	-				
Switching per output				-					
Measurement parameters	A, V, W, kWh, VA, Hz, power factor, crest factor	A, V, W, kWh, VA, Hz, power factor	A, V, W, kWh, Hz	A, V, W, kWh, VA, Hz, power factor, crest factor	A,V,W,kWh, VA, Hz, power factor, crest factor	A,V,W,kWh, VA, Hz, power factor	A,V,W,kWh, VA, Hz, power factor		
Input	1 ph + 3 ph max. 63 A	1 ph + 3 ph max. 63 A	1 ph + 3 ph max. 63 A	1 ph + 3 ph max. 32 A	1 ph + 3 ph max. 32 A	1 ph + 3 ph max. 32 A	1 ph + 3 ph max. 32 A	1 ph + 3 ph max. 63 A	
Outputs	IEC C13 & C19 Schuko	IEC C13 & C19 Schuko	IEC C13 & C19 Schuko Switzerland GST18	IEC C13 & C19	IEC C13 & C19	IEC C13 & C19	IEC C13 & C19	IEC C13 & C19 Schuko	
Sensor connections			•*		-		-		

 $The \ range \ of \ MPX \ and \ MPH2 \ accessories \ is \ almost \ identical, which \ simplifies \ administration!$

 $^{^{\}ast}$ Only in conjunction with MPX-PEM monitored.

DI-STRIP® Socket System

Your product range to cover basic requirements in all areas

The key aspects of this product range are:

- Robust design with the highest level of quality.
- Cost effective thanks to flexible and simple assembly.
- Numerous designs for all application areas in IT, network technology, laboratories, and in the home.

Overview: Emerson Network Power DI-STRIP for Europe

Features	DI-STRIP® RM	DI-STRIP® M	DI-STRIP® E
Local display			
Remote interface	•		
Measurement per phase	-		
Measurement parameters	A	Α	
Input	1 ph + 3 ph max. 16 A	1 ph + 3 ph max. 16 A	1 ph + 3 ph max. 16 A
Outputs	IEC C13 & C19 Schuko, France, Switzerland	IEC C13 & C19 Schuko, France, Switzerland	IEC C13 & C19 Schuko, France, Switzerland

MPX™ – Adaptive Rack PDU

Respond to change and maximize profits

No-one can make definite predictions about the power-supply demands the future will bring. But one thing is certain: the versatile, adaptive MPX rack PDUs equip you with the wherewithal to face all eventualities. They enable you to react quickly to changes in rack equipment and provide dynamic capacities, offering:

- Modular hot-swap-enabled output power
- Modular hot-swap-enabled communication
- Modular input power.





Benefits of MPX

- Adaptive capacity, distribution, monitoring, control and administration of critical equipment.
- Flexibility in reacting to constant changes – modules can be regrouped to accommodate altered requirements.
- Only purchase what you really need and utilize existing investments.
- Reliable communication.

Flexible, configurable input and output distribution

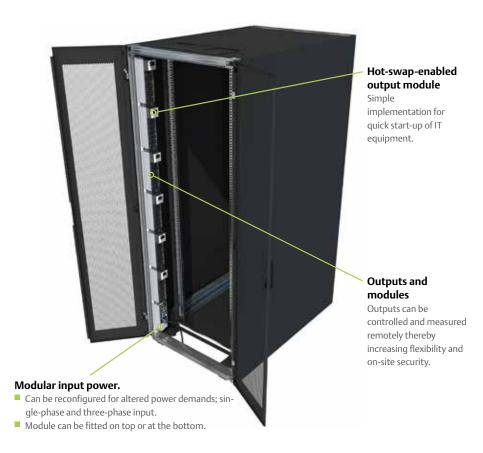
The scalable design of the MPX rack PDU allows on-site configuration that meets the current requirements of the IT equipment. It is the perfect solution for coping with the ever increasing demands of expanding data centers. You can set up your IT equipment at another location or add new components to extend your environment. All you need to do in this case is simply reconfigure the power supply and the power distribution.

Equipped to face the demands of today and tomorrow

The MPX rack PDU supports a variety of configurations for single-phase and three-phase power inputs enabling changes while retaining the distribution infrastructure.

Developed for critical environments

- Critical rack operating temperature of up to 60° C suitable for high temperatures inside racks.
- Accurate voltage and current metering with tolerances of ±1 % offer a comprehensive overview.
- Energy and power metered with outstanding precision all the way through to output level.
- Extensive alert function; including notification before failure occurs.
- Monitoring of environment conditions including alerts and alarms.
- **Notification** upon failure or if individual components are removed.







The busbar (MPX™ PRC):

Serves as power and communication distribution for all supported modules. Available in two heights to accommodate different rack heights.

Output module (MPX™ BRM):

Provides overload protection by distributing power to individual $% \left(\frac{1}{2}\right) =\frac{1}{2}\left(\frac{1}{2}\right) \left(\frac{1$ servers. Available functions: Elementary, Branch Metering and Output Metering with switch function.

Power-rail spacer:

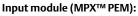
Reserves unused space until needed for an MPX™ module.



SN sensors:

Consolidates environmental monitoring of temperature, humidity and potential-free input contacts with the power supply at rack level.





Routes the input power to the busbar system of the Elementary model (without RPC2™) and the version with input metering (includes pre-installed RPC2™).



BDM™ local display module

Extended diagnostic functionality; customer-convenient display. Features include detailed information about alerts and specific labeling for outputs.



Communication module (RPC2):

Installed in the power input module and offers an extendable interface for network communication, sensors and the local display.

MPXTM

Benefits of the modular MPX rack PDU

INPUT POWER

- Configurable: 20 to 60 A (USA);16 to 63 A (EU).
- Single-phase and three-phase
- Cable routing possible from above and below.

OUTPUT DISTRIBUTOR

- Scalable, combination-compatible and can be replaced during operation
- Single-phase NEMA 5-20R, IEC-C13 IEC-C19, Schuko, Switzerland, GST18.
- Load balance

MODULARITY

- Input modules.
- Output modules.
- External display.
- External sensors
- RPC2 communication card.

MONITORING

- Three levels: Input level, module level, output level.
- Temperature and humidity.
- Door contacts and floating break input contacts.

REMOTE CONTROLLED SOCKETS

Socket level.

Featuring High Availability

- Heat resistant up to 60° C ensuring reliable operation in the warm aisle.
- Modular hot-swap-enabled output module, controller card and sensors;
 can be exchanged or updated during operation.
- Special switch relay (normally closed); connected servers have an uninterrupted power supply even in the event of failure.
- Redundant power supply for control electronics.
- Fixed databus on the busbar.
- Complete data tapping on the Power Entry Module (PEM) without any additional external monitoring devices.
- Proactive alert by additional metering of the neutral conductor and crest factor (assessment of network quality facilitating early detection of power-supply unit failures).

Maximum Flexibility and Scalability

- All modules configured in line with requirements (patented quick-mount fitting for safe installation).
- One busbar for different networks and power levels input module can be freely selected. All other components are "hot-swap-enabled" when running operation.
- Mobile display for reading all MPX data on the rack.
- Optical slot-space display (easy server slot-space identification at the push of a button).

Highest Possible Power Levels in all Areas

- Power feed of max. 3 x 63 A; optimal for Blade server applications.
- Only one IP address for up to 4 rails with 24 modules.
- Plug and Play for numerous sensors.
- Extensive monitoring with a metering accuracy of ±1 % right through to output level.
- Module and sensor autodetect function with operating software.
- Minimal power loss for MPX systems.

MPXTM

Four equipment models for different requirements

The MPX modular rack PDU consists of various components. The basic element is a busbar, which is responsible for the power and communication distribution to the individual modules. The input power is routed via the MPX Power Entry Module (MPX PEM) to the MPX system. Different output modules (MPX Branch Receptacle Modules, MPX BRM) are available depending on requirements. Four different variants can be set up depending on the component population of the busbars:

1. MPX Elementary

Modular basic power distribution without metering and control function. An upgrade to another equipment model is quick and easy.

2. MPX Elementary Phase Monitored

Modular power distribution with metering on input. An upgrade to a superordinate line is possible by populating with appropriate output modules.

3. Branch-Monitored MPX


Modular power distribution with metering on input and each output module.

An upgrade or downgrade to another line is possible if installed with appropriate output modules.

4. Receptacle Managed MPX

Modular power distribution with input, metering, each output module and each output. Individual outputs can also be switched on and off remotely. A downgrade to another line is possible if installed with the appropriate output modules.

A combination of the "Elementary Phase Monitored", "Branch-Monitored" and "Receptacle Managed" lines on a shared busbar is also possible and is one of the exceptional features of the MPX. Interfaces for the network communication, sensors and/or local display are provided by the Rack PDU Card (RPC) in the MPX PEM. The RPC Card enables connection to an optional RPC Basic Display Module (RPC BDM) to display local status and alerts.



MPX[™] – Configuration models in Europe

					Four equipment models	
		Order number	MPX™ Elementary	MPX™ Elementary Phase-Monitored	MPX™ Branch-Monitored	MPX™ Receptacle Managed
	Length 1035	MPXPRC-V1035XXX				
Busbar	Length 1880	MPXPRC-V1880XXX	•	•	•	•
	Length 2144	MPXPRC-V2146XXX				
	1ph 16A fest	MPXPEM-EHABXS30				
		MPXPEM-EHAEXQ30	•			
	1ph 32A fixed* –	MPXPEM-EHABXQ30		•		
		MPXPEM-EHAEXT30				
Input Modules	3ph 16A fixed	MPXPEM-EHABXT30				•
		MPXPEM-EHAEXR30				
	3ph 32A fixed	MPXPEM-EHABXR30				
		MPXPEM-EHBEXZ30				
	3ph 63A fixed	MPXPEM-EHBBXZ30				
	IEC-C13 L1	MPXBRM-EEBC7N1N	•		-	
	IEG-C13 L2					
		MPXBRM-EEBC7N2N	-	-		
	IEG-C13 L3	MPXBRM-EEBC7N3N	-	-		
	IEG-C19 L1	MPXBRM-EEBC4O1N	-	•		
	IEG-C19 L2	MPXBRM-EEBC4O2N	-			
	IEC-C19 L3	MPXBRM-EEBC4O3N	•	•		
Elementary	Schuko L1	MPXBRM-EEBC3P1N	•	•		
Output Modules	Schuko L2	MPXBRM-EEBC3P2N	•	•		
	Schuko L3	MPXBRM-EEBC3P3N				
	Switzerland T23	MPXBRM-EEBC4S1N	•	•		
	Switzerland T23	MPXBRM-EEBC4S2N	•	•		
	Switzerland T23	MPXBRM-EEBC4S3N	•	•		
	GST18	MPXBRM-EEBC9U1N				
	GST18	MPXBRM-EEBC9U2N				
	GST18	MPXBRM-EEBC9U3N	•	•		
	IEC-C13 L1	MPXBRM-EBBC6N1N	A		•	
	IEG-C13 L2	MPXBRM-EBBC6N2N			•	
	IEC-C13 L3	MPXBRM-EBBC6N3N			•	
	IEC-C19 L1	MPXBRM-EBBC4O1N				
Branch-Monitored	IEC-C19 L2	MPXBRM-EBBC4O2N				
Output Modules	IEC-C19 L3	MPXBRM-EBBC4O3N			•	
	Schuko L1	MPXBRM-EBBC3P1N				
	Schuko L2	MPXBRM-EBBC3P2N	-			
	Schuko L3	MPXBRM-EBBC3P3N	-		-	
	IEG-C13 L1	MPXBRM-ERBC6N1N				
	IEG-C13 L2	MPXBRM-ERBC6N2N				
	IEG-C13 L3	MPXBRM-ERBC6N3N	. <u>p</u>			
	IEG-C13 L3					-
Receptacle Managed		MPXBRM-ERBC4O1N	Upgrade possible			
Output Modules	IEG-C19 L2	MPXBRM-ERBC4O2N	jrac			
	IEC-C19 L3	MPXBRM-ERBC4O3N	n di			
	Schuko L1	MPXBRM-ERBC3P1N				•
	Schuko L2	MPXBRM-ERBC3P2N				-
	Schuko L3	MPXBRM-ERBC3P3N				-
	1xTemp.	SN-Z01			•	•
	3xTemp.	SN-Z02			•	•
	3xT. + 1xHum	SN-Z03			•	
Sensors	1xTemp. Mod.	SN-T				
	Temp/Hum Mod.	SN-TH				-
	2xDoor Mod.	SN-2D		•	•	•
	3xInput Mod.	SN-3C			•	•
External Display		RPCBDM-1000	\			

Different combinations available



DOS20153

MPX[™] – Input Module/Power Supply

Elementary and Monitored type

- The MPX PEM is fixed on the MPX PRC and provides the connection to the power supply.
- Fixed-connection cable; 3 m long.
- With IEC60309 plug, 1Ph/N/PE 6h blue, 3Ph/N/PE 6h red.

Monitored type

- The MPX PEM provides connection to the databus for data communication.
- Integrated RPC2 communication card enables remote monitoring and maintenance of the MPX modules.
- Provides the following phase-input data: voltage, current, effective power, consumption and frequency.
- Power alarm functions for individual phases and their operating status are also supported.
- Further important features: Three displays inform the user on the current status of each individual input. An acoustic alarm is activated at certain overload conditions.
- The communication card centralizes the MPXs local and remote administration.
- Serves as the connection point for versatile support options and devices, such as the display module (RPC BDM), various sensors and connection to other MPX™ or MPH2™ systems, for example.
- Has RJ-45 ports for all connections (except USB port) and does not require any special cabling.

Technical Data Interfaces:

- RJ-45 LAN port (10/100 MBit) for local network (LAN) connection via an Ethernet cable.
- Expansion / administration port for local configuration using a computer / laptop, for creating a link-up of several PDUs (MPX or MPH).
- Serial interface RS232.

- Display port for connecting the RPC BDM (display module).
- External sensor port for connecting optional sensors.
- Remote management: Onboard Web interface, CLI, SNMPv1,2,3, SSH, Telnet Syslog, compatible with Avocent ACS, UMG & MPU, SiteScan, DSView, Rack Power Manager, Nform & Trellis as well as Nagios or other management software programs.
- Authentication: local, remote: Active
 Directory, LDAP, TACACS, Radius, Kerberos.
- Encryption: MD5, AES, DES.

Material / Finish

- Enclosure: aluminum.
- Cover: sheet steel.
- Power contacts: silver-plated.
- Databus contacts: gold-plated (only Monitored type)

Dimensions

- Width: 75 mm.
- Height: 65 mm.
- Feed cable: 3 m.

Color

- Enclosure: aluminum/RAL7021 dark-gray

Certification

- CE label in accordance with Low Voltage Directive 2006/95/EC.
- EMC Directive 2004/108/EC.
- BV BG.

- 1 x MPX PEM power input module.
- Including connection cable.
- Including RPC2 communication card (only Monitored type).

L	W	Н	U	Feed	Load rating	Туре	Order No.	UP
220	75	65		Fixed	230 VAC, max. 32 A	Elementary	MPXPEM-EHAEXQ30	1 unit
220	75	65		Fixed	230/400 VAC, max. 16 A	Elementary	MPXPEM-EHAEXT30	1 unit
220	75	65		Fixed	230/400 VAC, max. 32 A	Elementary	MPXPEM-EHAEXR30	1 unit
266	75	65		Fixed	230/400 VAC, max. 63 A	Elementary	MPXPEM-EHBEXZ30	1 unit
220	75	65		Fixed	230VAC,max.16A	Monitored	MPXPEM-EHABXS30	1 unit
220	75	65		Fixed	230 VAC, max. 32 A	Monitored	MPXPEM-EHABXQ30	1 unit
220	75	65		Fixed	230/400 VAC, max. 16 A	Monitored	MPXPEM-EHABXT30	1 unit
220	75	65		Fixed	230/400 VAC, max. 32 A	Monitored	MPXPEM-EHABXR30	1 unit
266	75	65		Fixed	230/400 VAC, max. 63 A	Monitored	MPXPEM-EHBBXZ30	1 unit

Dimensions in n	ım:		Conversion:		
W = Width	n = Number of sockets	U = Standard rack unit	1 mm = 0.03937 inch		
H = Height	F1 = Standard side panel	1 U = 44.45 mm	1 kg = 2.2046 pounds		
L = Length	F2 = Design side panel	UP = Packaging unit			
S = Switch	19" = ideal for 19" components	Safe = child-proof			



DOS20153

MPX™ BRM – Output Module

- The MPX BRM enables the distribution to the individual consumers.
- Each module taps a color-coded phase.
- All modules are protected against overload with a 20 A circuit breaker.
- Modules can be exchanged during operation thereby facilitating user-specific installation without having to shut down the MPX.
- Up to 3 BRM output modules can be installed on a 1,035 mm PRC busbar; up to 6 BRM output modules can be installed on a 1,880 mm PRC busbar.

Material / Finish

- Enclosure: aluminum.
- Cover: sheet steel.
- Power contacts: sliver-plated.
- Databus contacts: gold-plated (only type B and R).

Dimensions

- Width: 75 mm.
- Height: 65 mm.

Color

- Enclosure: aluminum/RAL7021 dark-gray

Certification

- CE label in accordance with Low Voltage Directive 2006/95/EC.
- EMC Directive 2004/108/EC.
- BV BG.

Standard inclusion

- 1 x MPX PEM power output module.
- 1 x instruction manual.

Type E - Elementary

- Module for power distribution via respective outputs.

Type B - Branch-Monitored

- Module for power distribution via respective outputs with metering function on module
- The MPX BRMs have LED ID indicator which identifies every module with a number.
- Modules are administered in the software.
- Provides the following metered readings: voltage, current, power, apparent power, kWh and power factor.
- Power alarm functions and operating status are supported.

Type R – Receptacle Managed:

- Module for power distribution via respective outputs with metering function on module level and output level.
- The MPX BRMs have LED ID indicator which identifies every module with a number.
- Modules are administered in the software.
- voltage, current, power, apparent power, kWh, frequency, power factor and crest factor.
- Power alarm functions and operating status are supported.
- Individual outputs can be switched on and off remotely.

L	n	Outputs	Load rating per output	Phase tap	Type	Order No.	UP
266	7	IEC320 C 13	10 A	L1	E	MPXBRM-EEBC7N1N	1 unit
266	7	IEC320 C 13	10 A	L2	E	MPXBRM-EEBC7N2N	1 unit
266	7	IEC320 C 13	10 A	L3	E	MPXBRM-EEBC7N3N	1 unit
266	4	IEC320 C 19	16 A	L1	E	MPXBRM-EEBC4O1N	1 unit
266	4	IEC320 C 19	16 A	L2	E	MPXBRM-EEBC4O2N	1 unit
266	4	IEC320 C 19	16 A	L3	E	MPXBRM-EEBC4O3N	1 unit
266	3	Schuko CEE 7/4	16 A	L1	E	MPXBRM-EEBC3P1N	1 unit
266	3	Schuko CEE 7/4	16 A	L2	E	MPXBRM-EEBC3P2N	1 unit
266	3	Schuko CEE 7/4	16 A	L3	E	MPXBRM-EEBC3P3N	1 unit
266	4	Switzerland T23	16 A	L1	E	MPXBRM-EEBC4S1N	1 unit
266	4	Switzerland T23	16 A	L2	E	MPXBRM-EEBC4S2N	1 unit
266	4	Switzerland T23	16 A	L3	E	MPXBRM-EEBC4S3N	1 unit
266	9	GST18 3-pole	16 A	L1	E	MPXBRM-EEBC9U1N	1 unit
266	9	GST18 3-pole	16 A	L2	E	MPXBRM-EEBC9U2N	1 unit
266	9	GST18 3-pole	16 A	L3	E	MPXBRM-EEBC9U3N	1 unit
266	6	IEC320 C 13	10 A	L1	В	MPXBRM-EBBC6N1N	1 unit
266	6	IEC320 C 13	10 A	L2	В	MPXBRM-EBBC6N2N	1 unit
266	6	IEC320 C 13	10 A	L3	В	MPXBRM-EBBC6N3N	1 unit
266	4	IEC320 C 19	16 A	L1	В	MPXBRM-EBBC4O1N	1 unit
266	4	IEC320 C 19	16 A	L2	В	MPXBRM-EBBC4O2N	1 unit
266	4	IEC320 C 19	16 A	L3	В	MPXBRM-EBBC4O3N	1 unit
266	3	Schuko CEE 7/4	16 A	L1	В	MPXBRM-EBBC3P1N	1 unit
266	3	Schuko CEE 7/4	16 A	L2	В	MPXBRM-EBBC3P2N	1 unit
266	3	Schuko CEE 7/4	16 A	L3	В	MPXBRM-EBBC3P3N	1 unit
266	6	IEC320 C 13	10 A	L1	R	MPXBRM-ERBC6N1N	1 unit
266	6	IEC320 C 13	10 A	L2	R	MPXBRM-ERBC6N2N	1 unit
266	6	IEC320 C 13	10 A	L3	R	MPXBRM-ERBC6N3N	1 unit
266	4	IEC320 C 19	16 A	L1	R	MPXBRM-ERBC4O1N	1 unit
266	4	IEC320 C 19	16 A	L2	R	MPXBRM-ERBC4O2N	1 unit
266	4	IEC320 C 19	16 A	L3	R	MPXBRM-ERBC4O3N	1 unit
266	3	Schuko CEE 7/4	16 A	L1	R	MPXBRM-ERBC3P1N	1 unit
266	3	Schuko CEE 7/4	16 A	L2	R	MPXBRM-ERBC3P2N	1 unit
266	3	Schuko CEE 7/4	16 A	L3	R	MPXBRM-ERBC3P3N	1 unit
		*					

MPX™ PRC – Power Distribution Unit / Communication Bus

- The MPX PRC is the basic element of the MPX power distribution unit.
- Power and data transfer buses are integrated across the entire length of the MP PRC.
- The MPX BRMs (output modules) and the MPX PEM (power input module) are fixed on the MPX PRC and, depending on the type, facilitate the modules' power feed, output, monitoring and management.

Material / Finish

- Busbar housing: aluminum.
- Busbars: copper.
- Databus: gold-plated.

Dimensions

- Width: 68 mm.
- Height: 24 mm.

Color

- Enclosure: aluminum.

Approvals

- CE label in accordance with Low Voltage Directive 2006/95/EC.
- EMC Directive 2004/108/EC.
- BV BG.

Load rating

- Max. current: 3 x 63 A.
- Nominal voltage (L-N / L-L): 230 / 400 VAC.

Standard inclusion

- 1 x MPX PRC power distribution unit / communication bus.
- 1 x mounting kit.

L				Model	Order No.	
1035	68	24	23	1 PEM (220 mm) + 3 BRM	MPXPRC-V1035XXX	1 unit
1880	68	24	42	1 PEM (220/266 mm) + 6 BRM	MPXPRC-V1880XXX	1 unit
2144	68	24		1 PEM (220/266 mm) +7 BRM	MPXPRC-V2146XXX	1 unit

DOS20153

DOS20153

MPX™/MPH™/MPH2™/IMS™ – Sensors

- These sensors are designed for tool-less installation in a Knürr Miracle / DCM rack, and is also compatible with all other rack types.
- "Fixed" type sensors are attached to a cable.
- "Modular" type sensors can be connected to the delivered cable.
- Plugged into the RPC-1000 or RPC2 communication card.
- Several sensors can be connected in rows.
- Automatically displayed in the MPX/MPH/ MPH2/IMS software.
- Temperature measurement range: 5 60° C.
- Accuracy: ± 0.5° C.
- Humidity measurement range: 10 95%.
- Accuracy: ±3.5%.

Note

Sensors are not required for operating the MPX or MPH, MPH2, IMS. However, a communication card is needed.

- 1 x sensor with connection cable.
- 1 x instruction manual.

Cable length	Туре	Model	Order No.	UP
3660	Fixed	Temperature sensor, single	SN-Z01	1 unit
5180	Fixed	Temperature sensor, triple	SN-Z02	1 unit
5180	Fixed	Temperature sensor, triple + humidity sensor, single	SN-Z03	1 unit
2000	Modular	Temperature sensor, single	SN-T	1 unit
2000	Modular	Temperature sensor, single + humidity sensor, single	SN-TH	1 unit
2000	Modular	2 x door contact - input module*	SN-2D	1 unit
2000	Modular	3 x digital input	SN-3C	1 unit

^{*} Suitable door contact switch: Order no.: 06.108.115.9



DOS20153

RPC BDM - 1000 Display Module

- Provides the local display of the monitored data for all connected MPX/MPH/MPH2/IMS systems.
- Operated with a navigation switch.
- Connected via a cable with the RPC, enabling the user to place the displays where they can be easily read in the given local space conditions.
- An individual display can be used for up to four MPX/MPH/MPH2/IMS PDUs, which are all connected in a PDU array.

Note

The display module is not required when operating the MPX or MPH, MPH2, IMS. However, a communication card is needed.

Standard inclusion

- 1 x RPCBDM-1000 display module.
- 1 x connection cable 2 m.
- 1 x mounting kit.

L		Model	Order No.	UP
			RPCBDM-1000	1 unit



DOS20444

395



BRM Power-Distribution Cable-Holder Clip Set

- Cable clips provide strain relief for the feed lines of the network equipment.
- Cable clips are suitable for most IEC-C13 socket plugs with a raised edge. (Must be checked for suitability).
- Cable clips are sold in sets of 18 units.

Standard inclusion

– 1 x cable holder set (18 units).

- Delivery
 - In sets.

Note

- Optimal function only with cable connector 04.000.051.9.
- Can only be used with MPXBRM-EBBC6NxN and MPXBRM-ERBC6NxN (x = 1,2,3).





DOS20493

SafetySleeve[™] Cable Protection IEC C19

- SafetySleeves protect the feed lines of the network equipment.
- They can be used on all C19 cables and fit onto all PDUs.
- Material / Finish
 - PVC, black.

L		Model	Order No.	UP
		C20 plug in C19 socket	03.910.212.9 001	20 unit



DOS20494

SafetySleeve[™] Cable Protection IEC C13

- SafetySleeves protect the feed lines of the network equipment.
- They can be used on all C13 cables and fit onto all PDUs.
- Material / Finish
 - PVC, black.

L	w	Н	U	Model	Order No.	UP
				C14 plug in C13 socket	03.910.213.9 001	50 unit



RPC2-KIT

RPC2 Communication Module for MPX, MPH2 and IMS

- For retrofitting to existing MPX, MPH and IMS products with communication card RPC -1000.
- The communication card can be upgraded during operation.

Technical Data Interfaces

- RJ-45 LAN port (10/100 MBit) for local network (LAN) connection via an Ethernet cable
- Expansion / administration port for local configuration using a computer / laptop, for creating a link-up of several PDUs (MPX or MPH).
- Serial interface RS232.

- Display port for connecting the RPC BDM (display module).
- External sensor port for connecting optional sensors.
- Remote management: Onboard Web interface, CLI, SNMPv1,2,3, SSH, Telnet Syslog, compatible with Avocent ACS, UMG & MPU, SiteScan, DSView, Rack Power Manager, Nform & Trellis as well as Nagios or other management software programs.
- Authentication: local, remote: Active Directory, LDAP, TACACS, Radius, Kerberos.
- Encryption: MD5, AES, DES.

L		Model	Order No.	UP
			RPC2-KIT	1 unit

MPH2™ – Managed Rack PDU

Monitoring and Control

The MPH2™ Managed Rack PDU is a power supply system with monitoring and control functions. The MPH2™ offers outstanding features such as easy rack-integration and management architecture as well as optimum availability and energy efficiency.

Four MPH2™ versions are available:

Model/functions	MPHR	MPHM	MPHC	МРНВ
Input / Group measurement				
Output measurement				
Output switching				





Benefits of MPH2™

- **Monitors several parameters** with defined thresholds and alarm tools.
- Monitors and controls individual outputs and/or load and appliance groups.
- A variety of measurements allow you to predict failing conditions before they occur and proactively manage connected equipment for maximum uptime.
- **Energy and power metering** maximize the data center power and cooling infrastructure.
- **Lowest power consumption** of all switched-rack PDUs lowers power costs and thermal load.
- Up to four rack MPH2™ PDUs can be connected in a Rack PDU Array™ thereby consolidating user-specific IP connections and equipment monitoring.

Developed for critical environments

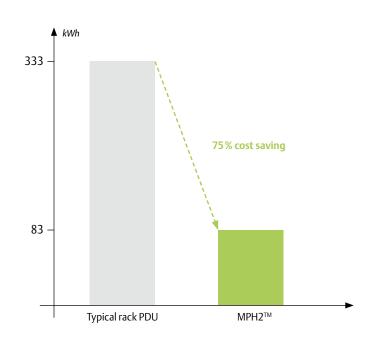
- **Industry-leading operating temperature** of up to 60° C suitable for high temperatures inside racks.
- Bistable relays ensure basic power supply even when shortfalls occur elsewhere.
- Accurate voltage and current metering up to outlet **level** with ± 1 % tolerances deliver reliable results.
- **Extensive alarm functions including notification** when an overload occurs in individual groups.
- Monitoring of environment conditions (temperature, humidity and input contacts) with alerts and alarms.
- **Notification** upon failure or if loads are removed in individual racks.

MPH2™ savings for a typical data center

	Typical rack PDU with 24 outputs	МРН2™
Power consumption of PDU (in Watt)	20	5
Annual energy consumption of PDU (kWh)	176	44
Total proportion of the data center's energy consumption (kWh)*	333	83
Energy saving	75%	

Compared with a Switched Rack-PDU model for a typical data center with a 1.9 PUE.

^{*} according to Energy Logic calculations



INPUT POWER

- 16 to 32 A (EU).
- Single-phase and three-phase.

OUTPUT DISTRIBUTOR

- IEC C13 and IEC C19.
- Combination systems.

MODULARITY

- Communication card.
- External display.
- External sensors.

MONITORING

- Three various levels: Input level, group level, output level
- Temperature and humidity.
- Door contacts and potential-free input contacts.

REMOTE CONTROLLED SOCKETS

Socket level.

MPH2TM Benefits

Highest availability levels

- Modular communications card; can be replaced during operation. This simplifies maintenance and increases the level of availability.
- Bistable relays in switchable designs; the server's power supply is ensured even during outages.
- Software-controlled overload protection affected outputs are switched off before the advance fuse is activated.
- Additional metering of the neutral conductor and of the crest factor; possible faults that cause switch-off are detected in advance.

Leading technology in many areas

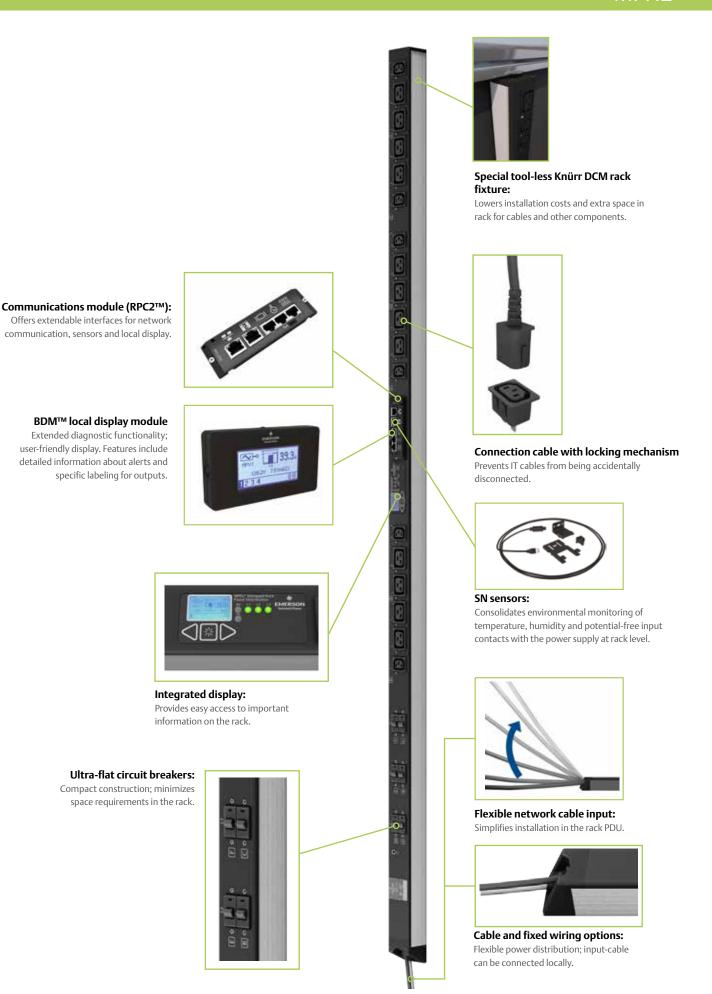
- Operating temperatures of up to 60 °C allow secure operation in the warm aisle.
- Metering accuracy of ± 1% ensures reliable measurement results.
- Power losses of approx. 5 W, even in switchable models, reducing electricity costs and minimizing the thermal load.

Industry-leading management properties

- An integrated local display and an optional external display facilitates flexible local management.
- Onboard web interface and CLI/SSH interface; suitable for both Windows and Linux administration.
- A variety of authentication options and encrypted protocols ensure integration into Enterprise Security architectures.
- SNMPv3 and IPv6 support so that current requirements, particularly from the public sector, can be satisfied.

Simple integration into ENP solutions

- Can be delivered pre-installed in Knürr racks to save time and costs during installation in the data center.
- Serial integration into Avocent UMG, ACS and MPU guarantees redundant management access to the MPH2.
- Integration into ENP software solutions; the MPH2 is an integral part of a comprehensive DCIM solution with monitoring and control functions.



Easy Integration into DCIM Systems

The rack PDUs MPH2™ and MPX™ as well as the in-line metering system MPXIMS™ can be managed both locally and remotely.

- Power data and sensor data are recorded
- Conventional standardized protocols are used to ensure secure data transfer, management, and authentication.

As such, the products can be easily integrated into any existing network and any system architecture.

Flexible Local or Remote Management

Integrated standard displays on the DiStrip RM and MPH2™ show all the key information required at the rack. The optional local display BDM for the MPH2™ or MPX™ can be mounted in different locations depending on where it can be read most easily.

Remote communication thanks to the modular hotswappable **RPC2™ card** ensures seamless expansion options and easy servicing

- Support for up to four PDUs within a single rack PDU Array™: Minimizes the number of IP addresses required.
- Support for up to ten ambient sensors: Consolidates power and environment monitoring at rack level.
- Support for Web UI and CLI, with SSL and SSH: Windows, Linux, and network administrators can use their preferred form of communication with the rack PDU.
- Support for all conventional remote authentication and encryption protocols: Products can be seamlessly integrated into an existing security infrastructure.
- Support for SNMP v1, v2, and v3: Allows for secure communication via network management systems.
- Support for IPv4 and IPv6: Future-proof IP support for rack PDUs.
- Data logging: All data is saved automatically, ensuring easy troubleshooting without the need for additional external management software.

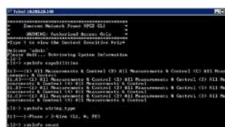
Power management with the following functions:

- Snapshot of all electrical parameters at output, group, phase, and general level.
- Snapshot of the status and the measured values from the ambient sensor.
- Threshold configuration, alerts, and messages.
- Control of individual outputs and groups.
- Status information and configuration of all outputs.
- Network management settings.

To enable **central management** of all rack PDUs within a data center, the following software packages are available:

- Avocent Rack Power Manager, which includes access and control functions to easily manage and monitor your PDUs.
- Trellis Express, which provides a comprehensive view of the devices in the data center.
- Liebert Sitescan.
- Liebert NFORM, which provides an overview of the health status of relatively small to medium data centers.

Rack Power Manager boasts state-of-the-art monitoring functions and allows intelligent server grouping over multiple racks. You also benefit from customized reports and scheduled standard reports, and have the option to define thresholds for real-time alarms. As such, you obtain high-quality information about the power supply infrastructure of your data center, thereby allowing you to make full use of the investment in PDUs.







- Power costs are measured and monitored.
- Historical data is checked in capacity and consumption reports.

The Trellis[™] platform is a pioneering DCIM innovation from Emerson Network Power. It not only reduces IT risks but also increases operational efficiency, meaning it solves current problems and prepares you for the future. The real-time visualization, monitoring of the power supply, and mobile access provided by the Trellis[™] platform allow you to:

- reduce inefficiencies without interrupting current processes.
- postpone investments as you make better use of existing resources, thereby improving the operating profit.
- improve Service Level Agreements with complete transparency throughout the infrastructure.
- gain a better insight into the data center and thus i mprove overall efficiency.

Integration into the **clear**, **easy-to-install Liebert NFORM status monitoring software** ensures the following:

- Rack PDUs are part of a consolidated monitoring solution for data center infrastructure.
- Virtually any component in critical support equipment can be monitored.
- Alerts and automatic actions in the event of a fault.
- Event management.

Integration into the scalable **Liebert SiteScan® building infrastructure management software** ensures the following:

- Rack PDUs are part of a consolidated monitoring solution for data center infrastructure.
- Virtually any component in critical support equipment can be monitored and controlled.
- Data analysis and trend reports.
- Event management.

Make the Most of Your Rack PDU Investment

The rack PDUs MPX™, MPH2™, and MPXIMS™ can be fully integrated into the industry-leading KVM systems, serial consoles, and infrastructure management systems from Emerson Network Power.

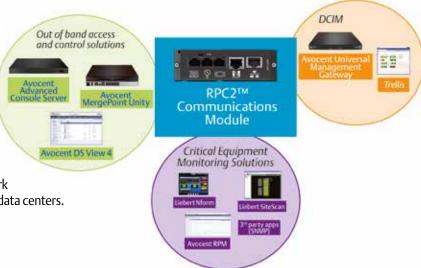
Integration into Avocent® Advanced Console Server, MergePoint™ Unity KVM Switches and Universal Management Gateway Appliances offers the following advantages:

- Rack PDUs are integrated into the out-of-band management solution.
- Rack PDUs become part of a consolidated access and control solution.
- The number of IP addresses required for managing the rack PDUs is minimized.

Integration into the management software **Avocent DSView™ 4**, in which all data center management functions are compiled on a consolidated interface, allows for seamless control of the data center for 24/7 operation.

The software provides secure, centralized out-ofband management of all connected IT and network devices in complex and geographically dispersed data centers. DSView4 and rack PDUs together ensure:

- Consolidated access to server control and the related access control.
- Easy assignment of IT equipment to the relevant rack PDU outputs.



МРН2^{ТМ}

- The MPH2 is a power distribution unit for IT racks which provides metering of electrical values. Depending on the model, individual outputs can also be remote-controlled.
- The integrated RPC2 communications card allows you to connect up to 4 MPH2 / MPX™ units as well as monitor and maintain all connected units remotely. Up to 10 sensors (temperature, air humidity, door contacts as well as potential-free input contacts) can be connected.
- The MPH2™ unit has an integrated display. In addition, the optional external RPCBDM-1000 display module can easily be connected and mounted on the rack.
- Special cables with locking mechanisms can be connected to the outputs.
- Depending on the model, the connecting cable for the MPH2 is attached to the housing (cable length 3 m), also permitting a connecting cable can be connected on site (model with connection unit).

- Remote management: Onboard Web Interface, CLI, SNMPv1,2,3, SSH, Telnet, integratable into Avocent ACS, UMG & MPU, DSView, Rack Power Manager, Nform & Trellis as well as Nagios or other management software programs.
- Authentication: local, remote: active directory, LDAP, TACACS, Radius, Kerberos. Encryption: MD5, AES, DES.
- Measurement parameters: Current (A), voltage (V), real power (W), apparent power (VA), consumption (kWh), power factor, frequency and crest factor (only tapes M and R).
 Accuracy: ±1 % (V, A).

MPH2™ models

- MPH2[™] B Metering per phase and per group (only models with >16 A input power).
- MPH2™ C Metering per phase and per group (only models with >16 A input power).
 Each output can also be individually switched remotely.
- MPH2[™] M Metering per phase and per group (only models with >16 A input power) and per output.
- MPH2™ R Metering per phase and per group (only models with >16 A input power) and per output. Each output can also be individually switched remotely.

Material / finish / color

 Closed housing, aluminum profile, finely textured powder-coated top (RAL 7021), Vampamid 6 0024 V0 (UL94) recyclable plastic parts, finely textured and colored (RAL 9005).

Mechanical dimensions

Width x depth x length (mm):56 x 50 x (see table).

Certification

- CE label in accordance with Low Voltage Directive 2006/95/EC.
- EMC Directive 2004/108/EC.
- BV BG.

Standard inclusion

- MPH2™ rack PDU.
- Standard mounting bracket.
- Safety instructions.
- Quickstart guide.

MPH2™ Types for Europe

Model/functions	MPHR	MPHM	MPHC	МРНВ
Input / Group measurement				
Output measurement				
Output switching				

Туре	Input Values		Input Connector	t Connector Output		Length	Order Number
	Voltage	Current		C13	C19		
В	230V	16A	C20 inlet	17	2	916.5	MPHB3241
В	230V	16A	C20 inlet	21		916.5	MPHB3141
В	230V	16A	C20 inlet	30	6	1736.5	MPHB1241
В	230V	16A	IEC 60309 16A 1P+N+G	17	2	916.5	MPHB3242
В	230V	16A	IEC 60309 16A 1P+N+G	21		916.5	MPHB3142
В	230V	16A	IEC 60309 16A 1P+N+G	30	6	1736.5	MPHB1242
В	230V	32A	IEC 60309 32A 1P+N+G	30	6	1736.5	MPHB1243
В	230V	32A	Connection unit	30	6	1736.5	MPHB1260
В	230/400V	3 x 16A	IEC 60309 16A 3P+N+G	30	6	1736.5	MPHB1244
В	230/400V	3 x 32A	IEC 60309 32A 3P+N+G	42		1826.5	MPHB1545
В	230/400V	3 x 32A	IEC 60309 32A 3P+N+G	18	12	1826.5	MPHB1345
В	230/400V	3 x 32A	IEC 60309 32A 3P+N+G	30	6	1826.5	MPHB1245
В	230/400V	3 x 32A	Connection unit	42		1826.5	MPHB1562
В	230/400V	3 x 32A	Connection unit	18	12	1826.5	MPHB1362
В	230/400V	3 x 32A	Connection unit	30	6	1826.5	MPHB1262
C	230V	16A	C20 inlet	8		916.5	MPHC3341
С	230V	16A	C20 inlet	16		1004	MPHC3141
С	230V	16A	C20 inlet	18	6	1736.5	MPHC1141
С	230V	16A	C20 inlet	24		1736.5	MPHC1241
С	230V	16A	IEC 60309 16A 1P+N+G	18	6	1736.5	MPHC1142
C	230V	16A	IEC 60309 16A 1P+N+G	24		1736.5	MPHC1242
C	230V	16A	IEC 60309 16A 1P+N+G	16		1004	MPHC3142
C	230V	32A	IEC 60309 32A 1P+N+G	18	6	1736.5	MPHC1143

Туре	Input \	Values	Input Connector	0	Outputs		Order Number
	Voltage	Current		C13	C19		
2	230V	32 A	IEC 60309 32 A 1P+N+G	24		1736.5	MPHC1243
	230V	32 A	Connection unit	18	6	1736.5	MPHC1160
	230V	32 A	Connection unit	24		1736.5	MPHC1260
	230/400V	3 x 16 A	IEC 60309 16 A 3P+N+G	18	6	1736.5	MPHC1144
	230/400V	3 x 16 A	IEC 60309 16 A 3P+N+G	24		1736.5	MPHC1244
	230/400V	3 x 16 A	Connection unit	18	6	1736.5	MPHC1161
	230/400V	3 x 16 A	Connection unit	24	-	1736.5	MPHC1261
	230/400V	3 x 32 A	IEC 60309 32 A 3P+N+G	18	6	1736.5	MPHC1145
	230/400V 230/400V	3 x 32 A	IEC 60309 32 A 3P+N+G	24	0	1736.5	MPHC1245
·			IEC 60309 32 A 3P+N+G	6	17	1736.5	MPHC1345
	230/400V	3 x 32 A			12		
-	230/400V	3 x 32 A	Connection unit	18	6	1736.5	MPHC1162
-	230/400V	3 x 32 A	Connection unit	24		1736.5	MPHC1262
	230/400V	3 x 32 A	Connection unit	6	12	1736.5	MPHC1362
Л	230V	16 A	C20 inlet	8		916.5	MPHM3341
1	230V	16 A	IEC 60309 16 A 1P+N+G	8		916.5	MPHM3342
1	230V	16 A	C20 inlet	16		1004	MPHM3141
1	230V	16 A	C20 inlet	18	6	1736.5	MPHM1141
1	230V	16 A	C20 inlet	24		1736.5	MPHM1241
Л	230V	16 A	IEC 60309 16 A 1P+N+G	18	6	1736.5	MPHM1142
Л	230V	16 A	IEC 60309 16 A 1P+N+G	24		1736.5	MPHM1242
1	230V	16 A	IEC 60309 16 A 1P+N+G	16		1004	MPHM3142
Л	230V	32 A	IEC 60309 32 A 1P+N+G	18	6	1736.5	MPHM1143
1	230V	32 A	IEC 60309 32 A 1P+N+G	24		1736.5	MPHM1243
Л	230V	32 A	Connection unit	18	6	1736.5	MPHM1160
1	230V	32 A	Connection unit	24		1736.5	MPHM1260
1	230/400V	3 x 16 A	IEC 60309 16 A 3P+N+G	18	6	1736.5	MPHM1144
1	230/400V	3 x 16 A	IEC 60309 16 A 3P+N+G	24	0	1736.5	MPHM1244
1	230/400V	3 x 16 A	Connection unit	18	6	1736.5	MPHM1161
И				24	0		MPHM1261
	230/400V	3 x 16 A	Connection unit			1736.5	
1	230/400V	3 x 32 A	IEC 60309 32 A 3P+N+G	18	6	1736.5	MPHM1145
1	230/400V	3 x 32 A	IEC 60309 32 A 3P+N+G	24		1736.5	MPHM1245
Л	230/400V	3 x 32 A	IEC 60309 32 A 3P+N+G	6	12	1736.5	MPHM1345
И	230/400V	3 x 32 A	Connection unit	18	6	1736.5	MPHM1162
Л	230/400V	3 x 32 A	Connection unit	24		1736.5	MPHM1262
Л	230/400V	3 x 32 A	Connection unit	6	12	1736.5	MPHM1362
!	230V	16 A	C20 inlet	8		916.5	MPHR3341
	230V	16 A	IEC 60309 16 A 1P+N+G	8		916.5	MPHR3342
1	230V	16 A	C20 inlet	16		1004	MPHR3141
1	230V	16 A	C20 inlet	18	6	1736.5	MPHR1141
1	230V	16 A	C20 inlet	24		1736.5	MPHR1241
	230V	16 A	IEC 60309 16 A 1P+N+G	18	6	1736.5	MPHR1142
	230V	16 A	IEC 60309 16 A 1P+N+G	24		1736.5	MPHR1242
	230V	16 A	IEC 60309 16 A 1P+N+G	16		1004	MPHR3142
· !	230V	32 A	IEC 60309 32 A 1P+N+G	18	6	1736.5	MPHR1143
	230V	32 A	IEC 60309 32 A 1P+N+G	24		1736.5	MPHR1243
	230V 230V	32 A	Connection unit	18	6	1736.5	MPHR1160
	230V 230V	32 A			U	1736.5	
			Connection unit	24	•		MPHR1260
	230/400V	3 x 16 A	IEC 60309 16 A 3P+N+G	18	6	1736.5	MPHR1144
	230/400V	3 x 16 A	IEC 60309 16 A 3P+N+G	24		1736.5	MPHR1244
	230/400V	3 x 16 A	Connection unit	18	6	1736.5	MPHR1161
	230/400V	3 x 16 A	Connection unit	24		1736.5	MPHR1261
	230/400V	3 x 32 A	IEC 60309 32 A 3P+N+G	18	6	1736.5	MPHR1145
	230/400V	3 x 32 A	IEC 60309 32 A 3P+N+G	24		1736.5	MPHR1245
	230/400V	3 x 32 A	IEC 60309 32 A 3P+N+G	6	12	1736.5	MPHR1345
1	230/400V	3 x 32 A	Connection unit	18	6	1736.5	MPHR1162
	230/400V	3 x 32 A	Connection unit	24		1736.5	MPHR1262
2	230/400V	3 x 32 A	Connection unit	6	12	1736.5	MPHR1362



DOS20153

MPXTM/MPHTM/MPH2TM/IMSTM – Sensors

- These sensors are designed for tool-less installation in a Knürr Miracle / DCM rack, but is also compatible with all other rack types.
- "Fixed" type sensors are attached to a cable.
- "Modular" type sensors can be connected to the delivered cable.
- Plugged into the RPC-1000 or RPC2 communication card.
- Several sensors can be connected in rows.
- Automatically displayed in the MPX/MPH/ MPH2/IMS software.
- Temperature measurement range: 5 55° C.
- Accuracy: ± 0.5° C.
- Humidity measurement range: 10 95%.
- Accuracy: ± 3.5%.

Note

The sensors are not required for operating the MPX or MPH, MPH2, IMS. However, a communication card is needed.

Standard inclusion

- 1 x sensor with connection cable.
- 1 x instruction manual.

Cable length	Туре	Model	Order No.	UP
3660	Fixed	Temperature sensor, single	SN-Z01	1 unit
5180	Fixed	Temperature sensor, triple	SN-Z02	1 unit
5180	Fixed	Temperature sensor, triple + humidity sensor, single	SN-Z03	1 unit
2000	Modular	Temperature sensor, single	SN-T	1 unit
2000	Modular	Temperature sensor, single + humidity sensor, single	SN-TH	1 unit
2000	Modular	2 x door contact - input module*	SN-2D	1 unit
2000	Modular	3 x digital input	SN-3C	1 unit

^{*} Suitable door contact switch: Order no.: 06.108.115.9



DOS20153

Liebert RPC BDM - 1000 Display Module

- Provides the local display of the monitored data for all connected MPX/MPH/MPH2/IMS systems.
- Operated with a navigation switch.
- Connected via a cable with the RPC, enabling the user to place the displays where needed in the given local space conditions.
- An individual display can be used for up to four MPX/MPH/MPH2/IMS PDUs, which are all connected in a PDU array.

Note

The display module is not required for operating the MPX or MPH, MPH2, IMS. However, a communication card is needed.

- 1 x RPCBDM-1000 display module.
- 1 x connection cable 2 m.
- 1 x mounting kit.

L		Model	Order No.	UP
			RPCBDM-1000	1 unit



DOS20495




DOS20496



DOS20497



DOS20498



DOS20499



DOS20500

SafetyLock™ Connection Cable IEC C13 EU

- Connection cables have integrated protection against accidental disconnection.
- For straight locking from C14 to C13.
- Locking cables are sold in sets of 9 units.

Technical data

- Standard: IEC 60320.
- Load rating: 250 Vac/10 A.
- Operating temperature: -25° C ~ +70° C.
- Extraction force with locking function: up to 120 N.
- Electric power cable: H05VV-F 3G 1.0 mm².
- Flame retardance: Plug: UL 94V-2 or better; cable: UL VW-1, IEC60332-1. Cat F2.

Certification

- ENEC.
- VDE.
- CB scheme.
- RoHS compliant.

Color

- Black/white.
- Other colors available upon request.

Standard inclusion

- 9 x locking cables.

Delivery

- In sets.

L	Model	Order No.	
0.5 m	Black	03.951.450.0,001	9 unit
1.0 m	Black	03.951.450.0,002	9 unit
1.5 m	Black	03.951.450.0,003	9 unit
0.5 m	White	03.951.451.0,001	9 unit
1.0 m	White	03.951.451.0,002	9 unit
1.5 m	White	03.951.451.0,003	9 unit

SafetyLock™ Connection Cable IEC C19 EU

- Connection cables have integrated protection against accidental disconnection.
- For straight locking from C20 to C19.
- Locking cables are sold in sets of 6 units.

Technical data

- Standard: IEC 60320.
- Load rating: 250 Vac/16 A.
- Operating temperature: -25° C ~ +70° C.
- Extraction force with locking function: up to 120 N.
- Electric power cable: H05VV-F 3G 1.5 mm².
- Flame retardance: Plug: UL 94V-2 or better; cable: UL VW-1, IEC60332-1. Cat F2.

- Approvals
 - ENEC.
 - VDE.
 - CB scheme.
 - RoHS compliant.

Color

- Black/white.
- Other colors available upon request.

Standard inclusion

– 6 x locking cables.

Delivery

– In sets.

L	Model	Order No.	UP
0.5 m	Black	03.951.455.0,001	6 unit
1.0 m	Black	03.951.455.0,002	6 unit
1.5 m	Black	03.951.455.0,003	6 unit
0.5 m	White	03.951.456.0,001	6 unit
1.0 m	White	03.951.456.0,002	6 unit
1.5 m	White	03.951.456.0,003	6 unit




DSC00236

SpeedMountKit MPH2, MPE

- Installation of the rack PDUs MPH2 and MPE without tools in Knürr DCM and InstaRack racks.

Rack type	Rack height	Order No. UP
DCM	H2000	039514050001 1 unit
DCM	H2200	039514050003 1 unit
InstaRack	H2000	039514050002 1 unit
InstaRack	H2200	039514050004 1 unit



MPH2 / MPE - Color Coding

MPH2 / MPE – Color Coding

- Option for color coding power supply A or B.Option for color coding the individual phases /
- Installation without tools on MPH2 and MPE.

Design/Color	Order No.	UP
Blue	03.951.476.0.001	20 unit
Red	03.951.476.0.002	20 unit
Yellow	03.951.476.0.003	20 unit
Green	03.951.476.0.004	20 unit
Orange	03.951.476.0.005	20 unit

MPE – Rack PDU

Reliable power distribution for data centers

The MPE Rack PDU is a power distribution unit for data center applications. It provides all the necessary functions of a rack-based power distribution unit and guarantees reliable power distribution. A broad range of IT devices and other sensitive electrical loads can be connected to it.

The MPE offers you the highest level of availability for your critical loads.

- Its high operating temperature of up to 60°C makes it suitable for installation in hot aisles (area at the back of the rack).
- 20 A overload switch for all 32 A models that prevents the overload switch from triggering prematurely at high temperatures and during start-up peaks.
- Output cable with disconnection protection to prevent the IEC60320 connection cable from being unintentionally disconnected.
- Stable aluminum housing supports the mechanical stability of the housing.
- Extra-large wire cross-sectional area of the input cable; in three-phase models, this makes it possible to subject the neutral wire to greater loads in the event that the loads are unbalanced.

Simple physical and electrical installation helps to keep costs down.

- Emerson Network Power supplies the PDUs preinstalled in racks which saves extra work on-site.
- **Flexible cable entry** facilitates installation in the rack.
- Very low unit profile even in the overload switch area
 leaves maximum installation space for other components as well as more space for air supply in the rack.
- Models with fixed connection facilitate customer-side connection of the input cable for special requirements.
- "SpeedMount" function for installation in Knürr DCM / InstaRack saves time and money in on-site installation.
- Great model variety with power supply from up to three-phase 32 A and a number of different outputs – including country-specific with Schuko plug, UK or Switzerland.

INPUT POWER

- 16 to 63A (EU).
- Single-phase and three-phase.

OUTPUT DISTRIBUTOR

- IEC-C13 and IEC-C19, Schuko, UK.
- Combination systems.

MODULARITY

Input cable.





MPE – Rack PDU

- The MPE Rack PDU is a power distribution unit for data center applications. It provides all the necessary functions of a rack-based power distribution unit and quarantees reliable power distribution. A broad range of IT devices and other sensitive electrical loads can be connected to it.
- Special cables with a locking function can be connected to the outputs.
- Depending on the model, the connecting cable of the MPH2 is securely attached to the housing (length of input lead: 3 m) or a connection cable can be connected directly on site (models with connection block).
- The PDU can be installed without any tools in ENP Knürr racks or other housing systems with the corresponding mountings.
- For 32 A models, the individual groups are protected by a 20 A circuit breaker (hydraulic, magnetic).
- The maximum operating temperature is 60°C.

Material / Surface / Color

- Closed housing, aluminum profile, upper section powder-coated in RAL 7021 fine structure, plastic parts Vampamid 60024 V0 (UL94) recyclable, dyed fine structure RAL

Mechanical dimensions

- Width x depth x length (mm) 56 x 50 x (see table).

Standards

- CE conformity: LVD, including the applicable harmonized standards.
- CB certification: IEC 60950-1 (2nd Ed.).
- BV-BG certification (factory inspected).

Input values		Input plug		Outputs		Lengths	Order No.
Voltage	Current		C13	C19	Schuko		
100-240 V	16 A	C20 inlet	18	3		826,5	MPE-3141
100-240 V	16A	C20 inlet	24			826,5	MPE-3241
230 V	16 A	IEC 60309 16A 1P+N+G	18	3		826,5	MPE-3142
230 V	16 A	IEC 60309 16A 1P+N+G	24			826,5	MPE-3242
230 V	32A	IEC 60309 32 A 1P+N+G	36	6		1736,5	MPE-1243
230 V	32A	IEC 60309 32 A 1P+N+G	24	6	3	1736,5	MPE-1543
230 V	32A	IEC 60309 32 A 1P+N+G			18	1736,5	MPE-1643
230 V	32A	Hardwired	36	6		1736,5	MPE-1260
230 V	32A	Hardwired	24	6	3	1736,5	MPE-1560
230 V	32A	Hardwired			18	1736,5	MPE-1660
230/400 V	3 x 16 A	IEC 60309 16 A 3P+N+G	36	12		1736,5	MPE-1144
230/400 V	3 x 16 A	IEC 60309 16 A 3P+N+G	36	6	3	1736,5	MPE-1444
230/400 V	3 x 16 A	IEC 60309 16 A 3P+N+G			18	1736,5	MPE-1644
230/400 V	3 x 16 A	Hardwired	36	12		1736,5	MPE-1161
230/400 V	3 x 16 A	Hardwired	36	6	3	1736,5	MPE-1461
230/400 V	3 x 16 A	Hardwired			18	1736,5	MPE-1661
230/400 V	3 x 32 A	IEC 60309 32A 3P+N+G	36	6		1736,5	MPE-1245
230/400 V	3 x 32 A	IEC 60309 32A 3P+N+G	24	12		1736,5	MPE-1345
230/400 V	3 x 32 A	IEC 60309 32A 3P+N+G	24	6	3	1736,5	MPE-1545
230/400 V	3 x 32 A	IEC 60309 32A 3P+N+G			18	1736,5	MPE-1645
230/400 V	3 x 32 A	IEC 60309 32A 3P+N+G	48			1736,5	MPE-1745
230/400 V	3 x 32 A	Hardwired	36	6		1736,5	MPE-1262
230/400 V	3 x 32 A	Hardwired	24	12		1736,5	MPE-1362
230/400 V	3 x 32 A	Hardwired	24	6	3	1736,5	MPE-1562
230/400 V	3 x 32 A	Hardwired			18	1736,5	MPE-1662
230/400 V	3 x 32 A	Hardwired	48			1736,5	MPE-1762



DOS20495



DOS20496



DOS20497



DOS20498



DOS20499



DOS20500

SafetyLock™ Connection Cable IEC C13 EU

- Connection cables have integrated protection against accidental disconnection.
- For straight locking from C14 to C13.
- Locking cables are sold in sets of 9 units.

Technical data

- Standard: IEC 60320.
- Load rating: 250 Vac/10 A.
- Operating temperature: -25° C ~ +70° C.
- Extraction force with locking function: up to 120 N.
- Electric power cable: H05VV-F 3G 1.0 mm².
- Flame retardance: Plug: UL 94V-2 or better; cable: UL VW-1, IEC60332-1. Cat F2.

Certification

- ENEC.
- VDE.
- CB scheme.
- RoHS compliant.

Color

- Black/white.
- Other colors available upon request.

Standard inclusion

- 9 x locking cables.

Delivery

- In sets.

L	Model	Order No.	UP
0.5 m	Black	03.951.450.0,001	9 unit
1.0 m	Black	03.951.450.0,002	9 unit
1.5 m	Black	03.951.450.0,003	9 unit
0.5 m	White	03.951.451.0,001	9 unit
1.0 m	White	03.951.451.0,002	9 unit
1.5 m	White	03.951.451.0,003	9 unit

SafetyLock™ Connection Cable IEC C19 EU

- Connection cables have integrated protection against accidental disconnection.
- For straight locking from C20 to C19.
- Locking cables are sold in sets of 6 units.

Technical data

- Standard: IEC 60320.
- Load rating: 250 Vac/16 A.
- Operating temperature: -25° C ~ +70° C.
- Extraction force with locking function: up to 120 N.
- Electric power cable: H05VV-F 3G 1.5 mm².
- Flame retardance: Plug: UL 94V-2 or better; cable: UL VW-1, IEC60332-1. Cat F2.

- Approvals
 - ENEC.
 - VDE.
 - CB scheme.
 - RoHS compliant.

Color

- Black/white.
- Other colors available upon request.

Standard inclusion

- 6 x locking cables.

Delivery

– In sets.

L	Model	Order No.	UP
0.5 m	Black	03.951.455.0,001	6 unit
1.0 m	Black	03.951.455.0,002	6 unit
1.5 m	Black	03.951.455.0,003	6 unit
0.5 m	White	03.951.456.0,001	6 unit
1.0 m	White	03.951.456.0,002	6 unit
1.5 m	White	03.951.456.0,003	6 unit

DI-STRIP® – Basic Rack-PDU

Robust PDUs with useful equipment features

Features

- Closed sheet-steel extrusions and ideal integration into Knürr rack systems deliver high stability and torsional strength.
- Best possible conductivity: Fulllength brass busbar provided with many models.
- Double spring contacts for reliable and low contact resistance

The DI-STRIP product family meets a broad range of data center power distribution requirements for IT applications, computer networking, laboratories and home sector.

Specially configured for the growing number of electronic components in network switching racks or server racks. Available with different accessories, such as circuit breakers, overvoltage protection, mains filter, master-slave function, emergency stop switch, fault-current circuit-breaker, local and remote power metering.



INPUT POWER

- Single-phase or three-phase.■ Up to 22 kVA.
- Simple input supply.



OUTPUT DISTRIBUTOR

- NEMA 5-20R single-phase, IEC C13 and C19, combination systems.

 Schuko, France, Switzerland.



MODULARITY

■ More connectivity with expansion unit for Basic Rack PDU GST18.






FORM FACTOR

- Vertical mounting (0 U).
- Rack installation.
- Workstation mounting.



LOCAL MONITORING

■ Fixed display.





REMOTE MONITORING

■ Secure Web and SNMP interfaces with Liebert Nform.




OVERLOAD PROTECTION

■ Circuit breakers/fuses per branching cable/output as required.

Benefits

- Optimal phase distribution across the entire rack with color-coded identification of the individual phases.
- Up to 48 different plug options per PDU: shortens the cable distance between the PDU and the consumer
- One of the most compact PDUs on the market: measures only 44.4 x 45.5 mm, which saves space even on a 600 mm-wide rack.
- Simple and quick installation on the rack extrusion: reduces installation and wiring costs.



Highest possible security and availability with:


- Closed sheet-steel extrusions that deliver high stability and torsional flexibility.
- Extensive certification compliant with the international Standard.
- Double spring contacts for reliable and low contact resistance.
- Unbalanced load monitoring prevents feed-cable overload of 3-phase feed (only DI-STRIP versions M and RM).
- Optimal load monitoring for server installation (only DI-STRIP versions M and RM).
- Individual output-backup with DI-STRIP BladePower and Pizza Power.

Maximum flexibility attained due to:


- Internationally compatible configurations and options.
- Power cable lengths of 2.5 m or 4 m for more spatial flexibility.
- Rotating current indicator in 90° steps (only M and RM DI-STRIP versions).
- Tool-less installation, which means quick and easy extension in the rack (only with DI-STRIP HighPower).

Extremely low operating costs:

- Installation in the rack is rapid and easy requiring minimal space and reduced installation time.
- Automatic background-light reduction reduces the rack PDU power loss (only with M and RM DI-STRIP versions).
- Especially flat housing extrusion, providing full accessibility to the 19" level on 600 mm wide server racks.




Reliable power distribution at full power delivered by full-length brass busbars.



Can be fitted to a rack or workstation.



Highly compact construction; minimizes space requirements in the rack.



Color-coded phase allocation (L1, L2, L3).

DI-STRIP®

European Equipment Models

Page 230 Page 231 Page 231
Page 231
Page 231
and Page 232
and Page 232
and Page 233
and Page 233
and Page 234
and Page 234
and Page 235
Page 235
Page 236
and Page 237
Page 238
Page 238
Page 239
Page 239
3



DOS20062



DOS00458



DOS00460



DOS20102

DI-STRIP® Euro Socket System, IEC 320

- Optionally with illuminated switch; 2-pole switching.
- 19" installation option.
- Euro socket combinations of IEC 320 C13 and C19 sockets.
- Feed cable: H05VV-F 3G 1.5/2.5 mm².
- Feed cable: 2.5 m / 5 m.

Material / Finish

- Housing: closed sheet steel extrusion, zinc-passivated, powder-coated texture.
- Plastic parts: Vampamid 6 0024 VO (UL94), recyclable.

Dimensions

- Height: 45.5 mm.
- Width of housing: 44.4 mm (= 1 U).

Approvals/certificates


- CE label in accordance with Low Voltage Directive 2006/95/EC.
- EMC Directive 2004/108/EC.
- BV BG.
- CB scheme.
- CSA (only models with IEC60320 input).

Color

- Enclosure: RAL 7035, light-gray.
- Plastic parts: RAL 7021 dark-gray.

Standard inclusion

- 1 x socket strip.
- 2 x mounting brackets.



DOS20126

DI-STRIP® TriplePower® Euro Socket System

- Feed cable: H05VV-F 5 G 2.5 mm².
- Feed cable: 2.5 m (optional with IEC60309 plug, 3Ph/N/PE 6h).
- Easy mounting on the rack extrusion.
- Standard feed 3 x 16 A.
- Ideal for implementing redundancy (e.g. 96 A with redundant feed).
- Color-coded phase allocation.
- Optimum distribution across the entire rack height (23 U and 41 U).
- Alternative to 3-phase GST18 system.

Material/Finish

- Housing: closed sheet steel extrusion, zinc-passivated, powder-coated texture.
- Plastic parts: Vampamid 6 0024 VO (UL94), recyclable.

Dimensions

- Height: 45.5 mm.
- Width of housing: 44.4 mm (= 1 U).

Approvals/certificates

- CE label in accordance with Low Voltage Directive 2006/95/EC.
- EMC Directive 2004/108/EC.
- BV BG.
- CB scheme.
- IEC 320.


Color

- Enclosure: RAL 7035, light-gray.
- Plastic parts: RAL 7021 dark-gray.

Load rating

- 100-240/173-415 Vac.
- Input: 3 x 16 A.
- Output: 10 A (C13).
- Output: 16 A (C19 / Schuko).

- 1 x socket strip.
- 2 x mounting brackets.



DOS20158



DOS20159

Knürr DI-STRIP® PizzaPower®

- Individually fused thermal circuit breaker that can be reset in accorandance with IEC60934.
- Feed cable: H05VV-F 5 G 4 mm².
- Feed cable: 4 m.

Material / Finish

 Enclosure: sheet steel, zinc passivated, powder-coated.

Dimensions

- Height: approx. 60 mm.
- Width of housing: 84 mm.
- Height with cable: approx. 176 mm.

Color

- Enclosure: RAL 9005, black.

Certification


- CE label in accordance with Low Voltage Directive 2006/95/EC.
- EMC Directive 2004/108/EC.
- BV BG (only without plug).

Load rating

- 100-240 / 173-415 Vac.
- Input: 1 x 32 A or 3 x 32 A.
- Output: 10 A (C13).
- Output: 16 A (C19).

Standard inclusion

- 1 x socket strip (PDU).
- 2 x mounting brackets.
- 1 x 19" mounting bracket (additionally with 19" installation option).
- 1 x instruction manual.



DOS20153



DOS20155

Knürr DI-STRIP® BladePower®

- IEC 320 sockets (10 A and 16 A).
- Individually fused via thermal circuit breaker that can be reset in accorandance with IEC 60934.
- Feed cable: H05VV-F 5 G 4 mm².
- Feed cable: 4 m.
- With IEC60309 plug, 1Ph/N/PE 6h blue, 3Ph/N/PE 6h red.

Material / Finish

 Housing: sheet steel, zinc passivated, powder-coated.

Dimensions

- Height: approx. 60 mm.
- Width of housing: 84 mm.

Color

- Enclosure: RAL 9005, black.

Approvals

- CE label in accordance with Low Voltage Directive 2006/95/EC.
- EMC Directive 2004/108/EC.
- BV GS.
- CSA NRTL/C (only without plug).

Load rating

- 100-240 / 173-415 Vac.
- Input: 1 x 32 A or 3 x 32 A.
- Output: 10 A / 16 A.

- 1 x socket strip (PDU).
- 2 x mounting brackets.
- 1 x 19" mounting bracket (additionally with 19" installation option).
- 1 x instruction manual.



DOS00403

Knürr DI-STRIP® Classic

- Optionally with illuminated switch; 2-pole switching.
- Socket rotation: 45°.
- Feed cable: H05VV-F 3G 1.5 mm².
- Optionally with Euro plug, IEC320 for UPS application.

Material / Finish

- Housing: closed sheet steel extrusion, zinc-passivated, powder-coated texture.
- Plastic parts: Vampamid 6 0024 VO (UL94).
- Internal conductor: full-length busbars, brass.

Dimensions

- Distance between sockets: 100 mm.
- Height: 45.5 mm.
- Width of housing: 44.4 mm (= 1 U).
- Feed cable: 2.5 m.

Approvals/certificates

- CE label in accordance with Low Voltage Directive 2006/95/EC.
- EMC Directive 2004/108/EC.
- BV BG.
- CB scheme.
- VDE GS.

Color

- RAL 7035, light-gray.

Load rating

- 100-240 Vac/16 A (output Schuko and UTE).
- 100-240 Vac/10A (outputs Switzerland).

Standard inclusion

- 1 x socket strip.
- 2 x mounting brackets.



DOS00401

with switch.

Knürr DI-STRIP® Compact

- Optionally with illuminated switch; 2-pole switching.
- 19" installation option (for length 483 mm).
- 2 versions: standard side panel or design side panel.
- Socket rotation: 45°.
- Feed cable: H05VV-F 3G 1.5 mm².
- Molded right angle plug.
- Optionally with Euro plug, IEC320 for UPS applications.

Material / Finish

- Housing: closed sheet steel extrusion, zinc-passivated, powder-coated texture.
- Plastic parts: Vampamid 6 0024 VO (UL94), recyclable.
- Internal conductor: full-length busbars, brass.

Dimensions

- Distance between sockets: 50 mm.
- Height: 45.5 mm.
- Width of housing: 44.4 mm (= 1 U).
- Feed cable: 2.5 m.

Approvals/certificates

- CE label in accordance with Low Voltage Directive 2006/95/EC.
- EMC Directive 2004/108/EC.
- BV BG.
- CB scheme.
- VDE GS.

Color combination

- Final digit of order number .1: RAL 7035, light-gray.
- Final digit of order number .6: housing RAL 2003 pastel orange.
- Plastic parts: RAL 7035, light-gray.

Load rating

- 100-240 Vac/16 A (output Schuko and UTE).
- 100-240 Vac/10 A (outputs Switzerland).

- 1 x socket strip.
- 2 x mounting brackets.



DOS20065

with FI circuit breaker

Knürr DI-STRIP® Protector FI

Protector FI

- Fault-current circuit breaker for user protection.
- Protection against indirect contact by disconnection of the circuit when inadmissibly high contact voltage occurs through bodily contact with electrical equipment.
- Additional protection against direct contact.
- Residual operating current Ig = 10 mA for alternating and pulsating direct fault currents.
- 19" installation option (for length 483 mm).
- Socket rotation: 45°.
- Feed cable: H05VV-F 3G 1.5 mm².
- Molded right angle plug.

Material/ Finish

- Housing: closed sheet steel extrusion, zinc-passivated, powder-coated texture.
- Plastic parts: Vampamid 6 0024 VO (UL94), recyclable.
- Internal conductor: full-length busbars, brass.

Dimensions

- Distance between sockets: 50 mm.
- Height: 78 mm.
- Width of housing: 44.4 mm (= 1 U).
- Feed cable: 2.5 m.

Approvals/certificates

- CE label in accordance with Low Voltage Directive 2006/95/EC.
- EMC Directive 2004/108/EC.
- BV BG.
- CB scheme.

Color combination

- Final digit of order number .1: RAL 7035, light-gray.
- Plastic parts: RAL 7035, light gray.

Load rating

- 100-240 Vac/16 A.

Standard inclusion

- 1 x socket strip.
- 2 x mounting brackets.



DOS00692

with circuit breaker.

Knürr DI-STRIP® Protector LS

Protector LS

- Circuit breaker for overload and short circuit.
- Protects cables and lines by switching off rapidly in the event of a short circuit and defined delayed switch-off when overloads occur.
- Circuit breaker: 16 A.
- Trip characteristics: type B, 2-pole.
- 19" installation option (for length 483 mm).
- Socket rotation: 45°.
- Feed cable: H05VV-F 3G 1.5 mm².
- Molded right angle plug.

Material/ Finish

- Housing: closed sheet steel extrusion, zinc-passivated, powder-coated texture.
- Plastic parts: Vampamid 6 0024 VO (UL94), recyclable.
- Internal conductor: full-length busbars, brass.

Dimensions

- Distance between sockets: 50 mm.
- Height: 78 mm.
- Width of housing: 44.4 mm (= 1 U).
- Feed cable: 2.5 m.

Approvals/certificates

- CE label in accordance with Low Voltage Directive 2006/95/EC.
- EMC Directive 2004/108/EC.
- BV BG.
- CB scheme.
- VDE GS.

Color combination

- Final digit of order number .1: RAL 7035, light-gray.
- Plastic parts: RAL 7035, light gray.

Load rating

- 100-240 Vac/16 A.

- 1 x socket strip.
- 2 x mounting brackets.



DOS00693

Knürr DI-STRIP® Protector FI / LS

Protector FI / LS

- Fault current switch and circuit breaker.
- Provides a combination of user, overload and short circuit protection.
- Residual operating current Ig = 30 mA for alternating and pulsating direct fault currents.
- Circuit breaker 16 A (Schuko and France) / 10A (Switzerland).
- Trip characteristics, type B, 2-pole.
- 19" installation option (for length 483 mm).
- Socket rotation: 45°
- Feed cable: H05VV-F 3G 1.5 mm².
- Molded right angle plug.

Material / Finish

- Housing: closed sheet steel extrusion, zinc-passivated, powder-coated texture.
- Plastic parts: Vampamid 6 0024 VO (UL94), recyclable.
- Internal conductor: full-length busbars, brass.

Dimensions

- Distance between sockets: 50 mm.
- Height: 78 mm.
- Width of housing: 44.4 mm (= 1 U).
- Feed cable: 2.5 m.

Approvals/certificates

- CE label in accordance with Low Voltage Directive 2006/95/EC.
- EMC Directive 2004/108/EC.
- BV BG.
- CB scheme.

Color combination

- Final digit of order number .1: RAL 7035, light-gray.
- Plastic parts: RAL 7035, light-gray.

Load rating

- 100-240 Vac/16 A (Schuko and France).
- 100-240 Vac/10 A (Switzerland).

Standard inclusion

- 1 x socket strip.
- 2 x mounting brackets.



DOS20059

Knürr DI-STRIP® Protector Emergency Stop

- With 2-pole emergency stop switch for user protection.
- For manually disconnecting consumers in an emergency.
- Phase and neutral conductors are separated safely.
- Switch must be intentionally unlocked to restart.
- 19" installation option (for length 483 mm).
- Socket rotation: 45°.
- Feed cable: H05VV-F 3G 1.5 mm².
- Molded right angle plug.

Material / Finish

- Housing: closed sheet steel extrusion, zinc-passivated, powder-coated texture.
- Plastic parts: Vampamid 6 0024 VO (UL94), recyclable.
- Internal conductor: full-length busbars, brass.

- Dimensions - Distance between sockets: Classic: 100 mm, Compact: 50 mm.
 - Height: 101 mm.
 - Width of housing: 44.4 mm (= 1 U).
 - Feed cable: 2.5 m.

Approvals/certificates

- CE label in accordance with Low Voltage Directive 2006/95/EC.
- EMC Directive 2004/108/EC.
- BV BG.
- CB scheme.

Color combinations

- Final digit of order number .1: RAL 7035, light gray.
- Plastic parts: RAL 7035, light gray.

Load rating

- 100-240 Vac/16 A.

- 1 x socket strip.
- 2 x mounting brackets.



DOS00456

Knürr DI-STRIP® Protector Emergency Stop FI /LS

- With 2-pole emergency stop switch for user protection.
- For protecting operating personnel.
- For manually disconnecting consumers in an emergency.
- Phase and neutral conductors are separated safely.
- Switch must be intentionally unlocked to restart.
- Socket rotation: 45°.
- Feed cable: H05VV-F 3G 1.5 mm².
- Molded right angle plug.

Material/Finish

- Housing: closed sheet steel extrusion, zinc-passivated, powder-coated texture.
- plastic parts: Vampamid 6 0024 VO (UL94), recyclable.
- Internal conductor: full-length busbars, brass.

Dimensions

- Distance between sockets: Compact: 50 mm.
- Height: 101 mm.
- Width of housing: 44.4 mm (= 1 U)
- Feed cable: 2.5 m.

Approvals/certificates

- CE label in accordance with Low Voltage Directive 2006/95/EC.
- EMC Directive 2004/108/EC.
- BV BG.
- CB scheme.

Color combinations

- Final digit of order number .1:RAL 7035, light-gray.
- Plastic parts: RAL 7035, light-gray.

Additionally:

- With 2-pole fault-current switch and circuit breaker
- Provides a combination of user, overload and short circuit protection.

Load rating

- 100-240 Vac/16 A.

Standard inclusion

- 1 x socket strip.
- 2 x mounting brackets.



DOS20061

Knürr DI-STRIP® Power Cleaner

- High-frequency glitches generally occur in switching processes ranging from 100 kHz to 5 MHz. This high-frequency rate overloads the mains frequency and affects adjacent electronic equipment. The mains filter attenuates this high-frequency rate.
- The attenuation behavior is harmonized with the typical interference spectrum.
- The mains filter works in both directions: where glitches from the equipment to the socket strip are also filtered from the mains.
- 19" installation option (for length 483 mm).
- Socket rotation: 45°.
- Feed cable: H05VV-F 3G 1.5 mm².
- Molded right angle plug.

Material / Finish

- Housing: closed sheet steel extrusion, zinc-passivated, powder-coated texture.
- Plastic parts: Vampamid 6 0024 VO (UL94), recyclable.
- Internal conductor: full-length busbars, brass.

Dimensions

- Distance between sockets: 50 mm.
- Height: 45.5 mm.
- Width of housing: 44.4 mm (= 1 U).
- Feed cable: 2.5 m.

Approvals/certificates

- CE label in accordance with Low Voltage Directive 2006/95/EC.
- EMC Directive 2004/108/EC.
- BV BG.
- CB scheme.

Color combination

- Final digit of order number .1: RAL 7035, light-gray.
- Final digit of order number .6: housing RAL 2003 pastel orange.
- Plastic parts: RAL 7035, light-gray.

Technical data

- Nominal voltage: max. 250 Vac, 50 Hz.
- Nominal current, max. 16 A.
- Filter compliant with VDE 0565-3 (EN 60939-1).

- 1 x socket strip.
- 2 x mounting brackets.
- 2 x 19" mounting brackets (additionally with 19" installation option).



DOS20068

with overvoltage protection

Knürr DI-STRIP® Safety Basic

- For protection against transient overvoltage from the mains, which, for example, are caused by switching machines on and off.
- When critical overvoltages occur, the connection to the mains is cut off.
- Once the protective conductor has been triggered, the green function display light is not illuminated. Thus, the socket strip can no longer be used.*
- Basic equipment protection is classified as class 3 (category D).
- For optimal protection, class 1 and 2 (categories B and C) protective equipment must be installed in the building.
- 19" installation option (for length 483 mm).
- Socket rotation: 45°.
- Feed cable: H05VV-F 3G 1.5 mm².
- Molded right angle plug.

Material / Finish

- Housing: closed sheet steel extrusion, zinc-passivated, powder-coated texture.
- plastic parts: Vampamid 6 0024 VO (UL94), recyclable.
- Internal conductor: full-length busbars, brass.

Dimensions

- Distance between sockets: 50 mm.
- Height: 45.5 mm.
- Width of housing: 44.4 mm (= 1 U).

Approvals/certificates

- CE label in accordance with Low Voltage Directive 2006/95/EC.
- EMC Directive 2004/108/EC.
- BV BG.
- CB scheme.

Color combination

- Final digit of order number .1: RAL 7035, light-gray.
- Final digit of order number .6: housing RAL 2003 pastel orange.
- Plastic parts: RAL 7035, light-gray.

Technical data

- Appliance class: Type 3 as per DIN EN 61643-11.
- Requirement class: category D as per VDE 0675-6.
- Mains voltage: 230 VAC.
- Nominal current, max. 16 A.
- Discharge surge current (8/20 μs): 10 kA.
- Reaction time: < 25 ns.
- Safety level (at 100 A varistor peak current):
 L with respect to N: < 800 V, L / N with respect to PE: < 1500 V.

- 1 x socket strip.
- 2 x mounting brackets.

^{*} Send the socket strip to the manufacturer for the protective conductor to be replaced!



DOS20069

Knürr DI-STRIP® Safety Standard

- Standard safety models consist of a combined overvoltage protection/mains filter element.
- Protects against transient overvoltages from the mains, which, for example, are caused by switching machines on and off.
- When critical overvoltages occur, connection to the mains is cut off.
- Once the protective conductor has been triggered, the green function display light is not illuminated. The socket strip can thus no longer be used.*
- Basic equipment protection is classified as class 3 (category D).
- For optimal protection, class 1 and 2 (categories B and C) protective equipment must be installed in the building.
- High-frequency glitches are generally caused by switching processes in an operation from 100 kHz to 5MHz.
- This high-frequency rate overloads the mains frequency and affects adjacent electronic equipment. The mains filter attenuates this high-frequency rate.
- The attenuation behavior is harmonized with the typical interference spectrum.
- 19" installation option (for length 483 mm).
- Socket rotation: 45°.
- Feed cable: HO5VV-F 3G 1.5 mm².
- Molded right angle plug.

Material/Finish

- Housing: closed sheet steel extrusion, zinc-passivated, powder-coated texture.
- Plastic parts: Vampamid 6 0024 VO (UL94), recyclable.
- Internal conductor: full-length busbars, brass.

Dimensions

- Distance between sockets: 50 mm.
- Height: 45.5 mm.
- Width of housing: 44.4 mm (= 1 U).
- Feed cable: 2.5 m.

Approvals/certificates

- CE label in accordance with Low Voltage Directive 2006/95/EC.
- EMC Directive 2004/108/EC.
- BV BG.
- CB scheme.

Color combination

- Final digit of order number .1: RAL 7035, light-gray.
- Final digit of order number .6: housing RAL 2003 pastel orange.
- Plastic parts: RAL 7035, light-gray.

Technical data

- Mains voltage: 230 VAC.
- Nominal current: max. 16 A / 10 A.
- Discharge surge current (8/20 μs): 10 kA.
- Reaction time: < 25 ns.
- Safety level (at 100 A varistor peak current): L with respect to N: < 800 V, L / N with respect to PE: < 1500 V.
- Overvoltage protection
- Appliance class: Class 3 as per DIN EN 61643-11.
- Requirement class: Category D as per VDE 0675-6.
- Mains filter: as per VDE 0565 (EN 60939).

- 1 x socket strip.
- 2 x mounting brackets.

 $^{^{\}ast}$ Send the socket strip to the manufacturer for the safety arrester to be replaced!



DOS20070

Knürr DI-STRIP® Master-Slave

- Slave plugs will switch on if master switches on.
- - The master consumer's power intake must always exceed the switch-on threshold. When switching off the master consumer, the power intake must fall below the switch-off threshold.
 - 19" installation option (for length 483 mm).
- Socket rotation: 45°.
- Feed cable: H05VV-F 3G 1.5 mm².
- Molded right angle plug.

Material / Finish

- Housing: closed sheet steel extrusion, zinc-passivated, powder-coated texture.
- Plastic parts: Vampamid 6 0024 VO (UL94), recyclable.
- Internal conductor: full-length busbars, brass.

Dimensions

- Distance between sockets: 50 mm.
- Height: 45.5 mm.
- Width of housing: 44.4 mm (= 1 U).
- Feed cable: 2.5 m.

Approvals/certificates

- CE label in accordance with Low Voltage Directive 2006/95/EC.
- EMC Directive 2004/108/EC.
- BV BG.
- CB scheme.
- VDE GS.

Color combination

- Final digit of order number .1: RAL 7035, light-gray.
- Plastic parts: RAL 7035, light-gray.

Load rating

- Max. 250 Vac/16 A.

Technical data

- Switching-threshold setting range
- On: 20 200 mA (approx. 55 mA on delivery).
- Off: 16 160 mA (approx. 44 mA on delivery).
- Switching delay: 550 ms, \pm 20 %.
- Electronic module: 2-pole switching.

Standard inclusion

- 1 x socket strip.
- 2 x mounting brackets.



DOS00325

with master-slave overvoltage protection and mains filter.

Knürr DI-STRIP® Combi

- Master-slave with overvoltage protection and mains filter.
- Automatic consumer switching.
- Combines Master-Slave (page 261) and Safety Standard (page 260) functions.
- Socket rotation: 45°.
- Feed cable: H05VV-F 3G 1.5 mm².
- Molded right angle plug.

Material / Finish

- Housing: closed sheet steel extrusion, zinc-passivated, powder-coated texture.
- Plastic parts: Vampamid 6 0024 VO (UL94), recyclable.
- Internal conductor: full-length busbars, brass.

Dimensions

- Distance between sockets: 50 mm.
- Height: 45.5 mm.
- Width of housing: 44.4 mm (= 1 U).
- Feed cable: 2.5 m.

Approvals/certificates

- CE label in accordance with Low Voltage Directive 2006/95/EC.
- EMC Directive 2004/108/EC.
- BV BG.
- CB scheme.

Color combination

- Final digit of order number .1: RAL 7035, light-gray.
- Plastic parts: RAL 7035, light-gray.

Technical data

- With overvoltage protection and mains filter.
- Mains voltage: max. 250 VAC.
- Nominal current: 16 A.
- Requirement class: D (protection as per VDE 0675).
- Surge current resistance (8/20 μs wave): Max. 10 kA.
- Protection level (1.5/50 μs wave):
- < 1500 V (L + N against PE).</p>
- Master-slave function:
- Switching-threshold setting range
- On: 20 200 mA (approx. 55 mA on delivery).
- Off: 16 160 mA (approx. 44 mA on delivery).
- Switching delay: 550 ms ± 20%.
- Electronic module: 2-pole switching.

- 1 x socket strip.
- 2 x mounting brackets.



DOS80002

Knürr DI-STRIP® M

- Large LCD display for clear view.
- Effective metering of alternating current displayed per phase (single-phase or 3-phase, depending on model).
- LCD display rotation in 90° steps.
- Display contrast can be adjusted.
- Unbalanced-load warning display with 3-phase model.
- Signals indicate load changes.
- Automatic reduction of background light.
- Feed cable: 4 m H05VV—F 5 G 4 mm² (PizzaPower M).
- Feed cable: 2.5 m H05VV-F 5 G 2.5 mm² (TriplePower M).
- Feed cable: 2.5 m H05VV-F 3G 1.5 mm²
 (DI-STRIP Compact M, DI-STRIP IEC320 M).

Material/Finish

- PizzaPower® model; Housing: sheet steel, zinc-passivated, powder-coated.
- Other models: Housing: closed sheet steel extrusion, zinc-passivated, powder-coated texture.
- Plastic parts: Vampamid 6 0024 VO (UL94), recyclable.

Approvals/certificates

- CE label in accordance with Low Voltage Directive 2006/95/EC.
- EMC Directive 2004/108/EC. EN61326-1, EN61000-3-2, EN61000-3-3.
- FCC Class B.
- CB scheme (TriplePower M, DI-STRIP compact M, IEC320M, ampere meter GST18i).

Color

- PizzaPower M model; Housing: RAL 9005 black.
- Other models; Housing: RAL 7035 light-gray.
- Plastic parts: RAL 7021 dark-gray.

Standard inclusion

- 1 x socket strip with ampere meter.
- 2 x mounting brackets.
- 2 x 19" mounting brackets (with 19" installation option).

Note

Other models (e.g C 19 outputs) available on request.



DOS80002

Knürr DI-STRIP® RM

- Displays real RMS value for the alternating current per phase.
- LCD display rotation in 90° steps.
- Display bright/dark switchover.
- Warning display for unbalanced load.
- Signals indicate load changes.
- Automatic darkening of background light for energy saving.

Data interface:

- The plug strip can be integrated into the network via an RJ45 plug.
- Access is possible without special software via a remote browser.
- Three variable limit values and a warning for unbalanced loads can be specified.
- The module enables access for up to 5 users or administrators; access is password-protected.
- The software displays the name and location of the PDU; this information can be entered by an administrator.
- The user can specify a static IP address or access using DHCP.
- Firmware updates can be made via a web browser.
- Supported protocols: HTTP, SNMP (Traps, SET, GET), Syslog.

Material / Finish

- PizzaPower model; Housing: sheet steel, zinc-passivated, powder-coated.
- Other models; Housing: closed sheet steel extrusion, zinc-passivated, powder-coated texture.
- Plastic parts: Vampamid 6 0024 VO (UL94), recyclable.

Dimensions

- Width: 84 mm (PizzaPower), 44.4 mm (others).
- Height: 60 mm (PizzaPower), 44.4 mm (others).

Color

- PizzaPower model; Housing: RAL 9005 black.
- Other models; Housing: RAL 7035 light-gray.
- Plastic parts: RAL 7021 dark-gray.

Approvals

- CE label in accordance with Low Voltage Directive 2006/95/EC.
- EMC Directive 2004/108/EC.
- BV BG.

- 1 x socket strip (PDU) with remote ampere meter.
- 1 x mounting bracket.
- 1 x instruction manual.

DI-STRIP Model		Values 	Input Connector			Outputs						F2 1	9" Safe	Order No.
	Voltage	Current		C13	C19	Schuko	UTE	Type 13						
			>											
iuro plug IEC320 s									222					02.500.005
	230V	16 A	Schuko CEE7/7	6					333					03.600.006
	230V	16 A	Schuko CEE7/7	9					483					03.602.009
With feed cable	230V	10 A	IEC60320 C13	12					483					03.600.312
	230V	16 A	IEC60320 C19	15	3				783					03.600.418
	230V	16 A	IEC60309 1ph/N/PE 6h	15	3				783		_			03.600.518
Euro input in plug	230V	10 A	IEC60320 C14 inlet	6					383					03.622.006
oanel	230V	10 A	IEC60320 C14 inlet	9					483		_			03.622.009
	230V	10 A	IEC60320 C14 inlet	6					333					03.622.706
Euro input on side	230V	10 A	IEC60320 C14 inlet	9					433					03.622.709
oanel	230V	10 A	IEC60320 C14 inlet	6					383					03.624.706
	230V	10 A	IEC60320 C14 inlet	9					483		-			03.624.709
With overload protection 10 A	230V	10 A	Schuko CEE7/7	10					483	•	•	ı	•	03.632.010
GST18 input n side panel	230V	16 A	GST18	6					383		٠			03.600.206
riplePower (techn	ical description	n on page 230))											
	230/400V	3 x 16 A	none	24					1033					03.600.024
	230/400V	3 x 16 A	none	48					1833					03.600.048
	230/400V	3 x 16 A	IEC60309 3ph/N/PE 6h	24					1033					03.600.824
	230/400V	3 x 16 A	IEC60309 3ph/N/PE 6h	48					1833					03.600.848
	230/400V	3 x 16 A	IEC60309 3ph/N/PE 6h	18	6				1133					03.600.524
	230/400V	3 x 16 A	IEC60309 3ph/N/PE 6h	36	6				1733					03.600.542
	230/400V	3 x 16 A	IEC60309 3ph/N/PE 6h		6				483					03.600.506
	230/400V	3 x 16 A	IEC60309 3ph/N/PE 6h			12			833					03.300.812
	230/400V	3 x 16 A	IEC60309 3ph/N/PE 6h	18	3				833					03.600.521
	230/400V	3 x 16 A	IEC60309 3ph/N/PE 6h	18		3			833					03.300.521
	230/400V	3 x 16 A	IEC60309 3ph/N/PE 6h	21					833		_			03.600.821
	230/400V	3 x 16 A	IEC60309 3ph/N/PE 6h	45					1733		_			03.600.845
	230/400V	3 x 16 A	IEC60309 3ph/N/PE 6h	36		6			1733					03.300.542
PizzaPower (techni			iccoosos spii/iv/i c oii	30		0			1755		_			03.300.342
-izzarowei (tecilii	230V	32 A	IEC60309 1ph/N/PE 6h	7					400					03.631.007
	230V 230V	32 A		7					400		_			03.631.807
			none		4						_	'		
	230V	32 A	IEC60309 1ph/N/PE 6h	12	4				720					03.631.124
	230V	32 A	IEC60309 1ph/N/PE 6h	24					960					03.631.240
	230V	32 A	IEC60309 1ph/N/PE 6h	21	4				1017		_			03.631.214
	230/400V	3 x 32 A	IEC60309 3ph/N/PE 6h	21					933		_			03.631.021
	230/400V	3 x 32 A	none	21					933		_			03.631.821
	230/400V	3 x 32 A	IEC60309 3ph/N/PE 6h		6				408		_			03.631.006
	230/400V	3 x 32 A	IEC60309 3ph/N/PE 6h	9	12				939					03.631.912
	230/400V	3 x 32 A	IEC60309 3ph/N/PE 6h	36					1362					03.631.360
	230/400V	3 x 32 A	IEC60309 3ph/N/PE 6h	18	6				1002					03.631.186
BladePower (techn														
	230V	32 A	IEC60309 1ph/N/PE 6h	2	3				375		_	ı		03.630.005
	230/400V	3 x 32 A	IEC60309 3ph/N/PE 6h	6	9				740					03.630.015
	230V	32 A	none	2	3				375		_	ı		03.630.805
	230/400V	3 x 32 A	none	6	9				740					03.630.815
Classic (technical d														
	230V	16 A	Schuko CEE7/7			17			1783					03.300.067
	230V	16 A	Schuko CEE7/7			13			1383		-			03.300.063
	230V	16 A	Schuko CEE7/7			9			983					03.300.059
	230V	16 A	Schuko CEE7/7			5			583					03.300.055
	230V	16 A	Schuko CEE7/7			16			1733					03.302.066
	230V	16 A	Schuko CEE7/7			12			1333					03.302.062
	230V	16 A	Schuko CEE7/7			8			933					03.302.058
	230V	16 A	Schuko CEE7/7			4			533					03.302.054

DI-STRIP Model	Input \	/alues	Input Connector		Outputs			L	S	F1	F2	19"	Safe	Order No.
	Voltage	Current		C13 C19	Schuko		Type 13							
Classic (technical d		-	Caballa CEE7/7			12		1202		_				02.400.062.3
	230V	16 A	Schuko CEE7/7			13		1383					-	03.400.063.
	230V	16 A	Schuko CEE7/7			9		983		-			-	03.400.059.
	230V	16 A	Schuko CEE7/7			5		583		-			-	03.400.055
	230V	16 A 10 A	Schuko CEE7/7			8	12	933		-			-	03.402.058
	230V 230V	10 A	SEV 1011 T12 SEV 1011 T12				13 9	1383 983		-				03.701.063 03.701.059
	230V 230V	10 A	SEV 1011 T12				5	583		-				03.701.059
	230V 230V	10 A	SEV 1011 T12				16	1733		-				03.701.055
	230V 230V	10 A	SEV 1011 T12				8	933		-				03.703.000
Compact (technica			3LV 1011 112				0	333		-				05.705.056
compact (technica	230V	16 A	Schuko CEE7/7		15			883						03.300.015
	230V	16 A	Schuko CEE7/7		11			732		_				03.300.013
	230V	16 A	Schuko CEE7/7		11			683						03.300.111
	230V	16 A	Schuko CEE7/7		7			532						03.300.117
	230V	16 A	Schuko CEE7/7		7			483			_			03.300.007
	230V	16 A	Schuko CEE7/7		8			483				_		03.300.007
	230V	16 A	Schuko CEE7/7		4			382		_		_		03.300.104
	230V	16 A	Schuko CEE7/7		4			333			_			03.300.004
	230V	16 A	Schuko CEE7/7		14			883		_				03.302.014
	230V	16 A	Schuko CEE7/7		10			732						03.302.110
	230V	16 A	Schuko CEE7/7		10			683						03.302.010
	230V	16 A	Schuko CEE7/7		6			532						03.303.106
	230V	16 A	Schuko CEE7/7		6			532						03.302.106
	230V	16 A	Schuko CEE7/7		6			483						03.302.006
	230V	16 A	Schuko CEE7/7		7			483						03.302.007
	230V	16 A	Schuko CEE7/7		3			382						03.302.103
	230V	16 A	Schuko CEE7/7		3			333						03.302.003
	230V	10 A	IEC60320 C14		8			483						03.300.308
JPS application	230V	16 A	IEC60320 C20		8			483						03.300.408
	230V	16 A	GST18		6			583						03.302.206
	230V	16 A	GST18		3			433						03.302.203
	230V	16 A	GST18		7			533						03.300.207
	230V	16 A	GST18		4			383						03.300.204
	230V	16 A	Schuko CEE7/7			11		683						03.400.011
	230V	16 A	Schuko CEE7/7			7		532						03.400.107
	230V	16 A	Schuko CEE7/7			7		483						03.400.007
	230V	16 A	Schuko CEE7/7			4		333						03.400.004
	230V	16 A	Schuko CEE7/7			10		683						03.402.010
	230V	16 A	Schuko CEE7/7			6		483						03.402.006
	230V	16 A	Schuko CEE7/7			3		333						03.402.003
	230V	16 A	GST18			7		533						03.400.207
	230V	16 A	GST18			4		383						03.701.011
	230V	10 A	SEV 1011 T12				11	683						03.701.007
	230V	10 A	SEV 1011 T12				7	483						03.701.004
	230V	10 A	SEV 1011 T12				4	333						03.703.110
	230V	10 A	SEV 1011 T12				10	732						03.703.110
	230V	10 A	SEV 1011 T12				6	483						03.703.006
	230V	10 A	SEV 1011 T12				3	382						03.703.103
	230V	10 A	SEV 1011 T12				3	333						03.703.003
Protector FI (techn	nical description	on page 233)												
	230V	16 A	Schuko CEE7/7		13			883						03.304.013
	230V	16 A	Schuko CEE7/7		9			683						03.304.009
	230V	16 A	Schuko CEE7/7		5			483						03.304.005
	230V	16 A	Schuko CEE7/7			5		483						03.404.005

DI-STRIP Model	Input	Values	Input Connector			Outputs						F2	19"	Safe	Order No.
	Voltage	Current		C13	C19	Schuko	UTE	Type 13							
Protector LS (techn	nical description	n on page 233)													
	230V	16 A	Schuko CEE7/7			13			883						03.308.013.
	230V	16 A	Schuko CEE7/7			9			683						03.308.009.
	230V	16 A	Schuko CEE7/7			5			483						03.308.005.
	230V	16 A	Schuko CEE7/7				5		483						03.408.005.
Protector FI/LS (ted	chnical descript	tion on page 23	34)												
	230V	16 A	Schuko CEE7/7			13			883						03.310.013.
	230V	16 A	Schuko CEE7/7			9			683						03.310.009.
	230V	16 A	Schuko CEE7/7			5			483						03.310.005
	230V	16 A	Schuko CEE7/7				9		683						03.410.009
	230V	16 A	Schuko CEE7/7				5		483						03.410.005
	230V	10 A	SEV 1011 T12					5	483						03.711.005
Protector emerger			scription on page 234)												
-	230V	16 A	Schuko CEE7/7			6			483						03.326.006
Compact	230V	16 A	Schuko CEE7/7			•	10		683				_		03.426.010
Drotector emerger			cal description on page 23	5)			10		003					_	05.420.010.
. Totector emerger	230V	16 A	Schuko CEE7/7	٥)		8			683						03.328.008
Dower Cleaner /+			•			ð			სგპ						05.528.008.
Power Cleaner (ted	•		•			12			002						02.242.045
	230V	16 A	Schuko CEE7/7			13			883						03.312.013.
	230V	16 A	Schuko CEE7/7			9			683						03.312.009
	230V	16 A	Schuko CEE7/7			5			483						03.312.005.
	230V	16 A	GST18	6					483						03.612.206
Safety Basic (techn	•														
	230V	16 A	Schuko CEE7/7			10			732						03.316.110
	230V	16 A	Schuko CEE7/7			10			683						03.316.010.
	230V	16 A	Schuko CEE7/7			6			483						03.316.006
	230V	16 A	Schuko CEE7/7			4			383						03.316.004
	230V	16 A	GST18			4			433						03.316.204
	230V	16 A	GST18	6					483						03.616.206
	230V	16 A	Schuko CEE7/7				6		483						03.416.006
Safety Standard (to	echnical descri	ption on page 2													
	230V	16 A	Schuko CEE7/7			13			883						03.318.013.
	230V	16 A	Schuko CEE7/7			9			732						03.318.109.
	230V	16 A	Schuko CEE7/7			9			683		_	_			03.318.009
	230V	16 A	Schuko CEE7/7			5			532		_	_			03.318.105.
													_		
	230V	16 A	Schuko CEE7/7			5			483		-		-		03.318.005.
	230V	16 A	GST18	6			_		483						03.618.206
	230V	16 A	Schuko CEE7/7				5		483	_				-	03.418.005
	230V	10 A	SEV 1011 T12					5	483						03.719.005.
Master-Slave (tech															
	230V	16 A	Schuko CEE7/7			9			683						03.314.009.
	230V	16 A	Schuko CEE7/7			5			483						03.314.005
	230V	16 A	Schuko CEE7/7				5		483						03.414.005
Combi (technical de	escription on p	age 238)													
	230V	16 A	Schuko CEE7/7			9			733		-				03.320.009
	230V	16 A	Schuko CEE7/7			5			533						03.320.005
M (technical descrip	otion on page 2	239)													
	230V	32 A	IEC60309 1ph/N/PE 6h	7					483						03.636.007
	230/400V	3 x 32 A	IEC60309 3ph/N/PE 6h	21					933						03.636.021
	230/400V	3 x 16 A	IEC60309 3ph/N/PE 6h	21					1033						03.606.821
	230/400V 230/400V	3 x 16 A	IEC60309 3ph/N/PE 6h	45					1833						03.606.845
	230/400V 230/400V	3 x 16 A	IEC60309 3ph/N/PE 6h	18	6				1133						03.606.824
											-				
	230/400V	3 x 16 A	IEC60309 3ph/N/PE 6h	36	6				1733						03.606.842
	230V	16 A	Schuko CEE7/7			6			483						03.306.006
	230V	16 A	Schuko CEE7/7	9					483						03.606.009
	230V	16 A	GST18						233						03.606.200

DI-STRIP Model	Input \	Values	Input Connector		Outputs			F2	19"	Safe	Order No.
	Voltage	Current		C13	C19 Schuko	Type 13					
RM (technical descr	iption on page	239)									
	230V	16 A	Schuko CEE7/7		8	733					03.307.008.
	230V	16 A	Schuko CEE7/7		17	1183					03.307.017.
	230V	16 A	Schuko CEE7/7	9		633					03.607.009.
	230V	16 A	Schuko CEE7/7	18		933					03.607.018.
	230/400V	3 x 16 A	IEC60309 3ph/N/PE 6h	24		1133					03.607.825.
	230/400V	3 x 16 A	IEC60309 3ph/N/PE 6h	45		1833					03.607.845.
	230/400V	3 x 16 A	IEC60309 3ph/N/PE 6h	18	6	1233					03.607.824.
	230/400V	3 x 16 A	IEC60309 3ph/N/PE 6h	36	6	1833					03.607.842.
	230V	32 A	IEC60309 1ph/N/PE 6h	24		1111					03.637.023.
	230V	32 A	IEC60309 1ph/N/PE 6h	12	4	871					03.637.016.
	230V	32 A	IEC60309 1ph/N/PE 6h	21	4	1168					03.637.025.
	230/400V	3 x 32 A	IEC60309 3ph/N/PE 6h		6	563					03.637.006.
	230/400V	3 x 32 A	IEC60309 3ph/N/PE 6h	6	12	995					03.637.018.
	230/400V	3 x 32 A	IEC60309 3ph/N/PE 6h	21		1022					03.637.021.
	230/400V	3 x 32 A	IEC60309 3ph/N/PE 6h	18	6	1157					03.637.024
	230/400V	3 x 32 A	IEC60309 3ph/N/PE 6h	36	6	1751					03.637.042.

C13 = IEC60320 C13 C19 = IEC60320 C19

Schuko = Protective contact plug DIN 49440 UTE = France Standard CEE 7-V

Type 13 = Switzerland, type 13

L = Length in mm S = Switch

F1 = Standard side pane (for rack mounting)

F2 = Design side panel (for installing at workstation)
19* = Suitable for 19* installation

safe = Child-proof



1. DOS20147



3. DOS20142



DOS20104



DOS20103

3-Phase in Rack with GST18 **Features**



2. DOS20132



4. DOS20135

Requirement

Constant energy increase requirements in the rack caused by high packing densities (e.g. 1 U Pizza servers, blade servers, etc.) (1)

Solution

3-phase distributor with GST18 plug system, e.g. 96 A with redundant feed. (2)

Benefits (3, 4)

- Modularity.
- Plug-in capability (no wiring required).
- Can be expanded.
- Cascadable.
- Easy implementation of redundancies/UPS-secured circuits.
- Combination of DIN Schuko / IEC320 Euro systems.
- Any installation position can be selected.
- Good alternative to 3-phase DI-STRIP Triple Power.

Power Supply Cable, 3-Phase Accessories for GST 18 Plug System

- GST 18 socket for connecting GST18i5 distributor block with 3 phases.
- 5-pole (L1, L2, L3, N, PE) 250/400 V ~.
- Cable: H05VV-F 5G 2.5 mm².

Color - Black.

L		F1	F2	19"	Safe	Model	Order No.	
2000							04.000.048.0	1 unit

GST18i5 Distributor Block, 3-Phase

- For individual connection at the customer.
- Modular plug-in connection.
- 3-phase distribution on various socket strips. Including mounting panel.
- Color - Black.

L	S	n	F1	F2	19"	Safe	Model	Order No.	UP
								04.000.038.9	1 unit



DOS00467

Power Supply Cable, Single Phase Accessories for GST 18 Plug System

- Mains plug CEE/VII: GST18 socket (Wieland).

Color

- Cable: H05VV-F3G 1.5 mm². - White.

L		F2	19"	Safe	Model	Order No.	UP
2000						04.000.040.0	1 unit
5000						04.000.041.0	1 unit

Connection Cable Accessories for GST 18 Plug System



- GST 18 socket.

- Cable: H05VV-F3G 1.5 mm².

- For color coding circuits (e.g. UPS).



DOS20105

DOS00469

L		F2	19"	Safe	Model	Order No.	UP
200					White	04.000.042.0	1 unit
200					Black	04.000.042.9	1 unit
500					White	04.000.037.0	1 unit
500					Black	04.000.037.9	1 unit
1000					White	04.000.044.0	1 unit
1000					Black	04.000.044.9	1 unit
5000					White	04.000.045.0	1 unit

GST18 Socket



DOS00471

- With threaded connection for cross-section 1.5 – 2.5 mm² with cable strain relief.
- For individual connection.

Color - White.

L		F2	19"	Safe	Model	Order No.	UP
						04.000.046.0	1 unit



DOS00470

GST18 Plug

- With threaded connection for cross-section 1.5 – 2.5 mm² with cable strain relief.
- For individual, further cabling.

Color - White.

L	S	n	F1	F2	19"	Safe	Model	Order No.	UP
								04.000.047.0	1 unit



DOS00076

Mains Cable for Euro Socket Strip For DIN 49 440 and French/Belgian Standard

- Mains plug CEE/VII: Euro socket IEC 320.
- Cable: H05VV-F 3G 1 mm².
- Mains voltage
 - 250 VAC.
- Nominal current
 - 10 A.

L		F1	F2	19"	Safe	Model	Order No.	UP
2000							04.000.054.9	1 unit
6000							04.000.053.9	1 unit



DOS00077

Mains Cable for Euro Socket Strip

- Mains plug: Type 12 Euro socket IEC 320.
- Cable: H05VV-F 3G 1 mm²
- Mains voltage
 - 250 VAC.
- Nominal current
 - 10 A.

L			F2	19"	Safe	Model	Order No.	
2000)						04.000.055.9	1 unit



DOS00078

Mains Cable for Euro Socket Strip For British Standard

- Mains plug: Type BS 1363 -IEC320 Euro socket.
- Cable: H05VV-F 3G 1 mm²
- Mains voltage
 - 250 VAC.
- Nominal current
 - 10 A.

L		F2	19"	Safe	Model	Order No.	
2000						04.000.056.9	1 unit



DOS00519

Euro Connection Cable

- Mains plug: IEC 320.
- Euro socket IEC 320.
- Cable: H05VV-F3G1111111 USA: SJT AWG18 with USA approval.
- Mains voltage
 - 250 VAC.
- Nominal current
- 10 A.

L		F1	F2	19"	Safe	Model	Order No.	UP
900						EU	04.000.051.9	1 unit
900						USA	04.000.052.9	1 unit

Dii	nen	sions	in	mп

n = Number of sockets L = Length

S = Switch F1 = Standard side panel F2 = Design side panel

U = Standard rack unit UP = Packaging unit Safe = child-proof

Conversion: 1 mm = 0.03937 inch

1 kg = 2.2046 pounds

Replace .x with the number of your color combination: .1 = RAL 7035, .6 = RAL 7035/RAL 2003

19" = ideal for 19" components



DOS20493

SafetySleeve[™] Cable Protection IEC C19

- SafetySleeves protect the feed lines of the network equipment.
- Compatible with all C19 cables and fit onto all PDUs.
- Material / Finish
 - PVC, black.

L	L W H U		Model	Order No.	UP
			C20 plug in C19 socket	03.910.212.9 001	20 unit



DOS20494

SafetySleeve[™] Cable Protection IEC C13

- SafetySleeves protect the feed lines of the network equipment.
- Compatible with all C13 cables and fit onto all PDUs.
- Material / Finish
 - PVC, black.

L	W		Model	Order No.	UP
			C14 plug in C13 socket	03.910.213.9 001	50 unit

Rack PDU Support and Warranty Options

Emerson Network Power offers you various options to ensure that you get the support you need in the event of a fault. You can get in touch with your usual contact person directly or contact us by phone or e-mail.

Technical Support

- Website: www.EmersonNetworkPower.eu
- Telephone: +800 1155 4499
- E-mail: liebert.upstech@emerson.com

Warranty Extension

When you purchase PDUs from us, you also have the option of ordering warranty extensions for certain models. The following overview shows you the various options available for increasing your service level.

		Order No.	
Warranty term (months)			
MPH2 B Version (all B models)	free of charge	WE1Y-MPH2VB	WE3Y-MPH2VB
MPH2 R, C, M Versions (all R, C, M models)	free of charge	WE1Y-MPH2VRCM	WE3Y-MPH2VRCM
MPX Components (excluding sensors and display)	free of charge	WE1Y-MPX	WE3Y-MPX

If a warranty case should unfortunately arise for your product, we will decide whether to repair or replace the defective product based on the type of defect in question. Please contact your usual sales contact in such cases.