

## WHITE PAPER F14-SO-WP-SILV-4

# Active Management of Dry Forests in the Blue Mountains: Silvicultural Considerations

David C. Powell; Forest Silviculturist Supervisor's Office; Pendleton, OR

**Initial Version: JULY 2011** 

Most Recent Revision: JANUARY 2014



Silvicultural treatment in dry forest to restore old forest single stratum structure

# **CONTENTS**

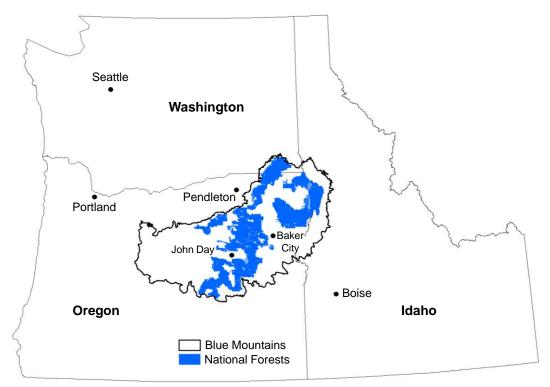
1.	Introduction	5
	Figure 1 – Blue Mountains ecoregion	5
	Figure 2 – Distribution of upland forest potential vegetation groups	7
	Table 1: Acreage summary for upland forest potential vegetation groups	8
2.	Ecological setting	9
	Figure 3 – Vegetation zones of the Blue Mountains	10
	Figure 4 – Hierarchy of potential vegetation for the Blue Mountains	11
2.1	Dry upland forest potential vegetation group	. 12
	Why discuss dry forest as a separate entity?	. 12
3.	Historical context	. 13
	Figure 5 – Open ponderosa pine forest with herbaceous undergrowth	14
3.1	Ponderosa pine in eastern Oregon	. 15
	Table 2: Presettlement tree density for localities in the Blue Mountains	17
4.	Influence of fire exclusion	. 18
4.1	Plant succession on dry sites	. 19
	Figure 6 – Forest succession on the Douglas-fir/mallow ninebark association	21
	Table 3: Fire resistance characteristics for common conifers of dry sites	21
	Table 4: Comparison of fire return interval and tree longevity	22
	Figure 7 – Grand fir trees killed by fir engraver	23
4.2	Pire's influence on site nutrition	. 23
	Figure 8 – Microbes and fire as agents of decomposition	24
	Interactions between fire and nutrients	. 24
	Does allelopathy help regulate seedling density?	. 25
4.3	Awareness of changes caused by fire suppression	. 26
	Figure 9 – Ponderosa pine with basal fire scar	
	Harold Weaver's observations about fire protection	
4.4	Summary: changes caused by fire exclusion	
	Figure 10 – Tree resistance to stress varies with shade tolerance	
4.5	S Active management implications of fire exclusion	
	Figure 11 – Western juniper expansion on dry-forest sites	
5.	Influence of ungulate herbivory	
	Figure 12 – Domestic grazing levels for nine counties in northeastern Oregon	
	Figure 13 – Grazing summary for Umatilla NF, 1906-1939	
	Figure 14 – Band of sheep in the northern Blue Mountains	
	Figure 15 – Ungulate trends for the Whitman National Forest	35
	Figure 16 – Elk sedge has an extensive, fibrous root system	36
5.1	Active management implications of ungulate herbivory	. 37
	Figure 17 – Fenceline contrast related to livestock grazing	38
6.	Influence of selective cutting	. 39
	Figure 18 – Early timber harvest in the Blue Mountains	40

	Evaluating disturbance evidence to interpret successional trends	43
6.1	Active management implications of selective cutting	43
7. I	Restoration of dry-forest ecosystems	44
7.1	Characterization of reference conditions	44
	Figure 19 – Crown fire in the Blue Mountains	45
7.2	Forest health considerations	
	Figure 20 – Change in forest cover types for Malheur National Forest	47
	Ecosystems out of balance	48
7.3	Emulating disturbance processes	48
	Figure 21 – Spatial variability in fire extent for dry forests	50
7.4	Desired conditions for dry-forest sites	51
	Figure 22 – Stand attributes for three tracts in the Blue Mountains	
	Figure 23 – Restoration of ponderosa pine ecosystems	54
	Table 5: Fire regime conditions classes for dry forests	55
7.5	Thinning and prescribed fire as restoration treatments	56
	Figure 24 – Correcting a history of fire exclusion	57
	Stewardship tree harvest	58
	More use of prescribed fire?	58
	Figure 25 – A prescribed fire burning at night	59
	Figure 26 – Succession and evolution of snags and down logs	60
7.6	Restoration alternatives	60
	Figure 27 – Shade-tolerant trees on dry sites in the absence of surface fire	61
	Figure 28 – Death spiral for a Douglas-fir tree	
	Figure 29 – Example of low thinning in a mixed-conifer forest	
	Table 6: Principles of fire-safe forests	
	Figure 30 – Upper and lower limits of a management zone as stocking curves	
	Figure 31 – Stand development indexed to maximum density	
	Figure 32a – Stocking chart using 4 stand density thresholds and basal area	
	Figure 32b – Stocking chart using 2 crown-fire susceptibility thresholds and basal area	
	Figure 32c – Using a stocking chart to evaluate treatment effectiveness	
	Table 7: Recommended stocking levels for dry-forest PVG	
	Restoration considerations	
<b>-</b> -	Box 1. Stand density and white-headed woodpecker	
/./	Restoring old forest on dry sites	
	Figure 33 – Low severity surface fire in ponderosa pine forest	
	Figure 34 – An open ponderosa pine stand with a grassy undergrowth	
	Table 8: Description of forest structural stages	
	Principles of old forest restoration	
	Strategies and tactics for restoring old forest	
	Figure 35 – Ponderosa pine 'character' tree	
	Figure 36 – Old ponderosa pine killed by western pine beetle	
	Scale considerations for dry forest	81

#### 1. INTRODUCTION

The Blue Mountains ecoregion extends from the Ochoco Mountains in central Oregon to Hells Canyon of the Snake River in extreme northeastern Oregon, and then north to the deeply carved canyons and basalt rimrock of southeastern Washington (fig. 1). The objective of this white paper is to discuss silvicultural considerations associated with active management of dry forests in the Blue Mountains.

A companion white paper (F14-SO-WP-Silv-7) discusses silvicultural considerations for active management of moist upland forests (Powell 2012).



**Figure 1** – The Blue Mountains ecoregion of northeastern Oregon, southeastern Washington, and west-central Idaho. This ecoregion consists of a series of mountain ranges in a southwest to northeast orientation, extending from the Ochoco Mountains in central Oregon, the southwest-ern portion of the ecoregion, to the western edge of the Seven Devils Mountains in west-central Idaho, the northeastern portion of the ecoregion. Blue shading shows the spatial extent of the Malheur, Umatilla, and Wallowa-Whitman national forests in the Blue Mountains ecoregion.

Beginning in the mid-1960s, the Blue Mountains experienced a series of insect outbreaks, disease epidemics, and wildfires. These disturbance events were viewed as unusually severe because they caused great amounts of damage or affected more area than was typical. The Blue Mountains eventually gained the dubious distinction of having perhaps the worst forest health in the western United States (Durbin 1992; East Oregonian 1992; Gray and Clark 1992; Kenworthy 1992; Lucas 1992, 1993; McLean 1992; Peterson 1992; Phillips 1995; Richards 1992).

Articles in magazines and newspapers contributed to a public perception that the Blue Mountains were experiencing a forest health crisis of unprecedented magnitude. This percep-

tion led to a series of broad-scale scientific assessments examining forest health effects and their underlying causes (Caraher et al. 1992, Gast et al. 1991, Henjum et al. 1994, Hessburg et al. 1999a, Johnson 1994, Lehmkuhl et al. 1994, Mutch et al. 1993, Quigley 1992, Quigley et al. 1996, Schmidt et al. 1993, Tanaka et al. 1995, Wickman 1992).

Among other things, the 1990s assessments concluded that:

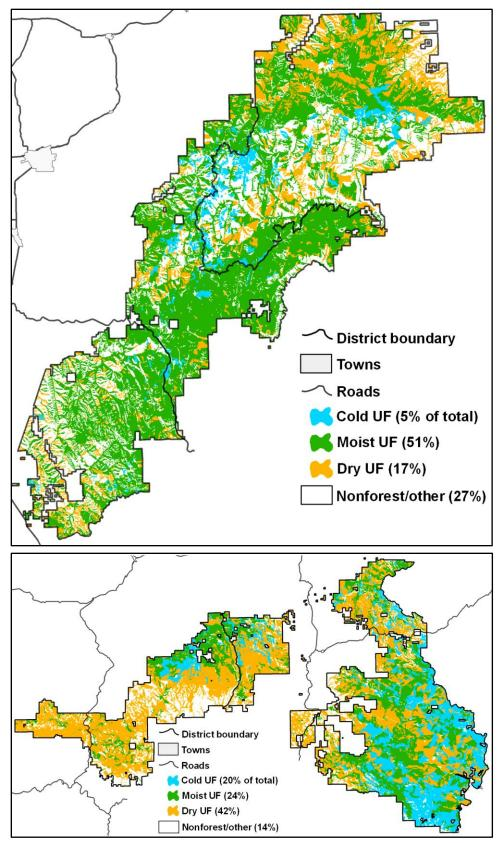
- In the 1980s, an unusually severe outbreak of western spruce budworm, a defoliating insect whose habitat is mixed-conifer forest, functioned as a symptom of impaired forest health for the Blue Mountains, particularly for dry forest environments (Caraher et al. 1992, Gast et al. 1991, Johnson 1994, Mutch 1994, Powell 1994, Quigley 1992, Schmidt et al. 1993, Tanaka et al. 1995, Wickman 1992).
- It soon became apparent that budworm defoliation and other conditions contributing to a Blue Mountains forest health crisis were also occurring throughout the interior Pacific Northwest and elsewhere in the western United States, particularly for dry forest environments (Everett et al. 1994; Hessburg et al. 1994, 1999a; Lehmkuhl et al. 1994; Oliver et al. 1994c; Quigley et al. 1996; Sampson and Adams 1994).
- Fine-scale project planning corroborated findings from the broad-scale assessments by suggesting that certain symptoms of impaired forest health (such as uncharacteristic wildfire and insect effects) were largely related to species composition, forest structure, and tree density being outside their historical ranges of variation. Once again, this finding pertained mostly to the dry-forest portion of the Blue Mountains ecoregion.

We know that many of our fire-dependent, dry-forest ecosystems are deteriorated, with wildfire and other disturbance processes behaving much differently now than they did in the past. This white paper examines causes, effects, and possible responses to dry-forest deterioration, and it does so by using the following analytical framework (Egan and Howell 2001):

- 1. Define the ecological setting and historical context for dry-forest ecosystem components (species composition, forest structure, and tree density).
- 2. Identify some factors that may have contributed to dry-forest ecosystem changes through time.
- 3. Define what needs to be done to restore dry-forest ecosystem components.
- 4. Develop criteria for measuring the success of restoration activities.

The first sections characterize the ecological setting and provide an historical narrative for dry forests. The middle sections examine how fire exclusion, plant succession in the absence of recurrent fire, domestic and native ungulate herbivory, and selective timber harvest allowed the historically high resilience of dry-forest ecosystems to decline to low levels. Final sections describe restoration options for dry-forest ecosystems, including how active management treatments could be applied in such a way as to help recover some of their lost resilience.

The scope of this white paper is dry upland forests, a biophysical environment found predominantly on the southern half of the Umatilla National Forest and elsewhere in the central and southern Blue Mountains, and to a lesser extent on the northern half of the Umatilla National Forest and elsewhere in the northern Blue Mountains (fig. 2, table 1).



**Figure 2** – Distribution of upland forest (UF) potential vegetation groups on the Umatilla National Forest (north-end districts above; south-end districts below).

**Table 1:** Acreage summary for upland forest potential vegetation groups of the Umatilla National Forest.

Potential Vegetation Group	North Half	South Half	Total
Cold Upland Forest	34,832 ac (21%)	132,314 ac (79%)	167,145
Pct. Of Forested	7%	23%	15%
Pct. Of Total	5%	20%	
Moist Upland Forest	368,847 ac (70%)	162,283 ac (30%)	531,130
Pct. Of Forested	70%	28%	48%
Pct. Of Total	51%	24%	38%
Dry Upland Forest	123,129 ac (30%)	286,316 ac (70%)	409,445
Pct. Of Forested	23%	49%	37%
Pct. Of Total	17%	42%	29%
Nonforest	201,481 ac (68%)	94,667 ac (32%)	296,147
Pct. Of Total	27%	14%	21%

*Sources/Notes:* Derived from spatial data available in the Umatilla National Forest geographical information system.

Appendix 1 provides a list of the potential vegetation types (plant associations, plant community types, plant communities) occurring in the dry upland forest potential vegetation group.

Appendix 1 demonstrates that in the context of this white paper, dry forest was defined by using units of potential vegetation (e.g., plant associations, plant community types, plant communities) rather than adopting an alternative approach relying on existing vegetation (ponderosa pine stands or cover types, etc.).

This strategy for defining dry forest is necessary because potential vegetation reflects ecological site potential – the vegetation a site is capable of supporting under recent climatic regimes affecting ambient temperature and moisture conditions – whereas existing vegetation reflects what is present now, regardless of whether it represents sustainable conditions unaffected by fire suppression, grazing, timber harvest, and other anthropogenic influences.

**Formatting note**: glossary terms are dispersed throughout this white paper by separating them from text in gray-shaded sections (see first example, below). This approach was adopted to provide definitions in the chapter in which the term is first used, rather than combining all glossary terms in one section at the end of the document.

**Active management.** Human intervention into the nature, extent, and timing of disturbance to forest ecosystems for the purpose of obtaining desired goods and services (Haeussler and Kneeshaw 2003). **Resilience.** The intrinsic properties allowing the fundamental functions of an ecosystem to persist in the face of extremes of disturbance. Resilience recognizes that systems have a capacity to absorb disturbances, but this capacity has limits and bounds, and when they are exceeded, the system may rapidly transform to a different state or developmental trajectory (Gunderson et al. 2010).

#### 2. ECOLOGICAL SETTING

A distant summer view of the Blue Mountains shows a dark band of coniferous forest occurring above a lighter-colored grassland zone. Each of the two contrasting areas seems to be homogeneous, and the border between them appears sharp. A closer view reveals great diversity within each zone (fig. 3) and borders that are poorly defined: herbaceous communities and stands of deciduous trees are scattered throughout the coniferous forest, and the species of dominant conifer changes from one site to another (Powell 2000).

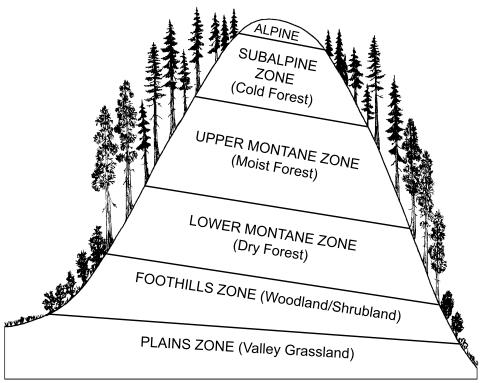
At the foot of the Blue Mountains, fingers of forest and ribbon-like shrub stands invade the grassland zone for varying distances before becoming progressively less common and eventually disappearing altogether. This vegetation pattern indicates that the Blue Mountains are actually broken up into a myriad of small units, many of which repeat in an intricate, changing pattern. Making sense of this landscape mosaic is possible using a concept called potential vegetation (Powell 2000).

Potential vegetation is defined as the community of plants that would become established if all successional sequences were completed, without interference by humans, under existing environmental conditions (Hall et al. 1995). It also implies that over the course of time and in the absence of disturbance, similar types of plant communities will develop on similar sites (Pfister and Arno 1980). For the Blue, Ochoco, and Wallowa mountains of northeastern Oregon and southeastern Washington, potential vegetation has been organized into two closely related hierarchies — a fine-scale hierarchy useful for project planning (Hall 1989), and a mid-scale hierarchy ideally suited for strategic assessments (Johnson et al. 1999, REO 1995).

The mid-scale potential vegetation hierarchy has three levels: physiognomic classes, potential vegetation groups, and plant association groups (Powell et al. 2007). Since plant associations (potential vegetation types) are aggregated to form plant association groups, the plant association provides a link between the fine- and mid-scale hierarchies (fig. 4).

Potential vegetation (PV) is used to classify biophysical environments because it has an important influence on ecosystem processes. It is the ecological engine that powers vegetation change — it controls the speed at which shade-tolerant species get established beneath shade-intolerant trees, the rate at which forests produce biomass, and the effect of fire, insects, pathogens, and other disturbance agents on ecosystem composition and structure. The implications of these processes are predictable (within limits) because they can be related to PV, and sites with similar PV behave in a similar way (Cook 1996, Daubenmire 1961).

Because of its predictive power, PV is useful for estimating the impact of disturbance processes and management activities on differing ecological environments. For example, a prescribed fire with a flame length of 2 feet and a fireline intensity of 25 BTU/ft/sec has relatively benign, nonlethal results when used on dry sites where overstory trees have thick bark (ponderosa pine, Douglas-fir, western larch). The same activity has dramatically different results (near-complete tree mortality) on cold sites dominated by thin-barked firs and lodgepole pines.

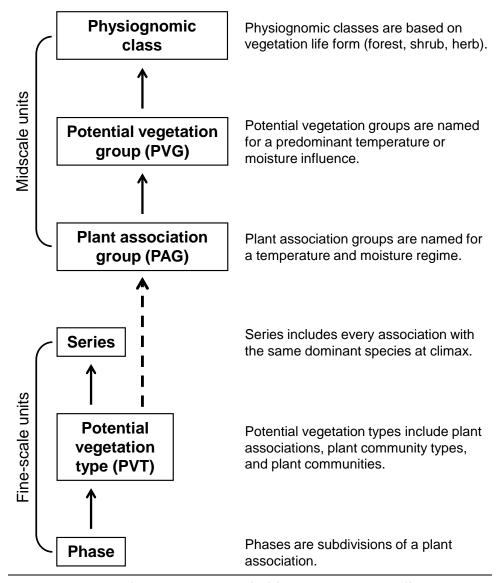


**Figure 3** – Vegetation zones of the Blue Mountains. In the northern hemisphere, a south-facing slope receives more solar radiation than a flat surface, and a north-facing slope receives less (south slope is to the left, and north is to the right). These solar radiation patterns result in the vegetation zones or bands shown here – they are arranged vertically in response to elevation (moisture), and sloping downward from south to north (left to right) in response to slope direction or aspect (temperature).

The plains zone contains grasslands and shrublands because moisture is too low to support forests except along waterways. The foothills zone is usually dominated by western juniper, often with a mixture of mountain-mahogany shrublands. Located just above the western juniper woodlands is the lower montane zone, which contains dry mixed-conifer forests in the ponderosa pine, Douglas-fir, and grand fir potential vegetation series (dry mixed-conifer forests are the subject of this white paper). This dry mixed-conifer zone consists of 3 dry grand fir types, 21 ponderosa pine types, and 11 dry Douglas-fir types (plus a few other miscellaneous types; see appendix). The upper montane zone includes moist forests in the Douglas-fir, grand fir, and subalpine fir series. High elevations support a subalpine zone with Engelmann spruce and subalpine fir, or an alpine zone near mountain summits where trees are absent. Neither subalpine nor alpine environments are common in the relatively low-elevation Blue Mountains.

**Potential vegetation group (PVG).** An aggregation of plant association groups (PAGs) with similar environmental regimes and dominant plant species. Each group (PVG) typically includes PAGs representing a predominant temperature or moisture influence (Powell et al. 2007). The scope of this white paper is the Dry Upland Forest PVG.

**Plant association group (PAG).** Groupings of plant associations (and related potential vegetation types such as plant communities and plant community types) representing similar ecological environments as characterized by using temperature and moisture regimes. The most common PAG in the Dry Upland Forest PVG is the Warm Dry Upland Forest PAG. [Both definitions derived from Powell et al. (2007).]



**Figure 4** – Hierarchy of potential vegetation (PV) for the Blue Mountains (from Powell et al. 2007). PV taxonomic units have been organized as two integrated portions of a hierarchy. The fine-scale hierarchical units are described in PV classification reports and their associated keys (Crowe and Clausnitzer 1997, Johnson 2004, Johnson and Clausnitzer 1992, Johnson and Simon 1987, Johnson and Swanson 2005, and Wells 2006). Potential vegetation types (PVTs) provide a link between the fine- and mid-scale portions of the hierarchy because PVTs are aggregated to form plant association groups.

The biophysical environment covered by this white paper is referred to as the Dry Upland Forest potential vegetation group (PVG). Dry Upland Forest is one of three potential vegetation groups occurring in the Upland Forest physiognomic class (the other two PVGs in this physiognomic class are Moist Upland Forest and Cold Upland Forest). PVT codes and names, and the plant association group that each of the Dry Upland Forest PVTs has been assigned to, are provided in appendix 1 of this white paper. [As illustrated in this figure, plant association groups (PAGs) occur at a lower level in the hierarchy than PVGs – the Dry Upland Forest PVG contains three PAGs, each of which is named for a combination of temperature and moisture conditions – warm dry (by far the most common PAG in the Dry Upland Forest PVG), hot moist, and hot dry.]

## 2.1 Dry Upland Forest Potential Vegetation Group

Dry upland forests occur at low to moderate elevations of the montane vegetation zone. Late-seral stands are dominated by ponderosa pine, grand fir, or Douglas-fir as the climax species; ponderosa pine or Douglas-fir function as early- or mid-seral species depending on plant association. Western juniper is expanding into this PVG as a result of fire exclusion and climate change (Gedney et al. 1999, Quigley et al. 1996), moving upward from a woodland zone located below the montane zone. Dry forests are adjoined by moist upland forests at their upper edge, and by woodlands and shrublands of the foothills vegetation zone at their lower edge (fig. 3).

For the Blue Mountains, the Dry Upland Forest PVG consists of three plant association groups (PAG) – one from the warm temperature regime (Warm Dry PAG), and two from the hot temperature regime (Hot Moist and Hot Dry PAGs). Of the three PAGs, Warm Dry is by far and away the most common member of the Dry UF potential vegetation group. The warm dry PAG supports dry mixed-conifer forests, with 3 dry grand fir potential vegetation types, 21 ponderosa pine types, and 11 dry Douglas-fir types (plus other miscellaneous types; see appendix).

Warm, dry forests tend to be the most common forest zone in the Blue Mountains, and because they occur at the lowest forested elevations, they have a long history of human use – both for commodity purposes (such as domestic livestock grazing), and as an area where effective fire exclusion occurred early on and eventually led to obvious changes in species composition, forest structure, and stand density. Dry-forest sites were historically dominated by ponderosa pine because it is well adapted to survive in a fire regime featuring low-severity fires occurring every 5 to 20 years (Agee 1996b; Hall 1976, 1980).

Common dry-forest undergrowth species feature graminoids and mid-height shrubs. Elk sedge and pinegrass are ubiquitous graminoids, while birchleaf spiraea, snowberry, ninebark, and bitterbrush are common shrubs. On the very driest sites, the Dry UF PVG has mountain-mahogany, big sagebrush, bluebunch wheatgrass, and western juniper (Hot Dry PAG).

Insect and disease agents of notable importance for dry-forest sites include defoliating insects such as western spruce budworm and Douglas-fir tussock moth (but only in those situations where Douglas-fir and grand fir invaded stands historically dominated by ponderosa pine), Douglas-fir dwarf mistletoe, and western dwarf mistletoe and bark beetles in ponderosa pine.

#### Why Discuss Dry Forest As A Separate Entity?

Why prepare a white paper focused just on dry forests? Dry forests exist in a landscape mosaic – sometimes they are the dominant landscape element (matrix) and, at other times, they exist as patches within a moist-forest matrix. From many perspectives, it makes sense to examine the entire mosaic rather than its constituent parts (dry forest, moist forest, etc.). But, dry-forest ecosystems are molded by disturbance processes differing in important ways from those shaping moist-forest or cold-forest environments. Thus, the science informing dry forests also differs significantly from the science pertaining to moist-forest management. This fact is demonstrated by examining the dry- and moist-forest white papers – there is not much science overlap between them (but they do share some science pertaining to concepts and principles), and overlap would not have been expected when considering their differences.

#### 3. HISTORICAL CONTEXT

When Euro-Americans pushed up the Oregon Trail into the Blue Mountains of northeastern Oregon in the mid-1800s, they encountered a strikingly beautiful forest unlike any they had seen on the way west (fig. 5). Widely spaced ponderosa pines formed a towering canopy over an understory so free of brush and small trees that settlers could often drive their wagons through the forest as if it was a carefully manicured park (Evans 1991, Kenworthy 1992, Murphy 1994).

Oregon Trail diarist Rebecca Ketcham described this open condition well in her journal entry for Tuesday, September 6, 1853, written just after her party left the Grande Ronde River valley near La Grande, Oregon as they continued their journey to the northwest (Evans 1991):

"Our road has been nearly the whole day through the woods — that is, if beautiful groves of pine trees can be called woods. I can almost say I never saw anything more beautiful, the river winding about through the ravines, the forests so different from anything I have seen before. The country all through is burnt over, so often there is not the least underbrush, but the grass grows thick and beautiful. It is now ripe and yellow and looks like fields of grain ripened, ready for the harvest."

Rebecca Ketcham was not the only emigrant who noticed fire's influence on vegetation conditions along the Oregon Trail. When 66 accounts from a book synthesizing journals by 19<sup>th</sup> century travelers on the Blue Mountains portion of the Oregon Trail (Evans 1991) were analyzed, 89% of them referred to open ponderosa pine stands, and 54% noted burned underbrush or grassy glades, much smoke in late summer and fall, or a lack of underbrush or dense tree thickets (Wickman et al. 1994).

Selected passages from Evans' book describing fire and vegetation conditions are provided below; misspellings from the original journals are retained in the excerpts (Evans 1991):

"...the grass has been lately consumed, and many of the trees blasted by the ravaging fire of the Indians. These fires are yet smouldering, and the smoke from them effectually prevents our viewing the surrounding country, and completely obscures the beams of the sun."

Journal of John Kirk Townsend, August 31, 1834

"Came to trees, at first quite thin & without underbrush having fine grass. But as we arose we came to a densly timbered country, mostly pine & fir. The most beautiful tall straight trees. Our traviling through the timber was quite difficult as the path wound back and forth and many logs lay across it."

Journal of Medorem Crawford, September 12, 1842

"They [mountains] are mostly covered with high bunch grass, which at this season is quite dry. This often gets on fire, burning for miles and days together. One of these burnings is in sight of us today. It is on the opposite side of the river from us, or I should feel alarmed.

The fire in the mountains last night was truly grand. It went to the tops of them spreading far down their sides. We were obliged to go over after our cattle at dark and bring them across the stream. The fire extended for several miles, burning all night, throwing out great streamers of red against the night sky. This morning there is none visible."

Journal of Esther Hanna, August 15-16, 1852



**Figure 5** – Open ponderosa pine forest with herbaceous undergrowth (stand of oldgrowth *P. ponderosa* near Whitney, Oregon, ca. 1900 [J.W. Cowden]; courtesy Gary Dielman, Baker City library). Pioneer journals (Evans 1991), early forestry surveys (Gannett 1902, Munger 1917), and fire history studies (Heyerdahl 1997, Maruoka 1994) suggest that many dry-forest sites in the Blue Mountains had presettlement conditions similar to those depicted in this image, particularly for the Douglas-fir/pinegrass and grand fir/pinegrass plant associations (Weaver 1967a, b). These biophysical settings featuring a warm and dry temperature-moisture regime, in combination with a disturbance regime dominated by frequent surface fires, created and maintained the distinctive composition and structure shown here.

According to these journal accounts, forest conditions at low and middle elevations consisted mainly of ponderosa pine, the pine forests were open and park-like with grass and herbs as the predominant undergrowth vegetation, and fire was a common occurrence in late summer and autumn (Evans 1991, Wickman et al. 1994). We can surmise that the typical landscape pattern was a fine-scale mosaic of stands of varying ages and stages of development, with young stands a result of infrequent, stand-replacing fires or bark-beetle outbreaks.

H.D. Foster (1908) described the open, park-like condition well when he observed, "the forest floor is open, free from underbrush in any quantity, so much so that it is possible to ride in almost any direction through the forest without following trails."

It is widely reported that the Blue Mountains were named to commemorate a bluish haze enveloping them during late summer and fall when fires were burning (Mutch et al. 1993). The two journal entries below (Beckham 1991, Evans 1991), however, speculate that their name commemorates the blue-green color imparted by extensive pine stands. In either case, fire was

an important reason for the name because it was not only responsible for smoke, but also for maintaining the ponderosa pine forests that would have been rare without underburning.

"It is probable that they have received their name of the Blue mountains from the dark-blue appearance given to them by the pines."

Journal of Captain John Charles Fremont, October 17, 1843.

"I presume these mountains take their name from their dark blue appearance being densely timbered with pine timber, which being ever green gives the forest a sombre appearance, besides the limbs of the trees are all draped with long festoons of dark colored moss or mistletoe."

Journal of John or David Dinwiddie, August 30, 1853.

Almost fifty years after Rebecca Ketcham's observations, scientist and geographer Henry Gannett examined Oregon's forests during a survey of federal forest reserves. Fire's effect on vegetation was clearly recognized during his survey, as described below (Gannett 1902):

"The burns are greatest and most frequent in the most moist and most heavily timbered parts of the state, and are smaller and fewer where the rainfall is less and where the timber is lighter. This is owing to the density and abundance of the undergrowth in the heavily forested regions, which feeds the fire and vastly increases its heat.

In the comparatively sparsely timbered southern portions of the Coast Range and the Cascades and in the Blue Mountains, where the forests are largely or mainly of yellow pine in open growth, with very little litter or underbrush, destructive fires have been few and small, although throughout these regions there are few trees which are not marked by fire, without, however, doing them any serious damage."

## 3.1 Ponderosa Pine In Eastern Oregon

Thornton T. Munger, first director of the U.S. Forest Service's Pacific Northwest Research Station, examined eastern Oregon's ponderosa pine forests more than a decade after Gannett's survey. Munger made insightful observations about the forest's structure and composition, including frequent comments about the obvious influence of fire (Munger 1917):

"In most of the pure yellow-pine forests of the State the trees are spaced rather widely, the ground is fairly free from underbrush and debris, and travel through them on foot or horse-back is interrupted only by occasional patches of saplings and fallen trees. The forests are usually not solid and continuous for great distances, except along the eastern base of the Cascades, but are broken by treeless 'scab-rock ridges,' or natural meadows.

In the Blue Mountains the herbage is rather more luxuriant and varied than on the eastern slopes of the Cascades and their outstanding ranges. In the early summer the open yellow-pine forests are as green with fresh herbage as a lawn, except here and there where the green is tinged with patches of yellow or purple flowers. Some of this luxuriant herbage is pine grass (*Calamagrostis* sp.), a plant which is not eaten by stock except very early in the season; but much of the ground cover makes excellent range for cattle and sheep.

In the Blue Mountains western larch (*Larix occidentalis*) is its [western yellow pine] usual companion and grows with it in an intimate and harmonious mixture. In the moister situations white fir (*Abies concolor*) is a common associate, as is also Douglas fir (*Pseudotsuga taxifolia*) in

most parts of the State. In the Blue Mountains it is common for the south slopes to be covered with a fine stand of yellow pine, while the north slopes are covered almost entirely with larch, white fir, and Douglas fir.

In the Blue Mountains the reproduction of yellow pine is very abundant, both in the virgin forest and after cuttings. Perhaps it is more prolific here than anywhere else. In this region where an area has not been burned over by a surface fire for a number of years, there is quite commonly a veritable thicket of little trees from a few inches to several feet high. Actual counts have shown that there are sometimes 14,000 seedlings on a single acre, the ages ranging from 13 to 21 years.

Yellow pine grows commonly in many-aged stands; i.e., trees of all ages from seedlings to 500-year-old veterans, with every age gradation between, are found in intimate mixture. Usually two or three or more trees of a certain age are found in a small group by themselves, the reason being that a group of many young trees usually starts in the gap which a large one makes when it dies.

Light, slowly spreading fires that form a blaze not more than 2 or 3 feet high and that burn chiefly the dry grass, needles, and underbrush start freely in yellow-pine forests, because for several months each summer the surface litter is dry enough to burn readily. Practically every acre of virgin yellow-pine timberland in central and eastern Oregon has been run over by fire during the lifetime of the present forest, and much of it has been repeatedly scourged.

It is sometimes supposed that these light surface fires, which have in the past run through the yellow-pine forests periodically, do no damage to the timber, but that they 'protect' it from possible severe conflagrations by burning up the surface debris before it accumulates. This is a mistake. These repeated fires, no matter how light, do in the aggregate an enormous amount of damage to yellow-pine forests, not alone to the young trees, but to the present mature merchantable timber.

A careful cruise of every tree on 154½ sample acres in typical yellow-pine stands in several localities in the Blue Mountains showed that 42 out of every 100 trees were fire-scarred.

Ordinarily, a fire in yellow-pine woods is comparatively easy to check. Its advance under usual conditions may be stopped by patrolmen on a fire line a foot or so wide, either with or without backfiring. The open character of the woods makes the construction of fire lines relatively easy, and in many places horses may be used to plow them."

When Thornton Munger examined eastern Oregon's ponderosa pine forests in 1910-1911, an open park-like structure was clearly evident (Munger 1917):

"In pure, fully stocked stands in the Blue Mountains region there are commonly from 20 to 30 yellow pines per acre over 12 inches in diameter, of which but few are over 30 inches. Over large areas the average number per acre is ordinarily less than 20."

[Note: 20 trees per acre results in an equilateral (triangular) spacing of 50 feet between trees, which is most assuredly an open stand condition. This equilateral spacing calculation is only provided for stand density context – presettlement ponderosa pine stands did NOT feature individual trees growing at a regular spacing of 50 feet apart. The most common structural condition was large ponderosa pine trees occurring as clumps or groups, as illustrated in the photographs used for figures 44-46 later in this white paper. Since trees were aggregated into clumps, the spacing between individual clumps was often much greater than 50 feet.]

George Bright offered similar observations about the open character of ponderosa pine forests, along with five specific causes for its open structure (Bright 1914):

"The most striking feature of a stand of Western Yellow pine is its open character. The peculiarity is the first thing which strikes anyone looking upon such a forest for the first time. Even growing on the best soils and under favorable climatic conditions, it would be difficult, if not quite impossible, to find a full or normal stand of Yellow pine over an area of forty or even ten acres. There appear openings even where the very best conditions for growth of this tree occur, as well as in localities where conditions are less favorable. The peculiarity of Yellow pine stands is due to five primary causes, as follows: (1) fire, (2) insect infestation, (3) windfall, (4) root competition and (5) light competition."

George Bright and Thornton Munger worked together to install plots in the Blue Mountains ponderosa pine type in 1910 and 1911 (Bright 1912, Munger 1912). Bright summarized plot results in a published journal paper (Bright 1914). Unfortunately, plot results were only provided for merchantable trees, which included stems 12 inches in diameter and greater.

But even though it lacks information for trees smaller than 12 inches, Bright's summary provides a useful stand density reference condition for mature, large-diameter ponderosa pines. A lack of reference condition information for the regeneration component (e.g., seedlings, saplings, and poles) is unfortunate because it would have provided a much more comprehensive characterization of these presettlement dry forests.

Presettlement stand densities of mature ponderosa pines on eight dry-forest plots from three localities in the Blue Mountains are provided in table 2.

**Table 2:** Presettlement tree density information from 8 plots and 3 localities in the Blue Mountains.

Plot Locality	Plot Size (Acres)	Total Number of Trees on Plot <sup>1</sup>	Trees per Acre <sup>1</sup>	Average Tree Diameter (Inches) <sup>1</sup>
Palmer Junction	5	170	34	21
Palmer Junction	5	190	38	23
Palmer Junction	4	119	30	19
Palmer Junction	4	176	44	19
Palmer Junction	6	159	26	21
Whitney	20	669	33	21
Whitney	10	301	30	22
Austin	4	124	31	22

<sup>&</sup>lt;sup>1</sup> All values pertain only to trees 12 inches in diameter (dbh) and greater.

Sources/Notes: Adapted from Table V in Bright (1914). The Austin and Whitney plots were likely established in the same general area as the Austin-Whitney tract described in figure 22 later in this white paper; the Palmer Junction plots were likely established in the same general area as the Lookingglass Creek tract described in figure 22. Note that figure 22 provides somewhat similar tree density information as is presented here, although it includes tree density for trees greater than 1 inch in diameter (rather than the 12-inch limit included here), and it also provides information for trees greater than 21 inches in diameter.

#### 4. INFLUENCE OF FIRE EXCLUSION

On dry-forest sites, fire's influence was perhaps as important as sunlight and rain. The historical fire regime of frequent, low-severity surface fires maintained a pattern of large, widely spaced, fire-tolerant trees (fig. 5). These savanna forests supported trees with low flammability traits, and this contributed to ecosystem persistence (Bond and Midgley 1995).

For dry sites, dramatic reductions in fire frequency allowed tree seedlings and saplings, particularly of fire-sensitive species, to persist on the landscape in biophysical settings where most of them would have been eliminated by the historical fire regime (Agee 1996b, 1998; Cooper 1960; Munger 1917; Mutch et al. 1993; Sloan 1998b; White 1985; Wright and Agee 2004).

Fires in California's presettlement ponderosa pine type, for example, occurred on a frequency of about every 8 years between 1685 and 1889 (Show and Kotok 1924). In eastern Oregon, Keen (1937) sampled a 670-year-old ponderosa pine tree with 25 fire scars dating from 1481 to the mid-1930s, and it might very well have experienced more fires than that because not every fire creates a scar (Agee 1993).

Fire-dependent ponderosa pine forest ('park-like pine') was not unique to the Blue Mountains or to eastern Oregon; it was present in almost every forested region of the western United States, including northeastern California (Laudenslayer et al. 1989), western Montana (Gruell et al. 1982, Habeck 1990), central Idaho (Brock and Brock 1993), Colorado's Front Range (Marr 1967, Veblen and Lorenz 1991, Vestal 1917), and Arizona and New Mexico (Woolsey 1911).

Perhaps the most important reason for alteration and loss of park-like ponderosa pine forest has been exclusion of frequent wildfire, whose historical influence was so pervasive that Rebecca Ketcham, Henry Gannett, Thornton Munger, and George Bright could hardly fail to notice its impact on forest composition and structure (this paragraph refers to quoted material from Ketcham, Gannett, Munger, and Bright in section 3 – Historical Context).

If Ketcham, Gannett, Munger, or Bright could return to the interior Pacific Northwest today, they would not recognize existing forest conditions, particularly for dry-forest sites. Gone are many of the big yellow pines, some of which were harvested to make moldings, window sashes, and doors, as well as crates for apples and other fruit crops (Bolsinger and Berger 1975, Gedney 1963). Other old-growth ponderosa pines succumbed to a widespread outbreak of western pine beetle in the early to mid 1930s (Cowlin et al. 1942, Weidman and Silcox 1936).

As ecologically benign fires crept through dry-site forests every 5 to 20 years, they eliminated brush and small trees in their wake (Everett et al. 2000, Franklin and Dyrness 1973, Hall 1976, Wright and Agee 2004). Historical fire ignitions probably came from a combination of lightning and human sources (Boyd 1999, Morris 1934). Fire intervals of less than 5 years are uncommon for the Blue Mountains (Heyerdahl 1997, Maruoka 1994, Hall 1976), suggesting that once a fire occurred, several years of fuel accumulation were required before the same area could burn again (Wright and Agee 2004).

Archaeological evidence indicates that humans have inhabited interior Columbia River basin ecosystems for at least 15,000 years (Knudson 1980). It is generally assumed that when Europe-

ans arrived in the New World, American Indians sparsely occupied the land, the impacts of native peoples were relatively minor, and the landscape was pristine (Cronon 1996, Kay and Simmons 2002). Subsequent work has shown this assumption to be incorrect, as described here by ecologist Daniel Botkin:

"It often seems that the common impression about the American West is that, before the arrival of people of European descent, Native Americans had essentially no effect on the land, the wild-life, or the ecosystems, except that they harvested trivial amounts that did not affect the 'natural' abundances of plants and animals. But Native Americans had three powerful technologies: fire, the ability to work wood into useful objects, and the bow and arrow.

To claim that people with these technologies did not or could not create major changes in natural ecosystems can be taken as Western civilization's ignorance, chauvinism, and old prejudice against primitivism – the noble but dumb savage. There is ample evidence that Native Americans greatly changed the character of the landscape with fire, and that they had major effects on the abundances of some wildlife species through their hunting" (Botkin 1995).

It is entirely possible that Blue Mountain forests were more primeval at the time of Euro-American settlement than before that era. When Columbus landed in 1492, it is estimated that North America (exclusive of Mexico and central America) supported at least 3.8 million Native Americans. By 1800, their numbers had been reduced to a million or less by measles, smallpox, cholera, influenza, and other European diseases (Denevan 1992, Mann 2006).

Even though their populations were already declining dramatically due to diseases introduced after European contact (Cook 1955), Native Americans of the interior Pacific Northwest may have expanded their use of fire in the early 1700s, perhaps to promote forage for the horses they had just acquired for the first time (Habeck 1987, Haines 1938, Humphrey 1943, Mosgrove 1980, Stewart 1951).

Recent investigations indicate that American Indians were far from the passive hunters and gatherers often depicted in western movies and novels. Their actions had a profound influence on the structure and composition of western ecosystems, a not unexpected result when considering they used hundreds of plants and animals for food, fiber, shelter, forage, and medicine. Fire was often their main tool for creating and maintaining the habitats required by these plants and animals (Boyd 1999, Denevan 1992, Kay 1994, Robbins 1997, Shinn 1980, Swetnam 1984, Williams 2000).

Because ecosystems with native peoples differ markedly from those lacking an aboriginal influence, a hands-off approach by today's managers will not duplicate the conditions under which presettlement ecosystems developed (Botkin 1995, Boyd 1999, Christensen et al. 1996, MacCleery 1992, Stevens 1990, Vale 2002). Conversely, it is important to recognize that the technologies used by Native Americans to manage landscapes for thousands of years were far different than those employed by Euro-Americans (Aplet and Keeton 1999, Cronon 1996).

## 4.1 Plant Succession On Dry Sites

Suppressing underburns had the unintended consequence of allowing open stands of parklike ponderosa pine to be transformed into dense forests of grand fir and Douglas-fir (Harrod et al. 1999, Mast et al. 1999, Sloan 1998b, Turner and Krannitz 2001) (fig. 6). Fire exclusion also transformed the structure of dry forests by shifting most of the canopy leaf area from the overstory layer to one or more understory layers. Ironically, many of these thick, multi-layered forests may be more attractive than the park-like pine stands they replaced because there seems to be an intuitive sense that when it comes to forests, lush is better (Gruell 2001, Scott 1998a).

The tree species that invaded park-like pine forest – grand fir and Douglas-fir – have thin bark, low-hanging branches, highly flammable foliage, and other characteristics rendering them vulnerable to fire damage, particularly when they are small (table 3). With thick bark and few branches close to the ground, ponderosa pine and western larch easily resist the surface fires that eliminated firs and other invading tree species (Agee 1994, Cooper 1960, Dickman 1978, Weaver 1967b, White 1985).

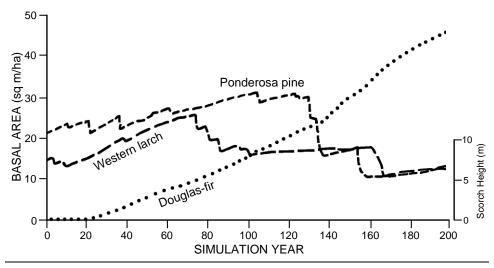
When considering climate only (precipitation and temperature), Douglas-fir or grand fir are most assuredly the climax species on dry, mixed-conifer sites of the Blue Mountains (dry mixed-conifer forests include ponderosa pine, grand fir, and Douglas-fir potential vegetation types; see appendix 1). But when surface fire is superimposed on climatic effects, the result is a marked change in vegetation composition because ponderosa pine, western larch, and other fire-adapted species are then put at a distinct advantage (Habeck 1976, Hall 1976). Light-water tradeoff theory (Smith and Huston 1989) maintains that plants cannot be optimally adapted to both light and water. Dry forests are water limited, with dominant conifers evolved to compete for water first and light second. The surface fire regime creates an open stand of fire-resistant species. As long as fires continue, stands are thinned and competition for water is reduced.

In a plant succession context, dry-forest sites where surface fire favored dominance by ponderosa pine are generally early seral; areas where fire exclusion promoted establishment of grand fir and Douglas-fir are late seral (table 4). The pine-dominated early-seral condition is now rare, whereas fir-dominated late-seral stands are currently abundant (Arno and Allison-Bunnell 2002, Caraher et al. 1992, Habeck 1976, Hessburg et al. 1999b, Lehmkuhl et al. 1994).

Although the late-seral grand firs and Douglas-firs can establish under ponderosa pine in the absence of underburning, they may not have enough resilience to make it over the long run, let alone survive the next drought. This means that many of the late-seral stands replacing ponderosa pine are destined to become weak, and weak forests are susceptible to insect, disease, and fire outbreaks (fig. 7; Agee 1996b, Covington et al. 1994, Filip et al. 1996, Filip and Schmitt 1990, Hessburg et al. 1994, Mutch et al. 1993, Oliver et al. 1994a, Powell 1994, Wickman 1992).

**Plant succession.** The process by which a series of different plant communities, and their associated animals and microbes, successively occupy and replace each other over time in a particular ecosystem or landscape location following a disturbance event (Kimmins 1997). The process of development (or redevelopment) of an ecosystem over time (Botkin 1990).

**Surface fire.** A fire burning primarily along the ground, consuming leaf litter (needles), grass, forbs, shrubs, short trees, fallen branches, and other fuels located on, or directly adjacent to, the forest floor (Scott and Reinhardt 2001). Surface fires tend to cause minimal damage to larger trees; historically, this was the prevailing fire type for ponderosa pine ecosystems throughout the western United States.



**Figure 6** – Forest succession on the Douglas-fir/mallow ninebark (PSME/PHMA) plant association in the absence of recurring wildfire (adapted from Keane et al. 1990). In this simulation study, "compositional shifts from ponderosa pine and larch to Douglas-fir occurred in simulations of 50-yr fire intervals and with fire suppression. The simulated scenario of fire suppression (shown above) resulted in development of dense stands of relatively small trees. Such stands are susceptible to insect and disease infestations. They are also vulnerable to severe damage by wildfires because of heavy accumulations of dead fuels, and continuity of ladder and overstory fuels" (Keane et al. 1990).

This study also demonstrates that fire intervals of 20 years or less result in Douglas-fir being essentially absent from dry-forest landscapes due to its high fire vulnerability as a seedling or sapling (Agee 1996b). Since dry-forest surface fires occurred in the Blue Mountains on a cycle of 5-20 years (Hall 1976, 1980), this study helps explain why species composition has changed dramatically for this biophysical environment. This and other studies show that fire exclusion in dry-forest types results in greater canopy cover and density of shade-tolerant trees, higher fuel loads, and increased fuel continuity, which combine to increase the potential for high-severity, stand-replacing fires (Agee and Skinner 2005, Parsons and DeBenedetti 1979, North et al. 2005, Zald et al. 2008).

**Table 3**: Fire resistance characteristics for common conifers of dry-forest sites.

Tree Species	Bark Thickness	Rooting Habit	Bark Resin (Old Bark)	Branching Habit	Stand Density	Foliage Flammability	Overall Resistance
Ponderosa pine	Very thick	Deep	Abundant	Moderately high & open	Open	Medium	High
Douglas-fir	Very thick	Deep	Moderate	Moderately low & dense	Moderate to dense	High	High
Western larch	Very thick	Deep	Very little	High and very open	Open	Low	Very high
Grand fir	Thick	Shallow	Very little	Low and dense	Dense	High	Medium

Sources/Notes: Adapted from Flint (1925) and Starker (1934). Species rankings reflect the predominant situation for each trait. Tree species generally achieve fire tolerance by developing thick bark to protect their cambium, and by self-pruning to raise their lower crown above average flame height in the event of a fire. Species traits vary during the lifespan of an individual tree, and from one individual to another in a population. For example, grand fir's bark is thin when young, but relatively thick when mature.

**Table 4**: Comparison of fire return interval and tree longevity, in years.

PVG	Fire Return Interval	Seral Stage	Predominant Tree Species	Tree Longevity (Years) Typical Maximum	
D		Early	Ponderosa pine	300	725
Dry Forest	15 Years	Mid	Douglas-fir	200	500
101630		Late	Grand fir	200	400
D.4 - : - 1	30-50 Years	Early	Western larch	300	915
Moist Forest		Mid	Western white pine	400	615
Forest		Late	Grand fir	200	400
Cold		Early	Lodgepole pine	100	300
Forest	80-110 Years	Mid	Engelmann spruce	250	550
		Late	Subalpine fir	150	250

Sources/Notes: PVG (potential vegetation group) is described in Powell et al. (2007). Fire Return Interval is from Agee (1993; table 1.2, page 13). Seral Stage refers to a particular phase in the sequence of plant communities occurring after a disturbance event; seral communities are classified as early-, mid-, or late-seral depending on the successional role of their species composition (Hall et al. 1995). Predominant Tree Species shows the predominant species associated with each seral stage by PVG. Tree Longevity age values are from Powell (2000).

The successional roles of ponderosa pine and white (grand) fir were recognized by early silvicultural researchers, as demonstrated by the following comments about forest succession and development in the Sierra Nevada Mountains of central California (Dunning 1923):

"Where natural conditions of site favor white fir, this species is destined to succeed yellow pine unless the normal succession is disturbed by fire or other accidents. Fir seeds germinate more abundantly than pine under stands of yellow pine, whose litter and shade exclude their own seedlings, and the young [fir] trees endure suppression longer. Moreover, height growth of fir is more rapid, and the total height attained is greater than for yellow pine. In the past occasional fires have been primarily responsible for sustaining yellow pine on fir sites.

Fir seedlings and young trees are far more susceptible to fire damage than the pine because of their thinner bark with balsam cysts, more inflammable foliage, and small resinous terminal buds which are far less resistant than those of yellow pine. The fir is more often eliminated by fungi entering through fire scars than is pine. Exposure of mineral soil and openings created by fire favor yellow pine."

Early-seral communities developing under the influence of recurrent disturbance can be ecologically resilient. The disturbance regime of these sites was dominated by frequent, low-severity fires resulting in open, multi-aged stands with a vigorous herbaceous undergrowth.

Disturbance frequency determines the length of successional cycles for a particular ecological system. Ecosystems with frequent disturbances have continually interrupted successions and exhibit a relatively narrow range of plant communities and vegetation structure (Steele and Geier-Hayes 1995). A good example of a forest ecosystem maintained by frequent disturbance are the presettlement park-like ponderosa pine forests (see fig. 5, and fig. 34 later in this paper).



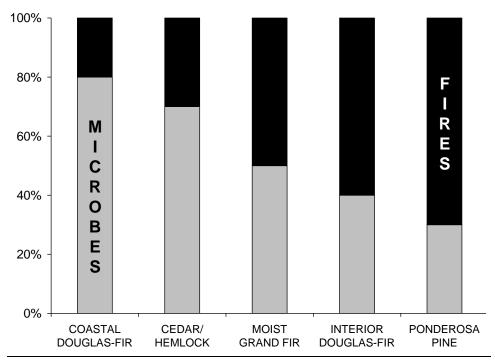
Figure 7 – Grand fir trees killed by fir engraver beetles (from Powell 1994). Defoliation, drought, root disease, dwarf mistletoe, overstocking, and other stressors increase a tree's susceptibility to bark beetle attack (Filip 1994, Filip and Schmitt 1990). Fir engraver and Douglas-fir beetles caused widespread damage in the Blue Mountains during the late 1980s and early 1990s. On dry-forest sites, bark beetles and other insects focus their attention on water-stressed and low-vigor trees (Schowalter and Withgott 2001). High-vigor trees are better able to ward off insect and disease attacks by producing phenols, terpenes, resins, and other defensive chemicals (Christiansen et al. 1987, Waring 1987). Thinning, a silvicultural practice, is used to release overcrowded trees from the effects of competition and improve their physiological condition and vigor (Oliver and Larson 1996). In the Blue Mountains, high stand density is known to favor at least eight forest insects and seven forest diseases or parasites, primarily because overstocking contributes to low tree vigor, and low vigor translates into reduced insect and disease resistance (Kolb et al. 1998, Langenheim 1990, Mitchell et al. 1983, Nebeker et al. 1995, Phillips and Croteau 1999, Pitman et al. 1982, Safranyik et al. 1998).

These presettlement forests typically consisted of large trees with an open to moderately dense canopy, an understory featuring vigorous shrubs and herbs, and small patches of young trees. "Light and water could penetrate the forest canopy to nurture and maintain a healthy understory. The observation that more wildlife species are adapted to large-tree, open canopy forest than to any other combination of tree size and canopy closure suggests that open conditions were common" historically (Gruell 2001).

#### 4.2 Fire's Influence On Site Nutrition

After frequent fires were suppressed following Euro-American settlement, microbial decomposition has been unable to process the rapidly accumulating organic debris (needles, twigs, and branches) on dry sites. Impaired decomposition and nutrient cycling rates can be the first signs of stress in dry-forest ecosystems (Bormann and Likens 1979). High organic matter levels on dry sites, with nutrients held in forms unavailable for plant growth, indicate that the decomposition and nutrient cycling processes are not functioning properly (Yazvenko and Rapport 1997).

Numerous studies have documented the slow decomposition rates associated with woody biomass in the western United States. This means that forests of the interior Pacific Northwest may have depended more on nitrogen-fixing plants and surface fire to cycle nutrients than on microbial decomposition of woody debris (Harvey 1994, Harvey et al. 1994) (fig. 8).



**Figure 8** – Microbes and fire as agents of decomposition (adapted from Harvey et al. 1994). Fire (black portion of bars) and microbes (gray portion) are important decomposition and nutrient cycling agents. For the dry-forest climatic zone of the interior Pacific Northwest (the interior Douglas-fir and ponderosa pine forest types above), the short-interval fire regime (surface fires) was the primary cycling process because microbial decomposition is too slow to keep pace with biomass accumulation on these sites. Microbial decay is limited for cold or dry environments, allowing biomass to accumulate.

And these two nutrient-cycling processes are obviously related because recurrent fire not only converted litter to its mineral elements (calcium, etc.), but it also functioned to periodically rejuvenate snowbrush ceanothus, lupines, peavines, American vetch, russet buffaloberry, and other nitrogen-fixing plants (Hendrickson and Burgess 1989, Newland and DeLuca 2000).

Having nutrients tied up in pine litter, which decomposes much more slowly than grass litter in the summer-dry Mediterranean climate of the interior Pacific Northwest (Hart et al. 1992), means that nutrient cycling has probably deteriorated for contemporary forests when compared with historical conditions (Cooper 1960; Covington and Moore 1994a, 1994b; Weaver 1943).

This trend also means that dry pine and mixed-conifer forests are accumulating biomass faster than it is being removed by timber harvest or wildfire, leaving millions of acres vulnerable to drought stress, insect and disease outbreaks, and uncharacteristic wildfire (Sampson and Adams 1994). [But note that this trend may change in the future as wildfire increases by several orders of magnitude – see figure 40 later in this white paper.]

#### Interactions Between Fire And Nutrients

Providing adequate levels of site nutrition is important for maintaining tree resistance to insects and diseases (Mandzak and Moore 1994). In central Oregon, for example, Reaves and others (1984, 1990) found that ash leachates (e.g., chemical compounds produced when water per-

colates through the ash produced by a fire) from prescribed burns in ponderosa pine forests has a negative effect on the growth of *Armillaria ostoyae*, cause of Armillaria root disease. These studies found that much of the Armillaria suppression is related to a fungus called *Trichoderma* – a strongly antagonistic competitor of Armillaria root disease – and *Trichoderma* apparently benefits from ash leachates (Filip and Yang-Erve 1997; Reaves et al. 1984, 1990).

On low-productivity sites (generally dry areas with coarse or shallow soils, and thin forest floors), broadcast burning can be detrimental from a nutritional standpoint. The short-term benefits of prescribed fire may be offset by high soil pH, nitrogen and sulfur deficiencies, and other nutritional problems later in a forest's life (Brockley et al. 1992, DeBell and Ralston 1970, Mandzak and Moore 1994, Tiedemann 1987).

In central Oregon, prescribed fire was observed to cause a net decline in nitrogen mineralization rates and long-term productivity (Cochran and Hopkins 1991, Monleon et al. 1997). But a reduction in site productivity following prescribed fire might not be entirely due to nutrient cycling issues – up to 40 percent of a tree's annual net production on low-productivity sites is used to produce fine roots (Keyes and Grier 1981), and because these roots are located near the soil surface, they can be damaged or killed by prescribed fire, particularly when fire is applied in spring. In a study involving ponderosa pine on the Wenatchee National Forest in eastern Washington, wood increment was suppressed on spring-burned areas for at least 8 years after treatment, and much of this growth reduction was attributed to fine-root damage (Grier 1989).

The forest floor also plays an important role in an ecological process called allelopathy (Rose et al. 1983, Tinnin and Kirkpatrick 1985, Wardle et al. 1998). Allelopathy refers to a competitive strategy in which some plant species produce chemical compounds interfering with the germination, growth, or development of competing plants. The chemicals produced during allelopathy are often referred to as phytotoxins (Kelsey and Harrington 1979, Rietveld 1975).

If phytotoxins are produced by a climax tree species, such as ponderosa pine on dry-forest sites where moisture is too limiting and growing-season temperatures are too extreme to allow establishment of Douglas-fir or grand fir, then the phytotoxins would obviously affect its own offspring. In situations where a dominant plant species produces chemicals limiting its own abundance, the phytotoxin is referred to as an autotoxin (i.e., a 'self-toxin').

If ponderosa pine produces an autotoxic chemical on sites where it is the climax tree species, and this hypothesis has not been definitively proven to my knowledge, then it could confer survival value to the species. When moisture is limiting, as it so frequently is for dry-forest sites, and when these growth-inhibiting conditions occur in an ecosystem where short-interval surface fire was the prevailing disturbance process, then adequate tree survival and growth can only be maintained at relatively low tree densities. Therefore, chemicals from the mature trees could function as 'density regulators' by reducing the germination and growth of its own progeny (Kelsey and Harrington 1979).

#### Does Allelopathy Help Regulate Seedling Density?

Trees with the capability to use allelopathy (e.g., autotoxic chemicals) to regulate seedling density could possess an important evolutionary adaptation because this trait could effectively limit or prevent overcrowding, stagnation, and competition between individuals of the same species. This life-history trait would ensure that some small proportion of a seedling cohort would grow fast enough to reach a size conferring reasonable resistance to the frequent surface fire regime operating on dry-forest sites (Biswell 1973, Cooper 1960, White 1985).

Fred Hall, a Forest Service ecologist, speculated that a selective inhibitory substance is present in ponderosa pine litter, and that it is destroyed by periodic underburning (Hall 1991). Without fire, this substance could accumulate in the upper mineral soil (or in the organic horizons?) and reduce ponderosa pine establishment and growth. And we already know that leachate from pine litter and pinegrass leaves has been shown to retard root growth of germinating ponderosa pine seeds (Eckert 1975, Jameson 1968, Kelsey and Harrington 1979, McConnell and Smith 1971, Rietveld 1975), perhaps corroborating Hall's suspicion. But when considering the impact of pathogenic fungi located in the forest floor's organic horizons (Daniel and Schmidt 1972), I wonder if Fred's 'selective inhibitory substance' might have involved pathogenic fungi, allelopathic phytotoxins, or perhaps some combination of both?

It is clear that when plant succession occurs on dry-forest sites in the absence of recurring wildfire, it eventually results in reduced availability of mineral nitrogen and causes increased accumulation of polyphenolic compounds in the mineral soil (MacKenzie et al. 2006, Souto et al. 2000, Wardle et al. 2000). And these changes caused by fire suppression are superimposed on high levels of natural soil variation related to vegetation influences – in a study from the southwest, 69% of soils in openings between patches were Mollisols (a grassland soil) whereas 75% of soils in presettlement tree patches were Alfisols (a forest soil) (Abella et al. 2013).

## 4.3 Awareness Of Changes Caused By Fire Suppression

If fire exclusion caused major changes in ecosystem components (e.g., species composition, forest structure, and tree density) on dry-forest sites, then why weren't they recognized sooner? Actually, many of the changes were recognized early, but they weren't acted on because of the prevailing attitudes of the time.

Two of the studies described earlier illustrate differing attitudes about fire's role in ponderosa pine forests. Gannett (1902) surveyed the federal forests before they were viewed as a source of commodities; he found many trees with fire scars (fig. 9) but fire had not done "them any serious damage." Munger (1917) found few stands without some sign of fire's influence, and yet fire was a scourge causing an "enormous amount of damage to yellow-pine forests."

Munger's (1917) comments about fire-caused damage reflect the commodity paradigm of his era; ponderosa pine forests were to be managed as a sustainable source of wood products, and fire was perceived as an obstacle to reaching that goal. William Greeley, an early Chief of the U.S. Forest Service, expressed the commodity philosophy in this way (Greeley 1912):

"To the extent to which the over-ripe timber on the National Forests cannot be cut and used while still merchantable, public property is wasted. This is the very antithesis of conservation."




Figure 9 – Many ponderosa pine trees have basal scars caused by recurrent surface fire, a pervasive disturbance process before wildfire exclusion efforts began around 1900 (image acquired by D.C. Powell on the North Fork John Day Ranger District, Umatilla National Forest, in October 2009). Species like ponderosa pine achieve fire tolerance by developing thick bark to protect their cambium, and by self-pruning their lower crown to raise the crown height base above average flame height in the event of a fire. "Both of these characteristics are size dependent; thick bark is a relative characteristic with individuals of larger diameter having thicker bark, and crown height is dependent on the height of individuals" (Roberts and Betz 1999). This quote helps us remember that fire tolerance is primarily a species-specific life history trait (see table 3), but it also varies with the size of individuals in a population.

Munger's commodity orientation was shared by other Forest Service researchers working in the western United States, as demonstrated by the following passage from *The Role of Fire in the California Pine Forests* (Show and Kotok 1924).

"Physical conditions in the pine forests of California have led to the frequent recurrence of fires for centuries, but the fact that magnificent forests still cover large areas and give the appearance of well-stocked, vigorous stands has blinded the public to the harm that fires have done and are steadily working throughout the whole region.

Were it possible for the observer to visualize the entire area on which pine has grown, and to behold it truly fully stocked, he would then see by comparison that the present California pine forests represent broken, patchy, understocked stands, worn down by the attrition of repeated light fires."

Land managers working for the early U.S. Forest Service also recognized that fire-caused changes were occurring on the landscape, as described in these three accounts:

"There are patches of 'scabland,' characterized by very shallow soil, many rock fragments and a total absence of vegetation except in the spring months. It is interesting to note that some of these areas are being occupied by sagebrush where a few years ago, there was none. A possible explanation is that the annual fires of the Indians kept it killed out and now it has a chance to develop.

Yellow pine is slowly encroaching upon the sagebrush; the chief factor in its rate of advance being moisture, provided fire is kept out. The same statement will hold true in regard to the other open areas as well. As fast as the reproduction has pushed out from under the protection of the parent trees, the periodical fires have killed it back, thus keeping the timberline practically stationary" (Evans 1912).

"Throughout the conifer type there is ample reproduction to more than replace the present stand of timber. The major part of the reproduction has come in since the forest has been protected against fires. Several areas were noticed where the yellow pine seedlings were so thick that it was almost impossible to ride through them. Practically all of the stockmen were complaining that the reproduction is coming in so thick on their allotments that it is greatly decreasing the carrying capacity of the range" (Aldous 1914).

"In times gone by the frequent fires killed out the patches of reproduction about as soon as they occurred, but since the fires have been in large measure stopped, reproduction has come in very thickly in most Yellow pine forests, and its abundance points to a heavier future stand than the existing stand. This abundance is decidedly out of proportion to the comparatively small number of old trees in most Yellow pine forests which make up the present stand" (Bright 1914).

When considered in the context of resulting changes to ecosystem composition and structure, fire exclusion was probably not an appropriate policy. The problem was not necessarily fire exclusion per se, but the fact that surrogates providing similar ecosystem functions, such as nutrient cycling and tree thinning, were not substituted for fire.

#### Harold Weaver's Observations About Fire Protection

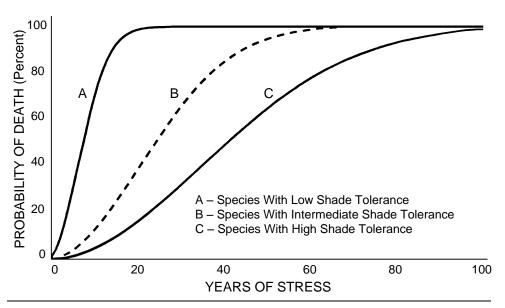
More than 60 years ago, an early fire ecologist (Harold Weaver) made some insightful observations about fire exclusion and its impact (Weaver 1943). Many of his comments have obvious relevance to our contemporary situation featuring uncharacteristic fire behavior in dry mixed-conifer forests, caused primarily by unusually high fuel accumulations (Arno and Allison-Bunnell 2002, Carle 2002, GAO 1999, Hessburg et al. 2005, Kenworthy 1992, Pyne 1997).

"It is obvious that the present policy of attempting complete protection of ponderosa pine stands from fire raises several very important problems. How, for instance, will the composition of the reproduction be controlled? If ponderosa pine is desired on vast areas how, unless fire is employed, can other species such as white fir be prevented from monopolizing the ground? On the other hand, if it is decided to permit such species as white fir to come in under mature ponderosa pine, how much of the public's money are foresters justified in spending in trying to keep fire out? Even with unlimited funds, personnel, and equipment, can they give reasonable assurance that they can continue to keep such extremely hazardous stands from burning up? If they feel reasonably sure of this, can they then give assurance that the timber products of such stands will be more valuable than those that might otherwise be derived from ponderosa pine and will in addition justify the high protection costs?"

## 4.4 Summary: Changes Caused By Fire Exclusion

The dry-forest landscapes of today reflect the long-term influence of fire exclusion:

- 1. Without fire to retard plant succession, grand fir and Douglas-fir invaded sites where ponderosa pine had been maintained as a fire disclimax (Lunan and Habeck 1973).
- 2. Deep layers of organic matter accumulated under thickening conifer forests, tying up nitrogen and other nutrients that are cycled slowly without fire (Harvey 1994).
- 3. Fire exclusion removed an important tree thinning agent, causing tree density to accumulate and eventually contributing to a wide variety of density-related changes:
  - a. Bark beetle outbreaks occurred frequently in overstocked, second-growth ponderosa pine forests (Keen 1950, Miller 1926, Sartwell 1971).
  - b. Small trees killed by suppression (density-dependent mortality) were usually the shade-intolerant species succumbing quickly to intertree competition (fig. 10).
  - c. High stand density created elk thermal cover that is neither appropriate nor sustainable in an ecological context (Powell 2011).
  - d. Dense forests produce less water for streams and springs than open forests (Bosch and Hewlett 1982, Covington and Moore 1994b, Grant et al. 2013, Troendle 1983).
- 4. Light surface fires facilitated ponderosa pine regeneration by exposing some mineral soil, and by temporarily reducing competition from grasses and sedges (Hall 1976).
- 5. Surface fires raised the 'height to live crown base' by pruning lower branches of overstory trees, reducing the potential for crown-fire initiation (Agee 1996c, Keyes 1996).
- 6. By maintaining open stands and allowing perennial herbs to persist, fire provided forage for both livestock and wildlife (Hedrick et al. 1968, Irwin et al. 1994).
- 7. Fire supported nutrient cycling by rejuvenating snowbrush ceanothus, lupines, peavines, vetch, buffaloberry, and other nitrogen-fixing plants (Newland and DeLuca 2000).
- 8. Frequent fires maintained low fuel accumulations and low crown-fire susceptibility in areas with dry summers, high winds, and abundant lightning (Dodge 1972, Hall 1976).
- 9. Fire smoke limits germination of dwarf-mistletoe seeds (Zimmerman and Laven 1987), so fire exclusion probably contributed to worsening dwarf-mistletoe problems.
- 10. Fire exclusion allowed certain fire-sensitive shrubs (bitterbrush, sagebrush) to invade dryforest undergrowth plant communities (Burkhardt and Tisdale 1976, Gedney et al. 1999).
- 11. Western juniper increased with fire exclusion (fig. 11) (Gedney et al. 1999), reducing water yields because juniper uses more water than grasses and shrubs (Miller et al. 1987).
- 12. Loss of an open park-like structure had a negative impact on blue grouse (Pelren and Crawford 1999) and white-headed woodpecker (Buchanan et al. 2003, Casey et al. Undated).
- 13. Tree mortality caused by density-responsive insects and diseases increased, particularly from bark beetles and defoliators (Anderson et al. 1987, Hadley and Veblen 1993).
- 14. Fire-intolerant conifers displaced fruit-bearing shrubs, deciduous trees, and herbaceous plants, all important food sources for wildlife (Bartos and Campbell 1998, Gruell 2001).
- 15. Fire exclusion created landscapes that are more homogeneous, with fewer vegetation types and lower patch densities (Lehmkuhl et al. 1994, Miller and Urban 2000).
- 16. Landscape diversity declined after fire was prevented from periodically creating early-seral plant communities (Hessburg et al. 1999b, Taylor and Skinner 1998).



**Figure 10** – Tree resistance to stress varies with shade tolerance (adapted from Keane et al. 1996). Intolerant tree species (lodgepole pine, ponderosa pine, western larch) die relatively quickly when exposed to chronic stress such as high stand density. Trees with intermediate tolerance (Douglas-fir and western white pine) can withstand a longer period of stress without dying. Shade tolerant species (Engelmann spruce, grand fir, subalpine fir) can endure relatively long periods of stress before experiencing mortality.

## 4.5 Active Management Implications Of Fire Exclusion

Results from many scientific assessments completed over the past four decades concluded that impacts associated with wildfire, insects, and diseases are primarily related to changes in species composition, forest structure, and tree density, all of which were affected to a large degree by fire exclusion. For dry forests, low-severity surface fire is the keystone ecosystem process, and its exclusion by human society has many consequences – some of which were intended, but many of which were not. In this context, adopting an active management (restoration) approach is a reasonable response to the historical paradigm of fire exclusion.

Fire exclusion allowed fire-resistant species (ponderosa pine primarily) to be replaced with fire-sensitive species (Douglas-fir when small, grand fir, and western juniper when small). This change affected both ecosystem resistance and resilience because dry forests cannot resist fire when their composition is dominated by fire-sensitive species, and they cannot sustain their resilience if a high proportion of the trees are killed by fire (see fig. 19 later in this paper).

The list in section 4.4 enumerates 16 ecosystem changes related to fire exclusion on dryforest sites. Although extensive, it still may not be a comprehensive accounting of all fire-exclusion influences – but it does provide an inkling of the vast scope of fire as an ecosystem process, including its effect on dwarf mistletoe seed germination and other life-history functions.

Active management treatments, particularly thinning and prescribed fire, can be implemented as restoration practices, in proper places and at appropriate times, to help recover and then sustain the resilience of these crucially important dry-forest ecosystems (section 7 – Restoration of Dry-Forest Ecosystems – provides a detailed restoration discussion).




Figure 11 - Western juniper expansion on a dry-forest site, likely as a result of fire exclusion (Kahler planning area, Heppner Ranger District). This image portrays a dry forest example of the ponderosa pine/bitterbrush/Ross' sedge (PIPO/PUTR/CARO) plant association (Johnson and Clausnitzer 1992). Juniper is occasionally associated with late-seral communities in this plant association, but it typically occurs at low canopy coverage (2% mean cover for the 7 PIPO/PUTR/CARO stands sampled by Johnson and Clausnitzer 1992), and it is not found in every stand (juniper occurred in 42% of the samples). The amount of juniper shown here is greater than what was encountered by Johnson and Clausnitzer (1992, appendix C) in their late-seral sample stands. Juniper has increased in areal extent from historical levels – the interior Columbia Basin ecosystem management project reported increases of 243% for the juniper/sagebrush cover type in the Blue Mountains ecological reporting unit (Quigley and Arbelbide 1997, p. 676). Although much of this reported increase involves juniper expansion into rangelands, juniper also increased on dry-forest sites. Manifold increases in western juniper abundance have been reported in many studies examining eastern Oregon vegetation conditions (Azuma et al. 2005, Gedney et al. 1999, Knapp and Soulé 1998, Miller et al. 2005).

#### 5. INFLUENCE OF UNGULATE HERBIVORY

Fire exclusion obviously influenced forest structure and composition, particularly for dry sites, but it is not the only factor to have done so. Many studies from western North America indicate that herbivory by wild and domestic ungulates has been as influential as fire exclusion in shaping wildland ecosystems, especially for dry forests (Belsky and Blumenthal 1997, Fleischner 1994, Hatton 1920, Madany and West 1983, Oliver et al. 1994b, Parks et al. 1998, Riggs et al. 2000, Rummell 1951, Steele et al. 1986, Zimmerman and Neuenschwander 1984).

Livestock, primarily cattle and sheep, were initially brought into eastern Oregon and eastern Washington during the 1840s via the Oregon Trail (Irwin et al. 1994, Oliver et al. 1994c). But Native American horse herds were already large and well established by then, having arrived in the Blue Mountains around 1730 after progressively migrating northward from the Santa Fe, New Mexico area (Haines 1938, USDA Soil Conservation Service 1941).

At the time of Euro-American settlement, much of the interior Pacific Northwest was covered with lush grass and other herbaceous vegetation (Galbraith and Anderson 1970, Humphrey 1943, Munger 1917). Forest inspector Harold Langille described rangeland conditions prior to extensive changes caused by heavy livestock grazing (Langille 1906):

"A few years ago Eastern Oregon was one of the best range sections of the West. The rich bunch grass waved knee deep on hill and plain in such close growth that it was mowed with machines for hay."

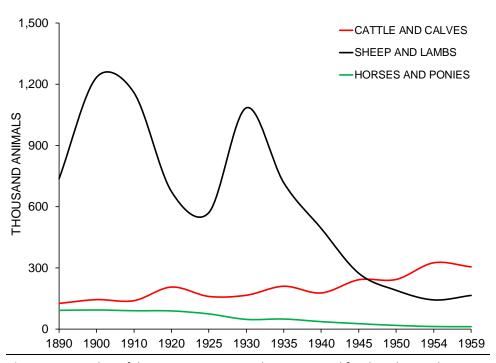
During summer and fall of 1861, large numbers of sheep and cattle were driven into eastern Oregon and Washington from the Willamette valley of western Oregon. The winter of 1861-1862, however, was one of the most severe ever recorded for the Pacific Northwest and it almost wiped out this fledgling livestock industry (Galbraith and Anderson 1970, Humphrey 1943).

During the late 19<sup>th</sup> and early 20<sup>th</sup> centuries, immense bands of sheep grazed in the Blue Mountains (figs. 12 and 13), causing persistent changes in vegetation composition (Bright and Powell 2008, Coville 1898, Galbraith and Anderson 1970, Griffiths 1903, Humphrey 1943, Tucker 1940). Sheepherders made an annual migration with their flocks, following the snow from low elevations in the spring to high elevations in the summer, and then back to low elevations during autumn (Darlington 1915, Oliver et al. 1994c).

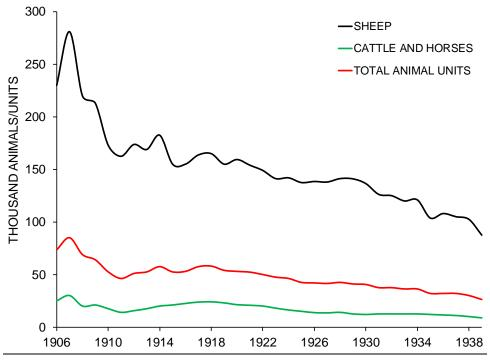
Sheep grazing caused conflict between cattle ranchers, homesteaders, and sheepherders because the sheepherders were often nomadic (in contrast to cattle ranchers and homesteaders who tended to be year-long residents), and because conventional wisdom held that sheep caused rangeland deterioration to a greater extent than cattle (Lomax 1928, Minto 1902, Oliver et al. 1994c).

Forest inspector Harold Langille described the sheep grazing situation well in this account:

"Sheep from Wasco, Crook, Sherman, Gilliam, Umatilla and Morrow Counties are driven to the mountains early each season and ranged up to the very doors of the actual settlers and cattle owners. There has been some trouble in the past resulting in bloodshed, but nothing as serious as that which threatens to come about in the near future" (Langille 1906).



**Figure 12** – Number of domestic grazing animals, summarized for three livestock categories, for nine counties in northeastern Oregon and southeastern Washington (Asotin, Columbia and Garfield in Washington; Grant, Morrow, Umatilla, Union, Wallowa and Wheeler in Oregon). Data derived from Bureau of Census agricultural summaries (Bureau of Census 1895, 1902, 1913, 1922, 1927, 1932, 1942, 1946, 1952, 1956, 1961).



**Figure 13** – Grazing summary for the Umatilla National Forest, 1906-1939. Data derived from USDA Soil Conservation Service (1941) (note: little information is provided in this information source about the basis for calculation of 'Total Animal Units').

An early survey of sheep ranges found moist mountain meadows that were entirely devoid of vegetation and experiencing severe soil erosion (fig. 14). A complete collection of the herbaceous plants growing in a heavily grazed meadow found not a single perennial species, and no annuals exceeding two inches in height. Sheep browsing had damaged all shrubs other than snowbrush ceanothus (*Ceanothus velutinus*); even the small ponderosa pines were fed upon (Griffiths 1903, Langille 1903).

When the Blue Mountains were surveyed in the early twentieth century, overgrazing was deemed to have been severe enough to influence whether forest cover was present or not, as described here by Forest Inspector Harold Langille during his examination of the Heppner Forest Reserve (Langille 1903):

"It was everywhere observed that upon tracts upon which there is no forest cover there is no soil. At one time these areas were covered with soil to a depth of from one to two feet, and sufficient soil binding vegetation grew upon it to resist the destructive elements – wind and water – but persistent overgrazing destroyed this cover, and, there being no tree growth to protect the soil, it rapidly disappeared, leaving nothing but a bed of exposed rocks."

Figure 12 summarizes historical grazing trends for three classes of livestock and nine counties in northeastern Oregon and southeastern Washington. Figure 13 provides early grazing trend information for the Umatilla National Forest from 1906 to 1939 (USDA Soil Conservation Service 1941).

Domestic livestock grazing in the early 1900s was not the only factor that may have affected forest regeneration; in some areas, the impact of native ungulates (deer, elk) was more pervasive and, unlike domestic animals, continues at moderate or high levels today (Case and Kauffman 1997, Humphrey 1943, Parks et al. 1998, Riggs et al. 2000).

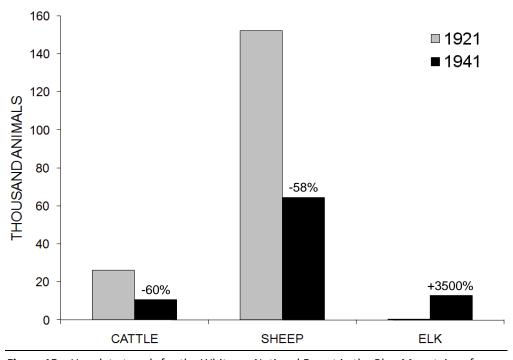
Elk are indigenous to the Columbia River basin but were not common before 1850. Market and subsistence hunting by Euro-Americans nearly exterminated elk by 1900 (Oliver et al. 1994c). Elk were reestablished by importing animals from Yellowstone National Park and Jackson Hole, Wyoming in 1911-1913, 1918, and 1930 (Bright and Powell 2008, Cliff 1939, Tucker 1940). Elk populations expanded quickly after they were reintroduced to the Blue Mountains, increasing from 360 animals in 1921 to 13,000 animals by 1941 (fig. 15).

A dense sod of perennial graminoids provided nutritious forage for ungulates, but it also influenced tree regeneration patterns. Competition for soil moisture and nutrients, as well as allelopathic inhibition by grass and other herbs (Fisher 1980, Larson and Schubert 1969, McDonald 1986, Randall and Rejmanek 1993, Rietveld 1975), were critical factors limiting the establishment of tree seedlings (Cooper 1960, Kolb and Robberecht 1996, Pearson 1942, Rummell 1951).

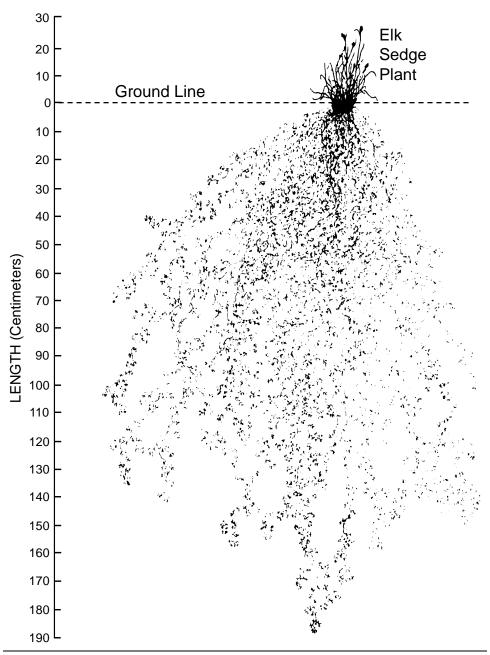
Livestock herbivory removes plant foliage (forage); plants respond to this defoliation by reducing growth, particularly underground (root) growth (Schuster 1964). This means that livestock grazing may have made it easier for tree seedlings to germinate and survive. This was especially true for open stands of ponderosa pine because competition from graminoids and other herbaceous vegetation was an important factor regulating seedling establishment (fig. 16; Covington and Moore 1994a, Sloan and Ryker 1986, Yazvenko and Rapport 1997).



**Figure 14** – A band of sheep in the northern Blue Mountains. Sheepherders made an annual migration with their flocks, following the snow as it retreated from the lowlands in spring to the high country in summer, and then back down to the valleys in autumn.



**Figure 15** – Ungulate trends for the Whitman National Forest in the Blue Mountains of northeastern Oregon (data from Pickford and Reid 1943). This chart shows that cattle and sheep numbers declined dramatically between 1921 and 1941, and that elk numbers increased from only 360 animals in 1921 to more than 13,000 by 1941.



**Figure 16** – Elk sedge has a fibrous root system occupying an impressive volume of soil (adapted from Sloan and Ryker 1986). The plant in this diagram is 12 inches tall and 10 inches wide, but its roots spread 56 inches wide and 75 inches deep; the dashed line shows ground level. Competition from the extensive root systems of bluebunch wheatgrass, Idaho fescue, elk sedge, and other perennial graminoids limits establishment of tree seedlings on dry sites (Cooper 1960, Munger 1917, Weaver 1967b). In some contexts, the inhibitory effect of rhizomatous herbs is viewed as a management problem because the herbs function as 'competing vegetation' by limiting the survival of planted tree seedlings. But in an ecological context, competition from graminoids and other herbaceous vegetation could easily be perceived as beneficial because it regulates seedling establishment on a biophysical environment (dry upland forest) where large numbers of seedlings (and eventually mature trees) would easily exceed the area's capacity to support sustainable levels of tree stocking (Cochran et al. 1994, Powell 1999).

As often happens, grazing effects were likely influenced by interactions with other factors. Heavy grazing early-on by domestic livestock (particularly sheep; see figs. 12-15) apparently created ideal conditions for establishment of western juniper, other upland conifers, and shrubs. Fire exclusion then allowed them to persist on sites where they otherwise might have perished had the native disturbance regime (surface fire) been allowed to function properly (Young and Evans 1981).

## 5.1 Active Management Implications Of Ungulate Herbivory

There are obvious interactions between fire and ungulate herbivory as ecosystem processes. Fire relied on herbaceous plant cover as an important spread component, while herbaceous plant communities relied on fire to suppress shrubs, juniper, and other woody vegetation whose shade and plant-suppressing chemicals (produced by allelopathy) would weaken and eventually kill the herbs. The effect of herbaceous cover on fire spread was recognized early on – high levels of domestic livestock were promoted as a fire protection measure because grazing would remove the fine fuels and thereby limit fire spread (Hatton 1920).

The restoration section (section 7) describes how it may not be possible to allow prescribed fire to substitute for free-ranging surface (wild) fire without careful and deliberate livestock grazing management to ensure fine-fuel continuity across dry-forest sites (fig. 17). And since prescribed fire occupies a primary position in the hierarchy of active management treatments considered for dry-forest restoration, grazing management should play a critical role in any effort to craft suitable habitat for restoring fire exhibiting characteristic behavior and effects.

Herbs functioned as more than just a fine fuel component to help carry surface fire across dry sites – they also served to suppress tree regeneration (fig. 16). High tree density is a common problem throughout eastern Oregon and eastern Washington (Powell et al. 2001), so the importance of this inhibitory effect on tree establishment should not be underestimated.

Speculation about an interaction between livestock grazing and tree regeneration is frequently mentioned in the scientific literature (Cooper 1960, Madany and West 1983, Steele et al. 1986, Zimmerman and Neuenschwander 1984, and others). However, it is often difficult to establish a cause-and-effect relationship between grazing and tree regeneration, perhaps because of the difficulty in establishing a carefully controlled research framework accounting for the potential influence of confounding factors.

Rummell (1951) studied tree regeneration patterns for grazed and ungrazed areas in central Washington. He implied there was a direct relationship between the degree of forage utilization by livestock and the density of ponderosa pine reproduction. But there were important differences in the representation of pinegrass and elk sedge between grazed and ungrazed areas, and the differences were not necessarily explained by palatability or other grazing factors.

The Rummell (1951) study suggests that grazing may not have been the primary factor affecting tree regeneration because elk sedge and pinegrass – two plant species known to limit tree seedling establishment on dry-forest sites (Sloan and Ryker 1986) (fig. 16) – were apparently reacting to some influence other than grazing (perhaps reflecting variations or differences in site potential (e.g., plant association) from one portion of the study area to another?).



**Figure 17** – Fenceline contrast related to livestock grazing. Domestic and wild ungulates (see figs. 12-15) sometimes caused dramatic impact on the abundance and vigor of herbaceous plants. Grazing animals caused many secondary influences for dry-forest sites: (1) they disrupted the prevailing surface fire regime by removing much of the fine-fuel component (herbs) functioning as a fire carrier; (2) they reduced herbaceous competition for tree seedlings, thereby allowing many more trees to become established than would have occurred otherwise; and (3) they reduced the abundance of aspen, cottonwood, serviceberry, and other broadleaf trees and shrubs (Endress et al. 2012).

When Miller and Halpern (1998) studied the effects of grazing and environment (climate) on tree establishment for the Cascade Range in Oregon, they noted that "the strongest support for the absence of grazing-induced changes comes from establishment trends on south-facing slopes. Here, despite widely varying dates of closure to sheep, tree invasion remained relatively synchronous among transects and was closely timed to the onset of wetter weather" (Miller and Halpern 1998, p. 280). In other words, climate apparently had more influence on tree regeneration patterns for this Cascade Mountains study area than livestock grazing or the magnitude of its impact.

Jon Skovlin and others (1976) studied cattle grazing methods on ponderosa pine ranges and, although it was not the primary objective of their investigation, they noted an impressive, 12-fold increase in tree seedling density during the 13-year period of their study. Once again, however, this increase was apparently unrelated to cattle use since the same response occurred in units grazed by wildlife only, and because there was no statistically significant seedling density difference between different cattle-grazing intensities (Skovlin et al. 1976).

Livestock grazing on national forest lands was sanctioned after creation of the U.S. Forest Service by the Transfer Act of 1905. In my opinion, the high grazing levels of the early 1900s, particularly by sheep (figs. 12-15), were sufficient to affect tree regeneration by reducing herbaceous vegetation (by reducing herbaceous competition with seedlings), and by exposing mineral soil for tree-seed germination; I would not expect the substantially reduced livestock grazing levels of today to have a significant influence on tree regeneration patterns for these lands.

## 6. INFLUENCE OF SELECTIVE CUTTING

Fire exclusion allowed a multi-layered structure to develop on a majority of dry-forest sites (the influence of fire exclusion is discussed in section 4 of this white paper). After 40 or 50 years of fire exclusion, these areas often had an overstory of old-growth ponderosa pine and western larch, and an understory of Douglas-fir, grand fir, and occasionally, lodgepole pine. When wood products were harvested from these stands beginning in the late 1940s and the 1950s, many of the overstory trees were removed for these reasons (Powell 1994):

- The pine was usually old (often 200 years or more) and was adding little or no timber volume because of its slow growth. Since old pines may have low vigor and little resistance to insect attack, they were often harvested before being attacked and killed by western pine beetle or mountain pine beetle (Cowlin et al. 1942, Keen 1936, Weidman and Silcox 1936).
- One reason for low vigor in old-growth pine trees was competition from a dense tree understory, and this understory would not have been present if the frequent surface fire regime had been allowed to continue its historical role (see fig. 46 later in this white paper).
- Old-growth ponderosa pine has a much higher selling value than associated species. Because of this economic advantage, harvesting ponderosa pine provided abundant Knutson-Vandenberg (K-V) receipts, which could then be used for noncommercial thinning, wildlife and range improvements, and other land management activities in the timber sale areas.
- As forestry intensified in the 1950s to meet increasing lumber demands after World War II (Fedkiw 1999, MacCleery 1992), dry mixed-conifer stands began to be managed. Mature pines and larches were removed from the overstory, followed by a thinning in the immature understory of Douglas-fir and grand fir (Dezellem 1983).
- An overstory removal strategy seemed to make good sense it avoided the cost of tree planting, an expensive practice; it avoided the undesirable appearance associated with clearcutting; it maintained the pleasing aesthetics of a green, forested setting; and it capitalized on the previous growth of understory trees existing for 60 years or more.
- The understory trees (primarily Douglas-fir and grand fir) were viewed as a fast-growing gift of nature (i.e., not a result of intentional management), so why shouldn't they provide the next crop of timber products (Dezellem 1983)?

Some level of selective cutting has been occurring ever since Euro-American emigrants settled in the Blue Mountains (selective cutting is defined on page 65). Heavy commercial timber harvests in the northwestern pine region (eastern Oregon and eastern Washington) began in the 1880s (fig. 18) (Weidman and Silcox 1936), although some previous harvesting occurred in conjunction with gold extraction and mineral development (Lindgren 1901).

Mining activity in the lower Columbia River basin can trace its origins to the discovery of gold on Canal Gulch of Orofino Creek, a tributary of the Clearwater River, by Captain E.D. Pierce in 1860. In early spring of 1861, a miner from Pierce's party sold \$800 worth of gold dust at Walla Walla and a stampede to the gold fields soon followed. By May of 1861, there were over a thousand miners in the Pierce City/Orofino area. Lewiston was founded in June 1861 and it quickly became an important center for resupplying the mines (Tucker 1940).



**Figure 18** – Early timber harvest in the Blue Mountains. Relatively heavy commercial harvest began in limited portions of the lower Columbia River basin in the 1880s (Weidman and Silcox 1936), with early harvest concentrated near settlements, mining camps, and railroads. Large ponderosa pines and Douglas-firs were removed initially because of their desirable wood qualities and their abundance in easily-accessible, park-like stands at lower elevations (Oliver et al. 1994c). Settlers and homesteaders, however, often had a different species preference because their favorite tree tended to be 'tam-brack' (western larch) because it was durable (decay resistant), the young trees furnished long, straight poles, and the large trees split easily into the finest rails ever enclosing a pig pen or garden patch.

<u>Note</u>: early range was open, as much of it still is today, so settlers and farmers had to fence **out** the free-range livestock, rather than livestock producers being responsible for fencing in their animals and thereby preventing damage to settlers' gardens or planted crops (Robbins 1997, Robbins and Wolf 1994).

For the Blue Mountains, gold was discovered in Griffiths Gulch, located a few miles southwest of Baker City, Oregon, in the fall of 1861 (Lindgren 1901, Mosgrove 1980). Other discoveries soon followed, leading to a large influx of prospectors and miners in 1862. They established Auburn, Canyon City, Granite, Sumpter, Susanville, and other mining towns; by 1890, Baker, Union, and Grant counties already had a combined population of 23,900 (Lindgren 1901).

Within a year after gold was discovered in the John Day River valley (in June 1862 near Canyon City), a sawmill was operating to provide lumber for miners building flumes and sluiceways (Robbins 1997). Early cutting to supply mines and their adjacent settlements was substantial in localized areas; a turn-of-the-century map of Oregon's forests showed that much timber harvest had already occurred near Sumpter by 1900 (Gannett 1902, Thompson and Johnson 1900).

Since an extensive road network was not present in the Blue Mountains during the mining era, widespread timber harvests did not occur. A far ranging road system eventually evolved in the Blue Mountains as wagon roads were developed for hauling wood and rails out to farms and ranches (Tucker 1940, Mosgrove 1980).

Early Euro-American settlements were often located in river bottoms containing forests of black cottonwood. Since cottonwood was not suitable for house logs or fence rails, settlers needed access to mountain timber. The favorite timber of early pioneers was tamarack or western larch (they called it 'tam-brack') because it was durable (decay resistant), the young trees furnished long, straight poles, and the large trees split easily into the finest rails ever enclosing a pig pen or garden patch (Tucker 1940).

As emigrants settled in the fertile river valleys, they were accompanied by large herds of cattle and horses roaming free on the adjoining foothills of bunchgrass. Once settlers began growing grain (Humphrey 1943) and needed more timber to fence their fields and exclude freerange livestock, the road system was extended to access additional larch forest. Several roads in the northern Blue Mountains (Scoggins Ridge and Iron Spring-Clearwater, for example) were developed by 1870-1875 during this early Euro-American settlement era (Tucker 1940).

Later, some of these same roads were used to harvest timber for production of railroad ties. Although other species were also used, the resinous, durable woods of ponderosa pine and western larch were ideal for producing railroad ties (Robbins and Wolf 1994, Tucker 1940).

Beginning in the early 1940s, national forest tree harvests increased to meet a heightened demand during World War II, and for new housing after the war (Fedkiw 1999). After World War II, ponderosa pine and other species were intensively harvested to feed a rapidly growing market for clear lumber for home construction, railroad ties, and to fabricate shipping crates for apples and other fruit crops (Bolsinger and Berger 1975, Gedney 1963).

Due to market conditions, early selective cuttings were typically a 'diameter-limit' harvest with the largest trees being removed (O'Hara et al. 2010). Diameter-limit cutting gradually alters forest composition (Abella et al. 2006) by removing the economically valuable trees (large-diameter ponderosa pines, western larches, and Douglas-firs), leaving behind a high proportion of small grand firs and Douglas-firs.

The following passage describes how partial cutting was applied in the early ponderosa pine forests of Oregon (Munger 1917).

"The system of cutting which seems to be ideal for this type of forest is a form of selection cutting. Periodic cuttings are made, in each of which all the overmature and thoroughly ripe trees in the stand and all the defective ones are removed; and the saplings, poles, and young, thrifty trees are left standing to form the basis for the next crop.

No tree is removed until it has reached its majority, so to speak, and no old, slow-growing tree is allowed to stand and occupy space which should be devoted to young and rapid-growing trees. It is customary to set an appropriate diameter limit of from 16 to 22 inches, the majority of the trees above which limit are cut, and those below left."

Why was diameter-limit cutting used if it favored low-value species (true firs) instead of the valuable ponderosa pine and western larch? Under the market (economic) conditions of that era, selective cutting was viewed as a wise use of natural resources because it captured the economic value of mature trees before they died, thereby initiating a rudimentary level of forest management (O'Hara et al. 2010).

With diameter-limit cutting, low-value trees were harvested to whatever extent allowed by prevailing market conditions. Many of the low-value species were left in the hope that some of them would become merchantable by the next silvicultural entry in 40-60 years. The following passage describes this situation for western white pine (Haig et al. 1941), but the same concept was also true for ponderosa pine forests (Starker 1915).

"The low values are due to high susceptibility to heart rot of western hemlock, grand fir, and some other species, and to the fact that the selling price of lumber manufactured from these species is often insufficient to meet production costs even if nothing were paid for the standing timber. Where trees of such species are not defective, the Forest Service policy has been to leave them uncut in the hope that at some future time they can be sold at a profit. But leaving these low-value species on areas that are cut over encourages their reproduction and tends to decrease the proportion of western white pine in the reproduction – an undesirable result both silviculturally and economically" (Haig et al. 1941).

In many respects, selective cutting had the opposite effect of native disturbance processes operating in dry mixed-conifer forests. Surface fire was historically the most influential disturbance process (Agee 1993, Cooper 1960, Munger 1917, Sloan 1998a, White 1985, Wright and Agee 2004), and it discriminated against fire-intolerant invaders (grand fir and Douglas-fir) while favoring fire-tolerant trees with short, open crowns (ponderosa pine and western larch).

In contrast to surface fire, selective cutting removed the fire-resistant ponderosa pines and western larches, while allowing grand firs and other fire-susceptible species to remain on dryforest sites and then flourish (Filip 1994, Filip and Schmitt 1990).

Dry forests of the interior Pacific Northwest have a history of high-grading (much of the early selective cutting was basically implemented as high-grading). High-grading did not seek to regulate stand structure; instead, harvesting simply removed timber. High-grading can be dysgenic, and leave an inappropriate stand structure comprised of low-vigor trees susceptible to insect and disease attack (Carlson and Lotan 1988, Cochran 1998, Laudenslayer et al. 1989).

The late-seral species favored by selective cutting had less value for timber products than ponderosa pine. Early Blue Mountains foresters recognized that partial cutting could have an undesirable impact on species composition and timber values, as described below.

"White fir, though of slower height growth, is far more tolerant than bull pine, reproduces fairly freely, and under normal conditions would naturally supplant the pine in time. This condition has been greatly aggravated in the portions that have been lumbered by cutting the pine and leaving the white fir. The fir, often already on the ground under the pine, springs up, and pine reproduction is thus impossible" (Kent 1904).

"In all sales on this Forest, care should be exercised in marking the timber not to leave the cutting area in such condition that a valuable stand be supplanted by inferior species. White fir, though occasionally used for fuel when no better species are available, makes poor fuel wood, while for saw timber it is all but valueless owing to the fact that nearly all mature trees are badly rotted by a prevalent polyporus, and the wood season-checks badly. Unless care is taken this species is prone to supplant such species as yellow pine and tamarack since it is much more tolerant of shade in early life" (Foster 1907).

## Evaluating Disturbance Evidence To Interpret Successional Trends

The presence or absence of selective cutting evidence can be used to help evaluate the successional history of dry-forest ecosystems. When first entering a dry-forest stand in the Blue Mountains, you look up into the canopy and note the presence of old-growth tree crowns. This observation suggests a relatively stable stand structure long free of disturbance. But looking around you at eye level reveals an abundance of young trees beneath the old overstory, which suggests an unstable structure because a new tree cohort usually results from disturbance. Your careful search, however, fails to reveal any of the usual indicators of disturbance, including fire scars at the base of live trees, or tree stumps left behind by selective cutting.

At this point in your investigation, it may be safe to assume the following scenario: an open ponderosa pine stand probably occupied the area more than a century ago (this is the existing cohort of old trees). Tree seedlings were unsuccessful in their competition with wildfire (section 4) and herbs (section 5), so tree density was kept relatively low. [Note: this may explain why the old trees have large diameter – low understory tree density fosters rapid overstory growth; we should remember that large tree diameter is not solely a result of advanced age or longevity.]

You then surmise that cattle grazing associated with Euro-American settlement weakened the herbaceous ground cover. Tree seedlings, no longer held in check by severe herbaceous competition, established abundantly whenever a good seed crop and favorable germination conditions happened to coincide. As grazing continued, however, cattle destroyed or damaged many seedlings, and few of them reached sapling size. But after unfettered grazing was regulated, herbivore pressure declined (figs. 12-15), and more seedlings could then develop normally, eventually resulting in our existing thickets of small, understory trees (see fig 46).

# 6.1 Active Management Implications Of Selective Cutting

Ponderosa pine, a keystone species for dry-forest ecosystems, was preferentially removed during historical timber harvest programs, particularly for the central and southern portions of the Blue Mountains where selective harvests were especially common (O'Hara et al. 2010). Not only did harvest of ponderosa pine result in removal of the tree species with highest resistance to disturbance processes, but harvests were often conducted in such a way as to inadvertently favor other species with lower resilience to disturbance (e.g., Douglas-fir and grand fir).

Selective harvests also removed the largest-diameter trees, so they functioned as an overstory removal by releasing small seedlings and saplings in the understory. This means that selective harvests typically caused a pronounced change in vertical forest structure. [But, light selective harvest could be viewed as emulating mortality caused by western pine beetle (see fig. 36 later in this white paper).]

Active management treatments can be implemented as one component of a restoration program to help recover and then sustain ponderosa pine as a keystone tree species of dryforest ecosystems (section 7 describes restoration options in more detail). In some situations, it may be necessary to first remove some of the ecologically inappropriate composition (grand fir and Douglas-fir) in order to liberate growing space for occupancy by ponderosa pine (including planting ponderosa pine, if need be, to help restore its historical abundance).

## 7. RESTORATION OF DRY-FOREST ECOSYSTEMS

As a result of substantial reductions in park-like ponderosa pine forests throughout the interior Pacific Northwest, they are now considered to be a threatened ecosystem of the United States. Reed Noss and others described the loss of park-like ponderosa pine forest in their endangered ecosystems report: "conifer forests that depend on frequent fire, notably longleaf pine in the southeast and ponderosa pine in the west, have declined not only from logging but also from increases in tree density and from invasion by fire-sensitive species after fire suppression. These kinds of changes can cause the loss of a distinct ecosystem as surely as if the forest were clear-cut" (Noss et al. 1995).

Recurrent underburns are now extinct following a long-standing policy of fire exclusion (Stephens and Ruth 2005). Land managers responded to wildfire with Smokey Bear fire prevention campaigns, an arsenal of slurry bomber airplanes, mountaintop fire lookouts, aerial reconnaissance flights, radar-assisted lightning detectors, and crews of elite smokejumpers and specially trained, hotshot firefighters. In many respects, fire exclusion has been effective enough to be considered the most successful program in the U.S. Forest Service's history (Fedkiw 1999).

Replacement of park-like ponderosa pine with mixed-conifer forest was caused by human alteration of a disturbance regime. Following at least 75 years of fire exclusion in the West, we now have millions of acres where the fire-resistant ponderosa pines are surrounded by shorter trees that grew to 40, 50, or even 75 feet tall, but only because they escaped fire when just three or four feet high (Arno and Allison-Bunnell 2003, Mutch et al. 1993, Powell 1994).

If man had not altered the disturbance regime on dry-forest sites by suppressing frequent surface fire, many of these younger trees would have perished while still small (Barrett 1988, Powell 1994, Sloan 1998b, Steele et al. 1986). And since smaller trees function as 'ladder fuel', easily lifting surface fire up into the forest canopy, crown fires are more common than historically, leading to our contemporary perspective that crown fire, not timber harvest, is currently the greatest threat to old forest on dry sites (fig. 19). Climate change represents a 'double-whammy' for these forests – crown fire and drought will act synergistically (Savage et al. 2013).

## 7.1 Characterization Of Reference Conditions

Restoration efforts benefit from characterization of reference conditions, which disclose how vegetation has changed over time as a result of human influences and disturbance; they help us understand what an ecosystem is capable of, how disturbance functions, and how ecosystems recover after disturbance (Falk 1990, REO 1995). They also provide clues about how we got where we are now, and they help decide where we want to be in the future (Gruell 2001).

Compiling collaborative historic evidence from photographs, aerial photography, maps, reports, and other historical sources is used to derive reference conditions (Bright and Powell 2008, Egan and Howell 2001, Evans 1991). As Don Falk (1990) described it: "restoration uses the past not as a goal but as a reference point for the future. If we seek to recreate the temperate forests, tallgrass savannas or desert communities of centuries past, it is not to turn back the evolutionary clock but to set it ticking again."





**Figure 19** – Crown fire in the Blue Mountains of northeastern Oregon (top photo from Powell 2010a; bottom photo shows aftermath of crown fire at the 1996 Wheeler Point fire site on the Heppner Ranger District). In dense forests with large amounts of fuel, fires are very intense and travel rapidly from one tree crown to another. Crown fires were an important process for perpetuating lodgepole pine, grand fir, and subalpine fir forests, although any particular area seldom experienced a stand-initiating crown fire more often than once every 80 to 110 years (see table 3). Historically, crown fire was rare on dry-forest sites; that is no longer true following major changes in species composition, structure, and density over the last 100 years (Arno and Allison-Bunnell 2002).

Seven decades ago, 74% of commercial forest in eastern Oregon and eastern Washington was classified as ponderosa pine, much of it old-growth (Cowlin et al. 1942). By the late 1970s, at least 25% of the Pacific Northwest ponderosa pine type had been replaced by dry mixed-conifer forest (Barrett 1979); the reduction was apparently greater for northeastern Oregon where ponderosa pine declined by more than 50% from 1936 to 1980 (fig. 20; Powell 1994).

These forest inventory trends demonstrate that dry mixed-conifer forest, frequently over-stocked with Douglas-firs and true firs capable of persisting in overcrowded stand conditions for relatively long periods (see fig. 10), have replaced ponderosa pine and now cover much of the eastside landscape (Mason and Wickman 1994) (<u>note</u>: in the potential vegetation context pertaining to this white paper, 'dry mixed-conifer' and 'dry forest' are synonymous terms).

The following comments suggest that a trend of ponderosa pine being replaced by other species was recognized long ago (Gedney 1963).

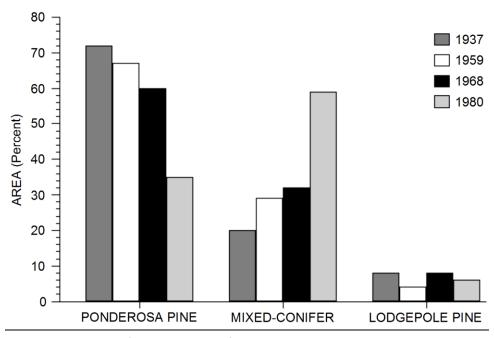
"If present trends continue, the proportion of ponderosa pine will be less in the future than at present. In 29 percent of all the pine sawtimber types, there is no understory of pine, only other species – Douglas-fir, white fir, and lodgepole pine. In another 27 percent of the pine sawtimber stands, the understory is a mixture of young ponderosa pine and other species. On more than half of this area, species other than pine predominate. Unless something happens to change this relationship, or unless more intensive forest management is undertaken, about 40 percent of the pine sawtimber type is likely to shift to some other type."

## 7.2 Forest Health Considerations

Altered disturbance regimes often result in forest health problems such as insect outbreaks or stand-initiating fires (figs. 7 and 19), but the conditions causing these problems take decades or centuries to develop. An example of altered disturbance regimes is provided by a recent U.S. Fish and Wildlife Service analysis of 146 threatened, endangered, or rare plant species for which credible fire effects information is available. It found that 135 of these plants (92%) either benefit from fire or are found in fire-adapted ecosystems, suggesting that a decline in their abundance or persistence may be influenced by fire exclusion (Hessl and Spackman 1995) (and such declines are often characterized as indicators of an 'unhealthy' ecosystem).

Plant succession, in combination with human influence including climate change, is a recipe for forest health issues; insect outbreaks and disease epidemics may be little more than symptoms of an underlying problem (Shlisky 1994, Sloan 1998b, Steele 1994). Forest ecosystems adjust to altered disturbance regimes with the only tools available – insects, diseases, wildfire, and to a limited extent, microbial decomposition (Harvey 1994; fig. 8). In this respect, forest health functions as a unifying concept because it integrates the effects of forest succession, tree physiology, and insect and disease susceptibility (Clark et al. 1998).

**Forest health.** Perceived condition of a forest based on concerns about such factors as its age, structure, composition, function, vigor, presence of unusual levels of insects or disease, and resilience to disturbance. Perception and interpretation of forest health is influenced by individual and cultural viewpoints, land management objectives, spatial and temporal scales, the relative health of stands comprising the forest, and the appearance of a forest at any particular point in time (Helms 1998).



**Figure 20** – Change in forest cover types for the Malheur National Forest, 1937-1980 (from Powell 1994). Ponderosa pine forest declined by more than half between 1937 and 1980, the mixed-conifer type increased by an equivalent amount during this period, and the lodgepole pine type remained relatively constant. This figure shows that mixed-conifer forest – prime habitat for defoliating insects – increased by 195% between 1937 and 1980. The increase in mixed-conifer forest was an important reason for the unprecedented magnitude of a Blue Mountains budworm outbreak between 1980 and 1992.

Once a forest's vigor falls to low levels, insects and diseases can quickly become catalysts of change (Gast et al. 1991, Wickman 1992, and many other citations in the References section). Without application of restoration treatments in the near future (15-30 years), there is a high probability that the Blue Mountains' legacy into the next century will be large, homogenous landscapes recovering from uncharacteristic wildfires and other ecosystem setbacks on a scale unprecedented in recent evolutionary history (Sampson et al. 1994).

Landscape-scale changes have occurred to such an extent that simply reintroducing native disturbance processes (wide-ranging surface fire, for example) may produce effects outside of any historical precedent. These effects are undesirable because they would move the ecosystem farther away from, rather than closer to, the desired future condition (Landres et al. 1999). In situations where current conditions deviate significantly from reference (historical) conditions, some type of restoration treatment (such as reducing tree biomass or herbivore populations) may be needed before a disturbance process can be successfully reintroduced (Aplet and Keeton 1999, Case and Kauffman 1997, Pickett and Parker 1994).

One example of this concept is that standing and surface fuels have often accumulated to an extent where prescribed fire cannot be applied safely unless preceded by a mechanical treatment such as thinning (Arno et al. 1995, Feeney et al. 1998, Fiedler et al. 1996, Fiedler et al. 1999, Graham et al. 1999). This caution about reintroducing fire is appropriate because fire exclusion alone did not create our current problem, and fire's reinstatement will not cure it. Fire is

an ecological catalyst that takes its character from whatever surrounds it. Ecosystems with uncharacteristic conditions will yield uncharacteristic fires (see fig. 19).

To successfully reinstate fire, we first need to restore suitable habitat for desirable fire regimes. The woods need to be thinned before reintroducing wildland fire, but it's not just the trees that matter, it's also the grass. Without careful and deliberate grazing management to ensure fine-fuel continuity (see fig. 17), it may be difficult in some situations to reestablish the short-interval fire regime on dry sites (Madany and West 1983, Pyne 1997, Rummell 1951).

Exclusion of low-severity fires and selective harvesting of large, old trees have generally homogenized the eastside landscape, especially for the montane, mixed-conifer zone at middle elevations (Hessburg et al. 1994, 1999; Lehmkuhl et al. 1994). In drier forests of eastern Oregon and eastern Washington, alteration of the disturbance regime by suppressing fire has been defragmenting the inherent patterns of fuel distribution and accumulation, thereby increasing the potential for large wildfires (Hessburg et al. 2005, Rochelle et al. 1999) (see fig. 19).

Unnaturally large, contiguous areas of densely stocked and highly stressed trees provide an increased food base for defoliating insects (Mason and Wickman 1988, Gast et al. 1991, Hessburg et al. 1994), and they are also more amenable to the occurrence of parasitic plants (Zimmerman and Laven 1984, Gast et al. 1991) and fungal pathogens (Filip and Schmitt 1990). Historically, defoliating insects and bark beetles tended to affect only small patches of forest, but such insects now occupy large, landscape-scale areas during episodic outbreak events (Hessburg et al. 1994, Powell 1994, Wickman 1994).

Reducing stand density to minimize moisture and nutrient stress for individual trees, and then reintroducing fire – the natural thinning agent – are primary objectives of restoration management, but these activities are controversial to some publics (Agee 1994, Arno and Ottmar 1994). Scientists emphasize that restoration efforts must be focused at a landscape scale to reestablish a mosaic of forest types and structural stages that will, in turn, reduce the continuity of food sources for defoliating insects (Mason and Wickman 1994, Torgersen 2001), while also crafting habitat for free-ranging wildfire (Arno and Ottmar 1994).

### **Ecosystems Out Of Balance**

How did fire exclusion, in combination with selective tree harvest and ungulate herbivory, contribute to dry-forest ecosystems that are now out of balance? These ecosystem alterations had a detrimental impact on ecological integrity by modifying vegetation diversity and complexity, particularly at a landscape scale, resulting in forests at risk of uncharacteristic fire effects.

The forests most at risk are those under the most stress because they contain too many trees, or too many of the wrong kind of trees, to continue to thrive. As these forests get older and denser, the competition between trees intensifies, stress increases, and the probability of uncharacteristic (catastrophic) change goes up dramatically (Sampson et al. 1994, Sloan 1998a).

Over-protection from fire can render a forest susceptible to serious soil damage when a fire eventually occurs (Grier 1975). When historical wildfire regimes have been altered because society is not prepared to accept fire-related risks to life and property, then land managers should

attempt to design thinnings and other silvicultural treatments emulating the desirable characteristics of presettlement fire regimes (Kimmins 1997).

Historically, spatial variation in fire intensity was important for providing diversity in land-scape patterns (fig. 21). [Munger (1917) provides excellent observations about the spatial pattern associated with pine forests; see pages 13-14.] Under the recent fire management paradigm (fire exclusion), the influence of fire as an ecological process has been dramatically reduced, resulting in more homogeneous landscape patterns than would have existed historically (Hessburg et al. 1999b, 2005; Lehmkuhl et al. 1994; del Moral 1972; Taylor and Skinner 1998).

The fire exclusion strategy "may lead to tree population explosions and dead fuel accumulation to such an extent that catastrophic adjustments become inevitable. Eventually, catastrophic disturbances such as insect and disease attack and crown fire may cause extensive mortality at a scale never before experienced by the community of organisms" (Covington et al. 1994a).

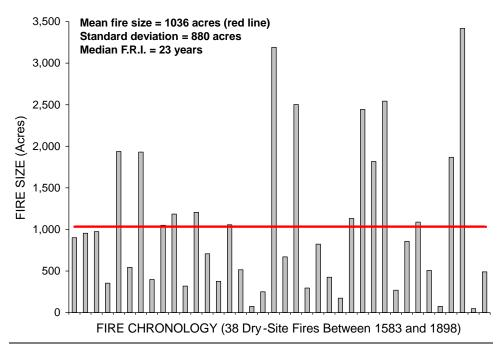
## 7.3 Emulating Disturbance Processes

A primary focus of dry-forest restoration is to use silvicultural treatments to emulate the intensity, scale, and pattern of historical disturbance regimes. The objective of an active restoration approach is to address fire hazard and insect and disease problems – production of timber, water, and other commodities (if any) is only a by-product of meeting the restoration objectives (DeGraaf and Healy 1993). Salvaging some of the dead trees produced by an uncharacteristic fire, for example, would be appropriate by "leaving an amount of CWD [coarse woody debris] sustainable under inherent disturbance regimes, not an excess that could set the stage for severe fires and subsequent loss of biological capacity" (Everett et al. 1996, p. 276).

The choice of silvicultural treatment can be important in both an ecological and an economic context. For example, a general trend over the last decade has seen a transition from forest treatments producing relatively large, high-quality timber to those generating small, low-value material at a high production cost (Fiedler et al. 1999, Larson and Mirth 1998, LeVan-Green and Livingston 2003). This trend has obvious implications on the economic viability of using commodity revenues to offset the costs of dry-forest restoration treatments (Rainville et al. 2008).

Current ecological conditions in dry forests of the interior Pacific Northwest suggest that immediate management action is warranted (Bonnicksen 2000b). This management intervention needs to be intensive and to cover wide areas of the landscape, but to be effective it must be substantially different in both impact and appearance from what was done historically (Sampson et al. 1994). This means that management intervention should use an adaptive approach that considers the forest as a fully functioning ecosystem (Hunter 1999, Rowe 1992).

An eminent group of fire ecologists cautioned that a status quo solution for the Blue Mountains "will leave us with seriously degraded ecosystems offering little value in an ecological, aesthetic or economic sense. This option goes counter to the values and concerns of society today, such as biological diversity, beautiful and 'natural' landscapes, healthy plant and animal communities, and long-term productivity" (Mutch et al. 1993). "Restoration efforts will require that we discard the misconception that nature is unchanging and accept the reality that people need to be actively involved in managing forests and woodlands for sustained values" (Gruell 2001).



**Figure 21** – Spatial variability in fire extent for dry-forest sites in the Tucannon watershed, northern Blue Mountains, southeastern Washington (based on data from Heyerdahl 1997). Forty-two individual fire events were interpreted for the watershed, and 38 of them occurred on dry-forest sites. The smallest fire extent on dry-forest sites was 47 acres and the largest was 3,417 acres. Average fire extent for the 38 dry-site fires was 1,036 acres (the red line shows the average). Note that the last recorded fire for this watershed occurred in 1898 (Heyerdahl 1997), although the School Fire affected the study watershed in 2005. And, the other three study areas in Heyerdahl's (1997) study (Baker City watershed, Dugout Creek, and Imnaha Creek) also included dry-forest sites, with the Dugout Creek area (Malheur NF) consisting entirely of dry-forest environments.

If the scale of tree harvest does not emulate the scale of native disturbance processes, then we can expect ecosystem changes such as reduced biological diversity and impaired nutrient cycling (Baydack et al. 1999, Eng 1998). Using a variety of cutting patterns, for example, is important to avoid uniform landscapes; grouping cut blocks reduces the total amount of edge, minimizes fragmentation, and maintains larger patches of interior forest habitat.

Society's response to deteriorated dry-forest conditions in the interior Pacific Northwest has lacked consensus. Some stakeholders advocate a passive approach, believing that active management would make an unfortunate situation even worse (Beschta et al. 2004). Many proponents of passive restoration contend that knowledge of historical (reference) conditions will never be complete, so we should rely on wildfire, insect outbreaks, and other disturbance processes to fix the problem (transform composition and structure) (Frank 2003, Stephenson 1999).

"The present vulnerability of these forest ecosystems requires that we temper our need for more complete information with an urgency created by the current risk of crown fires" (Allen et al. 2002). For example, all of the causal mechanisms are not understood, but it is clear that when plant succession occurs on dry-forest sites in the absence of frequent wildfires, it will result in reduced availability of mineral nitrogen and cause increased accumulation of allelopathic

compounds in the mineral soil (MacKenzie et al. 2006, Souto et al. 2000, Wardle et al. 1998). And waiting for more information fails to acknowledge that it has been estimated that up to 32% of all forests in the U.S. suffer high risk of wildfire (GAO 2003) (and the percentage for the interior Northwest is much greater than 32% – see figure 43 later in this white paper).

## 7.4 Desired Conditions For Dry-Forest Sites

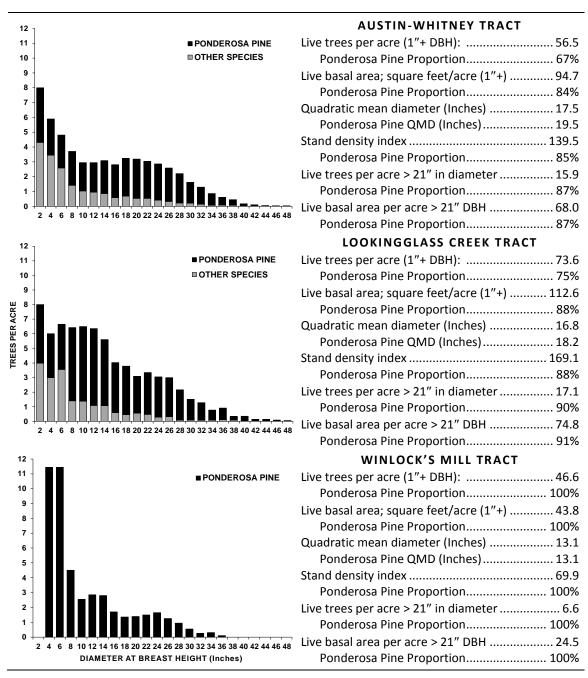
Desired conditions contributing to a sustainable composition, structure, and density for dry-forest sites include the following attributes (Fiedler 2000b).

- An open stand density (40 to 70 square feet per acre of basal area). Stands with a predominance of big trees (> 21" dbh) could be at the upper end of this stocking range and still be viewed as having a sustainable density level.
- A multi-cohort or uneven-aged structure at the stand level, although discrete groups in a stand generally consist of a single cohort (even-aged groups in an uneven-aged stand). Up to 70 percent of the even-aged groups in an uneven-aged stand structure would have a single-layer structure (fig. 44 later in this paper illustrates the groupy or clumpy structure). Typical group size should range from 0.1 to 0.5 acres (Harrod et al. 1999, Youngblood et al. 2004).
- A predominance of large trees up to 60 percent of the basal area per acre would occur in trees whose diameter at breast height was 21 inches or greater (see fig. 22).
- A composition dominated by ponderosa pine up to 70% would consist of ponderosa pine (see fig. 22). At least ¾ of the species composition should consist of early-seral, shade-intolerant species to minimize spruce budworm susceptibility (Carlson and Wulf 1989).
- Coarse woody debris (CWD) levels ranging between 5 and 20 tons per acre (Brown et al. 2003). Note that coarse woody debris is typically defined as dead standing and downed pieces larger than 3 inches in diameter (Harmon et al. 1986). Between 4 and 7 tons per acre of the 5-20 ton per acre CWD range would exist as standing snags at a total rate of 6 to 14 stems per acre (2 to 4 of the snags per acre would be at least 15" dbh) (Harrod et al. 1998).

These desired conditions acknowledge that to bring tree density (basal area) back within the range of variation (RV), management activities should emphasize producing fewer but larger trees (Allen et al. 2002, Wright and Agee 2004). [Section 7.9 provides detailed RV information for composition, structure, and density.]

Numerical goals relating to a desired future condition depend on how the metric is quantified. Inventory data collected in 1910-1911 for three forest tracts in the Blue Mountains (fig. 22), for example, showed that when tree density is expressed as basal area, 66% of it occurred in trees whose diameter was 21 inches or more. When forest density is expressed as trees-peracre rather than basal area, stems with a diameter of 21 inches or more comprised only 23% of total stocking (Bright 1912; Munger 1912, 1917).

A characterization of desired conditions should account for a range of disturbance processes and biological legacies, rather than attempting to directly replicate any particular disturbance agent (Foster et al. 1998, Hansen et al. 1991, Urban et al. 1987). Moreover, land managers should focus attention "on the rates at which changes occur, understanding that certain rates of change are characteristic, desirable and acceptable, whereas others are not" (Botkin 1990).



**Figure 22** – Selected stand attributes for three forested tracts in the Blue Mountains (adapted from Powell 1999). This data was derived from relatively large sample areas measured in 1910 or 1911 (sampled areas were 258½ acres for Austin-Whitney, 44 acres for Lookingglass Creek, and 20 acres for Winlock's Mill). Data sources were Bright (1912) and Munger (1912, 1917). [Also see table 2.]

Alan White (1985) suggested that ponderosa pine regeneration requires a safe site such as the ash bed of a fire-consumed log, where at least a few tree seedlings could get established before herbaceous and woody fuels recovered enough to support another fire. Although frequent surface fire caused overall seedling survival to be low, long-term survival of saplings that successfully made it through this initial 'fire filter' was high. This fire regime produced a low density of small-diameter ponderosa pine trees, and the resulting diameter distribution was rel-

atively flat. This differs from the classical, inverse-J distribution expected for uneven-aged hardwood forests on moist sites (Mast et al. 1999, White 1985).

Munger (1917) also noted that "yellow pine grows commonly in many-aged stands" (page 14). Historical inventory data for the Blue Mountains (fig. 22) exhibits the flat diameter distribution expected for uneven-aged stands sustained by frequent surface fires on dry sites.

Adopting a very conservative approach to restoration of dry forests is not a choice of 'no action' because such a strategy accepts the risk of high-severity wildfire and other uncharacteristic disturbance events. Upon recognizing that the risks of no action are probably unacceptable for most scenarios, managers should design flexible, adaptive treatments to restore more natural conditions (e.g., more historically appropriate conditions), including high levels of spatial heterogeneity for dry-forest sites (Allen et al. 2002; Churchill et al. 2013a, 2013b; Franklin et al. 2013; Wright and Agee 2004; and many others).

The solution to forest health problems could begin with thinnings to reduce tree density in overcrowded forests, particularly for dry-forest sites where over-crowding was a rare phenomenon before the onset of fire exclusion, selective cutting, and intense livestock grazing (these activities contributed to creating the condition class 2 and 3 conditions described and illustrated in table 5) (Belsky and Blumenthal 1997; Covington and Moore 1994a, 1994b; Madany and West 1983; Oliver et al. 1994c; Rummell 1951).

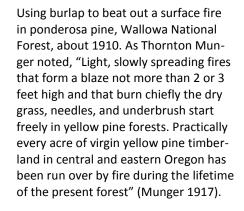
A simulation study examined changes in fire risk associated with active restoration treatments. It found that fire risk at a landscape scale decreased steadily as management intensity increased. After five decades, the no-treatment scenario had nearly 30 percent of the landscape in a high-risk category, whereas active management (thinning and prescribed fire) had 100 percent of the landscape in a low-risk category (Wilson and Baker 1998).

No single restoration solution, however, can hope to precisely reproduce the inherent variability of a dry-forest landscape because ecosystems are shaped by a wide variety of disturbance types, frequencies, and intensities (Voller and Harrison 1998). Deciding to take immediate remedial action can result in a philosophical shift toward proactive management to curtail excessive fire and insect impacts, and a shift away from reactive management in response to land-scape-scale disturbance events (see fig. 19) (Covington 2003).

The challenge is to integrate a suite of active management treatments that effectively and appropriately emulate the natural disturbance regime of dry-forest landscapes (fig. 23). Successfully meeting this challenge will produce a semblance of historical forest structure and species composition — a desirable outcome not because the resulting condition is historical, but because it is sustainable (e.g., vigorous, self-perpetuating, pine-dominated, and at low risk to stand-replacing fire and defoliating insects) (Fiedler 2000a).

Note: thinning dense clumps of ponderosa pine regeneration (see middle panel of fig. 23) will produce a positive growth response in the residual trees (Barrett 1963, 1968, 1970) and place them back on a developmental trajectory toward characteristic stand dynamics. Also note that when released by thinning after a long period in a very dense condition, other tree species seldom respond to additional growing space as well as ponderosa pine does.







Dense ponderosa pine forests developed after the influence of fire was suppressed during the past 100 years. On many dry sites, fire exclusion had the unintended consequence of allowing late-seral tree species (grand fir, white fir, and interior Douglas-fir), none of which are adapted to a recurrent fire regime as small or mid-sized trees, to replace the ponderosa pines.



Thinning and prescribed fire can be used in tandem to restore sustainable and resilient forests on dry sites. Changing a dense forest condition (middle frame) to one that more closely approximates the historical composition and structure will go a long way toward allowing us to restore the native disturbance regime – frequent surface fires.

**Figure 23** – Restoration of ponderosa pine ecosystems (from Powell et al. 2001; top photograph taken from Boerker 1920, bottom two photographs from USDA Forest Service 2001). Almost immediately after its inception in 1905, the Forest Service began suppressing wildfire on national forest system lands (Fedkiw 1999) (top). By removing surface fire as a thinning agent, fire exclusion caused tree density to increase substantially on dry sites (middle). Restoration of dry forests features thinning or a mechanical treatment to reduce tree density, followed by prescribed fire for nutrient cycling and to reestablish fire as a properly functioning ecosystem process (bottom) (Arno and Allison-Bunnell 2002, Arno et al. 1995, Fiedler et al. 1996, Fiedler et al. 1999). Dry-forest landscapes are said to have strong 'ecological memory' due to the strength of interactions between ecological processes (surface fire) and landscape pattern. "When ecological memory is strong, landscape pattern is persistent; pattern tends to be maintained rather than destroyed by fire" (Peterson 2002).

Table 5: Fire regime condition classes for dry forests (Brown et al. 2003, GAO 2004, Schmidt et al. 2002, and Zimmerman 2003).



#### **CONDITION CLASS 1**

(ecosystem maintenance stage)

**Composition and structure**: open, park-like, mature ponderosa pine stands; even-aged clumps occurring as an uneven-aged structure; single-layer canopy structure.

**Tree density**: stocking levels are within the historical range; density remains consistently below the lower limit of the self-thinning zone.

**Vigor**: high seasonal energy activity; high capacity to repel or resist disturbance agents such as insects and pathogens.

**Fire regime**: maintained within or near the historical range; no departure from historical frequency or severity (nonlethal regime). **Fuel dynamics**: surface and total fuel loads maintained at historical levels (between 5 and 10 tons per acre).

**Resilience and risk**: high capacity to remain fully functional following fire; low risk of losing key ecosystem components after fire.



#### **CONDITION CLASS 2**

(ecosystem alteration stage)

**Composition and structure**: beginning to depart from the reference conditions; lack of fire allows establishment of fire-sensitive species and a multi-layer canopy structure.

**Tree density**: stocking levels in upper half of the historical range; density may exceed the lower limit of the self-thinning zone.

**Vigor**: moderate to high seasonal energy activity; somewhat diminished capacity to repel or resist insect or pathogen attack.

**Fire regime**: frequency reduced and departing from historical range; severity increased with some mortality of overstory trees.

**Fuel dynamics**: surface and total fuel loads in the upper half of the historical range (10 to 20 tons per acre).

**Resilience and risk**: fairly high potential to return to condition class 1 using prescribed fire; moderate risk of losing key ecosystem components following wildfire.



#### **CONDITION CLASS 3**

(ecosystem degradation stage)

**Composition and structure**: highly altered from the reference conditions; fire-sensitive species common; open, park-like appearance completely lacking; multi-layer canopy structure.

**Tree density**: stocking levels exceed the historical range; total tree density may be 3-4 times greater than for condition class 1.

**Vigor**: little fluctuation in seasonal energy activity; greatly increased susceptibility to insect or pathogen attack.

**Fire regime**: dramatic departure from historical frequency and severity; many fire return intervals missed; larger average fire (patch) size.

**Fuel dynamics**: surface and total fuel loads outside historical range (> 20 tons per acre); increased fuel continuity at landscape scale.

Resilience and risk: low potential to return to condition class 1 using prescribed fire; mechanical treatments needed before reintroducing fire; high risk of losing key ecosystem components to stand-replacing wildfire.

Note: a strategic assessment for 15 western states (Rummer et al. 2005) found that 30 million acres exist in class 1, 38.4 million in class 2, and 28.5 million in class 3.

## 7.5 Thinning And Prescribed Fire As Restoration Treatments

**Restoration.** Restoration refers to holistic actions taken to modify an ecosystem to achieve desired conditions and functions, including the process of returning ecosystems to a properly functioning structure, species composition, and stand density (Dunster and Dunster 1996). Two restoration approaches have been recognized: (1) <u>Active restoration</u>: an approach involving implementation of management activities (prescribed fire, thinning, etc.) to restore appropriate conditions; and (2) <u>Passive restoration</u>: an approach involving removal of stresses that caused ecosystem degradation in the first place, such as cessation of fire exclusion in fire-dependent ecosystems (Rapp 2002).

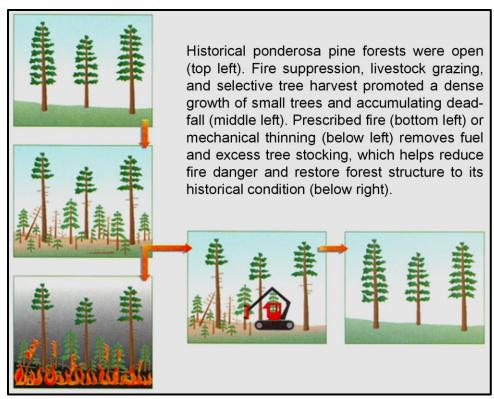
Although it is not expected that park-like ponderosa pine forest can be fully restored to its historical abundance, some amount of thinning and prescribed fire, applied in proper places and at appropriate times, is needed to help recover the integrity and resilience of this important ecosystem (Agee 1997, Arno and Allison-Bunnell 2002, Covington 2000, Fiedler et al. 2001). Thinning and prescribed fire, used alone or in combination, can compensate somewhat for suppression of the historical surface fire regime by reducing high stand density levels, addressing successional advancement (from early- to late-seral tree species), and jump-starting stagnant nutrient-cycling processes (Gundale et al. 2005, Stephens et al. 2009) (fig. 24).

We need to remember, however, that some plant and animal species find optimum habitat in early-seral conditions, others in late-seral plant communities, and some in either situation. So when compared with the historical situation, significant changes in disturbance levels (either an increase or decrease) can ultimately degrade biodiversity by affecting the proportion and distribution of seral stages at a landscape scale (White et al. 1999).

Fire can be highly stressful to old-growth ponderosa pines, particularly on sites where existing tree density is many times greater than presettlement stocking levels. In these uncharacteristically crowded forests containing low-vigor trees, it is wise to thin first and allow the old-growth pines to recover their vigor before subjecting them to the additional stress of a prescribed fire (Covington 2003, Fiedler et al. 1996, Scott 1998b, Swezy and Agee 1991). Increased vigor translates into increased resin production and bark-beetle defenses (Perrakis et al. 2011).

Much of the byproduct from fuel-reduction thinnings will be too small or poor in quality to be commercially valuable for conventional wood products (Fiedler et al. 1999). These thinnings are typically accomplished by using a service contract where the contractor is paid a specified amount per acre, or per tree, to cut or otherwise treat the unwanted trees and leave them onsite (Powell et al. 2001).

But leaving unwanted vegetation on-site contributes to an immediate and often unacceptable increase in short-term, surface fuel loadings and associated fire risk (Arno and Allison-Bunnell 2002, Brown et al. 2003, Mutch et al. 1993). The ideal solution, albeit a costly one in an economic context, is to use stewardship contracting for the vegetation treatments, and then remove the resulting fuel to an off-site biomass facility for ultimate disposal (the fuel could also be treated using pyrolysis to create bio-oil for energy, and biochar for carbon sequestration) (Lehmann and Joseph 2009).



**Figure 24** – Correcting a history of fire exclusion (adapted from Phillips 1995). Mechanical thinning and prescribed fire are examples of stand-maintaining disturbances that kill from the bottom up (Smith et al. 1997). Both of these treatments need to be applied more often as one way to address forest health issues resulting from changes in species composition and forest structure caused by fire exclusion, livestock grazing, and selective tree harvest (Stephens et al. 2009).

Several efforts are underway around the western United States to develop processing methods and markets for ever-smaller material. If these efforts succeed, then future thinnings may eventually become commercial by producing biomass material for distillation of ethanol (a gasoline additive) from cellulose, or to generate electricity or biochar (Barbour and Skog 1997).

On forest sites in eastern Washington, residual trees increased growth following surface fires that killed trees in the intermediate and suppressed crown classes, but growth increases were greater when thinning was used to reduce stand density. Unlike fire, manual thinning did not damage the fine roots, so residual trees reoccupied the growing space quickly. After overstory trees claimed the additional growing space provided by the thinning, grasses did not readily invade the site (Oliver and Larson 1996).

Avoiding root damage is important, particularly on dry, rocky, low-productivity sites. For poor-quality sites, up to 40% of a tree's annual net production is invested in fine roots (Keyes and Grier 1981). Since fine roots are concentrated near the soil surface, the heat generated by prescribed fires has the potential to damage or kill them.

For spring prescribed fires, heat effects could "be amplified by the high thermal diffusivity of moist soils, and the low soil temperatures to which roots are adapted after winter. Late summer

or early fall fires, on the other hand, occur when roots are inactive, soils are dry and thus good insulators, and roots are adapted to higher soil temperatures" (Grier 1989).

Thinning and prescribed fire also have site disturbance differences. Thinning tends to have minimal soil disturbance, so it favors native understory species more than exotics (non-natives). A combination thinning and burning treatment has intermediate amounts of soil disturbance, and this option favors native and exotic species equally. Burning tends to increase exotic species with little effect (either favorable or unfavorable) on native understory species (Fiedler et al. 2006, Griffis et al. 2001, Kerns et al. 2006).

## Stewardship Tree Harvest

Stewardship tree harvest, depending on the techniques used and the woody debris left behind, may reduce fuels and wildfire hazard in the short term, or it may not. Harvest alone, without also thinning the small unmerchantable trees, treating the woody debris produced by the harvest and thinning, and then using prescribed fire, seldom reduces wildfire hazard over the long term (Gruell 2001).

Fuel hazard studies often came to similar conclusions regarding the importance of treating post-treatment woody debris (slash). 'Lopping and scattering' is a common treatment for thinning slash. In this method, branches are cut from the felled trees and scattered to reduce fuel concentrations; if needed, slash is pulled away from residual green trees. Research found that "lopping and scattering still managed to reduce fire behavior levels (mainly because of fuel depth reduction), but application of this treatment should be limited to areas with light fuel accumulations – less than 9 tons per acre" (Kalabokidis and Omi 1998).

Treating or removing post-harvest woody debris provides definite physiological advantages if a wildfire occurs soon after the treatment. When fire occurred in a thinned stand in Arizona, with the woody debris having been removed prior to the fire, fire improved resin production as compared to the unthinned control (Feeney et al. 1998). Improved resin production promotes defensive chemical compounds enhancing bark beetle resistance (Kolb et al. 1998); without thinning first, fire could benefit bark beetles more than old trees (Perrakis et al. 2011).

#### More Use Of Prescribed Fire?

In the early 1990s, Bob Mutch and other fire scientists recommended that prescribed fire use (fig. 25) be increased tenfold as one way to address forest health concerns for national forests in northeastern Oregon and southeastern Washington (Mutch et al. 1993). A recent survey by Oregon State University, however, showed a stronger public preference for thinning (79% of respondents) than for prescribed fire (20%) as alternative treatments for addressing forest health concerns in the Blue Mountains (Shindler and Reed 1996, Shindler and Toman 2003).

A proposal to greatly expand use of prescribed fire (Mutch et al. 1993, Mutch 1994) raised concerns about potential impacts on forest productivity, wildlife habitat, and biodiversity. One response to this proposal was that mechanical fuel treatment might be preferable to a dramatic increase in prescribed fire because it offers more control than fire, and more control translates into better protection for dead wood (down logs and snags) (Tiedemann et al. 2000).



Figure 25 – A prescribed fire burning at night. Using prescribed fire on dry sites is intended to emulate the historical fire regime that sustained open, resilient forests of ponderosa pine. In the Blue Mountains, surface fires with short flame lengths (less than 3 feet) tended to occur at an interval of 5 to 20 years, a fire frequency favoring the thickbarked ponderosa pines and western larches while discriminating against the thin-barked grand firs and Douglas-firs (Agee 1996b, Hall 1976, Heyerdahl 1997, Maruoka 1994).

When considering fuel reduction options, mechanical methods might be more expensive than prescribed fire in the short term but are probably more economical over the long run, especially if wildlife habitat (snags and down logs) must be mitigated or replaced after burning (Tiedemann et al. 2000). But down-wood objectives for dry-forest sites need to be compatible with inherent ecosystem processes. The widely used models of dead-tree (snag) and down-log dynamics developed over 25 years ago for the Blue Mountains (Maser et al. 1979, Thomas et al. 1979) are not fully compatible with the ecology of dry-forest disturbance regimes.

The Thomas et al. (1979) snag model portrays snags as going through nine stages of decay corresponding to the length of time a dead tree has been standing, eventually culminating in 'snag mortality' when the snag falls. Fallen snags then become downed logs, which go through another series of five classes of decomposition and decay (Maser et al. 1979) (fig. 26).

Frequent fires on dry-forest sites tended to burn snags before they could progress through all the stages of the Thomas et al. (1979) snag model (Agee 2002a). The few fallen snags that did become downed logs also did not progress through all the stages of the Maser et al. (1979) model because they typically burned when in decomposition class 1 or 2, seldom avoiding fire long enough to reach class 5 (fig. 26).

For the dry-forest climatic zone of the interior Pacific Northwest, the short-interval fire regime functioned as the primary wood and nutrient cycling process because microbial decomposition was too slow on these arid environments to keep pace with woody biomass accumulation (fig. 8 explains the nutrient cycling differences between dry and moist forest sites).

When evaluated through the prism of ecosystem adaptation, dry mixed-conifer forests had low down-wood potential because frequent fire consumed much of the system biomass (Agee 2002a), leaving the biomass that did accumulate in the most persistent component of the ecosystem – large, old trees (see figs. 44-45). Due to the evolutionary adaptations of the dominant trees (thick bark and an elevated canopy), the resilience of these ecosystems was high, even when considering the frequency of low-severity surface fire as a disturbance process.

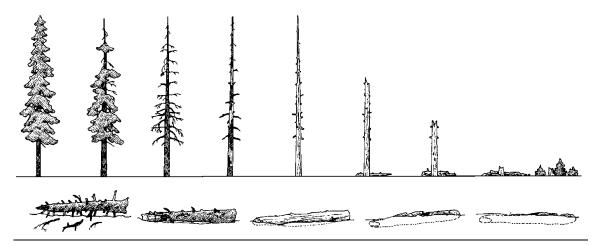


Figure 26 – Diagrams illustrating succession and evolution of snags (top) and down logs (bottom) through time (from Maser et al. 1979 and Thomas et al. 1979). These models of snag and down wood succession are most appropriate for ecological environments where decomposition is primarily accomplished by microbes (e.g., moist and cold upland forests; see fig. 8). They are probably less appropriate for dry-forest sites where woody detritus was cycled mainly by a frequent fire regime (Passovoy and Fulé 2006, Stephens and Moghaddas 2005). Note that for dry sites, fire functioned ecologically as a coarse filter for both snags and logs (Agee 2002a).

What would happen if prescribed fire, rather than thinning, was applied to contemporary dry-site forests? In general, the outcome would be undesirable whenever a cohort of post-fire-exclusion trees is present (Bonnicksen 2000b). This post-exclusion cohort serves as ladder fuel (fig. 27), allowing a low-intensity surface fire to climb into the upper canopy and kill most of the dominant trees, including the fire-resistant species (Arno et al. 1997, Steele et al. 1986).

When large quantities of standing dead trees are present following lethal fire on dry sites, salvage harvest is appropriate to remove some portion of this uncharacteristic fuel loading (Harvey et al. 1999, Mutch et al. 1993). [Despite the controversy surrounding post-fire salvage harvest (Beschta et al. 2004), I maintain that if a dry forest's live-tree density is uncharacteristically high, and if it burns with uncharacteristic fire severity, then the resulting dead-tree density is also uncharacteristic, and salvage harvest could be used to reduce the number of dead trees to characteristic levels by retaining large-diameter, pre-fire-exclusion trees (see Brown et al. 2003 for post-fire fuel levels). What was uncharacteristic when alive does not automatically become characteristic when dead. "An over-abundance of green trees before a fire becomes an overabundance of burned logs and snags ready to fuel the next fire" (Everett et al. 1996, p. 272).]

#### 7.6 Restoration Alternatives

To be healthy, trees need a place in the sun and some soil to call their own (Society of American Foresters 1981). When crowded by too many neighbors, trees may not have enough soil and sun to maintain high vigor. Trees die after their vigor drops so low they can no longer heal injuries, resist attack by insects and diseases (by producing phenols, monoterpenes and other terpenoid resins, and similar defensive chemicals), or otherwise sustain life (fig. 27; Christiansen et al. 1987, Franklin et al. 1987, Kelsey 2001, Kolb et al. 1998, Langenheim 1990, McDowell et al. 2007, Nebeker et al. 1995, Peet and Christensen 1987, Wallin et al. 2008, Waring 1987).


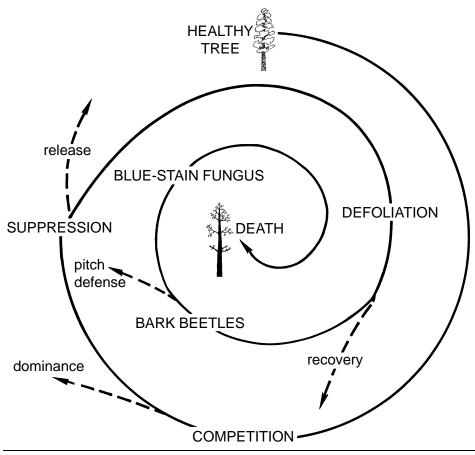


Figure 27 - Shade-tolerant trees can get established on dry sites in the absence of surface fire (from Powell 1994). Grand firs and Douglas-firs are clustered around the base of the ponderosa pine in this image. Eighty or more years of fire exclusion promoted this successional progression on millions of acres in western North America (Schmidt et al. 2002). If selective harvest removes the overstory trees, a multi-layered stand of late-seral species remains and most of them are highly susceptible to drought, and damage caused by defoliating insects (Wickman 1992). On dry sites where grand fir or Douglas-fir is climax, prescribed fire is effective for managing ingrowth of late-seral species (Kalabokidis and Omi 1998). The mound of bark flakes at the base of this old pine is an indicator of long-term fire exclusion; fire can smolder there and kill the fine roots (Ryan and Frandsen 1991, Swezy and Agee 1991). Note: Experience in the American southwest suggests it requires at least 100 years for ponderosa pine to develop the characteristic orange, platy bark shown here (White 1985).

Once a forest stand occupies its growing space, intertree competition causes some trees to die, and the survivors immediately claim the growing space relinquished by their dead neighbors. In nature, this self-thinning process eventually results in relatively few large trees occupying the growing space that originally supported many small trees (Long and Smith 1984).

Land managers can emulate this natural competition process by intentionally reducing the number of trees on a site, a practice called thinning. Thinning has been used to describe activities ranging from light removal of small understory trees to moderate removal of large overstory trees. On dry-forest sites where thinning is designed to emulate surface fire (Perera et al. 2004), a reference to thinning is assumed to be "understory thinning, thinning from below, or low thinning," all of which refer to cutting or removal of subordinate trees (fig. 29; Smith et al. 1997). To capture maximum restoration benefit from thinning, the post-thinning stand density should be reduced to the lower limit of the management zone stocking level (figs. 30-31).

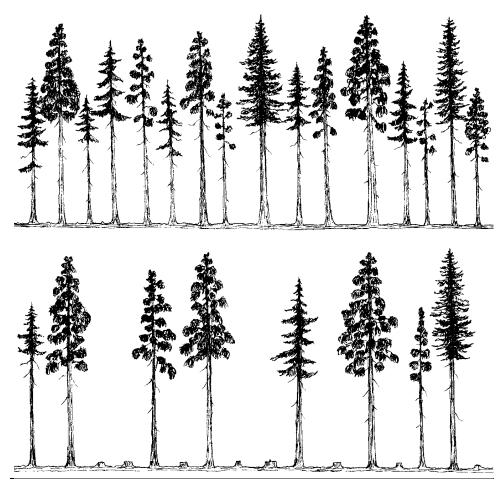
Critics of active management often characterize thinning as a silvicultural practice designed for commodity wood (timber) production, rather than acknowledging what it truly is – application of a restoration tool in proper places and at appropriate times to achieve specific land management objectives through active management. One contemporary objective is to create firesafe forest conditions, particularly for developed areas containing wildland-urban interface or other values-at-risk, and thinning addresses three of the four fire-safe principles (table 6).



**Figure 28** – Death spiral for a Douglas-fir tree in the Blue Mountains (adapted from Franklin et al. 1987). In this death spiral, a slightly taller tree suppresses a shorter but otherwise healthy tree. If not released from competition, the suppressed tree is predisposed to attack by defoliators. Once partially defoliated, the weakened tree is attractive to bark beetles such as Douglas-fir beetle (Wickman 1978) that carry bluestain fungus. The fungus blocks water and sap movement and causes foliage desiccation. In this model of tree decline, suppression is a predisposing stressor; bark beetles and defoliation function as culminating or inciting stressors (Pedersen 1998).

Section 6 describes how selective cutting was one of three important factors contributing to dry-forest deterioration (the other two are fire exclusion and ungulate herbivory). Selective cutting, however, must not be confused with thinning. Not only are the two activities implemented in different ways, but selective cutting was directed at short-term (economic) objectives, while thinning is designed to meet long-term (silvicultural) objectives. These differences demonstrate that all mechanical treatments are not the same – low thinning is an ideal restoration activity for dry forests, whereas selective cutting contributed to the problem in the first place.

By removing some trees and increasing the space around those that remain, thinning provides more sunlight, water, and nutrients for the residual trees. Reducing tree density quickly improves the physiological vigor of residual trees. High-vigor trees produce more resin and defensive chemicals than low-vigor trees, allowing them to better repel insect and disease attacks (Christiansen et al. 1987; Feeney et al. 1998; Kolb et al. 1998; McDowell et al. 2003, 2007; Mitchell et al. 1983; Perrakis et al. 2011; Stoszek 1988; Vité 1961; Waring and Pitman 1985).



**Figure 29** – Example of low thinning in a mixed-conifer forest (from Powell 1999). Low thinning is defined as the removal of trees from lower crown classes or canopy layers in order to favor those in upper crown classes or layers. Low thinning is also referred to as 'thinning from below.' Note how smaller trees were removed in every instance but one: the western larch in the center of the top panel was infected with dwarf mistletoe to an extent that threatened its continued survival. Because of its canopy position, the larch would not have been removed except for insect or disease reasons.

To capitalize on its forest health benefits, thinning was emphasized in Oregon Governor John Kitzhaber's strategy for restoring eastern Oregon forests, watersheds, and communities: "Understory thinning of green trees to restore forests to a healthy condition more representative of historic conditions is an important component of active management for forest health" (Kitzhaber et al. 2001).

"The silvicultural practices designed to maintain forest health will be different than those used to produce timber as a primary objective. Smaller material will be removed. There will be more use of thinnings, salvage, and other silvicultural treatments that involve removal of only a portion of the trees on a site. Wood product values will be lower and logging costs higher" (Mac-Cleery 1995). A similar conclusion was reached during an assessment of timber availability from forest restoration in the Blue Mountains of Oregon, when it was noted that thinning might be difficult to accomplish economically due to small tree size (Rainville et al. 2008, p. 63).

**Table 6**: Principles of fire-safe forests.

PRINCIPLE	EFFECT	ADVANTAGE	CONCERNS		
Reduce surface fuels	Reduces potential flame length	Fire control is easier; less torching of individual trees	Soil disturbance: less with prescribed burning, more with certain mechanical treatments		
Increase height to live crown	Requires longer flame length to begin torching	Less torching of individual trees	Opens understory, possibly allowing surface winds to increase		
Decrease canopy bulk density (foliage biomass)	Makes tree-to-tree crown fire spread less likely	Reduces crown fire potential	Surface winds may in- crease and surface fuels may become drier		
Favor fire-tolerant tree species	Reduces potential tree mortality	Improves vegetation tolerance to low- and mixed-severity fire	If used too broadly, it could simplify composition at landscape scale		

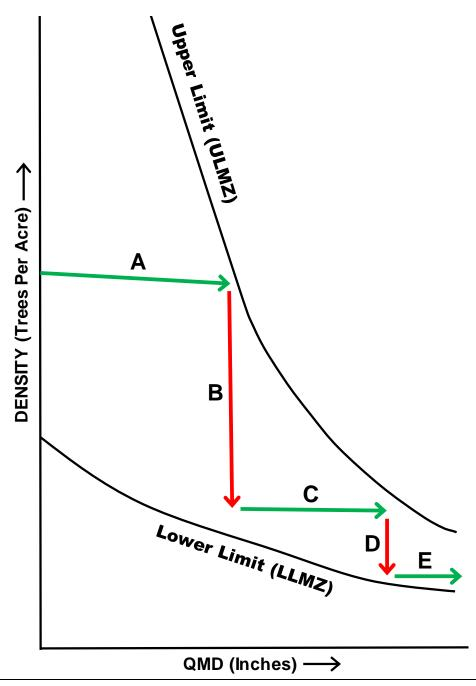
Sources: Adapted from Agee et al. (2000) and Agee (2002b).

When comparing mechanical thinning and prescribed fire as active restoration alternatives for dry-forest sites, mechanical thinning offers several advantages:

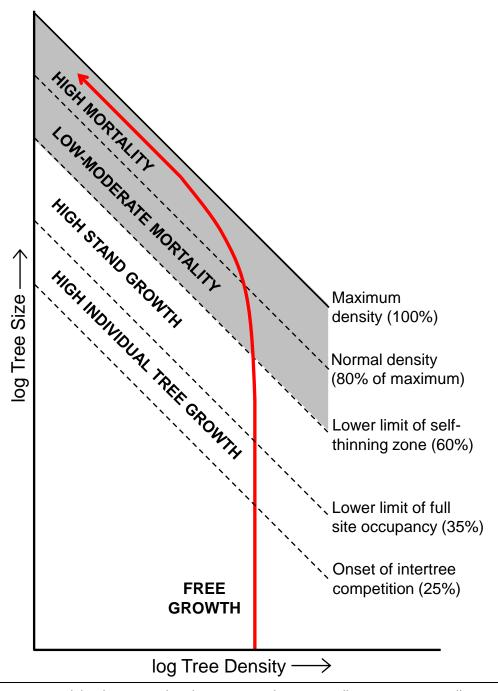
- (1) It provides the most control over species composition, vertical structure, tree density, and spatial pattern for the residual forest;
- (2) It provides more control over the amounts and distribution of standing and down wood (Tiedemann et al. 2000);
- (3) It is not constrained to short, unpredictable weather windows like prescribed fire; and
- (4) It may produce economically valuable wood products that could help defray the cost of restoration treatments (Barbour et al. 2007).

Guidelines have been developed to identify and describe site-specific levels of intertree competition (stocking), and to relate them to various categories of insect or disease susceptibility (Cochran et al. 1994; Lehmkuhl et al. 1994; Hessburg et al. 1994, 1999a; Powell 1999; Schmitt and Powell 2005, 2012). These guidelines are commonly used to prepare silvicultural prescriptions for commercial thinnings and other density management treatments in dry forests. The concept is this: maintaining stands within their 'management zone' (fig. 30) ensures reasonable stand development, along with high tree vigor levels and increased resilience to a wide variety of insect and disease organisms.

Management Note: Unless management objectives suggest a different density management regime, I recommend that a thinning be prescribed when stand density approaches the upper limit of the management zone (which is about 60% of maximum density or 75% of full stocking), and that density be reduced to the lower limit of the management zone (which is about 35% of maximum density or 50% of full stocking). Figure 32 provides stocking charts portraying four density-management thresholds (fig. 32a) and two crown-fire susceptibility thresholds (fig. 32b), along with an example of how pre-treatment and post-treatment conditions can be directly compared by using a stocking chart (fig. 32c).



**Figure 30** - Hypothetical thinning regime utilizing upper and lower limits of a management zone as stocking curves (the curving black lines). This figure shows how a stocking-level chart could be used to prepare a thinning regime. In this example, initial stocking begins in the management zone and stand growth causes QMD to increase toward the upper limit (segment A; green segments show growth; red segments show thinnings). When the trajectory approaches the upper limit, a thinning is completed and stocking is reduced until it approaches the lower limit (segment B). Further growth causes the stand to approach the upper limit (segment C), at which point another thinning is scheduled to reduce stand density toward the lower limit (segment D). For this regime, stand density would ostensibly be low enough to stay within the management zone after completing the second thinning (segment E).



**Figure 31** – Stand development indexed to maximum density. Initially, trees are too small to use all of a site's resources, and they experience a period of free growth (no intertree competition is occurring). Eventually, roots and crowns begin to interact and the 'onset of intertree competition' threshold is reached. As the stand continues growing through a zone of high individual tree growth, trees capture growing space and the 'lower limit of full site occupancy' threshold is breached. This next zone features high stand growth. As competition intensifies, stands enter a self-thinning zone by crossing the 'lower limit of self-thinning zone' threshold. In the self-thinning zone (gray area), a tree can only increase in size after neighboring trees relinquish their growing space by dying. The pace of tree mortality quickens as the stand passes the 'normal density' threshold and approaches maximum density. Maximum density, shown as a solid line because it is an absolute threshold, is the reference level (100%) for the stocking system shown here.

**Selective cutting.** A system in which groups of trees, or individual trees, are periodically removed from the forest as based on economic criteria aimed at maximizing commodity revenues rather than trying to meet silvicultural objectives such as regeneration (Dunster and Dunster 1996).

Selection cutting. A regeneration cutting method designed to maintain and perpetuate a multi-aged structure by removing some trees in all size (age) classes either singly (single-tree selection) or in groups (group selection) (Helms 1998). [Note that selective and selection cutting are not the same practice!] Thinning. A treatment designed to reduce tree density and thereby improve growth of the residual trees, enhance forest health, or recover potential mortality resulting from intertree competition. Two types of thinning are recognized – commercial thinning (trees being removed have economic value), and noncommercial thinning (trees are too small to have economic value, so they are left on-site) (Powell et al. 2001). Prescribed fire. Deliberate burning of wildland fuels in either a natural or modified state, and under specified environmental conditions, in order to confine the fire to a predetermined area, and to produce a fireline intensity and rate of spread meeting land management objectives (Powell et al. 2001).

**Explanatory Notes for Figures 31-32, and Table 7**. Figure 32 provides stocking-level tools for active management of dry upland forest. Figure 32 has three parts – conventional stocking levels expressed by using four stand density thresholds (fig. 32a), 'special-purpose' stocking levels expressed by using two levels of crown-fire susceptibility (fig. 32b), and an example of how the stocking-level charts can be used to assess treatment effectiveness (fig. 32c). Figures 32a-32c assume an even-aged stand structure (e.g., SDI was not reduced to account for other structures). Notes about the threshold levels shown on the stocking charts (figs. 32a and 32b):

**Maximum density**: Although rarely observed in nature, maximum density represents a useful upper limit, so it is often used when establishing stocking levels.

**Full stocking (80% of max)**: Full stocking is also referred to as normal density. Full stocking pertains to single-cohort (even-aged) stands where intertree competition results in crown-class differentiation – dominant, codominant, intermediate, and subcanopy trees are present in differentiated stands. As shown in figure 31, normal density/full-stocking occurs in the self-thinning zone where stand density is high enough to cause tree mortality.

*Upper limit of the management zone (60% of max; Upper Limit in fig. 32a)*: This stocking level corresponds with the 'lower limit of the self-thinning zone' threshold shown in figure 31. It is often used whenever land managers wish to avoid density levels high enough to cause self-thinning and competition-induced tree mortality.

Lower limit of the management zone (35% of max; Lower Limit in fig. 32a): This stocking level corresponds with the 'lower limit of full site occupancy' threshold shown in figure 31. This threshold functions well as a lower limit because a site is fully occupied at stocking levels above it – growing space is not being 'wasted' at these stocking levels.

*High susceptibility to crown fire (High Susceptibility in fig. 32b)*: This stocking level pertains to stand densities where crown fire is easily sustained – namely, canopy bulk density (CBD) values of 0.10 kg/m<sup>3</sup> or more (Agee 1996c).

Low susceptibility to crown fire (Low Susceptibility in fig. 32b): This stocking level pertains to stand densities where crown fire is either impossible or highly unlikely – namely, canopy bulk density (CBD) values of 0.05 kg/m<sup>3</sup> or less (Alexander 1988, Van Wagner 1977).

The CBD values (0.10 and 0.05 kg/m<sup>3</sup>) for crown-fire susceptibility were translated into their corresponding forestry metrics (Powell 2010a) in order to prepare the stocking chart (fig. 32b).

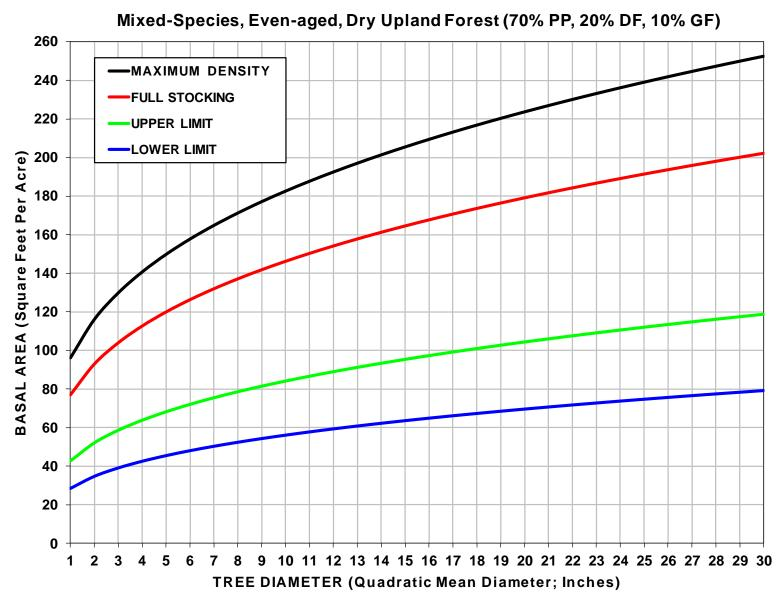


Figure 32a – Stocking chart for dry forests, expressing four stand density thresholds (color lines) by using basal area and QMD values.

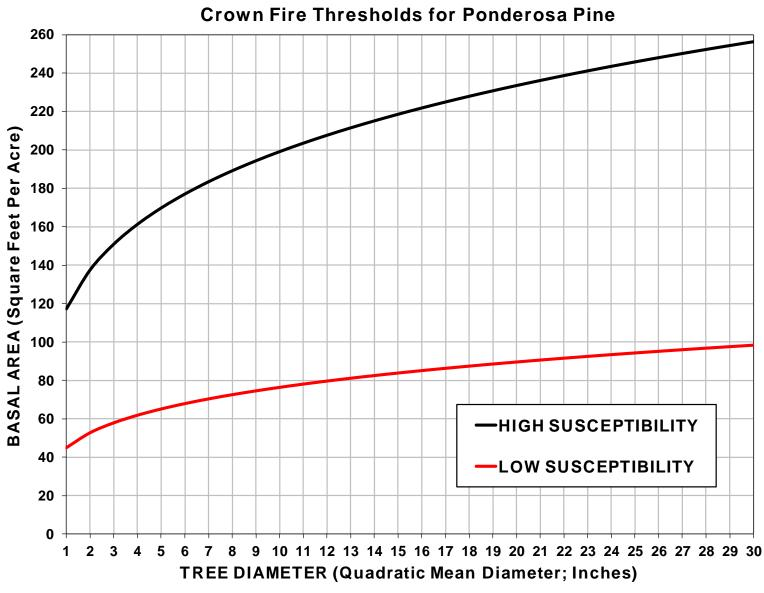


Figure 32b – Stocking chart for dry forests, showing two crown-fire susceptibility thresholds (color lines) by using basal area and QMD values.

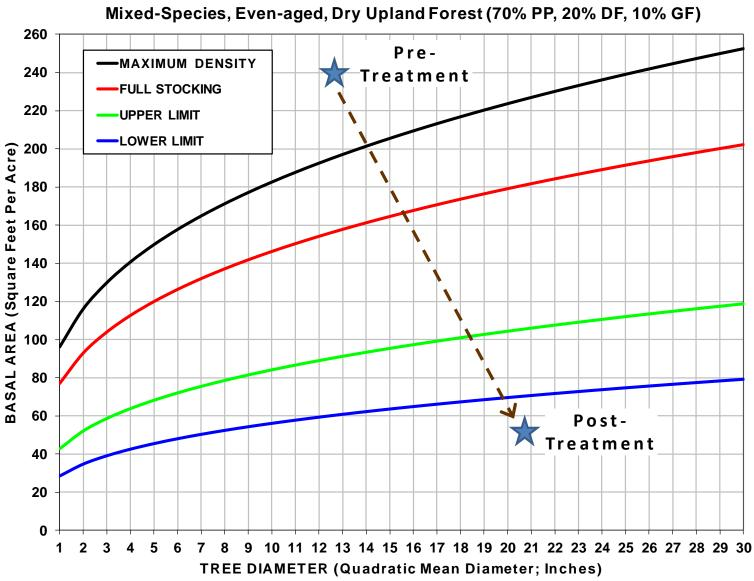


Figure 32c – Did a density-management treatment successfully move stand density within the management zone? In this instance, the treatment reduced stand density below the Lower Limit (pre-treatment =  $238 \text{ ft}^2$ /acre and 12.6" QMD; post-treatment =  $50 \text{ ft}^2$ /acre and 20.7" QMD).

Table 7: Recommended stocking levels for the dry-forest PVG, as expressed by using the stand development zones depicted in figure 30.

		CHANGE R, DRYER)	HIGH TREE GROWTH 25-35% OF MAX SDI		HIGH STAND GROWTH 35-60% OF MAX SDI		LOW-MODERATE MORTALITY 60-80% OF MAX SDI		HIGH MORTALITY	
	0-25% OF MAX SDI								80-100% OF MAX SDI	
	TPA	BAA	TPA	BAA	TPA	BAA	TPA	ВАА	TPA	ВАА
Ponderosa pine <sup>1</sup>	0-76	0-41	76	41	76-114	41-62	114-241	62-131	241-301	131-164
Douglas-fir	0-84	0-46	84-135	46-74	135-202	74-110	202-270	110-147	270-337	147-184
Western larch	0-80	0-44	80-128	44-70	128-192	70-105	192-256	105-140	256-320	140-175
Grand fir	0-142	0-77	142-226	77-123	226-340	123-185	340-453	185-247	453-566	247-309
Mixed composition <sup>1</sup>	0-84	0-46	84-103	46-56	103-154	56-84	154-268	84-146	268-335	146-183

Notes: Stocking levels are means for 24 plant associations assigned to the dry-forest potential vegetation group (PVG). They are expressed as percentages of maximum stand density index (SDI). TPA is trees per acre, and BAA is basal area (square feet) per acre; both metrics pertain to evenaged stands with a 10-inch quadratic mean diameter (QMD). Stocking levels would differ from those shown here when QMD is something other than 10 inches. Stocking levels are not provided for lodgepole pine, Engelmann spruce, and subalpine fir because they do not occur on dry sites.

Stocking-level categories, as depicted by using differing colors for column headings, have the following interpretations.

- The 'climate change' category is equivalent to 'free growth' as depicted in figure 31. Much climate change research suggests the western United States will be substantially warmer and dryer in the future as climate changes, so climate-change stocking levels are lower than conventional levels shown to the right of them.
- The 'high tree growth' zone spans 25 to 35 percent of maximum density. The 25% value corresponds to the 'onset of intertree competition' stocking threshold; the 35% value is the 'lower limit of full site occupancy' threshold (fig. 31). For the Blue Mountains, the 'lower limit of full site occupancy' threshold is used as the 'lower limit of a management zone' (see fig. 30) (Cochran et al. 1994, Powell 1999).
- The 'high stand growth' zone spans 35 to 60 percent of maximum density. The 60% value corresponds to the 'lower limit of self-thinning zone' stocking threshold (fig. 31). It is used as the 'upper limit of a management zone' (see fig. 30) (Cochran et al. 1994, Powell 1999).
- The 'low-moderate mortality' zone spans 60 to 80 percent of maximum density. The 80% value corresponds to the 'normal density' stocking threshold (fig. 31).
- The 'high mortality' zone spans 80 to 100 percent of maximum density. The 100% value corresponds with maximum density (fig. 31).

<sup>&</sup>lt;sup>1</sup> For ponderosa pine, upper limits of the 'high tree growth' and 'high stand growth' zones are calculated by using a process accounting for mountain pine beetle susceptibility (see Cochran et al. 1994), so they are not 35% and 60% of the mean maximum density SDI value for ponderosa pine (301). For mixed composition, stocking levels represent weighted averages (70% ponderosa pine, 20% Douglas-fir, and 10% grand fir).

Regardless of whether mechanical thinning or prescribed fire is used as a forest restoration activity, fuel treatments need to account for wildlife needs. For example, research found that treated stands provide better elk forage during spring, whereas untreated stands provide better summer forage, suggesting that a mosaic of treated and untreated areas may provide better elk foraging habitat than treating a large proportion of a landscape (Long et al. 2008).

The white-headed woodpecker, however, prefers lower- and mid-elevation ponderosa pine forests on flat or gently sloping terrain. Two features of dry forest are very important for this species: presence of snags or cavity trees for nesting, and an abundance of ponderosa pine cones to provide seeds used as a food source during winter (Box 1) (Buchanan et al. 2003).

#### **Restoration Considerations**

Although contentious debate over the merits of salvage tree harvest following stand-replacing fire on dry-forest sites (Beschta et al. 2004, McIver and Starr 2000) continues to distract decision makers from the pressing issues of forest health and ecosystem restoration, there is some agreement among foresters, fire ecologists, and conservationists about eight cost-effective ways to expedite dry-forest restoration actions (Phillips 1995):

- 1. Rethink local air-quality regulations including 'nuisance smoke' ordinances. This would allow more use of prescribed fire and reduce pressure to extinguish natural fire ignitions that could be allowed to burn under prescribed conditions.
- **2. Resolve liability issues** fear of lawsuits over property damage from escaped prescribed fires prevents many forest managers from using this tool.
- **3. Increase funding for hazardous fuels reduction.** The National Fire Plan has an objective of reducing hazardous fuels but funding for this type of work has not increased to the same extent as it has for fire suppression activities.
- **4. Determine the extent to which environmental regulations are inhibiting forest restoration.** Legislation such as the Endangered Species Act and the National Environmental Policy Act have broad public support, but their implementing regulations could be modified to expedite fuel management treatments.
- **5.** Plan better for residential development in the wildland-urban interface (WUI). This is more a political issue than a forest health issue, but the presence of WUI (and other values at risk) increasingly affects how surrounding forests are managed (or not managed).
- **6. Restrict herbivory in forestlands.** Domestic livestock grazing has been reduced from its early-1900s levels, but the combined effect of domestic and wild ungulates contributed to replacement of some meadows and grasslands with woody, flammable vegetation.
- 7. Create new markets for wood chips from mechanical thinning of small-diameter trees.

  One option would be to use federal revenues from tree harvest to help local communities develop technology for producing veneers, fiberboard, or biomass material to generate ethanol, electricity, and thermal energy (LeVan-Green and Livingston 2001).
- **8. Plan for landscape restoration.** Computer models, decision support systems, and visualization systems can be used to help balance public expectations for forest uses with the need to reestablish landscapes having characteristic levels of fire, insect, or disease hazard. We must identify landscapes with the highest priority for restoration treatments, and then seek to create a vegetation mosaic that functions within its range of variation.

#### Box 1: Stand Density and White-Headed Woodpecker

This white paper describes how fire exclusion, ungulate herbivory, and selective timber harvest contributed to significant changes in dryforest ecosystems. These changes resulted in a current emphasis on restoration of dry forests, not just for the Blue Mountains but throughout western North America. One restoration strategy involves reducing tree density to levels approximating the presettlement stand-density situation. Density reductions contribute to lower fire and insect susceptibility, rejuvenation of undergrowth plant abundance and species diversity, and improved wildlife habitat for species dependent on presettlement ponderosa pine forest conditions. One species of interest in

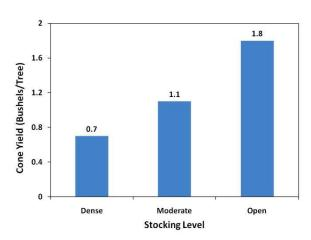


this regard is the currently uncommon white-headed woodpecker (*Picoides albolarvatus*). In the Oregon portion of this woodpecker's west-wide range, ponderosa pine cones are believed to provide the primary food source during winter, non-breeding periods (Buchanan et al. 2003, Garrett et al. 1996).

Dry-forest restoration activities in Washington focusing on reintroduction of fire were apparently successful at increasing woodpecker abundance (Krannitz and Duralia 2004). Another restoration option is thinning, an active management practice believed to be especially applicable to white-headed woodpecker because it addresses the bird's food base by increasing cone and seed production (see chart below, showing cone yield by stocking level). Ponderosa pine cone production was observed to vary consistently with stand density in the southwestern United States (Pearson 1912). "Since trees of larger diameter produce the majority of cones, increased cone production may be a longer-term benefit of thinning" (Krannitz and Duralia 2004).

It is also believed that an interaction between thinning and fire can increase the cone production benefits of active management on dry sites: when wildfire occurred in a thinned stand in Arizona, and the woody debris had been removed before it occurred, the fire improved resin production as compared with an unthinned control (Feeney et al. 1998). Similar results were reported in other studies (Kolb et al. 1998). Large-diameter ponderosa pine trees with increased capacity for producing resin and other defensive chemicals (Christiansen et al. 1987, Franklin et al. 1987, Kelsey 2001, Kolb et al. 1998, Langenheim 1990, McDowell et al. 2007, Nebeker et al. 1995, Peet and Christensen 1987, Waring 1987) are more likely to resist attack by western pine beetle, the primary bark beetle species known to prey on low-vigor, old-growth ponderosa pines.

Trees respond to thinning by producing more foliage and developing a higher level of photosynthate reserves, both of which improve their capability to resist and recover from insect or disease at-



tack (Franceschi et al. 2005). A tree allocates photosynthate to its growth processes in an order of precedence: (1) maintenance respiration; (2) fine root and foliage production; (3) flower and seed production; (4) height, branch, and large-root growth; (5) diameter growth; and (6) insect and disease resistance. Since seed production and insect resistance rank fairly low in the hierarchy (#3 and #6, respectively), management practices can be used to sustain tree vigor at levels high enough to ensure that sufficient photosynthate is available to satisfy these physiological needs.

# 7.7 Restoring Old Forest On Dry Sites

In the interior Pacific Northwest, old forest structure occurs predominantly on two site types: dry sites and moist sites. Old forests were developed and maintained by different disturbance regimes on each of these biophysical environments (Camp et al. 1997, Everett et al. 1994, Habeck 1990, O'Hara et al. 1996, Oliver and Larson 1996).

**Old growth.** Forest stands distinguished by old trees and related structural attributes such as tree size, accumulations of large dead woody material, number of canopy layers, species composition, and ecosystem function (Newton 2007).

**Old forest.** A structural stage characterized by a predominance of large trees (> 21" dbh) in a forest having either one or multiple canopy layers. On warm dry sites historically influenced by frequent surface fire, a single tree stratum may be present. On cool moist sites without frequent surface fire, multi-layer stands with large trees in the uppermost stratum are typically found.

**Restoration.** Holistic action taken to modify an ecosystem to achieve desired, healthy, and functioning conditions and processes. Generally refers to the process of enabling a system to resume acting, or continue to act, following disturbance as if disturbance had not occurred (Powell et al. 2001).

On dry mixed-conifer sites, frequent surface fires historically interrupted plant succession toward a climatic climax, thereby preventing eventual domination by interior Douglas-fir or grand fir. This short-interval fire regime maintained an early-seral species composition consisting of ponderosa pine (fig. 33); these stands were stable and resilient because ecosystems shaped by frequent disturbance exhibit a relatively narrow range of plant communities (Steele and Geier-Hayes 1995). The old forest structure produced by frequent fire is termed old forest single stratum (table 8).

Because cyclic fire remained relatively constant on dry mixed-conifer sites, ponderosa pine forests came to depend on a particular fire frequency and intensity (Sloan 1998b). Fire frequency must be maintained at an appropriate periodicity if ponderosa pine is to persist, and this is the reason why fire frequency and not occurrence has so much ecological influence. Species composition remembers fire, but abundance (tree density) forgets (Allen and Wyleto 1983).

A historic condition on dry sites was old ponderosa pine trees occurring in a park-like, savanna setting (fig. 34). This park-like structure did not occupy the entire landscape; dry mixed-conifer forest communities also supported snags, fallen logs, mid-size blackjack pines, and small seedlings and saplings. All of these stand attributes were influenced and sculpted by fire (Agee 2002a; Cooper 1960, 1961; Harrod et al. 1999; Munger 1917; Woolsey 1911; White 1985).

Thinning to develop an old-forest structure on dry sites differs from thinning to maximize tree growth and timber production. The complex structure of old forests is a product of their variability. Variable-density thinning promotes complexity by (1) thinning to different densities across a range of patch sizes; (2) leaving some patches or portions of patches unthinned (skips); and (3) creating small gaps (up to ½ acre in size) in other areas (Armleder 1999). "Studies show that when variable-density thinning is used, thinned stands usually have better developed understories, higher shrub densities, a greater richness of understory plant species, and more plant cover than unthinned stands" (McDowell et al. 2003, Rapp 2002).



**Figure 33** – Low severity surface fire in ponderosa pine forest (from Powell et al. 2001). In eastern Oregon, the presettlement fire regime created stable old forest referred to as 'park-like pine forest.' These ecosystems featured big, widely spaced ponderosa pines above a dense herb layer (also see fig. 5). This condition owed its stability to recurring visits by relatively benign wildfire every 5-20 years (Cooper 1960; Hall 1976, 1980; Munger 1917; Parfit 1996) (illustration by John D. Dawson, National Geographic Society).




**Figure 34** – An open ponderosa pine stand with a grassy undergrowth (from Powell 1994). By suppressing low-severity, high-frequency surface fire, land managers were inadvertently swapping ponderosa pines for grand firs and Douglas-firs. This successional progression has important implications on susceptibility to defoliating insects such as Douglas-fir tussock moth and western spruce budworm because the replacement tree species provide habitat for these insects (Mason and Wickman 1994, Wickman 1992).

Table 8: Description of forest structural stages.



**Stand Initiation**. Following stand-replacing disturbance, growing space is occupied rapidly by vegetation that either survives the disturbance or colonizes the area. Survivors survive the disturbance above ground, or initiate new growth from underground organs or seeds present onsite. Colonizers disperse seed into disturbed areas, it germinates, and new seedlings establish. One stratum of tree seedlings and saplings is present in this stage.



**Stem Exclusion**. Trees initially grow fast and occupy their growing space, competing strongly for sunlight and moisture. Because trees are tall and reduce light, understory plants are shaded and grow slowly. Species needing sunlight usually die; shrubs and herbs may go dormant. In this stage, establishment of new trees is precluded by a lack of sunlight (stem exclusion closed canopy) or by a lack of moisture (stem exclusion open canopy).



Understory Reinitiation. A new tree cohort eventually gets established after overstory trees begin to die or because they no longer fully occupy their growing space. This period of overstory crown shyness occurs when tall trees abrade each other in the wind (Putz et al. 1984). Regrowth of understory vegetation occurs, trees begin stratifying into vertical layers, and a moderately dense overstory with small trees beneath is eventually produced.



**Old Forest.** Many age classes and tree layers mark this stage featuring large, old trees. Snags and fallen trees may also be present, leaving a discontinuous overstory canopy. The drawing shows single-layer ponderosa pine created by frequent surface fire on dry sites (old forest single stratum). Cold or moist sites, however, generally have multi-layer stands with large trees in the uppermost stratum (old forest multi strata).

Sources: Based on O'Hara et al. (1996), Oliver and Larson (1996), and Spies (1997).

Many land managers agree that fire exclusion was a policy with good intentions, but it failed to consider the ecological implications of a major shift in species composition. Grand firs and Douglas-firs can get established under ponderosa pines in the absence of fire, but they may not have enough resilience to make it over the long run, let alone survive the next drought. This means that many of the mixed-conifer stands that replaced ponderosa pine are destined to become weak, and weak forests are susceptible to insect outbreaks and disease epidemics.

Effects of the 1980s western spruce budworm outbreak (Powell 1994)

#### **Principles Of Old Forest Restoration**

An old-forest restoration program for dry upland forests of the Blue Mountains should incorporate the following concepts relating to the landscape ecology of eastern Oregon (Camp et al. 1997, Everett et al. 1994):


- Current anomalous landscapes and disturbance regimes need to be restored to a more sustainable state if old-forest remnants are to be conserved, and old-forest networks created and maintained (Hessburg et al. 2005).
- Today, a mosaic of young forest types with heightened fire and insect hazard surrounds many old-forest remnants.
- Given the limited contribution from any individual old-forest patch, additional old-forest stands need to be continually created to maintain a dynamic equilibrium through time.
- Efforts to conserve old forest should not sacrifice contributions from other limited structures or components in the landscape.
- Conserving the disturbance processes that influence ecosystems is every bit as important as conserving individual plant and animal species or old forest structure a lack of disturbance can be as threatening to biological diversity as excessive disturbance (Noss 1983).
- Management regimes for old-forest patches should be congruent with the disturbance regimes characteristic of their associated landscape.
- Any plan to sustain old forests must also sustain the landscape of which they are a part (Hessburg et al. 2005).
- When managing old forests, a landscape perspective is needed that coordinates wildlife species requirements with ecological processes and other functional ecosystem attributes (Box 1) (Hessburg et al. 2005).
- Forest ecosystems of the interior Pacific Northwest exist in a constant cycle of change, and it should be acknowledged that the successional pathway of a certain proportion of the forest stands will be interrupted by fire, windthrow, insect attack, or disease before they can reach an old-forest condition.

### Strategies And Tactics For Restoring Old Forest


An effective restoration strategy for old forests in dynamic landscapes of the interior Pacific Northwest should incorporate many of the following considerations (Camp et al. 1997, Everett et al. 1994):

- Conservation of the remaining old-forest patches is the cornerstone of any management scheme, if for no other reason than it best maintains future options.
- Sites that do not have a full complement of old forest attributes can partially function as old forest for any attributes that are present (fig. 35).
- Dry old-growth forest differs dramatically from west-side Douglas-fir/hemlock old-growth (as described by Franklin et al. 1981), and it may seem decrepit if evaluated by using those standards.
- In some parts of the landscape it may be necessary to designate areas of younger forest as old-forest management areas (stands having priority for old-forest development) in order to meet desired future objectives with respect to a structural-stage distribution.

- Silvicultural practices can be used to accelerate development of old-forest characteristics in young stands, particularly with respect to practices influencing regeneration density, stocking levels, or competing vegetation (Gottfried 1992, Spies et al. 1991).
- Research showed that tree growth increases rapidly after stand density levels are reduced (Barrett 1979; Seidel and Cochran 1981), suggesting that thinning will accelerate production of the large-tree component of old forest (Sullivan et al. 2001, Tappeiner et al. 1997).
- When identifying possible candidates for future 'old forest multi strata' stands (table 8) in landscapes containing dry forests, stands should be selected with the highest survival potential to an old forest condition – specifically areas on north-facing aspects and at high elevations, particularly if they also occur within valley bottoms and drainage headwalls because these physiographic positions are semi-stable environmental settings (Camp et al. 1997).
- Although mid- to late-seral stands are 'in the pipeline' to replace old forests lost to disturbance, we still do not know the appropriate ratio of late-seral to old forest patches to ensure that current or desired levels of old forest are maintained in perpetuity.
- Evaluating historical amounts of old forest (as is often done when analyzing the range of variation for forest structural stages) provides a first approximation for how much old forest was sustainable, and in which old-forest-dependent plant and animal species evolved.
- Ideally, historical evaluations should incorporate several reference points in time, and at sufficient spatial scales, to ensure that major disturbance regimes have been accounted for.
- A successful strategy would allow flexibility in specific on-the-ground locations over time.
   The 'shifting mosaic' landscape concept (Clark 1991) suggests a dynamic framework in which old forest patches are lost and created at appropriate spatial and temporal scales.
- Restoration of old forests carries long-term management costs with little expectation of substantial commodity production. Creation of an old-forest network explicitly assumes that biological diversity and other old-forest objectives are supported socially and economically.
- A dynamic ecosystems philosophy should be the foundation of an old-forest strategy an ecologically sustainable representation of old forest structure in the landscape is more important than perpetuation of old forest patches in a specific location. Old-growth should be perceived as a dynamic entity influenced primarily by fine-scale mortality and recruitment.
- Research suggests that light fuel treatments across a portion of the landscape provide a considerable reduction in overall landscape fire risk, although they may not lower the risk for individual reserves containing large trees and multi-layered canopies (Wilson and Baker 1998).
- Efforts to protect individual old-forest stands through moderate or intense management of
  adjacent stands apparently provide minimal reductions in fire risk, although reducing surface fuels by using a combination of thinning and prescribed fire might qualify as the only
  treatment regime providing at least a modicum of fire protection (Wilson and Baker 1998).
- Low thinning and prescribed fire treatments in an old-forest stand will lower its fire risk substantially; however, some of the stand's old-forest characteristics (such as multi-layered canopies) are altered by such practices (Wilson and Baker 1998).
- Thinning and prescribed fire can be especially valuable for sustaining high vigor levels for old ponderosa pines, and high vigor translates into increased resin production and chemical defenses against western pine beetles (fig. 36) and other bark beetles (Perrakis et al. 2011).



**Figure 35** – Ponderosa pine 'character' tree on the Pomeroy Ranger District of the Umatilla National Forest. One focus of dry-forest restoration is to retain these character trees in recognition of their value to wildlife. Old character trees have distinctive ecological characteristics including unusual shapes formed in response to both physical and biotic damage (wind, mechanical abrasion, disease, parasites, and insects). Note how an old fire scar at the tree's base is now decayed, providing habitat for cavity-dependent wildlife species. Contorted, upper-crown branches, horizontal crown branching, and multiple ('bayonet') tops are indicative of this tree's wildlife value (Van Pelt 2008).



**Figure 36** – Old ponderosa pine killed by western pine beetle. Recent journal papers emphasize the importance of restoring historically appropriate intrastand structure (Larson and Churchill 2012, Larson et al. 2012). One feature of historical, dry-forest structure is clumps of mature trees, and large trees in closely-spaced clumps were under enough stress to function as focus trees for western pine beetle. But, historical clumps occurred in a mosaic where openings were common, and a mature clump embedded in an herbaceous opening (the savanna condition described in Munger 1917) experienced a much different competitive environment than a clump surrounded by trees.

#### Scale Considerations For Dry Forest

The fundamental importance of scale permeates all aspects of active management (Cumming et al. 2013). For example, many recent journal papers in the landscape ecology and forest management literature have emphasized the importance of spatial heterogeneity (Franklin et al. 2008, 2013; Hessburg et al. 1999b, 1999c, 2000, 2004, 2007; Turner et al. 1989, 1994, 2001; and others in the References section).

When evaluating spatial heterogeneity for dry forests, it is important to consider the substand level because scale is fine-grained and intricate for dry forests – ponderosa pine stands historically featured a groupy or clumpy structure at the sub-stand scale (Harrod et al. 1999; also see Powell 2012). The stand functions as an 'aggregating' level because a consistent but repeating pattern of groups or clumps could be collected (aggregated) within a common stand boundary. In this context, sub-stand clumps function as a fine-scale, base-level unit, reflecting ecosystem pattern and process, but the stand functions as an aggregating unit (e.g., stands are a mid-scale unit representing aggregations of fine-scale clumps).

<u>Note</u>: I define a 'base-level' unit as the scale at which ecosystem processes result in tree regeneration sufficient to perpetuate the forest type.

**Note about clumps:** Tree clusters are a common feature of many forest ecosystem types. For dry forests, tree clusters can be created by the disturbance regime (i.e., variable thinning provided by surface fire, or pockets of tree mortality caused by western pine beetle; see figures 44-46 later in this paper), in which case clusters function as an effective indicator of ecosystem function and process. But we should remember that dry-forest clusters are also caused by the seed caching activity of deer mice, chipmunks, and other small mammals (Keyes et al. 2007).

Practitioners must be able to interpret spatial pattern in order to understand if it should be emulated by their proposed treatments. Does pattern reflect inherent ecosystem process, in which case it would be repeatable across a landscape or planning area? Or, is it simply a product of random historical circumstances that may not be repeated again? The answer to these questions is important because contemporary forest science literature emphasizes provision of spatial heterogeneity, but: *it is most important to ensure heterogeneity for biophysical environments where it was produced by the inherent disturbance regime*.

The fundamental importance of scale also provides a useful context for evaluating existing conditions of species composition, forest structure, and stand density. Compositional or structural changes need to be evaluated at the sub-stand scale for dry forest (e.g., at the scale of a tree clump) – Is a characteristic clumpy structure still evident for a dry forest? If so, does the composition of any particular dry-forest stand feature a majority of ponderosa pine rather than late-seral species such as grand fir?

Dry-forest composition could be evaluated this way: up to 70% of the clumps in a dry-forest stand should have a majority of ponderosa pine (not necessarily pure pine), rather than a majority of Douglas-fir or grand fir.

Dry-forest conditions have changed remarkably as a result of fire exclusion, livestock grazing, and selective timber harvest – and these changes are overtly expressed in existing condi-

tions, including at the clump scale, so when entering most dry-forest stands, it quickly becomes apparent when they are substantially departed from reference conditions.

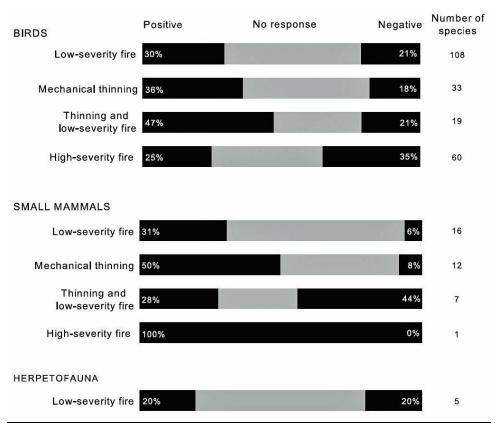
# 7.8 Active Restoration Of Dry Forests: Wildlife Considerations

The primary purpose of this white paper is to examine silvicultural considerations associated with active management of dry-forest ecosystems. But since active management of dry forests is also influenced by wildlife considerations, some of them are discussed in this section (and Box 1 in the previous subsection also provides a wildlife discussion). An informative synthesis of fuel-reduction and fire-surrogate treatments was recently published, and because it includes an excellent summary about wildlife issues and concerns, I decided to include it here in its entirety (Stephens et al. 2012b, p. 553-557). Note that I included any literature citations from the quoted material in the References section of this white paper for readers who may not have access to the BioScience journal paper from which the text was derived.

"In addition to its use in managing wildfire hazards, the application of prescribed-fire and fire-surrogate treatments is frequently motivated by wildlife-habitat objectives (Yager et al. 2007, Kennedy and Fontaine 2009, Roberts et al. 2010). Research on fire and its effects on terrestrial vertebrates (wildlife) has been conducted since the early 1900s, beginning with research showing the negative effects of fire exclusion in longleaf pine (*Pinus palustris*) forests on northern bobwhite (*Colinus virginianus*; Stoddard 1931). Since then, a large body of work has been developed, particularly in the last 10-15 years (Kennedy and Fontaine 2009), which has shown that many wildlife species depend on fire-maintained habitats or pyrogenic structures, such as the snags, shrubs, and bare ground created by fires of varying severity (Hutto 2008).

Increased applications of fuel-reduction treatments, public scrutiny of land management agencies, and a growing scientific literature on the topic motivated a recent comprehensive review and meta-analysis of the fire-wildlife literature from forests dominated by low- to moderate-intensity fire regimes (Kennedy and Fontaine 2009, Fontaine and Kennedy 2012). On the basis of the characteristics of the available literature, fuel-reduction treatments and high-severity fire were considered at 0-4 years post-treatment. A lack of published longer-term (more than 5 years) studies precluded any analyses of longer-term effects. Importantly, the only thinning treatments included in this analysis were those conducted for fuel reduction, which is generally a lower-intensity treatment (e.g., the median reduction in basal area for the FFS Study was 30%; Schwilk et al. 2009) than those implemented for other silvicultural objectives (see Vanderwel et al. 2007 for a detailed meta-analysis of avian responses to a broad range of thinning intensities).

The data from low- and moderate-severity fires were pooled, because neither of these treatments resulted in a large canopy loss (less than 50% canopy mortality, less than 25% in almost all cases), and there are insufficient studies of mixed-severity fire to warrant separation. These categories allowed for a comparison of vertebrate responses (mean abundance, density, and vital rate in treated and reference conditions) to fire surrogates combined with fire, as well as differing levels of fire severity (measured by overstory tree mortality). Data were more abundant for birds than for any other taxon (fig. 37), which underscores a need for further work on other wildlife taxa – particularly herpetofauna, which reside primarily on the forest floor.



**Figure 37** – The responses (positive, neutral, and negative; number of species with sufficient data) of birds, small mammals, and herpetofauna to fire and fire-surrogate treatments 0-4 years after fire treatment in seasonally dry forests of the United States (note that this is figure 3 from Stephens et al. 2012b). The response classification was based on a meta-analysis of the existing literature and the generation of cumulative effect-size estimates and their 95% confidence intervals with overlap (neutral) or not (positive, negative) with zero.

This similarity in the responses of birds and small mammals to thinning and low-severity prescribed fire suggests that, at the stand scale and in the short term (0-4 years), thinning may adequately mimic low-severity fire in terms of its effects on these taxa. The levels of regeneration of vegetation, fuel dynamics, and nutrient cycling following prescribed fire and following thinning differed substantially (Boerner et al. 2009, Schwilk et al. 2009), but thinning or low-severity prescribed fire have the potential, in the short term, to create forests with similar structure and with habitat conditions favored by many wildlife species. Therefore, the results suggest that the use of thinning in lieu of prescribed fire may be warranted for birds and small mammals, particularly in areas in which the implementation of prescribed fire is problematic. However, the long-term effects of these two treatments on wildlife require further investigation before these results can be fully integrated into management.

Research illustrates that these fuel treatments do not create conditions suitable for all species (see negative responses in fig. 37). Additional analyses demonstrate that low- to moderate-severity surface fire (and presumably its thinning surrogate) does not mimic the early successional habitat conditions created by high-intensity, patchy, stand-replacing fires. When it is fea-

sible, managers may aim for patchy high-intensity prescribed fire to mimic the effects of wildfire (Fulé et al. 2004a). In short, there is no one-size-fits-all prescription when it comes to incorporating disturbances into land management (i.e., there is a need for the presence of all successional stages within a forested landscape to maximize wildlife diversity; Fontaine et al. 2009).

The wildlife literature, which is dominated by studies on birds and small mammals, demonstrates that in the short term and at the stand scale, fire-surrogate forest-thinning treatments effectively mimic low-severity fire, whereas low-severity fire is not a substitute for high-severity fire (Kennedy and Fontaine 2009)."

# 7.9 Range Of Variation As A Restoration Framework

**Range of variation.** A characterization of fluctuations in ecosystem conditions or processes over time; an analytical technique used to define the bounds of ecosystem behavior that remain relatively consistent through time (Morgan et al. 1994). The values of an attribute, such as composition or structure, that fall within the upper and lower bounds determined for the attribute (Jennings et al. 2003).

The range of variation (RV) is an analytical technique to characterize inherent variation in ecosystem composition, structure, and function, reflecting recent evolutionary history and the dynamic interplay of biotic and abiotic factors (fig. 38). "Study of past ecosystem behavior can provide the framework for understanding the structure and behavior of contemporary ecosystems, and is the basis for predicting future conditions" (Morgan et al. 1994).

RV is meant to reflect ecosystem properties free of major influence by Euro-American humans, thereby providing an insight into ecosystem resilience (Kaufmann et al. 1994). It helps us to understand what an ecosystem is capable of, how historical disturbance regimes functioned, and the underlying variation in ecosystem processes and functions – the patterns, connectivity, seral stages, and cover types produced by ecological processes operating at a landscape scale (USDA Forest Service 1997).

Perhaps the best yardstick for evaluating the health of dry forests is historical variation – are changes caused by insects, diseases, and wildfire consistent with what would be expected (the RV) for similar ecosystems and vegetative conditions? Since ecosystems are constantly changing, we need to assess their health in a similar context. Resilient forests not only tolerate periodic disturbance, they may depend on it for rejuvenation and renewal (Johnson et al. 1994). Significant changes in the magnitude (extent), intensity, or pattern of disturbance, however, may function as warning signals of impaired ecosystem integrity (Sampson and Adams 1994).

The range of variation concept has been proposed as a way to identify restoration needs and opportunities. Using reference conditions to guide our restoration programs will continue into the future because this approach is explicitly required by certain laws governing dry-forest management, such as the Healthy Forests Restoration Act: "In carrying out a covered project, the Secretary shall fully maintain, or contribute toward the restoration of the structure and composition of old growth stands according to the pre-fire suppression old growth conditions" (http://www.gpo.gov/fdsys/pkg/PLAW-108publ148/pdf/PLAW-108publ148.pdf).

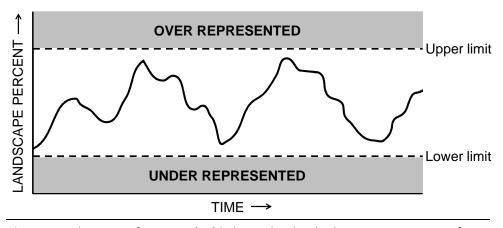


Figure 38 – The range of variation (RV) helps us decide whether existing amounts of vegetation composition, structure, and density, when summarized for a landscape-scale analysis area, are occurring within a characteristic range (Aplet and Keeton 1999, Morgan et al. 1994, Swanson et al. 1994). This diagram shows the ecological trajectory of an ecosystem component (the solid line) varying through time because the phrase 'range of variation' is meant to encompass more than just the extreme values (the upper and lower limits, shown as dashed lines) (diagram modified from Morgan et al. 1994).

RV is a good example of the dynamic equilibrium concept because modal or central-tendency conditions obviously vary over time (shown by the squiggly solid line in the center), and yet they vary within an equilibrium zone whose limits (the dashed lines) are confined within a range of potential ecological expressions. Note that conditions occurring above the upper limit are considered to be over-represented; conditions below the lower limit are considered to be under-represented (the representation zones are gray).

Both now and in the future, a desirable landscape condition for the Blue Mountains province is a diverse, heterogeneous vegetation mosaic more consistent with the range of variation, less susceptible to uncharacteristic disturbance events, and thus more sustainable (Mutch et al. 1993, Sampson et al. 1994). Using an RV approach to help restore vegetation diversity means providing a full spectrum of structural elements in variable configurations and quantities, with the ultimate objective being maintenance of the dynamic patterns and processes that are integral to resilient ecosystems (Aplet and Keeton 1999).

RV information for species composition, structural stage, tree density, and insect and disease susceptibility is provided in tables 9-12. The information in table 9 expresses the percentage of a dry-forest landscape (preferably at least 15,000-35,000 acres in size) occupied by various vegetation cover types (ponderosa pine, grand fir, etc.). A cover type may have a majority of one species (e.g., grand fir comprises more than 50% of stocking, coded as ABGR); if less than 50% of a species is predominant, then the cover type is named for the species comprising a plurality of stocking (grand fir comprises less than 50% of stocking but it is predominant, coded as mix-ABGR).

I must emphasize that the cover type information shown in table 9 does NOT pertain to the species composition of an individual stand or polygon. In other words, the species composition of a typical dry-forest stand would not be expected to consist of 50-80% ponderosa pine, 5-20% Douglas-fir, and so forth (these ranges, taken from table 9, refer to the percentages of a dry-forest landscape supporting ponderosa pine cover types, Douglas-fir cover types, etc.).

**Table 9:** RV information for species composition (vegetation cover type) on the dry upland forest PVG.

	Range of Variation
<b>Vegetation Cover Type</b>	(Percent)
Grass-forb	0-5
Shrub	0-5
Western juniper	0-5
Ponderosa pine	50-80
Douglas-fir	5-20
Western larch	1-10
Broadleaved trees	0-5
Lodgepole pine	NA
Western white pine	0-5
Grand fir	1-10
Whitebark pine	NA
Subalpine fir and spruce	NA

Sources/Notes: Derived from disturbance process modeling using the Vegetation Dynamics Development Tool (VDDT) (Powell 2010b). NA is Not Applicable.

Cover types reflecting the vegetation composition of a polygon (Eyre 1980, Shiflet 1994) are described in Powell (2004); cover types consist of these coding combinations:

Grass-forb: all grass and forb codes;

Shrub: all shrub codes;

Western juniper: JUOC and mix-JUOC; Ponderosa pine: PIPO and mix-PIPO; Douglas-fir: PSME and mix-PSME; Western larch: LAOC and mix-LAOC;

**Broadleaved trees**: POTR, POTR2, mix-POTR, and mix-POTR2;

Lodgepole pine: PICO and mix-PICO;
Western white pine: PIMO and mix-PIMO;

**Grand fir**: ABGR and mix-ABGR; **Whitebark pine**: PIAL and mix-PIAL;

Subalpine fir and spruce: ABLA, PIEN, mix- ABLA, and mix-PIEN.

**Table 10**: RV information for forest structural stage on the dry upland forest PVG.

Forest Structural Stage	Range of Variation (Percent)
Stand initiation	15-30
Stem exclusion	10-20
Understory reinitiation	0-5
Old forest single stratum	40-65
Old forest multi strata	1-15

Sources/Notes: Derived from disturbance process modeling using the Vegetation Dynamics Development Tool (VDDT) (Powell 2010b). Forest structural stages are illustrated and described in table 8.

**Table 11:** RV information for tree density on the dry upland forest PVG.

Tree Density Class (mixed species composition at a quadratic mean diameter of 10")	Range of Variation (Percent)
Low (<47% canopy cover; <55 ft <sup>2</sup> /ac basal area; <103 tpa or sdi)	40-85
<b>Moderate</b> (47-55% canopy cover; 55-85 ft <sup>2</sup> /ac basal area; 103-154 tpa or sdi)	15-30
High (>55% canopy cover; >85 ft <sup>2</sup> /ac basal area; >154 tpa or sdi)	5-15

Sources/Notes: Tree density class values derived from table 7 and Powell (2009); range of variation values derived from Schmitt and Powell (2012). Note that tpa refers to trees per acre; sdi refers to stand density index. All 'tree density class' values pertain to mixed-species, even-aged stands (a species mix of 70% ponderosa pine, 20% Douglas-fir, and 10% grand fir). The tpa and sdi values are the same because sdi uses a 10" quadratic mean diameter (QMD) as its reference tree size; if QMD had been any value other than 10", the tpa and sdi values would not have been identical.

**Table 12:** RV information for insect and disease susceptibility on the dry upland forest PVG.

Insect and Disease Agents <sup>1</sup>	Range of Variation (Percent)
Defoliating insects	
Low susceptibility	40-85
Moderate susceptibility	15-30
High susceptibility	5-15
Douglas-fir beetle	
Low susceptibility	35-75
Moderate susceptibility	15-30
High susceptibility	10-25
Fir engraver	
Low susceptibility	45-95
Moderate susceptibility	10-25
High susceptibility	5-10
Bark beetles in ponderosa pine	
Low susceptibility	35-75
Moderate susceptibility	15-35
High susceptibility	10-20
Mountain pine beetle in lodgepole pine	
Low susceptibility	55-90
Moderate susceptibility	5-35
High susceptibility	0-5
Douglas-fir dwarf mistletoe	
Low susceptibility	30-60
Moderate susceptibility	10-35
High susceptibility	20-35
Western larch dwarf mistletoe	
Low susceptibility	55-95
Moderate susceptibility	5-30
High susceptibility	0-5

Insect and Disease Agents <sup>1</sup>	Range of Variation (Percent)
Root diseases	
Low susceptibility	35-75
Moderate susceptibility	20-35
High susceptibility	5-20

*Sources/Notes:* Derived from Schmitt and Powell (2012). Queries for calculating susceptibility ratings for forest polygons are available from Schmitt and Powell (2005).

# 7.10 Climate Change Considerations

A pressing environmental matter of critical concern is the threat of a long-term increase in the surface temperature of the earth. This threat goes under several names – climate change and global warming are probably the most common terms. Global warming exacerbates a natural process called the 'greenhouse effect,' referring to the principle of a greenhouse in that the enclosing shell allows passage of incoming sunlight but traps a portion of the reflected infrared radiation, warming the greenhouse's interior above the outside temperature.

Greenhouse gases in earth's atmosphere play a similar role to a greenhouse's shell – they function to raise the temperature of the earth and make it habitable. Without greenhouse gases, the surface of the earth would be about 30 °C (54 °F) cooler than it is today, rendering human life impossible.

Since the beginning of what is termed the 'industrial era' (mid 1700s), combustion of fossil fuels, together with permanent deforestation and a few other anthropogenic activities, has led to an increase in the carbon dioxide content of the atmosphere by about 40 percent. In the last three decades alone, it has increased by almost 20 percent. An approximate doubling of carbon dioxide levels could occur by the middle of the 21st century, depending on the rate of fossil fuel burning over the next few decades.

[Note: after excluding water vapor, which is the most abundant 'greenhouse gas,' carbon dioxide is currently about 77% of all remaining greenhouse gases, with others being methane (14%), nitrous oxide (8%), and several trace gases (carbon monoxide, ozone-depleting chemicals, halocarbons, etc.).]

Instrumented temperature records, along with the gas composition of ice associated with long-lived glaciers and ice fields, show that the earth has warmed about 0.7 °C (1.3 °F) over the past 100 years. Some climate models predict that during this century, temperatures could rise by 1.5 to 4.5 °C, or about 0.3 °C per decade. This might not sound like very rapid change, but historical studies have shown that past episodes of warming and cooling occurred at a rate of only about 0.05 °C per decade, and some of this change was sufficient to cause major dislocations for human agrarian societies (Mann 2006).

Defoliating insects includes western spruce budworm and Douglasfir tussock moth; bark beetles in ponderosa pine includes western and mountain pine beetles; root diseases include laminated root rot and Armillaria root disease.

Climate change effects are not expected to be uniform – in the northern hemisphere, polar regions will warm faster than equatorial zones, and the centers of continental landmasses are expected to become drier than the peripheries. In ice ages of the past, weather changed gradually enough to allow plants and animals to migrate and survive; the rapid pace of change occurring now may be too quick for many organisms to adjust to modified habitats. For this reason, some of the biggest impacts of climate change on humans could involve agriculture and forestry and, of the two, forestry probably has fewer mitigation or adaptation options than agriculture (narrative to this point in section 7.10 is based primarily on Karl et al. 2009).

Much of the concern about climate change relates to how it might affect baseline climate conditions. But would climate change effects be additive, subtractive, or neutral on baseline temperature and moisture relationships, and would their magnitude be great enough to exceed the environmental tolerances of existing plant species (table 13)? If the answer to the second question is yes, then one likely effect of climate change could be extirpation of certain plant species, and their related fauna and ecosystem services, from portions of the Blue Mountains.

When considering precipitation patterns, it's not just the potential for more and longer droughts in the future (Hanson and Weltzin 2000) that is problematic – it's the projected change in precipitation form, with less being received as snow and more as rain (fig. 39). This trend might actually improve forest growth by lengthening the growing season into early spring, when soil moisture is at a maximum. But since the Blue Mountains have a summer-dry, Mediterranean climate where soil-based snowmelt storage is crucial for sustaining tree growth across a relatively long growing season, a change in precipitation from snow to rain is much more likely to induce earlier summer plant dormancy, lengthen the fire season, shorten the wetland saturation period, and affect many other ecosystem goods and services (van Mantgem et al. 2009).

Certain life history traits in table 13, such as 'tolerance to frost,' might seem unrelated to climate change. But climate change has apparently influenced the cold hardiness of trees, with boreal forests experiencing earlier loss of cold hardiness in response to early-spring warming (late April to early May), followed by severe frost damage during subsequent cold snaps in mid spring (mid to late May) (Man et al. 2009). Before the onset of climate change, frost damage in mid-May was unusual because boreal trees had not lost cold hardiness at that point in the year.

The ecological changes described earlier in this white paper, as related to fire exclusion, ungulate herbivory, and selective cutting (Harrod et al. 1999, Mast et al. 1999, Sloan 1998b, Turner and Krannitz 2001), have put dry-forest ecosystems on precisely the wrong trajectory when considering the warm, fire-favoring climate expected in the 21<sup>st</sup> century (fig. 40) (Brown et al. 2004, Flannigan et al. 2005, Gillett et al. 2004, Macias Fauria and Johnson 2006, Miller et al. 2009, Running 2006, Spracklen et al. 2007, van Mantgem et al. 2009, Westerling et al. 2006).

An important bottom-line is: "Designing more fire-resistant stands and landscapes will likely create forests that are more resistant and resilient to the changes imposed on them by climate change" (Stephens et al. 2012b).

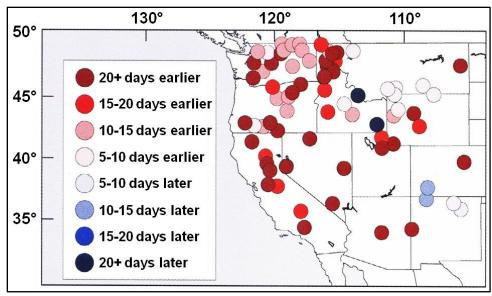
**Table 13:** Selected life history traits for four primary conifers of dry forests.

	Western juniper	Ponderosa pine	Western larch	Douglas-fir	Grand fir
Tolerance to shading	L	L	L	M	Н
Tolerance to full sunlight	Н	Н	Н	М	L
Seral status	Early	Early	Early	Mid	Late
Tolerance to frost	L	L	L	L	M
Tolerance to drought	Н	Н	М	M	M
Rooting habit (depth)	S/M	D	D	D	S
Fire resistance	L/M	Н	Н	M/H	L/M
<b>Evolutionary mode</b>	N.R.	Inter.	Inter.	Spec.	N.R.
Seed germination on charred or ashy soil	N.R.	IN	NE	IN	IN
Maximum seed dispersal distance (feet)	N.R.	120	150	330	200
Potential for regeneration in the open	Н	Н	Н	Н	L
Overall reproductive capacity	М	Н	Н	Н	M
Potential initial growth rate (first 5 years)	L	Н	Н	М	М

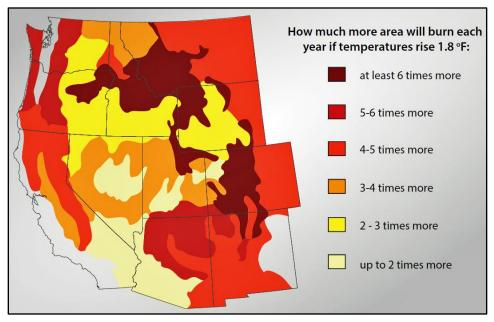
**Sources/Notes:** Ratings derived from a variety of literature sources. Rating codes are: L, low; M, moderate; H, High; D, deep; S, shallow; IN, increased; and NE, no effect. Overall reproductive capacity considers minimum cone-bearing age, seed crop frequency and size, seed soundness, and related factors. Evolutionary mode refers to the amount of genetic differentiation and is an indicator of how well a species could adapt to future climates (Inter. is intermediate; Spec. is specialist; N.R. is not rated; source = Rehfeldt 1994).

"A century of fire suppression and timber extraction has led to denser forests, with higher numbers of smaller diameter trees and larger fuel loads supporting larger, more intense fires (Hurteau and North 2010). However there is disagreement about whether these forests store more carbon now in comparison to the past – some researchers argue that because these forests have fewer mature, large trees they have lower carbon storage compared with historical levels (North and others 2009). Others suggest that current levels of carbon storage are higher than historical levels because of fire suppression (Harmon and Marks 2002; Reinhardt and Holsinger 2010)" (Ellenwood et al. 2012, p. 962).

These carbon accounting concerns are important because Collins and others (2011) found that a better approximation of historical structure and composition was produced when old forests were burned, as a restoration treatment, at moderate rather than low severity (with moderate severity ostensibly reducing carbon storage to a greater extent than low severity). This result occurred because higher fire intensity was needed to kill a sufficient number of the intermediate-sized trees resulting from decades of fire exclusion.



**Figure 39** – Recent changes in spring snowmelt timing for the western United States (from Karl et al. 2009, p. 33). This chart shows trends in streamflow runoff timing for 1948-2000, as the number of days runoff occurs earlier. According to this analysis, river basins of the northern Blue Mountains occur in a zone where runoff occurred 10-20+ days earlier for the 1948-2000 period than it did previously. Future climate change is expected to exacerbate this trend (Furniss et al. 2010, Stewart et al. 2004).



**Figure 40** – Predicted increase in area burned by wildfire as associated with a mean annual temperature increase of 1 °C (1.8 °F), shown as the percentage change relative to the median annual area burned during 1950-2003 (source: Climate Central 2012). Results are aggregated to ecoprovinces (Bailey 1995) of the western United States. Climate-fire models were derived from NCDC climate division records and observed area burned data following methods described in Littell et al. (2009). The prediction shown here is similar to several reports from the National Research Council showing at least a quadrupling of area burned in the western U.S. with each 1 °C (1.8 °F) of temperature increase (this figure is adapted from figure 5.8 in National Research Council 2011).

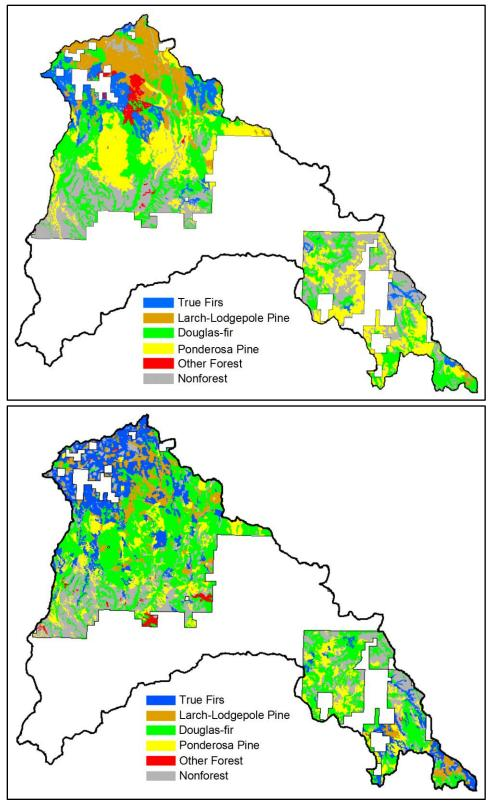
The predicted increase depicted in figure 40 is alarming because over the period from 1970-99 to 2070-99, an increase in average annual temperature of 3.3 to 9.7 °F is projected, depending largely on whether global emissions eventually decline (the B1 greenhouse gas emissions scenario) or continue to rise (the A1B, A2 emission scenarios), and the temperature increase is projected to be largest in summer when it would coincide with fire season.

If dry mixed-conifer forests are to have a reasonable opportunity for persistence under the future climate regime, restoring conditions more similar to the historical characteristics of the frequently burned, open forests of the past is likely to function as a useful start point (Fiedler 2000b, Harrod et al. 1999, Munger 1917). Although a debate continues about how, where, and to what extent reference conditions derived from historical ecology should be used for land management (Millar and Woolfenden 1999), there is growing consensus that it is useful to know and understand the past to properly manage ecosystems for the future (Swetnam et al. 1999).

Sustainable, dry-forest conditions can be achieved by reintroducing surface fire to change fire-free intervals from centuries to decades and to reduce surface fuels, and by thinning canopy and ladder fuels to counteract a species composition trend toward reduced representation by fire-resistant trees (fig. 41). Both treatments could help reestablish spatial heterogeneity (fig. 42). "A lack of treatment or passive management (Stephens and Ruth 2005) perpetuates the potential for extensive high fire severity in forests that once burned frequently with low- to moderate-intensity fire regimes" (Stephens et al. 2012b).

"Thinning is thought to reduce the risk of stand-replacing fires and the corresponding sudden release of large amounts of carbon to the atmosphere (Hurteau and others 2008; Dore and others 2010; Reinhardt and Holsinger 2010). However, the effects of thinning and fuels treatment on overall carbon balance are complex. The ultimate effect of thinning and fuels treatment on carbon stocks is affected by the initial state of the forest, the types of treatments conducted (e.g., mechanical thinning versus prescribed burning), and the time period over which one compares the carbon balance (North and others 2009; Hurteau and North 2010). Some researchers suggest that while thinning and other mechanisms to reduce fire risk reduce the overall carbon stocks in the forest by a moderate amount in the short run, if the treated forest subsequently supports the growth of larger mature trees it may end up storing as much carbon as it did before treatment, in a landscape that is less susceptible to large stand-replacing fires (North and others 2009; Reinhardt and Holsinger 2010)."

"Because the carbon balance continues to change as the forest recovers long after the fire event, there is much uncertainty about how long it might take for the carbon balance to be back in equilibrium (Dore and others 2010; North and others 2009; Kashian and others 2006). In addition, the fate of thinned material influences the overall carbon impact, e.g., by sequestering carbon if the material goes into long-lived products such as timber or displacing fossil fuel emissions if used to produce biomass energy (Harmon and Marks 2002)" (quoted material in two paragraphs above from Ellenwood et al. 2012, p. 962).



**Figure 41** – Historical (upper; 1939 conditions) and existing (lower) vegetation cover types for the Potamus watershed, Umatilla NF. When comparing the two maps, the ponderosa pine type declined, and the Douglas-fir and true firs types increased.



**Figure 42** – Reintroduction of spatial heterogeneity into a portion of the Wild Horse prescribed fire area. Experience in the Blue Mountains over the past 20 years suggests that adopting a very conservative approach to restoration of dry forests is not a choice of 'no action' because such a strategy accepts the risk of high-severity wildfire and other uncharacteristic disturbance events (see fig. 19). Upon recognizing that the risks of no action are probably unacceptable for many scenarios, land managers must design flexible, adaptive treatments to restore high levels of spatial heterogeneity for dry forests (Agee and Skinner 2005; Allen et al. 2002; Hessburg et al. 2000, 2007; Wright and Agee 2004) (and see figs. 44-45 later in this paper).

Restoration prescriptions that do not include burning are incomplete because thinning alone is not sufficient to renew nutrient cycling processes for dry sites. And, if the scale of management activity does not emulate the scale of native disturbance processes, then we can expect ecosystem responses such as reduced biological diversity and impaired nutrient cycling (Baydack et al. 1999, Eng 1998). And scale includes temporal considerations as well – seasonality of past fires in the Blue Mountains follows a latitudinal gradient with predominantly early-season fires in the south and late-season fires in the northern Blues (Heyerdahl et al. 2001).

Forest trees in the upper canopy have better access to sunlight, nutrients, and moisture than trees in subordinate positions. Since dominant trees use a disproportionate share of site resources, it seems logical they are little influenced by subordinate trees (Daniel et al. 1979, Smith et al. 1997). Research in central Oregon (Barrett 1963, 1972) and elsewhere in the West (Dolph et al. 1995, Stone et al. 1999), however, showed that competition is a reciprocal process, and that removing subordinate trees (by using a low thinning to remove most of the intermediate and subcanopy crown classes) results in dramatic vigor increases for dominant ponderosa pines (Woodall et al. 2003), particularly in old-growth stands and during drought periods.

Note that dry-forest restoration activities are envisioned for implementation on Blue Mountain areas **currently** classified as dry upland forest; no attempt has yet been made to predict how this biophysical environment might expand, contract, or migrate in response to future cli-

mate change. Although any attempt to model how the Dry Upland Forest (UF) PVG might increase at the expense of the Moist UF or Cold UF PVGs would be speculative at this point, several of the climate change scenarios examined for the interior Pacific Northwest suggest that this is a likely outcome (Dello and Mote 2010).

There is also no assurance that the current amount and spatial configuration of dry forest will remain the same under climate change. Research suggests that changes in fire regimes due to climate feedbacks led to the expansion of savanna environments (open tree stands whose physiognomy is more reminiscent of grassland than forest) in response to hotter and drier conditions (Bond et al. 2005, Bowman et al. 2009). Based on the circumstances under which it has occurred elsewhere, a savanna outcome is certainly plausible for some proportion of the dryforest acreage located within the Blue Mountains ecoregion.

Many of the policy proposals being considered to address climate change are based on mitigation – reducing greenhouse gas emissions from energy use and land-use changes in order to minimize the pace and magnitude of climate change. While mitigation is crucial, adaptation to climate change is increasingly viewed as a necessary and complementary strategy to mitigation (Joyce et al. 2009). Table 14 provides adaptation strategies proposed for the National Forest System and pertaining to upland forest vegetation. Table 14 also describes the predicted compatibility of active management treatments with climate change adaptation strategies.

Note: some sources frame the mitigation/adaptation couplet as resistance/resilience – nearterm measures to increase resistance (thinning) need to be fully coordinated with far-term resilience strategies (creation of climate-adapted genotypes by establishing new tree regeneration).

The information in table 14 suggests that active management practices reducing stand vulnerability to uncharacteristically severe wildfire and other climate-influenced disturbance processes could satisfy multiple goals of near-term mitigation (by minimizing fire-related carbon emissions) and mid-term adaptation if such practices also reflect goals for other ecosystem services such as late-old structure and water quality (Joyce et al. 2009). The potential for uncharacteristically severe wildfire is particularly high – of the 47 million acres of federal land in the Pacific Northwest, approximately 47 percent (22.6 million acres) were historically affected by short interval fire (these are dry sites once dominated by ponderosa pine, shrubs, or bunchgrasses). The majority of these lands are located east of the Cascade Mountains in Washington and Oregon. Of the acres with a short-interval fire regime, 71 percent (16 million acres) currently have a higher predicted fire severity (risk) than would have existed historically (fig. 43).

Future activities could be designed to favor species whose life-history traits are most compatible with future climatic conditions. These traits are presented in table 13 for five primary tree species of dry upland forest sites. But even so, we also need to realize that as stock brokers like to say: "past performance is no guarantee of future success." Proposed restoration activities are expected to improve the adaptive capacity (Olsson et al. 2004) of dry mixed-conifer forests in the Blue Mountains, particularly by alleviating the chronic stress associated with high tree density levels, and by reestablishing an historically appropriate structural condition (fig. 44). A recently developed option for reestablishing a groupy or clumpy condition in dry forest is to apply the ICO approach (Churchill et al. 2013a, 2013b; Franklin et al. 2013) (fig. 45).

**Table 14:** Estimated compatibility of climate change adaptation strategies and active management of dry upland forests.

<b>Climate Change Adaptation Strategies</b>	Compatibility With Dry-Forest Management
Improve the capability of ecosystems to withstand uncharacteristically severe drought, wildfires, and insect outbreaks at landscape scales.	Thinning and similar active management practices might be necessary to improve the resistance and resilience of dry-forest vegetation, upon which many ecosystem services depend.
Facilitate natural (evolutionary) adaptation through silvicultural treatments that shorten regeneration times and promote interspecific competition.	Adaptation strategies often recommend regeneration cutting because existing stands are adapted to century-old climates, so new seedlings would then become adapted to future (changed) climates.
Where ecosystems will very likely become more water limited, manage for drought- and heat-tolerant species.	When circumstances permit, composition could be changed to favor species with high tolerance to drought, open conditions, and fire (table 13).
Reduce homogeneity of stand structure and synchrony of disturbance patterns across broad land-scapes by promoting diverse age classes and species mixes, stand diversities, and genetic diversity.	This strategy could best be addressed by perpetuating age-class diversity, introducing additional species diversity when appropriate, and trying new genotypes offering better environmental fitness.
Reset ecological trajectories to take advantage of early successional stages that are adaptive to present rather than past climates.	Composition could be changed to favor early-seral species with high tolerance or resistance to drought, open conditions, and fire (table 13).
Use historical ecological information to identify environments buffered against climate change and which would be good candidates for conservation.	Many literature sources provide historical information with relevance for dry-forest ecosystems (Gannett 1902, Munger 1917, and others).
Encourage local industries that can adapt to or cope with variable types of forest products because of the uncertainty about which tree species will prosper in the future.	Small-diameter trees will be removed periodically as restoration activities are implemented and, depending on the circumstances, they could be used for biomass purposes.
Reforestation after disturbance may require different species than were present before the disturbance to better match site-level changes associated with climate change.	We can use life-history data such as fire resistance and drought tolerance (table 13) to reforest with species having high resilience to future climates. But should we also consider new species?
After a disturbance event, use intensive site preparation activities to remove competing vegetation and replant with high-quality, genetically appropriate and diverse stock.	This recommendation is similar to the one just before it, but with additional detail. It is feasible to use site preparation before planting, but any 'intensive' measures need to protect soil integrity.
To promote climate resilience for existing stands, use widely spaced thinnings or shelterwood cuttings and rapid response to forest mortality from fire or insects.	Wide thinning spacings and shelterwood seed cuttings are compatible with dry upland forests. A rapid response to mortality would help address increased fire and insect risk as related to climate change impact.
Plan for higher-elevation insect outbreaks, species mortality events, and altered fire regimes.	It is expected that some fire regime 3 (mixed-severity) areas could transition to fire regime 1 (low severity) as the future climate warms and dries.

*Sources/Notes*: Adaptation strategies pertain to forest environments only, and are derived from Joyce et al. (2008, 2009) and West et al. (2009). Only forest-centric strategies are addressed in this table.

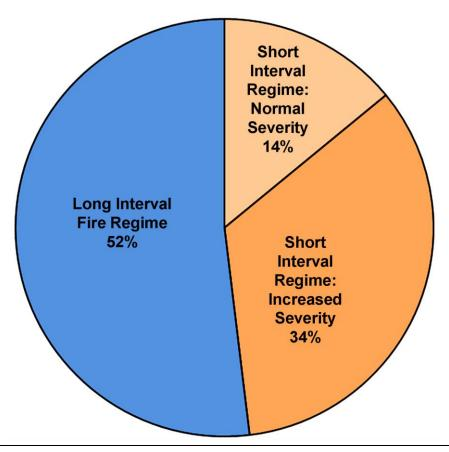



Figure 43 – Trend toward increasing fire susceptibility for short-interval fire regimes of the Pacific Northwest. Many sources show the scale of predicted change in fire severity for fire regime 1 sites to be enormous (Hessburg et al. 2005, Hann et al. 1997, Quigley et al. 1996). When considering the 47 million acres of federal lands in the Pacific Northwest administered by the Bureau of Indian Affairs, Bureau of Land Management, National Park Service, U.S. Fish and Wildlife Service, and U.S. Forest Service, about 48% can be assigned to a short-interval fire regime (fire regimes 1 and 2). Of this dry-site acreage, 71% (16 million acres, or 34% of the total acreage) currently has a higher predicted fire severity (stand-replacing) than would have existed historically (stand-maintaining). When the General Accounting Office evaluated catastrophic fire risk for the western U.S., its report concluded that "the most extensive and serious problem related to the health of national forests in the interior West is the over-accumulation of vegetation." GAO estimated that about 39 million acres of national forests in the West have high fire risk due to excessive fuel buildup; they estimated that \$12 billion would be needed between 1995 and 2015 to reduce excess fuel accumulations, an average expenditure of \$725 million annually (GAO 1999).

Many dry-forest research studies suggest that a large proportion of the remaining 200+ year-old ponderosa pines shown in figures 44-45 are likely to die in the next few decades, particularly as a result of western pine beetle attack (fig. 36), unless major restoration treatments are completed (Lynch et al. 2000). Many of these veteran trees could survive for another century or more if dry-forest composition, structure, and density is returned to historical conditions (fig. 46).

\_

<sup>&</sup>lt;sup>1</sup> This figure includes federal lands administered by the Bureau of Indian Affairs, Bureau of Land Management, National Park Service, U.S. Fish and Wildlife Service, and the U.S. Forest Service (data derived from a draft report released by the Pacific Northwest Wildfire Coordinating Group in June 2000; 28 p.).




**Figure 44** – Many dry-forest sites still have remnant historical structure such as this clump of mature ponderosa pine. Historically, dry forests tended to be uneven-aged at the stand level, with stands consisting of small even-aged patches, each differing in age from the others (Cooper 1960, 1961a; Munger 1917; White 1985). Historical patch size for dry forests ranged from 0.01-0.05 acres for central Washington (Harrod et al. 1999) to 0.37-0.44 acres for central Oregon and northeastern California (Youngblood et al. 2004). So for dry forests, patch size (e.g., an opening large enough to sustain regeneration) is very small – 0.6 acres or less (Agee 1998). Restoration treatments can be used to remove the late-seral species (Douglasfir and grand fir) from this clump, improving its resistance and resilience to climate change.





Figure 45 – Tree clumps in ponderosa pine forest. When evaluating spatial heterogeneity for dry forests, it is important to consider the sub-stand level because scale is fine-grained and intricate for dry forests – ponderosa pine stands historically featured a groupy or clumpy structure at the sub-stand scale (Harrod et al. 1999). What is the source of these clumps? As described in section 4, the variable thinning effect caused by frequent surface fire was certainly an important factor. Another factor is related to seed caching by deer mice, golden-mantled ground squirrels, chipmunks, shrews, and other small mammals (Keyes et al. 2007; Saigo 1969; Vander Wall 2002, 2003) because unutilized seed caches also result in tree clusters. Pine clumps can contain few (above) or many trees (below); an intertree distance of 6 meters (app. 20 feet) is often used to identify trees in clumps (trees < 6m apart are in, and trees > 6m apart are out, of a clump). A new approach for reestablishing spatial heterogeneity in dry forests is the ICO (Individuals, Clumps, Openings) methodology (Churchill et al. 2013a, 2013b; Franklin et al. 2013).



**Figure 46** – Clumps of old ponderosa pine trees surrounded by ponderosa pine regeneration in the southern Blue Mountains (Malheur National Forest). Other images in this white paper show old pines surrounded by regeneration of mid- or late-successional tree species such as Douglas-fir or grand fir (see figs. 27 and 44). However, dense regeneration of ponderosa pine intermixed with, or adjacent to, old ponderosa pine trees is also problematic, even though the regenerating species is viewed as ecologically appropriate for dry site conditions. In the situation shown here, completing an 'understory removal' treatment to remove the pine regeneration within at least 2 driplines of mature trees would be beneficial, not only to reestablish an historically appropriate stand structure, but also to improve old-tree vigor.

The general goal of dry-forest restoration is to develop more open structures consistent with the historical disturbance regime (Arno et al. 1995), an outcome now considered to be very compatible with a warmer and dryer future (Brown 2008, Stephens et al. 2013). This goal agrees with studies reconstructing composition and structure for dry sites because they report much lower stem densities than today, larger trees, and a strong clumping of overstory trees (Harrod et al. 1999).

Climatic drought is projected to be more common in the future (Hanson and Weltzin 2000) because mid-summer temperatures are expected to be higher, and summer precipitation amounts lower, than at present. Dense stands exist in a sort of perpetual physiological drought because there is not enough soil moisture to meet the water needs of all trees; silvicultural treatments are used to alleviate this moisture stress and allow residual trees to survive and continue growing. Since climate change could amplify the effects of density-caused stress, the need for thinning is expected to be much greater in the future than at present, particularly because thinning improves physiological vigor, and trees with improved vigor produce more of the resins used to repel insect and disease attacks (Kolb et al. 1998, Langenheim 1990, Mitchell et al. 1983, Nebeker et al. 1995, Phillips and Croteau 1999, Pitman et al. 1982, Safranyik et al. 1998).

The direct effects of climate change on temperature and precipitation, in conjunction with indirect effects from wildfires, insect outbreaks, and other disturbance processes that will undoubtedly ramp up as the climate changes, could detrimentally affect future provision of ecosystem goods and services (Krieger 2001), including old forest, properly functioning soil and water services, wildlife habitat, animal and plant diversity, recreational opportunities, and carbon storage (fig. 47).

Climate modeling suggests that western larch could be extirpated from the Blue Mountains by the early 22<sup>nd</sup> century (Rehfeldt et al. 2006). And although the studies were not specific to the Blue Mountains, recent trends for the western U.S. suggest that quaking aspen is also sensitive to climate change (Rehfeldt et al. 2009, Rogers et al. 2007, Worrall et al. 2010). Although aspen is often perceived to be associated with moist conditions more often than dry sites (fig. 47), the dry upland forest potential vegetation group includes 8 potential vegetation types dominated by aspen (see appendix 1).

Effective resistance treatments must consider the landscape context in which they occur – Finney and others (2007) compared the effectiveness of different rates of fuels treatment over several decades in the western U.S., and they found that treatment rates beyond 2% of the landscape per year, based on optimized treatment placement (such as strategic placement of landscape area treatments), yielded little additional benefit (Stephens et al. 2012b).

Treatment timing can also be important. Although cut-burn treatment combinations have consistently been found to be most effective at restoring dry forests, it has also been shown that burning too soon after thinning can result in delayed tree mortality (Fajardo et al. 2007). [A consistent management implication from many of the dry-forest restoration studies is that direct reduction of overstory density (thinning), in combination with renewal of nutrient cycling mechanisms (burning), yields the greatest increases in undergrowth plant and overstory tree vigor.]



Figure 47 – Fenced clone of quaking aspen located along the 5316 road on the North Fork John Day Ranger District (aspen is short and has yellow foliage). Aspen reproduces almost exclusively from root suckers, resulting in a clonal life history where the root system functions as a genet, producing successive generations of suckers called ramets. Ramets develop into mature trees. Although aspen ramets are relatively short-lived (60 to 100 years is common), the underground genet may be thousands of years old. Some clones in the intermountain West approach 10,000 years of age (and perhaps more than a million years according to Barnes 1975), thus producing a hundred or more generations of ramets from a single root system. Recent genetic testing, for example, indicates that an ancient aspen clone has existed for perhaps thousands of years in the Morsay Creek drainage of the North Fork John Day Ranger District (Shirley and Erickson 2001).

Aspen is a very intolerant tree species (Daniel et al. 1979, p. 297), which means it only regenerates and develops acceptably in open environments. When competing with more tolerant species, particularly conifers, aspen quickly loses vigor as shading, soil acidity, and other conditions evolve to favor the competitors. A common restoration tactic for maintaining and sustaining aspen in the Blue Mountains is to remove conifers, but this practice is controversial when competing conifers are old ponderosa pines (but 200-year-old pines are obviously younger than a 1000-year-old aspen root system).

The photograph also shows buck-and-pole, A-frame style fencing installed around the aspen clone (including both its current extent, and some expansion space) as a way to address ungulate herbivory caused primarily by cattle and elk. The concept of fencing is to exclude ungulates for a long enough period to allow aspen suckers to reach a large enough size (in both height and stem caliper) where they can withstand some browsing pressure and still develop into a viable overstory cohort.

Although aspen is not an obligate riparian species, it tends to occupy swales and other landforms accumulating subsurface soil moisture. Aspen has a surprising affinity for dry-forest environments in the Blue Mountains (e.g., it occupies moist microsites within a broader warm dry biophysical setting), as illustrated by a recent classification of quaking aspen types — of the 15 aspen plant community types identified, 8 of them occur in the dry-forest potential vegetation group (see appendix; Swanson et al. 2010).

It has been suggested that increasing the time interval between the thinning and burning treatments could lessen the amount of delayed mortality by allowing more time for residual trees to increase their post-thinning vigor, and by allowing some of the thinning-created surface fuel to decompose before completing a prescribed fire.

Another potential benefit of increasing the interval between thinning and burning is that it lengthens the total period for which treated areas have reduced fire hazard (i.e., burning quickly after thinning will result in an area returning to pretreatment hazard levels more quickly than by waiting a little longer between treatments) (Stephens et al. 2012b). And, as climate continues to warm and dry in the future, treating dry-forest areas to reduce fire hazard will allow them to be maintained in a low-hazard state by using managed wildfire (North et al. 2012), which is an increasingly attractive option as wildfire acreage (fig. 40) and fire suppression costs continue to increase (Haughian et al. 2012, Littell et al. 2009).

Obviously, changes of the magnitude described in this climate-change section could cause substantial 'ripple effects' across many biological webs and trophic levels (Perry et al. 2008). If climate change precludes us from sustaining our current level of ecosystem components (composition, structure, density), then how can we expect to sustain the ecosystem goods and services relying on these components? I believe the best answer to this question, as hopefully demonstrated by this white paper, is to apply the right active management practices, in the right places, at the right times, and for the right reasons.

**Mitigation.** A near-term climate change strategy adopting tactics such as reducing greenhouse gas emissions (by reducing wildfire emissions, for example) or enhancing carbon uptake and storage. **Adaptation.** A far-term climate change strategy adopting tactics such as minimizing negative ecosystem effects (reforest now with tree species expected to be tolerant of future droughts), or by exploiting potential opportunities (possibility of increased timber productivity due to a lengthened growing season). **Both** strategies are important, in some combination, to address climate change.

#### **SUMMARY**

This white paper describes many changes affecting dry forests. Although three primary factors are discussed in detail (fire exclusion, livestock grazing, and selective cutting), other factors also had an influence. Some of the changes experienced by dry forests include these items:

- Dry forests often have low ecological integrity now, particularly in response to suppression of short-interval fire, a keystone disturbance process for this biophysical environment.
- Forests comprised primarily of late-seral structural stages have declined, especially for the old forest single stratum stage dominated by large-diameter ponderosa pines.
- Mid-seral structures have increased, and this change contributed to landscapes that are much more homogeneous than they were historically.
- Contemporary dry forest has markedly higher tree density and understory fuel loading, while simultaneously exhibiting much lower undergrowth productivity and diversity.
- Existing stand density is often inconsistent with the historical disturbance regime uncharacteristically high density levels are common across dry landscapes of the federal estate.

- Forest canopies became more complex and layered due to loss of thinning agents, and this multi-layered structure now functions as ladder fuel and as a budworm feeding ladder.
- Wildfires and defoliating insects (mainly western spruce budworm and Douglas-fir tussock moth) now occur with uncharacteristic, stand-replacing severity on many dry landscapes.
- Largely in response to fire exclusion and livestock grazing, dry forest expanded onto sites historically supporting woodland, shrubland, and grassland vegetation.
- High livestock grazing levels in the early 1900s affected tree regeneration by reducing herbaceous competition with seedlings, and by exposing mineral soil for seed germination; today's reduced grazing levels no longer exert a significant influence on tree regeneration.
- Historical disturbance regimes imply a need for frequent silvicultural and prescribed fire
  treatments to help maintain proper function; to qualify as effective restoration tools, silviculture and prescribed fire must emulate native disturbance and succession processes.
- Stand density changes led to a decline in the vigor of individual trees, increased probability of bark beetle outbreaks, and contributed to a higher probability of uncharacteristic fire. Stand density changes also influence the rate of surface fuel accumulation.
- Thinning and prescribed fire, applied in proper places and at appropriate times, is often needed to help recover the integrity and resilience of dry-forest ecosystems.
- Thinning and prescribed fire can be especially valuable for sustaining high vigor levels for old ponderosa pines, and high vigor translates into increased resin production and chemical defenses against western pine beetles and other bark beetles.
- Thinning to very low stocking levels will be especially important in a climate-change future because wildfire may very well convert dry forests to shrublands or herblands, whereas trees in thinned areas would survive and promote a fire-compatible savanna structure.
- Going back to the early 1990s, fire scientists recommended that prescribed fire use be increased tenfold for national forests of the Blue Mountains to address forest health concerns; unfortunately, and for many and varied reasons, this increase has not occurred.
- To support increased application of prescribed fire, dry forest should be managed to sustain coarse woody debris (CWD) levels ranging between 5 and 20 tons per acre (defined as dead standing and downed pieces larger than 3 inches in diameter). Between 4 and 7 tons per acre of the 5-20 ton per acre CWD range would exist as standing snags at a total rate of 6 to 14 stems per acre (2 to 4 of the snags per acre would be at least 15" in diameter).
- A lack of low-severity disturbance means that composition (including nonforest) and structure is less diverse now than historically, but more tree species may now be present on dry sites because ponderosa pine has been joined by Douglas-fir, grand fir, and western juniper.
- Historical timber harvest removed many of the largest trees, and it often targeted the most fire-resistant tree species ponderosa pine.
- Small trees have gotten established abundantly, and many of them are the more fire-sensitive species (Douglas-fir, grand fir). Small trees act as ladder fuels during wildfire events, leading to torching of individual tree clumps or stand-level crown-fire behavior.
- A dynamic ecosystems philosophy should form the foundation of dry-forest management –
  an ecologically sustainable representation of composition, structure, and density is more
  important than perpetuation of a particular condition in a specific location.

### **ACKNOWLEDGMENTS**

Don Justice, analyst with the Natural Resources group in the Supervisor's Office, compiled the maps and data used for figure 2 and table 1. The initial version of this white paper benefited greatly from technical reviews provided by Rick Brown (Defenders of Wildlife), Craig Schmitt (USDA Forest Service, Blue Mountains Service Center, La Grande), and Carrie Spradlin (USDA Forest Service, Umatilla National Forest, Heppner Ranger District).

# **IMAGE CREDITS**

Unless noted otherwise in a figure caption, all color photographs used in this white paper were acquired by David C. Powell. The white-headed woodpecker photograph used in Box 1 was acquired by Al and Elaine Wilson (www.BirdslSaw.com). Historical, black-and-white photographs are acknowledged in the figure captions. Unless noted otherwise, non-photographic charts, diagrams, or graphics were prepared by David C. Powell.

#### APPENDIX 1: POTENTIAL VEGETATION COMPOSITION

The dry upland forest PVG includes dry mixed-conifer forests occurring in the lower montane vegetation zone (see fig. 3). Portions of three potential vegetation series (see fig. 4) are represented in the dry upland forest PVG – grand fir, ponderosa pine, and Douglas-fir. Note that quaking aspen plant community types, successional (non-climax) stages of a plant association, are also common in the dry upland forest PVG – eight aspen types are included in the list below.

Only three grand fir plant associations are included in the dry upland forest PVG (two 'sod-grass' types: the elk sedge and pinegrass associations, and the birchleaf spiraea type), but they occupy substantial acreage in the central and southern Blue Mountains. Douglas-fir plant associations are well represented in this potential vegetation group, with Douglas-fir/low shrub types being especially common (the snowberry, birchleaf spiraea, and ninebark associations).

Although ponderosa pine is a ubiquitous species in the Blue Mountains, it is the climax species on a surprisingly small percentage of the area (certainly less than 10% in the northern Blue Mountains, but a higher percentage than that for the southern Blue Mountains). Many ponderosa pine plant associations were described for the Blue Mountains, and all of them were assigned to this potential vegetation group (Powell et al. 2007), indicating that the environmental tolerances of ponderosa pine do not allow it to become dominant on cold or moist forest sites.

Potential vegetation type (PVT) codes and names, and plant association group (PAG) assignments, for the dry upland forest potential vegetation group (PVG).<sup>1</sup>

PVT Code	PVT Name	PAG
ABGR/CAGE	grand fir/elk sedge	warm dry
ABGR/CARU	grand fir/pinegrass	warm dry
ABGR/SPBE	grand fir/birchleaf spiraea	warm dry
JUSC/CELE	Rocky Mountain juniper/mountain mahogany	warm dry
PIPO/AGSP	ponderosa pine/bluebunch wheatgrass	hot dry

PVT Code	PVT Name	PAG
PIPO/ARAR	ponderosa pine/low sagebrush	hot moist
PIPO/ARTRV/CAGE	ponderosa pine/mountain big sagebrush/elk sedge	hot dry
PIPO/ARTRV/FEID-AGSP	pond. pine/mtn. big sage/Idaho fescue-bluebunch wheatgrass	hot dry
PIPO/CAGE	ponderosa pine/elk sedge	warm dry
PIPO/CARU	ponderosa pine/pinegrass	warm dry
PIPO/CELE/CAGE	ponderosa pine/mountain mahogany/elk sedge	warm dry
PIPO/CELE/FEID-AGSP	pond. pine/mtn. mahog./Idaho fescue-bluebunch wheat.	hot dry
PIPO/CELE/PONE	ponderosa pine/mountain mahogany/Wheeler bluegrass	hot dry
PIPO/FEID	ponderosa pine/Idaho fescue	hot dry
PIPO/PERA	ponderosa pine/squaw apple	hot dry
PIPO/PUTR/AGSP	ponderosa pine/bitterbrush/bluebunch wheatgrass	hot dry
PIPO/PUTR/AGSP-POSA	pond. pine/bitterbrush/bluebunch wheat./Sandberg bluegrass	hot dry
PIPO/PUTR/CAGE	ponderosa pine/bitterbrush/elk sedge	warm dry
PIPO/PUTR/CARO	ponderosa pine/bitterbrush/Ross sedge	warm dry
PIPO/PUTR/FEID-AGSP	pond. pine/bitterbrush/Idaho fescue-bluebunch wheat.	hot dry
PIPO/RHGL	ponderosa pine/smooth sumac	hot dry
PIPO/SPBE	ponderosa pine/birchleaf spiraea	warm dry
PIPO/SYAL	ponderosa pine/common snowberry	warm dry
PIPO/SYOR	ponderosa pine/mountain snowberry	warm dry
PIPO-JUOC/CELE-SYOR	pond. pine/western juniper/mtn. mahogmtn. snowberry	hot dry
POTR5/CAGE2	aspen/elk sedge	warm dry
POTR5/CARU	aspen/pinegrass	warm dry
POTR5/EXOTIC GRASS	aspen/exotic grass	warm dry
POTR5/PRVI	aspen/chokecherry	warm dry
POTR5 (RUBBLE, LOW)	aspen (rubble, low)	warm dry
POTR5(ABGR)/SYMPH	aspen(grand fir)/snowberry	warm dry
POTR5(PIPO-PSME)/SYMPH	aspen(ponderosa pine-Douglas-fir)/snowberry	warm dry
POTR5(PSME)/PREM	aspen(Douglas-fir)/bitter cherry	warm dry
PSME/ARNE/CAGE	Douglas-fir/pinemat manzanita/elk sedge	warm dry
PSME/CAGE	Douglas-fir/elk sedge	warm dry
PSME/CARU	Douglas-fir/pinegrass	warm dry
PSME/CELE/CAGE	Douglas-fir/mountain mahogany/elk sedge	warm dry
PSME/PHMA	Douglas-fir/mallow ninebark	warm dry
PSME/SPBE	Douglas-fir/birchleaf spiraea	warm dry
PSME/SYAL	Douglas-fir/common snowberry	warm dry
PSME/SYOR	Douglas-fir/mountain snowberry	warm dry
PSME/SYOR/CAGE	Douglas-fir/mountain snowberry/elk sedge	warm dry
PSME/VAME	Douglas-fir/big huckleberry	warm dry
PSME-PIPO-JUOC/FEID	Douglas-fir/ponderosa pine/western juniper/Idaho fescue	warm dry

<sup>&</sup>lt;sup>1</sup> Potential vegetation type codes and names, and plant association group assignments, were taken from Powell et al. (2007) except for the aspen community types, which came from Swanson et al. (2010).

### REFERENCES

This section includes literature cited in the text, along with other references having relevance to the ecology and management of dry forests in the Blue Mountains of northeastern Oregon and southeastern Washington.

Cautionary note about dry-forest references: users of the literature in this section should consider that concerns about dry forest exist for all of western North America, so research involving dry-forest ecosystems spans a broad geographical area ranging from the southern Okanogan valley in British Columbia to the Black Hills of South Dakota, Colorado's Front Range, the Mogollon Rim in Arizona, and the Sierra Nevada Mountains of California.

I believe it is useful for practitioners to be aware of a wide breadth of dry-forest research, and I have attempted to provide a diverse array of sources in this section, but it is also important to recognize that dry-forest studies pertaining to the Blue Mountains and adjacent portions of the interior Pacific Northwest qualifies as primary, place-based research, work from the northern Rockies (particularly for areas located west of the Continental Divide) qualifies as valuable secondary sources, and work from the Southwest and Sierra Nevada are tertiary sources. [Note: I believe Sierra Nevada research is more appropriate for the summer-dry Mediterranean climate of the Blue Mountains than sources derived from the monsoon climates of the Southwestern U.S. or the southern Front Range of Colorado.]

This cautionary note is particularly germane to literature describing dry-forest reference conditions. Excellent insights about historical conditions for ponderosa pine ecosystems of the southwestern U.S. are provided by Gus Pearson (1923), Gil Schubert (1974), Charles Avery (Avery et al. 1976), Charles Cooper (1960, 1961a), and others, but their characterizations of presettlement stand structure (stocking levels, etc.) should not be extrapolated to dry-forest ecosystems of eastern Oregon due to climatic and other differences between the two areas.

- **Abella, S.R.; Denton, C.W. 2009.** Spatial variation in reference conditions: historical tree density and pattern on a *Pinus ponderosa* landscape. Canadian Journal of Forest Research. 39(12): 2391-2403. doi:10.1139/X09-146
- **Abella, S.R.; Fulé, P.Z.; Covington, W.W. 2006.** Diameter caps for thinning southwestern ponderosa pine forests: Viewpoints, effects, and tradeoffs. Journal of Forestry. 104(8): 407-414.
- Abella, S.R.; Covington, W.W.; Fulé, P.Z.; Lentile, L.B.; Sánchez Meador, A.J.; Morgan, P. 2007. Past, present, and future old growth in frequent-fire conifer forests of the western United States. Ecology and Society. 12(2): art16 [online].
- **Abella, S.R.; Denton, C.W.; Steinke, R.W.; Brewer, D.G. 2013.** Soil development in vegetation patches of *Pinus ponderosa* forests: Interface with restoration thinning and carbon storage. Forest Ecology and Management. 310: 632-642. doi:10.1016/j.foreco.2013.09.022
- **Abrahamson, W.G. 1984.** Fire: Smokey Bear is wrong. BioScience. 34(3): 179-180. doi:10.2307/1309755
- **Adams, D.M.; Latta, G.S. 2005.** Costs and regional impacts of restoration thinning programs on the national forests in eastern Oregon. Canadian Journal of Forest Research. 35(6): 1319-1330. doi:10.1139/x05-065
- Agee, J.K. 1990. The historical role of fire in Pacific Northwest forests. Chapter 3. In: Walstad,

- J.D.; Radosevich, S.R.; Sandberg, D.V., eds. Natural and prescribed fire in Pacific Northwest forests. Corvallis, OR: Oregon State University Press: 25-38.
- **Agee, J.K. 1993.** Fire ecology of Pacific Northwest forests. Washington, DC: Island Press. 493 p. isbn:1-55963-229-1
- **Agee, J.K. 1994.** Fire and weather disturbances in terrestrial ecosystems of the eastern Cascades. Gen. Tech. Rep. PNW-GTR-320. Portland, OR: USDA Forest Service, Pacific Northwest Forest and Range Experiment Station. 52 p.
- **Agee, J.K. 1996a.** Achieving conservation biology objectives with fire in the Pacific Northwest. Weed Technology. 10(2): 417-421.
- **Agee, J.K. 1996b.** Fire in the Blue Mountains: a history, ecology, and research agenda. Chapter 7. In: Jaindl, R.G.; Quigley, T.M., eds. Search for a solution: sustaining the land, people, and economy of the Blue Mountains. Washington, DC: American Forests: 119-145.
- **Agee, J.K. 1996c.** The influence of forest structure on fire behavior. In: Proceedings of the seventeenth annual forest vegetation management conference; 1996 January 16-18; Redding, CA: 52-68.
- **Agee, J.K. 1997.** Restoration of Blue Mountain forests with fire: Is it possible? Natural Resource News. 7(3): 3,6.
- **Agee, J.K. 1998.** The landscape ecology of western forest fire regimes. Northwest Science. 72(Special Issue): 24-34.
- **Agee, J.K. 2002a.** Fire as a coarse filter for snags and logs. In: Laudenslayer, W.F., Jr.; Shea, P.J.; Valentine, B.E.; Weatherspoon, C.P.; Lisle, T.E., eds. Proceedings of the symposium on the ecology and management of dead wood in western forests. Gen. Tech. Rep. PSW-GTR-181. Albany, CA: USDA Forest Service, Pacific Southwest Research Station: 359-368.
- **Agee, J.K. 2002b.** The fallacy of passive management: managing for firesafe forest reserves. Conservation In Practice. 3(1): 18-25. doi:10.1111/j.1526-4629.2002.tb00023.x
- **Agee, J.K. 2003.** Historical range of variability in eastern Cascade forests, Washington, USA. Landscape Ecology. 18(8): 725-740. doi:10.1023/B:LAND.0000014474.49803.f9
- **Agee, J.K.; Lolley, M.R. 2006.** Thinning and prescribed fire effects on fuels and potential fire behavior in an eastern Cascades forest, Washington, USA. Fire Ecology. 2(2): 142-158. doi:10.4996/fireecology.0202003
- **Agee, J.K.; Maruoka, K.R. 1994.** Historical fire regimes of the Blue Mountains. Tech Note BMN-RI-TN-1. La Grande, OR: USDA Forest Service, Blue Mountains Natural Resources Institute. 4 p.
- **Agee, J.K.; Skinner, C.N. 2005.** Basic principles of forest fuel reduction treatments. Forest Ecology and Management. 211(1-2): 83-96. doi:10.1016/j.foreco.2005.01.034
- Agee, J.K.; Bahro, B.; Finney, M.A.; Omi, P.N.; Sapsis, D.B.; Skinner, C.N.; van Wagtendonk, J.W.; Weatherspoon, C.P. 2000. The use of shaded fuelbreaks in landscape fire management. Forest Ecology and Management. 127(1-3): 55-66. doi:10.1016/S0378-1127(99)00116-4.
- Ager, A.A.; McMahan, A.J.; Barrett, J.J.; McHugh, C.W. 2007a. A simulation study of thinning and fuel treatments on a wildland-urban interface in eastern Oregon, USA. Landscape and Urban Planning. 80(3): 292-300. doi:10.1016/j.landurbplan.2006.10.009
- Ager, A.A.; McMahan, A.; Hayes, J.L.; Smith, E.L. 2007b. Modeling the effects of thinning on bark beetle impacts and wildfire potential in the Blue Mountains of eastern Oregon. Land-

- scape and Urban Planning. 80(3): 301-311. doi:10.1016/j.landurbplan.2006.10.010
- **Ager, A.A.; Vaillant, N.M.; Finney, M.A. 2010.** A comparison of landscape fuel treatment strategies to mitigate wildland fire risk in the urban interface and preserve old forest structure. Forest Ecology and Management. 259(8): 1556-1570. doi:10.1016/j.foreco.2010.01.032
- **Ahlgren, I.F.; Ahlgren, C.E. 1960.** Ecological effects of forest fires. Botanical Review. 26(4): 483-533. doi:10.2307/4353623
- **Aldous, A.E. 1914.** Memorandum office report of trip on Umatilla Forest, September 15 to 18, inclusive. Unpublished typescript report obtained from the National Archives, College Park, MD; record group 95. 18 p. On file with: USDA Forest Service, Umatilla National Forest, Supervisor's Office, Pendleton, OR.
- **Alexander, M.E. 1988.** Help with making crown fire hazard assessments. In: Fischer, W.C.; Arno, S.F., comps. Protecting people and homes from wildfire in the interior West: proceedings of the symposium and workshop. Gen. Tech. Rep. INT-251. Ogden, UT: USDA Forest Service, Intermountain Research Station: 147-156.
- **Allen, C.D.; Breshears, D.D. 1998.** Drought-induced shift of a forest-woodland ecotone: rapid landscape response to climate variation. Proceedings of the National Academy of Sciences of the United States of America. 95(25): 14839-14842.
- **Allen, T.F.H.; Wyleto, E.P. 1983.** A hierarchical model for the complexity of plant communities. Journal of Theoretical Biology. 101(4): 529-540. doi:10.1016/0022-5193(83)90014-0
- Allen, C.D.; Savage, M.; Falk, D.A.; Suckling, K.F.; Swetnam, T.W.; Schulke, T.; Stacey, P.B.; Morgan, P.; Hoffman, M.; Klingel, J.T. 2002. Ecological restoration of southwestern ponderosa pine ecosystems: a broad perspective. Ecological Applications. 12(5): 1418-1433. doi:10.1890/1051-0761(2002)012[1418:EROSPP]2.0.CO;2
- Allen, C.D.; Macalady, A.K.; Chenchouni, H.; Bachelet, D.; McDowell, N.; Vennetier, M.; Kitzberger, T.; Rigling, A.; Breshears, D.D.; Hogg, E.H.; Gonzalez, P.; Fensham, R.; Zhang, Z.; Castro, J.; Demidova, N.; Lim, J.-H.; Allard, G.; Running, S.W.; Semerci, A.; Cobb, N. 2010. A global overview of drought and heat-induced tree mortality reveals emerging climate change risks for forests. Forest Ecology and Management. 259(4): 660-684. doi:10.1016/j.foreco.2009.09.001
- Anderson, L.; Carlson, C.E.; Wakimoto, R.H. 1987. Forest fire frequency and western spruce budworm outbreaks in western Montana. Forest Ecology and Management. 22(3-4): 251-260. doi:10.1016/0378-1127(87)90109-5
- **Anderson, R.C.; Loucks, O.L.; Swain, A.M. 1969.** Herbaceous response to canopy cover, light intensity, and throughfall precipitation in coniferous forests. Ecology. 50(2): 255-263. doi:10.2307/1934853
- **Angell, R.F.; Miller, R.F. 1994.** Simulation of leaf conductance and transpiration in *Juniperus occidentalis*. Forest Science. 40(1): 5-17.
- **Aplet, G.H. 1994.** Beyond even- vs. uneven-aged management: toward a cohort-based silviculture. Journal of Sustainable Forestry. 2(3-4): 423-433. doi:10.1300/J091v02n03\_12
- **Aplet, G.H.; Keeton, W.S. 1999.** Application of historical range of variability concepts to biodiversity conservation. Chapter 5. In: Baydack, R.K.; Campa, H. III; Haufler, J.B., eds. Practical approaches to the conservation of biological diversity. Washington, DC: Island Press: 71-86.
- **Arkle, R.S.; Pilliod, D.S. 2010.** Prescribed fires as ecological surrogates for wildfires: a stream and riparian perspective. Forest Ecology and Management. 259(5): 893-903. doi:10.1016/j.foreco.2009.11.029

- **Arkle, R.S.; Pilliod, D.S.; Welty, J.L. 2012.** Pattern and process of prescribed fires influence effectiveness at reducing wildfire severity in dry coniferous forests. Forest Ecology and Management. 276: 174-184. doi:10.1016/j.foreco.2012.04.002
- **Armleder, H. 1999.** Clumpy spacing: juvenile spacing Douglas-fir into clumps to imitate natural stand structure. Extension Note 32. Victoria, BC: British Columbia Ministry of Forests. 6 p.
- **Armour, C.D.; Bunting, S.C.; Neuenschwander, L.F. 1984.** Fire intensity effects on the understory in ponderosa pine forests. Journal of Range Management. 37(1): 44-49.
- Arno, S.F. 1980. Forest fire history in the northern Rockies. Journal of Forestry. 78(8): 460-465.
- **Arno, S.F. 1988.** Fire ecology and its management implications in ponderosa pine forests. In: Baumgartner, D.M.; Lotan, J.E., comps. Ponderosa pine: the species and its management; symposium proceedings. Pullman, WA: Washington State University, Depart. of Natural Resource Sciences, Cooperative Extension: 133-139.
- **Arno, S.F.; Allison-Bunnell, S. 2002.** Flames in our forest: Disaster or renewal? Washington, DC: Island Press. 227 p. isbn:1-55963-883-4
- **Arno, S.F.; Allison-Bunnell, S. 2003.** Managing fire-prone forests: roots of our dilemma. Fire Management Today. 63(2): 12-16.
- **Arno, S.F.; Brown, J.K. 1991.** Overcoming the paradox in managing wildland fire. Western Wildlands. 17(1): 40-46.
- **Arno, S.F.; Fiedler, C.E. 2005.** Mimicking nature's fire: restoring fire-prone forests in the West. Washington, DC: Island Press. 242 p. isbn:1-55963-143-0
- **Arno, S.F.; Harrington, M.G. 1998.** The interior west: managing fire-dependent forests by simulating natural disturbance regimes. In: Forest management into the next century: what will make it work? Madison, WI: Forest Products Society: 53-62.
- Arno, S.F.; Ottmar, R.D. 1994. Reducing hazard for catastrophic fire. In: Everett, R.L., comp. Volume IV: restoration of stressed sites, and processes. Gen. Tech. Rep. PNW-GTR-330. Portland, OR: USDA Forest Service, Pacific Northwest Research Station: 18-19.
- Arno, S.F.; Sneck, K.M. 1977. A method for determining fire history in coniferous forests of the mountain west. Gen. Tech. Rep. INT-42. Ogden, UT: USDA Forest Service, Intermountain Forest and Range Experiment Station. 28 p.
- Arno, S.F.; Scott, J.H.; Hartwell, M.G. 1995a. Age-class structure of old growth ponderosa pine/ Douglas-fir stands and its relationship to fire history. Res. Pap. INT-RP-481. Ogden, UT: USDA Forest Service, Intermountain Research Station. 25 p.
- Arno, S.F.; Harrington, M.G.; Fiedler, C.E.; Carlson, C.E. 1995b. Restoring fire-dependent ponderosa pine forests in western Montana. Restoration and Management Notes. 13(1): 32-36.
- **Arno, S.F.; Harrington, M.G.; Fiedler, C.E.; Carlson, C.E. 1996.** Using silviculture and prescribed fire to reduce fire hazard and improve health in ponderosa pine forests. In: Proceedings of the seventeenth annual forest vegetation management conference; 1996 January 16-18; Redding, CA: 114-118.
- **Arno, S.F.; Smith, H.Y.; Krebs, M.A. 1997.** Old growth ponderosa pine and western larch stand structures: influences of pre-1900 fires and fire exclusion. Res. Pap. INT-RP-495. Ogden, UT: USDA Forest Service, Intermountain Research Station. 20 p.
- **Arno, S.F.; Fiedler, C.E.; Arno, M.K. 2008.** "Giant pines and grassy glades:" the historic ponderosa pine ecosystem, disappearing icon of the American west. Forest History Today. Spring: 12-19.

- **Attiwill, P.M. 1994.** The disturbance of forest ecosystems: the ecological basis for conservative management. Forest Ecology and Management. 63(2-3): 247-300. doi:10.1016/0378-1127(94)90114-7
- **Auclair, A.N.D.; Bedford, J.A. 1994.** Conceptual origins of catastrophic forest mortality in the western United States. Journal of Sustainable Forestry. 2(3-4): 249-265. doi:10.1300/J091v02n03\_02
- **Avalos, C.D.; Alvarado, E. 1998.** Space-time analysis of fire pattern in the Blue Mountains, Oregon. Proceedings; 13th conference on fire and forest meteorology; Lorne, Australia. [Place of publication unknown]: International Association of Wildland Fire: 413-420.
- **Avery, C.C.; Larson, F.R.; Schubert, G.H. 1976.** Fifty-year records of virgin stand development in southwestern ponderosa pine. Gen. Tech. Rep. RM-22. Fort Collins, CO: USDA Rocky Mountain Forest and Range Experiment Station. 71 p.
- **Azuma, D.L.; Hiserote, B.A.; Dunham, P.A. 2005.** The western juniper resource of eastern Oregon. Res. Bull. PNW-RB-249. Portland, OR: USDA Forest Service, Pacific Northwest Research Station. 18 p.
- **Baker, F.S. 1925.** Character of the soil in relation to the reproduction of western yellow pine. Journal of Forestry. 23(7-8): 630-634.
- **Baker, W.L. 1992.** Effects of settlement and fire suppression on landscape structure. Ecology. 73(5): 1879-1887. doi:10.2307/1940039
- **Baker, W.L. 1994.** Restoration of landscape structure altered by fire suppression. Conservation Biology. 8(3): 763-769. doi:10.1046/j.1523-1739.1994.08030763.x
- **Baker, W.L.; Dugan, A.J. 2013.** Fire-history implications of fire scarring. Canadian Journal of Forest Research. 43(10): 951-962. doi:10.1139/cjfr-2013-0176
- **Baker, W.L.; Ehle, D. 2001.** Uncertainty in surface-fire history: the case of ponderosa pine forests in the western United States. Canadian Journal of Forest Research. 31(7): 1205-1226. doi:10.1139/x01-046
- **Baker, F.S.; Korstian, C.F. 1931.** Suitability of brush lands in the Intermountain Region for the growth of natural or planted western yellow pine forests. Tech. Bull. No. 256. Washington, DC: U.S. Depart. of Agriculture. 83 p.
- **Baker, W.L.; Veblen, T.T.; Sherriff, R.L. 2007.** Fire, fuels and restoration of ponderosa pine-Douglas fir forests in the Rocky Mountains, USA. Journal of Biogeography. 34(2): 251-269. doi:10.1111/j.1365-2699.2006.01592.x
- **Bailey, R.G. 1998.** Ecoregions map of North America: explanatory note. Misc. Pub. No. 1548. Washington, DC: USDA Forest Service. 10 p.
- **Bailey, J.D.; Covington, W.W. 2002.** Evaluating ponderosa pine regeneration rates following ecological restoration treatments in northern Arizona, USA. Forest Ecology and Management. 155(1-3): 271-278. doi:10.1016/S0378-1127(01)00564-3
- **Barbour, R.J.; Skog, K.E., eds. 1997.** Role of wood production in ecosystem management. Gen. Tech. Rep. FPL-GTR-100. Madison, WI: USDA Forest Service, Forest Products Lab. 98 p.
- **Barbour, R.J.; Singleton, R.; Maguire, D.A. 2007.** Evaluating forest product potential as part of planning ecological restoration treatments on forested landscapes. Landscape and Urban Planning. 80(3): 237-248. doi:10.1016/j.landurbplan.2006.12.003
- **Barnes, B.V. 1975.** Phenotypic variation of trembling aspen in western North America. Forest Science. 21(3): 319-328.

- **Barrett, J.W. 1963.** Dominant ponderosa pines <u>do</u> respond to thinning. Res. Note PNW-9. Portland, OR: USDA Forest Service, Pacific Northwest Forest and Range Experiment Station. 8 p.
- **Barrett, J.W. 1968.** Response of ponderosa pine pole stands to thinning. Res. Note PNW-77. Portland, OR: USDA Forest Service, Pacific Northwest Forest and Range Experiment Station. 11 p.
- **Barrett, J.W. 1970.** Ponderosa pine saplings respond to control of spacing and understory vegetation. Res. Pap. PNW-106. Portland, OR: USDA Forest Service, Pacific Northwest Forest and Range Experiment Station. 16 p.
- **Barrett, J.W. 1972.** Large-crowned planted ponderosa pine respond well to thinning. Res. Note PNW-179. Portland, OR: USDA Forest Service, Pacific Northwest Forest and Range Experiment Station. 12 p.
- **Barrett, J.W. 1979.** Silviculture of ponderosa pine in the Pacific Northwest: the state of our knowledge. Gen. Tech. Rep. PNW-97. Portland, OR: USDA Forest Service, Pacific Northwest Forest and Range Experiment Station. 106 p.
- Barrett, S.W. 1980. Indians and fire. Western Wildlands. 6(3): 17-21.
- **Barrett, S.W. 1988.** Fire suppression's effects on forest succession within a central Idaho wilderness. Western Journal of Applied Forestry. 3(3): 76-80.
- **Barrett, S.W.; Arno, S.F. 1982.** Indian fires as an ecological influence in the northern Rockies. Journal of Forestry. 80(10): 647-651.
- Barrett, S.W.; Arno, S.F.; Menakis, J.P. 1997. Fire episodes in the inland northwest (1540-1940) based on fire history data. Gen. Tech. Rep. INT-GTR-370. Ogden, UT: USDA Forest Service, Intermountain Research Station. 17 p.
- Bartos, D.L.; Campbell, R.B., Jr. 1998. Water depletion and other ecosystem values forfeited when conifer forests displace aspen communities. In: Potts, D.F., ed. Proceedings of the AWRA specialty conference, rangeland management and water resources. TPS-98-1. Herndon, VA: American Water Resources Association: 427-434.
- **Bartuszevige, A.M.; Kennedy, P.L. 2009.** Synthesis of knowledge on the effects of fire and thinning treatments on understory vegetation in U.S. dry forests. Special Report 1095. Corvallis, OR: Oregon State University, Extension and Experiment Station Communications. 132 p.
- **Baskerville, G.L. 1975.** Spruce budworm: super silviculturist. Forestry Chronicle. 51(4): 138-140. doi:10.5558/tfc51138-4
- Bataineh, A.L.; Oswald, B.P.; Bataineh, M.M.; Williams, H.M.; Coble, D.W. 2006. Changes in understory vegetation of a ponderosa pine forest in northern Arizona 30 years after a wild-fire. Forest Ecology and Management. 235(1-3): 283-294. doi:10.1016/j.foreco.2006.09.003
- **Bate, L.J.; Wisdom, M.J.; Wales, B.C. 2007.** Snag densities in relation to human access and associated management factors in forests of northeastern Oregon, USA. Landscape and Urban Planning. 80(3): 278-291. doi:10.1016/j.landurbplan.2006.10.008
- Battles, J.J.; Shlisky, A.J.; Barrett, R.H.; Heald, R.C.; Allen-Diaz, B.H. 2001. The effects of forest management on plant species diversity in a Sierran conifer forest. Forest Ecology and Management. 146(1-3): 211-222. doi:10.1016/S0378-1127(00)00463-1
- **Bauhus, J.; Puettmann, K.; Messier, C. 2009.** Silviculture for old-growth attributes. Forest Ecology and Management. 258(4): 525-537. doi:10.1016/j.foreco.2009.01.053
- **Baydack, R.K.; Campa, H.; Haufler, J.B., eds. 1999.** Practical approaches to the conservation of biological diversity. Washington, DC: Island Press. 313 p. isbn:1-55963-544-4

- **Beatty, J.S.; Mathiasen, R.L. 2003.** Dwarf mistletoes of ponderosa pine. Forest Insect & Disease Leaflet 40; R6-NR-FID-PR-01. [Place of publication unknown]: USDA Forest Service. 8 p.
- **Beatty, J.S.; Filip, G.M.; Mathiasen, R.L. [1997].** Larch dwarf mistletoe. Forest Insect & Disease Leaflet 169; R6-FID-PR-009-97. [Place of publication unknown]: USDA Forest Service. 7 p.
- **Beckham, S.D. 1991.** The Grande Ronde Valley and Blue Mountains: impressions and experiences of travelers and emigrants, the Oregon Trail, 1812-1880. Rep. No. 2. Lake Oswego, OR: Beckham and Associates. 103 p.
- **Belsky, A.J.; Blumenthal, D.M. 1997.** Effects of livestock grazing on stand dynamics and soils in upland forests of the interior west. Conservation Biology. 11(2): 315-327. doi:10.1046/j.1523-1739.1997.95405.x
- **Bennett, R.S. 2000.** Extremists are destroying our national forests. 21<sup>st</sup> Century Science and Technology. 13(3): 66-68, 70.
- **Bennetts, R.E.; White, G.C.; Hawksworth, F.G.; Severs, S.E. 1996.** The influence of dwarf mistletoe on bird communities in Colorado ponderosa pine forests. Ecological Applications. 6(3): 899-909. doi:10.2307/2269493
- **Berndt, H.W.; Gibbons, R.D. 1958.** Root distribution of some native trees and understory plants growing on three sites within ponderosa pine watersheds in Colorado. Station Pap. No. 37. Fort Collins, CO: USDA Forest Service, Rocky Mountain Forest and Range Experiment Station. 14 p.
- Beschta, R.L.; Rhodes, J.J.; Kauffman, J.B.; Gresswell, R.E.; Minshall, G.W.; Karr, J.R.; Perry, D.A.; Hauer, F.R.; Frissell, C.A. 2004. Postfire management on forested public lands of the western United States. Conservation Biology. 18(4): 957-967. doi:10.1111/j.1523-1739.2004.00495.x
- **Betts, B.J. 1998.** Roosts used by maternity colonies of silver-haired bats in northeastern Oregon. Journal of Mammalogy. 79(2): 643-650.
- **Bigelow, S.W.; North, M.P.; Salk, C.F. 2011.** Using light to predict fuels-reduction and group-selection effects on succession in Sierran mixed-conifer forest. Canadian Journal of Forest Research. 41(10): 2051-2063. doi:10.1139/x11-120
- **Biswell, H.H. 1973.** Fire ecology in ponderosa pine-grassland. Proceedings of the 12<sup>th</sup> annual Tall Timbers fire ecology conference. Tallahassee, FL: Tall Timbers Research Station: 69-96.
- **Blanchette, R.A.; Shaw, C.G. 1978.** Management of forest residues for rapid decay. Canadian Journal of Botany. 56(22): 2904-2909. doi:10.1139/b78-348
- **Boerker, R.H. 1912.** Light burning versus forest management in northern California. Journal of Forestry. 10(2): 184-194.
- **Boerker, R.H.D. 1920.** Our national forests, a short popular account of the work of the United States Forest Service on the national forests. New York: Macmillan Company. 238 p.
- **Boerner, R.E.J.; Huang, J.; Hart, S.C. 2009.** Impacts of fire and fire surrogate treatments on forest soil properties: a meta-analytical approach. Ecological Applications 19(2): 338-358. doi:10.1890/07-1767.1
- **Bolsinger, C.L.; Berger, J.M. 1975.** The timber resources of the Blue Mountain area, Oregon. Resource Bulletin PNW-57. Portland, OR: USDA Forest Service, Pacific Northwest Forest and Range Experiment Station. 62 p.
- **Bond, W.J.; Keeley, J.E. 2005.** Fire as a global 'herbivore': the ecology and evolution of flammable ecosystems. Trends in Ecology and Evolution. 20(7): 387-394.

- doi:10.1016/j.tree.2005.04.025
- **Bond, W.J.; Midgley, J.J. 1995.** Kill thy neighbor: an individualistic argument for the evolution of flammability. Oikos. 73(1): 79-85. doi:10.2307/3545728
- **Bond, W.J.; Woodward, F.I.; Midgley, G.F. 2005.** The global distribution of ecosystems in a world without fire. New Phytologist. 165(2): 525-538. doi:10.1111/j.1469-8137.2004.01252.x
- **Bonnet, V.H.; Schoettle, A.W.; Shepperd, W.D. 2005.** Postfire environmental conditions influence the spatial pattern of regeneration for *Pinus ponderosa*. Canadian Journal of Forest Research. 35(1): 37-47. doi:10.1139/x04-157
- **Bonnicksen, T.M. 2000a.** America's ancient forests: from the ice age to the age of discovery. New York: John Wiley & Sons. 594 p. isbn:0-471-13622-0
- **Bonnicksen, T.M. 2000b.** Our forests need 'active management.' 21<sup>st</sup> Century Science and Technology. 13(3): 68-69.
- **Borman, M.M. 2005.** Forest stand dynamics and livestock grazing in historical context. Conservation Biology. 19(5): 1658-1662. doi:10.1111/j.1523-1739.2005.00115.x
- **Bormann, F.H.; Likens, G.E. 1979.** Pattern and process in a forested ecosystem: disturbance, development, and the steady state based on the Hubbard Brook ecosystem study. New York: Springer-Verlag. 253 p. isbn:0-38-790321-6
- **Bosch, J.M.; Hewlett, J.D. 1982.** A review of catchment experiments to determine the effect of vegetation changes on water yield and evapotranspiration. Journal of Hydrology. 55(1-4): 3-23. doi:10.1016/0022-1694(82)90117-2
- **Botkin, D.B. 1990.** Discordant harmonies: a new ecology for the twenty-first century. New York: Oxford University Press. 241 p. isbn:0-19-507469-6
- **Botkin, D.B. 1995.** Our natural history: the lessons of Lewis and Clark. New York: G.P. Putnam's Sons. 300 p. isbn:0-399-14048-4
- Bowman, D.M.J.S.; Balch, J.K.; Artaxo, P.; Bond, W.J.; Carlson, J.M.; Cochrane, M.A.; D'Antonio, C.M.; DeFries, R.S.; Doyle, J.C.; Harrison, S.P.; Johnston, F.H.; Keeley, J.E.; Krawchuk, M.A.; Kull, C.A.; Marston, J.B.; Moritz, M.A.; Prentice, I.C.; Roos, C.I.; Scott, A.C.; Swetnam, T.W.; van der Werf, G.R.; Pyne, S.J. 2009. Fire in the Earth system. Science. 324(5926): 481-484. doi:10.1126/science.1163886
- **Boyd, R. 1999.** Indians, fire, and the land in the Pacific Northwest. Corvallis, OR: Oregon State University Press. 313 p. isbn:0-87071-459-7
- **Boyle, S.I.; Hart, S.C.; Kaye, J.P.; Waldrop, M.P. 2005.** Restoration and canopy type influence soil microflora in a ponderosa pine forest. Soil Science Society of America Journal. 69(5): 1627-1638. doi:10.2136/sssaj2005.0029
- **Bright, G.A. 1912.** A study of the growth of yellow pine in Oregon. Unpublished typescript report obtained from the National Archives, College Park, Maryland; record group 95. 106 p. On file with: USDA Forest Service, Umatilla National Forest, Supervisor's Office, Pendleton, OR.
- **Bright, G.A. 1914.** The relation of crown space to the volume of present and future stands of western yellow pine. Forestry Quarterly [Journal of Forestry]. 12(3): 330-340.
- **Bright, G.A.; Powell, David C. (ed.). 2008.** An extensive reconnaissance of the Wenaha National Forest in 1913. Tech. Pub. F14-SO-06-08. Pendleton, OR: USDA Forest Service, Pacific Northwest Region, Umatilla National Forest. 65 p.
- Brock, G.; Brock, L. 1993. Snapshot in time: repeat photography on the Boise National Forest,

- 1870-1992. Boise, ID: USDA Forest Service, Intermountain Region, Boise National Forest. 239 p.
- Brockley, R.P.; Trowbridge, R.L.; Ballard, T.M.; Macadam, A.M. 1992. Nutrient management in interior forest types. In: Chappell, H.N.; Weetman, G.F.; Miller, R.E., eds. Forest fertilization: sustaining and improving nutrition and growth of western forests. Contribution No. 73. Seattle, WA: University of Washington, College of Forest Resources: 43-64.
- **Brown, R. 2002.** Thinning, fire and forest restoration: a science-based approach for national forests in the interior northwest. Washington, DC: Defenders of Wildlife. 40 p.
- **Brown, R. 2008.** The implications of climate change for conservation, restoration, and management of national forest lands. [Eugene, OR]: University of Oregon. 32 p.
- **Brown, J.K.; Smith, J.K., eds. 2000.** Wildland fire in ecosystems: effects of fire on flora. Gen. Tech. Rep. RMRS-GTR-42-volume 2. Ogden, UT: USDA Forest Service, Rocky Mountain Research Station. 257 p.
- **Brown, J.K.; Arno, S.F.; Barrett, S.W.; Menakis, J.P. 1994.** Comparing the prescribed natural fire program with presettlement fires in the Selway-Bitterroot Wilderness. International Journal of Wildland Fire. 4(3): 157-168. doi:10.1071/WF9940157
- **Brown, P.M.; Kaufmann, M.R.; Shepperd, W.D. 1999.** Long-term, landscape patterns of past fire events in a montane ponderosa pine forest of central Colorado. Landscape Ecology. 14(6): 513-532. doi:10.1023/A:1008137005355
- **Brown, J.K.; Reinhardt, E.D.; Kramer, K.A. 2003.** Coarse woody debris: managing benefits and fire hazard in the recovering forest. Gen. Tech. Rep. RMRS-GTR-105. Ogden, UT: USDA Forest Service, Rocky Mountain Research Station. 16 p.
- **Brown, R.T.; Agee, J.K.; Franklin, J.F. 2004.** Forest restoration and fire: principles in the context of place. Conservation Biology. 18(4): 903-912. doi:10.1111/j.1523-1739.2004.521\_1.x
- **Buchanan, J.B.; Rogers, R.E.; Pierce, D.J.; Jacobson, J.E. 2003.** Nest-site habitat use by white-headed woodpeckers in the eastern Cascade Mountains, Washington. Northwestern Naturalist. 84(3): 119-128. doi:10.2307/3536537
- **Bull, E.L.; Parks, C.G.; Torgersen, T.R. 1997.** Trees and logs important to wildlife in the interior Columbia River basin. Gen. Tech. Rep. PNW-GTR-391. Portland, OR: USDA Forest Service, Pacific Northwest Research Station. 55 p.
- **Bunnell, F.L.; Kremsater, L.L. 1990.** Sustaining wildlife in managed forests. Northwest Environmental Journal. 6(2): 243-269.
- **Bureau of the Census. 1895.** Report on the statistics of agriculture in the United States at the eleventh census: 1890. Washington, DC: U.S. Depart. of the Interior, Census Office.
- **Bureau of the Census. 1902.** Twelfth census of the United States, taken in the year 1900; agriculture; part I: farms, live stock, and animal products. Volume V. Washington, DC: U.S. Depart. of the Interior, Census Office.
- **Bureau of the Census. 1913.** Thirteenth census of the United States, taken in the year 1910; volume VII; agriculture, 1909 and 1910. Washington, DC: U.S. Depart. of Commerce, Bureau of the Census.
- **Bureau of the Census. 1922.** Fourteenth census of the United States taken in the year 1920; volume VI, part 3, agriculture. Washington, DC: U.S. Depart. of Commerce, Bureau of the Census.
- Bureau of the Census. 1927. United States census of agriculture; the western states. Part III.

- Washington, DC: U.S. Depart. of Commerce, Bureau of the Census.
- **Bureau of the Census. 1932.** Fifteenth census of the United States; agriculture; the western states. Volume I, Part 32. Washington, DC: U.S. Depart. of Commerce, Bureau of the Census.
- **Bureau of the Census. 1942.** Sixteenth census of the United States; agriculture; first and second series states reports; statistics for counties. Volume I, Part 6. Washington, DC: U.S. Depart. of Commerce, Bureau of the Census.
- **Bureau of the Census. 1946.** United States census of agriculture; Washington and Oregon; statistics for counties. Volume I, Part 32. Washington, DC: U.S. Depart. of Commerce, Bureau of the Census.
- **Bureau of the Census. 1952.** 1950 United States census of agriculture; Washington and Oregon; counties and state economic areas. Volume 1, Part 32. Washington, DC: U.S. Depart. of Commerce, Bureau of the Census.
- **Bureau of the Census. 1956.** United States census of agriculture: 1954; counties and state economic areas; Washington and Oregon. Volume 1, Part 32. Washington, DC: U.S. Depart. of Commerce, Bureau of the Census.
- **Bureau of the Census. 1961.** U.S. census of agriculture: 1959; counties; Washington and Oregon. Volume 1, Part 46 and Part 47. Washington, DC: U.S. Depart. of Commerce, Bureau of the Census.
- **Burkhardt, J.W.; Tisdale, E.W. 1976.** Causes of juniper invasion in southwestern Idaho. Ecology. 57(3): 472-484. doi:10.2307/1936432
- **Burns, R.M.; Honkala, B.H. 1990a.** Silvics of North America; Volume 1, conifers. Agricul. Handb. 654. Washington, DC: USDA Forest Service. 675 p.
- **Burns, R.M.; Honkala, B.H. 1990b.** Silvics of North America; Volume 2, hardwoods. Agricul. Handb. 654. Washington, DC: USDA Forest Service. 877 p.
- **Busse, M. 2010.** Site quality changes in response to slash retention and prescribed fire in thinned ponderosa pine forests. In: Jain, T.B.; Graham, R.T.; Sandquist, J., tech. eds. Integrated management of carbon sequestration and biomass utilization opportunities in a changing climate: proceedings of the 2009 National Silviculture Workshop. Fort Collins, CO: USDA Forest Service, Rocky Mountain Research Station: 239-250.
- **Busse, M.D.; Cochran, P.H.; Barrett, J.W. 1996.** Changes in ponderosa pine site productivity following removal of understory vegetation. Soil Science Society of America Journal. 60(6): 1614-1621. doi:10.2136/sssaj1996.03615995006000060004x
- **Busse, M.D.; Simon, S.A.; Riegel, G.M. 2000.** Tree-growth and understory responses to low-severity prescribed burning in thinned *Pinus ponderosa* forests of central Oregon. Forest Science. 46(2): 258-268.
- Busse, M.D.; Cochran, P.H.; Hopkins, W.E.; Johnson, W.H.; Riegel, G.M.; Fiddler, G.O.; Ratcliff, A.W.; Shestak, C.J. 2009. Developing resilient ponderosa pine forests with mechanical thinning and prescribed fire in central Oregon's pumice region. Canadian Journal of Forest Research. 39(6): 1171-1185. doi:10.1139/X09-044
- Callaway, R.M.; DeLucia, E.H.; Moore, D.; Nowak, R.; Schlesinger, W.H. 1996. Competition and facilitation: contrasting effects of *Artemisia tridentata* on desert vs. montane pines. Ecology. 77(7): 2130-2141. doi:10.2307/2265707
- **Camp, A.; Oliver, C.; Hessburg, P.; Everett, R. 1997.** Predicting late-successional fire refugia predating European settlement in the Wenatchee Mountains. Forest Ecology and Management.

- 95(1): 63-77. doi:10.1016/S0378-1127(97)00006-6
- Campbell, J.; Alberti, G.; Martin, J.; Law, B.E. 2009. Carbon dynamics of a ponderosa pine plantation following a thinning treatment in the northern Sierra Nevada. Forest Ecology and Management. 257(2): 453-463. doi:10.1016/j.foreco.2008.09.021
- **Caraher, D.L. 1978.** The spread of western juniper in central Oregon. In: Martin, R.E.; Dealy, J.E.; Caraher, D.L., eds. Proceedings of the western juniper ecology and management workshop. Gen. Tech. Rep. PNW-74. Portland, OR: USDA Forest Service, Pacific Northwest Forest and Range Experiment Station: 3-7.
- Caraher, D.L.; Henshaw, J.; Hall, F.; Knapp, W.H.; McCammon, B.P.; Nesbitt, J.; Pedersen, R.J.; Regenovitch, I.; Tietz, C. 1992. Restoring ecosystems in the Blue Mountains: a report to the Regional Forester and the Forest Supervisors of the Blue Mountain forests. Portland, OR: USDA Forest Service, Pacific Northwest Region. 14 p.
- **Carle, D. 2002.** Burning questions: America's fight with nature's fire. Westport, CT: Praeger Publishers. 298 p. isbn:0-275-97371-9
- Carlson, C.E.; Lotan, J.E. 1988. Using stand culture techniques against defoliating insects. In: Schmidt, W.C., comp. Proceedings–future forests of the mountain west: a stand culture symposium. Gen. Tech. Rep. INT-243. Ogden, UT: USDA Forest Service, Intermountain Research Station: 275-277.
- **Carlson, C.E.; Wulf, N.W. 1989.** Silvicultural strategies to reduce stand and forest susceptibility to the western spruce budworm. Agric. Hand. 676. Washington, DC: USDA Forest Service, Cooperative State Research Service. 31 p.
- Carr, C.A.; Krueger, W.C. 2011. Understory vegetation and ponderosa pine abundance in eastern Oregon. Rangeland Ecology and Management. 64(5): 533-542. doi:10.2111/REM-D-09-00005.1
- Carr, C.A.; Krueger, W.C. 2012. The role of the seed bank in recovery of understory species in an eastern Oregon ponderosa pine forest. Northwest Science. 86(3): 168-178. doi:10.3955/046.086.0302
- Case, R.L.; Kauffman, J.B. 1997. Wild ungulate influences on the recovery of willows, black cottonwood and thin-leaf alder following cessation of cattle grazing in northeastern Oregon. Northwest Science. 71(2): 115-126.
- Casey, D.; Altman, B.; Stringer, D.; Thomas, C. [Date unknown]. Land manager's guide to cavity-nesting bird habitat and populations in ponderosa pine forests of the Pacific Northwest. [Place of publication unknown]: American Bird Conservancy. 32 p.
- Casey, D.; Altman, B.; Stringer, D. [Date unknown]. Snags, bark beetles, and cavity-nesting birds: conservation and management in ponderosa pine forests of the Pacific Northwest. [Place of publication unknown]: American Bird Conservancy. 16 p.
- Chapin, F.S. III; Torn, M.S.; Tateno, M. 1996. Principles of ecosystem sustainability. American Naturalist. 148(6): 1016-1037. doi:10.2307/2463560
- Chiono, L.A.; O'Hara, K.L.; De Lasaux, M.J.; Nader, G.A.; Stephens, S.L. 2012. Development of vegetation and surface fuels following fire hazard reduction treatment. Forests. 3(3): 700-722. doi:10.3390/f3030700
- Chmura, D.J.; Anderson, P.D.; Howe, G.T.; Harrington, C.A.; Halofsky, J.E.; Peterson, D.L.; Shaw, D.C.; St.Clair, B.J. 2011. Forest responses to climate change in the northwestern United States: ecophysiological foundations for adaptive management. Forest Ecology and Management. 261(7): 1121-1142. doi:10.1016/j.foreco.2010.12.040

- **Chojnacky, D.C.; Bentz, B.J.; Logan, J.A. 2000.** Mountain pine beetle attack in ponderosa pine: comparing methods for rating susceptibility. Res. Pap. RMRS-RP-26. Ogden, UT: USDA Forest Service, Rocky Mountain Research Station. 10 p.
- Christensen, N.L.; Bartuska, A.M.; Brown, J.H.; Carpenter, S.; D'Antonio, C.; Francis, R.; Franklin, J.F.; MacMahon, J.A.; Noss, R.F.; Parsons, D.J.; Peterson, C.H.; Turner, M.G.; Woodmansee, R.G. 1996. The report of the Ecological Society of America committee on the scientific basis for ecosystem management. Ecological Applications. 6(3): 665-691. doi:10.2307/2269460
- Christiansen, E.; Waring, R.H.; Berryman, A.A. 1987. Resistance of conifers to bark beetle attack: searching for general relationships. Forest Ecology and Management. 22(1-2): 89-106. doi:10.1016/0378-1127(87)90098-3
- Chung, W.; Jones, G.; Krueger, K.; Bramel, J.; Contreras, M. 2013. Optimising fuel treatments over time and space. International Journal of Wildland Fire. 22(8): 1118-1133. doi:10.1071/WF12138
- Churchill, D.J.; Larson, A.J.; Dahlgreen, M.C.; Franklin, J.F.; Hessburg, P.F.; Lutz, J.A. 2013a. Restoring forest resilience: From reference spatial patterns to silvicultural prescriptions and monitoring. Forest Ecology and Management. 291: 442-457. doi:10.1016/j.foreco.2012.11.007
- Churchill, D.J.; Larson, A.J.; Jeronimo, S.; Dalhgreen, M.C.; Franklin, J.F. 2013b. The ICO approach to quantifying and restoring forest spatial pattern: implementation guide (version 2.0). Vashon, WA: Stewardship Forestry. 39 p.
- **Clark, J.S. 1991.** Disturbance and tree life history on the shifting mosaic landscape. Ecology. 72(3): 1102-1118. doi:10.2307/1940609
- **Clark, L.R.; Sampson, R.N. 1995.** Forest ecosystem health in the inland west: a science and policy reader. Washington, DC: American Forests, Forest Policy Center. 37 p.
- Clark, R.N.; Meidinger, E.E.; Miller, G.; Rayner, J.; Layseca, M.; Monreal, S.; Fernandez, J.; Shannon, M.A. 1998. Integrating science and policy in natural resource management: lessons and opportunities from North America. Gen. Tech. Rep. PNW-GTR-441. Portland, OR: USDA Forest Service, Pacific Northwest Research Station. 22 p.
- Clarke, S.E.; Bryce, S.A., eds. 1997. Hierarchical subdivisions of the Columbia Plateau and Blue Mountain ecoregions, Oregon and Washington. Gen. Tech. Rep. PNW-GTR-395. Portland, OR: USDA Forest Service, Pacific Northwest Research Station. 114 p.
- **Clausnitzer, R.R. 1993.** The grand fir series of northeastern Oregon and southeastern Washington: successional stages and management guide. Tech. Pub. R6-ECO-TP-050-93. USDA Forest Service, Pacific Northwest Region, Wallowa-Whitman National Forest. 193 p.
- Cleland, D.T.; Avers, P.E.; McNab, W.H.; Jensen, M.E.; Bailey, R.G.; King, T.; Russell, W.E. 1997. National hierarchical framework of ecological units. In: Boyce, M.S.; Haney, A., eds. Ecosystem management: applications for sustainable forest and wildlife resources. New Haven, CT: Yale University Press: 181-200.
- **Cliff, E.P. 1939.** Relationship between elk and mule deer in the Blue Mountains of Oregon. Transactions of the North American Wildlife Conference. 4: 560-569.
- **Climate Central. 2012.** The age of western wildfires. Princeton, NJ: Climate Central (www.climatecentral.org). 18 p.
- **Coates, K.D.; Burton, P.J. 1997.** A gap-based approach for development of silvicultural systems to address ecosystem management objectives. Forest Ecology and Management. 99(3): 337-

- 354. doi:10.1016/S0378-1127(97)00113-8
- **Cobb, D.F.; O'Hara, K.L.; Oliver, C.D. 1993.** Effects of variations in stand structure on development of mixed-species stands in eastern Washington. Canadian Journal of Forest Research. 23(3): 545-552. doi:10.1139/x93-072
- **Cochran, P.H. 1992.** Stocking levels and underlying assumptions for uneven-aged ponderosa pine stands. Res. Note PNW-RN-509. Portland, OR: USDA Forest Service, Pacific Northwest Research Station. 10 p.
- **Cochran, P.H. 1998.** Examples of mortality and reduced annual increment of white fir induced by drought, insects, and disease at different stand densities. Res. Note PNW-RN-525. Portland, OR: USDA Forest Service, Pacific Northwest Research Station. 19 p.
- **Cochran, P.H.; Barrett, J.W. 1993.** Long-term response of planted ponderosa pine to thinning in Oregon's Blue Mountains. Western Journal of Applied Forestry. 8(4): 126-132.
- **Cochran, P.H.; Barrett, J.W. 1995.** Growth and mortality of ponderosa pine poles thinned to various densities in the Blue Mountains of Oregon. Res. Pap. PNW-RP-483. Portland, OR: U.S. Department of Agriculture, Forest Service, Pacific Northwest Research Station. 27 p.
- **Cochran, P.H.; Barrett, J.W. 1998.** Thirty-five-year growth of thinned and unthinned ponderosa pine in the Methow Valley of northern Washington. Res. Pap. PNW-RP-502. Portland, OR: USDA Forest Service, Pacific Northwest Research Station. 24 p.
- **Cochran, P.H.; Barrett, J.W. 1999a.** Growth of ponderosa pine thinned to different stocking levels in central Oregon: 30-year results. Res. Pap. PNW-RP-508. Portland, OR: USDA Forest Service, Pacific Northwest Research Station. 27 p.
- **Cochran, P.H.; Barrett, J.W. 1999b.** Thirty-five-year growth of ponderosa pine saplings in response to thinning and understory removal. Res. Pap. PNW-RP-512. Portland, OR: U.S. Department of Agriculture, Forest Service, Pacific Northwest Research Station. 28 p.
- Cochran, P.H.; Hopkins, W.E. 1991. Does fire exclusion increase productivity of ponderosa pine? In: Harvey, A.E.; Neuenschwander, L.F., comps. Proceedings—management and productivity of western-montane forest soils. Gen. Tech. Rep. INT-280. Ogden, UT: USDA Forest Service, Intermountain Research Station: 224-228.
- Cochran, P.H.; Geist, J.M.; Clemens, D.L.; Clausnitzer, R.R.; Powell, D.C. 1994. Suggested stocking levels for forest stands in northeastern Oregon and southeastern Washington. Research Note PNW-RN-513. Portland, OR: USDA Forest Service, Pacific Northwest Research Station. 21 p.
- **Collins, B.M.; Stephens, S.L.; Moghaddas, J.J.; Battles, J. 2010.** Challenges and approaches in planning fuel treatments across fire-excluded forested landscapes. Journal of Forestry. 108(1): 24-31.
- **Collins, B.M.; Everett, R.G.; Stephens, S.L. 2011.** Impacts of fire exclusion and recent managed fire on forest structure in old growth Sierra Nevada mixed-conifer forests. Ecosphere. 2(4): art51 (13 p). doi:10.1890/ES11-00026.1
- Coman, W.E. 1911. Did the Indian protect the forest? Pacific Monthly. 26(3): 300-306.
- **Cook, S.F. 1955.** The epidemic of 1830-1833 in California and Oregon. University of California Publications in American Archaeology and Ethnology. 43(3): 303-326.
- **Cooper, C.F. 1960.** Changes in vegetation, structure, and growth of southwestern pine forests since white settlement. Ecological Monographs. 30(2): 129-164. doi:10.2307/1948549
- Cooper, C.F. 1961a. Pattern in ponderosa pine forests. Ecology. 42(3): 493-499.

- doi:10.2307/1932235
- **Cooper, C.F. 1961b.** The ecology of fire. Scientific American. 204(4): 150-158. doi:10.1038/scientificamerican0461-150
- **Coville, F.V. 1898.** Forest growth and sheep grazing in the Cascade Mountains of Oregon. Bulletin No. 15. Washington, DC: USDA Division of Forestry. 54 p.
- **Covington, W.W. 2000.** Helping western forests heal. Nature. 408(6809): 135-136. doi:10.1038/35041641
- **Covington, W.W. 2003.** Restoring ecosystem health in frequent-fire forests of the American West. Ecological Restoration. 21(1): 7-11.
- **Covington, W.W.; Moore, M.M. 1994a.** Postsettlement changes in natural fire regimes and forest structure: ecological restoration of old-growth ponderosa pine forests. Journal of Sustainable Forestry. 2(1-2): 153-181. doi:10.1300/J091v02n01\_07
- **Covington, W.W.; Moore, M.M. 1994b.** Southwestern ponderosa forest structure: changes since Euro-American settlement. Journal of Forestry. 92(1): 39-47.
- Covington, W.W.; Everett, R.L.; Steele, R.; Irwin, L.L.; Daer, T.A.; Auclair, A.N.D. 1994. Historical and anticipated changes in forest ecosystems of the inland west of the United States. Journal of Sustainable Forestry. 2(1/2): 13-63. doi:10.1300/J091v02n01\_02
- Cowlin, R.W.; Briegleb, P.A.; Moravets, F.L. 1942. Forest resources of the ponderosa pine region of Washington and Oregon. Misc. Pub. No. 490. Washington, DC: USDA Forest Service, Pacific Northwest Forest and Range Experiment Station. 99 p (and maps).
- Cox, W.T. 1928. When forest fires began. American Forests. 34(8): 477-479.
- Crane, M.F.; Fischer, W.C. 1986. Fire ecology of the forest habitat types of central Idaho. Gen. Tech. Rep. INT-218. Ogden, UT: USDA Forest Service, Intermountain Research Station. 86 p.
- Crist, M.R.; DeLuca, T.H.; Wilmer, B.; Aplet, G.H. 2009. Restoration of low-elevation dry forests of the northern Rocky Mountains: a holistic approach. Washington, DC: The Wilderness Society. 39 p.
- **Cronon, W., ed. 1996.** Uncommon ground: rethinking the human place in nature. New York: W.W. Norton & Company. 561 p. isbn:0-393-31511-8
- Crowe, E.A.; Clausnitzer, R.R. 1997. Mid-montane wetland plant associations of the Malheur, Umatilla and Wallowa-Whitman National Forests. Tech. Pap. R6-NR-ECOL-TP-22-97. Baker City, OR: USDA Forest Service, Pacific Northwest Region, Wallowa-Whitman National Forest. 299 p.
- Cumming, G.S.; Olsson, P.; Chapin, F.S., III; Holling, C.S. 2013. Resilience, experimentation, and scale mismatches in social-ecological landscapes. Landscape Ecology. 28(6): 1139-1150. doi:10.1007/s10980-012-9725-4
- **Curtis, J.D. 1964.** Roots of a ponderosa pine. Res. Pap. INT-9. Ogden, UT: USDA Forest Service, Intermountain Forest and Range Experiment Station. 10 p.
- **Daigle, P. 1996.** Fire in the dry interior forests of British Columbia. Extension Note 08. Victoria, BC: British Columbia Ministry of Forests, Research Branch. 5 p.
- **Dalton, M.M.; Mote, P.W.; Snover, A.K. 2013.** Climate change in the Northwest: Implications for our landscapes, waters, and communities. Washington, DC: Island Press. 230 p.
- **Daniel, T.W.; Schmidt, J. 1972.** Lethal and nonlethal effects of the organic horizons of forested soils on the germination of seeds from several associated conifer species of the Rocky Mountains. Canadian Journal of Forest Research. 2(3): 179-184. doi:10.1139/x72-031

- **Daniel, T.W.; Helms, J.A.; Baker, F.S. 1979.** Principles of silviculture. 2<sup>nd</sup> edition. New York: McGraw-Hill. 500 p. isbn:0-07-015297-7
- **Danielson, J.; Sampson, N., chair. 1995.** Forest health and fire danger in inland western forests; proceedings of the conference. Spokane, WA. Unnumbered Rep. [Place of publication unknown]: Boise Cascade Corporation. 236 p.
- **Darlington, H.T. 1915.** A study of grazing conditions in the Wenaha National Forest. Bull. No. 122. Pullman, WA: State College of Washington, Agricultural Experiment Station. 18 p.
- **Daubenmire, R. 1960.** A seven-year study of cone production as related to xylem layers and temperature in *Pinus ponderosa*. American Midland Naturalist. 64(1): 187-193. doi:10.2307/2422901
- **Daubenmire, R. 1961.** Vegetative indicators of rate of height growth in ponderosa pine. Forest Science. 7(1): 24-34.
- **Davis, B.H.; Miller, C.; Parks, S.A. 2010a.** Retrospective fire modeling: quantifying the impacts of fire suppression. Gen. Tech. Rep. RMRS-GTR-236WWW. Fort Collins, CO: USDA Forest Service, Rocky Mountain Research Station. 40 p.
- **Davis, E.J.; Moseley, C.; Nielsen-Pincus, M., eds. 2010b.** The state of the dry forest zone and its communities. Eugene, OR: University of Oregon, Institute for a Sustainable Environment, Ecosystem Workforce Program. 94 p.
- **Davis, R.S.; Hood, S.; Bentz, B.J. 2012.** Fire-injured ponderosa pine provide a pulsed resource for bark beetles. Canadian Journal of Forest Research. 42(12): 2022-2036. doi:10.1139/x2012-147
- **DeBell, D.S.; Ralston, C.W. 1970.** Release of nitrogen by burning light forest fuels. Soil Science Society of America Proceedings. 34(6): 936-938. doi:10.2136/sssaj1970.03615995003400060033x
- **DeGraaf, R.M.; Healy, W.M. 1993.** The myth of nature's constancy preservation, protection and ecosystem management. In: Transactions of the 58<sup>th</sup> North American wildlife and natural resources conference. Washington, DC: Wildlife Management Institute: 17-28.
- **del Moral, R. 1972.** Diversity patterns in forest vegetation of the Wenatchee Mountains, Washington. Bulletin of the Torrey Botanical Club. 99(2): 57-64. doi:10.2307/2484199
- **Dello, K.; Mote, P., eds. 2010.** Oregon climate assessment report. Corvallis, OR: Oregon State University, College of Oceanic and Atmospheric Sciences. 417 p.
- **DeLong, S.C.; Tanner, D. 1996.** Managing the pattern of forest harvest: lessons from wildfire. Biodiversity and Conservation. 5(10): 1191-1205. doi:10.1007/BF00051571
- **DeLuca, T.H.; Zouhar, K.L. 2000.** Effects of selection harvest and prescribed fire on the soil nitrogen status of ponderosa pine forests. Forest Ecology and Management. 138(1-3): 263-271. doi:10.1016/S0378-1127(00)00401-1
- **DeLuca, T.H.; MacKenzie, M.D.; Gundale, M.J.; Holben, W.E. 2006.** Wildfire-produced charcoal directly influences nitrogen cycling in ponderosa pine forests. Soil Science Society of America Journal. 70(2): 448-453. doi:10.2136/sssaj2005.0096
- **DeMars, C.J., Jr.; Roettgering, B.H. 1982.** Western pine beetle. Forest Insect & Disease Leaflet 1. [Place of publication unknown]: USDA Forest Service. 8 p.
- **Denevan, W.M. 1992.** The pristine myth: the landscape of the Americas in 1492. Annals of the Association of American Geographers. 82(3): 369-385. doi:10.1111/j.1467-8306.1992.tb01965.x

- **Dezellem, D. 1983.** White paper on managing existing understories and its effect on program harvest level for the Malheur National Forest. John Day, OR: USDA Forest Service, Malheur National Forest. 9 p.
- **Diaz-Avalos, C.; Peterson, D.L.; Alvarado, E.; Ferguson, S.A.; Besag, J.E. 2001.** Space-time modelling of lightning-caused ignitions in the Blue Mountains, Oregon. Canadian Journal of Forest Research. 31(9): 1579-1593. doi:10.1139/x01-089
- **Dickman, A. 1978.** Reduced fire frequency changes species composition of a ponderosa pine stand. Journal of Forestry. 76(1): 24-25.
- **Didion, M.; Kupferschmid, A.D.; Bugmann, H. 2009.** Long-term effects of ungulate browsing on forest composition and structure. Forest Ecology and Management. 258(Supplement): S44-S55. doi:10.1016/j.foreco.2009.06.006
- **Diggins, C.; Fulé, P.Z.; Kaye, J.P.; Covington, W.W. 2010.** Future climate affects management strategies for maintaining forest restoration treatments. International Journal of Wildland Fire. 19(7): 903-913. doi:10.1071/WF09109
- **Dodd, N.L.; Schweinsburg, R.E.; Boe, S. 2006.** Landscape-scale forest habitat relationships to tassel-eared squirrel populations: implications for ponderosa pine forest restoration. Restoration Ecology. 14(4): 537-547. doi:10.1111/j.1526-100X.2006.00165.x
- **Dodge, M. 1972.** Forest fuel accumulation a growing problem. Science. 177(4044): 139-142. doi:10.1126/science.177.4044.139
- **Dodson, E.K.; Fiedler, C.E. 2006.** Impacts of restoration treatments on alien plant invasion in *Pinus ponderosa* forests, Montana, USA. Journal of Applied Ecology. 43(5): 887-897. doi:10.1111/j.1365-2664.2006.01206.x
- **Dodson, E.K.; Peterson, D.W. 2010.** Dry coniferous forest restoration and understory plant diversity: the importance of community heterogeneity and the scale of observation. Forest Ecology and Management. 260(10): 1702-1707. doi:10.1016/j.foreco.2010.08.012
- **Dodson, E.K.; Peterson, D.W.; Harrod, R.J. 2008.** Understory vegetation response to thinning and burning restoration treatments in dry conifer forests of the eastern Cascades, USA. Forest Ecology and Management. 255(8-9): 3130-3140. doi:10.1016/j.foreco.2008.01.026
- **Dolph, K.L.; Mori, S.R.; Oliver, W.W. 1995.** Long-term response of old-growth stands to varying levels of partial cutting in the eastside pine type. Western Journal of Applied Forestry. 10(3): 101-108.
- **Donovan, G.H.; Brown, T.C. 2008.** Estimating the avoided fuel-treatment costs of wildfire. Western Journal of Applied Forestry. 23(4): 197-201.
- Dore, S.; Kolb, T.E.; Montes-Helu, M.; Eckert, S.E.; Sullivan, B.W.; Hungate, B.A.; Kaye, J.P.; Hart, S.C.; Koch, G.W.; Finkral, A. 2010. Carbon and water fluxes from ponderosa pine forests disturbed by wildfire and thinning. Ecological Applications. 20(3): 663-683. doi:10.1890/09-0934.1
- Dore, S.; Montes-Helu, M.; Hart, S.C.; Hungate, B.A.; Koch, G.W.; Moon, J.B.; Finkral, A.J.; Kolb, T.E. 2012. Recovery of ponderosa pine ecosystem carbon and water fluxes from thinning and stand-replacing fire. Global Change Biology. 18(10): 3171-3185. doi:10.1111/j.1365-2486.2012.02775.x
- **Drever, M.C.; Martin, K. 2010.** Response of woodpeckers to changes in forest health and harvest: Implications for conservation of avian biodiversity. Forest Ecology and Management. 259(5): 958-966. doi:10.1016/j.foreco.2009.11.038

- **Dunning, D. 1923.** Some results of cutting in the Sierra forests of California. Bull. No. 1176. Washington, DC: U.S. Depart. of Agriculture. 24 p.
- **Dunster, J.; Dunster, K. 1996.** Dictionary of natural resource management. Vancouver, BC: UBC Press. 363 p. isbn:0-7748-0503-X
- **Durbin, K. 1992.** Regenerating ravaged forests. Portland, OR: Portland Oregonian, November 30<sup>th</sup>, pages B1, B8.
- **East Oregonian. 1992.** Forests in peril, a five-part series about forest health in the Blue Mountains. April 20-24.
- **Eckert, J.R. 1975.** Roles of fire and allelopathy in ponderosa pine forests of the Colorado Front Range. Journal of Colorado-Wyoming Academy of Science. 7: 31.
- **Edminster, C.B. 1988.** Stand density and stocking in even-aged ponderosa pine stands. In: Baumgartner, D.M.; Lotan, J.E., comps. Ponderosa pine: the species and its management; symposium proceedings. Pullman, WA: Washington State University, Department of Natural Resource Sciences, Cooperative Extension: 253-260.
- Edminster, C.B.; Olsen, W.K. 1996. Thinning as a tool in restoring and maintaining diverse structure in stands of southwestern ponderosa pine. In: Covington, W.; Wagner, P.K., tech. coords. Conference on adaptive ecosystem restoration and management: restoration of cordilleran conifer landscapes of North America. Gen. Tech. Rep. RM-GTR-278. Fort Collins, CO: USDA Forest Service, Rocky Mountain Forest and Range Experiment Station: 62-68.
- **Edmonds, R.L.; Agee, J.K.; Gara, R.I. 2005.** Forest health and protection. Long Grove, IL: Waveland Press, Inc. 630 p. isbn:1-57766-396-9
- **Egan, D. 2007.** Conserving and restoring old growth in frequent-fire forests: cycles of disruption and recovery. Ecology and Society. 12(2): art23 [5 p].
- **Egan, D.; Howell, E.A. 2001.** The historical ecology handbook: a restorationist's guide to reference ecosystems. Washington, DC: Island Press. 457 p. isbn:1-55963-746-3
- Egan, J.M.; Jacobi, W.R.; Negron, J.F.; Smith, S.L.; Cluck, D.R. 2010. Forest thinning and subsequent bark beetle-caused mortality in northeastern California. Forest Ecology and Management. 260(10): 1832-1842. doi:10.1016/j.foreco.2010.08.030
- **Ehle, D.S.; Baker, W.L. 2003.** Disturbance and stand dynamics in ponderosa pine forests in Rocky Mountain National Park, USA. Ecological Monographs. 73(4): 543-566. doi:10.1890/03-4014
- **Ellenwood, M.; Dilling, L.; Milford, J. 2012.** Managing United States public lands in response to climate change: a view from the ground up. Environmental Management. 49(5): 954-967. doi:10.1007/s00267-012-9829-2
- Emmingham, W.H.; Oester, P.T.; Fitzgerald, S.A.; Filip, G.M.; Edge, W.D. 2005. Ecology and management of eastern Oregon forests: a comprehensive manual for forest managers.

  Manual 12. Corvallis, OR: Oregon State University, Extension Service. 208 p. isbn:1-931979-09-X
- Endress, B.A.; Wisdom, M.J.; Vavra, M.; Parks, C.G.; Dick, B.L.; Naylor, B.J.; Boyd, J.M. 2012. Effects of ungulate herbivory on aspen, cottonwood, and willow development under forest fuels treatment regimes. Forest Ecology and Management. 276: 33-40. doi:10.1016/j.foreco.2012.03.019
- **Eng, M. 1998.** Spatial patterns in forested landscapes: implications for biology and forestry. In: Voller, J.; Harrison, S., eds. Conservation biology principles for forested landscapes. Vancouver, BC: UBC Press: 42-75.

- **Evangelista, P.H.; Kumar, S.; Stohlgren, T.J.; Young, N.E. 2011.** Assessing forest vulnerability and the potential distribution of pine beetles under current and future climate scenarios in the interior West of the US. Forest Ecology and Management. 262(3): 307-316. doi:10.1016/j.foreco.2011.03.036
- **Evans, R.M. 1912.** General silvical report; Wallowa and Minam Forests. Unpublished typescript report obtained from the National Archives, College Park, MD; record group 95. 54 p. On file with: USDA Forest Service, Umatilla National Forest, Supervisor's Office, Pendleton, OR.
- **Evans, J.W. 1991.** Powerful rockey: the Blue Mountains and the Oregon Trail, 1811-1883. Enterprise, OR: Eastern Oregon State College; Pika Press. 374 p. isbn:0-9626772-0-5
- Everett, R.; Hessburg, P.; Lehmkuhl, J.; Jensen, M.; Bourgeron, P. 1994. Old forests in dynamic landscapes: dry-site forests of eastern Oregon and Washington. Journal of Forestry. 92(1): 22-25.
- Everett, R.; Schellhaas, R.; Anderson, T.; Lehmkuhl, J.; Camp, A. 1996. Restoration of ecosystem integrity and land use allocation objectives in altered watersheds. In: McDonnell, J.J.; Stribling, J.B.; Neville, L.R.; Leopold, D.J.; eds. Watershed restoration management: physical, chemical, and biological considerations. Syracuse, NY: American Water Resources Association: 271-280.
- Everett, R.; Lehmkuhl, J.; Schellhaas, R.; Ohlson, P.; Keenum, D.; Riesterer, H.; Spurbeck, D. 1999. Snag dynamics in a chronosequence of 26 wildfires on the east slope of the Cascade Range in Washington state, USA. International Journal of Wildland Fire. 9(4): 223-234. doi:10.1071/WF00011
- **Everett, R.L.; Schellhaas, R.; Keenum, D.; Spurbeck, D.; Ohlson, P. 2000.** Fire history in the ponderosa pine/Douglas-fir forests on the east slope of the Washington Cascades. Forest Ecology and Management. 129(1-3): 207-225. doi:10.1016/S0378-1127(99)00168-1
- Everett, R.; Schellhaas, R.; Ohlson, P.; Spurbeck, D.; Keenum, D. 2003. Continuity in fire disturbance between riparian and adjacent sideslope Douglas-fir forests. Forest Ecology and Management. 175(1-3): 31-47. doi:10.1016/S0378-1127(02)00120-2
- **Everett, R.; Baumgartner, D.; Ohlson, P.; Schellhaas, R.; Harrod, R. 2007.** Development of current stand structure in dry fir-pine forests of eastern Washington. Journal of the Torrey Botanical Society. 134(2): 199-214. doi:10.2307/20063911
- Everett, R.L.; Baumgartner, D.; Ohlson, P.; Schellhaas, R. 2008. Structural classes and age structure in 1860 and 1940 reconstructed fir-pine stands of eastern Washington. Western North American Naturalist. 68(3): 278-290. doi:10.3398/1527-0904(2008)68[278:SCAASI]2.0.CO;2
- Ex, S.A.; Smith, F.W. 2013. Stand density index estimates leaf area index in uneven-aged ponderosa pine stands. Western Journal of Applied Forestry. 28(1): 9-12. doi:10.5849/wjaf.12-004
- Ex, S.A.; Smith, F.W. 2014. Wood production efficiency and growth dominance in multiaged and even-aged ponderosa pine stands. Forest Science. 60(1): 149-156. doi:10.5849/forsci.12-010
- **Eyre, F.H., ed. 1980.** Forest cover types of the United States and Canada. Washington, DC: Society of American Foresters. 148 p. isbn:978-0686306979
- Fajardo, A.; Graham, J.M.; Goodburn, J.M.; Fiedler, CE. 2007. Ten-year responses of ponderosa pine growth, vigor, and recruitment to restoration treatments in the Bitterroot Mountains, Montana, USA. Forest Ecology and Management. 243(1): 50-60. doi:10.1016/j.foreco.2007.02.006
- Falk, D. 1990. Discovering the future, creating the past: some reflections on restoration. Resto-

- ration and Management Notes. 8(2): 71-72.
- **Falk, D.A. 2006.** Process-centered restoration in a fire-adapted ponderosa pine forest. Journal for Nature Conservation. 14(3-4): 140-151. doi:10.1016/j.jnc.2006.04.005
- Farris, C.A.; Baisan, C.H.; Falk, D.A.; Van Horne, M.L.; Fulé, P.Z.; Swetnam, T.W. 2013. A comparison of targeted and systematic fire-scar sampling for estimating historical fire frequency in south-western ponderosa pine forests. International Journal of Wildland Fire. 22(8): 1021-1033. doi:10.1071/WF13026
- **Feddema, J.J.; Mast, J.N.; Savage, M. 2013.** Modeling high-severity fire, drought and climate change impacts on ponderosa pine regeneration. Ecological Modelling. 253: 56-69. doi:10.1016/j.ecolmodel.2012.12.029
- **Fedkiw, J. [1999.]** Managing multiple uses on national forests, 1905-1995; a 90-year learning experience and it isn't finished yet. FS-628. Washington, DC: USDA Forest Service. 284 p.
- **Feeney, S.R.; Kolb, T.E.; Covington, W.W.; Wagner, M.R. 1998.** Influence of thinning and burning restoration treatments on presettlement ponderosa pines at the Gus Pearson Natural Area. Canadian Journal of Forest Research. 28(9): 1295-1306. doi:10.1139/x98-103
- **Fellin, D.G.; Dewey, J.E. 1986.** Western spruce budworm. Forest Insect & Disease Leaflet 53. [Place of publication unknown]: USDA Forest Service. 10 p.
- **Ferguson, D.E. 1994.** Advance regeneration in the inland west: considerations for individual tree and forest health. Journal of Sustainable Forestry. 2(3-4): 411-422. doi:10.1300/J091v02n03\_11
- **Ferguson, S.A. 2001.** Climatic variability in eastern Oregon and Washington. Northwest Science. 75(Special Issue): 62-69.
- Ferguson, D.E.; Applegate, V.J.; Aune, P.S.; Carlson, C.E.; Geier-Hayes, K.; Graham, R.T.; Jacobsen, G.L.; Jain, T.B.; Powell, D.C.; Shepperd, W.D.; Sloan, J.P.; Youngblood, A. 1998. Communicating the role of silviculture and Forest Service silviculture research in the interior West. In: Murphy, D.; Loftus, N. Communicating the role of silviculture in managing the national forests: proceedings of the National Silviculture Workshop. Gen. Tech. Rep. NE-238. Radnor, PA: USDA Forest Service, Northeastern Forest Experiment Station: 104-109.
- Fettig, C.J.; McMillin, J.D.; Anhold, J.A.; Hamud, S.M.; Borys, R.R.; Dabney, C.P.; Seybold, S.J. **2006.** The effects of mechanical fuel reduction treatments on the activity of bark beetles (Coleoptera: Scolytidae) infesting ponderosa pine. Forest Ecology and Management. 230(1-3): 55-68. doi: 10.1016/j.foreco.2006.04.018
- Fettig, C.J.; Klepzig, K.D.; Billings, R.F.; Munson, A.S.; Nebeker, T.E.; Negron, J.F.; Nowak, J.T. 2007. The effectiveness of vegetation management practices for prevention and control of bark beetle infestations in coniferous forests of the western and southern United States. Forest Ecology and Management. 238(1-3): 24-53. doi:10.1016/j.foreco.2006.10.011
- Fettig, C.J.; McKelvey, S.R.; Cluck, D.R.; Smith, S.L.; Otrosina, W.J. 2010. Effects of prescribed fire and season of burn on direct and indirect levels of tree mortality in ponderosa and Jeffrey pine forests in California, USA. Forest Ecology and Management. 260(2): 207-218. doi:10.1016/j.foreco.2010.04.019
- **Fiddler, G.O.; Hart, D.R.; Fiddler, T.A.; McDonald, P.M. 1989.** Thinning decreases mortality and increases growth of ponderosa pine in northeastern California. Res. Pap. PSW-194. Berkeley, CA: USDA Forest Service, Pacific Southwest Forest and Range Experiment Station. 7 p.
- **Fiedler, C.E. 2000a.** Restoration treatments promote growth and reduce mortality of old-growth ponderosa pine (Montana). Ecological Restoration. 18(2): 117-119. doi:10.3368/er.18.2.117

- **Fiedler, C.E. 2000b.** Silvicultural treatments. In: Smith, H.Y., ed. The Bitterroot Ecosystem Management Research Project: what we have learned. Proceedings RMRS-P-17. Ogden, UT: USDA Forest Service, Rocky Mountain Research Station: 19-20.
- **Fiedler, C.E.; Harrington, M.G. 2004.** Restoring vigor and reducing hazard in an old-growth western larch stand (Montana). Ecological Restoration. 22(2): 133-134. doi:10.3368/er.22.2.131
- **Fiedler, C.E.; Arno, S.F.; Carlson, C.E.; Harrington, M.G. 1992.** Management prescriptions for restoring biodiversity in inland northwest ponderosa pine-fir forests. Northwest Environmental Journal. 8(1): 211-213.
- **Fiedler, C.E.; Arno, S.F.; Harrington, M.G. 1996.** Flexible silvicultural and prescribed burning approaches for improving health of ponderosa pine forests. In: Covington, W.; Wagner, P.K., tech. coords. Conference on adaptive ecosystem restoration and management: restoration of cordilleran conifer landscapes of North America. Gen. Tech. Rep. RM-GTR-278. Fort Collins, CO: USDA Forest Service, Rocky Mountain Forest and Range Experiment Station: 69-74.
- Fiedler, C.E.; Keegan, C.E., III; Wichman, D.P.; Arno, S.F. 1999. Product and economic implications of ecological restoration. Forest Products Journal. 49(2): 19-23.
- Fiedler, C.E.; Arno, S.F.; Keegan, C.E.; Blatner, K.A. 2001. Overcoming America's wood deficit: an overlooked option. BioScience. 51(1): 53-58. doi:10.1641/0006-3568(2001)051[0053:OASWDA]2.0.CO;2
- **Fiedler, C.E.; Keegan, C.E.; Woodall, C.W.; Morgan, T.A. 2004.** A strategic assessment of crown fire hazard in Montana: potential effectiveness and costs of hazard reduction treatments. Gen. Tech. Rep. PNW-GTR-622. Portland, OR: USDA Forest Service, Pacific Northwest Research Station. 48 p.
- **Fiedler, C.E.; Metlen, K.L.; Dodson, E.K. 2006.** Restoration/fuels reduction treatments differentially affect native and exotic understory species in a ponderosa pine forest (Montana). Ecological Restoration. 24(1): 44-46. doi:10.3368/er.24.1.41
- Fiedler, C.E.; Friederici, P.; Petruncio, M.; Denton, C.; Hacker, W.D. 2007a. Managing for old growth in frequent-fire landscapes. Ecology and Society. 12(2): art20 [online].
- **Fiedler, C.E.; Friederici, P.; Petruncio, M. 2007b.** Monitoring old growth in frequent-fire land-scapes. Ecology and Society. 12(2): art22 [online].
- **Fiedler, C.E.; Metlen, K.L.; Dodson, E.K. 2010.** Restoration treatment effects on stand structure, tree growth, and fire hazard in a ponderosa pine/Douglas-fir forest in Montana. Forest Science. 56(1): 18-31.
- **Filip, G.M. 1994.** Forest health decline in central Oregon: a 13-year case study. Northwest Science. 68(4): 233-240.
- **Filip, G.M.; Parks, C.A. 1987.** Simultaneous infestation of dwarf mistletoe and western spruce budworm decreased growth of Douglas-fir in the Blue Mountains of Oregon. Forest Science. 33(3): 767-773.
- **Filip, G.M.; Schmitt, C.L. 1990.** Rx for *Abies*: silvicultural options for diseased firs in Oregon and Washington. Gen. Tech. Rep. PNW-GTR-252. Portland, OR: USDA Forest Service, Pacific Northwest Research Station. 34 p.
- **Filip, G.M.; Yang-Erve, L. 1997.** Effects of prescribed burning on the viability of *Armillaria ostoyae* in mixed-conifer forest soils in the Blue Mountains of Oregon. Northwest Science. 71(2): 137-144.

- Filip, G.M.; Colbert, J.J.; Shaw, C.G., III; Hessburg, P.F.; Hosman, K.P. 1993. Influence of dwarf mistletoe and western spruce budworm on growth and mortality of Douglas-fir in unmanaged stands. Forest Science. 39(3): 465-477.
- Filip, G.M.; Torgersen, T.R.; Parks, C.A.; Mason, R.R.; Wickman, B.E. 1996. Insect and disease factors in the Blue Mountains. In: Jaindl, R.G.; Quigley, T.M., eds. Search for a solution: sustaining the land, people, and economy of the Blue Mountains. Washington, DC: American Forests: 169-202.
- Finney, M.A.; Seli, R.C.; McHugh, C.W.; Ager, A.A.; Bahro, B.; Agee, J.K. 2007. Simulation of long-term landscape-level fuel treatment effects on large wildfires. International Journal of Wildland Fire. 16(6): 712-727. doi:10.1071/WF06064
- Fischer, W.C.; Miller, M.; Johnston, C.M.; Smith, J.K.; Simmerman, D.G.; Brown, J.K. 1996. Fire Effects Information System: user's guide. Gen. Tech. Rep. INT-GTR-327. Ogden, UT: USDA Forest Service, Intermountain Research Station. 131 p.
- **Fisher, G.M. 1935.** Comparative germination of tree species on various kinds of surface-soil material in the western white pine type. Ecology. 16(4): 606-611. doi:10.2307/1932591
- **Fisher, R.F. 1980.** Allelopathy: a potential cause of regeneration failure. Journal of Forestry. 78: 346-350
- **Fitzgerald, S.A., ed. 2002.** Fire in Oregon's forests: risks, effects, and treatment options. Unnumbered Rep. Portland, OR: Oregon Forest Resources Institute. 164 p.
- **Fitzgerald, S.A. 2005.** Fire ecology of ponderosa pine and the rebuilding of fire-resilient ponderosa pine ecosystems. In: Ritchie, M.W.; Maguire, D.A.; Youngblood, A., tech. coords. Proceedings of the symposium on ponderosa pine: issues, trends, and management. Gen. Tech. Rep. PSW-GTR-198. Albany, CA: USDA Forest Service, Pacific Southwest Research Station: 197-225.
- Fitzgerald, S.A.; Emmingham, W.H.; Filip, G.M.; Oester, P.T. 2000. Exploring methods for maintaining old-growth structure in forests with a frequent-fire history: a case study. In: Moser, W.K.; Moser, C.F., eds. Fire and forest ecology: innovative silviculture and vegetation management. Tall Timbers Fire Ecology Conference Proceedings No. 21. Tallahassee, FL: Tall Timbers Research Station: 199-206.
- Flannigan, M.D.; Amiro, B.D.; Logan, K.A.; Stocks, B.J.; Wotton, B.M. 2005. Forest fires and climate change in the 21st century. Mitigation and Adaptation Strategies for Global Change. 11: 847-859. doi:10.1007/s11027-005-9020-7
- **Fleischner, T.L. 1994.** Ecological costs of livestock grazing in western North America. Conservation Biology. 8(3): 629-644. doi:10.1046/j.1523-1739.1994.08030629.x
- **Flinn, M.A.; Wein, R.W. 1977.** Depth of underground plant organs and theoretical survival during fire. Canadian Journal of Botany. 55(19): 2550-2554. doi:10.1139/b77-291
- **Flint, H.R. 1925.** Fire resistance of northern Rocky Mountain conifers. Idaho Forester. 7: 7-10, 41-43.
- **Flowers, R.; Kanaskie, A. 2007.** Pine engraver beetle (*Ips pini*). Forest Health Note. Salem, OR: Oregon Depart. of Forestry. 2 p.
- **Fontaine, J.B.; Kennedy, P.L. 2012.** Avian and small mammal response to fire severity and fire surrogate treatments in U.S. fire-prone forests: a meta-analysis. Ecological Applications. 22(5): 1547-1561. doi:10.1890/12-0009.1
- Fornwalt, P.; Kaufmann, M.; Huckaby, L.; Stohlgren, T. 2009. Effects of past logging and grazing

- on understory plant communities in a montane Colorado forest. Plant Ecology. 203(1): 99-109. doi:10.1007/s11258-008-9513-z
- **Foster, H.D. 1907.** Report on the silvics of the Blue Mountains (E) National Forest, Oregon. Unpublished typescript report obtained from the National Archives, College Park, MD; record group 95. 1 p. On file with: USDA Forest Service, Umatilla National Forest, Supervisor's Office, Pendleton, OR.
- **Foster, H.D. 1908.** Report on the silvics of the Blue Mountains (E) National Forest, Oregon. Unpublished typescript report obtained from the National Archives, College Park, MD; record group 95. 30 p. On file with: USDA Forest Service, Umatilla National Forest, Supervisor's Office, Pendleton, OR.
- **Foster, D.R.; Knight, D.H.; Franklin, J.F. 1998.** Landscape patterns and legacies resulting from large, infrequent forest disturbances. Ecosystems. 1(6): 497-510. doi:10.1007/s100219900046.
- **Fowells, H.A. 1941.** The period of seasonal growth of ponderosa pine and associated species. Journal of Forestry. 39(7): 601-608.
- Franceschi, V.R.; Krokene, P.; Christiansen, E.; Krekling, T. 2005. Anatomical and chemical defenses of conifer bark against bark beetles and other pests. New Phytologist. 167(2): 353-376. doi:10.1111/j.1469-8137.2005.01436.x
- **Frank, A.C. 2003.** The restoration of historical variability in the ponderosa pine type on the Boise Basin Experimental Forest. M.S. thesis. Moscow, ID: University of Idaho. 119 p.
- **Franklin, J.F.; Agee, J.K. 2003.** Forging a science-based national forest fire policy. Issues in Science and Technology. 20(1): 59-66.
- **Franklin, J.F.; Dyrness, C.T. 1973.** Natural vegetation of Oregon and Washington. Gen. Tech. Rep. PNW-8. Portland, OR: USDA Forest Service, Pacific Northwest Forest and Range Experiment Station. 417 p.
- **Franklin, J.F.; Johnson, K.N. 2011.** Dry forest restoration principles and prescriptions. Unpub. Rep. [Place of publication unknown]: [Publisher unknown]. 12 p.
- **Franklin, J.F.; Johnson, K.N. 2012.** A restoration framework for federal forests in the Pacific Northwest. Journal of Forestry. 110(8): 429-439. doi:10.5849/jof.10-006
- **Franklin J.F.; Van Pelt, R. 2004.** Spatial aspects of structural complexity in old-growth forests. Journal of Forestry. 102(3): 22-28.
- Franklin, J.F.; Cromack, K., Jr.; Denison, W.; McKee, A.; Maser, C.; Sedell, J.; Swanson, F.; Juday, G. 1981. Ecological characteristics of old-growth Douglas-fir forests. Gen. Tech. Rep. PNW-118. Portland, OR: USDA Forest Service, Pacific Northwest Forest and Range Experiment Station. 48 p.
- **Franklin, J.F.; Shugart, H.H.; Harmon, M.E. 1987.** Tree death as an ecological process. BioScience. 37(8): 550-556. doi:10.2307/1310665
- Franklin, J.F.; Hemstrom, M.A.; Van Pelt, R.; Buchanan, J.B. 2008. The case for active management of dry forest types in eastern Washington: perpetuating and creating old forest structures and functions. [Place of publication unknown]: Washington State Department of Natural Resources. 97 p.
- Franklin, J.F.; Johnson, K.N.; Churchill, D.J.; Hagmann, K.; Johnson, D.; Johnston, J. 2013. Restoration of dry forests in eastern Oregon: A field guide. Portland, OR: Nature Conservancy. 202 p.

- **Freemuth, J.C. 2001.** The fires next time. Boise, ID: Boise State University, Andrus Center for Public Policy. 24 p.
- **Friederici, P., ed. 2003.** Ecological restoration of southwestern ponderosa pine forests. Washington, DC: Island Press. 561 p. isbn:1-55963-653-X
- **Fry, D.L.; Stephens, S.L. 2006.** Influence of humans and climate on the fire history of a ponderosa pine-mixed conifer forest in the southeastern Klamath Mountains, California. Forest Ecology and Management. 223(1-3): 428-438. doi:10.1016/j.foreco.2005.12.021
- **Fulé, P.Z. 2008.** Does it make sense to restore wildland fire in changing climate? Restoration Ecology. 16(4): 526-531. doi:10.1111/j.1526-100X.2008.00489.x
- Fulé, P.Z.; Waltz, A.E.M.; Covington, W.W.; Heinlein, T.A. 2001. Measuring forest restoration effectiveness in reducing hazardous fuels. Journal of Forestry. 99(11): 24-29.
- Fulé, P.Z.; Verkamp, G.; Waltz, A.E.M.; Covington, W.W. 2002. Burning under old-growth ponderosa pines on lava soils. Fire Management Today. 62(3): 47-49.
- Fulé, P.Z.; Cocke, A.E.; Heinlein, T.A.; Covington, W.W. 2004a. Effects of an intense prescribed forest fire: Is it ecological restoration? Restoration Ecology. 12(2): 220-230. doi:10.1111/j.1061-2971.2004.00283.x
- Fulé, P.Z.; Crouse, J.E.; Cocke, A.E.; Moore, M.M.; Covington, W.W. 2004b. Changes in canopy fuels and potential fire behavior 1880-2040: Grand Canyon, Arizona. Ecological Modelling. 175(3): 231-248. doi:10.1016/j.ecolmodel.2003.10.023
- **Fulé, P.Z.; Korb, J.E.; Wu, R. 2009.** Changes in forest structure of a mixed conifer forest, southwestern Colorado, USA. Forest Ecology and Management. 258(7): 1200-1210. doi:10.1016/j.foreco.2009.06.015
- Fulé, P.Z.; Crouse, J.E.; Roccaforte, J.P.; Kalies, E.L. 2012. Do thinning and/or burning treatments in western USA ponderosa or Jeffrey pine-dominated forests help restore natural fire behavior? Forest Ecology and Management. 269: 68-81. doi:10.1016/j.foreco.2011.12.025
- Fulé, P.Z.; Swetnam, T.W.; Brown, P.M.; Falk, D.A.; Peterson, D.L.; Allen, C.D.; Aplet, G.H.; Battaglia, M.A.; Binkley, D.; Farris, C.; Keane, R.E.; Margolis, E.Q.; Grissino-Mayer, H.; Miller, C.; Sieg, C.H.; Skinner, C.; Stephens, S.L.; Taylor, A. 2013. Unsupported inferences of high-severity fire in historical dry forests of the western United States: response to Williams and Baker. Global Ecology and Biogeography. doi:10.1111/geb.12136
- Furniss, M.J.; Staab, B.P.; Hazelhurst, S.; Clifton, C.F.; Roby, K.B.; Ilhadrt, B.L.; Larry, E.B.; Todd, A.H.; Reid, L.M.; Hines, S.J.; Bennett, K.A.; Luce, C.H.; Edwards, P.J. 2010. Water, climate change, and forests: watershed stewardship for a changing climate. Gen. Tech. Rep. PNW-GTR-812. Portland, OR: USDA Forest Service, Pacific Northwest Research Station. 75 p.
- **Gabet, E.J.; Bookter, A. 2011.** Physical, chemical and hydrological properties of ponderosa pine ash. International Journal of Wildland Fire. 20(3): 443-452. doi:10.1071/WF09105
- **Gail, F.W. 1921.** Factors controlling the distribution of Douglas fir in semi-arid regions of the northwest. Ecology. 2(4): 281-291. doi:10.2307/1928982
- Gaines, W.L.; Haggard, M.; Lehmkuhl, J.F.; Lyons, A.L.; Harrod, R.J. 2007. Short-term response of land birds to ponderosa pine restoration. Restoration Ecology. 15(4): 670-678. doi:10.1111/j.1526-100X.2007.00279.x
- **Galbraith, W.A.; Anderson, E.W. 1970.** Grazing history of the northwest. Journal of Range Management. 24(1): 6-12.
- Gannett, H. 1902. The forests of Oregon. Professional Paper No. 4, Series H, Forestry, 1. Wash-

- ington, DC: U.S. Department of the Interior, Geological Survey. 36 p.
- **GAO (General Accounting Office). 1999.** Western national forests: a cohesive strategy is needed to address catastrophic wildfire threats. GAO/RCED-99-65. Washington, DC: U.S. General Accounting Office, Resources, Community, and Economic Development Division. 60 p.
- **GAO (General Accounting Office). 2003.** Wildland fire management: Additional actions required to better identify and prioritize lands needing fuels reduction. GAO-03-805. Washington, DC: U.S. General Accounting Office. 60 p.
- **GAO (General Accounting Office). 2004.** Wildland fires: Forest Service and BLM need better information and a systematic approach for assessing the risks of environmental effects. GAO-04-705. Washington, DC: U.S. General Accounting Office. 88 p.
- **Garrett, L.K.; Raphael, M.G.; Dixon, R.D. 1996.** White-headed woodpecker (*Picoides albolarvatus*). No. 252. Poole, A.; Gill, F., eds. The birds of North America. Philadelphia, PA and Washington, DC: Academy of Natural Sciences and American Ornithologists' Union. 23 p.
- Garrison, M.T.; Moore, J.A.; Shaw, T.M.; Mika, P.G. 2000. Foliar nutrient and tree growth response of mixed-conifer stands to three fertilization treatments in northeast Oregon and north central Washington. Forest Ecology and Management. 132(2-3): 183-198. doi:10.1016/S0378-1127(99)00228-5
- **Garton, E.O. 1987.** Habitat requirements of avian predators. In: Brookes, M.H.; Campbell, R.W.; Colbert, J.J.; Mitchell, R.G.; Stark, R.W., tech. coords. Western spruce budworm. Tech. Bull. 1694. Washington, DC: USDA Forest Service, Cooperative State Research Service: 82-85.
- Gast, W.R., Jr.; Scott, D.W.; Schmitt, C.; Clemens, D.; Howes, S.; Johnson, C.G., Jr.; Mason, R.; Mohr, F.; Clapp, R.A. 1991. Blue Mountains forest health report: "new perspectives in forest health." Portland, OR: USDA Forest Service, Pacific Northwest Region, Malheur, Umatilla, and Wallowa-Whitman National Forests. Irregular pagination.
- **Gaylord, M.L.; Kolb, T.E.; Wallin, K.F.; Wagner, M.R. 2007.** Seasonal dynamics of tree growth, physiology, and resin defenses in a northern Arizona ponderosa pine forest. Canadian Journal of Forest Research. 37(7): 1173-1183. doi:10.1139/X06-309
- **Gayton, D. 1996.** Fire-maintained ecosystems and the effects of forest ingrowth. Victoria, BC: British Columbia Ministry of Forests. 4 p.
- **Gedalof, Z.; Peterson, D.L.; Mantua, N.J. 2005.** Atmospheric, climatic, and ecological controls on extreme wildfire years in the northwestern United States. Ecological Applications. 15(1): 154-174. doi:10.1890/03-5116
- **Gedney, D.R. 1963.** Toward complete use of eastern Oregon's forest resources. Res. Bull. PNW-3. Portland, OR: USDA Forest Service, Pacific Northwest Forest and Range Experiment Station. 71 p.
- Gedney, D.R.; Azuma, D.L.; Bolsinger, C.L.; McKay, N. 1999. Western juniper in eastern Oregon. Gen. Tech. Rep. PNW-GTR-464. Portland, OR: USDA Forest Service, Pacific Northwest Research Station. 53 p.
- **Geier-Hayes, K. 1987.** Occurrence of conifer seedlings and their microenvironments on disturbed sites in central Idaho. Res. Pap. INT-383. Ogden, UT: USDA Forest Service, Intermountain Research Station. 12 p.
- **Geils, B.W.; Hawksworth, F.G. 2002.** Damage, effects, and importance of dwarf mistletoes. Chapter 5. In: Geils, B.W.; Tovar, J.C.; Moody, B., tech. coords. Mistletoes of North American conifers. Gen. Tech. Rep. RMRS-GTR-98. Ogden, UT: USDA Forest Service, Rocky Mountain Research Station: 57-65.

- **Geist, J.M.; Strickler, G.S. 1978.** Physical and chemical properties of some Blue Mountain soils in northeast Oregon. Res. Pap. PNW-236. Portland, OR: USDA Forest Service, Pacific Northwest Forest and Range Experiment Station. 19 p.
- **George, T.L.; Zack, S. 2008.** Bird occupancy and richness in ponderosa pine forests with contrasting forest structure and fire history. Canadian Journal of Forest Research. 38(5): 936-942. doi:10.1139/X07-238
- **Gibson, K.; Kegley, S.; Bentz, B. 2009.** Mountain pine beetle. Forest Insect & Disease Leaflet 2; FS-R6-RO-FIDL#2/002-2009. Portland, OR: USDA Forest Service, Pacific Northwest Region. 12 p.
- **Gildar, C.N.; Fulé, P.Z.; Covington, W.W. 2004.** Plant community variability in ponderosa pine forest has implications for reference conditions. Natural Areas Journal. 24(2): 101-111.
- Gillett, N.P.; Weaver, A.J.; Zwiers, F.W.; Flannigan, M.D. 2004. Detecting the effect of climate change on Canadian forest fires. Geophysical Research Letters. 31: L18211. doi:10.1029/2004GLO20876
- **Godbold, D.L. 1998.** Stress concepts and forest trees. Chemosphere. 36(4-5): 859-864. doi:10.1016/S0045-6535(97)10138-2
- **Goforth, B.R.; Minnich, R.A. 2008.** Densification, stand-replacement wildfire, and extirpation of mixed conifer forest in Cuyamaca Rancho State Park, southern California. Forest Ecology and Management. 256(1-2): 36-45. doi:10.1016/j.foreco.2008.03.032
- **Goggans, R. 1985.** Habitat use by flammulated owls in northeastern Oregon. M.S. thesis. Corvallis, OR: Oregon State University. 54 p.
- **Goheen, E.M.; Willhite, E.A. 2006.** Field guide to the common diseases and insect pests of Oregon and Washington conifers. Portland, OR: USDA Forest Service, Pacific Northwest Region. 325 p. isbn:0-16-076244-8
- **Goldblum, D.; Veblen, T.T. 1992.** Fire history of a ponderosa pine/Douglas fir forest in the Colorado Front Range. Physical Geography. 13(2): 133-148. doi:10.1080/02723646.1992.10642449
- Gomez, A.G.; Powers, R.F.; Singer, M.J.; Horwath, W.R. 2002. N uptake and N status in ponderosa pine as affected by soil compaction and forest floor removal. Plant and Soil. 242(2): 263-275. doi:10.1023/A:1016218316381
- **Gorte, R.W. 1995.** Forest fires and forest health. Report for Congress 95-511 ENR. Washington, DC: Congressional Research Service. 5 p.
- **Gottfried, G.J. 1992.** Growth and development in an old-growth Arizona mixed conifer stand following initial harvesting. Forest Ecology and Management. 54(1-4): 1-26. doi:10.1016/0378-1127(92)90002-Q
- **Graham, R.T.; Jain, T.B. 2002.** Restoring dry forests of the inland northwestern United States. In: Proceedings of the IUFRO conference on restoration of boreal and temperate forests: documenting forest restoration knowledge and practices in boreal and temperate ecosystems. Denmark: Danish Center for Forest, Landscape and Planning: 155-156.
- **Graham, R.T.; Jain, T.B. 2005.** Ponderosa pine ecosystems. In: Ritchie, M.W.; Maguire, D.A.; Youngblood, A., tech. coords. Proceedings of the symposium on ponderosa pine: issues, trends, and management. Gen. Tech. Rep. PSW-GTR-198. Albany, CA: USDA Forest Service, Pacific Southwest Research Station: 1-32.
- Graham, R.T.; McCaffrey, S.; Jain, T.B. 2004. Science basis for changing forest structure to modi-

- fy wildfire behavior and severity. Gen. Tech. Rep. RMRS-GTR-120. Fort Collins, CO: USDA Forest Service, Rocky Mountain Research Station. 43 p.
- **Graham, R.T.; Harvey, A.E.; Jain, T.B.; Tonn, J.R. 1999.** The effects of thinning and similar stand treatments on fire behavior in western forests. Gen. Tech. Rep. PNW-GTR-463. Portland, OR: USDA Forest Service, Pacific Northwest Research Station. 27 p.
- **Grant, G.E.; Tague, C.L.; Allen, C.D. 2013.** Watering the forest for the trees: an emerging priority for managing water in forest landscapes. Frontiers in Ecology and the Environment. 11(6): 314-321. doi:10.1890/120209
- **Gray, G.; Clark, L. 1992.** The changing science of forest health. American Forests. 98(11/12): 13-16.
- **Greeley, W.B. 1912.** Timber sales on the national forests. Unpublished typescript report obtained from the National Archives, College Park, MD; record group 95. [Place of publication unknown]: USDA Forest Service. 8 p. On file with: USDA Forest Service, Umatilla National Forest, Supervisor's Office, Pendleton, OR.
- **Grier, C.C. 1975.** Wildfire effects on nutrient distribution and leaching in a coniferous ecosystem. Canadian Journal of Forest Research. 5(4): 599-607. doi:10.1139/x75-087
- **Grier, C.C. 1989.** Effects of prescribed springtime underburning on production and nutrient status of a young ponderosa pine stand. In: Tecle, A.; Covington, W.W.; Hamre, R.H., tech. coords. Multiresource management of ponderosa pine forests. Gen. Tech. Rep. RM-185. Fort Collins, CO: USDA Forest Service, Rocky Mountain Forest and Range Experiment Station: 71-76.
- **Griffis, K.L.; Crawford, J.A.; Wagner, M.R.; Moir, W.H. 2001.** Understory response to management treatments in northern Arizona ponderosa pine forests. Forest Ecology and Management. 146(1-3): 239-245. doi:10.1016/S0378-1127(00)00461-8
- **Griffiths, D. 1903.** Forage conditions and problems in eastern Washington, eastern Oregon, northeastern California, and northwestern Nevada. Bull. No. 38. Washington, DC: USDA Bureau of Plant Industry. 52 p.
- **Gruell, G.E. 1985.** Fire on the early western landscape: an annotated record of wildland fires 1776-1900. Northwest Science. 59(2): 97-105.
- **Gruell, G.E. 2001.** Fire in Sierra Nevada forests: a photographic interpretation of ecological change since 1849. Missoula, MT: Mountain Press Publishing Company. 238 p. isbn:0-87842-446-6
- **Gruell, G.E.; Schmidt, W.C.; Arno, S.F.; Reich, W.J. 1982.** Seventy years of vegetative change in a managed ponderosa pine forest in western Montana implications for resource management. Gen. Tech. Rep. INT-130. Ogden, UT: USDA Forest Service, Intermountain Forest and Range Experiment Station. 42 p.
- Gundale, M.J.; DeLuca, T.H.; Fiedler, C.E.; Ramsey, P.W.; Harrington, M.G.; Gannon, J.E. 2005. Restoration treatments in a Montana ponderosa pine forest: effects on soil physical, chemical and biological properties. Forest Ecology and Management. 213(1-3): 25-38. doi:10.1016/j.foreco.2005.03.015
- **Gunderson, L.H.; Allen, C.R.; Holling, C.S. 2010.** Foundations of ecological resilience. Washington, DC: Island Press. 466 p. isbn:978-1-59726-511-9
- **Gutsell, S.L.; Johnson, E.A. 1996.** How fire scars are formed: coupling a disturbance process to its ecological effect. Canadian Journal of Forest Research. 26(2): 166-174. doi:10.1139/x26-020

- **Habeck, J.R. 1976.** Forests, fuels and fire in the Selway-Bitterroot Wilderness, Idaho. In: Proceedings of the annual Tall Timbers fire ecology conference number 14. Tallahassee, FL: Tall Timbers Research Station: 305-353.
- **Habeck, J.R. 1987.** Present-day vegetation in the northern Rocky Mountains. Annals of the Missouri Botanical Garden. 74(4): 804-840. doi:10.2307/2399451
- **Habeck, J.R. 1990.** Old-growth ponderosa pine—western larch forests in western Montana: ecology and management. Northwest Environmental Journal. 6(2): 271-292.
- **Habeck, J.R.; Mutch, R.W. 1973.** Fire-dependent forests in the northern Rocky Mountains. Quaternary Research. 3(3): 408-424. doi:10.1016/0033-5894(73)90006-9
- **Hadfield, J.S.; Russell, K.W. 1978.** Dwarf mistletoe management in the Pacific Northwest. In: Scharpf, R.F.; Parmeter, Jr., J.R., tech. coords. Proceedings of the symposium on dwarf mistletoe control through forest management. Berkeley, CA: USDA Forest Service, Pacific Southwest Forest and Range Experiment Station: 73-81.
- **Hadfield, J.S.; Mathiasen, R.L.; Hawksworth, F.G. 2000.** Douglas-fir dwarf mistletoe. Forest Insect & Disease Leaflet 54; R6-NR-FID-PR-003-00. [Place of publication unknown]: USDA Forest Service. 9 p.
- **Hadley, K.S.; Veblen, T.T. 1993.** Stand response to western spruce budworm and Douglas-fir beetle outbreaks, Colorado Front Range. Canadian Journal of Forest Research. 23(3): 479-491. doi:10.1139/x93-066
- Haeussler, S.; Kneeshaw, D. 2003. Comparing forest management to natural processes. Chapter 9. In: Burton, P.J.; Messier, C.; Smith, D.W.; Adamowicz, W.L., eds. Towards sustainable management of the boreal forest. Ottawa, ON: NRC Research Press: 307-368.
- Hagmann, R.K.; Franklin, J.F.; Johnson, K.N. 2013. Historical structure and composition of ponderosa pine and mixed-conifer forests in south-central Oregon. Forest Ecology and Management. 304: 492-504. doi:10.1016/j.foreco.2013.04.005
- Haig, I.T.; Davis, K.P.; Weidman, R.H. 1941. Natural regeneration in the western white pine type. Tech. Bull. No. 767. Washington, DC: U.S. Depart. of Agriculture. 98 p.
- **Haines, F. 1938.** The northward spread of horses among the plains Indians. American Anthropologist. 40(3): 429-437. doi:10.2307/662040
- **Haire, S.L.; McGarigal, K. 2010.** Effects of landscape patterns of fire severity on regenerating ponderosa pine forests (*Pinus ponderosa*) in New Mexico and Arizona, USA. Landscape Ecology. 25(7): 1055-1069. doi:10.1007/s10980-010-9480-3
- **Hall, F.C. 1976.** Fire and vegetation in the Blue Mountains implications for land managers. In: Proceedings of the annual Tall Timbers fire ecology conference no. 15. Tallahassee, FL: Tall Timbers Research Station: 155-170.
- **Hall, F.C. 1977.** Ecology of natural underburning in the Blue Mountains of Oregon. R6-ECOL-79-001. Portland, OR: USDA Forest Service, Pacific Northwest Region. 11 p.
- **Hall, F.C. 1980.** Fire history Blue Mountains, Oregon. In: Stokes, M.A.; Dieterich, J.H., tech. cords. Proceedings of the fire history workshop. Gen. Tech. Rep. RM-81. Fort Collins, CO: USDA Forest Service, Rocky Mountain Forest and Range Experiment Station: 75-81.
- **Hall, F.C. 1991.** Ecology of fire in the Blue Mountains of eastern Oregon. Unpub. Rep. Portland, OR, USDA Forest Service, Pacific Northwest Region. 27 p.
- **Hall, T.E.; Bigler-Cole, H. 2001.** Sociocultural factors and forest health management. Northwest Science. 75(Special Issue): 208-233.

- Hall, F.C.; Bryant, L.; Clausnitzer, R.; Geier-Hayes, K.; Keane, R.; Kertis, J.; Shlisky, A.; Steele, R.
  1995. Definitions and codes for seral status and structure of vegetation. Gen. Tech. Rep.
  PNW-GTR-363. Portland, OR: USDA Forest Service, Pacific Northwest Research Station. 39 p.
- Hall, S.A.; Burke, I.C.; Hobbs, N.T. 2006. Litter and dead wood dynamics in ponderosa pine forests along a 160-year chronosequence. Ecological Applications. 16(6): 2344-2355. doi:10.1890/1051-0761(2006)016[2344:ladwdi]2.0.co;2
- **Hamrick, J.L.; Blanton, H.M.; Hamrick, K.J. 1989.** Genetic structure of geographically marginal populations of ponderosa pine. American Journal of Botany. 76(11): 1559-1568. doi:10.2307/2444394
- Hansen, A.J.; Spies, T.A.; Swanson, F.J.; Ohmann, J.L. 1991. Conserving biodiversity in managed forests. BioScience. 41(6): 382-392. doi:10.2307/1311745
- **Hanson, P.J.; Weltzin, J.F. 2000.** Drought disturbance from climate change: response of United States forests. Science of the Total Environment. 262(3): 205-220. doi:10.1016/S0048-9697(00)00523-4
- **Hardy, C.C. 2005.** Wildland fire hazard and risk: problems, definitions, and context. Forest Ecology and Management. 211(1-2): 73-82. doi:10.1016/j.foreco.2005.01.029
- **Hardy, C.C.; Arno, S.F. 1996.** The use of fire in forest restoration. Gen. Tech. Rep. INT-GTR-341. Ogden, UT: USDA Forest Service, Intermountain Research Station. 86 p.
- **Hardy, C.C.; Keane, R.E.; Harrington, M.G. 1999.** Restoration of northwest interior forests. In: Transactions of the 64th North American wildlife and natural resources conference. Washington, DC: Wildlife Management Institute: 117-138.
- **Harmon, M.E.; Marks, B. 2002.** Effects of silvicultural practices on carbon storage in Douglas-firwestern hemlock forests in the Pacific Northwest, U.S.A.: results from a simulation model. Canadian Journal of Forest Research. 32(5): 863-877. doi:10.1139/x01-216
- Harmon, M.E.; Franklin, J.F.; Swanson, F.J.; Sollins, P.; Gregory, S.V.; Lattin, J.D.; Anderson, N.H.; Cline, S.P.; Aumen, N.G.; Sedell, J.R.; Lienkaemper, G.W.; Cromack, K., Jr.; Cummins, K.W. 1986. Ecology of coarse woody debris in temperate ecosystems. Advances in Ecological Research. 15: 133-302. doi:10.1016/S0065-2504(08)60121-X
- Harrod, R.J.; Gaines, W.L.; Hartl, W.E.; Camp, A. 1998. Estimating historical snag density in dry forests east of the Cascade Range. Gen. Tech. Rep. PNW-GTR-428. Portland, OR: USDA Forest Service, Pacific Northwest Research Station. 16 p.
- Harrod, R.J.; McRae, B.H.; Hartl, W.E. 1999. Historical stand reconstruction in ponderosa pine forests to guide silvicultural prescriptions. Forest Ecology and Management. 114(2-3): 433-446. doi:10.1016/S0378-1127(98)00373-9
- Harrod, R.J.; Peterson, D.W.; Povak, N.A.; Dodson, E.K. 2009. Thinning and prescribed fire effects on overstory tree and snag structure in dry coniferous forests of the interior Pacific Northwest. Forest Ecology and Management. 258(5): 712-721. doi:10.1016/j.foreco.2009.05.011
- Hart, S.C.; Firestone, M.K.; Paul, E.A. 1992. Decomposition and nutrient dynamics of ponderosa pine needles in a Mediterranean-type climate. Canadian Journal of Forest Research. 22(3): 306-314. doi:10.1139/x92-040
- Hartsough, B.R.; Abrams, S.; Barbour, R.J.; Drews, E.S.; McIver, J.D.; Moghaddas, J.J.; Schwilk, D.W.; Stephens, S.L. 2008. The economics of alternative fuel reduction treatments in western United States dry forests: financial and policy implications from the National Fire and Fire Surrogate Study. Forest Policy and Economics. 10(6): 344-354.

- doi:10.1016/j.forpol.2008.02.001
- **Harvey, A.E. 1994.** Integrated roles for insects, diseases and decomposers in fire dominated forests of the inland western United States: past, present and future forest health. Journal of Sustainable Forestry. 2(1/2): 211-220. doi:10.1300/J091v02n01\_10
- Harvey, A.E.; Larsen, M.J.; Jurgensen, M.F. 1979. Fire decay: interactive roles regulating wood accumulation and soil development in the northern Rocky Mountains. Res. Note INT-263. Ogden, UT: USDA Forest Service, Intermountain Forest and Range Experiment Station. 4 p.
- Harvey, A.E.; Jurgensen, M.F.; Graham, R.T. 1988. The role of woody residues in soils of ponderosa pine forests. In: Baumgartner, D.M.; Lotan, J.E., comps. Ponderosa pine: the species and its management; symposium proceedings. Pullman, WA: Washington State University, Depart. of Natural Resource Sciences, Cooperative Extension: 141-147.
- Harvey, A.E.; McDonald, G.I.; Jurgensen, M.F.; Larsen, M.J. 1994. Microbes: driving forces for long-term ecological processes in the inland northwest's cedar-hemlock-white pine forests. In: Baumgartner, D.M.; Lotan, J.E.; Tonn, J.R., comps. Interior cedar-hemlock-white pine forests: ecology and management. Pullman, WA: Washington State University, Depart. of Natural Resource Sciences: 157-163.
- Harvey, A.E.; Graham, R.T.; McDonald, G.I. 1999. Tree species composition change soil organism interaction: potential effects on nutrient cycling and conservation in interior forests. In: Meurisse, R.T.; Ypsilantis, W.G.; Seybold, C., tech. eds. Proceedings: Pacific Northwest forest and rangeland soil organism symposium. Gen. Tech. Rep. PNW-GTR-461. Portland, OR: USDA Forest Service, Pacific Northwest Research Station: 137-145.
- Harvey, B.J.; Donato, D.C.; Romme, W.H.; Turner, M.G. 2013. Influence of recent bark beetle outbreak on fire severity and postfire tree regeneration in montane Douglas-fir forests. Ecology. 94(11): 2475-2486. doi:10.1890/13-0188.1
- **Hatton, J.H. 1920.** Live-stock grazing as a factor in fire protection on the national forests. Depart. Circ. 134. Washington, DC: U.S. Department of Agriculture. 11 p.
- **Haufler, J.B. 1994.** An ecological framework for planning for forest health. Journal of Sustainable Forestry. 2(3-4): 307-316. doi:10.1300/J091v02n03\_06
- Haufler, J. 2004. Fire, forest health, and birds in the Rockies. Bird Conservation: 12-13.
- **Haufler, J.B.; Mehl, C.A.; Roloff, G.J. 1996.** Using a coarse-filter approach with species assessment for ecosystem management. Wildlife Society Bulletin. 24(2): 200-208. doi:10.2307/3783108
- Haughian, S.R.; Burton, P.J.; Taylor, S.W.; Curry, C. 2012. Expected effects of climate change on forest disturbance regimes in British Columbia. BC Journal of Ecosystems and Management. 13(1): 1-24.
- Haugo, R.D.; Hall, S.A.; Gray, E.M.; Gonzalez, P.; Bakker, J.D. 2010. Influences of climate, fire, grazing, and logging on woody species composition along an elevation gradient in the eastern Cascades, Washington. Forest Ecology and Management. 260(12): 2204-2213. doi:10.1016/j.foreco.2010.09.021
- Hayes, J.L.; Quigley, T.M.; Starr, L., guest eds. 2001. Forest health and productivity in eastern Oregon and Washington. Northwest Science. 75(special issue): 1-251.
- Haynes, R.W.; Graham, R.T.; Quigley, T.M., tech. eds. 1996. A framework for ecosystem management in the interior Columbia Basin including portions of the Klamath and Great Basins. Gen. Tech. Rep. PNW-GTR-374. Portland, OR: USDA Forest Service, Pacific Northwest Research Station. 66 p.

- Haynes, R.W.; Quigley, T.M.; Clifford, J.L.; Gravenmier, R.A. 2001. Science and ecosystem management in the interior Columbia basin. Forest Ecology and Management. 153(1-3): 3-14. doi:10.1016/S0378-1127(01)00450-9
- **Hedrick, D.W.; Young, J.A.; McArthur, J.A.B.; Keniston, R.F. 1968.** Effects of forest and grazing practices on mixed coniferous forests of northeastern Oregon. Tech. Bull. 103. Corvallis, OR: Oregon State University, Agricultural Experiment Station. 24 p.
- **Heinselman, M.L. 1981.** Fire intensity and frequency as factors in the distribution and structure of northern ecosystems. Gen. Tech. Rep. WO-26. Washington, DC: USDA Forest Service: 7-57.
- **Heintzleman, B.F. 1913.** North slope sub-type of the Blue Mountains. Annual Silvical Rep. Sumpter, OR: USDA Forest Service, Whitman National Forest. Unpublished report obtained from the National Archives, College Park, Maryland; record group 95. 10 p. On file with: USDA Forest Service, Umatilla National Forest, Supervisor's Office, Pendleton, OR.
- **Hemstrom, M.A. 2001.** Vegetative patterns, disturbances, and forest health in eastern Oregon and Washington. Northwest Science. 75(Special Issue): 91-109.
- **Hendrickson, O.Q.; Burgess, D. 1989.** Nitrogen-fixing plants in a cut-over lodgepole pine stand of southern British Columbia. Canadian Journal of Forest Research. 19(7): 936-939. doi:10.1139/x89-143
- Henjum, M.G.; Karr, J.R.; Bottom D.L.; Perry, D.A.; Bednarz, J.C.; Wright, S.G.; Beckwitt, S.A.; Beckwitt, E. 1994. Interim protection for late-successional forests, fisheries, and watersheds; national forests east of the Cascade crest, Oregon, and Washington. The Wildlife Society Tech. Rev. 94-2. Bethesda, MD: The Wildlife Society. 245 p.
- Hermann, R.K.; Lavender, D.P. 1990. *Pseudotsuga menziesii* (Mirb.) Franco; Douglas-fir. In: Burns, R.M.; Honkala, B.H., tech. coords. Silvics of North America; volume 1, conifers. Agricul. Handb. 654. Washington, DC: USDA Forest Service: 527-540.
- **Hermann, R.K.; Petersen, R.G. 1969.** Root development and height increment of ponderosa pines in pumice soils of central Oregon. Forest Science. 15(3): 226-237.
- **Hessburg, P.F.; Agee, J.K. 2003.** An environmental narrative of Inland Northwest United States forests, 1800-2000. Forest Ecology and Management. 178(1-2): 23-59. doi:10.1016/S0378-1127(03)00052-5
- **Hessburg, P.F.; Mitchell, R.G.; Filip, G.M. 1994.** Historical and current roles of insects and pathogens in eastern Oregon and Washington forested landscapes. Gen. Tech. Rep. PNW-GTR-327. Portland, OR: USDA Forest Service, Pacific Northwest Research Station. 72 p.
- Hessburg, P.F.; Smith, B.G.; Kreiter, S.D.; Miller, C.A.; Salter, R.B.; McNicholl, C.H.; Hann, W.J. 1999a. Historical and current forest and range landscapes in the interior Columbia River basin and portions of the Klamath and Great basins. Part 1: linking vegetation patterns and landscape vulnerability to potential insect and pathogen disturbances. Gen. Tech. Rep. PNW-GTR-458. Portland, OR: USDA Forest Service, Pacific Northwest Research Station. 357 p.
- **Hessburg, P.F.; Smith, B.G; Salter, R.B. 1999b.** Detecting change in forest spatial patterns from reference conditions. Ecological Applications. 9(4): 1232-1252. doi:10.1890/1051-0761(1999)009[1232:DCIFSP]2.0.CO;2
- **Hessburg, P.F.; Smith, B.G.; Salter, R.B. 1999c.** Using estimates of natural variation to detect ecologically important change in forest spatial patterns: a case study, Cascade Range, eastern Washington. Res. Pap. PNW-RP-514. Portland, OR: USDA Forest Service, Pacific North-

- west Research Station. 65 p.
- Hessburg, P.F.; Smith, B.G.; Salter, R.B.; Ottmar, R.D.; Alvarado, E. 2000. Recent changes (1930s-1990s) in spatial patterns of interior northwest forests, USA. Forest Ecology and Management. 136(1-3): 53-83. doi:10.1016/S0378-1127(99)00263-7
- Hessburg, P.F.; Reynolds, K.M.; Salter, R.B.; Richmond, M.B. 2004. Using a decision support system to estimate departures of present forest landscape patterns from historical reference conditions. In: Perera, A.H.; Buse, L.J.; Weber, M.G., eds. Emulating natural forest landscape disturbances: concepts and applications. New York: Columbia University Press: 158-175.
- **Hessburg, P.F.; Agee, J.K.; Franklin, J.F. 2005.** Dry forests and wildland fires of the inland Northwest USA: contrasting the landscape ecology of the pre-settlement and modern eras. Forest Ecology and Management. 211(1-2): 117-139. doi:10.1016/j.foreco.2005.02.016
- **Hessburg, P.; Salter, R.; James, K. 2007.** Re-examining fire severity relations in pre-management era mixed conifer forests: inferences from landscape patterns of forest structure. Landscape Ecology. 22(Supplement 1): 5-24. doi:10.1007/s10980-007-9098-2
- **Hessburg, P.F.; Povak, N.A.; Salter, R.B. 2008.** Thinning and prescribed fire effects on dwarf mistletoe severity in an eastern Cascade Range dry forest, Washington. Forest Ecology and Management. 255(7): 2907-2915. doi:10.1016/j.foreco.2008.01.066
- **Hessburg, P.F.; Povak, N.A.; Salter, R.B. 2010.** Thinning and prescribed fire effects on snag abundance and spatial pattern in an eastern Cascade Range dry forest, Washington, USA. Forest Science. 56(1): 74-87.
- **Hessl, A.; Spackman, S. 1995.** Effects of fire on threatened and endangered plants: an annotated bibliography. Information and Technology Rep. 2. Washington, DC: U.S. Depart. of the Interior, National Biological Service. 51 p.
- **Hessl, A.E.; McKenzie, D.; Schellhaas, R. 2004.** Drought and Pacific Decadal Oscillation linked to fire occurrence in the inland Pacific Northwest. Ecological Applications. 14(2): 425-442. doi:10.1890/03-5019
- **Heyerdahl, E.K. 1997.** Spatial and temporal variation in historical fire regimes of the Blue Mountains, Oregon and Washington: the influence of climate. Ph.D. dissertation. Seattle, WA: University of Washington, College of Forest Resources. 224 p.
- **Heyerdahl, E.K.; Agee, J.K. 1996.** Historical fire regimes of four sites in the Blue Mountains, Oregon and Washington. Final Rep. Seattle, WA: University of Washington, College of Forest Resources. 173 p.
- **Heyerdahl, E.K.; Brubaker, L.B.; Agee, J.K. 2001.** Spatial controls of historical fire regimes: a multiscale example from the interior west, USA. Ecology. 82(3): 660-678. doi:10.1890/0012-9658(2001)082[0660:SCOHFR]2.0.CO;2
- **Heyerdahl, E.K.; Brubaker, L.B.; Agee, J.K. 2002.** Annual and decadal climate forcing of historical fire regimes in the interior Pacific Northwest, USA. Holocene. 12(5): 597-604. doi:10.1191/0959683602hl570rp
- Heyerdahl, E.K.; McKenzie, D.; Daniels, L.D.; Hessl, A.E.; Littell, J.S.; Mantua, N.J. 2008a. Climate drivers of regionally synchronous fires in the inland Northwest (1651-1900). International Journal of Wildland Fire. 17(1): 40-49. doi:10.1071/WF07024
- **Heyerdahl, E.K.; Morgan, P.; Riser, J.P. 2008b.** Crossdated fire histories (1650 to 1900) from ponderosa pine-dominated forests of Idaho and western Montana. Gen. Tech. Rep. RMRS-GTR-214WWW. Fort Collins, CO: USDA Forest Service, Rocky Mountain Research Station. 83

p.

- **Heyerdahl, E.K.; Morgan, P.; Riser, J.P. 2008c.** Multi-season climate synchronized historical fires in dry forests (1650-1900), northern Rockies, USA. Ecology. 89(3): 705-716. doi:10.1890/06-2047.1
- **Heyerdahl, E.K.; Lertzman, K.; Wong, C.M. 2012.** Mixed-severity fire regimes in dry forests of southern interior British Columbia, Canada. Canadian Journal of Forest Research. 42(1): 88-98. doi:10.1139/x11-160
- Hollenbeck, J.P.; Bate, L.J.; Saab, V.A.; Lehmkuhl, J.F. 2013. Snag distributions in relation to human access in ponderosa pine forests. Wildlife Society Bulletin. 37(2): 256-266. doi:10.1002/wsb.252
- **Holling, C.S.; Meffe, G.K. 1996.** Command and control and the pathology of natural resource management. Conservation Biology. 10(2): 328-337. doi:10.1046/j.1523-1739.1996.10020328.x
- **Hood, S.M. 2010.** Mitigating old tree mortality in long-unburned, fire-dependent forests: a synthesis. Gen. Tech. Rep. RMRS-GTR-238. Fort Collins, CO: USDA Forest Service, Rocky Mountain Research Station. 71 p.
- **Hubbard, W.F. 1904.** Forest thinning and its results. Forestry and Irrigation. (June/July): 268-271, 313-319.
- **Hudler, G.W.; Oshima, N.; Hawksworth, F.G. 1979.** Bird dissemination of dwarf mistletoe on ponderosa pine in Colorado. American Midland Naturalist. 102(2): 273-280. doi:10.2307/2424654
- **Huggett, R.J., Jr.; Abt, K.L.; Shepperd, W. 2008.** Efficacy of mechanical fuel treatments for reducing wildfire hazard. Forest Policy and Economics. 10(6): 408-414. doi:10.1016/j.forpol.2008.03.003
- **Humphrey, R.R. 1943.** A history of range use and its relation to soil and water losses on the Walla River watershed, Washington and Oregon. Northwest Science. 17: 82-87.
- **Hunter, M.L., Jr. 1990.** Wildlife, forests, and forestry: principles of managing forests for biological diversity. Englewood Cliffs, NJ: Regents/Prentice Hall. 370 p. isbn:0-13-959479-5
- **Hunter, M.L., ed. 1999.** Maintaining biodiversity in forest ecosystems. Cambridge, UK: Cambridge University Press. 550 p. isbn:0-521-63768-6
- **Huntzinger, M. 2003.** Effects of fire management practices on butterfly diversity in the forested western United States. Biological Conservation. 113(1): 1-12. doi:10.1016/S0006-3207(02)00356-7
- **Hurteau, M.; North, M. 2008.** Mixed-conifer understory response to climate change, nitrogen, and fire. Global Change Biology. 14(7): 1543-1552. doi:10.1111/j.1365-2486.2008.01584.x
- **Hurteau, M.D.; North, M. 2010.** Carbon recovery rates following different wildfire risk mitigation treatments. Forest Ecology and Management. 260(5): 930-937. doi:10.1016/j.foreco.2010.06.015
- **Hurteau, M.D.; Brooks, M.L. 2011.** Short- and long-term effects of fire on carbon in US dry temperate forest systems. BioScience. 61(2): 139-146. doi:10.1525/bio.2011.61.2.9
- **Hurteau, M.D.; Koch, G.W.; Hungate, B.A. 2008a.** Carbon protection and fire risk reduction: toward a full accounting of forest carbon offsets. Frontiers in Ecology and the Environment. 6(9): 493-498. doi:10.1890/070187
- Hurteau, S.R.; Sisk, T.D.; Block, W.M.; Dickson, B.G. 2008b. Fuel-reduction treatment effects on

- avian community structure and diversity. Journal of Wildlife Management. 72(5): 1168-1174. doi:10.2193/2007-351
- **Hurteau, M.D.; Stoddard, M.T.; Fulé, P.Z. 2011.** The carbon costs of mitigating high-severity wildfire in southwestern ponderosa pine. Global Change Biology. 17(4): 1516-1521. doi:10.1111/j.1365-2486.2010.02295.x
- **Hutto, R.L. 2008.** The ecological importance of severe wildfires: some like it hot. Ecological Applications. 18(8): 1827-1834. doi:10.1890/08-0895.1
- Innes, J.C.; North, M.P.; Williamson, N. 2006. Effect of thinning and prescribed fire restoration treatments on woody debris and snag dynamics in a Sierran old-growth, mixed-conifer forest. Canadian Journal of Forest Research. 36(12): 3183-3193. doi:10.1139/x06-184
- **Ireland, K.B.; Stan, A.B.; Fulé, P.Z. 2012.** Bottom-up control of a northern Arizona ponderosa pine forest fire regime in a fragmented landscape. Landscape Ecology. 27(7): 983-997. doi:10.1007/s10980-012-9753-0
- **Irving, W. 1837.** The adventures of Captain Bonneville, U.S.A, in the Rocky Mountains and the far West. 357 p. [Reprinted in 2001 by Binfords and Mort Publishers, Portland, OR.]
- **Irwin, L.L.; Cook, J.G.; Riggs, R.A.; Skovlin, J.M. 1994.** Effects of long-term grazing by big game and livestock in the Blue Mountains forest ecosystems. Gen. Tech. Rep. PNW-GTR-325. Portland, OR: USDA Forest Service, Pacific Northwest Research Station. 49 p.
- Jaenicke, A.J.; Foerster, M.H. 1915. The influence of a western yellow pine forest on the accumulation and melting of snow. Monthly Weather Review. 43(3): 115-126. doi:10.1175/1520-0493(1915)43<115:TIOAWY>2.0.CO;2
- Jain, T.B.; Battaglia, M.A.; Han, H.-S.; Graham, R.T.; Keyes, C.R.; Fried, J.; Sandquist, J.E. 2012. A comprehensive guide to fuel management practices for dry mixed conifer forests in the northwestern United States. Gen. Tech. Rep. RMRS-GTR-292. Fort Collins, CO: USDA Forest Service, Rocky Mountain Research Station. 331 p.
- **Jaindl, R.G.; Quigley, T.M. 1995.** Search for a solution: sustaining the land, people, and economy of the Blue Mountains. Washington, DC: American Forests. 316 p.
- Jameson, D.A. 1968. Species interactions of growth inhibitors in native plants of northern Arizona. Res. Note RM-11. Fort Collins, CO: USDA Forest Service, Rocky Mountain Forest and Range Experiment Station. 2 p.
- **Jemison, G.M. 1934.** The significance of the effect of stand density upon the weather beneath the canopy. Journal of Forestry. 32(4): 446-451.
- Jenkins, S.E.; Sieg, C.H.; Anderson, D.E.; Kaufman, D.S.; Pearthree, P.A. 2011. Late Holocene geomorphic record of fire in ponderosa pine and mixed-conifer forests, Kendrick Mountain, northern Arizona, USA. International Journal of Wildland Fire. 20(1): 125-141. doi:10.1071/WF09093
- Jennings, M.; Loucks, O.; Peet, R.; Faber-Langendoen, D.; Glenn-Lewin, D.; Grossman, D.; Damman, A.; Barbour, M.; Pfister, R.; Walker, M.; Talbot, S.; Walker, J.; Hartshorn, G.; Waggoner, G.; Abrams, M.; Hill, A.; Roberts, D.; Tart, D.; Rejmanek, M. 2003. Guidelines for describing associations and alliances of the U.S. national vegetation classification; version 3 (November 25, 2003). Washington, DC: Ecological Society of America. 152 p.
- **Johnson, P.C. 1966.** Some causes of natural tree mortality in old-growth ponderosa pine stands in western Montana. Res. Note INT-51. Ogden, UT: USDA Forest Service, Intermountain Forest and Range Experiment Station. 4 p.

- **Johnson, P.C. 1972.** Bark beetle risk in mature ponderosa pine forests in western Montana. Res. Pap. INT-119. Ogden, UT: USDA Forest Service, Intermountain Forest and Range Experiment Station. 32 p.
- **Johnson, C.G., Jr. 1994.** Forest health in the Blue Mountains: a plant ecologist's perspective on ecosystem processes and biological diversity. Gen. Tech. Rep. PNW-GTR-339. Portland, OR: USDA Forest Service, Pacific Northwest Research Station. 24 p.
- **Johnson, C.G., Jr. 1998.** Vegetation response after wildfires in national forests of northeastern Oregon. Tech. Pub. R6-NR-ECOL-TP-06-98. Portland, OR: USDA Forest Service, Pacific Northwest Region. 155 p.
- **Johnson, C.G., Jr. 2004.** Alpine and subalpine vegetation of the Wallowa, Seven Devils and Blue Mountains. Tech. Publ. R6-NR-ECOL-TP-03-04. Portland, OR: USDA Forest Service, Pacific Northwest Region. 612 p.
- **Johnson, C.G., Jr.; Clausnitzer, R.R. 1992.** Plant associations of the Blue and Ochoco Mountains. Tech. Pub. R6-ERW-TP-036-92. Portland, OR: USDA Forest Service, Pacific Northwest Region, Wallowa-Whitman National Forest. 164 p.
- **Johnson, M.C.; Peterson, D.L. 2005.** Forest fuel treatments in western North America: merging silviculture and fire management. Forestry Chronicle. 81(3): 365-368. doi:10.5558/tfc81365-3
- **Johnson, C.G., Jr.; Simon, S.A. 1987.** Plant associations of the Wallowa-Snake province. Tech. Publ. R6-ECOL-TP-225b-86. Baker City, OR: USDA Forest Service, Pacific Northwest Region, Wallowa-Whitman National Forest. 272 p.
- **Johnson, C.G., Jr.; Swanson, D.K. 2005.** Bunchgrass plant communities of the Blue and Ochoco Mountains: a guide for managers. Gen. Tech. Rep. PNW-GTR-641. Portland, OR: USDA Forest Service, Pacific Northwest Research Station. 119 p.
- Johnson, C.G., Jr.; Clausnitzer, R.R.; Mehringer, P.J.; Oliver, C.D. 1994. Biotic and abiotic processes of eastside ecosystems: the effects of management on plant and community ecology, and on stand and landscape vegetation dynamics. Gen. Tech. Rep. PNW-GTR-322. Portland, OR: USDA Forest Service, Pacific Northwest Research Station. 66 p.
- Johnson, K.N.; Agee, J.; Beschta, R.; Beuter, J.; Gregory, S.; Kellogg, L.; McComb, W.; Sedell, J.; Schowalter, T.; Tesch, S. 1995. Forest health and timber harvest on national forests in the Blue Mountains of Oregon: a report to Governor Kitzhaber. Corvallis, OR: Oregon State University, College of Forestry. 51 p.
- **Johnson, D.W.; Susfalk, R.B.; Dahlgren, R.A.; Klopatek, J.M. 1998.** Fire is more important than water for nitrogen fluxes in semi-arid forests. Environmental Science and Policy. 1(2): 79-86. doi:10.1016/S1462-9011(98)00008-2
- Johnson, D.W.; Murphy, J.F.; Susfalk, R.B.; Caldwell, T.G.; Miller, W.W.; Walker, R.F.; Powers, R.F. 2005. The effects of wildfire, salvage logging, and post-fire N-fixation on the nutrient budgets of a Sierran forest. Forest Ecology and Management. 220(1-3): 155-165. doi:10.1016/j.foreco.2005.08.011
- **Johnson, M.C.; Peterson, D.L.; Raymond, C.L. 2007.** Guide to fuel treatments in dry forests of the western United States: assessing forest structure and fire hazard. Gen. Tech. Rep. PNW-GTR-686. Portland, OR: USDA Forest Service, Pacific Northwest Research Station. 322 p.
- **Johnson, M.C.; Kennedy, M.C.; Peterson, D.L. 2011.** Simulating fuel treatment effects in dry forests of the western United States: testing the principles of a fire-safe forest. Canadian Journal of Forest Research. 41(5): 1018-1030. doi:10.1139/x11-032

- Johnston, V.R. 1970. The ecology of fire. Audubon. 72: 76-119.
- Joyce, L.A.; Blate, G.M.; Littell, J.S.; McNulty, S.G.; Millar, C.I.; Moser, S.C.; Neilson, R.P.; O'Halloran, K.; Peterson, D.L. 2008. National forests. In: Julius, S.H.; West, J.M., eds. Preliminary review of adaptation options for climate-sensitive ecosystems and resources. Washington, DC: U.S. Environmental Protection Agency: 3-1 to 3-127.
- Joyce, L.; Blate, G.; McNulty, S.; Millar, C.; Moser, S.; Neilson, R.; Peterson, D. 2009. Managing for multiple resources under climate change: national forests. Environmental Management. 44(6): 1022-1032. doi:10.1007/s00267-009-9324-6
- **Kalabokidis, K.D.; Omi, P.N. 1998.** Reduction of fire hazard through thinning/residue disposal in the urban interface. International Journal of Wildland Fire. 8(1): 29-35.
- **Karl, T.R.; Melillo, J.M.; Peterson, T.C. 2009.** Global climate change impacts in the United States. New York: Cambridge University Press. 188 p. isbn:978-0-521-14407-0
- Kashian, D.M.; Romme, W.H.; Tinker, D.B.; Turner, M.G.; Ryan, M.G. 2006. Carbon storage on landscapes with stand-replacing fires. BioScience. 56(7): 598-606. doi:10.1641/0006-3568(2006)56[598:CSOLWS]2.0.CO;2
- **Kauffman, J.B. 1990.** Ecological relationships of vegetation and fire in Pacific Northwest forests. In: Walstad, J.D.; Radosevich, S.R.; Sandberg, D.V., eds. Natural and prescribed fire in Pacific Northwest forests. Corvallis, OR: Oregon State University Press: 39-52.
- **Kauffman, J.B. 2004.** Death rides the forest: perceptions of fire, land use, and ecological restoration of western forests. Conservation Biology. 18(4): 878-882.
- **Kaufmann, M.R. 1996.** To live fast or not: growth, vigor and longevity of old-growth ponderosa pine and lodgepole pine trees. Tree Physiology. 16(1-2): 139-144. doi:10.1093/treephys/16.1-2.139
- Kaufmann, M.R.; Graham, R.T.; Boyce, D.A., Jr.; Moir, W.H.; Perry, L.; Reynolds, R.T.; Bassett, R.L.; Mehlhop, P.; Edminster, C.B.; Block, W.M.; Corn, P.S. 1994. An ecological basis for ecosystem management. Gen. Tech. Rep. RM-246. Fort Collins, CO: USDA Forest Service, Rocky Mountain Forest and Range Experiment Station. 22 p.
- **Kaufmann, M.R.; Regan, C.M.; Brown, P.M. 2000.** Heterogeneity in ponderosa pine/Douglas-fir forests: age and size structure in unlogged and logged landscapes of central Colorado. Canadian Journal of Forest Research. 30(5): 698-711. doi:10.1139/x99-255
- **Kaufmann, M.R.; Romme, W.R.; Ryan, K.; Fulé, P.Z. 2002.** Restoration of ponderosa pine forests in the interior western United States after logging, grazing, and fire suppression. In: Proceedings of the IUFRO conference on restoration of boreal and temperate forests: documenting forest restoration knowledge and practices in boreal and temperate ecosystems. Denmark: Danish Center for Forest, Landscape and Planning: 60-61.
- Kaufmann, M.R.; Huckaby, L.S.; Fornwalt, P.J.; Stoker, J.M.; Romme, W.H. 2003. Using tree recruitment patterns and fire history to guide restoration of an unlogged ponderosa pine/ Douglas-fir landscape in the southern Rocky Mountains after a century of fire suppression. Forestry. 76(2): 231-241. doi:10.1093/forestry/76.2.231
- Kaufmann, M.R.; Binkley, D.; Fulé, P.Z.; Johnson, M.; Stephens, S.L.; Swetnam, T.W. 2007. Defining old growth for fire-adapted forests of the western United States. Ecology and Society. 12(2): article 15 (18 p).
- **Kay, C.E. 1994.** Aboriginal overkill: the role of native Americans in structuring western ecosystems. Human Nature. 5(4): 359-398. doi:10.1007/BF02734166

- **Kay, C.E.; Simmons, R.T., eds. 2002.** Wilderness and political ecology: aboriginal influences and the original state of nature. Salt Lake City, UT: University of Utah Press. 342 p. isbn:0-87480-719-0
- **Keane, R.E.; Arno, S.F.; Brown, J.K. 1990.** Simulating cumulative fire effects in ponderosa pine/Douglas-fir forests. Ecology. 71(1): 189-203. doi:10.2307/1940259
- **Keane, R.E.; Morgan, P., Running, S.W. 1996.** FIRE-BGC A mechanistic ecological process model for simulating fire succession on coniferous forest landscapes of the northern Rocky Mountains. Res. Pap. INT-RP-484. Ogden, UT: USDA Forest Service, Intermountain Research Station. 122 p.
- Keane, R.E.; Ryan, K.C.; Veblen, T.T.; Allen, C.D.; Logan, J.; Hawkes, B. 2002. Cascading effects of fire exclusion in Rocky Mountain ecosystems: a literature review. Gen. Tech. Rep. RMRS-GTR-91. Fort Collins, CO: USDA Forest Service, Rocky Mountain Research Station. 24 p.
- **Keane, R.E.; Arno, S.; Dickinson, L.J. 2006.** The complexity of managing fire-dependent ecosystems in wilderness: relict ponderosa pine in the Bob Marshall Wilderness. Ecological Restoration. 24(2): 71-78. doi:10.3368/er.24.2.71
- **Keeling, E.G.; Sala, A. 2012.** Changing growth response to wildfire in old-growth ponderosa pine trees in montane forests of north central Idaho. Global Change Biology. 18(3): 1117-1126. doi:10.1111/j.1365-2486.2011.02574.x
- **Keeling, E.G.; Sala, A.; DeLuca, T.H. 2006.** Effects of fire exclusion on forest structure and composition in unlogged ponderosa pine/Douglas-fir forests. Forest Ecology and Management. 237(1-3): 418-428. doi:10.1016/j.foreco.2006.09.064
- **Keeling, E.G.; Sala, A.; DeLuca, T.H. 2011.** Lack of fire has limited physiological impact on old-growth ponderosa pine in dry montane forests of north-central Idaho. Ecological Applications. 21(8): 3227-3237. doi:10.1890/10-1221.1
- **Keen, F.P. 1936.** Relative susceptibility of ponderosa pines to bark-beetle attack. Journal of Forestry. 34(10): 919-927.
- **Keen, F.P. 1937.** Climatic cycles in eastern Oregon as indicated by tree rings. Monthly Weather Review. 65(5): 175-188. doi:10.1175/1520-0493(1937)65<175:CCIEOA>2.0.CO;2
- **Keen, F.P. 1950.** The influence of insects on ponderosa pine silviculture. Journal of Forestry. 48(3): 186-188.
- **Kegley, S.J.; Livingston, R.L.; Gibson, K.E. 1997.** Pine engraver, *Ips pini* (Say), in the western United States. Forest Insect & Disease Leaflet 122. [Place of publication unknown]: USDA Forest Service. 8 p.
- **Kelly, A.; Powell, D.C.; Riggs, R.A. 2005.** Predicting potential natural vegetation in an interior northwest landscape using classification tree modeling and a GIS. Western Journal of Applied Forestry. 20(2): 117-127.
- **Kelsey, R.G. 2001.** Chemical indicators of stress in trees: their ecological significance and implication for forestry in eastern Oregon and Washington. Northwest Science. 75(Special Issue): 70-76.
- **Kelsey, R.G.; Harrington, M.G. 1979.** A search for phytotoxins influencing germination and early growth of ponderosa pine. Res. Pap. INT-216. Ogden, UT: USDA Forest Service, Intermountain Forest and Range Experiment Station. 28 p.
- **Kennedy, P.L.; Fontaine, J.B. 2009.** Synthesis of knowledge on the effects of fire and fire surrogates on wildlife in U.S. dry forests. Special Report 1096. Corvallis, OR: Oregon State Univer-

- sity, Agricultural Experimental Station. 132 p.
- **Kent, W.H.B. 1904.** The proposed Wenaha Forest Reserve, Washington and Oregon: examination and report. Unpublished typescript report obtained from the National Archives, College Park, MD; record group 95. 22 p. On file with: USDA Forest Service, Umatilla National Forest, Supervisor's Office, Pendleton, OR.
- **Kenworthy, T. 1992.** 'Unraveling' of ecosystem looms in Oregon forests: scientists say recovery could take century. Washington, DC: Washington Post, Friday, May 15<sup>th</sup>, page A01.
- **Kernan, J.T.; Hessl, A.E. 2010.** Spatially heterogeneous estimates of fire frequency in ponderosa pine forests of Washington, USA. Fire Ecology. 6(3): 117-135. doi:10.4996/fireecology.0603117
- **Kerns, B.K.; Westlind, D.J. 2013.** Effect of season and interval of prescribed burn on ponderosa pine butterfly defoliation patterns. Canadian Journal of Forest Research. 43(10): 979-983. doi:10.1139/cjfr-2013-0153
- **Kerns, B.K.; Moore, M.M.; Timpson, M.E.; Hart, S.C. 2003.** Soil properties associated with vegetation patches in a *Pinus ponderosa*—bunchgrass mosaic. Western North American Naturalist. 63(4): 452-462.
- **Kerns, B.K.; Thies, W.G.; Niwa, C.G. 2006.** Season and severity of prescribed burn in ponderosa pine forests: implications for understory native and exotic plants. Ecoscience. 13(1): 44-55. doi:10.2980/1195-6860(2006)13[44:SASOPB]2.0.CO;2
- **Kerns, B.K.; Buonopane, M.; Thies, W.G.; Niwa, C. 2011.** Reintroducing fire into a ponderosa pine forest with and without cattle grazing: understory vegetation response. Ecosphere. 2(5): art59 (23 p). doi:10.1890/ES10-00183.1
- **Keyes, C.R. 1996.** Stand structures and silvicultural strategies to prevent crown fires in northern Rocky Mountain forests. M.S. thesis. Missoula, MT: University of Montana. 116 p.
- **Keyes, M.R.; Grier, C.C. 1981.** Above- and below-ground net production in 40-year-old Douglasfir stands on low and high productivity sites. Canadian Journal of Forest Research. 11(3): 599-605. doi:10.1139/x81-082
- **Keyes, C.R.; Acker, S.A.; Greene, S.E. 2001.** Overstory and shrub influences on seedling recruitment patterns in an old-growth ponderosa pine stand. Northwest Science. 75(3): 204-210.
- **Keyes, C.R.; Maguire, D.A.; Tappeiner, J.C. 2007.** Observed dynamics of ponderosa pine (*Pinus ponderosa* var. *ponderosa* Dougl. ex Laws.) seedling recruitment in the Cascade Range, USA. New Forests. 34(1): 95-105. doi:10.1007/s11056-007-9041-z
- **Kie, J.G.; Lehmkuhl, J.F. 2001.** Herbivory by wild and domestic ungulates in the intermountain west. Northwest Science. 75(Special Issue): 55-61.
- **Kimmerer, R.W.; Lake, F.K. 2001.** The role of indigenous burning in land management. Journal of Forestry. 99(11): 36-41.
- **Kimmins, J.P. 1997.** Forest ecology; a foundation for sustainable management. 2<sup>nd</sup> edition. Upper Saddle River, NJ: Prentice Hall. 596 p. isbn:0-02-364071-5
- **Kitzhaber, J.A.; Forsgren, H.; Zielinski, E. 2001.** An 11-point strategy for restoring eastern Oregon forests, watersheds and communities (dated April 13). Three-page enclosure with a memorandum to Forest Supervisors and District Managers (file code 2510; memo dated June 14, 2001).
- **Klemmedson, J.O. 1979.** Ecological importance of actinomycete-nodulated plants in the western United States. Botanical Gazette. 140(Supplement): S91-S96. doi:10.2307/2474210

- **Klenner, W.; Arsenault, A. 2009.** Ponderosa pine mortality during a severe bark beetle (Coleoptera: Curculionidae, Scolytinae) outbreak in southern British Columbia and implications for wildlife habitat management. Forest Ecology and Management. 258(Supplement): S5-S14. doi:10.1016/j.foreco.2009.08.035
- **Klenner, W.; Sullivan, T.P. 2009.** Partial and clearcut harvesting of dry Douglas-fir forests: Implications for small mammal communities. Forest Ecology and Management. 257(3): 1078-1086. doi:10.1016/j.foreco.2008.11.012
- **Klenner, W.; Walton, R. 2009.** Landscape-level habitat supply modelling to develop and evaluate management practices that maintain diverse forest values in a dry forest ecosystem in southern British Columbia. Forest Ecology and Management. 258(Supplement): S146-S157. doi:10.1016/j.foreco.2009.07.047
- **Klenner, W.; Kurz, W.; Beukema, S. 2000.** Habitat patterns in forested landscapes: management practices and the uncertainty associated with natural disturbances. Computers and Electronics in Agriculture. 27(1-3): 243-262. doi:10.1016/S0168-1699(00)00110-1
- **Klenner, W.; Walton, R.; Arsenault, A.; Kremsater, L. 2008.** Dry forests in the southern interior of British Columbia: historic disturbances and implications for restoration and management. Forest Ecology and Management. 256(10): 1711-1722. doi:10.1016/j.foreco.2008.02.047
- **Kloor, K. 2000.** Returning America's forests to their 'natural' roots. Science. 287(5453): 573-575. doi:10.1126/science.287.5453.573
- **Knapp, P.A.; Soulé, P.T. 1998.** Recent *Juniperus occidentalis* (western juniper) expansion on a protected site in central Oregon. Global Change Biology. 4(3): 347-357. doi:10.1046/j.1365-2486.1998.00160.x
- **Knapp, E.E.; Schwilk, D.W.; Kane, J.M.; Keeley, J.E. 2007.** Role of burning season on initial understory vegetation response to prescribed fire in a mixed conifer forest. Canadian Journal of Forest Research. 37(1): 11-22. doi:10.1139/x06-200
- **Knapp, E.E.; Skinner, C.N.; North, M.P.; Estes, B.L. 2013.** Long-term overstory and understory change following logging and fire exclusion in a Sierra Nevada mixed-conifer forest. Forest Ecology and Management. 310: 903-914. doi:10.1016/j.foreco.2013.09.041
- Knudson, R. 1980. Ancient peoples of the Columbia plateau. Journal of Forestry. 78(8): 477-479.
- **Knutson, D.M.; Toevs, W.J. 1972.** Dwarf mistletoe reduces root growth of ponderosa pine seed-lings. Forest Science. 18(4): 323-324.
- **Kobziar, L.N.; McBride, J.R.; Stephens, S.L. 2009.** The efficacy of fire and fuels reduction treatments in a Sierra Nevada pine plantation. International Journal of Wildland Fire. 18(7): 791-801. doi:10.1071/WF06097
- **Koch, E. 1923.** The inferior species in the white pine type in Montana and Idaho. Journal of Forestry. 21(6): 588-599.
- **Kolb, P.F.; Robberecht, R. 1996.** *Pinus ponderosa* seedling establishment and the influence of competition with the bunchgrass *Agropyron spicatum*. International Journal of Plant Sciences. 157(4): 509-515. doi:10.2307/2475256
- **Kolb, P.F.; Adams, D.L.; McDonald, G.I. 1998a.** Impacts of fire exclusion on forest dynamics and processes in central Idaho. In: Pruden, T.L.; Brennan, L.A., eds. Fire in ecosystem management: shifting the paradigm from suppression to prescription. Tallahassee, FL: Tall Timbers Research Station: 210-218.
- Kolb, T.E.; Holmberg, K.M.; Wagner, M.R.; Stone, J.E. 1998b. Regulation of ponderosa pine foli-

- ar physiology and insect resistance mechanisms by basal area treatments. Tree Physiology. 18(6): 375-381. doi:10.1093/treephys/18.6.375
- Kolb, T.E.; Agee, J.K.; Fule, P.Z.; McDowell, N.G.; Pearson, K.; Sala, A.; Waring, R.H. 2007. Perpetuating old ponderosa pine. Forest Ecology and Management. 249(3): 141-157. doi:10.1016/j.foreco.2007.06.002
- **Konoshima, M.; Albers, H.J.; Montgomery, C.A.; Arthur, J.L. 2010.** Optimal spatial patterns of fuel management and timber harvest with fire risk. Canadian Journal of Forest Research. 40(1): 95-108. doi:10.1139/X09-176
- **Korb, J.E.; Fulé, P.Z.; Wu, R. 2013.** Variability of warm/dry mixed conifer forests in southwestern Colorado, USA: Implications for ecological restoration. Forest Ecology and Management. 304: 182-191. doi:10.1016/j.foreco.2013.04.028
- **Korstian, C.F. 1924a.** A silvical comparison of the Pacific coast and Rocky Mountain forms of western yellow pine. American Journal of Botany. 11(5): 318-324.
- **Korstian, C.F. 1924b.** Growth on cut-over and virgin western yellow pine lands in central Idaho. Journal of Agricultural Research. 28(11): 1139-1148.
- **Korstian, C.F.; Baker, F.S. 1922.** Is Douglas fir replacing western yellow pine in central Idaho? Journal of Forestry. 20(7): 755-764.
- **Kozma, J.M. 2011.** Composition of forest stands used by white-headed woodpeckers for nesting in Washington. Western North American Naturalist. 71(1): 1-9. doi:10.3398/064.071.0101
- **Kozma, J.M. 2012.** Nest-site characteristics of three woodpecker species in managed ponderosa pine forests of the eastern Cascade range. Northwestern Naturalist. 93(2): 111-119. doi:10.1898/nwn11-10.1
- **Kramer, H.J. 1938.** A brief history of the pine industry of Union, Wallowa, Baker, and Grant counties of Oregon. M.A. thesis. Eugene, OR: University of Oregon. 76 p.
- **Krannitz, P.G.; Duralia, T.E. 2004.** Cone and seed production in *Pinus ponderosa*: a review. Western North American Naturalist. 64(2): 208-218.
- **Krieger, D.J. 2001.** Economic value of forest ecosystem services: a review. Washington, DC: The Wilderness Society. 31 p.
- Landres, P.B.; Morgan, P.; Swanson, F.J. 1999. Overview of the use of natural variability concepts in managing ecological systems. Ecological Applications. 9(4): 1179-1188. doi:10.1890/1051-0761(1999)009[1179:OOTUON]2.0.CO;2
- Langenheim, J.H. 1990. Plant resins. American Scientist. 78 (1): 16-24.
- **Langille, H.D. 1903.** The proposed Heppner Forest Reserve, Oregon. Unpublished typescript report obtained from the National Archives, College Park, MD; record group 95. 32 p. On file with: USDA Forest Service, Umatilla National Forest, Supervisor's Office, Pendleton, OR.
- **Langille, H.D. 1906.** Report on the proposed Blue Mountains Forest Reserve. Unpublished typescript report obtained from the National Archives, College Park, MD; record group 95. 40 p. On file with: USDA Forest Service, Umatilla National Forest, Supervisor's Office, Pendleton, OR.
- **Langston, N. 1995.** Forest dreams, forest nightmares: the paradox of old growth in the inland west. Seattle, WA: University of Washington Press. 368 p. isbn:0-295-97456-7
- **Larson, A.J.; Churchill, D. 2012.** Tree spatial patterns in fire-frequent forests of western North America, including mechanisms of pattern formation and implications for designing fuel reduction and restoration treatments. Forest Ecology and Management. 267: 74-92.

- doi:10.1016/j.foreco.2011.11.038
- **Larson, D.; Mirth, R. 1998.** Potential for using small-diameter ponderosa pine: a wood fiber projection. Forest Products Journal. 48(6): 37-42.
- Larson, M.M.; Schubert, G.H. 1969. Root competition between ponderosa pine seedlings and grass. Res. Pap. RM-54. Fort Collins, CO: USDA Forest Service, Rocky Mountain Forest and Range Experiment Station. 12 p.
- **Larson, A.J.; Stover, K.C.; Keyes, C.R. 2012.** Effects of restoration thinning on spatial heterogeneity in mixed-conifer forest. Canadian Journal of Forest Research. 42(8): 1505-1517. doi:10.1139/x2012-100
- Larson, A.J.; Belote, R.T.; Cansler, C.A.; Parks, S.A.; Dietz, M.S. 2013. Latent resilience in ponderosa pine forest: effects of resumed frequent fire. Ecological Applications. 23(6): 1243-1249. doi:10.1890/13-0066.1
- Laudenslayer, W.F., Jr.; Darr, H.H.; Smith, S. 1989. Historical effects of forest management practices on eastside pine communities in northeastern California. In: Tecle, A.; Covington, W.W.; Hamre, R.H., tech. coords. Multiresource management of ponderosa pine forests. Gen. Tech. Rep. RM-185. Fort Collins, CO: USDA Forest Service, Rocky Mountain Forest and Range Experiment Station: 26-34.
- **Laughlin, D.C.; Abella, S.R. 2007.** Abiotic and biotic factors explain independent gradients of plant community composition in ponderosa pine forests. Ecological Modelling. 205(1-2): 231-240. doi:10.1016/j.ecolmodel.2007.02.018
- Laughlin, D.C.; Bakker, J.D.; Stoddard, M.T.; Daniels, M.L.; Springer, J.D.; Gildar, C.N.; Green, A.M.; Covington, W.W. 2004. Toward reference conditions: wildfire effects on flora in an old-growth ponderosa pine forest. Forest Ecology and Management. 199(1): 137-152. doi:10.1016/j.foreco.2004.05.034
- Laughlin, D.C.; Moore, M.M.; Bakker, J.D.; Casey, C.A.; Springer, J.D.; Fulé, P.Z.; Covington, W.W. 2006. Assessing targets for the restoration of herbaceous vegetation in ponderosa pine forests. Restoration Ecology. 14(4): 548-560. doi:10.1111/j.1526-100X.2006.00166.x
- **Laverty, L.; Williams, J. 2000.** Protecting people and sustaining resources in fire-adapted ecosystems: a cohesive strategy. Washington, DC: USDA Forest Service. 85 p.
- **Lehmann, J.; Joseph, S., eds. 2009.** Biochar for environmental management: science and technology. Sterling, VA: Earthscan. 416 p. isbn:978-1-84407-658-1
- **Lehmkuhl, J.F.; Hessburg, P.F.; Everett, R.L.; Huff, M.H.; Ottmar, R.D. 1994.** Historical and current forest landscapes of eastern Oregon and Washington. Part 1: Vegetation pattern and insect and disease hazards. Gen. Tech. Rep. PNW-GTR-328. Portland, OR: USDA Forest Service, Pacific Northwest Research Station. 88 p.
- Lehmkuhl, J.F.; Kennedy, M.; Ford, E.D.; Singleton, P.H.; Gaines, W.L.; Lind, R.L. 2007. Seeing the forest for the fuel: integrating ecological values and fuels management. Forest Ecology and Management. 246(1): 73-80. doi:10.1016/j.foreco.2007.03.071
- **Lesica, P. 1996.** Using fire history models to estimate proportions of old growth forest in northwest Montana, USA. Biological Conservation. 77(1): 33-39. doi:10.1016/0006-3207(95)00130-1
- **LeVan-Green, S.L.; Livingston, J. 2001.** Exploring the uses for small-diameter trees. Forest Products Journal. 51(9): 10-21.
- LeVan-Green, S.L.; Livingston, J.M. 2003. Uses for small-diameter and low-value forest thin-

- nings. Ecological Restoration. 21(1): 34-38. doi:10.3368/er.21.1.34
- **Lezberg, A.L.; Battaglia, M.A.; Shepperd, W.D.; Schoettle, A.W. 2008.** Decades-old silvicultural treatments influence surface wildfire severity and post-fire nitrogen availability in a ponderosa pine forest. Forest Ecology and Management. 255(1): 49-61. doi:10.1016/j.foreco.2007.08.019
- **Ligon, J.D. 1973.** Foraging behavior of the white-headed woodpecker in idaho. Auk. 90(4): 862-869. doi:10.2307/4084366
- **Lillebo, T. 2012.** Restoring eastern Oregon's dry forests: a practical guide for ecological restoration. Place of publication unknown: Oregon Wild. 15 p.
- **Lindgren, W. 1901.** The gold belt of the Blue Mountains of Oregon. In: Twenty-second annual report of the United States Geological Survey to the Secretary of the Interior; 1900-1901. Part II—ore deposits. Washington, DC: Government Printing Office: 551-776.
- **Littell, J.S.; McKenzie, D.; Peterson, D.L.; Westerling, A.L. 2009.** Climate and wildfire area burned in western U.S. ecoprovinces, 1916-2003. Ecological Applications. 19(4): 1003-1021. doi:10.1890/07-1183.1
- **Lloret, F.; Keeling, E.G.; Sala, A. 2011.** Components of tree resilience: effects of successive low-growth episodes in old ponderosa pine forests. Oikos. 120(12): 1909-1920. doi:10.1111/j.1600-0706.2011.19372.x
- **Lomax, A.L. 1928.** History of pioneer sheep husbandry in Oregon. Oregon Historical Quarterly. 29(2): 99-143.
- Long, J.N.; Smith, F.W. 1984. Relation between size and density in developing stands: a description and possible mechanisms. Forest Ecology and Management. 7(3): 191-206. doi:10.1016/0378-1127(84)90067-7
- **Long, J.N.; Dean, T.J.; Roberts, S.D. 2004.** Linkages between silviculture and ecology: examination of several important conceptual models. Forest Ecology and Management. 200(1-3): 249-261. doi:10.1016/j.foreco.2004.07.005
- **Long, R.A.; Rachlow, J.L.; Kie, J.G.; Vavra, M. 2008.** Fuels reduction in a western coniferous forest: effects on quantity and quality of forage for elk. Rangeland Ecology and Management. 61(3): 302-313. doi:10.2111/07-046.1
- **Lowdermilk, W.C. 1953.** Conquest of the land through 7,000 years. Agric. Infor. Bull. No. 99. Washington, DC: U.S. Depart. of Agriculture, Soil Conservation Service. 30 p.
- Lucas, E. 1992. Bugged to death. Pacific Northwest. (March): 7, 10.
- **Lucas, E. 1993.** Burning question: thinning and fire prescribed for pest-infested forests. Horizon Magazine. 4(3): 12-13, 28, 30-31.
- **Lunan, J.S.; Habeck, J.R. 1973.** The effects of fire exclusion on ponderosa pine communities in Glacier National Park, Montana. Canadian Journal of Forest Research. 3(4): 574-579. doi:10.1139/x73-084
- Lydersen, J.M.; North, M.P.; Knapp, E.E.; Collins, B.M. 2013. Quantifying spatial patterns of tree groups and gaps in mixed-conifer forests: Reference conditions and long-term changes following fire suppression and logging. Forest Ecology and Management. 304: 370-382. doi:10.1016/j.foreco.2013.05.023
- **Lynch, D.L.; Romme, W.H.; Floyd, M.L. 2000.** Forest restoration in southwestern ponderosa pine. Journal of Forestry. 98(8): 17-24.
- Lyon, L.J. 1971. Vegetal development following prescribed burning of Douglas-fir in south-

- central Idaho. Res. Pap. INT-105. Ogden, UT: USDA Forest Service, Intermountain Forest and Range Experiment Station. 30 p.
- **MacCleery, D.W. 1992.** American forests: a history of resiliency and recovery. FS-540. Durham, NC: USDA Forest Service; Forest History Society. 59 p.
- MacCleery, D.W. 1995. The way to a healthy future for National Forest ecosystems in the West: What role can silviculture and prescribed fire play? In: Eskew, L.G., comp. Forest health through silviculture: proceedings of the 1995 National Silviculture Workshop. Gen. Tech. Rep. RM-GTR-267. USDA Forest Service, Rocky Mountain Forest and Range Experiment Station, Fort Collins, CO: 37-45.
- Macias Fauria, M.; Johnson, E.A. 2006. Large-scale climatic patterns control large lightning fire occurrence in Canada and Alaska forest regions. Journal of Geophysical Research. 111: G04008 (17 p). doi:10.1029/2006JG000181
- MacKenzie, M.D.; DeLuca, T.H.; Sala, A. 2004. Forest structure and organic horizon analysis along a fire chronosequence in the low elevation forests of western Montana. Forest Ecology and Management. 203(1-3): 331-343. doi:10.1016/j.foreco.2004.08.003
- MacKenzie, M.D.; DeLuca, T.H.; Sala, A. 2006. Fire exclusion and nitrogen mineralization in low elevation forests of western Montana. Soil Biology and Biochemistry. 38(5): 952-961. doi:10.1016/j.soilbio.2005.08.008
- Madany, M.H.; West, N.E. 1983. Livestock grazing—fire regime interactions within montane forests of Zion National Park, Utah. Ecology. 64(4): 661-667. doi:10.2307/1937186
- **Mallams, K.M. 2006.** Results from an individual tree-based stocking control demonstration project around mature ponderosa pines ten years after treatment. Central Point, OR: USDA Forest Service, Pacific Northwest Region, Southwest Oregon Forest Insect and Disease Service Center. 9 p.
- Mandzak, J.M.; Moore, J.A. 1994. The role of nutrition in the health of inland western forests. Journal of Sustainable Forestry. 2(1/2): 191-210. doi:10.1300/J091v02n01\_09
- Man, R.; Kayahara, G.J.; Dang, Q.-L.; Rice, J.A. 2009. A case of severe frost damage prior to budbreak in young conifers in northeastern Ontario: Consequence of climate change? Forestry Chronicle. 85(3): 453-462. doi:10.5558/tfc85453-3
- Mann, C.C. 2006. 1491: new revelations of the Americas before Columbus. New York: Vintage Books. 538 p. isbn:1-4000-3205-9
- Mannan, R.W.; Meslow, E.C. 1984. Bird populations and vegetation characteristics in managed and old-growth forests, northeastern Oregon. Journal of Wildlife Management. 48(4): 1219-1238.
- **Marr, J.W. 1967.** Ecosystems of the east slope of the Front Range in Colorado. Boulder, CO: Colorado Associated University Press. 134 p.
- **Marsden, M.A. 1983.** Modeling the effect of wildfire frequency on forest structure and succession in the northern Rocky Mountains. Journal of Environmental Management. 16: 45-62.
- Maruoka, K.R. 1994. Fire history of *Pseudotsuga menziesii* and *Abies grandis* stands in the Blue Mountains of Oregon and Washington. M.S. thesis. Seattle, WA: University of Washington, College of Forest Resources. 73 p.
- Maser, C.; Anderson, R.G.; Cromack, R., Jr.; Williams, J.T.; Martin, R.E. 1979. Dead and down woody material. In: Thomas, J.W., tech. ed. Wildlife habitats in managed forests: the Blue Mountains of Oregon and Washington. Agricul. Handb. No. 553. Washington, DC: USDA For-

- est Service: 78-95.
- Mason, R.R.; Wickman, B.E. 1988. The Douglas-fir tussock moth in the interior Pacific Northwest. In: Berryman A.A., ed. Dynamics of forest insect populations. [Place of publication unknown]: Plenum Publishing Corporation: 179-209.
- Mason, R.R.; Wickman, B.E. 1994. Procedures to reduce landscape hazard from insect outbreaks. In: Everett, R.L., comp. Volume IV: restoration of stressed sites, and processes. Gen. Tech. Rep. PNW-GTR-330. Portland, OR: USDA Forest Service, Pacific Northwest Research Station: 20-21.
- Mason, G.J.; Baker, T.T.; Cram, D.S.; Boren, J.C.; Fernald, A.G.; VanLeeuwen, D.M. 2009. Mechanical fuel treatment effects on vegetation in a New Mexico dry mixed conifer forest. Forest Ecology and Management. 257(3): 868-875. doi:10.1016/j.foreco.2008.10.017
- Mast, J.N.; Fulé, P.Z.; Moore, M.M.; Covington, W.W.; Waltz, A.E.M. 1999. Restoration of presettlement age structure of an Arizona ponderosa pine forest. Ecological Applications. 9(1): 228-239. doi:10.1890/1051-0761(1999)009[0228:ROPASO]2.0.CO;2
- **McCaffrey, S.; Graham, R. 2007.** Science information for informing forest fuel management in the dry forests of the western United States. Journal of Forestry. 105(2): 73-76.
- **McConnell, B.R.; Smith, J.G. 1971.** Effect of ponderosa pine needle litter on grass seedling survival. Res. Note PNW-155. Portland, OR: USDA Forest Service, Pacific Northwest Forest and Range Experiment Station. 6 p.
- **McCune, B. 1983.** Fire frequency reduced two orders of magnitude in the Bitterroot canyons, Montana. Canadian Journal of Forest Research. 13(2): 212-218. doi:10.1139/x83-030
- **McDonald, P.M. 1986.** Grasses in young conifer plantations hindrance and help. Northwest Science. 60(4): 271-278.
- McDowell, N.; Brooks, J.R.; Fitzgerald, S.A.; Bond, B.J. 2003. Carbon isotope discrimination and growth response of old *Pinus ponderosa* trees to stand density reductions. Plant, Cell and Environment. 26(4): 631-644. doi:10.1046/j.1365-3040.2003.00999.x
- McDowell, N.G.; Adams, H.D.; Bailey, J.D.; Kolb, T.E. 2007. The role of stand density on growth efficiency, leaf area index, and resin flow in southwestern ponderosa pine forests. Canadian Journal of Forest Research. 37(2): 343-355. doi:10.1139/X06-233
- McGlone, C.M.; Springer, J.D.; Laughlin, D.C. 2009. Can pine forest restoration promote a diverse and abundant understory and simultaneously resist nonnative invasion? Forest Ecology and Management. 258(12): 2638-2646. doi:10.1016/j.foreco.2009.09.024
- McIver, J.D.; Starr, L. 2000. Environmental effects of postfire logging: literature review and annotated bibliography. Gen. Tech. Rep. PNW-GTR-486. Portland, OR: USDA Forest Service, Pacific Northwest Research Station. 72 p.
- McIver, J.D.; Adams, P.W.; Doyal, J.A.; Drews, E.S.; Hartsough, B.R.; Kellogg, L.D.; Niwa, C.G.; Ottmar, R.; Peck, R.; Tarratoot, M.; Torgersen, T.; Youngblood, A. 2003. Environmental effects and economics of mechanized logging for fuel reduction in northeastern Oregon mixed-conifer stands. Western Journal of Applied Forestry. 18(4): 238-249.
- McIver, J.; Youngblood, A.; Stephens, S.L. 2009. The national Fire and Fire Surrogate study: ecological consequences of fuel reduction methods in seasonally dry forests. Ecological Applications. 19(2): 283-284. doi:10.1890/07-1785.1
- McKenzie, D.; Peterson, D.L.; Agee, J.K. 2000. Fire frequency in the interior Columbia River basin: building regional models from fire history data. Ecological Applications. 10(5): 1497-

- 1516. doi:10.1890/1051-0761(2000)010[1497:FFITIC]2.0.CO;2
- **McLean, A. 1969.** Fire resistance of forest species as influenced by root systems. Journal of Range Management. 22: 120-122.
- McLean, H.E. 1992. The Blue Mountains: forest out of control. American Forests. 98(9/10): 32, 34-35, 58, 61.
- **McMinn, R.G. 1952.** The role of soil drought in the distribution of vegetation in the northern Rocky Mountains. Ecology. 33(1): 1-15. doi:10.2307/1931247
- **Megahan, W.F.; Steele, R. 1988.** A field guide for predicting snow damage to ponderosa pine plantations. Res. Note INT-385. Ogden, UT: USDA Forest Service, Intermountain Research Station. 9 p.
- **Mehringer, P.J., Jr. 1997.** Late Holocene fire and forest history from Lost Lake, Umatilla National Forest, Blue Mountains, Oregon. Challenge Cost-Share Agreement No. CCS-06-95-04-058. John Day, OR: USDA Forest Service, Malheur National Forest. 29 p.
- Mehringer, P.J., Jr.; Wigand, P.E. 1987. Western juniper in the Holocene. In: Everett, R.L., comp. Proceedings—pinyon-juniper conference. Gen. Tech. Rep. INT-215. Ogden, UT: USDA Forest Service, Intermountain Research Station: 109-119.
- Mellen-McLean, K.; Wales, B.; Bresson, B. 2013. A conservation assessment for the white-headed woodpecker (*Picoides albolarvatus*). Portland, OR: USDA Forest Service, Region 6; U.S. Department of the Interior, Bureau of Land Management, Oregon and Washington. 41 p.
- Mercer, D.E.; Prestemon, J.P.; Butry, D.T.; Pye, J.M. 2007. Evaluating alternative prescribed burning policies to reduce net economic damages from wildfire. American Journal of Agricultural Economics. 89(1): 63-77. doi:10.1111/j.1467-8276.2007.00963.x
- **Messier, C.; Puettmann, K.J.; Coates, K.D. 2013.** Managing forests as complex adaptive systems: Building resilience to the challenge of global change. Earthscan Forest Library. New York: Routledge. 353 p. isbn:978-0-415-51977-9
- **Metlen, K.L.; Fiedler, C.E. 2006.** Restoration treatment effects on the understory of ponderosa pine/Douglas-fir forests in western Montana, USA. Forest Ecology and Management. 222(1–3): 355-369. doi:10.1016/j.foreco.2005.10.037
- Metlen, K.L.; Fiedler, C.E.; Youngblood, A. 2004. Understory response to fuel reduction treatments in the Blue Mountains of northeastern Oregon. Northwest Science. 78(3): 175-185.
- **Meyer, W.H. 1934.** Growth in selectively cut ponderosa pine forests of the Pacific Northwest. Tech. Bull. No. 407. Washington, DC: U.S. Depart. of Agriculture. 64 p.
- **Michaletz, S.T.; Johnson, E.A. 2008.** A biophysical process model of tree mortality in surface fires. Canadian Journal of Forest Research. 38(7): 2013-2029. doi:10.1139/X08-024
- Miesel, J.R.; Boerner, R.E.J.; Skinner, C.N. 2009. Mechanical restoration of California mixed-conifer forests: does it matter which trees are cut? Restoration Ecology. 17(6): 784-795. doi:10.1111/j.1526-100X.2008.00414.x
- Millar, C.I.; Woolfenden, W.B. 1999. The role of climate change in interpreting historical variability. Ecological Applications. 9(4): 1207-1216. doi:10.1890/1051-0761(1999)009[1207:TROCCI]2.0.CO;2
- Miller, J.M. 1926. The western pine beetle control problem. Journal of Forestry. 24(8): 897-910.
- Miller, E.A.; Halpern, C.B. 1998. Effects of environment and grazing disturbance on tree establishment in meadows of the central Cascade Range, Oregon, USA. Journal of Vegetation Sci-

- ence. 9(2): 265-282. doi:10.2307/3237126
- **Miller, J.M.; Patterson, J.E. 1927.** Preliminary studies on the relation of fire injury to bark-beetle attack in western yellow pine. Journal of Agricultural Research. 34(7): 597-613.
- **Miller, R.F.; Rose, J.A. 1995.** Historic expansion of *Juniperus occidentalis* (western juniper) in southeastern Oregon. Great Basin Naturalist. 55(1): 37-45.
- Miller, C.; Urban, D.L. 2000. Connectivity of forest fuels and surface fire regimes. Landscape Ecology. 15(2): 145-154. doi:10.1023/A:1008181313360
- Miller, R.F.; Angell, R.F.; Eddleman, L.E. 1987. Water use by western juniper. In: Everett, R.L., comp. Proceedings—pinyon-juniper conference. Gen. Tech. Rep. INT-215. Ogden, UT: USDA Forest Service, Intermountain Research Station: 418-422.
- Miller, R.F.; Bates, J.D.; Svejcar, T.J.; Pierson, F.B.; Eddleman, L.E. 2005. Biology, ecology, and management of western juniper (*Juniperus occidentalis*). Tech. Bull. 152. Corvallis, OR: Oregon State University, Agricultural Experiment Station. 77 p.
- Miller, R.F.; Bates, J.D.; Svejcar, T.J.; Pierson, F.B.; Eddleman, L.E. 2007. Western juniper field guide: asking the right questions to select appropriate management actions. Circ. 1321. Reston, VA: U.S. Department of the Interior, U.S. Geological Survey. 61 p.
- Miller, J.; Safford, H.; Crimmins, M.; Thode, A. 2009. Quantitative evidence for increasing forest fire severity in the Sierra Nevada and southern Cascade Mountains, California and Nevada, USA. Ecosystems. 12:16-32. doi:10.1007/s10021-008-9201-9
- Milne, K.A.; Hejl, S.J. 1989. Nest-site characteristics of white-headed woodpeckers. Journal of Wildlife Management. 53(1): 50-55. doi:10.2307/3801305
- **Minto, J. 1902.** Sheep husbandry in Oregon. Quarterly of the Oregon Historical Society. 3(3): 219-247.
- Misson, L.; Tang, J.; Xu, M.; McKay, M.; Goldstein, A. 2005. Influences of recovery from clear-cut, climate variability, and thinning on the carbon balance of a young ponderosa pine plantation. Agricultural and Forest Meteorology. 130(3-4): 207-222. doi:10.1016/j.agrformet.2005.04.001
- Mitchell, R.G.; Martin, R.E. 1980. Fire and insects in pine culture of the Pacific Northwest. In: Martin, R.E.; Edmonds, R.L.; Faulkner, D.A.; Harrington, J.B.; Fuquay, D.M.; Stocks, B.J.; Barr, S., eds. Proceedings: sixth conference on fire and forest meteorology. Washington, DC: Society of American Foresters: 182-190.
- Mitchell, R.G.; Waring, R.H.; Pitman, G.B. 1983. Thinning lodgepole pine increases tree vigor and resistance to mountain pine beetle. Forest Science. 29(1): 204-211.
- Mitchell, R.J.; Palik, B.J.; Hunter, M.L., Jr. 2002. Natural disturbance as a guide to silviculture. Forest Ecology and Management. 155(1-3): 315-317. doi:10.1016/S0378-1127(01)00568-0
- **Mitchell, S.R.; Harmon, M.E.; O'Connell, K.E.B. 2009.** Forest fuel reduction alters fire severity and long-term carbon storage in three Pacific Northwest ecosystems. Ecological Applications. 19(3): 643-655. doi:10.1890/08-0501.1
- Moeck, H.A.; Wood, D.L.; Lindahl, K.Q., Jr. 1981. Host selection behavior of bark beetles (Coleoptera: Scolytidae) attacking *Pinus ponderosa*, with special emphasis on the western pine beetle, *Dendroctonus brevicomis*. Journal of Chemical Ecology. 7(1): 49-83. doi:10.1007/BF00988635
- Moghaddas, J.J.; Craggs, L. 2007. A fuel treatment reduces fire severity and increases suppression efficiency in a mixed conifer forest. International Journal of Wildland Fire. 16(6): 673-

- 678. doi:10.1071/WF06066
- **Moir, W.H. 1966.** Influence of ponderosa pine on herbaceous vegetation. Ecology. 47(6): 1045-1048. doi:10.2307/1935654
- **Moir, W.H.; Dieterich, J.H. 1988.** Old-growth ponderosa pine from succession in pine-bunch-grass forests in Arizona and New Mexico. Natural Areas Journal. 8(1): 17-24.
- Monleon, V.J.; Cromack, K., Jr. 1996. Long-term effects of prescribed underburning on litter decomposition and nutrient release in ponderosa pine stands in central Oregon. Forest Ecology and Management. 81(1-3): 143-152. doi:10.1016/0378-1127(95)03658-X
- Monleon, V.J.; Cromack, K., Jr.; Landsberg, J.D. 1997. Short- and long-term effects of prescribed underburning on nitrogen availability in ponderosa pine stands in central Oregon. Canadian Journal of Forest Research. 27(3): 369-378. doi:10.1139/x96-184
- **Monnig, E.; Byler, J. 1992.** Forest health and ecological integrity in the northern Rockies. FPM Rep. 92-7. Missoula, MT: USDA Forest Service, Northern Region. 18 p.
- Monsanto, P.G.; Agee, J.K. 2008. Long-term post-wildfire dynamics of coarse woody debris after salvage logging and implications for soil heating in dry forests of the eastern Cascades, Washington. Forest Ecology and Management. 255(12): 3952-3961. doi:10.1016/j.foreco.2008.03.048
- Montes-Helu, M.C.; Kolb, T.; Dore, S.; Sullivan, B.; Hart, S.C.; Koch, G.; Hungate, B.A. 2009. Persistent effects of fire-induced vegetation change on energy partitioning and evapotranspiration in ponderosa pine forests. Agricultural and Forest Meteorology. 149(3-4): 491-500. doi:10.1016/j.agrformet.2008.09.011
- Moore, M.M.; Casey, C.A.; Bakker, J.D.; Springer, J.D.; Fulé, P.Z.; Covington, W.W.; Laughlin, D.C. 2006. Herbaceous vegetation responses (1992–2004) to restoration treatments in a ponderosa pine forest. Rangeland Ecology and Management. 59(2): 135-144.
- Morehouse, K.; Johns, T.; Kaye, J.; Kaye, M. 2008. Carbon and nitrogen cycling immediately following bark beetle outbreaks in southwestern ponderosa pine forests. Forest Ecology and Management. 255(7): 2698-2708. doi:10.1016/j.foreco.2008.01.050
- Morgan, P.; Aplet, G.H.; Haufler, J.B.; Humphries, H.C.; Moore, M.M.; Wilson, W.D. 1994. Historical range of variability: a useful tool for evaluating ecosystem change. Journal of Sustainable Forestry. 2: 87-111. doi:10.1300/J091v02n01\_04
- Morgan, T.A.; Fiedler, C.E.; Woodall, C. 2002. Characteristics of dry site old-growth ponderosa pine in the Bull Mountains of Montana, USA. Natural Areas Journal. 22(1): 11-19.
- **Morris, W.G. 1934.** Lightning storms and fires on the national forests of Oregon and Washington. Unnum. Rep. Portland, OR: USDA Forest Service, Pacific Northwest Forest and Range Experiment Station. 27 p.
- **Mosgrove, J.L. 1980.** The Malheur National Forest: an ethnographic history. John Day, OR: USDA Forest Service, Pacific Northwest Region, Malheur National Forest. 253 p.
- **Mowat, E.L. 1953.** Thinning ponderosa pine in the Pacific Northwest: a summary of present information. Res. Pap. No. 5. Portland, OR: USDA Forest Service, Pacific Northwest Forest and Range Experiment Station. 24 p.
- **Munger, T.T. 1912.** The future yield of yellow pine stands in Oregon. Unpublished typescript report obtained from the National Archives, College Park, MD; record group 95. 33 p. On file with: USDA Forest Service, Umatilla National Forest, Supervisor's Office, Pendleton, OR.
- Munger, T.T. 1914. Damage by light surface fires in western yellow-pine forests; Wallowa and

- Whitman National Forests. Proceedings of the Society of American Foresters. 9: 235-238.
- **Munger, T.T. 1917.** Western yellow pine in Oregon. Bull. No. 418. Washington, DC: U.S. Depart. of Agriculture. 48 p.
- **Munger, T.T.; Briegleb, P.A. 1942.** Recent developments in pine silviculture. Northwest Science. 16: 40-45.
- **Murphy, A. 1994.** Graced by pines: the ponderosa pine in the American west. Missoula, MT: Mountain Press Publishing Company. 119 p. isbn:0-87842-307-9
- Murphy, A.; Abrams, J.; Daniel, T.; Yazzie, V. 2007. Living among frequent-fire forests: human history and cultural perspectives. Ecology and Society. 12(2): art17 (14 p).
- **Mutch, R.W. 1994.** Fighting fire with prescribed fire: a return to ecosystem health. Journal of Forestry. 92(11): 31-33.
- Mutch, R.W.; Arno, S.F.; Brown, J.K.; Carlson, C.E.; Ottmar, R.D.; Peterson, J.L. 1993. Forest health in the Blue Mountains: a management strategy for fire-adapted ecosystems. Gen. Tech. Rep. PNW-GTR-310. Portland, OR: USDA Forest Service, Pacific Northwest Research Station. 14 p.
- **Myers, C.A. 1974.** Multipurpose silviculture in ponderosa pine stands of the montane zone of central Colorado. Res. Pap. RM-132. Fort Collins, CO: USDA Forest Service, Rocky Mountain Forest and Range Experiment Station. 15 p.
- Naficy, C.; Sala, A.; Keeling, E.G.; Graham, J.; DeLuca, T.H. 2010. Interactive effects of historical logging and fire exclusion on ponderosa pine forest structure in the northern Rockies. Ecological Applications. 20(7): 1851-1864. doi:10.1890/09-0217.1
- **Nagel, L.M.; O'Hara, K.L. 2001.** The influence of stand structure on ecophysiological leaf characteristics of *Pinus ponderosa* in western Montana. Canadian Journal of Forest Research. 31(12): 2173-2182. doi:10.1139/x01-156
- **National Research Council. 2011.** Climate stabilization targets: Emissions, concentrations, and impacts over decades to millennia. Washington, DC: The National Academies Press. 286 p. isbn:9780309151764
- Neary, D.G.; Klopatek, C.C.; DeBano, L.F.; Ffolliott, P.F. 1999. Fire effects on belowground sustainability: a review and synthesis. Forest Ecology and Management. 122(1-2): 51-71. doi:10.1016/S0378-1127(99)00032-8
- **Nebeker, T.E.; Schmitz, R.F.; Tisdale, R.A.; Hobson, K.R. 1995.** Chemical and nutritional status of dwarf mistletoe, Armillaria root rot, and Comandra blister rust infected trees which may influence tree susceptibility to bark beetle attack. Canadian Journal of Botany. 73(3): 360-369. doi:10.1139/b95-037
- **Negron, J.F.; Popp, J.B. 2004.** Probability of ponderosa pine infestation by mountain pine beetle in the Colorado Front Range. Forest Ecology and Management. 191(1-3): 17-27. doi:10.1016/j.foreco.2003.10.026
- Negron, J.F.; Allen, K.; Cook, B.; Withrow Jr., J.R. 2008. Susceptibility of ponderosa pine, *Pinus ponderosa* (Dougl. ex Laws.), to mountain pine beetle, *Dendroctonus ponderosae* Hopkins, attack in uneven-aged stands in the Black Hills of South Dakota and Wyoming USA. Forest Ecology and Management. 254(2): 327-334. doi:10.1016/j.foreco.2007.08.018
- **Negrón, J.F.; McMillin, J.D.; Anhold, J.A.; Coulson, D. 2009.** Bark beetle-caused mortality in a drought-affected ponderosa pine landscape in Arizona, USA. Forest Ecology and Management. 257(4): 1353-1362. doi:10.1016/j.foreco.2008.12.002

- **Nelson, C.R.; Halpern, C.B.; Agee, J.K. 2008.** Thinning and burning result in low-level invasion by nonnative plants but neutral effects on natives. Ecological Applications. 18(3): 762-770. doi:10.1890/07-0474.1
- **Newland, J.A.; DeLuca, T.H. 2000.** Influence of fire on native nitrogen-fixing plants and soil nitrogen status in ponderosa pine Douglas-fir forests in western Montana. Canadian Journal of Forest Research. 30(2): 274-282. doi:10.1139/cjfr-30-2-274
- **Newman, R.F.; Parminter, J.; Wallace, B.M. 2012.** Understorey vegetation response following restoration of ingrown ponderosa pine and Douglas-fir stands in the East Kootenay region. Technical Rep. 071. Victoria, BC: Province of British Columbia. 39 p.
- **Newton, A.C. 2007.** Forest ecology and conservation: a handbook of techniques. Oxford, UK: Oxford University Press. 454 p. isbn:978-0-19-856744-8
- **Noonan-Wright, E.; Hood, S.M.; Cluck, D.R. 2010.** Does raking basal duff affect tree growth rates or mortality? Western Journal of Applied Forestry. 25(4): 199-202.
- **North, M.P.; Hurteau, M.D. 2011.** High-severity wildfire effects on carbon stocks and emissions in fuels treated and untreated forest. Forest Ecology and Management. 261(6): 1115-1120. doi:10.1016/j.foreco.2010.12.039
- **North, M.; Hurteau, M.; Fiegener, R.; Barbour, M. 2005a.** Influence of fire and El Niño on tree recruitment varies by species in Sierran mixed conifer. Forest Science. 51(3): 187-197.
- North, M.; Oakley, B.; Fiegener, R.; Gray, A.; Barbour, M. 2005b. Influence of light and soil moisture on Sierran mixed-conifer understory communities. Plant Ecology. 177(1): 13-24. doi:10.1007/s11258-005-2270-3
- **North, M.; Innes, J.; Zald, H. 2007.** Comparison of thinning and prescribed fire restoration treatments to Sierran mixed-conifer historic conditions. Canadian Journal of Forest Research. 37(2): 331-342. doi:10.1139/X06-236
- North, M.P.; Van de Water, K.M.; Stephens, S.L.; Collins, B.M. 2009a. Climate, rain shadow, and human-use influences on fire regimes in the eastern Sierra Nevada, California, USA. Fire Ecology. 5(3): 20-34. doi:10.4996/fireecology.0503020
- **North, M.; Hurteau, M.; Innes, J. 2009b.** Fire suppression and fuels treatment effects on mixed-conifer carbon stocks and emissions. Ecological Applications. 19(6): 1385-1396. doi:10.1890/08-1173.1
- **North, M.; Collins, B.M.; Stephens, S. 2012.** Using fire to increase the scale, benefits, and future maintenance of fuels treatments. Journal of Forestry. 110(7): 392-401. doi:10.5849/jof.12-021
- Noss, R.F. 1983. A regional landscape approach to maintain diversity. BioScience. 33(11): 700-706. doi:10.2307/1309350
- Noss, R.F.; LaRoe, E.T., III; Scott, J.M. 1995. Endangered ecosystems of the United States: a preliminary assessment of loss and degradation. Biological Rep. 28. Washington, DC: U.S. Depart. of the Interior, National Biological Service. 58 p.
- Noss, R.F.; Beier, P.; Covington, W.W.; Grumbine, R.E.; Lindenmayer, D.B.; Prather, J.W.; Schmiegelow, F.; Sisk, T.D.; Vosick, D.J. 2006. Recommendations for integrating restoration ecology and conservation biology in ponderosa pine forests of the southwestern United States. Restoration Ecology. 14(1): 4-10. doi:10.1111/j.1526-100X.2006.00099.x
- **Oberle, M. 1969.** Forest fires: suppression policy has its ecological drawbacks. Science. 165(3893): 568-571. doi:10.1126/science.165.3893.568

- O'Hara, K.L. 1995. Early height development and species stratification across five climax series in the eastern Washington Cascade Range. New Forests. 9(1): 53-60. doi:10.1007/BF00028925
- **O'Hara, K.L. 1996.** Dynamics and stocking-level relationships of multi-aged ponderosa pine stands. Forest Science. 42(4), Monograph 33: 1-34.
- **O'Hara, K.L.; Nagel, L.M. 2006.** A functional comparison of productivity in even-aged and multiaged stands: a synthesis for *Pinus ponderosa*. Forest Science. 52(3): 290-303.
- O'Hara, K.L.; Latham, P.A.; Hessburg, P.; Smith, B.G. 1996. A structural classification for inland northwest forest vegetation. Western Journal of Applied Forestry. 11(3): 97-102.
- O'Hara, K.L.; Valappil, N.I.; Nagel, L.M. 2003. Stocking control procedures for multiaged ponderosa pine stands in the inland Northwest. Western Journal of Applied Forestry. 18(1): 5-14.
- **O'Hara, K.L.; Youngblood, A.; Waring, K.M. 2010.** Maturity selection versus improvement selection: lessons from a mid-20<sup>th</sup> century controversy in the silviculture of ponderosa pine. Journal of Forestry. 108(8): 397-407.
- Oliver, W.W. 1995. Is self-thinning in ponderosa pine ruled by *Dendroctonus* bark beetles? In: Eskew, L.G., comp. Forest health through silviculture; proceedings of the 1995 National Silviculture Workshop. Gen. Tech. Rep. RM-GTR-267. Fort Collins, CO: USDA Forest Service, Rocky Mountain Forest and Range Experiment Station: 213-218.
- **Oliver, W.W. 1997.** Can we sustain uneven-aged ponderosa stands? An interdisciplinary study in northeastern California. In: Emmingham, W.H., comp. Proceedings of the IUFRO interdisciplinary uneven-aged management symposium. [Corvallis, OR]: [Oregon State University]: 610-618.
- Oliver, C.D.; Larson, B.C. 1996. Forest stand dynamics. Update edition. New York: John Wiley & Sons. 520 p. isbn:0-471-13833-9
- Oliver, W.W.; Ryker, R.A. 1990. *Pinus ponderosa* Dougl. ex Laws.; ponderosa pine. In: Burns, R.M.; Honkala, B.H., tech. coords. Silvics of North America; volume 1, conifers. Agric. Handb. 654. Washington, DC: USDA Forest Service: 413-424.
- Oliver, C.D.; Ferguson, D.E.; Harvey, A.E.; Malany, H.S.; Mandzak, J.M.; Mutch, R.W. 1994a. Managing ecosystems for forest health: an approach and the effects on uses and values. Journal of Sustainable Forestry. 2(1/2): 113-133. doi:10.1300/J091v02n01\_05
- Oliver, C.D.; Harrington, C.; Bickford, M.; Gara, R.; Knapp, W.; Lightner, G.; Hicks, L. 1994b.

  Maintaining and creating old growth structural features in previously disturbed stands typical of the eastern Washington Cascades. Journal of Sustainable Forestry. 2(3-4): 353-387. doi:10.1300/J091v02n03 09
- Oliver, C.D.; Irwin, L.L.; Knapp, W.H. 1994c. Eastside forest management practices: historical overview, extent of their applications, and their effects on sustainability of ecosystems. Gen. Tech. Rep. PNW-GTR-324. Portland, OR: USDA Forest Service, Pacific Northwest Research Station. 73 p.
- Oliver, C.D.; Osawa, A.; Camp, A. 1997. Forest dynamics and resulting animal and plant population changes at the stand and landscape levels. Journal of Sustainable Forestry. 6(3):281-312. doi:10.1300/J091v06n03\_05
- **Olsen, W.K.; Schmid, J.M.; Mata, S.A. 1996.** Stand characteristics associated with mountain pine beetle infestations in ponderosa pine. Forest Science. 42(3): 310-327.

- **Olson, J.S. 1963.** Energy storage and the balance of producers and decomposers in ecological systems. Ecology. 44(2): 322-331. doi:10.2307/1932179
- **Olson, D.L. 2000.** Fire in riparian zones: a comparison of historical fire occurrence in riparian and upslope forests in the Blue Mountains and southern Cascades of Oregon. M.S. thesis. Seattle, WA: University of Washington. 274 p.
- **Olson, D.L.; Agee, J.K. 2005.** Historical fires in Douglas-fir dominated riparian forests of the southern Cascades, Oregon. Fire Ecology. 1(1): 50-74. doi:10.4996/fireecology.0101050
- Olsson, P.; Folke, C.; Berkes, F. 2004. Adaptive comanagement for building resilience in social-ecological systems. Environmental Management. 34(1): 75-90. doi:10.1007/s00267-003-0101-7
- Omi, P.N.; Joyce, L.A. 2003. Fire, fuel treatments, and ecological restoration: conference proceedings. Proceedings RMRS-P-29. Fort Collins, CO: USDA Forest Service, Rocky Mountain Research Station. 475 p.
- **Omi, P.N.; Kalabokidis, K.D. 1991.** Fire damage on extensively vs. intensively managed forest stands within the North Fork Fire, 1988. Northwest Science. 65(4): 149-157.
- **Oregon Forest Resources Institute. 2002.** Fire in Oregon's forests: assessing the risks, effects and treatment options. Portland, OR: Oregon Forest Resources Institute. 16 p.
- Oswald, B.P.; Wellner, K.; Boyce, R.; Neuenschwander, L.F. 1999. Germination and initial growth of four coniferous species on varied duff depths in northern Idaho. Journal of Sustainable Forestry. 8(1): 11-21. doi:10.1300/J091v08n01\_02
- Parfit, M. 1996. The essential element of fire. National Geographic. 190(3): 116-139.
- **Parks, C.G.; Bednar, L.; Tiedemann, A.R. 1998.** Browsing ungulates an important consideration in dieback and mortality of Pacific yew *(Taxus brevifolia)* in a northeastern Oregon stand. Northwest Science. 72(3): 190-197.
- **Parsons, D.J.; DeBenedetti, S.H. 1979.** Impact of fire suppression on a mixed-conifer forest. Forest Ecology and Management. 2: 21-33. doi:10.1016/0378-1127(79)90034-3
- **Passovoy, M.D.; Fulé, P.Z. 2006.** Snag and woody debris dynamics following severe wildfires in northern Arizona ponderosa pine forests. Forest Ecology and Management. 223(1-3): 237-246. doi:10.1016/j.foreco.2005.11.016
- **Patterson, J.E. 1929.** The pandora moth, a periodic pest of western pine forests. Tech. Bull. No. 137. Washington, DC: U.S. Depart. of Agriculture. 20 p.
- **Paul, E.A., ed. 2007.** Soil microbiology, ecology, and biochemistry. Burlington, MA: Academic Press. 532 p. isbn:978-0-12-546807-7
- **Pausas, J.G.; Keeley, J.E. 2009.** A burning story: the role of fire in the history of life. BioScience. 59(7): 593-601. doi:10.1525/bio.2009.59.7.10
- **Pearson, G.A. 1912.** The influence of age and condition of the tree upon seed production in western yellow pine. Circ. 196. Washington, DC: USDA Forest Service. 11 p.
- **Pearson, G.A. 1923.** Natural reproduction of western yellow pine in the southwest. Bull. No. 1105. Washington, DC: U.S. Depart. of Agriculture. 143 p.
- **Pearson, G.A. 1942.** Herbaceous vegetation: a factor in natural regeneration of ponderosa pine in the southwest. Ecological Monographs. 12(3): 315-338. doi:10.2307/1943545
- **Pedersen, B.S. 1998.** Modeling tree mortality in response to short- and long-term environmental stresses. Ecological Modelling. 105(2-3): 347-351. doi:10.1016/S0304-3800(97)00162-2
- Peet, R.K.; Christensen, N.L. 1987. Competition and tree death. BioScience. 37(8): 586-595.

- doi:10.2307/1310669
- **Pelren, E.C.; Crawford, J.A. 1999.** Blue grouse nesting parameters and habitat associations in northeastern Oregon. Great Basin Naturalist. 59(4): 368-373.
- **Perera, A.H.; Buse, L.J.; Weber, M.G., eds. 2004.** Emulating natural forest landscape disturbances: concepts and applications. New York, NY: Columbia University Press. 315 p. isbn:0-231-12916-5
- **Perrakis, D.D.B.; Agee, J.K.; Eglitis, A. 2011.** Effects of prescribed burning on mortality and resin defenses in old growth ponderosa pine (Crater Lake, Oregon): four years of post-fire monitoring. Natural Areas Journal. 31(1): 14-25. doi:10.3375/043.031.0103
- **Perry, D.A.; Oren, R.; Hart, S.C. 2008.** Forest ecosystems. 2<sup>nd</sup> edition. Baltimore, MD: Johns Hopkins University Press. 606 p. isbn:978-0-8018-8840-3
- **Peters, G.; Sala, A. 2008.** Reproductive output of ponderosa pine in response to thinning and prescribed burning in western Montana. Canadian Journal of Forest Research. 38(4): 844-850. doi:10.1139/X07-203
- Peterson, J.D. 1992. Grey ghosts in the Blue Mountains. Evergreen. (January/February): 3-8.
- **Peterson, G.D. 2002.** Contagious disturbance, ecological memory, and the emergence of land-scape pattern. Ecosystems. 5(4): 329-338. doi:10.1007/s10021-001-0077-1
- Peterson, D.L.; Johnson, M.C.; Agee, J.K.; Jain, T.B.; McKenzie, D.; Reinhardt, E.D. 2005. Forest structure and fire hazard in dry forests of the western United States. Gen. Tech. Rep. PNW-GTR-628. Portland, OR: USDA Forest Service, Pacific Northwest Research Station. 30 p.
- **Pfister, R.D. 1993.** The need and potential for ecosystem management in forests of the inland west. In: Aplet, G.H.; Johnson, N.; Olson, J.T.; Sample, V.A., eds. Defining sustainable forestry. Washington, DC: Island Press: 217-239.
- **Phillips, J. 1995.** The crisis in our forests. Sunset. 195(1): 87-92.
- **Phillips, M.A.; Croteau, R.B. 1999.** Resin-based defenses in conifers. Trends in Plant Science. 4(5): 184-190. doi:10.1016/S1360-1385(99)01401-6
- **Pickett, S.T.A.; Parker, V.T. 1994.** Avoiding the old pitfalls: opportunities in a new discipline. Restoration Ecology. 2: 75-79. doi:10.1111/j.1526-100X.1994.tb00044.x
- **Pickford, G.D.; Reid, E.H. 1943.** Competition of elk and domestic livestock for summer range forage. Journal of Wildlife Management. 7(3): 328-332.
- **Pierson, J.C.; Mills, L.S.; Christian, D.P. 2010.** Foraging patterns of cavity-nesting birds in fire-suppressed and prescribe-burned ponderosa pine forests in Montana. Open Environmental Sciences. 4: 41-52. doi:10.2174/1876325101004010041
- **Pilliod, D.S.; Bull, E.L.; Hayes, J.L.; Wales, B.C. 2006.** Wildlife and invertebrate response to fuel reduction treatments in dry coniferous forests of the western United States: a synthesis. Gen. Tech. Rep. RMRS-GTR-173. Fort Collins, CO: USDA Forest Service, Rocky Mountain Research Station. 34 p.
- **Pitman, G.B.; Perry, D.A.; Emmingham, W.H. 1982.** Thinning to prevent mountain pine beetles in lodgepole and ponderosa pine. Exten. Circ. 1106. Corvallis, OR: Oregon State University, Extension Service. 4 p.
- **Platt, R.V.; Veblen, T.T.; Sherriff, R.L. 2006.** Are wildfire mitigation and restoration of historic forest structure compatible? A spatial modeling assessment. Annals of the Association of American Geographers. 96(3): 455-470. doi:10.1111/j.1467-8306.2006.00700.x
- Pollet, J.; Omi, P.N. 2002. Effect of thinning and prescribed burning on crown fire severity in

- ponderosa pine forests. International Journal of Wildland Fire. 11(1): 1-10. doi:10.1071/WF01045
- **Porter, O.M. 1915.** The fire problem on the Malheur National Forest. Unpublished typescript report obtained from the National Archives, College Park, MD; record group 95. 55 p. On file with: USDA Forest Service, Umatilla National Forest, Supervisor's Office, Pendleton, OR.
- **Powell, D.C. 1994.** Effects of the 1980s western spruce budworm outbreak on the Malheur National Forest in northeastern Oregon. Tech. Pub. R6-FI&D-TP-12-94. Portland, OR: USDA Forest Service, Pacific Northwest Region. 176 p.
- **Powell, D.C. 1999.** Suggested stocking levels for forest stands in northeastern Oregon and southeastern Washington: an implementation guide for the Umatilla National Forest. Tech. Pub. F14-SO-TP-03-99. Pendleton, OR: USDA Forest Service, Pacific Northwest Region, Umatilla National Forest. 300 p.
- **Powell, D.C. 2000.** Potential vegetation, disturbance, plant succession, and other aspects of forest ecology. Tech. Pub. F14-SO-TP-09-00. Pendleton, OR: USDA Forest Service, Pacific Northwest Region, Umatilla National Forest. 88 p.
- **Powell, D.C. 2004.** Description of composite vegetation database. White Pap. F14-SO-WP-Silv-2. Pendleton, OR: USDA Forest Service, Pacific Northwest Region, Umatilla National Forest. 34 p.
- **Powell, D.C. 2009.** Tree density protocol for mid-scale assessments. Unpub. Rep. Pendleton, OR: USDA Forest Service, Pacific Northwest Region, Umatilla National Forest. 45 p.
- **Powell, D.C. 2010a.** Estimating crown fire susceptibility for project planning. Fire Management Today. 70(3): 8-15.
- **Powell, D.C. 2010b.** Range of variation recommendations for dry, moist, and cold forests. White Pap. F14-SO-WP-Silv-3. Pendleton, OR: USDA Forest Service, Pacific Northwest Region, Umatilla National Forest. 38 p.
- **Powell, D.C. 2011.** Is elk thermal cover ecologically sustainable? White Pap. F14-SO-WP-Silv-9. Pendleton, OR: USDA Forest Service, Pacific Northwest Region, Umatilla National Forest. 17 p.
- **Powell, D.C. 2012.** Active management of moist forests in the Blue Mountains: silvicultural considerations. White Pap. F14-SO-WP-Silv-7. Pendleton, OR: USDA Forest Service, Pacific Northwest Region, Umatilla National Forest. 320 p.
- Powell, D.C.; Rockwell, V.A.; Townsley, J.J.; Booser, J.; Bulkin, S.P.; Martin, T.H.; Obedzinski, B.; Zensen, F. 2001. Forest density management: recent history and trends for the Pacific Northwest Region. Tech. Pub. R6-NR-TM-TP-05-01. Portland, OR: USDA Forest Service, Pacific Northwest Region. 21 p.
- **Powell, D.C.; Johnson, C.G., Jr.; Crowe, E.A.; Wells, A.; Swanson, D.K. 2007.** Potential vegetation hierarchy for the Blue Mountains section of northeastern Oregon, southeastern Washington, and west-central Idaho. Gen. Tech. Rep. PNW-GTR-709. Portland, OR: USDA Forest Service, Pacific Northwest Research Station. 87 p.
- **Powers, R.F.; Oliver, W.W. 1970.** Snow breakage in a pole-sized ponderosa pine plantation... more damage at high stand densities. Res. Note PSW-218. Berkeley, CA: USDA Forest Service, Pacific Southwest Forest and Range Experiment Station. 3 p.
- **Prichard, S.J.; Kennedy, M.C. 2012.** Fuel treatment effects on tree mortality following wildfire in dry mixed conifer forests, Washington State, USA. International Journal of Wildland Fire. 21(8): 1004-1013. doi:10.1071/WF11121

- **Prichard, S.J.; Peterson, D.L.; Jacobson, K. 2010.** Fuel treatments reduce the severity of wildfire effects in dry mixed conifer forest, Washington, USA. Canadian Journal of Forest Research. 40(8): 1615-1626. doi:10.1139/X10-109
- **Prober, S.M.; Dunlop, M. 2011.** Climate change: a cause for new biodiversity conservation objectives but let's not throw the baby out with the bathwater. Ecological Management and Restoration. 12(1): 2-3. doi:10.1111/j.1442-8903-2011.00563.x
- **Puettmann, K.J.; Coates, K.D.; Messier, C. 2009.** A critique of silviculture: managing for complexity. Washington, DC: Island Press. 189 p. isbn:978-1-59726-146-3
- **Puhlick, J.J.; Laughlin, D.C.; Moore, M.M. 2012.** Factors influencing ponderosa pine regeneration in the southwestern USA. Forest Ecology and Management. 264: 10-19. doi:10.1016/j.foreco.2011.10.002
- **Putnam, B.J. 1983.** Songbird populations of precommercially thinned and unthinned stands of ponderosa pine in east-central Washington. M.S. thesis. Corvallis, OR: Oregon State University. 58 p.
- Putz, F.E.; Parker, G.G.; Archibald, R.M. 1984. Mechanical abrasion and intercrown spacing. American Midland Naturalist. 112(1): 24-28. doi:10.2307/2425452
- **Pyne, S.J. 1997.** America's fires: management on wildlands and forests. Durham, NC: Forest History Society. 54 p. isbn:0-89030-053-4
- **Pyne, S.J. 2008.** Passing the torch: why the eons-old truce between humans and fire has burst into an age of megafires, and what can be done about it. American Scholar. 77(2): 22-32.
- **Pyne, S.J.; Andrews, P.L.; Laven, R.D. 1996.** Introduction to wildland fire. 2<sup>nd</sup> edition. New York: John Wiley & Sons. 769 p. isbn:0-471-54913-4
- **Quigley, T.M. 1992.** Forest health in the Blue Mountains: social and economic perspectives. Gen. Tech. Rep. PNW-GTR-296. Portland, OR: USDA Forest Service, Pacific Northwest Research Station. 9 p.
- Quigley, T.M.; Haynes, R.W.; Graham, R.T. 1996. Integrated scientific assessment for ecosystem management in the interior Columbia basin. Gen. Tech. Rep. PNW-GTR-382. Portland, OR: USDA Forest Service, Pacific Northwest Research Station. 303 p.
- Quigley, T.M.; Hayes, J.L.; Starr, L.; Daterman, G.E. 2001. Improving forest health and productivity in eastern Oregon and Washington. Northwest Science. 75(Special Issue): 234-251.
- **Quinn-Davidson, L.N.; Varner, J.M. 2012.** Impediments to prescribed fire across agency, land-scape and manager: an example from northern California. International Journal of Wildland Fire. 21(3): 210-218. doi:10.1071/WF11017
- **Rainville, R.; White, R.; Barbour, J. 2008.** Assessment of timber availability from forest restoration within the Blue Mountains of Oregon. Gen. Tech. Rep. PNW-GTR-752. Portland, OR: USDA Forest Service, Pacific Northwest Research Station. 65 p.
- **Randall, J.M.; Rejmanek, M. 1993.** Interference of bull thistle *(Cirsium vulgare)* with growth of ponderosa pine *(Pinus ponderosa)* seedlings in a forest plantation. Canadian Journal of Forest Research. 23(8): 1507-1513. doi:10.1139/x93-190
- Rapp, V. 2002. Fire risk in east-side forests. Portland, OR: Science Update. 2: 1-11.
- **Reaves, J.L.; Shaw, C.G., III; Martin, R.E.; Mayfield, J.E. 1984.** Effects of ash leachates on growth and development of *Armillaria mellea* in culture. Res. Note PNW-418. Portland, OR: USDA Forest Service, Pacific Northwest Forest and Range Experiment Station. 11 p.
- Reaves, J.L.; Shaw, C.G., III; Mayfield, J.E. 1990. The effects of Trichoderma spp. isolated from

- burned and non-burned forest soils on the growth and development of *Armillaria ostoyae* in culture. Northwest Science. 64(1): 39-44.
- **Rehfeldt, G.E. 1994.** Evolutionary genetics, the biological species, and the ecology of the interior cedar-hemlock forests. In: Baumgartner, D.M.; Lotan, J.E.; Tonn, J.R., comps. Interior cedar-hemlock-white pine forests: ecology and management. Pullman, WA: Washington State University, Depart. of Natural Resource Sciences: 91-100.
- Rehfeldt, G.E.; Crookston, N.L.; Warwell, M.V.; Evans, J.S. 2006. Empirical analyses of plant-climate relationships for the western United States. International Journal of Plant Sciences. 167(6): 1123-1150. doi:10.1086/507711
- Rehfeldt, G.E.; Ferguson, D.E.; Crookston, N.L. 2009. Aspen, climate, and sudden decline in western USA. Forest Ecology and Management. 258(11): 2353-2364. doi:10.1016/j.foreco.2009.06.005
- **Reinhardt, E.; Holsinger, L. 2010.** Effects of fuel treatments on carbon-disturbance relationships in forests of the northern Rocky Mountains. Forest Ecology and Management. 259(8): 1427-1435. doi:10.1016/j.foreco.2010.01.015
- Reinhardt, E.D.; Keane, R.E.; Calkin, D.E.; Cohen, J.D. 2008. Objectives and considerations for wildland fuel treatment in forested ecosystems of the interior western United States. Forest Ecology and Management. 256(12): 1997-2006. doi:10.1016/j.foreco.2008.09.016
- **REO (Regional Ecosystem Office). 1995.** Ecosystem analysis at the watershed scale: federal guide for watershed analysis. Version 2.2. Portland, OR: Regional Ecosystem Office. 26 p.
- **Restaino, J.C.; Peterson, D.L. 2013.** Wildfire and fuel treatment effects on forest carbon dynamics in the western United States. Forest Ecology and Management. 303: 46-60. doi:10.1016/j.foreco.2013.03.043
- **Richards, B. 1992.** As fires sear the west, Forest Service policies come under scrutiny. New York: The Wall Street Journal, Tuesday, October 6<sup>th</sup>, pages A1-A2, A9.
- Richardson, D.M.; Rundel, P.W.; Jackson, S.T.; Teskey, R.O.; Aronson, J.; Bytnerowicz, A.; Wingfield, M.J.; Proches, S. 2007. Human impacts in pine forests: Past, present, and future. Annual Review of Ecology, Evolution, and Systematics. 38: 275-297. doi:10.1146/annurev.ecolsys.38.091206.095650
- **Riegel, G.M.; Miller, R.F.; Krueger, W.C. 1992.** Competition for resources between understory vegetation and overstory *Pinus ponderosa* in northeastern Oregon. Ecological Applications. 2(1): 71-85. doi:10.2307/1941890
- **Rietveld, W.J. 1975.** Phytotoxic grass residues reduce germination and initial root growth of ponderosa pine. Res. Pap. RM-153. Fort Collins, CO: USDA Forest Service, Rocky Mountain Forest and Range Experiment Station. 15 p.
- Riggs, R.A.; Tiedemann, A.R.; Cook, J.C.; Ballard, T.M.; Edgerton, P.J.; Vavra, M.; Krueger, W.C.; Hall, F.C.; Bryant, L.D.; Irwin, L.L.; Delcurto, T. 2000. Modification of mixed-conifer forests by ruminant herbivores in the Blue Mountains ecological province. Res. Pap. PNW-RP-527. Portland, OR: USDA Forest Service, Pacific Northwest Research Station. 77 p.
- **Ritchie, M.W.; Maguire, D.A.; Youngblood, A., tech. coords. 2005.** Proceedings of the symposium on ponderosa pine: issues, trends, and management. Gen. Tech. Rep. PSW-GTR-198. Albany, CA: USDA Forest Service, Pacific Southwest Research Station. 281 p.
- **Ritchie, M.W.; Skinner, C.N.; Hamilton, T.A. 2007.** Probability of tree survival after wildfire in an interior pine forest of northern California: effects of thinning and prescribed fire. Forest Ecology and Management. 247(1-3): 200-208. doi:10.1016/j.foreco.2007.04.044

- **Ritchie, M.W.; Wing, B.M.; Hamilton, T.A. 2008.** Stability of the large tree component in treated and untreated late-seral interior ponderosa pine stands. Canadian Journal of Forest Research. 38(5): 919-923. doi:10.1139/x07-242
- **Ritchie, M.; Zhang, J.; Hamilton, T. 2012.** Effects of stand density on top height estimation for ponderosa pine. Western Journal of Applied Forestry. 27(1): 18-24.
- **Ritchie, M.W.; Knapp, E.E.; Skinner, C.N. 2013.** Snag longevity and surface fuel accumulation following post-fire logging in a ponderosa pine dominated forest. Forest Ecology and Management. 287: 113-122. doi:10.1016/j.foreco.2012.09.001
- **Robbins, W.G. 1997.** Landscapes of promise: the Oregon story, 1800-1940. Seattle, WA: University of Washington Press. 392 p. isbn:0-295-97632-2
- **Robbins, W.G.; Wolf, D.W. 1994.** Landscape and the intermontane northwest: an environmental history. Gen. Tech. Rep. PNW-GTR-319. Portland, OR: USDA Forest Service, Pacific Northwest Research Station. 32 p.
- Roberts, D.W.; Betz, D.W. 1999. Simulating landscape vegetation dynamics of Bryce Canyon National Park with the vital attributes/fuzzy systems model VAFS/LANDSIM. In: Mladenoff, D.J.; Baker, W.L., eds. Spatial modeling of forest landscape change: approaches and applications. Cambridge, UK: Cambridge University Press: 99-124.
- Roberts, S.L.; van Wagtendonk, J.W.; Miles, A.K.; Kelt, D.A. 2011. Effects of fire on spotted owl site occupancy in a late-successional forest. Biological Conservation. 144(1): 610-619. doi:10.1016/j.biocon.2010.11.002
- **Roccaforte, J.P.; Fulé, P.Z.; Covington, W.W. 2010.** Monitoring landscape-scale ponderosa pine restoration treatment implementation and effectiveness. Restoration Ecology. 18(6): 820-833. doi:10.1111/j.1526-100X.2008.00508.x
- Roccaforte, J.P.; Fulé, P.Z.; Chancellor, W.W.; Laughlin, D.C. 2012. Woody debris and tree regeneration dynamics following severe wildfires in Arizona ponderosa pine forests. Canadian Journal of Forest Research. 42(3): 593-604. doi:10.1139/x2012-010
- **Rochelle, J.A.; Lehmann, L.A.; Wisniewski, J., eds. 1999.** Forest fragmentation: wildlife and management implications. Leiden, Netherlands: Brill Academic Publishers. 301 p. isbn:90-04-11388-6
- Rogers, P.C.; Shepperd, W.D.; Bartos, D.L. 2007. Aspen in the Sierra Nevada: regional conservation of a continental species. Natural Areas Journal. 27(2): 183-193. doi:10.3375/0885-8608(2007)27[183:AITSNR]2.0.CO;2
- Rose, S.L.; Perry, D.A.; Pilz, D.; Schoeneberger, M.M. 1983. Allelopathic effects of litter on the growth and colonization of mycorrhizal fungi. Journal of Chemical Ecology. 9(8): 1153-1162. doi:10.1007/BF00982218
- **Rothman, H.K., ed. 1994.** I'll never fight fire with my bare hands again: recollections of the first forest rangers of the inland northwest. Lawrence, KS: University Press of Kansas. 275 p. isbn:0-7006-0677-7
- **Rowe, J.S. 1992.** The ecosystem approach to forestland management. Forestry Chronicle. 68(2): 222-224. doi:10.5558/tfc68222-2
- **Rummell, R.S. 1951.** Some effects of livestock grazing on ponderosa pine forest and range in central Washington. Ecology. 32(4): 594-607. doi:10.2307/1932728
- Rummer, B.; Prestemon, J.; May, D.; Miles, P.; Vissage, J.; McRoberts, R.; Liknes, G.; Shepperd, W.D.; Ferguson, D.; Elliot, W.; Miller, S.; Reutebuch, S.; Barbour, J.; Fried, J.; Stokes, B.;

- **Bilek, E.; Skog, K. 2005.** A strategic assessment of forest biomass and fuel reduction treatments in western states. Gen. Tech. Rep. RMRS-GTR-149. Fort Collins, CO: U.S. Department of Agriculture, Forest Service, Rocky Mountain Research Station. 17 p.
- **Running, S.W. 2006.** Is global warming causing more, larger wildfires? Science. 313(5789): 927-928. doi:10.1126/science.1130370
- **Ryan, K.C.; Frandsen, W.H. 1991.** Basal injury from smoldering fires in mature *Pinus ponderosa* Laws. International Journal of Wildland Fire. 1(2): 107-118. doi:10.1071/WF9910107
- Safranyik, L.; Nevill, R.; Morrison, D. 1998. Effects of stand density management on forest insects and diseases. Tech. Tran. Note No. 12. Victoria, BC: Natural Resources Canada, Canadian Forest Service, Pacific Forestry Center. 4 p.
- **Saigo, B.W. 1969.** The relationship of non-recovered rodent caches to the natural regeneration of ponderosa pine. M.A. thesis. Corvallis, OR: Oregon State University, Department of Zoology. 98 p.
- Sala, A.; Peters, G.D.; McIntyre, L.R.; Harrington, M.G. 2005. Physiological responses of ponderosa pine in western Montana to thinning, prescribed fire and burning season. Tree Physiology. 25(3): 339-348. doi:10.1093/treephys/25.3.339
- **Sallabanks, R.; Riggs, R.A.; Cobb, L.E. 2002.** Bird use of forest structural classes in grand fir forests of the Blue Mountains, Oregon. Forest Science. 48(2): 311-321.
- **Sampson, R.N.; Adams, D.L., eds. 1994.** Assessing forest ecosystem health in the inland west. Binghamton, NY: Food Products Press (Haworth Press). 461 p. isbn:1-56022-052-X
- Sampson, R.N.; Adams, D.L.; Hamilton, S.S.; Mealey, S.P.; Steele, R.; Van De Graaff, D. 1994.
  Assessing forest ecosystem health in the inland west. Journal of Sustainable Forestry. 2(1/2): 3-10. doi:10.1300/J091v02n01 01
- Santoro, A.E.; Lombardero, M.J.; Ayres, M.P.; Ruel, J.J. 2001. Interactions between fire and bark beetles in an old growth pine forest. Forest Ecology and Management. 144(1-3): 245-254. doi:10.1016/S0378-1127(00)00389-3
- **Sartwell, C. 1971.** Thinning ponderosa pine to prevent outbreaks of mountain pine beetle. In: Baumgartner, D.M., ed. Precommercial thinning of coastal and intermountain forests in the Pacific Northwest. Pullman, WA: Washington State University, College of Agriculture, Cooperative Extension Service: 41-52.
- Sassaman, R.W.; Barrett, J.W; Smith, J.G. 1973. Economics of thinning stagnated ponderosa pine sapling stands in the pinegrass areas of central Washington. Res. Pap. PNW-144. Portland, OR: USDA Forest Service, Pacific Northwest Forest and Range Experiment Station. 17 p.
- **Sassaman, R.W.; Barrett, J.W.; Twombly, A.D. 1977.** Financial precommercial thinning guides for northwest ponderosa pine stands. Res. Pap. PNW-226. Portland, OR: USDA Forest Service, Pacific Northwest Forest and Range Experiment Station. 27 p.
- **Savage, M. 1991.** Structural dynamics of a southwestern pine forest under chronic human influence. Annals of the Association of American Geographers. 81(2): 271-289. doi:10.1111/j.1467-8306.1991.tb01690.x
- **Savage, M.; Mast, J.N. 2005.** How resilient are southwestern ponderosa pine forests after crown fires? Canadian Journal of Forest Research. 35(4): 967-977. doi:10.1139/x05-028
- **Savage, M.; Swetnam, T.W. 1990.** Early 19th-century fire decline following sheep pasturing in a Navajo ponderosa pine forest. Ecology. 71(6): 2374-2378. doi:10.2307/1938649
- Savage, M.; Mast, J.N.; Feddema, J.J. 2013. Double whammy: high-severity fire and drought in

- ponderosa pine forests of the Southwest. Canadian Journal of Forest Research. 43(6): 570-583. doi:10.1139/cjfr-2012-0404
- Schmidt, T.; Boche, M.; Blackwood, J.; Richmond, B. 1993. Blue Mountains ecosystem restoration strategy: a report to the Regional Forester. Unnum. Rep. Portland, OR: USDA Forest Service, Pacific Northwest Region. 12 p (plus appendices).
- Schmidt, K.M.; Menakis, J.P.; Hardy, C.C.; Hann, W.J.; Bunnell, D.L. 2002. Development of coarse-scale spatial data for wildland fire and fuel management. Gen. Tech. Rep. RMRS-GTR-87. Fort Collins, CO: USDA Forest Service, Rocky Mountain Research Station. 41 p (+CD).
- **Schmitt, C.L. 1996.** Management of ponderosa pine infected with western dwarf mistletoe in northeastern Oregon. Management Guide BMZ-96-07. La Grande, OR: USDA Forest Service, Pacific Northwest Region, Blue Mountains Pest Management Service Center. 24 p.
- Schmitt, C.L. 1997. Management of Douglas-fir infected with dwarf mistletoe in the Blue Mountains of northeastern Oregon and southeastern Washington. Management Guide BMZ-97-02. La Grande, OR: USDA Forest Service, Pacific Northwest Region, Blue Mountains Pest Management Service Center. 26 p.
- **Schmitt, C.L.; Powell, D.C. 2005.** Rating forest stands for insect and disease susceptibility: a simplified approach; version 2.0. Pub. BMPMSC-05-01. La Grande, OR: USDA Forest Service, Pacific Northwest Region, Wallowa-Whitman National Forest, Blue Mountains Pest Management Service Center. 20 p.
- **Schmitt, C.L.; Powell, D.C. 2012.** Range of variation recommendations for insect and disease susceptibility. White Pap. F14-SO-WP-Silv-22. Pendleton, OR: USDA Forest Service, Pacific Northwest Region, Umatilla National Forest. 12 p.
- **Schmitz, R.F.; Gibson, K.E. 1996.** Douglas-fir beetle. Forest Insect & Disease Leaflet 5; R1-96-87. [Place of publication unknown]: USDA Forest Service. 8 p.
- Schowalter, T.; Withgott, J. 2001. Rethinking insects: What would an ecosystem approach look like? Conservation Biology In Practice. 2(4): 10-16. doi:10.1111/j.1526-4629.2001.tb00017.x
- **Schubert, G.H. 1974.** Silviculture of southwestern ponderosa pine; the status of our knowledge. Res. Pap. RM-123. Fort Collins, CO: USDA Forest Service, Rocky Mountain Forest and Range Experiment Station. 71 p.
- **Schuster, J.L. 1964.** Root development of native plants under three grazing intensities. Ecology. 45(1): 63-70. doi:10.2307/1937107
- Schwilk, D.W.; Keeley, J.E.; Knapp, E.E.; McIver, J.; Bailey, J.D.; Fettig, C.J.; Fiedler, C.E.; Harrod, R.J.; Moghaddas, J.J.; Outcalt, K.W.; Skinner, C.N.; Stephens, S.L.; Waldrop, T.A.; Yaussy, D.A.; Youngblood, A. 2009. The national Fire and Fire Surrogate study: effects of fuel reduction methods on forest vegetation structure and fuels. Ecological Applications. 19(2): 285-304. doi:10.1890/07-1747.1
- **Scott, J.H. 1998a.** Fuel reduction in residential and scenic forests: a comparison of three treatments in a western Montana ponderosa pine stand. Res. Pap. RMRS-RP-5. Ogden, UT: USDA Forest Service, Rocky Mountain Research Station. 19 p.
- **Scott, J. 1998b.** Reduce fire hazards in ponderosa pine by thinning. Fire Management Notes. 58(1): 20-25.
- **Scott, D.W. 2012.** Pine butterfly. Forest Insect & Disease Leaflet 66; FS/R6/RO/FIDL#66-12/002. Portland, OR: USDA Forest Service, Pacific Northwest Region. 16 p.
- Scott, J.H.; Reinhardt, E.D. 2001. Assessing crown fire potential by linking models of surface and

- crown fire behavior. Res. Pap. RMRS-RP-29. Fort Collins, CO: USDA Forest Service, Rocky Mountain Research Station. 59 p.
- **Seidel, K.W.; Cochran, P.H. 1981.** Silviculture of mixed conifer forests in eastern Oregon and Washington. Gen. Tech. Rep. PNW-121. Portland, OR: USDA Forest Service, Pacific Northwest Forest and Range Experiment Station. 70 p.
- **Sesnie, S.; Bailey, J. 2003.** Using history to plan the future of old-growth ponderosa pine. Journal of Forestry. 101(7): 40-47.
- **Shaw, D.C.; Oester, P.T.; Filip, G.M. 2009.** Managing insects and diseases of Oregon conifers. EM 8980. [Corvallis, OR]: Oregon State University, Extension Service. 98 p.
- Sherriff, R.L.; Veblen, T.T. 2006. Ecological effects of changes in fire regimes in *Pinus ponderosa* ecosystems in the Colorado Front Range. Journal of Vegetation Science. 17(6): 705-718. doi:10.1111/j.1654-1103.2006.tb02494.x
- **Shiflet, T.N., ed. 1994.** Rangeland cover types of the United States. Denver, CO: Society for Range Management. 152 p. isbn:1-884930-01-8
- Shifley, S.R.; Thompson III, F.R.; Dijak, W.D.; Fan, Z. 2008. Forecasting landscape-scale, cumulative effects of forest management on vegetation and wildlife habitat: a case study of issues, limitations, and opportunities. Forest Ecology and Management. 254(3): 474-483. doi:10.1016/j.foreco.2007.08.030
- **Shindler, B.; Reed, M. 1996.** Forest management in the Blue Mountains: public perspectives on prescribed fire and mechanical thinning. Corvallis, OR: Oregon State University, Depart. of Forest Resources. 58 p.
- **Shindler, B.; Toman, E. 2003.** Fuel reduction strategies in forest communities: a longitudinal analysis of public support. Journal of Forestry. 101(6): 8-14.
- **Shinn, D.A. 1980.** Historical perspectives on range burning in the inland Pacific Northwest. Journal of Range Management. 33(6): 415-423.
- **Shinneman, D.J.; Baker, W.L. 1997.** Nonequilibrium dynamics between catastrophic disturbances and old-growth forests in ponderosa pine landscapes of the Black Hills. Conservation Biology. 11(6): 1276-1288. doi:10.1046/j.1523-1739.1997.96198.x
- Shirley, D.M.; Erickson, V. 2001. Aspen restoration in the Blue Mountains of northeast Oregon. In: Shepperd, W.D.; Binkley, D.; Bartos, D.L.; Stohlgren, T.J.; Eskew, L.G., comps. Sustaining aspen in western landscapes: symposium proceedings. Proceedings RMRS-P-18. Fort Collins, CO: USDA Forest Service, Rocky Mountain Research Station: 101-115.
- Shlisky, A.J. 1994. Multiscale analysis in the Pacific Northwest. Journal of Forestry. 92(8): 32-34.
- **Show, S.B.; Kotok, E.I. 1924.** The role of fire in the California pine forests. Bull. No. 1294. Washington, DC: U.S. Depart. of Agriculture. 80 p.
- **Siegel, R.B.; DeSante, D.F. 2003.** Bird communities in thinned versus unthinned Sierran mixed conifer stands. Wilson Bulletin. 115(2): 155-165. doi:10.1676/02-103
- **Simard, S.W. 2009.** The foundational role of mycorrhizal networks in self-organization of interior Douglas-fir forests. Forest Ecology and Management. 258(Supplement): S95-S107. doi:10.1016/j.foreco.2009.05.001
- **Skov, K.R.; Kolb, T.E.; Wallin, K.F. 2004.** Tree size and drought affect ponderosa pine physiological response to thinning and burning treatments. Forest Science. 50(1): 81-91.
- **Skov, K.R.; Kolb, T.E.; Wallin, K.F. 2005.** Difference in radial growth response to restoration thinning and burning treatments between young and old ponderosa pine in Arizona. West-

- ern Journal of Applied Forestry. 20(1): 36-43.
- **Skovlin, J.M.; Thomas, J.W. 1995.** Interpreting long-term trends in Blue Mountain ecosystems from repeat photography. Res. Pap. PNW-GTR-315. Portland, OR: USDA Forest Service, Pacific Northwest Research Station. 102 p.
- **Skovlin, J.M.; Harris, R.W.; Strickler, G.S.; Garrison, G.A. 1976.** Effects of cattle grazing methods on ponderosa pine-bunchgrass range in the Pacific Northwest. Tech. Bull. No. 1531. Washington, DC: USDA Forest Service. 40 p.
- Skovlin, J.M.; Strickler, G.S.; Peterson, J.L.; Sampson, A.W. 2001. Interpreting landscape change in high mountains of northeastern Oregon from long-term repeat photography. Gen. Tech. Rep. PNW-GTR-505. Portland, OR: USDA Forest Service, Pacific Northwest Research Station. 78 p.
- **Sloan, J.P. 1998a.** Historical density and stand structure of an old-growth forest in the Boise basin of central Idaho. In: Pruden, T.L.; Brennan, L.A., eds. Fire in ecosystem management: shifting the paradigm from suppression to prescription. Tallahassee, FL: Tall Timbers Research Station: 258-266.
- **Sloan, J.P. 1998b.** Interruption of the natural fire cycle in a grand fir forest of central Idaho: changes in stand structure and composition. In: Pruden, T.L.; Brennan, L.A., eds. Fire in ecosystem management: shifting the paradigm from suppression to prescription. Tallahassee, FL: Tall Timbers Research Station: 250-257.
- **Sloan, J.P.; Ryker, R.A. 1986.** Large scalps improve survival and growth of planted conifers in central Idaho. Res. Pap. INT-366. Ogden, UT: USDA Forest Service, Intermountain Research Station. 9 p.
- Smith, R.E.K. 1912. Report of the present condition of insect infestation on the Whitman National Forest, Oregon. Unpublished typescript report obtained from the National Archives, College Park, MD; record group 95. 13 p. On file with: USDA Forest Service, Umatilla National Forest, Supervisor's Office, Pendleton, OR.
- **Smith, G.W. 1982.** Habitat use by porcupines in a ponderosa pine/Douglas-fir forest in north-eastern Oregon. Northwest Science. 56(3): 236-240.
- **Smith, J.K., ed. 2000.** Wildland fire in ecosystems: effects of fire on fauna. Gen. Tech. Rep. RMRS-GTR-42-volume 1. Ogden, UT: USDA Forest Service, Rocky Mountain Research Station. 83 p.
- **Smith, H.Y.; Arno, S.F. 1999.** Eighty-eight years of change in a managed ponderosa pine forest. Gen. Tech. Rep. RMRS-GTR-23. Ogden, UT: USDA Forest Service, Rocky Mountain Research Station. 55 p.
- Smith, J.K.; Fischer, W.C. 1997. Fire ecology of the forest habitat types of northern Idaho. Gen. Tech. Rep. INT-GTR-363. Ogden, UT: USDA Forest Service, Intermountain Research Station. 142 p.
- **Smith, T.; Huston, M. 1989.** A theory of the spatial and temporal dynamics of plant communities. Vegetatio. 83(1/2): 49-69.
- **Smith, D.M.; Larson, B.C.; Kelty, M.J.; Ashton, P.M.S. 1997.** The practice of silviculture: applied forest ecology. 9<sup>th</sup> edition. New York: John Wiley & Sons. 537 p. isbn:0-471-10941-X
- Snider, G.; Daugherty, P.J.; Wood, D. 2006. The irrationality of continued fire suppression: An avoided cost analysis of fire hazard reduction treatments versus no treatment. Journal of Forestry. 104(8): 431-437.

- **Society of American Foresters. 1981.** Choices in silviculture for American forests. Washington, DC: Society of American Foresters. 80 p. isbn:0-939970-09-0
- **Soeriaatmadja, R.E. 1966.** Fire history of the ponderosa pine forests of the Warm Springs Indian Reservation, Oregon. Ph.D. dissertation. [Corvallis, OR]: Oregon State University. 123 p.
- **Soulé, P.T.; Knapp, P.A. 2006.** Radial growth rate increases in naturally occurring ponderosa pine trees: a late-20th century CO<sub>2</sub> fertilization effect? New Phytologist. 171(2): 379-390. doi:10.1111/j.1469-8137.2006.01746.x
- **Souto, X.C.; Chiapusio, G.; Pellissier, F. 2000.** Relationships between phenolics and soil microorganisms in spruce forests: significance for natural regeneration. Journal of Chemical Ecology. 26(9): 2025-2034. doi:10.1023/A:1005504029243
- **Sparhawk, W.N. 1918.** Effect of grazing upon western yellow pine reproduction in central Idaho. Bull. No. 738. Washington, DC: U.S. Depart. of Agriculture. 31 p.
- **Spies, T. 1997.** Forest stand structure, composition, and function. In: Kohm, K.A.; Franklin, J.F., eds. Creating a forestry for the 21st century: the science of ecosystem management. Washington, DC: Island Press: 11-30.
- Spies, T.A.; Tappeiner, J.; Pojar, J.; Coates, D. 1991. Trends in ecosystem management at the stand level. In: Transactions of the 56th North American wildlife and natural resources conference. Washington, DC: Wildlife Management Institute: 628-639.
- Spies, T.; Giesen, T.; Swanson, F.; Franklin, J.; Lach, D.; Johnson, K. 2010. Climate change adaptation strategies for federal forests of the Pacific Northwest, USA: ecological, policy, and socio-economic perspectives. Landscape Ecology. 25(8): 1185-1199. doi:10.1007/s10980-010-9483-0
- Spracklen, D.V.; Logan, J.A.; Mickley, L.J.; Park, R.J.; Yevich, R.; Westerling, A.L.; Jaffe, D.A. 2007. Wildfires drive interannual variability of organic carbon aerosol in the western U.S. in summer. Geophysical Research Letters. 34: L16816. doi:10.1029/2007GL030037
- **Sproat, W.J. 1930.** Natural reproduction of western yellow pine. Journal of Forestry. 28(3): 334-337.
- **St. John, A.D. 2007.** Oregon's dry side: exploring east of the Cascade crest. Portland, OR: Timber Press. 323 p. isbn:978-0-88192-829-7
- **Stanton, S. 2006.** The differential effects of dwarf mistletoe infection and broom abundance on the radial growth of managed ponderosa pine. Forest Ecology and Management. 223(1-3): 318-326. doi:10.1016/j.foreco.2005.11.011
- **Stanton, S. 2007.** Effects of dwarf mistletoe on climate response of mature ponderosa pine trees. Tree-Ring Research. 63(2): 69-80. doi:10.3959/1536-1098-63.2.69
- **Stanton, S.; Arabas, K.B. 2009.** Fuel and stand conditions in an isolated, unmanaged forest land-scape in central Oregon. Annals of Forest Science. 66(2): art207 (10 p). doi:10.1051/forest/2008089
- Starker, T.J. 1915. Recommendations for cutting inferior species on the Whitman National Forest, Oregon. Unpublished report obtained from the National Archives, College Park, Maryland; record group 95. 10 p. On file with: USDA Forest Service, Umatilla National Forest, Supervisor's Office, Pendleton, OR.
- Starker, T.J. 1934. Fire resistance in the forest. Journal of Forestry. 32(4): 462-467.
- **Steele, R. 1994.** The role of succession in forest health. Journal of Sustainable Forestry. 2(1-2): 183-190. doi:10.1300/J091v02n01\_08

- **Steele, R.; Geier-Hayes, K. 1995.** Major Douglas-fir habitat types of central Idaho: a summary of succession and management. Gen. Tech. Rep. INT-GTR-331. Ogden, UT: USDA Forest Service, Intermountain Research Station. 23 p.
- **Steele, R.; Arno, S.F.; Geier-Hayes, K. 1986.** Wildfire patterns change in central Idaho's ponderosa pine–Douglas-fir forest. Western Journal of Applied Forestry. 1(1): 16-18.
- Steele, R.; Williams, R.E.; Weatherby, J.C.; Reinhardt, E.D.; Hoffman, J.T.; Thier, R.W. 1996. Stand hazard rating for central Idaho forests. Gen. Tech. Rep. INT-GTR-332. Ogden, UT: USDA Forest Service, Intermountain Research Station. 29 p.
- **Stein, S.J. 1988.** Explanations of the imbalanced age structure and scattered distribution of ponderosa pine within a high-elevation mixed coniferous forest. Forest Ecology and Management. 25(2): 139-153. doi:10.1016/0378-1127(88)90125-9
- **Stephens, S.L. 1998.** Evaluation of the effects of silvicultural and fuels treatments on potential fire behaviour in Sierra Nevada mixed-conifer forests. Forest Ecology and Management. 105(1-3): 21-35. doi:10.1016/S0378-1127(97)00293-4
- **Stephens, S.L.; Moghaddas, J.J. 2005.** Fuel treatment effects on snags and coarse woody debris in a Sierra Nevada mixed conifer forest. Forest Ecology and Management. 214(1-3): 53-64. doi:10.1016/j.foreco.2005.03.055
- **Stephens, S.L.; Ruth, L.W. 2005.** Federal forest-fire policy in the United States. Ecological Applications. 15(2): 532-542. doi:10.1890/04-0545
- Stephens, S.L.; Moghaddas, J.J.; Edminster, C.; Fiedler, C.E.; Haase, S.; Harrington, M.; Keeley, J.E.; Knapp, E.E.; McIver, J.D.; Metlen, K.; Skinner, C.N.; Youngblood, A. 2009. Fire treatment effects on vegetation structure, fuels, and potential fire severity in western U.S. forests. Ecological Applications. 19(2): 305-320. doi:10.1890/07-1755.1
- Stephens, S.L.; Collins, B.M.; Roller, G. 2012a. Fuel treatment longevity in a Sierra Nevada mixed conifer forest. Forest Ecology and Management. 285: 204-212. doi:10.1016/j.foreco.2012.08.030
- Stephens, S.L.; McIver, J.D.; Boerner, R.E.J.; Fettig, C.J.; Fontaine, J.B.; Hartsough, B.R.; Kennedy, P.L.; Schwilk, D.W. 2012b. The effects of forest fuel-reduction treatments in the United States. BioScience. 62(6): 549-560. doi:10.1525/bio.2012.62.6.6
- Stephens, S.L.; Agee, J.K.; Fulé, P.Z.; North, M.P.; Romme, W.H.; Swetnam, T.W.; Turner, M.G. 2013. Managing forests and fire in changing climates. Science. 342(6154): 41-42. doi:10.1126/science.1240294
- **Stephenson, N.L. 1999.** Reference conditions for giant sequoia forest restoration: structure, process, and precision. Ecological Applications. 9(4): 1253-1265. doi:10.1890/1051-0761(1999)009[1253:RCFGSF]2.0.CO;2
- **Stevens, W.K. 1990.** New eye on nature: the real constant is eternal turmoil. New York: New York Times, Science Column for Tuesday, July 31, 1990. 2 p.
- Stevens-Rumann, C.; Shive, K.; Fulé, P.; Sieg, C.H. 2013. Pre-wildfire fuel reduction treatments result in more resilient forest structure a decade after wildfire. International Journal of Wildland Fire. 22(8): 1108-1117. doi:10.1071/WF12216
- **Stewart, O.C. 1951.** Burning and natural vegetation in the United States. Geographical Review. 41(2): 317-320.
- **Stewart, I.T.; Cayan, D.R.; Dettinger, M.D. 2004.** Changes in snowmelt runoff timing in western North America under a 'business as usual' climate change scenario. Climatic Change. 62(1):

- 217-232. doi:10.1023/B:CLIM.0000013702.22656.e8
- Stoddard, H.L. 1931. The bobwhite quail: its habits, preservation, and increase. Scribner.
- **Stone, J.E.; Kolb, T.E.; Covington, W.W. 1999.** Effects of restoration thinning on presettlement *Pinus ponderosa* in northern Arizona. Restoration Ecology. 7(2): 172-182. doi:10.1046/j.1526-100X.1999.72009.x
- Stone, K.; Pilliod, D.; Dwire, K.; Rhoades, C.; Wollrab, S.; Young, M. 2010. Fuel reduction management practices in riparian areas of the western USA. Environmental Management. 46(1): 91-100. doi:10.1007/s00267-010-9501-7
- **Stoszek, K.J. 1988.** Forests under stress and insect outbreaks. Northwest Environmental Journal. 4: 247-261.
- **Strickler, G.S.; Edgerton, P.J. 1976.** Emergent seedlings from coniferous litter and soil in eastern Oregon. Ecology. 57(4): 801-807. doi:10.2307/1936193
- **Strom, B.A.; Fulé, P.Z. 2007.** Pre-wildfire fuel treatments affect long-term ponderosa pine forest dynamics. International Journal of Wildland Fire. 16(1): 128-138. doi:10.1071/WF06051
- **Sullivan, T.P.; Sullivan, D.S.; Lindgren, P.M.F. 2001.** Stand structure and small mammals in young lodgepole pine forest: 10-year results after thinning. Ecological Applications. 11(4): 1151-1173. doi:10.1890/1051-0761(2001)011[1151:SSASMI]2.0.CO;2
- **Sutherland, E.K.; Covington, W.W.; Andariese, S. 1991.** A model of ponderosa pine growth response to prescribed burning. Forest Ecology and Management. 44(2-4): 161-173. doi:10.1016/0378-1127(91)90005-G
- Swanson, D.K.; Schmitt, C.L.; Shirley, D.M.; Erickson, V.; Schuetz, K.J.; Tatum, M.L.; Powell, D.C. 2010. Aspen biology, community classification, and management in the Blue Mountains. Gen. Tech. Rep. PNW-GTR-806. Portland, OR: USDA Forest Service, Pacific Northwest Research Station. 117 p.
- **Swetnam, T.W. 1984.** Peeled ponderosa pine trees: a record of inner bark utilization by Native Americans. Journal of Ethnobiology. 4(2): 177-190.
- Swetnam, T.W.; Allen, C.D.; Betancourt, J.L. 1999. Applied historical ecology: using the past to manage for the future. Ecological Applications. 9(4): 1189-1206. doi:10.1890/1051-0761(1999)009[1189:AHEUTP]2.0.CO;2
- **Swezy, D.M.; Agee, J.K. 1991.** Prescribed-fire effects on fine-root and tree mortality in old-growth ponderosa pine. Canadian Journal of Forest Research. 21(5): 626-634. doi:10.1139/x91-086
- Switzer, J.M.; Hope, G.D.; Grayston, S.J.; Prescott, C.E. 2012. Changes in soil chemical and biological properties after thinning and prescribed fire for ecosystem restoration in a Rocky Mountain Douglas-fir forest. Forest Ecology and Management. 275: 1-13. doi:10.1016/j.foreco.2012.02.025
- **Tanaka, J.A.; Starr, G.L.; Quigley, T.M. 1995.** Strategies and recommendations for addressing forest health issues in the Blue Mountains of Oregon and Washington. Gen. Tech. Rep. PNW-GTR-350. Portland, OR: USDA Forest Service, Pacific Northwest Research Station. 18 p.
- **Tappeiner, J.C.; Huffman, D.; Marshall, D.; Spies, T.A.; Bailey, J.D. 1997.** Density, ages, and growth rates in old-growth and young-growth forests in coastal Oregon. Canadian Journal of Forest Research. 27(5): 638-648. doi:10.1139/x97-015
- **Taylor, A.H. 2010.** Fire disturbance and forest structure in an old-growth *Pinus ponderosa* forest, southern Cascades, USA. Journal of Vegetation Science. 21(3): 561-572. doi:10.1111/j.1654-

- 1103.2009.01164.x
- **Taylor, A.H.; Skinner, C.N. 1998.** Fire history and landscape dynamics in a late-successional reserve, Klamath Mountains, California, USA. Forest Ecology and Management. 111(2-3): 285-301. doi:10.1016/S0378-1127(98)00342-9
- **Thaxton, J.M.; Platt, W.J. 2006.** Small-scale fuel variation alters fire intensity and shrub abundance in a pine savanna. Ecology. 87(5): 1331-1337. doi:10.1890/0012-9658(2006)87[1331:SFVAFI]2.0.CO;2
- **Thies, W.G.; Westlind, D.J.; Loewen, M. 2005.** Season of prescribed burn in ponderosa pine forests in eastern Oregon: impact on pine mortality. International Journal of Wildland Fire. 14(3): 223-231. doi:10.1071/WF04051
- **Tholen, R.D. 1999.** Modeling fire effects on stand composition and structure within riparian buffers in dry Douglas-fir/ponderosa pine forests. M.S. thesis. Moscow, ID: University of Idaho. 52 p.
- **Thomas, J.W. 1995.** The Forest Service ethics and course to the future. Landscape and Urban Planning. 32(3): 157-159. doi:10.1016/0169-2046(94)00196-A
- **Thomas, J.W.; Anderson, R.G.; Maser, C.; Bull, E.L. 1979.** Snags. In: Thomas, J.W., tech. ed. Wildlife habitats in managed forests: the Blue Mountains of Oregon and Washington. Agric. Handb. No. 553. Washington, DC: USDA Forest Service: 60-77.
- **Thompson, G.; Johnson, A.J. 1900.** Map of the state of Oregon showing the classification of lands and forests. Washington, DC: U.S. Depart. of the Interior, Geological Survey. 1:1,000,000; projection unknown; 29" × 23"; colored thematic map.
- **Tiedemann, A.R. 1987.** Combustion losses of sulfur from forest foliage and litter. Forest Science. 33(1): 216-223.
- **Tiedemann, A.R.; Klemmedson, J.O.; Bull, E.L. 2000.** Solution of forest health problems with prescribed fire: Are forest productivity and wildlife at risk? Forest Ecology and Management. 127(1-3): 1-18. doi:10.1016/S0378-1127(99)00114-0
- **Tinnin, R.O.; Kirkpatrick, L.A. 1985.** The allelopathic influence of broadleaf trees and shrubs on seedlings of Douglas-fir. Forest Science. 31(4): 945-952.
- **Torgersen, T.R. 2001.** Defoliators in eastern Oregon and Washington. Northwest Science. 75(Special Issue): 11-20.
- **Troendle, C.A. 1983.** The potential for water yield augmentation from forest management in the Rocky Mountain region. Water Resources Bulletin. 19(3): 359-373. doi:10.1111/j.1752-1688.1983.tb04593.x
- **Tucker, G.J. 1940.** History of the northern Blue Mountains. Unpub. Rep. [Pendleton, OR: USDA Forest Service, Pacific Northwest Region, Umatilla National Forest.] 170 p. On file with: USDA Forest Service, Umatilla National Forest, Supervisor's Office, Pendleton, OR.
- **Turner, J.S.; Krannitz, P.G. 2001.** Conifer density increases in semi-desert habitats of British Columbia in the absence of fire. Northwest Science. 75(2): 176-182.
- Turner, M.G.; Gardner, R.H.; Dale, V.H.; O'Neill, R.V. 1989. Predicting the spread of disturbance across heterogeneous landscapes. Oikos. 55(1): 121-129.
- **Turner, M.G.; Hargrove, W.W.; Gardner, R.H.; Romme, W.H. 1994.** Effects of fire on landscape heterogeneity in Yellowstone National Park, Wyoming. Journal of Vegetation Science. 5(5): 731-742. doi:10.2307/3235886
- Turner, M.G.; Gardner, R.H.; O'Neill, R.V. 2001. Landscape ecology in theory and practice: pat-

- tern and process. New York: Springer-Verlag. 401 p. isbn:0-387-95123-7
- **Urban, D.L.; O'Neill, R.V.; Shugart, H.H., Jr. 1987.** Landscape ecology. BioScience. 37(2): 119-127. doi:10.2307/1310366
- **USDA Forest Service. 1997.** Considering all things: summary of the draft environmental impact statements. R6-P&EA-UP-007-97. [Place of publication unknown]: USDA Forest Service; U.S. Depart. of the Interior, Bureau of Land Management. 57 p.
- **USDA Forest Service. 2001.** Benefits of hindsight: reestablishing fire on the landscape. Science Findings. 36: 1-6.
- **USDA Forest Service. 2012.** Increasing the pace of restoration and job creation on our national forests. Washington, DC: USDA Forest Service. 8 p.
- **USDA Soil Conservation Service. 1941.** Survey report: run-off and waterflow retardation and soil erosion prevention for flood control purposes, Walla Walla River Watershed, Washington and Oregon; appendix B: watershed classification, soil, erosion, cover, infiltration survey; land use treatment plans. Spokane, WA: USDA Soil Conservation Service, Region 9. 122 p.
- Vale, T.R., ed. 2002. Fire, native peoples, and the natural landscape. Washington, DC: Island Press. 315 p. isbn:1-55963-889-3
- **Vander Wall, S.B. 2002.** Masting in animal-dispersed pines facilitates seed dispersal. Ecology. 83(12): 3508-3516. doi:10.1890/0012-9658(2002)083[3508:MIADPF]2.0.CO;2
- **Vander Wall, S.B. 2003.** Effects of seed size of wind-dispersed pines (Pinus) on secondary seed dispersal and the caching behavior of rodents. Oikos. 100(1): 25-34. doi:10.1034/j.1600-0706.2003.11973.x
- Vander Wall, S.B.; Joyner, J.W. 1998. Secondary dispersal by the wind of winged pine seeds across the ground surface. American Midland Naturalist. 139(2): 365-373. doi:10.1674/0003-0031(1998)139[0365:SDBTWO]2.0.CO;2
- **Vanderwel, M.C.; Malcolm, J.R.; Mills, S.C. 2007.** A meta-analysis of bird responses to uniform partial harvesting across North America. Conservation Biology. 21(5): 1230-1240. doi:10.1111/j.1523-1739.2007.00756.x
- van Mantgem, P.J.; Stephenson, N.L.; Byrne, J.C.; Daniels, L.D.; Franklin, J.F.; Fulé, P.Z.; Harmon, M.E.; Larson, A.J.; Smith, J.M.; Taylor, A.H.; Veblen, T.T. 2009. Widespread increase of tree mortality rates in the western United States. Science. 323(5913): 521-524. doi:10.1126/science.1165000
- **Van Pelt, R. 2008.** Identifying old trees and forests in eastern Washington. Olympia, WA: Washington State Department of Natural Resources. 168 p.
- **Van Wagner, C.E. 1977.** Conditions for the start and spread of crown fire. Canadian Journal of Forest Research. 7(1): 23-34. doi:10.1139/x77-004
- van Wagtendonk, J.W. 1985. Fire suppression effects on fuels and succession in short-fire-interval wilderness ecosystems. In: Lotan, J.E.; Kilgore, B.M.; Fischer, W.C.; Mutch, R.W., tech. coords. Proceedings—symposium and workshop on wilderness fire. Gen. Tech. Rep. INT-182. Ogden, UT: USDA Forest Service, Intermountain Forest and Range Experiment Station: 119-126.
- Vance, R.K.; Edminster, C.B.; Covington, W.W.; Blake, J.A. 2001. Ponderosa pine ecosystems restoration and conservation: steps toward stewardship. Proceedings RMRS-P-22. Ogden, UT: USDA Forest Service, Rocky Mountain Research Station. 188 p.
- Veblen, T.T.; Lorenz, D.C. 1991. The Colorado Front Range: a century of ecological change. Salt

- Lake City, UT: University of Utah Press. 186 p. isbn:0-87480-351-9
- **Veblen, T.T.; Kitzberger, T.; Donnegan, J. 2000.** Climatic and human influences on fire regimes in ponderosa pine forests in the Colorado Front Range. Ecological Applications. 10(4): 1178-1195. doi:10.1890/1051-0761(2000)010[1178:CAHIOF]2.0.CO;2
- **Verbyla, D.L.; Fisher, R.F. 1989a.** Effect of aspect on ponderosa pine height and diameter growth. Forest Ecology and Management. 27(2): 93-98. doi:10.1016/0378-1127(89)90031-5
- **Verbyla, D.L.; Fisher, R.F. 1989b.** Ponderosa pine habitat types as an indicator of site quality in the Dixie National Forest, Utah. Western Journal of Applied Forestry. 4(2): 52-54.
- **Vestal, A.G. 1917.** Foothills vegetation in the Colorado Front Range. Botanical Gazette. 64(5): 353-385.
- **Vité, J.P. 1961.** The influence of water supply on oleoresin exudation pressure and resistance to bark beetle attack in *Pinus ponderosa*. Contributions from Boyce Thompson Institute. 21: 37-66.
- **Voller, J.; Harrison, S., eds. 1998.** Conservation biology principles for forested landscapes. Vancouver, BC: UBC Press. 243 p. isbn:0-7748-0630-3
- **Vyse, A. 1997.** Should we continue practicing uneven-aged silviculture in the dry Douglas-fir forests of British Columbia? In: Emmingham, W.H., comp. Proceedings of the IUFRO interdisciplinary uneven-aged management symposium. [Corvallis, OR]: [Oregon State University]: 166-170.
- **Vyse, A.; Hollstedt, C.; Huggard, D., eds. 1998.** Managing the dry Douglas-fir forests of the southern interior: workshop proceedings. Working Pap. 34. Victoria, BC: B.C. Ministry of Forests, Research Branch. 299 p.
- **Wagle, R.F.; Eakle, T.W. 1979.** A controlled burn reduces the impact of a subsequent wildfire in a ponderosa pine vegetation type. Forest Science. 25(1): 123-129.
- Wagner, M.R.; Mathiasen, R.L. 1985. Dwarf mistletoe—pandora moth interaction and its contribution to ponderosa pine mortality in Arizona. Great Basin Naturalist. 45(3): 423-426.
- **Wahlenberg, W.G. 1930.** Effect of ceanothus brush on western yellow pine plantations in the northern Rocky Mountains. Journal of Agricultural Research. 41(8): 601-612.
- Wales, B.C.; Suring, L.H.; Hemstrom, M.A. 2007. Modeling potential outcomes of fire and fuel management scenarios on the structure of forested habitats in northeast Oregon, USA. Landscape and Urban Planning. 80(3): 223-236. doi:10.1016/j.landurbplan.2006.10.006
- Wallin, K.F.; Kolb, T.E.; Skov, K.R.; Wagner, M. 2008. Forest management treatments, tree resistance, and bark beetle resource utilization in ponderosa pine forests of northern Arizona. Forest Ecology and Management. 255(8-9): 3263-3269. doi:10.1016/j.foreco.2008.01.075
- Walstad, J.D.; Radosevich, S.R.; Sandberg, D.V., eds. 1990. Natural and prescribed fire in Pacific Northwest forests. Corvallis, OR: Oregon State University Press. 317 p. isbn:0-87071-359-0
- Wardle, D.A.; Nilsson, M.-C.; Gallet, C.; Zackrisson, O. 1998. An ecosystem-level perspective of allelopathy. Biological Reviews. 73(3): 305-319. doi:10.1111/j.1469-185X.1998.tb00033.x
- Waring, R.H. 1987. Characteristics of trees predisposed to die. BioScience. 37(8): 569-574. doi:10.2307/1310667
- **Waring, R.H.; Law, B.E. 2001.** The ponderosa pine ecosystem and environmental stress: past, present and future. Tree Physiology. 21(5): 273-274. doi:10.1093/treephys/21.5.273
- Waring, R.H.; Pitman, G.B. 1985. Modifying lodgepole pine stands to change susceptibility to mountain pine beetle attack. Ecology. 66(3): 889-897. doi:10.2307/1940551

- Warren, J.M.; Brooks, J.R.; Meinzer, F.C.; Eberhart, J.L. 2008. Hydraulic redistribution of water from *Pinus ponderosa* trees to seedlings: evidence for an ectomycorrhizal pathway. New Phytologist. 178(2): 382-394. doi:10.1111/j.1469-8137.2008.02377.x
- **Wayman, R.B.; North, M. 2007.** Initial response of a mixed-conifer understory plant community to burning and thinning restoration treatments. Forest Ecology and Management. 239(1-3): 32-44. doi:10.1016/j.foreco.2006.11.011
- **Weaver, J.E. 1917.** A study of the vegetation of southeastern Washington and adjacent Idaho. University Studies. 17(1): 1-133.
- **Weaver, H. 1943.** Fire as an ecological and silvicultural factor in the ponderosa-pine region of the Pacific slope. Journal of Forestry. 41(1): 7-14.
- **Weaver, H. 1947a.** Fire nature's thinning agent in ponderosa pine stands. Journal of Forestry. 45(6): 437-444.
- **Weaver, H. 1947b.** Management problems in the ponderosa pine region. Northwest Science. 21(4): 160-163.
- **Weaver, H. 1950.** Shoals and reefs in ponderosa pine silviculture. Journal of Forestry. 48(1): 21-22.
- **Weaver, H. 1967a.** Fire and its relationship to ponderosa pine. In: Proceedings of the annual Tall Timbers fire ecology conference no. 7. Tallahassee, FL: Tall Timbers Research Station: 127-149.
- **Weaver, H. 1967b.** Fire as a continuing ecological factor in perpetuation of ponderosa pine forests in western United States. Advancing Frontiers of Plant Science. 18: 137-157.
- **Webster, K.M.; Halpern, C.B. 2010.** Long-term vegetation responses to reintroduction and repeated use of fire in mixed-conifer forests of the Sierra Nevada. Ecosphere. 1(5): art9 (27 p). doi:10.1890/ES10-00018.1
- **Weidman, R.H. 1920.** A study of windfall loss of western yellow pine in selection cuttings fifteen to thirty years old. Journal of Forestry. 18(6): 616-622.
- **Weidman, R.H. 1921.** Forest succession as a basis of the silviculture of western yellow pine. Journal of Forestry. 19(8): 877-885.
- **Weidman, R.H.; Silcox, F.A. 1936.** Timber growing and logging practice in ponderosa pine in the Northwest. Tech. Bull. No. 511. Washington, DC: U.S. Depart. of Agriculture. 91 p.
- **Wells, A.F. 2006.** Deep canyon and subalpine riparian and wetland plant associations of the Malheur, Umatilla, and Wallowa-Whitman National Forests. Gen. Tech. Rep. GTR-PNW-682. Portland, OR: USDA Forest Service, Pacific Northwest Research Station. 277 p.
- **West, N.E. 1969.** Tree patterns in central Oregon ponderosa pine forests. American Midland Naturalist. 81(2): 584-590.
- West, J.; Julius, S.; Kareiva, P.; Enquist, C.; Lawler, J.; Petersen, B.; Johnson, A.; Shaw, M. 2009. U.S. natural resources and climate change: concepts and approaches for management adaptation. Environmental Management. 44(6): 1001-1021. doi:10.1007/s00267-009-9345-1
- Westerling, A.L.; Hidalgo, H.G.; Cayan, D.R.; Swetnam, T.W. 2006. Warming and earlier spring increase western U.S. forest wildfire activity. Science. 313(5789): 940-943. doi:10.1126/science.1128834
- **Whelan, R.J. 1995.** The ecology of fire. Cambridge, UK: Cambridge University Press. 346 p. isbn:0-521-32872-1
- White, A.S. 1985. Presettlement regeneration patterns in a southwestern ponderosa pine stand.

- Ecology. 66(2): 589-594. doi:10.2307/1940407
- White, C.S. 1986. Effects of prescribed fire on rates of decomposition and nitrogen mineralization in a ponderosa pine ecosystem. Biology and Fertility of Soils. 2(2): 87-95. doi:10.1007/BF00257585
- White, P.S.; Harrod, J.; Romme, W.H.; Betancourt, J. 1999. Disturbance and temporal dynamics. In: Szaro, R.C.; Johnson, N.C.; Sexton, W.T.; Malk, A.J., eds. Ecological stewardship: a common reference for ecosystem management; volume II. Kidlington, Oxford, UK: Elsevier Science, Ltd: 281-312.
- Whitlock, C.; Shafer, S.L.; Marlon, J. 2003. The role of climate and vegetation change in shaping past and future fire regimes in the northwestern US and the implications for ecosystem management. Forest Ecology and Management. 178(1-2): 5-21. doi:10.1016/S0378-1127(03)00051-3
- **Wickman, B.E. 1978.** Tree mortality and top-kill related to defoliation by the Douglas-fir tussock moth in the Blue Mountains outbreak. Res. Pap. PNW-233. Portland, OR: USDA Forest Service, Pacific Northwest Forest and Range Experiment Station. 47 p.
- **Wickman, B.E. 1990.** Old-growth forests and history of insect outbreaks. Northwest Environmental Journal. 6(2): 401-403.
- **Wickman, B.E. 1992.** Forest health in the Blue Mountains: the influence of insects and disease. Gen. Tech. Rep. PNW-GTR-295. Portland, OR: USDA Forest Service, Pacific Northwest Research Station. 15 p.
- **Wickman, B.E.; Mason, R.R.; Trostle, G.C. 1981.** Douglas-fir tussock moth. Forest Insect & Disease Leaflet 86. [Place of publication unknown]: USDA Forest Service. 10 p.
- **Wickman, B.E.; Mason, R.R.; Swetnam, T.W. 1994.** Searching for long-term patterns of forest insect outbreaks. In: Leather, S.R.; Walters, K.F.A.; Mills, N.J.; Watt, A.D., eds. Individuals, populations and patterns in ecology. Andover, Hampshire, UK: Intercept, Ltd: 251-261.
- Williams, G.W. 2000. Early fire use in Oregon. Fire Management Today. 60(3): 13-20.
- **Williams, M.A.; Baker, W.L. 2012.** Spatially extensive reconstructions show variable-severity fire and heterogeneous structure in historical western United States dry forests. Global Ecology and Biogeography. 21(10): 1042-1052. doi:10.1111/j.1466-8238.2011.00750.x
- Williams, R.E.; Shaw, C.G., III; Wargo, P.M.; Sites, W.H. 1986. Armillaria root disease. Forest Insect & Disease Leaflet 78. [Place of publication unknown]: USDA Forest Service. 8 p.
- **Williamson, N.M. 1999.** Crown fuel characteristics, stand structure, and fire hazard in riparian forests of the Blue Mountains, Oregon. M.S. thesis. Seattle, WA: University of Washington. 98 p.
- Wilson, J.S.; Baker, P.J. 1998. Mitigating fire risk to late-successional forest reserves on the east slope of the Washington Cascade range, USA. Forest Ecology and Management. 110(1-3): 59-75. doi:10.1016/S0378-1127(98)00274-6
- **Winnett, S.M. 1998.** Potential effects of climate change on U.S. forests: a review. Climate Research. 11(1): 39-49. doi:10.3354/cr011039
- **Woodall, C.W.; Monleon, V.J. 2008.** Sampling protocol, estimation, and analysis procedures for the down woody materials indicator of the FIA program. Gen. Tech. Rep. NRS-22. Newtown Square, PA: USDA Forest Service, Northern Research Station. 68 p.
- **Woodall, C.W.; Fiedler, C.E.; Milner, K.S. 2003a.** Intertree competition in uneven-aged ponderosa pine stands. Canadian Journal of Forest Research. 33(9): 1719-1726. doi:10.1139/x03-

- **Woodall, C.W.; Fiedler, C.E.; Milner, K.S. 2003b.** Stand density index in uneven-aged ponderosa pine stands. Canadian Journal of Forest Research. 33(1): 96-100. doi:10.1139/x02-168
- **Woolsey, T.S., Jr. 1911.** Western yellow pine in Arizona and New Mexico. Bull. No. 101. Washington, DC: USDA Forest Service. 64 p.
- Worrall, J.J.; Marchetti, S.B.; Egeland, L.; Mask, R.A.; Eager, T.; Howell, B. 2010. Effects and etiology of sudden aspen decline in southwestern Colorado, USA. Forest Ecology and Management. 260(5): 638-648. doi:10.1016/j.foreco.2010.05.020
- Wright, H.A. 1978. The effect of fire on vegetation in ponderosa pine forests: a state-of-the-art review. Pub. No. T-9-199. Lubbock, TX: Texas Tech University, College of Agricultural Sciences, Depart. of Range and Wildlife Management. 21 p.
- Wright, C.S.; Agee, J.K. 2004. Fire and vegetation history in the Eastern Cascade Mountains, Washington. Ecological Applications. 14(2): 443-459. doi:10.1890/02-5349
- **Wu, T.; Kim, Y.-S. 2013.** Pricing ecosystem resilience in frequent-fire ponderosa pine forests. Forest Policy and Economics. 27: 8-12. doi:10.1016/j.forpol.2012.11.002
- Yager, L.Y.; Hinderliter, M.G.; Heise, C.D.; Epperson, D.M. 2007. Gopher tortoise response to habitat management by prescribed burning. Journal of Wildlife Management. 71(2): 428-434. doi:10.2193/2006-337
- **Yazvenko, S.B.; Rapport, D.J. 1997.** The history of ponderosa pine pathology: implications for management. Journal of Forestry. 95(12): 16-20.
- **Young, J.A.; Evans, R.A. 1981.** Demography and fire history of a western juniper stand. Journal of Range Management. 34(6): 501-505.
- **Youngblood, A. 2001.** Old-growth forest structure in eastern Oregon and Washington. Northwest Science. 75(Special Issue): 110-118.
- **Youngblood, A. 2010.** Thinning and burning in dry coniferous forests of the western United States: effectiveness in altering diameter distributions. Forest Science. 56(1): 46-59.
- **Youngblood, A.; Max, T.; Coe, K. 2004.** Stand structure in eastside old-growth ponderosa pine forests of Oregon and northern California. Forest Ecology and Management. 199(2-3): 191-217. doi:10.1016/j.foreco.2004.05.056
- **Youngblood, A.; Metlen, K.L.; Coe, K. 2006.** Changes in stand structure and composition after restoration treatments in low elevation dry forests of northeastern Oregon. Forest Ecology and Management. 234(1-3): 143-163. doi:10.1016/j.foreco.2006.06.033
- **Youngblood, A.; Grace, J.B.; McIver, J.D. 2009.** Delayed conifer mortality after fuel reduction treatments: interactive effects of fuel, fire intensity, and bark beetles. Ecological Applications. 19(2): 321-337. doi:10.1890/07-1751.1
- **Zhang, J.; Oliver, W.W.; Powers, R.F. 2013a.** Reevaluating the self-thinning boundary line for ponderosa pine (*Pinus ponderosa*) forests. Canadian Journal of Forest Research. 43(10): 963-971. doi:10.1139/cjfr-2013-0133
- **Zhang, J.; Ritchie, M.W.; Maguire, D.A.; Oliver, W.W. 2013b.** Thinning ponderosa pine (*Pinus ponderosa*) stands reduces mortality while maintaining stand productivity. Canadian Journal of Forest Research. 43(4): 311-320. doi:10.1139/cjfr-2012-0411
- **Zimmerman, G.T. 2003.** Fuels and fire behavior. Chapter 8. In: Friederici, P., ed. Ecological restoration of southwestern ponderosa pine forests. Washington, DC: Island Press: 126-143.
- Zimmerman, G.T.; Laven, R.D. 1987. Effects of forest fuel smoke on dwarf mistletoe seed ger-

- mination. Great Basin Naturalist. 47(4): 652-659.
- **Zimmerman, G.T.; Neuenschwander, L.F. 1983.** Fuel-load reductions resulting from prescribed burning in grazed and ungrazed Douglas-fir stands. Journal of Range Management. 36(3): 346-350.
- **Zimmerman, G.T.; Neuenschwander, L.F. 1984.** Livestock grazing influences on community structure, fire intensity, and fire frequency within the Douglas-fir/ninebark habitat type. Journal of Range Management. 37(2): 104-110.
- **Zwolak, R.; Pearson, D.E.; Ortega, Y.K.; Crone, E.E. 2010.** Fire and mice: Seed predation moderates fire's influence on conifer recruitment. Ecology. 91(4): 1124-1131. doi:10.1890/09-0332.1

## APPENDIX 2: SILVICULTURE WHITE PAPERS

White papers are internal reports, and they are produced with a consistent formatting and numbering scheme – all papers dealing with Silviculture, for example, are placed in a silviculture series (Silv) and numbered sequentially. Generally, white papers receive only limited review and, in some instances pertaining to highly technical or narrowly focused topics, the papers may receive no technical peer review at all. For papers that receive no review, the viewpoints and perspectives expressed in the paper are those of the author only, and do not necessarily represent agency positions of the Umatilla National Forest or the USDA Forest Service.

Large or important papers, such as two papers discussing active management considerations for dry and moist forests (white papers Silv-4 and Silv-7, respectively), receive extensive review comparable to what would occur for a research station general technical report (but they don't receive blind peer review, a process often used for journal articles).

White papers are designed to address a variety of objectives:

- (1) They guide how a methodology, model, or procedure is used by practitioners on the Umatilla National Forest (to ensure consistency from one unit, or project, to another).
- (2) Papers are often prepared to address ongoing and recurring needs; some papers have existed for more than 20 years and still receive high use, indicating that the need (or issue) has long standing an example is white paper #1 describing the Forest's big-tree program, which has operated continuously for 25 years.
- (3) Papers are sometimes prepared to address emerging or controversial issues, such as management of moist forests, elk thermal cover, or aspen forest in the Blue Mountains. These papers help establish a foundation of relevant literature, concepts, and principles that continuously evolve as an issue matures, and hence they may experience many iterations through time. [But also note that some papers have not changed since their initial development, in which case they reflect historical concepts or procedures.]
- (4) Papers synthesize science viewed as particularly relevant to geographical and management contexts for the Umatilla National Forest. This is considered to be the Forest's self-selected 'best available science' (BAS), realizing that non-agency commenters would generally have a different conception of what constitutes BAS like beauty, BAS is in the eye of the beholder.
- (5) The objective of some papers is to locate and summarize the science germane to a particular topic or issue, including obscure sources such as master's theses or Ph.D. dissertations. In other instances, a paper may be designed to wade through an overwhelming amount of published science (dry-forest management), and then synthesize sources viewed as being most relevant to a local context.
- (6) White papers function as a citable literature source for methodologies, models, and procedures used during environmental analysis by citing a white paper, specialist reports can include less verbiage describing analytical databases, techniques, and so forth, some of which change little (if at all) from one planning effort to another.
- (7) White papers are often used to describe how a map, database, or other product was developed. In this situation, the white paper functions as a 'user's guide' for the new product. Examples include papers dealing with historical products: (a) historical fire extents for the Tu-

cannon watershed (WP Silv-21); (b) an 1880s map developed from General Land Office survey notes (WP Silv-41); and (c) a description of historical mapping sources (24 separate items) available from the Forest's history website (WP Silv-23).

The following white papers are available from the Forest's website: <u>Silviculture White Papers</u>

Paper #	Title
1	Big tree program
2	Description of composite vegetation database
3	Range of variation recommendations for dry, moist, and cold forests
4	Active management of dry forests in the Blue Mountains: silvicultural considerations
5	Site productivity estimates for upland forest plant associations of the Blue and Ochoco Mountains
6	Fire regimes of the Blue Mountains
7	Active management of moist forests in the Blue Mountains: silvicultural considerations
8	Keys for identifying forest series and plant associations of the Blue and Ochoco Mountains
9	Is elk thermal cover ecologically sustainable?
10	A stage is a stage is a stageor is it? Successional stages, structural stages, seral stages
11	Blue Mountains vegetation chronology
12	Calculated values of basal area and board-foot timber volume for existing (known) values of canopy cover
13	Created openings: direction from the Umatilla National Forest land and resource management plan
14	Description of EVG-PI database
15	Determining green-tree replacements for snags: a process paper
16	Douglas-fir tussock moth: a briefing paper
17	Fact sheet: Forest Service trust funds
18	Fire regime condition class queries
19	Forest health notes for an Interior Columbia Basin Ecosystem Management Project field trip on July 30, 1998 (handout)
20	Height-diameter equations for tree species of the Blue and Wallowa Mountains
21	Historical fires in the headwaters portion of the Tucannon River watershed
22	Range of variation recommendations for insect and disease susceptibility
23	Historical vegetation mapping
24	How to measure a big tree
25	Important insects and diseases of the Blue Mountains
26	Is this stand overstocked? An environmental education activity
27	Mechanized timber harvest: some ecosystem management considerations
28	Common plants of the south-central Blue Mountains (Malheur National Forest)
29	Potential natural vegetation of the Umatilla National Forest
30	Potential vegetation mapping chronology

Paper #	Title
31	Probability of tree mortality as related to fire-caused crown scorch
32	Review of the "Integrated scientific assessment for ecosystem management in the
	interior Columbia basin, and portions of the Klamath and Great basins" – forest veg-
	etation
33	Silviculture facts
34	Silvicultural activities: description and terminology
35	Site potential tree height estimates for the Pomeroy and Walla Walla ranger districts
36	Tree density protocol for mid-scale assessments
37	Tree density thresholds as related to crown-fire susceptibility
38	Umatilla National Forest Land and Resource Management Plan: forestry direction
39	Updates of maximum stand density index and site index for the Blue Mountains var-
	iant of the Forest Vegetation Simulator
40	Competing vegetation analysis for the southern portion of the Tower Fire area
41	Using General Land Office survey notes to characterize historical vegetation condi-
	tions for the Umatilla National Forest
42	Life history traits for common conifer trees of the Blue Mountains
43	Timber volume reductions associated with green-tree snag replacements
44	Density management field exercise
45	Climate change and carbon sequestration: vegetation management considerations
46	The Knutson-Vandenberg (K-V) program
47	Active management of quaking aspen plant communities in the northern Blue
	Mountains: regeneration ecology and silvicultural considerations
48	The Tower Firethen and now. Using camera points to monitor postfire recovery
49	How to prepare a silvicultural prescription for uneven-aged management
50	Stand density conditions for the Umatilla National Forest: a range of variation analy-
	sis
51	Restoration opportunities for upland forest environments of the Umatilla National Forest
52	New perspectives in riparian management: Why might we want to consider active
	management for certain portions of riparian habitat conservation areas?
53	Eastside Screens chronology
54	Using mathematics in forestry: an environmental education activity
55	Silviculture certification: tips, tools, and trip-ups
56	Vegetation polygon mapping and classification standards: Malheur, Umatilla, and Wallowa-Whitman national forests
57	The state of vegetation databases on the Malheur, Umatilla, and Wallowa-Whitman
	national forests
	17.77

## **REVISION HISTORY**

- **July 2012**: minor formatting and editing changes were made (renumbered section headings and figure captions); a new section (7.11) providing selected wildlife considerations was added, along with additional literature citations.
- **November 2012**: minor formatting and editing changes were made throughout the document; the References section was corrected; appendix 2 was added describing the silviculture white paper system, including a list of available white papers.
- **April 2013**: minor formatting and editing changes were made throughout the document; new text (a quote) was added to section 3.1; additional text and a new figure were added to the ungulate herbivory discussion (section 5); a new figure was added to the climate change discussion (section 7.13).
- January 2014: this was a significant update: formatting and editing changes were made throughout the document, including a renumbering of all subsections within section 7; additional photographs were added (livestock grazing, selective cutting, and restoration sections); new material was added about dry-forest stocking levels and how they could be applied (figs. 30-32 and table 6), a new figure was added describing western juniper expansion on dry sites, and a Summary was added before the References section.