# TOSHIBA Leading Innovation >>>

### Toshiba Air Conditioning - VRF Data Sheet

### RBM-Y1801F4PE 4 Series Multi-Port Flow Selector Box

#### **Features**

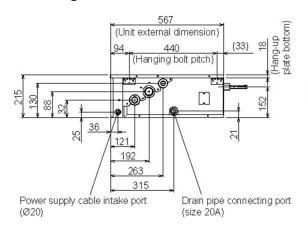
- 4- and 6-way boxes available
- 50 m pipe run per port
- Up to 40 indoor units from one Flow Selector Box
- Max. pipe length 120 m for 4-way box
- For use with SHRMe condensing units



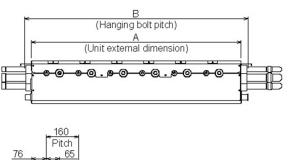
#### **Technical Data**

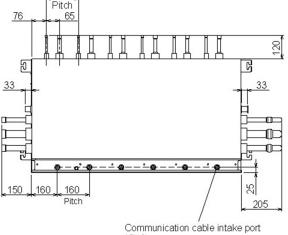
Model reference		RBM-Y1801F4PE
Power supply	V-ph-Hz	220/240-1-50
Connectable indoor capacity	HP	Below 6.4 per port
Connectable indoor units	Qty	10 per port
Dimensions (H x W x D)	mm	215 x 1157 x 687
Unit weight	kg	38
Connection port diameter		Braze
Interconnecting cable (supplied)		
Power cable		3 core
Communication cable		5 core

#### **Dimensional Drawings**



RBM-Y 1801***	Α	В
F4PE	730	802
F6PE	1,050	1,122





## Cool Designs Ltd



www.cdlweb.info



