

vänEE G3000H ECM Part no. G3000HE

50 to 252 CFM (0.4 in. w.g.)



THE PEAK OF FRESH AIR IS HERE

vänEE introduces its Gold Series which surpasses industry standards by bringing together the best performance and the best energy efficiency. Its high airflow, high heat recovery, low power consumption and superior filtration make it one of the most efficient and sophisticated platforms.

The **G3000H ECM** is the perfect solution for mid to large size homes in need for the most energy-efficient ventilation solution. It is also possible to use it in some light commercial applications due to its high fresh air supply.

- Up to 252 CFM at 0.4 in. w.g.
- High efficency heat recovery core with a sensible recovery efficiency of 75% at 0°C (32°F) and 66% at -25°C (-13°F)
- ECM* motors
- Minimal power consumption of 18W and 3.6 CFM/Watt at 64 CFM
- Merv 6 grade filters and optional HEPA filtration
- · Electronic balancing and no balancing dampers
- Included wall mounting bracket
- *Electronically Commutated Motor.

REPAIRS AND MAINTENANCE

The G3000H ECM high output ECM motors are permanently lubricated. The electronic circuit board eliminates electromechanical parts, reducing repair time to a minimum.

WARRANTY

The G3000H ECM is protected by a 5-year warranty on parts only, except for the heat recovery core, which is covered by a limited lifetime warranty, with the original proof of purchase.

Available at:

HEAT RECOVERY VENTILATOR

Controls

The exclusive Gold-Touch wall control is the only compatible wall control with the new Gold Series. At installation, the inside control panel features electronic balancing and no balancing dampers. The balancing is performed with the help of the Gold-Touch wall control.

For more details about the control, refer to the User Guide - Main and auxiliary wall controls available at www.vanee.ca.

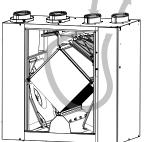
Options

HEPA Filter 21996

Additional 0.3 in.w.g. static pressure at highest speed to be considered. Refer to the HEPA filter instructions for more details.

Defrosting System

STALE AIR FILTERED AIR FROM BUILDING TO BUILDING



With the help of the Gold-Touch wall control, this unit allows 3 defrost modes for recirculation:

- Standard (factory set regular mode)
- Plus (extended defrost for colder areas)
- Discretion (keeps the same speed when performing defrost as performing ventilation)

		DEFROST IN MINUTES / AIR EXCHANGE IN MINUTES							
OUTSIDE TE	MPERATURE*	Stani	DARD	Discr	ETION	PLUS			
°C	°F	CONTINUOUS MODE	TURBO FUNCTION	CONTINUOUS MODE	Turbo Function	CONTINUOUS TURBO FUNCTION			
-27 and less	-17 and less	8/25	8/20	16/25	16/20	12/20	12/15		
-20 To -27	-4 To -17	6/32	6/27	12/32	12/27	10/20	10/15		
-15 To -20	5 To -4	6/35	6/30	12/35	12/30	8/25	8/20		
-10 To -15	14 To 5	6/40	6/35	12/40	12/35	8/30	8/25		
-5 To -10	23 To 14	6/50	6/45	12/50	12/45	8/40	8/30		
WARMER THAN -5	WARMER THAN 23	No defrost							

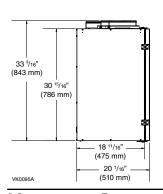
^{*}Outside temperature is read by a thermistor located inside the unit, next to fresh air from outside port.

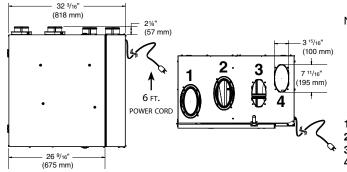
Requirements and standards

- Complies with the CSA C22.2 no. 113 Standard applicable to ventilators
- Complies with CSA F326 requirements regulating the installation of Heat Recovery Ventilators
- Technical data was obtained from published results of tests relating to CSA C439 Standards
- HVI certified and ENERGY STAR® qualified**

^{**}These products earned the ENERGY STAR* by meeting strict energy efficiency guidelines set by Natural Resources Canada and the US EPA. They meet ENERGY STAR requirements only when used in Canada.

DIMENSIONS: G3000H ECM





NOTE: All units ports were created to be connected to ducts having a minimum of 6" diameter, but if need be, they can be connected to bigger sized ducts by using an appropriate transition (e.g.: 6" diameter to 7" diameter transition).

- 1: EXHAUST AIR TO OUTSIDE PORT
- 2: Fresh air from outside port
- 3: EXHAUST AIR FROM BUILDING PORT
- 4: Fresh air to building port

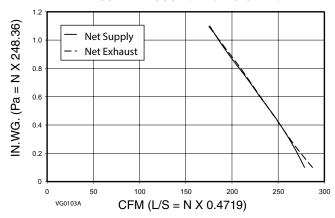
VENTILATION PERFORMANCE

External		NET SUPPLY			Gross Air Flow						
STATIC PRESSURE		Air Flow			SUPPLY			Exhaust			
Pa	IN. W.G.	L/S	CFM	м³/н	L/S	CFM	м ³ /н	L/S	CFM	м ³ /н	
25	0.1	131	278	472	132	280	476	136	288	488	
50	0.2	128	271	460	129	273	464	130	275	467	
75	0.3	124	262	445	125	265	448	124	263	447	
100	0.4	119	252	428	120	254	431	119	252	428	
125	0.5	114	242	411	115	244	415	114	242	411	
150	0.6	109	231	391	110	233	394	109	231	392	
175	0.7	104	220	374	104	220	374	104	220	374	
200	0.8	98	208	353	99	210	355	99	210	357	
225	0.9	93	197	333	94	199	336	93	197	336	
250	1.0	88	186	316	89	189	319	88	186	316	
275	1.1	83	176	299	84	178	302	82	174	297	

ENFRGY PERFORMANCE

SUPPLY TEMPERATURE		NET AIR FLOW			Power Consumed	Sensible recovery	ADJUSTED Sensible	Apparent Sensible	LATENT RECOVERY/
°C	°F	L/S	CFM	м³/н	WATTS	EFFICIENCY	RECOVERY EFFICIENCY	EFFECTIVENESS*	Moisture Transfer
HEATING									
0	32	30	64	109	18	75	77	80	0
0	32	47	100	170	25	70	71	74	0
0	32	69	146	248	48	65	66	69	0
-25	-13	30	64	109	28	66	67	83	0

FAN CURVE ACCORDING TO SPEED



FULLY ADJUSTABLE SPEED RANGE FROM 50 CFM TO MAXIMUM SPEED.

*Data not certified by HVI.

NOTE: All specifications are subject to change without notice.

SPECIFICATIONS

- · Model: G3000H ECM
- Part Number: G3000HE
- Total Assembled Weight (including polypropylene core): 93 lb. (42 kg)
- Oval shaped ports; fit 6" round ducts
- Drains: 1/2" (1.2 cm) fittings with 10 ft. (3m) PVC drain
- Core Filters: 2 washable Merv 6 filters
- · Housing: Pre-painted steel

- Optional HEPA Filter
- Insulation: Expanded polystyrene
- Mounting: Suspension by chains and springs or wall bracket system
- Supply and Exhaust Blower Motors:
- Two ECM motors
- Protection type: Thermally protected
- Gold-Touch wall control offering 5 manual modes: Recirculation, 20 MIN/H, Continuous Smart and Turbo
- · Heat Recovery Core:
- Dimensions: 12" x 12" x 16.6" (30.5 cm x 30.5 cm x 42.2 cm)
- Exchange surface: 144 ft.² (13.4 m²)
- Weight: 11 lb. (5 kg)
- Type: Crossflow
- Material: Polypropylene
- Warranty: Limited lifetime
- Unit Electrical Characteristics:
 Volts Frequency Amperes Watts
 120 60 Hz 2.2 135

Project:

Location:
Part no.: G3000HE

Qty.:
Submitted by:
Date:

REMARKS

REMARKS

REMARKS











