


Allied Telesis Enterprise Networking Solutions



Introduction

Today's offices make ever-increasing use of online resources and applications. When the network is down, productivity falls. Network managers need to provide reliable, secure, fast networks that keep businesses running smoothly today and into the future. This dependence on network availability is moving IT managers to review their current facilities to decide whether there are sufficient capabilities to meet their needs and when to upgrade.

Choosing the right solution can be difficult when there are so many different requirements that must be satisfied:

- Bandwidth
- Resilience
- Application support
- Management system
- Security
- Future proofing

Allied Telesis have been delivering innovation in this area for some time. This document describes our Enterprise Network Solution, using Allied Telesis products to provide a modular, scalable, and flexible solution suitable for small to large enterprise businesses.

The technologies featured in this solution include:

- Switch stacking with link-aggregation for resilience.
- Layer 3 core switching.
- Network Access Control (NAC) for security.
- Quality of Service (QoS) for Voice over IP (VoIP) and video streaming.

This document aims to help you build different bandwidth solutions with similar resilience, QoS, and security features, ensuring that all your current network needs are met with future expansion and new applications catered for:

Building an optimum network

Determining the best design and implementation of your network ensures optimal reliability, availability, scalability, security, and performance for your enterprise.

A number of factors must be considered when deciding upon a network design:

Bandwidth - the network must provide sufficient throughput now and for a number of years to come. The exact speed of edge ports and uplinks should match the requirements of current and foreseeable future applications.

Allied Telesis solutions have options that cover 10/100 or 10/100/1000 at the edge with Gbit, (multiple Gbit) or 10Gbit uplinks on the backbone. The core switch needs sufficient capacity to aggregate all of these connections from the closest edge and provide for resilient server connectivity.

Resilience - down time immediately impacts on productivity, so resilience is also vital.

- The Allied Telesis solution uses split link-aggregation technology in which links from core stacked switches to the edge switches are connected to separate units but grouped together to act as a single link achieving both resilience and improved bandwidth availability.
- Other resilience options are available if the design topology and scale demand it. Ethernet Protected Switched Ring (EPSR) provides fast failover for ring topology for the core. RSTP or MSTP can be used as a fall-back technology or for integration with existing legacy equipment. Here too, the use of stacked switches means that uplinks can be connected to different units in the stack.
- Recovery times are another important factor. The failure of a stacked unit can be quickly resolved by simply exchanging the failed unit with a new one of the same stack ID.



Application Support - networks are now becoming more than just a means for moving data from server to PC. Converged networks are now becoming the norm with VoIP becoming the telephony system of choice. Multimedia services are also being added and applications are shifting larger files with more graphical content. Network managers want to install equipment that can support PC applications and IP telephony. Power over Ethernet (PoE) options at the edge are available for all solutions. Some may want to have dedicated PoE ports, some will want to be able to plug any device anywhere. In order to support all the necessary applications QoS is essential to ensure that voice and multimedia pass through the network without loss or delay. QoS also allows critical applications to be prioritized above Internet access and other background functions. Many standards-based VoIP systems now require LLDP-MED protocol for auto-configuration of IP handsets. Support for this is available on all PoE edge switches.

Management - a resilient network is only as good as the management system that informs you that a failure has occurred and the network has healed itself. The network manager is then able to action the repair before the failure can affect the network availability. The network management system performs the following tasks:

- Mapping and monitoring of network devices.
- Monitoring of all resilient functions PSU, Links, stacks etc.
- Alerting of important failures by e-mail, paging etc.
- Collection of statistics to allow reporting on key devices and links.

Security - as the dependence on the network and PCs grow, so do the risks of attack, either malicious or from viruses being unknowingly brought in.

The Allied Telesis solution offers security for both the network itself, via 802.1x or Network Access Control (NAC) and Microsoft's Network Access Protection (NAP) compliance, and also for the management of the network devices themselves which can also be protected with centralised authentication.

Future Proofing - maximise the longevity of your IT investments in a world of ever-changing protocols and constantly evolving security dangers.

The Allied Telesis solution allows for future network growth, both in total ports supported and in the uplink speeds that can be used. For example, allowing your current Gigabit uplink system to be increased to IOGbps in the future. The features within the key switches also allow for flexible configuration to accommodate the bandwidth and QoS requirements of future applications. Core L3 switches are also already capable of IPv6 in hardware.

Training - Allied Telesis can provide scheduled or bespoke group-based training on the equipment and configuration required within the solution.

Other documents you may be interested in:

Solutions: Find out how Allied Telesis products and industry-leading features create solutions to meet business needs:

www.alliedtelesis.com / Resources / Library / Solutions-Market www.alliedtelesis.com / Resources / Library / Solutions-Technology

How To notes: Find out 'how to' setup and configure key features on Allied Telesis advanced switches and routers:

 $www.allied teles is.com \ / \ Resources \ / \ Library \ / \ How \ to \ Notes$

Case Studies: Find out about other customers using Allied Telesis superior products and features:

www.alliedtelesis.com / Resources / Library / Case Studies

Technologies

A set of advanced technologies enable Allied Telesis switches to deliver high value solutions to your network. An overview of each of these technologies is provided - explaining what it does and how it adds value to your business.

Switch stacking - VCStack™

Switch stacking - known as VCStack $^{\text{TM}}$ on the AlliedWare Plus products, performs the following functions:

- Combines a number of switches to form a single managed 'virtual' chassis, reducing complexity on the management platform, as seen in Figure 1.
- Connects switches together in the stack using a high bandwidth connection without losing front ports for connectivity to users, servers, and uplinks.

- Provides backup of management and configurations. If one unit fails, another will take over management. Configuration files are saved on at least two units.
- Simplifies configuration and increases resilience all functionality is available across the stack, such as link aggregation, VLANs, etc.
- Reduces failure recovery time by simply setting the stack ID of the replacement and hot-swapping in place of the failed unit. As the configurations are held on another unit, no further reconfiguration is required.

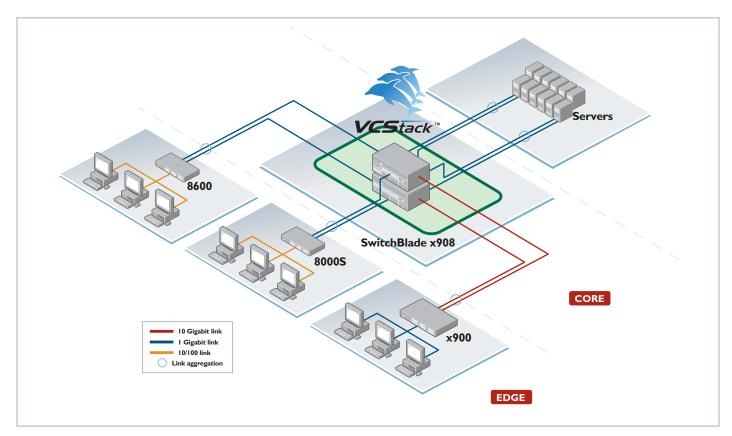


Figure I



Split link-aggregation resilience

One of the perennial problems of Spanning Tree Protocol for resilience is the fact that some links in the system remain blocked when the system is in normal operation, only becoming active when there is a failure. With bandwidth demands increasing on the network, split linkaggregation lets the network make use of the full bandwidth of all the links in the network but still offer failover capabilities quicker than STP/RSTP. Switch stacking with functionality common across the stack is the key to deploying this technology.

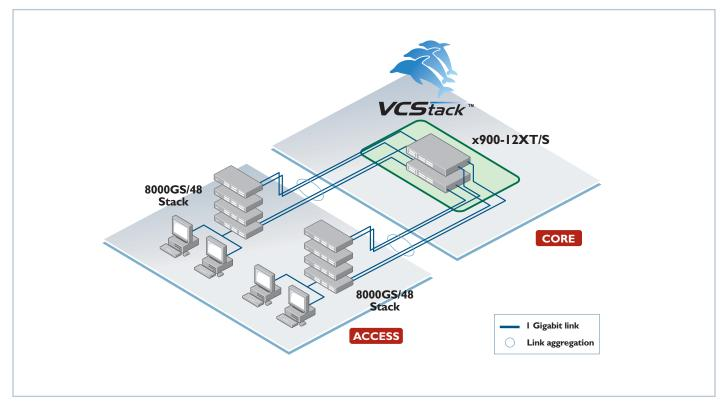


Figure 2

As shown in Figure 2, links from ports on different switches in the core stack are connected to ports on different switches in the edge stacks. This is a simple deployment to understand and configure. If either a unit or link fails then the remaining link is used to continue network operations and both core and edge stacks can still be managed so the fault can be diagnosed and quickly corrected. Another benefit of this approach is that if the core switch has L3 configurations then there is no need for further resilience protocols such as VRRP, since there is always a L2 link back to the core which will be acting as the gateway for the subnets attached.

Storm control

The most common reason for outages in an Enterprise LAN is a packet storm caused by an inadvertent loop. Although resiliency protocols like STP are very effective in protecting networks from loops, they are still vulnerable to misconfigurations, and implementation problems.

Therefore, Allied Telesis switches implement a range of loop detection and storm protection mechanisms to contain and suppress storms if loops do occur.

- Rate limiting of flooded packets broadcast, multicast, and destination-lookup failures - ensure that the switch does not spread the effects of a local storm to other parts of the network.
- Loop detection uses probe packets to detect packets returned to the originator by loops, and takes evasive action when loops are detected. (Available on AT-x series switches only)
- MAC thrash protection detects cases where one or more MAC addresses are being learnt on different ports in quick succession (indicating that packets from those sources are being looped) and takes evasive action. (Available on AT-x series switches only)

Tri-authentication, identity-based networking and NAC

A key to a secure LAN is to ensure that devices connecting to the network undergo an authentication process. The level of access that a device is given to the network can then be determined from its response to the authentication challenge. Allied Telesis switches implement a number of options for authenticating devices attaching to the network.

For guest users who have no 802.1x client in their PC, or who have an 802.1x client, but whose credentials are not known to the RADIUS server, there are two options:

The first option is to place these users into a Guest VLAN for Internet access or basic server functionality. The second option, (available on x series switches only), is to use web-based authentication whereby the LAN switch presents users with a web page into which they can enter a username/password. Based on the credentials entered into that web page, the RADIUS server will be able to inform the switch whether or not to give the user access to the network.

For non-interactive peripheral devices, like printers and scanners, which do not contain 802. Ix clients, there is a third authentication method. The switch will fall back to MAC-based authentication. The MAC address of the peripheral device will have to be registered with the RADIUS server, so only peripherals that have been so registered will be allowed to access the network.

Authentication opens the door to identity-based networking. The switch can place authenticated users into a VLAN handed out by the RADIUS server, based on the user's identity. Doing this protects the network, not only from rogue users but also ensures that users can be placed into the correct VLAN with access rights relevant to their job. This removes management overheads associated with moves and changes or hot-desking so users can just plug in and start working. Moreover, web-authenticated users are able to roam within the network without needing to re-authenticate.

Network Access Control (NAC) takes the 802.1x with dynamic VLAN concept another level up the scale. Allied Telesis implementation supports Microsoft (NAP), Symantec (SNAC) and Sophos Advanced NAC network access control solutions.

In these solutions a NAC server (as shown in Figure 3) will handle the authentication process and will additionally check the PC client has the appropriate firewall, anti-virus, and software patches running to adhere to an enterprise-wide policy, before it grants access in the appropriate VLAN for that user.

Users not meeting the policy requirements can be placed into a 'remediation' VLAN so that the appropriate services can be installed and enabled. In this way the network can protect itself from attack.



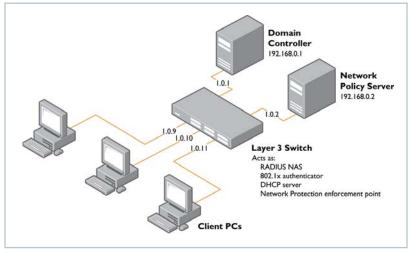


Figure 3

Quality of Service (QoS)

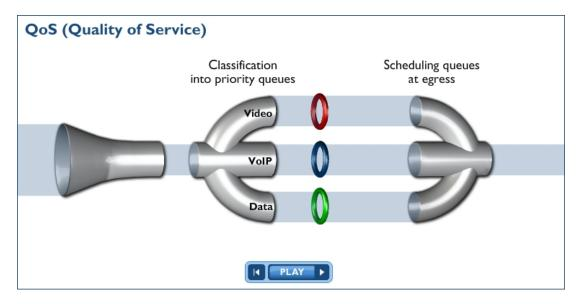
Whilst LAN networks are typically not limited by bandwidth these days, it is still sensible to ensure that even temporary network bottlenecks do not adversely affect those network services that are very loss and delay sensitive.

VoIP and video transmission within LANs are proving very effective in increasing the capability, and lowering the cost of business communications. These services, however, do require very good packet-delivery performance. The key to ensuring they receive the performance they require lies in QoS. If all switches throughout the network are configured to prioritise VoIP and video above all

other traffic, then they will be unaffected by all but the most serious network congestion events.

Allied Telesis switches provide a very feature-rich QoS implementation. All switches are able to prioritise traffic based on 802. Ip and DSCP marking. Multiple egress queues on all ports provide the ability to give multiple different levels of service to different traffic types. In addition, AT-x series switches can perform fine-grained classification of traffic types, and marking of packets with QoS values that designate their level of prioritisation.

All this QoS activity is performed at wire-speed, with no CPU impact.



Layer 3 core switching

As networks become larger the need for segmentation increases. Allied Telesis core L3 switches have state of the art performance and features for L3 networking. All forwarding is at full wire-speed in hardware, including IPv6. Key features required for enterprise networking to meet today's needs are:

- Standards-based protocols such as RIP, OSPF, and BGP4 for interoperability with other key network devices.
- Equal cost multi-path routing support in hardware to guarantee the most efficient use of all network links.
- ☐ Flexible wire-speed hardware filtering via ACLs and QoS for traffic control and security.
- Future proofing with IPv6 routing already supported in hardware.

Using L3 for larger network designs protects these networks from the effects of broadcast storms and aids in rapid location and resolution of problems. L2 resilience is also aided by reducing the size of broadcast domains and the risk of CPU overload causing problems with L2 resilience.

Multicasting

Reliable and effective video transmission on a LAN requires the LAN switches to provide a good set of IP multicasting features.

Allied Telesis switches offer an excellent implementation of L2 and L3 multicasting.

The IGMP querier and snooping feature-sets on the switches are right at the fore-front of industry best-practice (which has moved well ahead of the published standards). Per-VLAN snooping, query solicitation, fast-leave, and group filtering all combine to provide a multicast handling capability that matches any requirements.

The PIM implementation supports both Sparse-Mode and Dense-Mode, and has been well field-hardened to provide extremely reliable, high-performance L3 multicasting.

Network Designs and Scaling

The feature-set available on the Allied Telesis LAN switch range supports the requirements of a broad range of business networks. Different networks, of course, are going to need networks at different price and performance points. In addition, networks have a variety of physical connectivity requirements - Copper vs Fibre, PoE vs non-PoE.

Allied Telesis are well aware of these varying requirements, and so offer a range of products and solutions that can satisfy these different needs.

In this section, a set of product and design combinations are presented, which provide an illustration of the range of requirement combinations that can be satisfied by the Allied Telesis LAN switches.



1. Medium speed core, Gigabit to edge and 10/100 edge switching

This design (shown in Figure 5) comprises an x900 stack in the core going out to stacks of 8000s switches, including PoE for IP phones.

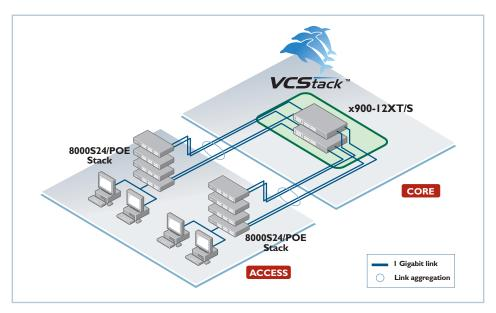


Figure 5

2. Medium speed core and with Gigabit uplinks, Gigabit to the desk

This design (Figure 6) comprises an x900-12XT/S stack at the core with 8000GS/48 stacks at the access layer with multiple Gigabit links to each stack. PoE provides for IP Phones.

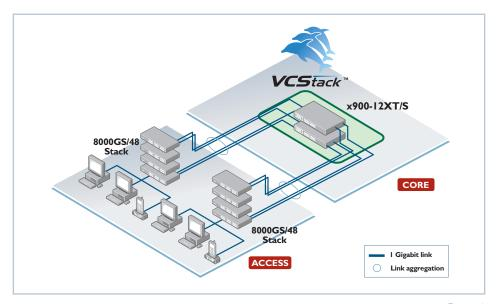


Figure 6

3. High speed core with 10Gigabit backbone and Gigabit to the desk

This design (Figure 7) comprises of a SwitchBlade x908 VCStack at the core with x600-24Ts/XP stacks at the access layer using IOGigabit uplinks.

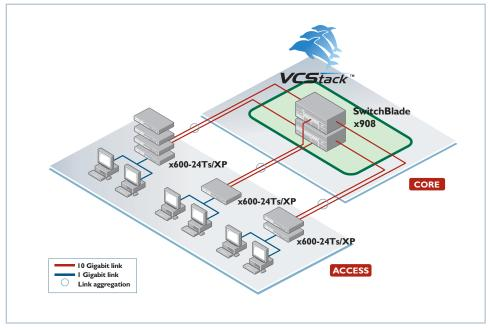


Figure 7



4. Three tier model - high speed L3 distributed core, L2/3 distribution layer and Gigabit to the desk

This design (Figures 8 and 9) comprises of a SwitchBlade x908 VCStack at the core, x600-24Ts/XP stacks at the aggregation level and 8000GS/24 stacks at the access edge - showing how L3 resilience combines with basic split link-aggregation.

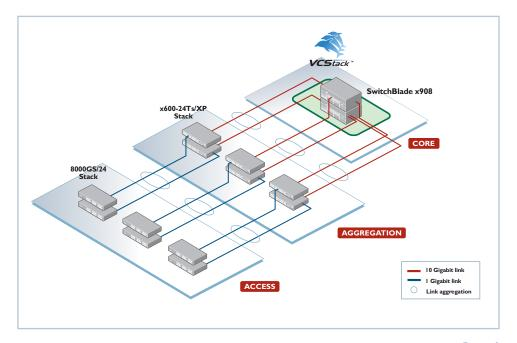


Figure 8

This design can also integrate into much larger routed solutions, as shown in the diagram below.

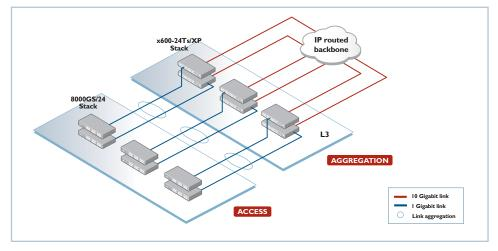



Figure 9

Product Summaries

SwitchBlade® x908



SwitchBlade x908

- Advanced Layer 3 Modular Switch
- 8 x 60Gbps expansion bays
- 2 chassis can be stacked with 160Gbps aggregate bandwidth using rear stacking ports

The Allied Telesis SwitchBlade® x908 industry leading modular switch incorporates eight high speed 60Gbps expansion bays, delivering a new generation of high performance.

x900-24X and I2X Series



x900 I2X and 24X Series

Advanced Gigabit Layer 3+ Expandable Switches

The x900 Layer 3+ switches have high-speed 60Gbps expansion bays which provide a high level of port flexibility and application versatility unmatched by any other IRU Gigabit Ethernet switch on the market. The expansion modules can be used in a variety of configurations to provide tailored solutions that meet wide-ranging physical networking requirements.

×900-24XT

- 2 x 60Gbps expansion bays
- $24 \times 10/100/1000$ BASE-T (RJ-45) copper ports

x900-24XS

- 2 x 60Gbps expansion bays
- \square 24 \times 100/1000BASE-X SFP ports

x900-12XT/S

- □ I x 60Gbps expansion bay
- 12 x combo ports (10/100/1000BASE-T copper or SFP)

x600-24 and 48 Series



x600 24 and 48 Series

- □ Intelligent Gigabit Layer 3+ Switches
- 4 units may be stacked using AT-Stack-XG modules and stacking cables

The x600 Layer 3+ switches offer an impressive set of features in a high-value package. The x600 family is scalable, with an extensive range of port-density and uplink-connectivity options.

×600-24Ts

- $24 \times 10/100/1000$ BASE-T (RJ-45) copper ports
- □ 4 × 1000BASE-X SFP combo ports



x600-24Ts/XP

- \square 24 × 10/100/1000BASE-T (RJ-45) copper ports
- □ 4 × 1000BASE-X SFP combo ports
- 2 × XFP ports

x600-48Ts

- \square 44 \times 10/100/1000BASE-T (RJ-45) copper ports
- □ 4 × 1000BASE-X SFP ports

x600-48Ts/XP

- \square 44 \times 10/100/1000BASE-T (RJ-45) copper ports
- □ 4 × 1000BASE-X SFP ports
- 2 x XFP ports

AT-8000GS Series



AT-8000GS Series

The AT-8000GS family are L2 stackable Gigabit switches offering Gigabit SFP combo, uplink ports, and PoE options. Stacking up to 6 units, these switches offer an advanced L2 feature set.

AT-8000GS/24

 $_{\square}$ 10/100/1000T \times 24 ports stackable Gigabit Ethernet switch with 4 combo SFP ports

AT-8000GS/48

 $_{\odot}$ 10/100/1000T \times 48 ports managed stackable Gigabit Ethernet switch with SFP \times 4 combo ports

AT-8000GS/24PoE

10/100/1000Tx 24 ports PoE stackable Gigabit Ethernet switch with 4 combo ports

AT-8000S Series



AT-8000S Series

The AT-8000S family are Layer 2 Stackable Fast Ethernet Switches, that provide high performance Layer 2 switching in an affordable fixed configuration platform.

AT-8000S/16

I 16-port standalone I 0/I 00TX L2 switch with I active SFP bay (unpopulated) and I standby I 0/I 00/I 000T ports (RJ-45)

AT-8000S/24

24-port stackable 10/100TX L2 switch with 2 active SFP bays (unpopulated) and 2 standby 10/100/1000T ports (RJ-45)

AT-8000S/24POE

24-port stackable 10/100TX Power over Ethernet switch with 2 active SFP bays (unpopulated) and 2 standby 10/100/1000T ports (RJ-45)

AT-8000S/48

48-port stackable 10/100TX L2 switch with 2 active SFP bays (unpopulated) and 2 standby 10/100/1000T ports (RI-45)

AT-8000S/48POE

48-port stackable I0/I00TX POE switch with 2 active SFP bays (unpopulated) and 2 standby I0/I00/I000T ports (RJ-45)

Network Management Software

In addition to direct connection to the units for configuration via console, Telnet, Web GUI, and secure SSH and SSL, Allied Telesis managed switches offer rich SNMP functionality which is standards-based. The user is not tied into any specific management software platform. Allied Telesis offers the following products to meet the requirements for monitoring status, statistics, and providing alerts of failures in the resilient network.

AT-SNMPC-S7

Windows based SNMP network Management platform offering extensive monitoring, reporting and alert functions. Various options available to suit the size of network from single site Workgroup, to full, multi-site enterprise with web-based reporting.

AT-AV-EMS

Allied Telesis Element Management System Plug-in for graphical management of ATI products. Snaps into Castle Rock SNMPc, IPSwitch WhatsUp, IBM Tivoli or Hp Openview.

About Allied Telesis Inc.

Allied Telesis is a world class leader in delivering IP/Ethernet network solutions to the global market place. We create innovative, standards-based IP networks that seamlessly connect you with voice, video and data services.

Enterprise customers can build complete end-to-end networking solutions through a single vendor, with core to edge technologies ranging from powerful 10 Gigabit Layer 3 switches right through to media converters.

Allied Telesis also offer a wide range of access, aggregation and backbone solutions for Service Providers. Our products range from industry leading media gateways which allow voice, video and data services to be delivered to the home and business, right through to high-end chassis-based platforms providing significant network infrastructure.

Allied Telesis' flexible service and support programs are tailored to meet a wide range of needs, and are designed to protect your Allied Telesis investment well into the future.

Visit us online at www.alliedtelesis.com

USA Headquarters | 19800 North Creek Parkway | Suite 100 | Bothell | WA 98011 | USA | T: +1 800 424 4284 | F: +1 425 481 3895 European Headquarters | Via Motta 24 | 6830 Chiasso | Switzerland | T: +41 91 69769.00 | F: +41 91 69769.11 Asia-Pacific Headquarters | 11 Tai Seng Link | Singapore | 534182 | T: +65 6383 3832 | F: +65 6383 3830

www.alliedtelesis.com

© 2009 Allied Telesis Inc. All rights reserved. Information in this document is subject to change without notice. All company names, logos, and product designs that are trademarks or registered trademarks are the property of their respective owners. C618-31015-00 Rev. C



