

Wireless Site Components



Materials



Electrical Components

Lightning

Protection





Tools



Hardware

# PRODUCT

# GUIDE

## Nothing is impossible.







# Founded in 1987 as Advanced Lightning Technology (ALT), allG Fabrication excels in three manufacturing competencies.

- Manufacturing, distribution, supply and on-site delivery of tower platforms.
- Manufacturing, distribution, supply and delivery of lightning protection systems, and grounding systems.
- Custom fabrication.



#### PROACTIVE

- We know what to do.
- We're doing it.

#### TRANSPARENT

- You know when we know.
- You know when we don't.

#### DRIVEN

- We get better.
- We make you better.

#### ACCOUNTABLE

- We're our harshest critics.
- What starts here, we stand by.

## Nothing is impossible.

## Table of Contents

#### **Wireless Site Accessories**

Tower Applications	6
Monopole Applications	
Rooftop & Water Tank Applications	12
Mount Pipe & Accessories	
Coax Support & Accessories	
Ice Bridges	
Ice Canopies	30
Ice Shields	
Equipment Racks	31
Equipment Platforms	206
Cable Rack & Accessories	34
Cable Tray & Accessories	35
Cable Tray Covers & Ramps	40
Tower Accessories	

#### **Lightning Protection**

Conventional Lightning	Protection	44
Overhead Lightning Pro	otection	86

#### **Grounding Materials**

<b>5</b>	
Ground Bars & Accessories	89
Lugs & Spacers	120
Ground Wire	130
Post Clamps	136
<u>C-Taps</u>	136
H-Taps	
Cross Connectors	138
Compression Tools	
U Connector Dies.	
Mechanical Lugs	
Exothermic Lugs	
Guy Wire Ground Clamps	
Conductor Supports	
Pipe Clamps	
Chemical Ground Rods & Accessories	
Ground Rods & Accessories	
Rebar Bonding Ground Assembly	
Ground Rod Clamps	
Ground Receptacles & Accessories	
Aircraft Tie Down Anchor & Accessories	
Vehicle Grounding.	153
Ground Plates	
Static Discharge Reels	
Static Discharge Plate	
U-Bolt Ground Clamps	
Pedestal Ground Clamps	
Cadweld Exothermic Welding	162
Grounding Straps.	185
Test Wells	187
Testing Equipment.	
Grounding Mats	
Signal Reference Grids	194
RFI Shielding Copper.	

#### **Electrical Components**

-	
Conduit, Fittings & Accessories	195
Telco/Lock Box Enclosures & Accessories	
Power - Telco Racks & Accessories	
Equipment Platforms.	
Power Distribution Equipment & Accessories	
Meter Centers & Accessories	
Gutters & Accessories	
Tape	
Cable Ties & Accessories	
Tags	215
Heat Shrink Tubing Rolls & Sticks	
Flags - Marking	245
Paint - Marking	246
Protectants.	

#### Hardware

Della	017
Bolts.	
<u>Nuts</u>	221
Galvanized Chains	
Studs - Stainless	
Safety Tips	
Threaded Rods	
Screws	
Washers	
Anchors	
Nails	
Hardware Kits	232
Shackles	
Thimbles	
Eye Nuts	
Rope Clips	
Eve Bolts	
Turnbuckles	
	-



2

#### **Contractor Supplies**

Adhesives.	235
Asphalt Crack Fillers	
Equipment/Vehicle Supplies	235
Bags	
Batteries	
Bins & Accessories	242
Tool Carriers & Accessories	242
Buckets - Plastic	291
Cargo Carriers & Hitch Pins	243
Discontinued Tool Carriers & Accessories	243
Caster Wheels	243
Chalk & Crayon - Marking	243
Chalk Reels.	244
Concrete Patch & Mix	244
Coolers & Ice Chests	
Digital Mulimeter	
Ear Plugs	
Flagging Tape	
Flags - Marking	
Lock Ease	
Lubricants	
Mounting Tape	
Paint - Marking	
Paint - Pens	
Paint - Spray	
Paint - Striping	247
Paint Supplies.	
Pallet Jacks & Dollies	248
Pressure Washer & Accessories	248
Propane Burners	249
Rain Gear	
Sealants	
Stretch Wrap	
Tap-Paste	
Tar & Accessories	
Tie-Downs	
Tie Wire	
Totes.	
Tow Straps.	
Utility Carts.	
Velcro	

#### Safety Equipment

Anahava	054
Anchors.	
Back Supports	
Barricade Items	
Bolt Bags	254
Carabiners & Rope Grabs	
Climbing Safety Helmet	255
Cooling Aids	
Cross Arm Straps	256
Dust Masks & Respirators *TEMPORARILY	
UNAVAILABLE*	256
Ear Plugs	256
Fall Protection Harnesses	
Fire Extinguishers & Accessories	
First Aid Kits	
Foot Guards/Shoe Covers	
Gloves	
Hard Hats & Accessories	
Impalement Protection.	
Knee Pads.	262
Lifelines	
OSHA Construction Safety Manuals	
Rain GearSafety Glasses	
Safety Vests	
Seam Roof Clamps	
Soft Seat Belts	
Tape - Safety	
<u>Tie-Offs</u>	
Trauma Relief Strap	
Triangles, Cones, & Fencing	266
Wasp & Hornet Spray	266

P:800.950.7960 | sales@allGfab.com

#### Tools

Power Tools	267
Ladders	
Power Tool Accessories	269
Hand Tools	279
Wire Equipment	290
Extension Cords & Accessories	291
Utility Carts	291
Buckets - Plastic	291
Grease & Accessories	292

#### Appendix


Description Index	
Part Number Index	
Terms and Conditions	
Reference	313

Generated: 01/18/2022 - 04:30:08 am

For updated information, visit allGfab.com FABRICATION P: 800.950.7960 | sales@allGfab.com

#### **Quick Reference**

#### **Wireless Site Accessories**





**Roof Sled Antenna** Mount Assembly - p. 12



Wall Mount - Standard & Light Duty - p. 12



Water Tank Mount - p. 13



Equipment Platforms - p. 206



Cable Rack & Accessories - p. 34





Trapeze Kits - p. 28



Cable Tray & Accessories - p. 35

3



### **Lightning Protection**



Conductor - p. 44



<u>Air Terminals &</u> Accessories - p. 46



<u>Air Terminal Bases -</u> Class II Bolt Type - p. 55



<u>Air Terminal Bases -</u> <u>Class I Crimp Style - p.</u> <u>62</u>



Thru Wall & Thru Roof Connectors - p. 64



Roof Flashing - p. 67



<u>Connectors - Class II Bolt</u> <u>Type - p. 67</u>



<u>Connectors - Crimp - p.</u> <u>71</u>



Bonding Plates - Class II Bolt Type - p. 73



<u>Conductor Support -</u> <u>Loops - p. 78</u>



<u>Conductor Supports -</u> <u>Standing Seam - p. 80</u>

🕞 For updated information, visit allGfab.com FABRICATION

P: 800.950.7960 | sales@allGfab.com

#### **Quick Reference**

#### **Grounding Materials**



Ground Bars & Accessories - p. 89



Lugs & Spacers - p. 120



Ground Wire - p. 130



Mechanical Lugs - p. 140



Conductor Supports - p.

142



Pipe Clamps - p. 143



Chemical Ground Rods & Accessories - p. 144





Ground Rods & Accessories - p. 146



Cadweld Exothermic Welding - p. 162



**Guy Wire Ground** Clamps - p. 141



Ground Rod Clamps - p. <u>149</u>



Ground Plates - p. 153



U-Bolt Ground Clamps -<u>p. 156</u>



- p. 160





Test Wells - p. 187

## **Electrical Components**



Conduit, Fittings & Accessories - p. 195

206



Telco/Lock Box **Enclosures &** Accessories - p. 201



Equipment Platforms - p. Power Distribution Equipment & Accessories - p. 207



Power - Telco Racks & Accessories - p. 203



Meter Centers & Accessories - p. 209



Channel Strut - p. 203

Tape - p. 211



Power - Telco Rack Hardware - p. 204



Mounting Cable Ties -Nylon - p. 214

5







#### Sector Frame - Universal (TC-TAM-29)

The galvanized steel Antenna Mount Assembly attaches to round or angle tower legs without requiring an additional interface kit. The mount provides plus or minus 60-degrees of azimuth adjustment. The innovative mounting clamps accommodate straight and tapered faced lattice towers up to a 2:20 taper. The clamp fits tower legs from 1-1/2" up to 8" OD round, 8"x 8" 90-degree angles, or 11" tip-to-tip 60-degree angles. All fasteners are 1/2" throughout and only one wrench size (7/8") is required to complete the installation. Antenna mounting pipe hardware is included with the mount. All 2116R series Sector Frames meet Rev TIA-222-G requirements. Antenna mount pipe is sold seperately.



Item# 2116R\*

	4

Item# 2116R\*HD

Item #	Description	Unit	Wt (lb)
2116R-7	7' Sector Frame; single sway bar support; **This mount MUST use a minimum of (2) antenna pipes to meet loading requirements**; ALT 2125 series antenna mount pipes sold separately	EA	355.00
2116R-10	10' Sector Frame; single sway bar support; **This mount MUST use a minimum of (3) antenna pipes to meet loading requirements**; ALT 2125 series antenna mount pipes sold separately	EA	410.00
2116R-12	12' Sector Frame; single sway bar support; **This mount MUST use a minimum of (3) antenna pipes to meet loading requirements**; ALT 2125 series antenna mount pipes sold separately	EA	435.00
2116R-10HD	10' Heavy Duty Sector Frame; double sway bar supports; also includes hardware for 2-3/8"OD or 2-7/8"OD antenna pipes; **This mount MUST use a minimum of (3) antenna pipes to meet loading requirements**; ALT 2125 series antenna mount pipes sold separately	EA	465.00
2116R-12HD	12' Heavy Duty Sector Frame; Double sway bar supports; also includes hardware for 2-3/8"OD or 2-7/8"OD antenna pipes; **This mount MUST use a minimum of (3) antenna pipes to meet loading requirements**; ALT 2125 series antenna mount pipes sold separately	EA	490.00
2116R-14HD	14' Heavy Duty Sector Frame; double sway bar supports; also includes hardware for 2-3/8"OD or 2-7/8"OD antenna pipes; **This mount MUST use a minimum of (3) antenna pipes to meet loading requirements**; ALT 2125 series antenna mount pipes sold separately	EA	515.00
2116S-7	7' Sector Frame; double sway bar support; **This mount MUST use a minimum of (4) antenna pipes to meet loading requirements**; ALT 2126 series antenna mount pipes sold separately	EA	462.67
2116S-7-4-96	7' Sector Frame Kit; includes: (1) 2116S-7 - 7' sector frame (4) 2126-96 - 96" 2-7/8"OD pipe	EA	650.29
2116S-10	10' Sector Frame; double sway bar support; **This mount MUST use a minimum of (4) antenna pipes to meet loading requirements**; ALT 2126 series antenna mount pipes sold separately	EA	521.43
2116S-10-4-96	10' Sector Frame Kit; includes: (1) 2116S-10 - 10' sector frame (4) 2126-96 - 96" 2-7/8"OD pipe	EA	707.47
2116S-12	12' Sector Frame; Double sway bar support; **This mount MUST use a minimum of (4) antenna pipes to meet loading requirements**; ALT 2126 series antenna mount pipes sold separately	EA	553.79
2116S-12-4-96	12' Sector Frame Kit; includes: (1) 2116S-12 - 12' sector frame (4) 2126-96 - 96" 2-7/8"OD pipe	EA	739.84
2116-MSK	Universal Mount Stabilizer Kit for Sector Frames; Adjustable lenghts; Applicable in horizontal or vertical positions at frame attachment points; Fits frame pipe sizes 2-3/8" OD through 3-1/2"	EA	143.00

#### Sector Frame - Knock Down Universal (TC-TAM-27)

OD

The galvanized steel Antenna Mount Assembly includes welded swing out face frames to minimize installation time. This truly Universal Mount attaches to round or angle leg towers without an additional interface kit and provides plus or minus 60-degrees of azimuth adjustment. The innovative mounting clamps accommodate straight and tapered faced lattice towers up to a 2:20 taper. The clamp fits towers legs from 1-1/2" up to 8" OD round, 8"x8" 90-degree angles, or 11" tip-to-tip 60-degree angles. All fasteners are 1/2" throughout - only one wrench size (7/8") is required to complete the installation. All 2116KD series Sector Frames meet Rev TIA-222-G requirements. Antenna mount pipe is sold separately.

Description	Unit	Wt (lb)
10' Knock-Down Universal Sector Frame; single sway bar support; ALT Part #2125 antenna mount pipes sold seperately	EA	404.00
10' Knock-Down Universal Sector Frame; double sway bar support; ALT Part #2125 antenna mount pipes sold seperately	EA	598.00
12' Knock-Down Universal Sector Frame; Single sway bar support; ALT Part #2125 antenna mount pipes sold seperately	EA	425.00
12' Knock-Down Universal Sector Frame; double sway bar support; ALT Part #2125 antenna mount pipes sold seperately	EA	619.00
12' Knock-Down Universal Sector Frame; double sway bar support with 2 Radio Mount Pipes; ALT Part #2125 antenna mount pipes sold seperately	EA	690.00
Universal Mount Stabilizer Kit for Sector Frames; Adjustable lenghts; Applicable in horizontal or vertical positions at frame attachment points; Fits frame pipe sizes 2-3/8" OD through 3-1/2" OD	EA	143.00
	<ul> <li>10' Knock-Down Universal Sector Frame; single sway bar support; ALT Part #2125 antenna mount pipes sold seperately</li> <li>10' Knock-Down Universal Sector Frame; double sway bar support; ALT Part #2125 antenna mount pipes sold seperately</li> <li>12' Knock-Down Universal Sector Frame; Single sway bar support; ALT Part #2125 antenna mount pipes sold seperately</li> <li>12' Knock-Down Universal Sector Frame; double sway bar support; ALT Part #2125 antenna mount pipes sold seperately</li> <li>12' Knock-Down Universal Sector Frame; double sway bar support; ALT Part #2125 antenna mount pipes sold seperately</li> <li>12' Knock-Down Universal Sector Frame; double sway bar support with 2 Radio Mount Pipes; ALT Part #2125 antenna mount pipes sold seperately</li> <li>Universal Mount Stabilizer Kit for Sector Frame; Adjustable lenghts; Applicable in horizontal or vertical positions at frame attachment points;</li> </ul>	10' Knock-Down Universal Sector Frame; single sway bar support; ALT Part #2125 antenna mount pipes sold seperatelyEA10' Knock-Down Universal Sector Frame; double sway bar support; ALT Part #2125 antenna mount pipes sold seperatelyEA12' Knock-Down Universal Sector Frame; Single sway bar support; ALT Part #2125 antenna mount pipes sold seperatelyEA12' Knock-Down Universal Sector Frame; double sway bar support; ALT Part #2125 antenna mount pipes sold seperatelyEA12' Knock-Down Universal Sector Frame; double sway bar support; ALT Part #2125 antenna mount pipes sold seperatelyEA12' Knock-Down Universal Sector Frame; double sway bar support with 2 Radio Mount Pipes; ALT Part #2125 antenna mount pipes sold seperatelyEAUniversal Mount Stabilizer Kit for Sector Frame; Adjustable lenghts; Applicable in horizontal or vertical positions at frame attachment points;EA





Item# 2116KD-10

Item# 2116KD-12HD

#### Wireless Site Accessories

#### Dual Antenna Mount (TC-TAM-31)

Dual Antenna Mount provides a 2' separation of antennas with 4-1/2" OD drop pipe. The Dual Antenna Mount attaches to round or angle tower legs without requiring an additional interface kit. The mount provides plus or minus 60-degrees of azimuth adjustment. These innovative mounting clamps accommodate straight and tapered faced lattice towers up to a 2:20 taper. The clamps fit tower legs from 1-1/2" up to 8" OD round, 8"x 8" 90-degree angles, or 11" tip-to-tip 60-degree angles. Antenna mount pipe is sold seperately.

Item #	Description	Unit	Wt (lb)
2112-2	Dual Antenna Mount; 4-1/2" OD Drop Pipe; ALT Part #2125 antenna mount pipes sold seperately	EA	215.00

#### Standoff Assemblies - 2 Sway Bars (TC-TAM-SAA-01)

The galvanized steel Side Arm Assembly is used for attaching omni-directional antennas (whip type) to round leg lattice, guyed or self supporting towers. The sway bars provide excellent stability when mounting the side arm frame. The Side Arm frame accommodates mounting up to two omni-directional antennas. The included tower leg clamp fits 1-1/2" to 8" OD round tower legs. The Side Arm assembly contains all the hardware necessary for a complete installation.

Item #	Description	Unit	Wt (lb)
2113-2	2' Standoff Assembly; double sway bar support; fits 1-1/2" OD thru 8" OD tower legs	EA	258.00
2113-3	3' Standoff Assembly; double sway bar support; fits 1-1/2" OD thru 8" OD tower legs	EA	249.00
2113-4	4' Standoff Assembly; double sway bar support; fits 1-1/2" OD thru 8" OD tower legs	EA	257.00
2113-5	5' Standoff Assembly; double sway bar support; fits 1-1/2" OD thru 8" OD tower legs	EA	265.00
2113-6	6' Standoff Assembly; double sway bar support; fits 1-1/2" OD thru 8" OD tower legs	EA	277.00



Item# 2112-2

Items 2113-3, 2113-4, 2113-5



Item 2113-6

#### Standoff Assemblies - 1 Sway Bar (TC-TAM-SAA-02)

The galvanized steel Side Arm Assembly is used for attaching omni-directional antennas (whip type) to round leg lattice, guyed or self supporting towers. The sway bars provide excellent stability when mounting the side arm frame. The side arm frame accommodates mounting up to two omni-directional antennas. The included tower leg clamp fits 1-1/2" to 8" OD round tower legs. The Side Arm Assembly contains all the hardware necessary for a complete installation.

Item #	Description	Unit	Wt (lb)
2113-2-1SB	2' Standoff Assembly; Single sway bar support	EA	201.00
2113-3-1SB	3' Standoff Assembly; Single sway bar support	EA	192.00
2113-4-1SB	4' Standoff Assembly; single sway bar support; fits 1-1/2" OD thru 8" OD tower legs	EA	200.00
2113-5-1SB	5' Standoff Assembly; single sway bar support; fits 1-1/2" OD thru 8" OD tower legs	EA	208.00
2113-6-1SB	6' Standoff Assembly; single sway bar support; fits 1-1/2" OD thru 8" OD tower legs	EA	220.00
2113-CONV-KIT	Side Arm Sway Bar Kit; Converts a single sway bar side arm into a double sway bar side arm	EA	57.00



Items 2113-3-1SB, 2113-4-1SB, 2113-5-1SB

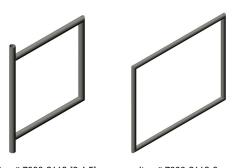


#### Item# 2113-6-1SB

#### Standoff Frame (TC-TAM-SAA-03)

allG offers side arm Standoff Frames which are used when building custom mounts.

Item #	Description	Unit	Wt (lb)
7000-2113-2	2' Standoff Frame	EA	43.10
7000-2113-3	3' Standoff Frame	EA	42.50
7000-2113-4	4' Standoff Frame	EA	47.40
7000-2113-5	5' Standoff Frame	EA	54.70
7000-2113-6	6' Standoff Frame	EA	70.50



Item# 7000-2113-[3,4,5]

Item# 7000-2113-6



#### Wireless Site Accessories

#### Drop Pipe Assembly (TC-TAM-06)

Now EIA/TIA 222 Rev G Compliant! The updated galvanized steel Drop Pipe Assembly is designed to easily mount a single mounting pipe for a microwave dish or a single antenna to lattice towers. Adjustable taper brackets fit tower legs from 1-1/2" to 8" OD or 90 degree angle legs up to 8" x 8". The drop pipe assembly accommodates antenna mount pipes ranging from 2-3/8" to 4-1/2" OD. The antenna mount pipe is ordered seperately.

#### Description Item #

Unit Wt (lb) 2111-U Universal Drop Pipe Antenna Mount Assembly; for angle or round leg towers; fits 2-3/8" OD thru EA 122.00 4-1/2" OD antenna pipe; antenna pipe sold seperately

#### Microwave Antenna Sway Bar Kit (TC-TAM-22)

The galvanized steel Microwave Antenna Sway Bar Kit includes a 1.9" OD X 10'-6" schedule 40 pipe and all mounting hardware is included to attach to 1.9" to 8" OD tower legs.

Item #	Description	Unit	Wt (lb)
2120-SBKM	Sway Bar Kit; Galvanized; For microwave antenna to guy or self support tower; Fits 1.9" OD; Includes (1) 1.9OD x 10'-6" long sway bar, sway bar clamp, & hardware to bolt to antenna	EA	20.70

#### Antenna Arm Bracket (TC-TAM-28)

Angle Leg Taper Bracket (TC-TAM-34)

Description

Item # 2120-AA-2

allG offers Angle Leg Taber Brackets to help with your wireless site needs!

The galvanized steel Antenna Arm Bracket is used to attach an antenna arm (sway bar) back to a tower leg. The arm bracket will accommodate 8" round, 8"x8" 90 degree angles, or 11" tip-to-tip 60-degree angle leg towers. Antenna arms (sway bars) are sold seperately.

Item #	Description	Unit	Wt (lb)
2120-ASLB	Antenna Arm Bracket; Antenna arm to tower leg attachment bracket; Fits up to 2" OD antenna	EA	19.00
	arm & tower legs thru 8" OD; Antenna arm sold seperately		

Angle Leg Taper Bracket Adaptor; Fits both 60 degree & 90 degree angle tower legs; Kit of

Item# 2120-ASLB




Unit Wt (lb)

EA

53.90

#### Item# 2120-SBKM





Item# 2111-U



#### **Wireless Site Accessories**

#### Monopole Platform - 8', 10', & 12' (TC-TAM-25)

ICATION

The galvanized steel Universal Monopole Antenna Platform is designed to meet a wide variety of antenna mounting applications and is available with optional handrails. The Platform can accommodate pole diameters from 11" to 60". This design requires the use of the 2121LD Saddle Brackets and the 2123LD series of Antenna Mounts which are ordered seperately.

14 a ma #	Description -	11	
Item # 2123-8HR-1130-1296	Description 8' Monopole Platform Kit with Handrails; includes (1) ALT Part #2123-8 8' Platform with	EA	Wt (lb)
	Handrail Kit, (12) crossover plates, & (12) 96" antenna mount pipes		
2123-10HR-1130-1296	10' Monopole Platform Kit with Handrails; includes (1) ALT Part #2123LD-10 10' Platform with Handrail Kit, (12) crossover plates, & (12) 96" antenna mount pipes	EA	N/A
2123-12HR-1130-1296	12' Monopole Platform Kit with Handrails; Includes (1) ALT Part #2123-12 12' Platform with Handrail Kit, (12) crossover plates, & (12) 96" antenna mount pipes	EA	N/A
2123LD-8	8' Monopole Platform; fits 2121LD-1130 saddle bracket only, crossover plates, saddle bracket & antenna mount pipes sold seperately; **requires ALT Part #2121LD-1130 Saddle Bracket & 2123LD-8*-MTKIT for Antenna Mounts**	EA	830.00
2123LD-8HR	8' Monopole Platform with Handrails; fits 2121LD-1130 monopole saddle bracket, crossover plates & antenna mount pipes sold seperately; **requires ALT 2121LD-1130 Saddle Bracket & 2123LD-*-HRMTKIT for Antenna Mounts**	EA	N/A
2123LD-8-2447	8' Monopole Platform; fits 2121LD-2447 and 4460 saddle brackets, crossover plates, saddle brackets & antenna mount pipes sold seperately; **requires ALT Part #2121LD-* Saddle Bracket & 2123LD-8*-MTKIT for Antenna Mounts**	EA	N/A
2123LD-8HR-2447	8' Monopole Platform with Handrails; fits 2121LD-2447 and 2121LD-4460 saddle brackets; crossover plates, saddle brackets & antenna mount pipes sold seperately; **requires ALT 2121LD-2447 or 4460 Saddle Bracket & 2123LD-*-HRMTKIT for Antenna Mounts**	EA	N/A
2123LD-8HRKIT-2447	Handrail Kit for 8' Monopole Platform; fits 2123LD-8-2447 platform only; **Requires a minimum of (2) ALT Part #2123LD-*-HRMTKIT Antenna Mount Pipe Assemblies/per face; Antenna mount pipe assemblies are sold separately	EA	224.00
2123LD-8HR-1130-1296	8' Monopole Platform Kit With Handrails; includes (1) ALT Part #2123LD-8 8' Platform, (1) ALT Part #2121LD-1130 Saddle Bracket, fits 11"-30" diameter poles (12) crossover plates & (12) 96" antenna mount pipes	EA	N/A
2123LD-8HR-2447-1296	8' Monopole Platform Kit; includes (1) ALT Part #2123LD-8 8' Platform, (1) ALT Part #2121LD-2447 Saddle Bracket, fits 24"-47" diameter poles (12) crossover plates & (12) 96" antenna mount pipes	EA	N/A
2123LD-8HR-4460-1296	8' Monopole Platform Kit; includes (1) ALT Part #2123LD-8 8' Platform, (1) ALT Part #2121LD-4460 Saddle Bracket, fits 44"-60" diameter poles (12) crossover plates & (12) 96" antenna mount pipes	EA	N/A
2123LD-8HRKIT	Handrail Kit for 8' Monopole Platform; fits 2123LD-8 platform only; **Requires a minimum of (2) ALT Part #2123LD-*-HRMTKIT Antenna Mount Pipe Assemblies/per face; Antenna mount pipe assemblies are sold separately	EA	141.60
2123LD-12	12' Monopole Platform; Monopole saddle bracket, crossover plates & antenna mount pipes sold seperately; **requires ALT Part #2121LD-* Saddle Bracket & 2123LD-*-MTKIT for Antenna Mounts**	EA	937.00
2123LD-12-1130-72	12' Monopole Platform Kit; includes (1) ALT Part #2123LD-12 12' Platform, (1) ALT Part #2121LD-1130 Saddle Bracket, (12) crossover plates & (12) 72" antenna mount pipes	EA	N/A
2123LD-12-1130-1296	12' Monopole Platform Kit; includes (1) ALT Part #2123LD-12 12' Platform, (1) ALT Part #2121LD-1130 Saddle Bracket, (12) crossover plates & (12) 96" antenna mount pipes	EA	N/A
2123LD-12HR	12' Monopole Platform with Handrails; monopole saddle bracket, crossover plates & antenna mount pipes sold seperately; **requires ALT Part #2121LD-* Saddle Bracket & 2123LD-*-HRMTKIT for Antenna Mounts**	EA	N/A
2123LD-12HRKIT	Handrail Kit for 12' LD Monopole Platform (ALT part #2123LD-12); **Requires a minimum of (3) ALT Part #2123LD-*-HRMTKIT Antenna Mount Pipe Assemblies/per face; Antenna mount pipe assemblies are sold separately	EA	179.00
2123HD-8HR-1130-1296	HD 8' Monopole Platform Kit With Handrails; includes: 1) 2123LD-8HR-1130-1296 1) 2121LD-1130 1) 2123HD-KSK	EA	N/A
2123HD-12HR-1130-96	12' Heavy Duty Monopole Platform Kit with Handrails and Double Ring Support; fits monopole size 11"OD thru 30" OD; kit includes (1) 2123LD-12HR Platform with Handrail Kit, (2) 2121LD-1130 Saddle Brackets, (1) 2123HD-KSK platform support kit, (3) radio mount brackets, (6) radio antenna pipes, (24) crossover plates, (12) 96" antenna mount pipes	EA	N/A
2123HD-KSK	Monopole Platform Kicker Support Kit; Kit of (3); kit includes (3) brackets with hardware to bolt to saddle bracket, (6) support angles and (3) brackets and hardware to bolt to a 4-1/2" OD platform support arm; monopole saddle bracket sold seperately	EA	283.50
2123HD-KSK-3	Support Mount Bracket with TB.2	EA	17.47
2123HD-RMK	Platform Radio Mounting Kit; Kit includes (2) 6' radio mount pipes, (1) mount bracket and necessary hardware	EA	66.00



Item #2123LD-12HR



Item #2123LD-12

For updated information, visit allGfab.com

P: 800.950.7960 | sales@allGfab.com



#### Wireless Site Accessories

#### Monopole Straight Arm Mount (TC-TAM-30)

The Straight Arm Antenna Mount provides 2' separation of antennas. The Mount is available with a 1', 3' or 6' standoff and comes in a set of three. The Straight Arm Antenna Mount attaches to the monopole saddle bracket (2121LD). The monopole saddle bracket and antenna mount pipes are sold seperately.

	, ,		
Item #	Description	Unit	Wt (lb)
2114-1	1' Straight Arm Antenna Mounts; Set of 3; monopole saddle bracket & antenna mount pipes sold seperately	EA	310.00
2114-3	3' Straight Arm Antenna Mounts; Set of 3; monopole saddle bracket & antenna mount pipes sold seperately	EA	350.00
2114-6	6' Straight Arm Antenna Mounts; Set of 3; monopole saddle bracket & antenna mount pipes sold seperately	EA	470.00

#### Monopole Chain Mount Assembly (TC-TAM-14)

The galvanized steel Monopole Chain Mount, 2118-MWD, is designed to mount up to a 4' diameter microwave dish to a monopole tower. The similar version, 2118, can be used to mount a small panel or GPS antenna to a monopole tower. Both mounts fit monopoles ranging from 11" to 47" in diameter. The mounts accept 4-1/2" OD pipe for dish applications or 2-3/8" OD pipe for smaller antenna applications. The antenna mount pipes are sold seperately. All mounting hardware and chain are included.

Item #	Description	Unit	Wt (lb)
2118	Monopole Chain Mount; fits 11" - 47" diameter monopole; accepts 2.375" OD or 4.5" OD antenna mounting pipe; antenna mount pipe sold seperately	EA	39.20
2118-MWD	Monopole Chain Mount Assemblies; for microwave dish; fits 11" - 47" diameter monopole; accepts 2.375" OD or 4.5" OD antenna mounting pipe; Set of 2; antenna mount pipe sold seperately	EA	78.40

#### Monopole T-Arm Antenna Mount (TC-TAM-15)

The galvanized square tube steel Monopole T-Arm Antenna Mount accomodates up to four antennas. This Mount is available in three different sizes: 4', 8', 10', and 12' to fit a wide range of antenna mounting requirements. The design utilizes the allG Part #2121LD series of Universal Monopole Saddle Brackets and the allG Part #2122S-XX-MTKIT series Antenna Mount Pipe kits. The Saddle Bracket Mounts and Antenna Mount Pipe are sold seperately. allG Part #2122S-5 is designed for (3) panel antennas, (3) RRU units, (1) TMA/Dist. Box, or 250 lbs.

Item #	Description	Unit	Wt (lb)
2122S-4	4'-2" Monopole Square T-Arm Mount; crossover clamps & hardware included; ALT Part #2121LD Monopole Saddle Bracket & antenna mount pipes sold seperately	EA	171.50
21228-5	5'-8" Monopole T-Arm Mount; **requires 2122S-*-MTKIT for Antenna Mounts**; ALT Part #2121LD Monopole Saddle Bracket, antenna mount crossover clamps, & pipes sold seperately; designed to hold (3) panel antennas; (3) RRU units; (1) TMA/dist. box; and point loading of 250 lbs.	EA	117.42
2122S-8	8'-6" Monopole T-Arm Mount; **requires 2122S-*-MTKIT for Antenna Mounts**; ALT Part #2121LD Monopole Saddle Bracket, antenna mount, crossover clamps, & pipes sold seperately	EA	140.50
2122S-10	10'-6" Monopole T-Arm Mount; **requires 2122S-*-MTKIT for Antenna Mounts**; ALT Part #2121LD Monopole Saddle Bracket, antenna mount crossover clamps, & pipes sold seperately	EA	159.40
2122S-12	12'-6" Monopole T-Arm Mount; **requires 2122S.*-MTKIT for Antenna Mounts**; ALT Part #2121LD Monopole Saddle Bracket, antenna mount, crossover clamps, & pipes sold seperately	EA	178.30
2122S-5-1130-996	5'-8" Monopole Tee Arm Kit; includes (3) ALT Part #2122S-5 Tee Arms, (1) ALT Part #2121LD-1130 Saddle Bracket, (6) crossover plates, & (9) 96" antenna mount pipes	EA	882.41
2122S-12-1130-1296	12' Monopole Tee Arm Kit; includes (3) ALT Part #2122S-12 12' Tee Arms, (1) ALT Part #2121LD-1130 Saddle Bracket, (12) crossover plates, & (12) 96" antenna mount pipes	EA	N/A



Item# 2114-1

Item# 2118

Item# 2118-MWD





Item #2122S-5-1130-996



Item #2122S-8

#### Wireless Site Accessories

#### Monopole Saddle Bracket - Universal (TC-TAM-23)

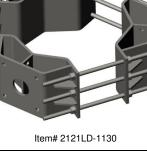
The galvanized steel Universal Monopole Saddle Bracket assemblies are designed to be used with the allG 2123LD-12 Monopole Platform, 2122 series of T-Arms and 2114 series of Straight Arms. Three sizes of Saddle Brackets will accommodate round or polygon monopoles from 11" to 60" in diameter. All mounting hardware is included.

Item #	Description	Unit	Wt (lb)
2121LD-1130	Monopole LD Saddle Bracket; Fits 11" - 30" diameter poles	EA	226.00
2121LD-2447	Monopole LD Saddle Bracket; fits 24" - 47" diameter poles	EA	355.00
2121LD-4460	Monopole LD Saddle Bracket; fits 44" - 60" diameter poles	EA	465.00

#### Monopole Saddle Bracket - 3G Assembly (TC-TAM-19)

allG offers 3G Saddle Bracket Assemblies for mounting 3G antennas to monopoles. Antenna mounting pipes are sold seperately.

Item #	Description	Unit	Wt (lb)
2121LT-1130	3G Saddle Bracket Assembly; fits 11" - 30" monopole; antenna mounting pipe sold seperately	EA	100.70
2121LT-2447	3G Saddle Bracket Assembly; fits 24" - 47" monopole; antenna mounting pipe sold seperately	EA	145.40





Item# 2121LT-1130

#### Remote Radiohead Mounts & Pedestals (TC-TAM-33)

allG's Remote Radiohead Mount allG Part #2114-31284 is designed to mount directly to the monopole, not the platform, which will not affect the rating of the platform and saves precious work space. The rendering to the right shows: allG Part #2123LD Platform & allG Part #2121LD-X Series Saddle Bracket (each sold seperately, depending on your needs). allG's Part #2122S-5 is designed for (3) panel antennas, (3) RRU units, (1) TMA/Dist. Box; or 250 lbs and reduces maintenance costs by allowing crews to access the antennas and RRUs without the need of a crane. The Pedestals have (2) mounting options: slab or cabinet. They are galvanized for durability and can hold 2-6 radio units.



Item #2122S-5-1130-996

Item #2114-31284

Description	Unit	Wt (lb)
1' Stand Off Mount with 3-1/2" x 84" OD Pipe; includes hardware; uses ALT Part #2121LD* Saddle Bracket sold seperately	EA	88.00
5'-8" Monopole T-Arm Mount; **requires 2122S-*-MTKIT for Antenna Mounts**; ALT Part #2121LD Monopole Saddle Bracket, antenna mount crossover clamps, & pipes sold seperately; designed to hold (3) panel antennas; (3) RRU units; (1) TMA/dist. box; and point loading of 250 lbs.	EA	117.42
5'-8" Monopole Tee Arm Kit; includes (3) ALT Part #2122S-5 Tee Arms, (1) ALT Part #2121LD-1130 Saddle Bracket, (6) crossover plates, & (9) 96" antenna mount pipes	EA	882.41
Remote Radio Unit Mount with 24" tall base. Designed to hold up to (6) RRU's with Alarm Box Mount	EA	91.40
Remote Radio Unit Mount for Cabinet. Designed to hold up to (6) RRU's with with Alarm Box Mount	EA	54.10
RRU Mount; Dual Swivel Mounts for RRU's; Kit of 2; Galvanized; includes mount hardware; fits up to 4-1/2"OD pipe and 3" angle	EA	42.00
RRU Mount; Universal Adjustable Mounts for RRU's; Kit of 2; Galvanized; includes mount hardware; fits up to 4-1/2"OD pipe and 3" angle	EA	52.00
	1' Stand Off Mount with 3-1/2" x 84" OD Pipe; includes hardware; uses ALT Part #2121LD* Saddle Bracket sold seperately 5'-8" Monopole T-Arm Mount; **requires 2122S-*-MTKIT for Antenna Mounts**; ALT Part #2121LD Monopole Saddle Bracket, antenna mount crossover clamps, & pipes sold seperately; designed to hold (3) panel antennas; (3) RRU units; (1) TMA/dist. box; and point loading of 250 lbs. 5'-8" Monopole Tee Arm Kit; includes (3) ALT Part #2122S-5 Tee Arms, (1) ALT Part #2121LD-1130 Saddle Bracket, (6) crossover plates, & (9) 96" antenna mount pipes Remote Radio Unit Mount with 24" tall base. Designed to hold up to (6) RRU's with Alarm Box Mount REU Mount; Dual Swivel Mounts for RRU's; Kit of 2; Galvanized; includes mount hardware; fits up to 4-1/2"OD pipe and 3" angle RRU Mount; Universal Adjustable Mounts for RRU's; Kit of 2; Galvanized; includes mount hardware; fits up to 4-1/2"OD pipe and	1' Stand Off Mount with 3-1/2" x 84" OD Pipe; includes hardware; uses ALT Part #2121LD* Saddle Bracket sold seperately       EA         5'-8" Monopole T-Arm Mount; **requires 2122S-*-MTKIT for Antenna Mounts**; ALT Part #2121LD Monopole Saddle Bracket, antenna mount crossover clamps, & pipes sold seperately; designed to hold (3) panel antennas; (3) RRU units; (1) TMA/dist. box; and point loading of 250 lbs.       EA         5'-8" Monopole Tee Arm Kit; includes (3) ALT Part #2122S-5 Tee Arms, (1) ALT Part #2121LD-1130 Saddle Bracket, (6) crossover plates, & (9) 96" antenna mount pipes       EA         Remote Radio Unit Mount with 24" tall base. Designed to hold up to (6) RRU's with Alarm Box Mount       EA         REU Swith Alarm Box Mount       EA         RRU's with with Alarm Box Mount       EA         RRU Mount; Dual Swivel Mounts for RRU's; Kit of 2; Galvanized; includes mount hardware; fits up to 4-1/2"OD pipe and 3" angle       EA         RRU Mount; Universal Adjustable Mounts for RRU's; Kit of 2; Galvanized; includes mount hardware; fits up to 4-1/2"OD pipe and       EA



11

Item #2122S-3-WP

#### Wireless Site Accessories

#### Work Platforms (TC-TAM-35)

allG offers a Work Platform for the allG #2122S series type monopole mounts. This Work Platform is ideal to give contractors a safe place to stand while working. Of course, you must be tied off to the monopole for proper safety.

Item #	Description	Unit	Wt (lb)
2122S-3-WP	3' Work Support Platform; for 3" x 3" or 4" x 4" square tube side arm; workers must be tied off to the monopole for proper safety	EA	99.00
2122S-10-WP	10' Work Support Platform for 3" x 3" or 4" x 4" square tube side arm. Workers must be tied off to the monopole for proper saftey.	EA	180.00

#### Roof Sled Antenna Mount Assembly (TC-BAM-01)

allG offers the galvanized steel Roof Sled Antenna Mount Assembly which is a stable, non-penetrating roof top mount for up to four antenna mounting pipes (not included). The installation kit comes complete with rubber mats and hardware for antenna mount pipes. Concrete blocks are not included. A security rail kit (allG Part #2115-SR) is also offered to secure the concrete blocks to the Roof Sled.

Item #	Description	Unit	Wt (lb)
2115-8	Roof Top Sled Antenna Mount; 8' face with rubber mats; includes all hardware to mount up to (4) 2-3/8" OD antenna mount pipes; concrete blocks & antenna mount pipe sold seperately	EA	401.00
2115-10	Roof Top Sled Antenna Mount; 10' face with rubber mats; includes all hardware to mount up to (4) 2-3/8" OD antenna mount pipes; concrete blocks & antenna mount pipe sold seperately	EA	427.00
2115-12	Roof Top Sled Antenna Mount; 12' face with rubber mats; includes all hardware to mount up to (4) 2-3/8" OD antenna mount pipes; concrete blocks & antenna mount pipe sold seperately	EA	440.00
2115-SR	Security Rail Kit; secure the concrete blocks; includes two rails & necessary hardware; **only fits ALT Part #2115-8, 2115-10, & 2115-12 Roof Sleds	EA	52.30

#### **Roof Sle**

The galvanized steel design includes a 2-3/8" or 3-1/2" OD center mast that creates a sturdy antenna mount for rooftop installations. Overall height 10'-6". It comes with all necessary hardware including rubber mats. Concrete blocks are not included.

Item #	Description	Unit	Wt (lb)
2115	2-3/8" OD x 126" Single Pole Non-Penetrating Roof Top Antenna Mount Kit; includes rubber mats; concrete blocks sold seperately	EA	420.00
2115-1	3-1/2" OD x 126" Single Pole Non-Penetrating Roof Top Antenna Mount Kit; includes rubber mats; concrete blocks sold seperately	EA	465.00
2115-2	4" OD x 144" Single Pole Non-Penetrating Roof Top Antenna Mount Kit; includes rubber mats; concrete blocks sold seperately	EA	490.00

#### Wall Mount - Standard & Light Duty (TC-BAM-03)

The galvanized steel Antenna Wall Mount Assembly is designed to secure an antenna to any flat wall surface. The Assembly comes complete with two brackets, steel back plates, and U-Bolt hardware. The Standard Duty also comes with 1/2" x 18" threaded rods, the Light Duty comes with 3/8" x 15" threaded rods. The antenna mount pipe is sold seperately.

Item #	Description	Unit	Wt (lb)
2117LD	Light Duty Galvanized Antenna Wall Mount; stands 2-3/4" off wall; includes hardware to accommodate 2-3/8"OD mounting pipe; antenna mounting pipe sold seperately	EA	7.45
2117	Antenna Wall Mount; Galvanized; Stands 6-1/2" off wall; Includes hardware to accommodate 2-3/8"OD mounting pipe; Antenna mounting pipe is sold seperately	EA	33.00

ed - Single Pole Non-Penetrating Roof Mount (TC-BAM-02		
curity Rail Kit; secure the concrete blocks; includes two rails & necessary hardware; **only ALT Part #2115-8, 2115-10, & 2115-12 Roof Sleds	EA	52.30
of Top Sled Antenna Mount; 12' face with rubber mats; includes all hardware to mount up to 2-3/8" OD antenna mount pipes; concrete blocks & antenna mount pipe sold seperately	EA	440.00
2-3/8" OD antenna mount pipes; concrete blocks & antenna mount pipe sold seperately		

Item# 2115















Item# 2115-8

#### **Wireless Site Accessories**

#### Wall Mount - Heavy Duty (TC-BAM-04)

The galvanized steel Heavy Duty Antenna Wall Mount Assembly is designed to secure the antenna to any flat wall surface. The assembly comes complete with two brackets, 1/2" x 18" threaded rods, steel back plates and U-Bolt hardware. The Mount accepts both 2-3/8" OD or 4-1/2" OD pipe. The antenna mount pipe is sold seperately.

Item #	Description	Unit	Wt (lb)
2117-1	Heavy Duty Galvanized Antenna Wall Mount; stands 12" off wall; includes hardware to accommodate both 2-3/8" OD & 4-1/2" OD mounting pipe; antenna mounting pipe is sold seperately	EA	76.90

#### Wall Mount - Corner Bracket (TC-BAM-05)

The galvanized steel Antenna Corner Bracket Assembly is designed to secure the antenna to an outside corner of a structure. The assembly comes complete with two corner brackets and U-Bolt hardware. The Mount accepts both 2-3/8" OD or 4-1/2" OD pipe. The antenna mount pipe is sold seperately.

Item #	Description	Unit	Wt (lb)
2117-CNR	Corner Wall Mount; antenna mounting pipe sold seperately	EA	120.00

The galvanized steel Water Tank Mount Assembly is a stable mount for up to three antenna mounting pipes. The installation kit comes complete with hardware for 2-3/8" antenna mount pipes. The antenna

Water Tower Mount; Galvanzied steel; 10' tall; Includes 3-1/2" OD antenna pipe

Water Tank Mount; Galvanized steel; 12' tall; Includes (3) antenna mount pipes



Item# 2117-1

Item# 2117-CNR



Unit Wt (lb)

N/A

409.20

EA

EA

Item# 2118GPS-12

GPS Antenna Mounts (TC-TAM-14a)

Water Tank Mount (TC-BAM-06)

Description

mount pipe is sold seperately.

Item #

2115WT-3

2115WT-12

allG offers GPS Antenna Mounts to handle a variety jobsite needs.

Item #	Description	Unit	Wt (lb)
2118GPS-12	12" GPS Antenna Mount; banding sold seperately	EA	6.80
2118GPS-24	24" GPS Antenna Mount; banding sold seperately	EA	9.40



Item# 2110J-48



P:800.950.7960 | sales@allGfab.com

#### GPS Mount (TC-BAM-07)

allG offers GPS mounts designed to mount on top of Ice Bridge or Ice Canopy and bolt to the top in the Grip Strut.

lte	m #	Description	Unit	Wt (lb)
21	18GPSFT	GPS Mount; Top mount unit; Includes all hardware needed	EA	3.90



2118GPSFT

Item #	Description	Unit	Wt (lb)
2125-1-252	Schedule 40 Steel Pipe; Galvanized; 1-1/2" (1.9" OD) x 252" (21')	EA	61.00
2125-48	Schedule 40 Steel Pipe; Galvanized; 2-3/8" OD x 48" (4')	EA	14.60
2125-60	Schedule 40 Steel Pipe; Galvanized; 2-3/8" OD x 60" (5')	EA	18.25
2125-72	Schedule 40 Steel Pipe; Galvanized; 2-3/8" OD x 72" (6')	EA	21.90
2125-84	Schedule 40 Steel Pipe; Galvanized; 2-3/8" OD x 84" (7')	EA	25.55
2125-96	Schedule 40 Steel Pipe; Galvanized; 2-3/8" OD x 96" (8')	EA	29.20
2125-96-9	Schedule 40 Steel Pipe Site Kit; Galvanized; Bundle of (9) 2-3/8" OD x 96" (8'); Sold by the bundle	Bundle	270.00
2125-126	Schedule 40 Steel Pipe; Galvanized; 2-3/8" OD x 120" (10')	EA	34.40
2125-144	Schedule 40 Steel Pipe; Galvanized; 2-3/8" OD x 144" (12')	EA	45.00
2125-150	Schedule 40 Steel Pipe; Galvanized; 2-3/8" OD x 150" (12'-6")	EA	45.83
2125-174	Schedule 40 Steel Pipe; Galvanized; 2-3/8" OD x 174" (14'-6")	EA	58.00
2125-180	Schedule 40 Steel Pipe; Galvanized; 2-3/8" OD x 180" (15')	EA	56.25
2125-288	Schedule 40 Steel Pipe; Galvanized; 2-3/8" OD x 288" (24')	EA	87.60
2125-252	Schedule 40 Steel Pipe; Galvanized; 2-3/8" OD x 252" (21')	EA	76.65
2125-360	Schedule 40 Steel Pipe; Galvanized; 2-3/8" OD x 360" (30')	EA	109.50
2126-72	2-7/8" OD x 72" (6') Schedule 40 Galvanized Steel Pipe	EA	26.00
2126-96	Schedule 40 Pipe; Galvanized steel; 2-7/8" OD x 96" (8')	EA	48.00
2126-120	Schedule 40 Pipe; Galvanized steel; 2-7/8" OD x 120" (10')	EA	54.00
2126-168	Schedule 40 Steel Pipe; Galvanized; 2-7/8" OD x 168" (14')	EA	81.06
2126-174	Schedule 40 Pipe; Galvanized steel; 2-7/8" OD x 14'-6"	EA	90.00
2126-186	Schedule 40 Pipe; Galvanized steel; 2-7/8" OD x 15'-6"	EA	90.12
2126-252	Schedule 40 Steel Pipe; Galvanized; 2-7/8" OD x 252" (21')	EA	108.00
2126-288	Schedule 40 Steel Pipe; Galvanized; 2-7/8" OD x 288" (24')	EA	138.96
2127-60	3-1/2" OD x 60" (5'); 0.188 wall; Galvanized Steel Pipe	EA	35.00
2127-72	3-1/2" OD x 72" (6'); 0.188 wall; Galvanized Steel Pipe	EA	48.00
2127-84	3-1/2" OD x 84" (7'); 0.188 wall; Galvanized Steel Pipe	EA	57.50
2127-96	3-1/2" OD x 96" (8'); 0.188 wall; Galvanized Steel Pipe	EA	64.00
2127-126	Galvanized Steel Pipe; 3-1/2" OD x 120" (10'); 0.188 wall	EA	66.60
2127-144	Galvanized Steel Pipe; 3-1/2" OD x 144" (12'); 0.188 wall	EA	96.00
2127-152	Galvanized Steel Pipe; 3-1/2" OD x 152" (12'-8"); 0.188 wall	EA	102.00
2127-180	Galvanized Steel Pipe; 3-1/2" OD x 168" (14'); 0.188 wall	EA	85.00
2127-252	Galvanized Steel Pipe; 3-1/2" OD (0.188 wall) x 252" (21')	EA	139.86
2127-288	Galvanized Steel Pipe; 3-1/2" OD x 288" (24'); 0.188 wall	EA	159.84

Galvanized Steel Pipe

#### **Wireless Site Accessories**

#### Galvanized Pipe/Antenna Mounting Pipe - 4" OD & up (TC-MPA-03a)

Item #         Description         Ur           2128-48         4" OD x 48" (4') Schedule 40 Galvanized Steel Pipe         E4           2128-60         4" OD x 60" (5') Schedule 40 Galvanized Steel Pipe         E4           2128-84         4" OD x 84" (7') Schedule 40 Galvanized Steel Pipe         E4           2128-126         4" OD x 120" (10') Schedule 40 Galvanized Steel Pipe         E4           2128-126         4" OD x 168" (14') Schedule 40 Galvanized Steel Pipe         E4           2128-168         4" OD x 168" (14') Schedule 40 Galvanized Steel Pipe         E4           2128-180         4" OD x 180" (15') Schedule 40 Galvanized Steel Pipe         E4           2128-180         4" OD x 180" (15') Schedule 40 Galvanized Steel Pipe         E4           2128-252         Schedule 40 Steel Pipe; Galvanized; 4" OD x 252" (21')         E4           2128-288         4" OD x 360" (30') Schedule 40 Galvanized Steel Pipe         E4           2128-360         4" OD x 360" (30') Schedule 40 Galvanized Steel Pipe         E4           2129-48         Schedule 40 Pipe; Galvanized steel; 4-1/2" OD x 48" (4')         E4           2129-53         Schedule 40 Pipe; Galvanized steel; 4-1/2" OD x 60" (5')         E4           2129-72         Schedule 40 Pipe; Galvanized steel; 4-1/2" OD x 96" (8')         E4           2129-84         Schedule 40 Pi	
2128-60       4" OD x 60" (5') Schedule 40 Galvanized Steel Pipe       E/         2128-84       4" OD x 84" (7') Schedule 40 Galvanized Steel Pipe       E/         2128-126       4" OD x 120" (10') Schedule 40 Galvanized Steel Pipe       E/         2128-126       4" OD x 168" (14') Schedule 40 Galvanized Steel Pipe       E/         2128-168       4" OD x 180" (15') Schedule 40 Galvanized Steel Pipe       E/         2128-180       4" OD x 180" (15') Schedule 40 Galvanized Steel Pipe       E/         2128-180       4" OD x 180" (15') Schedule 40 Galvanized Steel Pipe       E/         2128-252       Schedule 40 Steel Pipe; Galvanized; 4" OD x 252" (21')       E/         2128-288       4" OD x 360" (30') Schedule 40 Galvanized Steel Pipe       E/         2129-48       Schedule 40 Pipe; Galvanized steel; 4-1/2" OD x 48" (4')       E/         2129-53       Schedule 40 Pipe; Galvanized steel; 4-1/2" OD x 60" (5')       E/         2129-72       Schedule 40 Pipe; Galvanized steel; 4-1/2" OD x 72" (6')       E/         2129-84       Schedule 40 Pipe; Galvanized steel; 4-1/2" OD x 84" (7')       E/         2129-96       Schedule 40 Pipe; Galvanized steel; 4-1/2" OD x 96" (8')       E/         2129-126       Schedule 40 Pipe; Galvanized steel; 4-1/2" OD x 120" (10')       E/         2129-128       Schedule 40 Pipe; Galvanized steel; 4-1	Vt (lb)
2128-84       4" OD x 84" (7) Schedule 40 Galvanized Steel Pipe       E4         2128-126       4" OD x 120" (10') Schedule 40 Galvanized Steel Pipe       E4         2128-126       4" OD x 168" (14') Schedule 40 Galvanized Steel Pipe       E4         2128-168       4" OD x 180" (15') Schedule 40 Galvanized Steel Pipe       E4         2128-180       4" OD x 180" (15') Schedule 40 Galvanized Steel Pipe       E4         2128-252       Schedule 40 Steel Pipe; Galvanized; 4" OD x 252" (21')       E4         2128-264       4" OD x 360" (30') Schedule 40 Galvanized Steel Pipe       E4         2128-360       4" OD x 360" (30') Schedule 40 Galvanized Steel Pipe       E4         2129-48       Schedule 40 Pipe; Galvanized steel; 4-1/2" OD x 48" (4')       E4         2129-63       Schedule 40 Pipe; Galvanized steel; 4-1/2" OD x 60" (5')       E4         2129-72       Schedule 40 Pipe; Galvanized steel; 4-1/2" OD x 72" (6')       E4         2129-84       Schedule 40 Pipe; Galvanized steel; 4-1/2" OD x 84" (7')       E4         2129-96       Schedule 40 Pipe; Galvanized steel; 4-1/2" OD x 96" (8')       E4         2129-126       Schedule 40 Pipe; Galvanized steel; 4-1/2" OD x 120" (10')       E4         2129-144       Schedule 40 Pipe; Galvanized steel; 4-1/2" OD x 144" (12')       E4         2129-168       Schedule 40 Pipe; Galvanized st	38.50
2128-126       4" OD x 120" (10') Schedule 40 Galvanized Steel Pipe       E4         2128-168       4" OD x 168" (14') Schedule 40 Galvanized Steel Pipe       E4         2128-168       4" OD x 180" (15') Schedule 40 Galvanized Steel Pipe       E4         2128-180       4" OD x 180" (15') Schedule 40 Galvanized Steel Pipe       E4         2128-252       Schedule 40 Steel Pipe; Galvanized; 4" OD x 252" (21')       E4         2128-264       4" OD x 380" (24') Schedule 40 Galvanized Steel Pipe       E4         2128-275       Schedule 40 Steel Pipe; Galvanized; 4" OD x 252" (21')       E4         2128-288       4" OD x 360" (30') Schedule 40 Galvanized Steel Pipe       E4         2129-48       Schedule 40 Pipe; Galvanized steel; 4-1/2" OD x 48" (4')       E4         2129-63       Schedule 40 Pipe; Galvanized steel; 4-1/2" OD x 60" (5')       E4         2129-72       Schedule 40 Pipe; Galvanized steel; 4-1/2" OD x 72" (6')       E4         2129-84       Schedule 40 Pipe; Galvanized steel; 4-1/2" OD x 84" (7')       E4         2129-96       Schedule 40 Pipe; Galvanized steel; 4-1/2" OD x 96" (8')       E4         2129-126       Schedule 40 Pipe; Galvanized steel; 4-1/2" OD x 120" (10')       E4         2129-144       Schedule 40 Pipe; Galvanized steel; 4-1/2" OD x 144" (12')       E4         2129-168       Schedule 40 Pipe; Galvani	48.00
2128-168       4" OD x 168" (14') Schedule 40 Galvanized Steel Pipe       E4         2128-180       4" OD x 180" (15') Schedule 40 Galvanized Steel Pipe       E4         2128-252       Schedule 40 Steel Pipe; Galvanized; 4" OD x 252" (21')       E4         2128-288       4" OD x 288" (24') Schedule 40 Galvanized Steel Pipe       E4         2128-280       4" OD x 360" (30') Schedule 40 Galvanized Steel Pipe       E4         2129-48       Schedule 40 Pipe; Galvanized steel; 4-1/2" OD x 48" (4')       E4         2129-53       Schedule 40 Pipe; Galvanized steel; 4-1/2" OD x 60" (5')       E4         2129-72       Schedule 40 Pipe; Galvanized steel; 4-1/2" OD x 72" (6')       E4         2129-84       Schedule 40 Pipe; Galvanized steel; 4-1/2" OD x 72" (6')       E4         2129-72       Schedule 40 Pipe; Galvanized steel; 4-1/2" OD x 84" (7')       E4         2129-84       Schedule 40 Pipe; Galvanized steel; 4-1/2" OD x 96" (8')       E4         2129-96       Schedule 40 Pipe; Galvanized steel; 4-1/2" OD x 96" (8')       E4         2129-126       Schedule 40 Pipe; Galvanized steel; 4-1/2" OD x 120" (10')       E4         2129-144       Schedule 40 Pipe; Galvanized steel; 4-1/2" OD x 144" (12')       E4         2129-168       Schedule 40 Pipe; Galvanized steel; 4-1/2" OD x 168" (14')       E4         2129-168       Schedule 40 Pip	63.00
2128-180       4" OD x 180" (15') Schedule 40 Galvanized Steel Pipe       E4         2128-252       Schedule 40 Steel Pipe; Galvanized; 4" OD x 252" (21')       E4         2128-253       4" OD x 288" (24') Schedule 40 Galvanized Steel Pipe       E4         2128-268       4" OD x 360" (30') Schedule 40 Galvanized Steel Pipe       E4         2129-363       Schedule 40 Pipe; Galvanized steel; 4-1/2" OD x 48" (4')       E4         2129-63       Schedule 40 Pipe; Galvanized steel; 4-1/2" OD x 72" (6')       E4         2129-72       Schedule 40 Pipe; Galvanized steel; 4-1/2" OD x 72" (6')       E4         2129-84       Schedule 40 Pipe; Galvanized steel; 4-1/2" OD x 72" (6')       E4         2129-96       Schedule 40 Pipe; Galvanized steel; 4-1/2" OD x 84" (7')       E4         2129-126       Schedule 40 Pipe; Galvanized steel; 4-1/2" OD x 96" (8')       E4         2129-126       Schedule 40 Pipe; Galvanized steel; 4-1/2" OD x 120" (10')       E4         2129-144       Schedule 40 Pipe; Galvanized steel; 4-1/2" OD x 144" (12')       E4         2129-168       Schedule 40 Pipe; Galvanized steel; 4-1/2" OD x 168" (14')       E4         2129-252       Schedule 40 Pipe; Galvanized steel; 4-1/2" OD x 252" (21')       E4	01.00
2128-252       Schedule 40 Steel Pipe; Galvanized; 4" OD x 252" (21')       E4         2128-288       4" OD x 288" (24') Schedule 40 Galvanized Steel Pipe       E4         2128-280       4" OD x 360" (30') Schedule 40 Galvanized Steel Pipe       E4         2128-360       4" OD x 360" (30') Schedule 40 Galvanized Steel Pipe       E4         2129-48       Schedule 40 Pipe; Galvanized steel; 4-1/2" OD x 48" (4')       E4         2129-63       Schedule 40 Pipe; Galvanized steel; 4-1/2" OD x 60" (5')       E4         2129-72       Schedule 40 Pipe; Galvanized steel; 4-1/2" OD x 72" (6')       E4         2129-84       Schedule 40 Pipe; Galvanized steel; 4-1/2" OD x 84" (7')       E4         2129-96       Schedule 40 Pipe; Galvanized steel; 4-1/2" OD x 96" (8')       E4         2129-126       Schedule 40 Pipe; Galvanized steel; 4-1/2" OD x 120" (10')       E4         2129-144       Schedule 40 Pipe; Galvanized steel; 4-1/2" OD x 144" (12')       E4         2129-168       Schedule 40 Pipe; Galvanized steel; 4-1/2" OD x 168" (14')       E4         2129-252       Schedule 40 Pipe; Galvanized steel; 4-1/2" OD x 252" (21')       E4	28.00
2128-288       4" OD x 288" (24') Schedule 40 Galvanized Steel Pipe       E4         2128-360       4" OD x 360" (30') Schedule 40 Galvanized Steel Pipe       E4         2129-48       Schedule 40 Pipe; Galvanized steel; 4-1/2" OD x 48" (4')       E4         2129-33       Schedule 40 Pipe; Galvanized steel; 4-1/2" OD x 60" (5')       E4         2129-48       Schedule 40 Pipe; Galvanized steel; 4-1/2" OD x 60" (5')       E4         2129-72       Schedule 40 Pipe; Galvanized steel; 4-1/2" OD x 72" (6')       E4         2129-84       Schedule 40 Pipe; Galvanized steel; 4-1/2" OD x 84" (7')       E4         2129-96       Schedule 40 Pipe; Galvanized steel; 4-1/2" OD x 96" (8')       E4         2129-126       Schedule 40 Pipe; Galvanized steel; 4-1/2" OD x 120" (10')       E4         2129-144       Schedule 40 Pipe; Galvanized steel; 4-1/2" OD x 144" (12')       E4         2129-168       Schedule 40 Pipe; Galvanized steel; 4-1/2" OD x 168" (14')       E4         2129-252       Schedule 40 Pipe; Galvanized steel; 4-1/2" OD x 252" (21')       E4	37.00
2128-360       4" OD x 360" (30') Schedule 40 Galvanized Steel Pipe       E4         2129-48       Schedule 40 Pipe; Galvanized steel; 4-1/2" OD x 48" (4')       E4         2129-63       Schedule 40 Pipe; Galvanized steel; 4-1/2" OD x 60" (5')       E4         2129-72       Schedule 40 Pipe; Galvanized steel; 4-1/2" OD x 72" (6')       E4         2129-84       Schedule 40 Pipe; Galvanized steel; 4-1/2" OD x 84" (7')       E4         2129-96       Schedule 40 Pipe; Galvanized steel; 4-1/2" OD x 96" (8')       E4         2129-126       Schedule 40 Pipe; Galvanized steel; 4-1/2" OD x 120" (10')       E4         2129-144       Schedule 40 Pipe; Galvanized steel; 4-1/2" OD x 144" (12')       E4         2129-168       Schedule 40 Pipe; Galvanized steel; 4-1/2" OD x 168" (14')       E4         2129-252       Schedule 40 Pipe; Galvanized steel; 4-1/2" OD x 252" (21')       E4	91.52
2129-48       Schedule 40 Pipe; Galvanized steel; 4-1/2" OD x 48" (4')       E4         2129-63       Schedule 40 Pipe; Galvanized steel; 4-1/2" OD x 60" (5')       E4         2129-72       Schedule 40 Pipe; Galvanized steel; 4-1/2" OD x 72" (6')       E4         2129-84       Schedule 40 Pipe; Galvanized steel; 4-1/2" OD x 84" (7')       E4         2129-96       Schedule 40 Pipe; Galvanized steel; 4-1/2" OD x 96" (8')       E4         2129-126       Schedule 40 Pipe; Galvanized steel; 4-1/2" OD x 96" (8')       E4         2129-144       Schedule 40 Pipe; Galvanized steel; 4-1/2" OD x 120" (10')       E4         2129-168       Schedule 40 Pipe; Galvanized steel; 4-1/2" OD x 144" (12')       E4         2129-1252       Schedule 40 Pipe; Galvanized steel; 4-1/2" OD x 168" (14')       E4	18.88
2129-63       Schedule 40 Pipe; Galvanized steel; 4-1/2" OD x 60" (5')       E4         2129-72       Schedule 40 Pipe; Galvanized steel; 4-1/2" OD x 72" (6')       E4         2129-84       Schedule 40 Pipe; Galvanized steel; 4-1/2" OD x 84" (7')       E4         2129-96       Schedule 40 Pipe; Galvanized steel; 4-1/2" OD x 96" (8')       E4         2129-126       Schedule 40 Pipe; Galvanized steel; 4-1/2" OD x 120" (10')       E4         2129-144       Schedule 40 Pipe; Galvanized steel; 4-1/2" OD x 144" (12')       E4         2129-168       Schedule 40 Pipe; Galvanized steel; 4-1/2" OD x 168" (14')       E4         2129-252       Schedule 40 Pipe; Galvanized steel; 4-1/2" OD x 252" (21')       E4	74.00
2129-72       Schedule 40 Pipe; Galvanized steel; 4-1/2" OD x 72" (6')       E4         2129-84       Schedule 40 Pipe; Galvanized steel; 4-1/2" OD x 72" (6')       E4         2129-96       Schedule 40 Pipe; Galvanized steel; 4-1/2" OD x 96" (8')       E4         2129-126       Schedule 40 Pipe; Galvanized steel; 4-1/2" OD x 120" (10')       E4         2129-144       Schedule 40 Pipe; Galvanized steel; 4-1/2" OD x 120" (10')       E4         2129-168       Schedule 40 Pipe; Galvanized steel; 4-1/2" OD x 144" (12')       E4         2129-168       Schedule 40 Pipe; Galvanized steel; 4-1/2" OD x 168" (14')       E4         2129-252       Schedule 40 Pipe; Galvanized steel; 4-1/2" OD x 252" (21')       E4	46.00
2129-84         Schedule 40 Pipe; Galvanized steel; 4-1/2" OD x 84" (7')         E4           2129-96         Schedule 40 Pipe; Galvanized steel; 4-1/2" OD x 96" (8')         E4           2129-126         Schedule 40 Pipe; Galvanized steel; 4-1/2" OD x 120" (10')         E4           2129-144         Schedule 40 Pipe; Galvanized steel; 4-1/2" OD x 144" (12')         E4           2129-168         Schedule 40 Pipe; Galvanized steel; 4-1/2" OD x 168" (14')         E4           2129-252         Schedule 40 Pipe; Galvanized steel; 4-1/2" OD x 252" (21')         E4	60.00
2129-96         Schedule 40 Pipe; Galvanized steel; 4-1/2" OD x 96" (8')         E4           2129-126         Schedule 40 Pipe; Galvanized steel; 4-1/2" OD x 120" (10')         E4           2129-144         Schedule 40 Pipe; Galvanized steel; 4-1/2" OD x 144" (12')         E4           2129-168         Schedule 40 Pipe; Galvanized steel; 4-1/2" OD x 168" (14')         E4           2129-252         Schedule 40 Pipe; Galvanized steel; 4-1/2" OD x 168" (14')         E4	69.00
2129-126         Schedule 40 Pipe; Galvanized steel; 4-1/2" OD x 120" (10')         E4           2129-144         Schedule 40 Pipe; Galvanized steel; 4-1/2" OD x 144" (12')         E4           2129-168         Schedule 40 Pipe; Galvanized steel; 4-1/2" OD x 168" (14')         E4           2129-252         Schedule 40 Pipe; Galvanized steel; 4-1/2" OD x 252" (21')         E4	80.00
2129-144         Schedule 40 Pipe; Galvanized steel; 4-1/2" OD x 144" (12')         E4           2129-168         Schedule 40 Pipe; Galvanized steel; 4-1/2" OD x 168" (14')         E4           2129-252         Schedule 40 Pipe; Galvanized steel; 4-1/2" OD x 252" (21')         E4	91.45
2129-168         Schedule 40 Pipe; Galvanized steel; 4-1/2" OD x 168" (14')         E4           2129-252         Schedule 40 Pipe; Galvanized steel; 4-1/2" OD x 252" (21')         E4	19.70
2129-252 Schedule 40 Pipe; Galvanized steel; 4-1/2" OD x 252" (21') EA	43.65
	60.00
	26.80
2129-288 Schedule 40 Pipe; Galvanized steel; 4-1/2" OD x 288" (24') EA	74.00
ΞA	3 4 6 0 2 3 9 21 27 4 6 8 9 1 4 6 8 9 1 4 6 2



Galvanized Steel Pipe

#### **Galvanized Mount Pipe Kit for 2122S Series of Square Tube Tee** (*TC-MPA-09*) The Galvanized Steel Antenna Mount Pipe Assembly is specifically designed for the allG Square Tube Monopole T-Arm (allG Part #2122S series) See item descriptions for appropriate application

Tube Monopole T-Arm (allG Part #2122S series). See item descriptions for appropriate application. All hardware is included.

Item #	Description	Unit	Wt (lb)
2122S-48-MTKIT	48" Antenna Pipe Mount Kit for ALT Part #2122S Square Tube T-Arm	EA	29.00
2122S-60-MTKIT	60" Antenna Pipe Mount Kit for ALT Part #2122S Square Tube T-Arm	EA	32.90
2122S-72-MTKIT	72" Antenna Pipe Mount Kit for ALT Part #2122S Square Tube T-Arm	EA	36.80
2122S-84-MTKIT	84" Antenna Pipe Mount Kit for ALT Part #2122S Square Tube T-Arm	EA	40.70
2122S-96-MTKIT	96" Antenna Pipe Mount Kit for ALT Part #2122S Square Tube T-Arm	EA	44.60

# ¢

#### Item# 2122S-48-MTKIT

#### Galvanized Mount Pipe Kit for 2123LD-12 (TC-MPA-04)

The Galvanized Steel Antenna Mount Pipe Assembly is specifically designed for the allG Monopole Antenna Platform (allG Part #2123LD-12). All hardware is included.

Item #	Description	Unit	Wt (lb)
2123LD-48-MTKIT	48" Antenna Pipe Mount Kit for ALT Part #2123LD-12 Monopole Platform; includes (1) ALT Part #2125-48 Galvanized Antenna Mount Pipe (2-3/8" OD x 48") & (1) ALT Part #2120-20HD Crossover Plate with Hardware	EA	24.90
2123LD-60-MTKIT	60" Antenna Pipe Mount Kit for ALT Part #2123LD-12 12' Monopole Platform; includes (1) ALT Part #2125-60 Galvanized Antenna Mount Pipe (2-3/8" OD x 60") & (1) ALT Part #2120-20HD Crossover Plate with Hardware	EA	28.70
2123LD-72-MTKIT	72" Antenna Pipe Mount Kit for ALT Part #2123LD-12 12' Monopole Platform; includes (1) ALT Part #2125-72 Galvanized Antenna Mount Pipe (2-3/8" OD x 72") & (1) ALT Part #2120-20HD Crossover Plate with Hardware	EA	32.60
2123LD-84-MTKIT	84" Antenna Pipe Mount Kit for ALT Part #2123LD-12 12' Monopole Platform; includes (1) ALT Part #2125-84 Galvanized Antenna Mount Pipe (2-3/8" OD x 84") & (1) ALT Part #2120-20HD Crossover Plate with Hardware	EA	36.50
2123LD-96-MTKIT	96" Antenna Pipe Mount Kit for ALT Part #2123LD-12 12' Monopole Platform; includes (1) ALT Part #2125-96 Galvanized Antenna Mount Pipe (2-3/8" OD x 96") & (1) ALT Part #2120-20HD Crossover Plate with Hardware	EA	40.40



Item# 2123LD-48-MTKIT





#### Galvanized Mount Pipe Kit for 2123LD-12HR Platform (TC-MPA-05)

The Galvanized Steel Antenna Mount Pipe Assembly is specifically designed for the allG Monopole Antenna Platform with Handrails (allG Part #2123LD-12). All hardware is included.

Item #	Description	Unit	Wt (lb)
2123LD-48-HRMTKIT	48" Antenna Pipe Mount Kit for ALT Part #2123LD-12HR Monopole Platform with Handrails; includes (1) ALT Part #2125-48 Galvanized Antenna Mount Pipe (2-3/8" OD x 48"), (1) ALT Part #2120-20HD, & (1) ALT Part #2120-5HD Crossover Plate with Hardware	EA	32.80
2123LD-60-HRMTKIT	60" Antenna Pipe Mount Kit for ALT Part #2123LD-12HR Monopole Platform with Handrails; includes (1) ALT Part #2125-60 Galvanized Antenna Mount Pipe (2-3/8" OD x 60"), (1) ALT Part #2120-20HD, & (1) ALT Part #2120-5HD Crossover Plates with Hardware	EA	37.10
2123LD-72-HRMTKIT	72" Antenna Pipe Mount Kit for ALT Part #2123LD-12HR Monopole Platform with Handrails; includes (1) ALT Part #2125-72 Galvanized Antenna Mount Pipe (2-3/8" OD x 72"), (1) ALT Part #2120-20HD, & (1) ALT Part #2120-5HD Crossover Plates with Hardware	EA	41.00
2123LD-84-HRMTKIT	84" Antenna Pipe Mount Kit for ALT Part #2123LD-12HR 12' Monopole Platform with Handrails; includes (1) ALT Part #2125-84 Galvanized Antenna Mount Pipe (2-3/8" OD x 84"), (1) ALT Part #2120-20HD, & (1) ALT Part #2120-5HD Crossover Plates with Hardware	EA	44.90
2123LD-96-HRMTKIT	96" Antenna Pipe Mount Kit for ALT Part #2123LD-12HR 12' Monopole Platform with Handrails; includes (1) ALT Part #2125-96 Galvanized Antenna Mount Pipe (2-3/8" OD x 96"), (1) ALT Part #2120-20HD, & (1) ALT Part #2120-5HD Crossover Plates with Hardware	EA	48.80



Item# 2123LD-48-HRMTKIT

#### Pipe Clamp Kit (TC-MPA-01)

The galvanized Pipe Clamp Kits are designed to connect antenna mount pipes to towers, handrails, or other round members. Size ranges are listed in the item descriptions below. The kits include eight clamp plates and hardware. Mounting pipes are not included. Custom configurations available.

Item #	Description	Unit	Wt (lb)
2119-34-238	Pipe-to-Pipe Clamp Assemblies; Fits 3/4" thru 2-3/8" OD pipe; Kit of 2	EA	9.35
2119-1-2	Pipe-to-Pipe Clamp Assemblies; Fits 1-1/2" thru 3-1/2" OD pipe; Kit of 2	EA	20.15
2119-158-858	Pipe-to-Pipe Clamp Assemblies; fits 1-5/8" thru 8-5/8" OD pipe; Kit of 2	EA	34.30



Item# 2119-34-238

#### Pipe Clamp Kit - Heavy Duty (TC-MPA-08)

allG's galvanized Heavy Duty Pipe Clamp Kits are designed to connect large antenna mount pipes to towers, handrails, or other round members. Size ranges are listed in the item descriptions below. The kits include eight (8) clamp plates and hardware. Mounting pipes are sold seperately. Custom configurations are available; contact allG today!

Item #	Description	Unit	Wt (lb)
2119HD-158-458	Heavy Duty Pipe-to-Pipe Clamp Assemblies; Fits 1-5/8" thru 4-5/8" OD pipe; Kit of 2	EA	65.70
2119HD-158-858	Heavy Duty Pipe-to-Pipe Clamp Assemblies; fits 1-5/8" thru 8-5/8" OD pipe; Kit of 2	EA	74.60



Item# 2119HD-158-458

#### Wireless Site Accessories

#### Double Antenna Mount Pipe Kit (TC-MPA-07)

allG's galvanized steel Double Antenna Mount Pipe Kit provides attachment for two (2) 2-3/8" antenna mount pipes to a single tower leg or other vertical pipe assembly from 1-1/2" to 3-1/2" in diameter. The kit provides two clamp assemblies and attachment hardware. Antenna mount pipes are sold seperately.

Item #	Description	Unit	Wt (lb)
2119-2	Double Antenna Pipe Clamp Assembly; Clamp fits tower leg sizes from 1-1/2" thru 3-1/2" OD	EA	24.80
	with hardware to attach to 2-3/8" OD antenna mount pipes; Kit of 2		

#### Crossover Plates & Kits (TC-MPA-02)

allG offers Galvanized Crossover Plates & Kits in multiple sizes and configurations for your jobsite needs. The steel clamp assembly can be attached to a horizontal pipe or vertical pipe. The Kits offered come complete with all hardware unless otherwise noted in descriptions below. Custom sizes available; contact allG today!

Item #	Description	Unit	Wt (lb)
2120-4	Crossover Pipe Clamp; 1.9" OD horizontal pipe to 1.9" OD vertical pipe; Includes 3/8" hardware	EA	3.44
2120-4-5HD	Combination Crossover Plate; 2-3/8" OD horizontal pipe to 3/4" thru 2-3/8" OD vertical pipe; Includes 1/2" hardware	EA	9.80
2120-5	Crossover Plate; 2-3/8" OD horizontal pipe to 2-3/8" OD vertical pipe; Includes 3/8" hardware	EA	4.10
2120-5HD	Crossover Plate; 2-3/8" OD horizontal pipe to 2-3/8" OD vertical pipe; Includes 1/2" hardware	EA	8.40
2120-278-238	Crossover Plate; 2-7/8" OD horizontal pipe to 2-3/8" OD vertical pipe; Includes 3/8" hardware	EA	5.10
2120-278-238HD	Crossover Plate; 2-7/8" OD horizontal pipe to 2-3/8" OD vertical pipe; Includes 1/2" hardware	EA	8.50
2120-278-4SQ	Crossover Plate; 2-7/8" OD to 4" square tube; Includes 1/2" hardware	EA	10.30
2120-21	Crossover Plate; 3" square tube horizontal to 2-3/8" OD vertical pipe; Includes 1/2" hardware	EA	9.70
2120-20HD	Crossover Plate; 3-1/2" OD horizontal pipe to 2-3/8" OD vertical pipe; Includes 1/2" hardware	EA	8.40
2120-312-278HD	Crossover Plate; 3-1/2" OD horizontal pipe to 2-7/8" OD vertical pipe; Includes 1/2" hardware	EA	9.75
2120-6	Crossover Plate; 4" OD horizontal pipe to 2-3/8" OD vertical pipe; Includes 3/8" hardware	EA	8.10
2120-6HD	Crossover Plate; 4" OD horizontal pipe to 2-3/8" OD vertical pipe; Includes 1/2" hardware	EA	9.90
2120-5-6HD	Universal Crossover Plate; 2-3/8"OD thru 4" OD horizontal pipe to 2-3/8" OD vertical pipe; Includes 1/2" hardware	EA	7.70
2120HD-UNIV	Universal Crossover Plate; 1.9"OD thru 4" OD horizontal pipe to 1.9" thru 4" OD vertical pipe; Includes 1/2" hardware	EA	30.00
7000-2120-4-5916	Universal Crossover Plate; Galvanized steel; 3/8" x 9-5/8" x 10-3/4"; Fits 4" OD thru 5-9/16" OD horizontal pipe to 4" OD thru 5-9/16" OD vertical pipe; Hardware sold seperately	EA	10.30
7000-2120-6HD	Crossover Plate; Galvanized steel; 3/8" x 7" x 8-5/16"; Fits 4" OD to 2-3/8" OD pipe; Hardware sold separately	EA	6.00
7000-2120-6HD-6HD	Universal Crossover Plate; Galvanized steel; 3/8" x 8-1/2" x 9-5/8"; Fits 2-3/8" thru 4-1/2" horizontal pipe to 2-3/8" OD thru 4-1/2" OD vertical pipe; Hardware sold separately	EA	7.90



Item #2120-4



Item #2120HD-UNIV

#### Horizontal Angle Rail Antenna Mount Brackets (TC-MPA-06)

allG's galvanized steel Horizontal Angle Rail Antenna Mount Brackets, or crossover plate brackets, are designed to mount a 2-3/8" diameter antenna mount pipe to angled handrails. The pair of brackets will attach to 2", 2-1/2", and 3" equal leg handrails. The brackets include all required hardware. The 2-3/8" diameter mount pipe is sold separately.

Item #	Description	Unit	Wt (lb)
2112-23	Horizontal Angle Rail Antenna Mount Brackets; Fits 2" thru 3" equal leg angle & 2-3/8" OD antenna mount pipes; sold as a pair; ALT Part #2125 antenna mount pipe sold seperately	EA	15.10
2112-34	Horizontal Angle Rail Antenna Mount Brackets; Fits 3" thru 4" equal leg angle & 2-3/8" OD antenna mount pipes; sold as a pair; ALT Part #2125 antenna mount pipe sold seperately	EA	17.40



#### Wireless Site Components | Lightning Protection | Grounding Materials | Electrical Components | Safety Equipment | Contractor Supplies | Tools | Hardware



Item# 2119-2



#### **Wireless Site Accessories**

Coax Supports - Mini Cluster Bracket (TC-COAX-01)

allG's galvanized steel Micro Collector is a convenient coax mounting solution. 3/4" holes for snap-in hangers and 7/16" holes for butterfly clamps are provided on three sides for up to three runs of coax. A 7/16" hole on the fourth face allows for attachment with beam clamps or any 3/8" attachment system. Snap-in or butterfly hangers sold seperately.

Item #	Description	Unit	Wt (lb)
2104	Mini Cluster Support Bracket; Galvanized; Accommodates both 3/4" snap-in hangers & 7/16" butterfly clamps; 10/bag	EA	0.50

#### Coax Connectors (TC-COAX-42)

allG offers an array of Coax Connectors to make your job easier!

Item #	Description	Unit	Wt (lb)
6500-12	1/2" Coax; 100 ft coil	FT	0.15
6501-NMC-12	N Male Connector; 1/2"; Fits RFS, Andrew LDF & AVA, Eupen, & Rosenburger Leoni coax	EA	0.35
6501-NMC-LMR400	EZ Style N Male Straight Connector for LMR-400 Cable	EA	0.20
6501-NFC-12	N Female Connector; 1/2"; Fits RFS, Andrew LDF & AVA, Eupen, & Rosenburger Leoni coax	EA	0.20
6501-DMC-12	1/2" DIN Male Connector; Fits RFS, 7/16 DIN, (M), straight, compression	EA	0.30
6501-DMRA-12	1/2" DIN Male Right Angle 90 degree Connector; fits 1/2" Superflex wire	EA	0.30
6501-DMS-12	1/2" DIN Male Straight Connector; fits 1/2" Superflex wire	EA	0.30
6501-DFC-78	Coax Connector; 7/8" DIN Female; Fits RFS, Andrew LDF & AVA, Eupen, & Rosenburger Leoni coax	EA	0.40
6501-DFC-78A	7/8" DIN Female Connector; fits CommScope & Andrew aluminum coax	EA	0.35
6501-DFC-158A	1-5/8" DIN Female Connector; fits CommScope & Andrew aluminum coax	EA	1.30
6501-DFC-158	DIN Female Coax Connector; 1-5/8"; Fits RFS, Andrew LDF & AVA, Eupen, & Rosenburger Leoni coax	EA	1.30
6501-NFSFC-12	N Female Connector; 1/2"; Fits SCF12-50J cable	EA	0.02
6501-NMSFC-12	N Male Connector; 1/2"; Fits SCF12-50J cable	EA	0.02



6501-DFC-158

#### Coax Support Kits (TC-COAX-SUP)

allG's 28-Run Coax Support Mounting Clamp Kit is a multipurpose coax mounting solution. The mount will accommodate tower leg sizes from 1.9" to 2-3/8" OD.

Item #	Description	Unit	Wt (lb)
2105-28	Coax Support Mounting Clamp Kit; 28-run; Fits 1-9/10" OD thru 2-3/8" OD pipe	EA	7.60



Item #2105-28

#### Coax Support T-Bundle - 12 Run (TC-COAX-22)

allG's galvanized steel 12 - Run Coax Support is a multipurpose coax mounting solution. 3/4" snap-in and 7/16" butterfly hanger holes are provided to allow flexibility in coax attachment. The mount will accommodate tower leg sizes from 1.9" to 8.5" OD. All attachment hardware is provided. Snap-in or butterfly hangers are sold seperately.

Item #	Description	Unit	Wt (lb)
2105-2	T-Bundle Support Mounting Clamp Kit; 12-runs; Welded leg; Fits 1-9/10" OD thru 8-1/2" OD tower legs	EA	9.50
2105-2-BULK	T-Bundle Support Mounting Clamp Kit; 12-runs; Welded leg; Fits 1-9/10" OD thru 8-1/2" OD tower legs; Sold 35/pack	EA	9.50





#### Wireless Site Accessories

#### Coax Bundle Support - 8 Run (TC-COAX-25)

allG's galvanized steel 8 - Run Coax Support is a multipurpose coax mounting solution with 3/4" snap-in and 7/16" butterfly hanger holes provided to allow flexibility in coax attachment. This coax support can be mounted to the tower leg by banding, angle adaptor, or U-bolt attachment (allG Part #4477-1G). Mounting hardware, snap-ins, and butterfly hangers are sold seperately.

Item #	Description	Unit	Wt (lb)
2105-8	Support Mounting Clamp Kit; 8-runs; Mounting hardware sold seperately	EA	2.40

#### Waveguide Hanger Clamp for Round Braces (TC-COAX-06)

allG's galvanized steel Waveguide Hanger Clamp for Round Braces is an excellent solution when the tower has round member braces. The flexible clamp can mount at a variety of angles and accommodate six (6) runs of coax with 3/4" or 7/16" holes. Fits pipe sizes from 3/4" to 2-3/8" OD. All mounting hardware is included. Snap-in and butterfly hangers are sold separately.

Item #	Description	Unit	Wt (lb)
2102	Galvanized Waveguide Hanger Clamp; accepts up to (6) 1-5/8" coax cables; fits 3/4" to 2-3/8" OD pipe leg	EA	9.10

#### Round Member Adaptors (TC-COAX-06a)

allG offers Round Member Adaptors to handle a variety jobsite needs.

Item #	Description	Unit	Wt (lb)
2195-RMSI	Round Member Adaptor; stainless steel; for snap-in hanger with 3/4" hole; hose clamp sold seperately	EA	0.20
2195-RM38	Round Member Adaptor; stainless steel; 3/8" -16 tapped hole for 3/8" hardware; hose clamp & hardware sold seperately	EA	0.20
2195-TSK-SI	Tower Stand-Off Kit; for snap-in; fits leg measuring 1-7/8" thru 4-3/4" diameter	EA	0.37
2195-TSK-BF	Tower Stand-Off Kit; for butterfly; fits leg measuring 1-7/8" thru 4-3/4" diameter; includes 3/8" fillister bolt & lockwasher	EA	0.43



allG's galvanized steel Tank Leg Waveguide Bracket is designed to secure up to 12 runs of 1-5/8" coax to a tank leg. The bracket has 3/4" punched holes to accept snap-in hangers. The bracket is mounted using 1/2" steel banding. Snap-in hangers and steel banding sold separately. Custom sizes available; contact allG today!

Item #	Description	Unit	Wt (lb)
2103-1-6B	Snap-In Hanger Adapter; 6-hole; Includes bracket for banding; Banding sold seperately	EA	1.80
2103-1-9B	Snap-In Hanger Adapter; 9-hole; Includes bracket for banding; Banding sold seperately	EA	2.50
2103-1-12B	Snap-In Hanger Adapter; 12-hole; Includes bracket for banding; Banding sold seperately	EA	3.30



Item #2195-RM38 Typical Application

Item# 2103-1-9B



Item# 2105-8

Item #2102



P:800.950.7960 | sales@allGfab.com

#### Sleepers - Roof Top Coax Support (TC-COAX-08)

allG's Roof Top Coax Support Sleeper is made from UV resistant PVC. The sleepers are designed for coax support in roof top installations and have 3/4" holes on 2-1/2" centers to accommodate snap-in hangers; which are sold seperately.

Item #	Description	Unit	Wt (lb)
2106-3	PVC Sleeper; 3 holes; 16" long	EA	2.00
2106-6	PVC Sleeper; 6 holes; 23-1/2" long	EA	3.00
2106-9	PVC Sleeper; 9 holes; 31" long	EA	4.00
2106-12	PVC Sleeper; 12 holes; 38-1/2" long	EA	5.00
2106-NH-16	PVC Sleeper; No holes; 16" long	EA	2.08
2106-NH-18	PVC Sleeper; No holes, 18" long	EA	2.34
2106-NH-20	PVC Sleeper; No holes; 20" long	EA	2.60
2106-NH-22	PVC Sleeper; No holes; 22" long	EA	2.86
2106-NH-24	PVC Sleeper; No holes; 24" long	EA	3.12
2106-NH-27	PVC Sleeper; No holes; 27" long	EA	3.51
2106-NH-31	PVC Sleeper; No holes; 31" long	EA	4.03
2106-NH-36	PVC Sleeper; No holes; 36" long	EA	4.68
2106-NH-96	PVC Sleeper; No holes; 96" long	EA	12.48



ltem# 2106-3

#### Rubber Mat (TC-ACC-07)

allG offers 1/2" thick Rubber Mats in a variety of sizes to protect roof and other surfaces from damage.

Item #	Description	Unit	Wt (lb)
2108-4X120	Rubber Mat; 1/2" x 4" x 120"	EA	5.28
2108-5X15	Rubber Mat; 1/2" x 5" x 15"	EA	0.83
2108-6x18	Rubber Mat; 1/2" x 6" x 18"; For 3 hole sleeper	EA	1.19
2108-6X22	Rubber Mat; 1/2" x 6" x 22"	EA	1.46
2108-6X24	Rubber Mat; 1/2" x 6" x 24"	EA	1.59
2108-6x26	Rubber Mat; 1/2" x 6" x 26"; For 6 hole sleeper	EA	1.72
2108-6X30	Rubber Mat; 1/2" x 6" x 30"	EA	1.98
2108-6x34	Rubber Mat; 1/2" x 6" x 34"; For 9 hole sleeper	EA	2.25
2108-6x42	Rubber Mat; 1/2" x 6" x 42"; For 12 hole sleeper	EA	2.78
2108-6X48	Rubber Mat; 1/2" x 6" x 48"	EA	3.17
2108-10X18	Rubber Mat; 1/2" x 10" x 18"	EA	1.98
2108-12X12	Rubber Mat; 1/2" x 12" x 12"	EA	1.59
2108-12X30	Rubber Mat; 1/2" x 12" x 30"	EA	3.96
2108-12X36	Rubber Mat; 1/2" x 12" x 36"	EA	4.76
2108-12X48	Rubber Mat; 1/2" x 12" x 48"	EA	6.34
2108-18x36	Rubber Mat; 1/2" x 18" x 36"	EA	7.13
2108-18X48	Rubber Mat; 1/2" x 18" x 48"	EA	9.51
2108-18x72	Rubber Mat; 1/2" x 18" x 72"	EA	14.26
2108-20X20	Rubber Mat; 1/2" x 20" x 20"	EA	4.40
2108-20X28	Rubber Mat; 1/2" x 20" x 28"	EA	6.16
2108-24X24	Rubber Mat; 1/2" x 24" x 24"	EA	6.34
2108-24X48	Rubber Mat; 1/2" x 24" x 48"	EA	12.68
2108-24x72	Rubber Mat; 1/2" x 24" x 72"	EA	19.01
2108-30x60	Rubber Mat; 1/2" x 30" x 60"	EA	19.80
2108-36X72	Rubber Mat; 1/2" x 36" x 72"	EA	28.52
2108-36X60	Rubber Mat; 1/2" x 36" x 60"	EA	23.76
2108-48X48	Rubber Mat; 1/2" x 48" x 48"	EA	25.35
2108-48x72	Rubber Mat; 1/2" x 48" x 72"	EA	38.02
2108-48x96	Rubber Mat; 1/2" x 48" x 96"	EA	50.69
2108-48x120	Rubber Mat; 1/2" x 48" x 120"	EA	1.59



#### Item #2108-5x15

#### Wireless Site Accessories

#### Z-Brackets (TC-COAX-10)

allG's galvanized steel Z-Brackets offer support for multiple runs of coax with 3/4" holes for snap-in hangers and 7/16" holes for butterfly clamps on 3" centers. The brackets are available in three lengths shown in the table below. Mounting hardware, snap-in hangers and butterfly clamps are sold seperately.

Item #	Description	Unit	Wt (lb)
2107-7	Z-Bracket; Galvanized steel; For 7 runs of coax cable; Accepts both 3/4" snap-in hangers & 7/16" butterfly clamps	EA	2.35
2107-15	Z-Bracket; Galvanized steel; For 15 runs of coax cable; Accepts both 3/4" snap-in hangers & 7/16" butterfly clamps	EA	5.50
2107-23	Z-Bracket; Galvanized steel; For 23 runs of coax cable; Accepts both 3/4" snap-in hangers & 7/16" butterfly clamps	EA	8.75



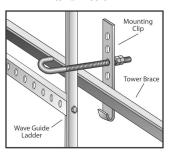
ltem# 2107-15

#### Waveguide Ladders - Welded (TC-COAX-12)

allG's galvanized steel Waveguide Ladders are offered in 10' and 20' lengths to accomodate up to 15 runs of 1-5/8" coax. The ladder rungs, welded on 4' centers, are provided with 3/4" and 7/16" holes for snap-in or butterfly hanger attachments. Mounting clips and J-Bolts are included for installation to angle tower braces. An optional round brace clamp is available for installation on round tower braces (allG Part #2101-RM). All ladders include splice hardware to allow multiple sections to be joined. Snap-in and butterfly hangers are sold seperately.

Item #	Description	Unit	Wt (lb)
2100-4W	Welded Waveguide Ladder; 4 hole; 20' section; 15" wide; includes J-bolts & mounting hardware	EA	60.80
2100-6W	Welded Waveguide Ladder; 6 hole; 20' section; 20" wide; includes J-bolts & mounting hardware	EA	65.80
2100-9W	Welded Waveguide Ladder; 9 hole; 20' section; 27" wide; includes J-bolts & mounting hardware	EA	69.50
2100-9W-3	Welded Waveguide Ladder; 9 hole rungs on 35" centers; 20' section; includes J-bolts & mounting hardware	EA	74.50
2100-12W	Welded Waveguide Ladder; 12 hole; 20' section; 35" wide; includes J-bolts & hardware	EA	67.00
2100-12W-3	Welded Waveguide Ladder; 12 hole rungs on 35" centers; 20' section; includes J-bolts & mounting hardware	EA	79.20
2100-15W	Welded Waveguide Ladder; 15 hole; 20' section; 42" wide; includes J-bolts & hardware	EA	71.00
2101-4W	Welded Waveguide Ladder; 4 hole; 10' section; includes J-bolts & mounting hardware	EA	32.60
2101-6W	Welded Waveguide Ladder; 6 hole; 10' section; includes J-bolts & mounting hardware	EA	33.80
2101-9W	Welded Waveguide Ladder; 9 hole; 10' section; includes J-bolts & mounting hardware	EA	37.00
2101-9W-3	Welded Waveguide Ladder; 9 hole rungs on 30" centers; 10' section; includes J-bolts & mounting hardware	EA	40.00
2101-12W	Welded Waveguide Ladder; 12 hole; 10' section; includes J-bolts & hardware	EA	36.00
2101-15W	Welded Waveguide Ladder; 15 hole; 10' section; includes J-bolts & hardware	EA	37.00

Item# 2100-6W

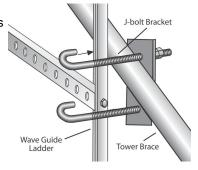


Angle clip for angled tower members.

## Waveguide Ladder Clamp for Mounting to Round Members (TC-COAX-13)

allG's Ladder Clamp supports mounting of bolted or welded waveguide ladders to round tower braces from 3/4" to 4" OD. This kit is to be used in conjuction with existing hardware provided with allG's Waveguide Ladders.

0			
Item #	Description	Unit	Wt (lb)
2101-RM-10	10' Waveguide Ladder Clamp Kit; for mounting to round members; fits 3/4" OD thru 4" OD round members; to be used in conjuction with existing hardware provided with ALT 10' Waveguide Ladders	EA	4.67
2101-RM-20	20' Waveguide Ladder Clamp Kit; for mounting to round members; fits 3/4" OD thru 4" OD round members; to be used in conjuction with existing hardware provided with ALT 20' Waveguide Ladders	EA	7.00



Item# 2101-RM-10

#### Snap-In Hangers - Stackable (TC-COAX-23)

allG offers Stackable Snap-In Hangers for coax stacking applications.

Item #	Description	Unit	Wt (lb)
2195-12-STACK	Stackable Snap-In Hanger; 1/2"; 10/bag	EA	0.07
2195-78-STACK	Stackable Snap-In Hanger; 7/8"; 10/bag	EA	0.10
2195-114-STACK	Stackable Snap-In Hanger; 1-1/4"; 10/bag	EA	0.12
2195-158-STACK	Stackable Snap-In Hanger; 1-5/8"; 10/bag	EA	0.12



Item# 2195-12-STACK



Butterfly Clamps (TC-COAX-15)

allG offers stainless steel Butterfly Hangers with hardware included. These hangers are perfect for numerous jobsite solutions!

Item #	Description	Unit	Wt (lb)
2195-BFH-12	Butterfly Hanger; stainless steel; fits 1/2" cable; hardware included	EA	0.10
2195-BFH-78	Butterfly Hanger; stainless steel; fits 7/8" cable; hardware included	EA	0.09
2195-BFH-114	Butterfly Hanger; stainless steel; fits 1-1/4" cable; hardware included	EA	0.11
2195-BFH-158	Butterfly Hanger; Stainless steel; Fits 1-5/8" cable; hardware included	EA	0.12
2195-BFH-214	Butterfly Hanger; stainless steel; fits 2-1/4" cable; hardware included	EA	0.14



P: 800.950.7960 | sales@allGfab.com

Item# 2195-BFH-12

#### Hoist Grip for Coax (TC-COAX-16)

allG offers Hoist Grips featuring a pre-laced or lace-up design. These grips provide a reliable means for hoisting coax cable into position and can be utilized to provide additional support once in place.

Item #	Description	Unit	Wt (lb)
2195-HG-38PL	Hoist Grip; Prelaced; For 3/8" coax	EA	0.18
2195-HG-12PL	Hoist Grip; Prelaced; For 1/2" coax	EA	0.20
2195-HG-78PL	Hoist Grip; Prelaced; For 7/8" coax	EA	0.25
2195-HG-114PL	Hoist Grip; Prelaced; For 1-1/4" coax	EA	0.30
2195-HG-158PL	Hoist Grip; Prelaced; For 1-5/8" coax	EA	0.34
2195-HG-12LU	Hoist Grip; Lace up; For 1/2" coax	EA	0.81
2195-HG-78LU	Hoist Grip; lace up; for 7/8" coax	EA	0.25
2195-HG-114LU	Hoist Grip; lace up; for 1-1/4" coax	EA	0.38
2195-HG-158LU	Hoist Grip; Lace up; For 1-5/8" coax	EA	0.40



Item #2195-HG-12PL

#### Ground Kits for Coax (TC-ACC-09)

Item #	Description	Unit	Wt (lb)
2195-GK-12	Grounding Kit; for 1/2" cable with 60" grounding wire & field attachable two hole lug	EA	1.60
2195-GK-38	Grounding Kit; For 3/8" cable with 60" grounding wire & field attachable two hole lug	EA	1.60
2195-GK-78	Grounding Kit; For 7/8" cable with 60" grounding wire & field attachable two hole lug	EA	1.65
2195-GK-114	Grounding Kit; For 1-1/4" cable with 60" grounding wire & field attachable two-hole lug	EA	2.24
2195-GK-158	Grounding Kit; for 1-5/8" cable with 60" grounding wire & field attachable two hole lug	EA	1.70
2195-GK-U	Grounding Kit; For 1/2" thru 1-5/8" cable with 60" grounding wire & field attachable two hole lug	EA	2.20



Item# 2195-GK-12

#### Weatherproof Kit (EC-TAPE-03)

allG offers Weatherproof Kits that include (6) rolls of butyl rubber tape, (2) rolls of 3/4", and (1) roll of 2" electrical tape. The Universal Cold Shrink Weatherproofing Kit fits 1/2" to 7/8" coax splice and is designed for easy installtion. Whatever your weatherproofing needs, allG has you covered.

Item #	Description	Unit	Wt (lb)
5750-CWP	Connector Weather Proofing Kit; Includes (6) rolls of butyl tape, (2) rolls of 3/4", & (1) roll of 2" black electrical tape	EA	2.55
5750-CS-1278	Universal Cold Shrink Weather Proofing Kit; Fits 1/2" to 7/8" coax splice	EA	0.80
5750-CWP-3M	***CLOSEOUT SALE*** 3M Connector Weather Proofing Kit; Includes (6) rolls of butyl tape, (2) rolls of 3/4" black electrical tape, & (1) roll of 2" black electrical tape	EA	3.25



Item #5750-CWP



Item #5750-CS-1278

#### Coax Weatherproofing (TC-COAX-SL)

From Universal Protection Boots to Slim Lock Enclosures, allG offers a variety of accessories for coax weatherproofing. Our Universal Protection Boots come in an assortment of sizes, can be used on Superflex and/or Annular cables, and installed over cable connectors. 3M's Slim Lock Enclosure is compact and ideal for connections found close together. Both applications offer protection for RF connections at the antenna and Remote Radio Unit (RRU), and are reusable and tool-less, making them a time-saving, cost-effective, easy-to-use solution for your jobsite.

Item #	Description	Unit	Wt (lb)
2195-UPB-4310	Universal Protection Boot; For 4.3-10 interface; Can be installed over already installed connectors on cables; Used on 1/2" high/ super flex & 1/2" annular cables; 25/bag (cannot break bags)	EA	0.10
2195-UPB-716	Universal Protection Boot; For 7/16 interface; Can be installed over already installed connectors on cables; Used on 1/2" high/ super flex & 1/2" annular cables; 25/bag (cannot break bag)	EA	0.15
2195-SLC-716	***CLOSEOUT SALE*** 3M Slim Lock Connection; Enclosure for weatherproofing RF connections of 1/2 Jumper Coax, DIN 716 connections; Reusable; Requires no tools	EA	0.37

#### Entry Boots & Accessories - 4" Cable (TC-COAX-17)

allG offers Entry Boots & Accessories for a weather-tight seal around your cable. With an array of sizes and runs, you are sure to find what fits your needs.

Item #	Description	Unit	Wt (lb)
2195-EBT-12-1	Cable Entry Boot; Standard 4" for 1/2" coax, 1 run; Includes (1) 4" boot, 1 cushion, & 2 clamps	EA	1.60
2195-EBT-12-2	Cable Entry Boot; Standard 4" for 1/2" coax, 2 runs; Includes (1) 4" boot, 1 cushion, & 2 clamps	EA	1.50
2195-EBT-12-3	Cable Entry Boot; Standard 4" for 1/2" coax, 3 runs; Includes (1) 4" boot, 1 cushion, & 2 clamps	EA	1.50
2195-EBT-12-4	Cable Entry Boot; Standard 4" for 1/2" coax, 4 runs; Includes (1) 4" boot, 1 cushion, & 2 clamps	EA	1.50
2195-EBT-78-1	Cable Entry Boot; Standard 4" for 7/8" coax, 1 run; Includes (1) 4" boot, 1 cushion, & 2 clamps	EA	1.55
2195-EBT-78-2	Cable Entry Boot; Standard 4" for 7/8" coax, 2 runs; Includes (1) 4" boot, 1 cushion, & 2 clamps	EA	1.55
2195-EBT-78-3	Cable Entry Boot; Standard 4" for 7/8" coax, 3 runs; Includes (1) 4" boot, 1 cushion, & 2 clamps	EA	1.40
2195-EBT-78-4	Cable Entry Boot; standard 4" for 7/8" coax, 4 runs; includes (1) 4" boot, 1 cushion, & 2 clamps	EA	1.40
2195-EBT-114-1	Cable Entry Boot; Standard 4" for 1-1/4" coax, 1 run; Includes (1) 4" boot, 1 cushion, & 2 clamps	EA	1.60
2195-EBT-158-1	Cable Entry Boot; Standard 4" for 1-5/8" coax, 1 run; Includes (1) 4" boot, 1 cushion, & 2 clamps	EA	1.50
2195-EBT-214-1	Cable Entry Boot; standard 4" for 2-1/4" coax, 1 run; includes (1) 4" boot, 1 cushion, & 2 clamps	EA	1.55
2195-EBT-63-1	Cable Entry Boot; standard 4" for eliptical 63 cable, 1 run; includes (1) 4" boot, 1 cushion, & 2 clamps	EA	2.00
2195-EP-4-CAP	Entry Port Cap; 4"	EA	0.25
2195-PLG-12	Plug for Cable Boot; For 1/2" coax	EA	0.04
2195-PLG-78	Plug for Cable Boot; For 7/8" coax		
2195-PLG-114 Plug for Cable Boot; For 1-1/4" coax			
2195-PLG-158 Plug for Cable Boot; For 1-5/8" coax			
2195-CUSH-12-1 Cushion Only; Fits standard 4" cable entry boot for 1/2" coax; 1 run			
2195-CUSH-12-2	Cushion Only; Fits standard 4" cable entry boot for 1/2" coax; 2 runs	EA	0.40
2195-CUSH-12-3	Cushion Only; Fits standard 4" cable entry boot for 1/2" coax; 3 runs	EA	0.40
2195-CUSH-12-4	Cushion Only; Fits standard 4" cable entry boot for 1/2" coax; 4 runs	EA	0.35
2195-CUSH-78-1	Cushion Only; Fits standard 4" cable entry boot for 7/8" coax; 1 run	EA	0.40
2195-CUSH-78-2	Cushion Only; Fits standard 4" cable entry boot for 7/8" coax; 2 runs	EA	0.35
2195-CUSH-78-3	Cushion Only; Fits standard 4" cable entry boot for 7/8" coax; 3 runs	EA	0.30
2195-CUSH-78-4	Cushion Only; Fits standard 4" cable entry boot for 7/8" coax; 4 runs	EA	0.25
2195-CUSH-114-1	Cushion Only; Fits standard 4" cable entry boot for 1- 1/4" coax; 1 run	EA	0.30
2195-CUSH-158-1	Cushion Only; Fits standard 4" cable entry boot for 1-5/8" coax, 1 run	EA	0.30
2195-CUSH-214-1	Cushion Only; Fits standard 4" cable entry boot for 2- 1/4" coax; 1 run	EA	N/A
2195-CUSH-63-1	Cushion Only; Fits standard 4" cable entry boot for eliptical 63 cable; 1 run	EA	N/A





Item #2195-SLC-716



Item #2195-EBT-12-1



Item #2195-EBT-63-1

P:800.950.7960 | sales@allGfab.com



#### Entry Ports with 4" Openings (TC-COAX-18)

allG offers Entry Ports for your jobsite solutions! allG makes installation easy by supplying all mounting hardware (unless otherwise noted in descriptions below).

Item #	Description	Unit	Wt (lb)
2195-EP-1	Entry Port; (1) 4" opening; 7" x 7"; Mounting hardware included	EA	0.45
2195-EP-3	Entry Port; (3) 4" openings; 1 row of 3 holes; 9-1/2" x 20"; Mounting hardware included	EA	2.75
2195-EP-4	Entry Port; (4) 4" openings; 1 row of 4 holes; 9-1/2" x 25-1/2"; Mounting hardware included	EA	3.00
2195-EP-6	Entry Port; (6) 4" openings; 2 rows of 3 holes each; 17-1/2" x 23"; Mounting hardware included	EA	4.50
2195-EP-8	Entry Port; (8) 4" openings; 2 rows of 4 holes each; 17-1/2" x 24-1/8"; Mounting hardware included	EA	5.00
2195-EP-12	Entry Port; (12) 4" openings; 3 rows of 4 holes each; 25-1/2" x 25-1/2"; Mounting hardware included	EA	7.92
2195-EP-16	Entry Port; (16) 4" openings; 4 rows of 4 holes each; 25-1/2"x 25-1/2"; Mounting hardware included	EA	10.60
2195-EP-18	Entry Port; (18) 4" openings; 3 rows of 6 holes each; 25-1/2" x 39-1/2"; Mounting hardware included	EA	12.00
2195-EP-24	Entry Port; (24) 4" openings; 4 rows of 6 holes each; 25-1/2" x 39-1/2"; Mounting hardware included	EA	16.00
2195-EP-4-CAP	Entry Port Cap; 4"	EA	0.25



Item #2195-EP-1



Item #2195-EP-12

#### Click-On Coax Cable Clamps (TC-COAX-19)

Item #	Description	Unit	Wt (lb)
2107-3G-12	3G Cable Clamp; For 1/2" coax; One package of 10 (cannot break package); Hardware sold seperately	PK	0.02
2107-3G-78	3G Cable Clamp; For 7/8" coax; One package of 10 (cannot break package); Hardware sold seperately	PK	4.00
2107-3G-114	3G Cable Clamp; For 1-1/4" coax; One package of 10 (cannot break package); Hardware sold seperately	PK	3.00
2107-3G-158	3G Cable Clamp; For 1-5/8" coax; One package of 10 (cannot break package); Hardware sold seperately	PK	4.50



Item# 2107-3G-158

#### Click-On Hardware Kit for Three Stack (TC-COAX-20)

allG's Click-On Hardware Kits fit 3 Stack Click-On Clamps (allG Part #2107-3G-\*\*). These Kits are sold in packs of ten (10) for your convenience.

Item #	Description	Unit	Wt (lb)
2107-1278-KIT	Hardware Kit; Fits 3 Stack Click-On 1/2"-7/8" coax; Includes: (1) 3/8" x 7" SS all thread, (2) nuts, washers & lockwashers; Packaged 10/pack	EA	0.30
2107-114158-KIT	Hardware Kit; Fits 3 Stack Click-On 1-1/4"-1-5/8" coax; Includes: (1) 3/8" x 10" SS all thread, (2) nuts, washers & lockwashers; Packaged 10/pack	EA	0.40



Item# 2107-1278-KIT

#### **Wireless Site Accessories**

#### Angle Adapters (TC-COAX-21)

allG offers angle adapters to handle a variety jobsite needs.

Item #	Description	Unit	Wt (lb)
2592	Standard Angle Adapter; Stainless steel; 3/8" tapped; Beam clamp for butterfly hanger; 10/box	EA	0.49
2593	Standard Angle Adapter; Stainless Steel; Beam clamp; Accepts snap in hangers; 10/box	EA	0.39
2593-U	Universal Angle Adapter; Stainless steel; Designed with 3/4" snap in hanger hole; Includes insert that adapts hole to accept a butterfly hanger; 10/box	EA	0.42
2592G	Standard Angle Adapter; Galvanized; 3/8" tapped; Beam clamp for butterfly hanger; 10/box	EA	0.49
2593G	Standard Angle Adapter; Galvanized; Beam clamp; Accepts snap in hangers; 10/box	EA	0.39
2593UG	Universal Angle Adapter; Galvanized; Designed with 3/4" snap in hanger hole; Includes insert that adapts hole to accept a butterfly hanger; 10/box	EA	0.42
2195-INSERT	3/8" Press-In Insert; Converts 3/4" hole to 3/8" tapped hole	EA	0.01



ltem# 2592

Item# 2593

#### 3 Way Adaptor (TC-COAX-27)

allG's 3 Way Adaptor allows you to mount up to (3) snap in hangers (more with stackable snap-ins). This adaptor attaches to towers with 3/8" hardware or round member adapters; which are sold seperately.

Item #	Description	Unit	Wt (lb)
2195-3WAY	3-Way Standoff Adaptor for Snap in Hanger	EA	0.12



Item# 2195-3WAY

#### Two Pole Ice Bridge with Easy Access Trapeze (TC-IB2P-NT)

allG's Ice Bridge is offered in a 24" wide by 10' long with either a hot dipped galvanized grip strut or an allG economy cover, and a three (3) level Easy Access Trapeze. Snap-in and butterfly hangers are sold seperately. Trapeze kits can also be ordered seperately. Other configurations are available; contact allG today! allG also offers the Ice Bridge Kits with feet in 10', 14', and 21' poles.

Item #	Description	Unit	Wt (lb)
2164NT-312106	2-Leg Ice Bridge Kit; with top mounted Part #2162C-312 Cantilever Brackets; ALT Part #2164-NT-3L Easy Access Trapeze; 3-1/2" OD x 10' poles; hot dipped galvanized grip strut cover; 24" wide	EA	295.00
2164NT-31214F	2-Leg Ice Bridge Kit; with top mounted ALT Part #2162C-312 Cantilever Brackets; ALT Part #2164-NT-3L Easy Access Trapeze; 3-1/2" OD x 14' poles with feet; hot dipped galvanized grip strut cover; 24" wide	EA	385.00
2164NT-OS	2-Leg Ice Bridge Kit; with top mounted ALT Part #2162C-312 Cantilever Brackets; ALT Part #2164-NT-3L Easy Access Trapeze; 3-1/2" OD x 14' poles; hot dipped galvanized grip strut cover; 24" wide	EA	321.00
2164NT-OSF	2-Leg Ice Bridge Kit; With top mounted ALT Part #2162C-312 Cantilever Brackets; ALT Part #2164-NT-3L Easy Access Trapeze; 3-1/2" OD x 10' pipe legs with feet; Hot dipped galvanized grip strut cover; 24" wide	EA	349.00
2164NT-OS-21	2-Leg Ice Bridge Kit; with top mounted ALT Part #2162C-312 Cantilever Brackets; ALT Part #2164-NT-3L Easy Access Trapeze; 3-1/2" OD x 21' poles; hot dipped galvanized grip strut cover; 24" wide	EA	402.00
2164NT-OS-EXT	Ice Bridge Extension; 24" wide x 10' long with three level trapeze; kit includes (1) 24" wide x 10' long grip strut' (1) 3-1/2"OD x 14' pipe leg, (3) three level trapeze and (1) splice plate	EA	270.00
2164-12NT	2-Leg Ice Bridge Kit; With top mounted ALT Part #2162-12 Cantilever Brackets; ALT Part #2164-12NT-3 Three Level Trapeze; 3-1/2" OD x 14' poles & hot dipped galvanized grip strut cover; 12" wide	EA	278.00



Item #2164NT-OS

Item #2164-12NT

25



P:800.950.7960 | sales@allGfab.com

#### Two Pole Ice Bridge with Vertical Trapeze (TC-IB2P-VT)

allG's Ice Bridge kits feature a 12", 24", or 36" wide by 10' long, with either a hot dipped galvanized grip strut or an economy cover, and a Vertical Trapeze. Snap-in and butterfly hangers are sold seperately. Trapeze kits can also be ordered seperately. Other configurations are available; contact allG today! allG also offers the Ice Bridge Kits with feet in 10', 14', and 21' poles.

	T

Item #2164-36VT-106F

Item #	Description	Unit	Wt (lb)
2164-5VT	2-Leg Ice Bridge Kit; With top mounted ALT Part #2162-12 Cantilever Brackets; ALT Part Verticle Trapeze; 3-1/2" OD x 14' poles	EA	220.00
2164-12VT	2-Leg Ice Bridge Kit; With top mounted ALT Part #2162-12 Cantilever Brackets; ALT Part #2164VT Verticle Trapeze; 3-1/2" OD x 14' poles & hot dipped galvanized grip strut cover; 12" wide		265.00
2164-12VT-30	12" wide x 30' long 4-Leg Ice Bridge Kit; With top mounted ALT Part #2162-12 Cantilever Brackets; ALT Part #2164VT Verticle Trapeze; 3-1/2" OD x 14' poles and hot dipped galvanized grip strut cover; 12" wide	EA	635.00
2164-12VT-106F	2-Leg Ice Bridge Kit; with top mounted ALT Part #2162-12 Cantilever Brackets; ALT Part #2164VT Verticle Trapeze; 3-1/2" OD x 10' poles with feet and hot dipped galvanized grip strut cover; 12" wide	EA	260.00
2164-12VT-EXT	Ice Bridge Extension; 12" wide x 10' long with verticle trapeze; kit includes (1) 12" wide x 10' long grip strut' (1) 3-1/2"OD x 14' pipe leg, (3) verticle trapeze and (1) splice plate	EA	190.00
2164-24VT	2-Leg Ice Bridge Kit; with top mounted ALT Part #2162C-312 Cantilever Brackets; ALT Part #2164VT 24" Vertical Trapeze; 3-1/2" OD x 14' poles; hot dipped galvanized grip strut cover; 24" wide	EA	340.00
2164-36VT	2-Leg Ice Bridge Kit; 36" wide; (1) Channel Strut; (2) 3-1/2" OD x 14' poles; hot dipped galvanized grip strut cover; (1) 12" & (1) 24" wide	EA	395.00
2164-36VT-106F	2-Leg Ice Bridge Kit; 36" wide; (1) Channel Strut; (2) 3-1/2" OD x 10' poles with feet; hot dipped galvanized grip strut cover; (1) 12" & (1) 24" wide	EA	385.00

#### Two Pole Ice Bridge with Angle Bracket Trapeze (TC-IB2P-AB)

allG's Ice Bridge kits feature a 24" wide by 10' long, with either a hot dipped galvanized grip strut or an economy cover, and an Angle Bracket Trapeze. Snap-in and butterfly hangers are sold seperately. Trapeze kits can also be ordered seperately. Other configurations are available; contact allG today! allG also offers the Ice Bridge Kits with feet in 10', 14', and 21' poles.

Item #	Description	Unit	Wt (lb)
2164-2-312106F	2-Leg Ice Bridge Kit; with top mounted ALT Part #2162C-312 Cantilever Brackets; ALT Part #2164-2 Three Level Galvanized Angle Trapeze; 3-1/2" OD x 10' poles with feet; hot dipped galvanized grip strut cover; 24" wide	EA	336.00
2164-2-31214			345.00



Item #2164-2-312106F



#### Two Pole Ice Bridge with Z Bracket (TC-IB2P-ZB)

allG's Ice Bridge kits feature a 24" or 12" wide by 10' long, with either a hot dipped galvanized grip strut or an economy cover, and a Z Bracket Trapeze. Snap-in and butterfly hangers are sold seperately. Trapeze kits can also be ordered seperately. Other configurations are available; contact allG today! allG also offers the Ice Bridge Kits with feet in 10', 14', and 21' poles.

Item #	Description	Unit	Wt (lb)
2164-24Z1	2-Leg Ice Bridge Kit; with top mounted cantilever brackets; single level Z-bracket trapeze; 3-1/2" OD x 14' poles; ALT Part #2160-24-31012HDG Ice Bridge Cover; 24" wide	EA	335.00

#### Ice Bridges - Four Pole (TC-IB4P)

allG Ice Bridge kits feature a 24" wide by 10' long hot dipped galvanized grip strut. See item description for specific trapeze assembly. Trapeze kits can also be ordered seperately. Other configurations available; contact allG today! Snap-in and butterfly hangers are sold seperately.

Item #	Description	Unit	Wt (lb)
2165-6NT	4-Leg Ice Bridge Kit; with support angle mounted below the grip strut & ALT Part #2164-NT-3L 3-Level Easy Access Trapeze; 3-1/2" OD x 14' poles	EA	619.00
2165-1215-PM-G	Ice Canopy; 12' x 15' with (6) 3.5" OD x 10' posts; Hardware included	EA	N/A
2165-820-PM-G	Ice Canopy; 8' x 20'; Pad mounted; Hardware included	EA	N/A

#### Ice Bridges - Equipment Rack (TC-IBER)

hot-dipped galvanized grip strut, 3-1/2" OD pipe legs, channel strut, and waveguide ladder.

Item #	Description	Unit	Wt (lb)
2166	2-Leg Ice Bridge Kit/Equipment Rack; with 3-1/2" OD pipe legs, (1) 24" grip strut; & (8) channel strut	EA	495.00
2166-1224	2-Leg Ice Bridge Kit/Equipment Rack; with (2) 12" & (1) 24" x 10' long grip strut, 3-1/2" OD x 14' long pipe legs, (3) ALT Part #2176 Channel Struts, & (1) 9-hole wave guide ladder 10' long; mounted horizontally at bottom; includes hardware	I' EA 622.00	
2166-1224F	2-Leg Ice Bridge Kit/Equipment Rack; with (2) 12" & (1) 24" x 10' long grip strut, 3-1/2"OD x 10' pipe legs with feet, (3) ALT Part #2176 Channel Struts, & (1) 9-hole wave guide ladder, 10' long, mounted horizontally at bottom; includes hardware	EA	616.00
2166-36	2-Leg Ice Bridge Kit/Equipment Rack; with (1) 12" & (1) 24" x 10' long grip strut, (3) ALT part #2164-NT-3L 3-Level Easy Access Trapeze Kit with hardware; 3-1/2" OD x 14' pipe legs & (3) ALT Part #2176 Channel Struts		455.00
2166-36F	-Leg Ice Bridge Kit/Equipment Rack; with (1) 12" & (1) 24" grip strut, 10' long; (3) ALT Part 2164-NT-3L 3-Level Easy Access Trapeze Kit with hardware; 3-1/2" OD x 10' pipe legs with feet (3) ALT Part #2176 Channel Struts		449.00
2166-36F-D	2-Leg Ice Bridge Kit/Equipment Rack set up for Diplex Rack	EA 501.00	
2166-36LT	T 2-Leg Ice Bridge Kit/Equipment Rack; with (1) 12" & (1) 24" grip strut 10' long, 3-1/2" OD x 14' pipe legs & (3) 10' Pieces of Channel Strut		421.00
2166-448	Equipment Rack with ice shield covering both sides; includes (2) 24" grip strut x 10' long; (3) 3-1/2" OD x 14' long pipe legs, (10) ALT part #2176 channel struts; Includes hardware	EA	636.00

allG offers Galvanized Steel Icebridges/Equipment Rack Assembly that features 24" wide by 10' long,

9-hole wave guide ladder 10' long;	LA	022.00	
24" x 10' long grip strut, 3-1/2"OD x 10' (1) 9-hole wave guide ladder, 10' long,	EA	616.00	
24" x 10' long grip strut, (3) ALT part ware; 3-1/2" OD x 14' pipe legs & (3)	EA	455.00	Item# 2166

# Item# 2160-24-ALT

Item# 2166-36F

Typical application

#### Grip Strut (TC-IBA-01)

Item #

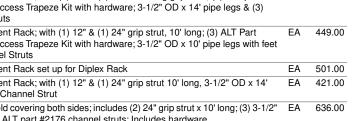
2160-24-ALT

Ice Bridge Covers (TC-IBCVR) Description

Ice Bridge Cover; 24" wide x 120" nominal long

allG's hot dipped galvanized Steel Grip Strut is available in 12" or 24" widths and is either 2' or 10' long. These Grip Struts are 3" deep.

Item #	Description	Unit	Wt (lb)	TALALAN COLORAGE COL
2160-12-31012HDG	Grip Strut; Hot dipped galvanized; 12" nominal width (11-3/4" actual) x 3" deep x 10' long;	EA	55.00	
2160-12-31012HDG-KIT	Grip Strut Kit; (1) 12" wide x 10' long galvanized grip strut with (4) 3/8" J-bolts, (4) 3/8" fender sashers, (4) 3/8" lock washers & (4) 3/8" nuts	EA	57.00	Item# 2160-12-31012HDG
2160-24-31012HDG	Grip Strut; Hot dipped galvanized; 24" nominal width (23-3/4" actual) x 3" deep x 10' long	EA	72.00	
2160-24-31012HDG-KIT	Grip Strut Kit; (1) 24" wide x 10' long galvanized grip strut with (4) 3/8" J-bolts, (4) 3/8" fender washers, (4) 3/8" lock washers & (4) 3/8" nuts	EA	91.00	
2160-24-2	Grip Strut; 24" nominal width (23-3/4" actual) x 3" deep x 2' long; hot dipped galvanized	EA	18.50	
2160-24-5HDG	Grip Strut; 24" nominal width (23-3/4" actual) x 3" deep x 5' long; Hot dipped galvanized	EA	44.00	



Unit Wt (lb)

EA

70.93



Item# 2165-6

Item #2165-1218-DB-G



#### Ice Bridge Cantilever Supports (TC-IBA-11)

The galvanized steel Cantilever Support is designed to attach grip strut to a 3-1/2" or 4" OD pole. Galvanized mounting hardware is included. Two kits are recommended for each ice bridge. Grip strut and pipe are sold seperately.

Item #	Description	Unit	Wt (lb)
2162C-312	Ice Bridge Cantilever Support Bracket Kit; For 3-1/2" OD pipe leg and 24" wide grip strut; Includes attachment hardware & cantilever bracket	EA	15.00
2162C-3-312	Ice Bridge Cantilever Support Bracket Kit; For 3-1/2" OD pipe leg and 36" wide grip strut; Includes attachment hardware & cantilever bracket	EA	23.00
2162C-4-312	Ice Bridge Cantilever Support Bracket Kit; for 4" OD pipe leg and 48" wide grip strut; includes attachment hardware, cantilever bracket, & pipe cap	EA	32.00
2162C-4	Ice Bridge Cantilever Support Bracket Kit; for 4" OD pipe leg and 24" wide grip strut; includes attachment hardware, cantilever bracket, & pipe cap	EA	16.00
2162C-3-4	Ice Bridge Cantilever Support Bracket Kit; for 4" OD pipe leg and 36" wide grip strut; includes attachment hardware, cantilever bracket, & pipe cap	EA	24.00
2162C-4-4	Ice Bridge Cantilever Support Bracket Kit; for 4" OD pipe leg and 48" wide grip strut; includes attachment hardware, cantilever bracket, & pipe cap	EA	33.00



P:800.950.7960 | sales@allGfab.com

Item# 2162C-312

#### Ice Bridge Cantilever Supports for 12" Grip Strut (TC-IBA-03a)

allG's galvanized steel Ice Bridge Cantilever Support is designed for use with 12" grip strut and fits 3-1/2" OD pipe. Grip Strut (allG Part #2160-12-31012HDG) and pipe is sold seperately.

Item #	Description	Unit	Wt (lb)
2162-12	Cantilever Bracket Kit; For 12" wide grip strut; Fits 3-1/2" OD pipe	EA	10.30



Item# 2162-12

#### Ice Bridge Splice Kits (TC-IBA-10)

allG's Ice Bridge Splice Kit is designed to connect 3" deep grip strut. All hardward is included, and field drilling is required on grip strut. Grip strut is sold separately.

Item #	Description	Unit	Wt (lb)
2162-SP	Ice Bridge Splice Kit; universal; fits all widths of grip strut	EA	26.90

#### Ice Bridge Splice Plate Kits (TC-IBA-12)

allG's Ice Bridge Splice Plate Kit is designed to connect 24" wide grip strut. All hardward is included and no field drilling is required on grip strut. Grip strut is sold seperately.

Item #	Description	Unit	Wt (lb)
2162-SPLT-12	Ice Bridge Splice Plate Kit; Fits 12" wide grip strut; Includes galvanized splice plates & attachment hardware	EA	8.50
2162-SPLT	Ice Bridge Splice Plate Kit; Fits 24" wide grip strut; Includes galvanized splice plates & attachment hardware	EA	10.70





Item# 2162-SPLT

#### Trapeze Kit - Easy Access (TC-TPZ-05)

allG's galvanized steel Trapeze Kit reduces the installation time by allowing easy access from each side after the trapeze is attached to the ice bridge. The rungs have six (6) 3/4" and 7/16" holes on 2-1/2" centers to accommodate snap-in or butterfly hangers. The kit includes hardware for attachment to the center of the grip strut. Snap-in or butterfly hangers are sold seperately.

Item #	Description	Unit	Wt (lb)
2164-12NT-3L	3-Level Easy Access Trapeze Kit; fits 12" Wide; includes hardware	EA	9.10
2164-NT-3L	3-Level Easy Access Trapeze Kit; Fits 24" Wide; Includes hardware	EA	11.50



For updated information, visit allGfab.com

N P: 800.950.7960 | sales@allGfab.com

#### Wireless Site Accessories

#### Trapeze Kit - Vertical (TC-TPZ-04)

allG's galvanized steel Vertical Trapeze Kit includes hardware for attachment to the center of the grip strut. Snap-in or butterfly hangers are sold seperately.

Item #	Description	Unit Wt (lb)
2164VT	Vertical Trapeze Kit; Includes (1) vertical trapeze & hardware	EA 5.10

#### Trapeze Kit - Angle Bracket/All Thread (TC-TPZ-02)

allG's three (3) level galvanized steel Angle Trapeze Kit has 3/4" and 7/16" holes on 3" centers to accommodate snap-in or butterfly hangers. Stainless steel or galvanized steel hardware is available. Snap-in or butterfly hangers are sold seperately.

Item #	Description	Unit	Wt (lb)
2164-2-38	3-Level Angle Trapeze Kit; With 3/8" galvanized all thread & hardware	EA	13.00
2164-2-38S	3 3-Level Angle Trapeze Kit; With 3/8" stainless steel all thread & stainless steel hardware	EA	13.00



allG's galvanized steel Trapeze Kits reduce installation time by allowing easy access from each side after the trapeze is attached to the ice bridge. The rungs have six (6) 3/4" and 7/16" holes on 2-1/2" centers to accommodate snap-in or butterfly hangers. The kit includes hardware for attachment to the center of the grip strut. Snap-in or butterfly hangers are sold seperately.

Item #	Description	Unit	Wt (lb)
2164-24Z1	2-Leg Ice Bridge Kit; with top mounted cantilever brackets; single level Z-bracket trapeze;	EA	335.00
	3-1/2" OD x 14' poles; ALT Part #2160-24-31012HDG Ice Bridge Cover; 24" wide		



Item# 2164VT

Item# 2164-2-38SS



Item #2164-24Z1



P: 800.950.7960 | sales@allGfab.com

#### Ice Canopies (TC-IC)

allG offers Ice Canopies for various jobsite solutions!

Description	Unit	Wt (lb)
Ice Canopy; 2-pole; 48" wide with (2) 3-1/2" OD x 14' posts; Hardware included	EA	427.00
Ice Canopy; 4-pole; 48" wide with (4) 3-1/2" OD x 10' posts with feet; Hardware & concrete anchors included	EA	610.00
Ice Canopy; 10' x 24' with (8) 3-1/2" OD x 14' posts; Hardware included	EA	N/A
Ice Canopy; 12' x 15' with (6) 3.5" OD x 10' posts; Hardware included	EA	N/A
Ice Canopy; 8' x 8' with 48" wide x 10' long canopy coverage; includes equipment rack and (4) 3-1/2" OD x 14' posts; Hardware included	EA	820.00
Ice Canopy; 8' x 12'; Pad mounted; Hardware included	EA	N/A
Ice Canopy; 8' x 20'; Pad mounted; Hardware included	EA	N/A
Ice Bridge extension; 2-pole; 48" wide x 5' long with (2) 3-1/2" OD x 10' posts w/ft; extension for 2165-48ICF (4) pieces of 60" slotted unistrut and hardware included	EA	375.50
Ice Canopy; 4-pole; 60" wide x 120" long with (2) 3-1/2" OD x 10' posts with feet and (2) 3-1/2" OD x 14' posts direct burial ; Hardware & concrete anchors included	EA	668.00
	Ice Canopy; 2-pole; 48" wide with (2) 3-1/2" OD x 14' posts; Hardware included Ice Canopy; 4-pole; 48" wide with (4) 3-1/2" OD x 10' posts with feet; Hardware & concrete anchors included Ice Canopy; 10' x 24' with (8) 3-1/2" OD x 14' posts; Hardware included Ice Canopy; 12' x 15' with (6) 3.5" OD x 10' posts; Hardware included Ice Canopy; 8' x 8' with 48" wide x 10' long canopy coverage; includes equipment rack and (4) 3-1/2" OD x 14' posts; Hardware included Ice Canopy; 8' x 12'; Pad mounted; Hardware included Ice Canopy; 8' x 20'; Pad mounted; Hardware included Ice Bridge extension; 2-pole; 48" wide x 5' long with (2) 3-1/2" OD x 10' posts w/ft; extension for 2165-48ICF (4) pieces of 60" slotted unistrut and hardware included Ice Canopy; 4-pole; 60" wide x 120" long with (2) 3-1/2" OD x 10' posts with feet and (2) 3-1/2"	Ice Canopy; 2-pole; 48" wide with (2) 3-1/2" OD x 14' posts; Hardware includedEAIce Canopy; 4-pole; 48" wide with (4) 3-1/2" OD x 10' posts with feet; Hardware & concrete anchors includedEAIce Canopy; 10' x 24' with (8) 3-1/2" OD x 14' posts; Hardware includedEAIce Canopy; 10' x 24' with (6) 3.5" OD x 10' posts; Hardware includedEAIce Canopy; 12' x 15' with (6) 3.5" OD x 10' posts; Hardware includedEAIce Canopy; 8' x 8' with 48" wide x 10' long canopy coverage; includes equipment rack and (4) 3-1/2" OD x 14' posts; Hardware includedEAIce Canopy; 8' x 12'; Pad mounted; Hardware includedEAIce Canopy; 8' x 20'; Pad mounted; Hardware includedEAIce Bridge extension; 2-pole; 48" wide x 5' long with (2) 3-1/2" OD x 10' posts w/ft; extension for 2165-48ICF (4) pieces of 60" slotted unistrut and hardware includedEAIce Canopy; 4-pole; 60" wide x 120" long with (2) 3-1/2" OD x 10' posts with feet and (2) 3-1/2"EA



Item #2164-48IC



Item #2165-48ICF

#### Ice Shields (TC-IS-ICE)

allG offers Ice Shields to protect your valuable tower mounted equipment from ice and other falling debris. Manufactured right here in our North Texas location, these ice shields are made from galvanized steel and are easy to install. The welded patteren of the shield "floor" breaks down the particles protecting the surface of antennas, dishes, automation devices, etc. Need a different size? Contact us today!

Item #	Description	Unit	Wt (lb)
2167-6048	60" deep X 48" wide ice shield for microwave dishes; includes cable support kit that fits 2"OD thru 8"OD tower leg; ice shield mounts to 4-1/2"OD dish mount pipe	EA	302.00
2167-6072	60" deep X 72" wide ice shield for microwave dishes; includes cable support kit that fits 2"OD thru 8"OD tower leg; ice shield mounts to 4-1/2"OD dish mount pipe	EA	340.00
2167-6096	60" deep X 96" wide ice shield for microwave dishes; includes cable support kit that fits 2"OD thru 8"OD tower leg; ice shield mounts to 4-1/2"OD dish mount pipe	EA	401.00
2167-60120	60" deep X 120" wide ice shield for microwave dishes; includes cable support kit that fits 2"OD thru 8"OD tower leg; ice shield mounts to 4-1/2"OD dish mount pipe	EA	437.00
2167-6048-LSK	60" deep X 48" wide ice shield for microwave dishes; DOES NOT include the cable support kit; ice shield mounts to 4-1/2"OD dish mount pipe	EA	260.00
2167-6072-LSK	60" deep X 72" wide ice shield for microwave dishes; DOES NOT include the cable support kit; ice shield mounts to 4-1/2"OD dish mount pipe	EA	298.00
2167-6096-LSK	60" deep X 96" wide ice shield for microwave dishes; DOES NOT include the cable support kit; ice shield mounts to 4-1/2"OD dish mount pipe	EA	359.00
2167-60120-LSK	60" deep X 120" wide ice shield for microwave dishes; DOES NOT include the cable support kit; ice shield mounts to 4-1/2"OD dish mount pipe	EA	405.23

#### Ice Shields for Radio Equipment (TC-IS-EQUIP)

allG manufactures superior Ice Shields to protect your valuable radio equipment from ice and other falling debris. These ice shields are fabricated from hot dipped galvanized steel in our North Texas manufacturing facility. More importantly, they are easy for you to install. Call us for more information and to place your order.

Item #	Description	Unit	Wt (lb)
2167-1224	Raycap Box Ice Shield; 12" x 24"; Includes hardware for 2-3/8" pipe	EA	20.50





#2167-6072



#2167-6048

#### Ice Shields for Dish Antennas (TC-IS-ANTENNA)

allG manufacturers top-notch ice shields. Buy them!

Item #	Description	Unit	Wt (lb)
2167-IS-33	Antenna Ice Shield; 3' x 3'; Fits 1.5" OD thru 8" OD round legs or angle legs	EA	87.00

#### Equipment Rack - 2 Pole (8 Run) (EC-PTR-01A)

allG offers 2-pole Equipment Rack Kits that are fabricated and shipped as one complete, ready-to-install kit. The galvanized steel equipment rack has eight (8) runs of 5' channel strut that can be adjusted to contractor's specifications on two (2) 3-1/2" OD x 10'-6" poles. Once set in concrete, the rack can accommodate a number of equipment boxes. All necessary mounting hardware is included for easy installation. Custom sizes and applications available; contact allG today!

Item #	Description	Unit	Wt (lb)
2109-4	Equipment Rack; with (2) 3-1/2" OD x 10' posts & (8) 5' pieces of channel strut mounted with	EA	240.00
	strut straps		



Item# 2109-4

#### Equipment Rack - 2 Pole (EC-PTR-01)

allG offers 2-Pole Equipment Rack Kits that are fabricated and shipped as one complete, ready-to-install kit. The galvanized steel equipment racks include multiple channel struts that can be adjusted to contractor's specifications on two (2) 3-1/2" OD poles. See the item description for the length and quantity of channel struts included. Once set in concrete, the rack can accommodate a number of equipment boxes. All necessary mounting hardware is included for easy installation. Custom sizes and applications available; contact allG today! Need concrete? allG Part #9277

Item #	Description	Unit	Wt (lb)
2109	Equipment Rack; with (2) 3-1/2" OD x 14' posts & (8) 10' pieces of channel strut mounted with u-bolts; includes (30) 1/2" spring nuts & stainless steel hardware for mounting cabinets	EA	350.00
2109-1	Equipment Rack; With (2) 3-1/2" OD x 10' posts & (4) 10' pieces of channel strut mounted with u-bolts	EA	235.00
2109-2	Equipment Rack; With (2) 3-1/2" OD x 10' posts & (6) 10' pieces of channel strut mounted with U-bolts	EA	270.00
2109-6-712	Equipment Rack; with (2) 3-1/2" OD x 7' posts, (2) post caps, (2) 5' pieces of channel strut mounted with u-bolts, & (4) ALT Part #2196-38 Saddle Nuts	EA	135.00
2109-6-106	Equipment Rack; with (2) 3-1/2" OD x 10' posts, (2) post caps, (2) 5' pieces of channel strut mounted with u-bolts, & (4) ALT Part #2196-38 Saddle Nuts	EA	190.00
2109-312-106F	Equipment Rack; with (2) 3-1/2" OD x 10' posts with feet & anchor hardware for feet, (2) post caps, (1) 10' piece of channel strut with mounting hardware, & (4) ALT Part #2196-38 Saddle Nuts	EA	220.00

31



#### Wireless Site Accessories

#### Equipment Racks - 3 Pole (EC-PTR-02)

allG offers 3-Pole Equipment Rack Kits that are fabricated and shipped as one complete, ready-to-install kit. The galvanized steel equipment rack contains various runs of 10' channel strut that can be adjusted to contractor's specifications on poles. Once set in concrete, the rack can accommodate a number of equipment boxes. All necessary mounting hardware is included for easy installation. Custom sizes and applications available; contact allG today! Need concrete? allG Part #9277

Item #	Description	Unit	Wt (lb)
2109-3	Equipment Rack; with (3) 3-1/2" OD x 10' posts, (7) 10' pieces & (1) 5' piece of channel strut mounted with strut straps	EA	389.00
2109-3-U	Equipment Rack; with (3) 3-1/2" OD x 10' posts, (5) 10' pieces of channel strut mounted with U-bots	EA	305.00

# 3-1/2'OD Galvanized Pipe

Item #2109-3

Item #2109-3-U

#### Equipment Rack - Bolt On (EC-PTR-05)

allG offers a 2-Pole Bolt-On Equipment Rack kit that is fabricated and shipped as one complete, ready-to-install kit. The galvanized steel equipment rack has two (2) runs of 30" channel strut that can be adjusted to contractor's specifications on two (2) 3-1/2" OD x 60" poles. Once U-bolted to the support framing, the rack can accommodate equipment box mounting. All mounting hardware is included for easy installation. Custom sizes and applications available; contact allG today!

Item #	Description	Unit	Wt (lb)
2109U-3060	30"x 60" Bolt-On H-Frame Kit; includes (2) 3-1/2"OD x 60" galvanized pipes, U-bolts, stainless	EA	88.00
	steel strut straps, (2) 30" pieces of channel strut with two mounting holes each		



Item# 2109U-3060

#### Wireless Site Accessories

#### Equipment Platforms with Jack-Up Legs (EC-EPLT-06)

The galvanized steel Equipment Platform includes jack-up legs for platform leveling. Each platform leg provides up to 11" of leg adjustment. Rotating the adjustment bolt at the top of each leg provides the leg adjustments that can be made with or without the equipment cabinets in place. The platform comes complete with mounting hardware and bar grating.

Item #2110J-48



Item #2110JWIC-1015

Item #	Description	Unit	Wt (lb)
2110J-44	Equipment Platform; 4' x 4'; Galvanized steel; Ground mounted; (4) jack-up legs	EA	472.00
2110J-48	Equipment Platform; 4' x 8'; galvanized steel; ground mounted; (4) jack-up legs.	EA	686.00
2110J-410	Equipment Platform; 4' x 10'; galvanized steel; ground mounted; (6) jack-up legs	EA	896.00
2110J-414	Equipment Platform; 4' x 14'; galvanized steel; ground mounted; (6) jack-up legs	EA	N/A
2110J-610	Equipment Platform; 6' x 10'; galvanized steel; ground mounted; (6) jack-up legs	EA	988.00
2110J-1015	Equipment Platform; 10' x 15'; galvanized steel; ground mounted; (6) jack-up legs	EA	N/A
2110J-68HD	Equipment Platform; Heavy Duty 6' x 8'; galvanized steel; ground mounted; (4) jack-up legs; breaks down to allow roof access through elevator; no member is over 6' long	EA	N/A
2110J-88HD	Equipment Platform; Heavy Duty 8' x 8' galvanized steel; ground mounted; (6) jack-up legs; includes holes in side channels to fit 2110JC-88 canopy	EA	N/A
2110JC-68	Equipment Platform Canopy; 6' x 8' lce Canopy Kit; fits 2110J-68HD Platform; breaks down to allow roof access through elevator; no member is over 6' long	EA	900.00
2110JC-88	Equipment Platform Canopy; 8' x 8' Bolt-on Ice Canopy Kit; fits ALT Part #2110J-88 ; includes post and roof frames; 50% roof coverage; perimeter equipment rack and interior equipment rack	EA	960.00
2110JC-88-LIER	8' x 8' Bolt-on Ice Canopy Kit; fits ALT Part #2110J-88 Equipment Platform; includes post and roof frames; 100% roof coverage; perimeter equipment rack; does not include an interior equipment rack	EA	957.57
2110JC-1015	10' x 15' Bolt-on Ice Canopy Kit; fits ALT Part #2110J-1015 Equipment Platform	EA	N/A
2110JWIC-88	8' x 8' Adjustable Platform with Ice Canopy with Unistrut. Includes: Jack up platform with (6) adjustable jack legs and 1" x 1/8" grating (4) 3-1/2" OD Canopy legs (3) Additional 3-1/2" pipe for internal equipment rack (2) 1/4" x 3" x 3" Canopy support angle (2) 24" x 10' grip strut (8) Sticks of unistrut All necessary hardware	EA	N/A
2110JWIC-68HD	6' x 8' Adjustable Platform with Ice Canopy and Equipment Racks; platform, canopy and equipent racks breakdown to allow roof access through elevator; no piece is longer than 6' Includes: Jack up platform with (4) adjustable jack legs and 1" x 1/8" grating (4) 3-1/2" OD Canopy legs (2) Equipment racks (2) 1/4" x 3" x 3" Canopy support angle (2) 24" x 10' grip strut (8) Sticks of unistrut All necessary hardware	EA	N/A
2110JWIC-88HD	8' x 8' Heavy Duty Adjustable Platform with Ice Canopy and Equipment Racks Includes: Jack up platform with (6) adjustable jack legs and 1" x 1/8" grating (4) 3-1/2" OD Canopy legs (3) Additional 3-1/2" pipe for internal equipment rack (2) 1/4" x 3" x 3" Canopy support angle (2) 24" x 10' grip strut (8) Sticks of unistrut All necessary hardware	EA	N/A
2110JWIC-88-LIER	8' x 8' Adjustable Platform with Ice Canopy with Unistrut less the interior equipment rack Includes: Jack up platform with (6) adjustable jack legs and 1" x 1/8" grating (4) 3-1/2" OD Canopy legs (2) 1/4" x 3" x 3" Canopy support angle (2) 1/4" x 3" x 5" Canopy support angle (4) 24" x 10' grip strut (4) Sticks of unistrut All necessary hardware	EA	N/A
2110J-88	Equipment Platform; 8' x 8'; galvanized steel; ground mounted; (6) jack-up legs; includes holes in side channel to fit 2110JC-88-LIER canopy	EA	N/A
2110JWIC-1015	Equipment Platform; 10' x 15'; galvanized steel; ground mounted; (6) jack-up legs; covered with ice canopy; includes (1) ALT Part #2110J-1015 Equipment Platform & (1) ALT Part #2110JC-1015 Ice Canopy Kit	EA	N/A
2110J-2SK	Stair Kit; Two Step Stair Kit; fits 2110J-88, 2110J-88HD and 2110J-68HD platforms	EA	58.00
2110J-68HDEXT-2	Platform Extension Kit; 2' extension; fits 2110J-68HD platform; 2' x 8' spliced extension; breaks down to allow roof access through elevator; no member is over 6' long	EA	450.00
2110J-68HDEXT-4	Platform Extension Kit; 4' extension; fits 2110J-68HD platform; 4' x 8' spliced extension; breaks down to allow roof access through elevator; no member is over 6' long	EA	732.00
2110J-88EXT-2	Platform Extension Kit; 2' extension; fits 2110J-88 platform; 2' x 8' extension	EA	390.00
2110J-88EXT-4	Platform Extension Kit; 4' extension; fits 2110J-88 platform; 4' x 8' extension	EA	595.00
2110J-88HDEXT-2	Platform Extension Kit; 2' extension; fits 2110J-88HD platform; 2' x 8' extension	EA	408.00
2110J-88HDEXT-4	Platform Extension Kit; 4' extension; fits 2110J-88HD platform; 4' x 8' extension	EA	699.00
2110JC-68EXT-2	Ice Canopy Extension Kit; 2' extension; fits 2110JC-68 canopy; 2' x 8' spliced extension; breaks down to allow roof access through elevator; no member is over 6' long	EA	150.00
2110JC-68EXT-4	Ice Canopy Extension Kit; 4' extension; fits 2110JC-68 canopy; 4' x 8' spliced extension; breaks down to allow roof access through elevator; no member is over 6' long	EA	295.00
2110JC-88EXT-2	Ice Canopy Extension Kit; 2' extension; fits 2110JC-88 canopy; 2' x 8' extension	EA	117.00
2110JC-88EXT-4	Ice Canopy Extension Kit; 4' extension; fits 2110JC-88 canopy; 4' x 8' extension	EA	243.00
2110J-68HD-HRKIT	Handrail Kit; handrail kit for 6' x 8' platform without a canopy; fits 2110J-68HD platform; only fits when buying platform without the canopy; kit breaks down to allow roof access through elevator; no member is over 6' long	EA	375.00
2110J-88HRKIT	Handrail Kit; handrail kit for 8' x 8' platform without a canopy; fits 2110J-88, 2110J-88TM or 2110J-88HD platforms; only fits when buying platform without the canopy	EA	385.00
2110J-88EXT-2HRKIT	Handrial Kit; handrail kit for 2' x 8' extension: fits 2110J-88EXT-2, 2110J-68HDEXT-2 and 2110J-88HDEXT-2	EA	95.00
2110J-88EXT-4HRKIT	Handrial Kit; handrail kit for 4' x 8' extension: fits 2110J-88EXT-4, 2110J-68HDEXT-4 and	EA	200.00

	2110J-88HDEXT-4		
2110JWIC-68HDHRKIT	Handrail Kit; handrail kit for 6' x 8' platform with a canopy; fits 2110JWIC-68HD platform; only fits when buying platform with the canopy; kit breaks down to allow roof access through elevator; no member is over 6' long	EA	280.00
2110JWIC-88HRKIT	Handrail Kit; handrail kit for 8' x 8' platform with a canopy; fits 2110JWIC-88, 2110JWIC-88HD or 2110JWIC-88-LIER platforms; only fits when buying platform with the canopy	EA	375.00
2110J-810	Equipment Platform; 8' x 10'; galvanized steel; ground mounted; (6) jack-up legs	EA	N/A
2110J-814	Equipment Platform; 8' x 14'; galvanized steel; ground mounted; (6) jack-up legs	EA	N/A
2110J-1010	Equipment Platform; 10' x 10'; galvanized steel; ground mounted; (6) jack-up legs	EA	N/A
2110J-1012	Equipment Platform; 10' x 12'; galvanized steel; ground mounted; (6) jack-up legs	EA	N/A
2110-44-3	Equipment Platform; 4' x 4'; galvanized steel; 3-1/2" OD x 36" legs and 1/8" x 1" grating. Grating hardware also provided.	EA	333.00
2110JWIC-88-LWU	Lightweight Platform; 8' x 8'; Adjustable top deck height from 18-1/2" to 26-1/2"; Includes: full coverage canopy & equipment rack, (3) unitsrut, & hardware for attachment to uprights on canopy; Light field drilling required	EA	N/A
2110JWIC-88-LWU-EXT	Lightweight 8' x 8' Platform with 4' extension and unistrut kit	EA	N/A
2110JWIC-88-LWU-HRKIT	Handrail kit for lightweight 8x8 platform with canopy. Requires minimal field drilling.	EA	65.00
2110JWIC-1010-LWU	10' x 10' lightweight platform with adjustment from 18-1/2" to 26-1/2" top deck height. Includes full coverage canopy and equipment rack with (3) unitsrut and hardware for attachment to uprights on canopy (light field drilling required)	EA	N/A

#### Cable Rack with 1-1/2" Tubular Stringers (TC-CRA-01)

allG's Cable Rack is used to support cables in Telco shelters. The steel Cable Rack has 1/2" x 1" steel channel rungs and 3/8" x 1-1/2" steel stringers. Available in 6", 12", 18" and 24" widths with telco gray or yellow and zinc finish.

Description	Unit	Wt (lb)
6" Cable Rack; 116-1/2" x 1-1/2" tube; gray	EA	18.00
12" Cable Rack; 116-1/2" x 1-1/2" tube; Gray	EA	22.00
Cable Rack; 18"; 116-1/2" x 1-1/2" tube; Gray	EA	25.00
24" Cable Rack; 116-1/2" x 1-1/2" tube; Gray	EA	30.00
12" Cable Rack; 116-1/2" x1-1/2" tube; Yellow zinc	EA	23.07
Rubber End Cap; 1-1/2"; For tubular cable rack; Black; 5 pairs/pk	PK	0.03
	6" Cable Rack; 116-1/2" x 1-1/2" tube; gray 12" Cable Rack; 116-1/2" x 1-1/2" tube; Gray Cable Rack; 18"; 116-1/2" x 1-1/2" tube; Gray 24" Cable Rack; 116-1/2" x 1-1/2" tube; Gray 12" Cable Rack; 116-1/2" x 1-1/2" tube; Yellow zinc	6" Cable Rack; 116-1/2" x 1-1/2" tube; gray         EA           12" Cable Rack; 116-1/2" x 1-1/2" tube; Gray         EA           Cable Rack; 18"; 116-1/2" x 1-1/2" tube; Gray         EA           24" Cable Rack; 116-1/2" x 1-1/2" tube; Gray         EA           12" Cable Rack; 116-1/2" x 1-1/2" tube; Gray         EA           24" Cable Rack; 116-1/2" x 1-1/2" tube; Gray         EA           12" Cable Rack; 116-1/2" x 1-1/2" tube; Gray         EA

#### Cable Rack Splice Kit (TC-CRA-02)

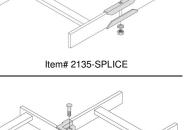
allG's Cable Rack Splice Plate connects to the allG Cable Rack sections. This kit is designed to fit 3/8" x 1-1/2" stringers. The kit includes four clamp plates and hardware and is fabricated in 11-gauge steel yellow and zinc finished.

Item #	Description	Unit	Wt (lb)
2135-SPLICE	Splice Kit; For 1-1/2" cable rack	EA	1.12

#### Cable Rack Corner Clamp Kit - "T" or 90 Degree Connection (TC-CRA-03)

allG offers a "T" Junction Corner Clamp made of 13-gauge steel, yellow and zinc finished, that connects to the allG cable rack sections. The kit is designed to fit 3/8" x 1-1/2" stringers. The kit includes (4) corner clamps and hardware.

Item #	Description	Unit	Wt (lb)
2135-T-90	Corner Clamp Kit; "T" or 90-degree connection for 1-1/2" cable rack	EA	1.12



P: 800.950.7960 | sales@allGfab.com

	9"
Wt (lb)	4-1/4
18.00	116-1/2"
22.00	
25.00	See Chart
30.00	
23.07	Item# 2135-12-G
0.03	Item# 2135-12-0
d to fit	1



## Cable Rack Hanger Bracket Kit (TC-CRA-05)

allG offers a Cable Rack Hanger Bracket Kit fabricated with 1/8" stainless steel which connects to the allG cable rack sections vertically. The kit contains (2) brackets and lockwashers with (4) hex nuts.

Item #	Description	Unit	Wt (lb)
2136-12	Hanger Bracket Kit; for 1/2" all thread for 1-1/2" cable rack; includes (2) brackets, (4) hex nuts & (2) lock washers	EA	0.50
2136-58	Hanger Bracket Kit; for 5/8" all thread for 1-1/2" cable rack; includes (2) brackets, (4) hex nuts & (2) lock washers	EA	0.70
2136-SMB	Cable Rack Side Mount Bracket; with set bolt; gray; this bracket fits all of ALT's 2135-XX-XX* cable racks.	EA	0.60

## Cable Rack Ceiling Hanger Bracket Kit (TC-CRA-06)

allG offers Ceiling Hanger Bracket Kits with a galvanized steel bracket that connects the allG cable rack sections to ceilings. The kit contains (1) hanger bracket and lockwasher with (2) hex nuts. Threaded rod is sold seperately, excluding Item #2136-CH-38-15.

Item #	Description	Unit	Wt (lb)
2136-CH-38	Ceiling Hanger Bracket Kit; for 3/8" all thread	EA	0.60
2136-CH-38-15	Ceiling Hanger Bracket Kit; For 3/8" all thread; Includes hardware & 3/8" x 15" galvanized threaded rod	EA	1.00
2136-CH-12	Ceiling Hanger Bracket Kit; For 1/2" all thread	EA	0.70
2136-CH-58	Ceiling Hanger Bracket Kit; for 5/8" all thread	EA	0.75

## Cable Rack Wall Angle Kit (TC-CRA-07)

allG's Cable Rack Wall Angle Kits are used to connect the allG cable rack sections to walls or other structures. allG offers steel wall angle kits in two different finishes (hot dip galvanized or powder coated in telco gray) and a variety of sizes. Each kit contains one angle, J-bolts, lockwashers and nuts. The hardware required to mount the angle to the wall is sold separately.

Item #	Description	Unit	Wt (lb)
2136G-ANGLE-12	Wall Angle Kit; Galvanized; Support 12" cable rack; Includes stainless steel hardware	EA	3.70
2136G-ANGLE-24	Wall Angle Kit; Galvanized; Supports 24" cable rack; Includes stainless steel hardware	EA	6.30
2136-ANGLE-612	Wall Angle Kit; Powder coated; Supports cable rack 6", 9", & 12"; Includes gold anoidized hardware	EA	2.16
2136-ANGLE-1524	Wall Angle Kit; Powder coated; Supports cable rack 15", 18", & 24"; Includes gold anoidized hardware	EA	3.08
2136G-ANGLE-HWKIT	Hardware Kit; For ALT Part #2136G-ANGLE-12 & ALT Part #2136G-ANGLE-24; Includes stainless steel j-bolts, 3/8" stainless steel hex nuts, & 3/8" stainless steel lockwashers	EA	0.70

## Cable Tray - Light Duty Aluminum - 12' Straight (TC-CTA-LT-01)

allG offers cable trays to handle a variety jobsite needs.

Item #	Description	Unit	Wt (lb)
2006ALD-4912	Light Duty Cable Tray; Aluminum; 6" wide x 12' long; with 4" usable load depth & 9" rung spacing	EA	10.70
2009ALD-4912	Cable Tray; Light duty aluminum; 9" Wide x 12' Long; 4" usable load depth; 9" rung spacing	EA	16.00
2012ALD-4912	Cable Tray; Light duty aluminum; 12" wide x 12' long; 4" usable load depth; 9" rung spacing; Includes splice plates	EA	15.16
2012ALD-6912	Cable Tray; Light duty aluminum; 12" wide x 12' long; 6" nominal load depth; 5-3/4" usable load depth; 9" rung spacing	EA	18.64
2018ALD-4912	Cable Tray; Light duty aluminum; 18" wide x 12' long; 4" usable load depth; 9" rung spacing	EA	17.54
2024ALD-4912	Cable Tray; Light duty aluminum; 24" wide x 12' long; 4" usable load depth; 9" rung spacing	EA	17.88
2018ALD-6912	Light Duty Aluminum Cable Tray; 18" wide x 12' long; with 6" nominal load depth; (5-3/4") usable load depth & 9" rung spacing	EA	13.50
2024ALD-6912	Cable Tray; Light duty aluminum; 24" wide x 12' long; 6" nominal load depth; 5-3/4" usable load depth; 9" rung spacing	EA	21.37
2036ALD-4912	Light Duty Aluminum Cable Tray; 36" wide x 12' long; with 4" usable load depth & 9" rung spacing	EA	28.00
2036ALD-6912	Cable Tray; Light duty aluminum; 36" wide x 12' long; 6" nominal load depth; 5-3/4" usable load depth; 9" rung spacing	EA	26.68



Item# 2012ALD-4912



Typical Application

Item# 2136-CH-58



Item #2136-12

## **Wireless Site Accessories**

P:800.950.7960 | sales@allGfab.com



## Cable Tray Fittings - Light Duty Aluminum Elbow - 24" Radius (TC-CTA-LT-02)

allG offers cable trays to handle a variety jobsite needs.

Item #	Description		Wt (lb)
2006ALD-4H9024	Light Duty Cable Tray Fittings; Aluminum; 90-Degree horizontal bend elbow; 6" wide; 4" load depth; 24" radius	EA	4.00
2006ALD-4VI9024	Light Duty Cable Tray Fitting; Aluminum; 90-Degree vertical inside bend elbow; 6" wide; 4" load depth; 24" radius	EA	3.00
2006ALD-4VO9024	Light Duty Cable Tray Fitting; Aluminum; 90-Degree vertical outside bend elbow; 6" wide; 4" load depth; 24" radius	EA	3.00
2012ALD-4H4524	Cable Tray Fitting; Light duty aluminum; 45-Degree horizontal bend elbow; 12" wide; 4" load depth; 24" radius	EA	3.50
2012ALD-4VI4524	Cable Tray Fitting; Light duty aluminum; 45-Degree vertical inside bend elbow; 12" wide; 5-1/4" nominal load depth; 4" usable load depth; 24" radius	EA	2.60
2012ALD-4H9024	Cable Tray Fitting; Light duty aluminum; 90-Degree horizontal bend elbow; 12" wide; 4" load depth; 24" radius	EA	6.00
2012ALD-4VI9024	Cable Tray Fitting; Light duty aluminum; 90-Degree vertical inside bend elbow; 12" wide; 4" load depth; 24" radius	EA	2.60
2012ALD-4VO9024	Cable Tray Fitting; Light duty aluminum; 90-Degree vertical outside bend elbow; 12" wide; 4" load depth; 24" radius	EA	2.60
2018ALD-4H4524	Cable Tray Fitting; Light duty aluminum; 45-Degree horizontal bend elbow; 18" wide; 4" load depth; 24" radius	EA	4.20
2018ALD-4H9024	Cable Tray Fitting; Light duty aluminum; 90-Degree horizontal bend elbow; 18" wide; 4" load depth; 24" radius	EA	7.30
2018ALD-4VI9024	Cable Tray Fitting; Light duty aluminum; 90-Degree vertical inside bend elbow; 18" wide; 4" load depth; 24" radius	EA	2.60
2018ALD-4VO9024	Cable Tray Fitting; Light duty aluminum; 90-Degree vertical outside bend elbow; 18" wide; 4" load depth; 24" radius	EA	2.60
2024ALD-4H4524	Cable Tray Fitting; Light duty aluminum; 45-degree horizontal bend elbow; 24" wide; 4" load depth; 24" radius; Uses cover ALT part #2024ALD-H4524C	EA	5.60
2024ALD-4H9024	Cable Tray Fitting; Light duty aluminum; 90-degree horizontal bend elbow; 24" wide; 4" load depth; 24" radius	EA	8.60
2024ALD-4VI9024	Cable Tray Fitting; Light duty aluminum; 90-Degree vertical inside bend elbow; 24" wide; 4" load depth; 24" radius	EA	3.60
2024ALD-4VO9024	Cable Tray Fitting; Light duty aluminum; 90-Degree vertical outside bend elbow; 24" wide; 4" load depth; 24" radius	EA	3.60
2024ALD-4HX24	Cable Tray Fitting; Light duty aluminum; Horizontal cross (X); 24" wide; 4" load depth; 24" radius	EA	23.00
2036ALD-4VI9024	Cable Tray Fitting; Light duty aluminum; 90-Degree vertical inside bend elbow; 36" wide; 4" load depth; 24" radius	EA	6.00
2036ALD-4VO9024	Cable Tray Fitting; Light duty aluminum; 90-Degree vertical outside bend elbow; 36" wide; 4" load depth; 24" radius	EA	6.00
2012ALD-6VI9024	Cable Tray Fitting; Light duty aluminum; 90-Degree vertical inside bend elbow; 12" wide; 6" nominal load depth; 5-3/4" usable load depth; 9" rung spacing; 24" radius	EA	3.47
2012ALD-6VO9024	Cable Tray Fitting; Light duty aluminum; 90-Degree vertical outside bend elbow; 12" wide; 6" nominal load depth; 5-3/4" usable load depth; 9" rung spacing; 24" radius	EA	3.28
2024ALD-6VI9024	Cable Tray Fitting; Light duty aluminum; 90-Degree vertical inside bend elbow; 24" wide; 6" nominal load depth; 5-3/4" usable load depth; 9" rung spacing; 24" radius	EA	4.49
2024ALD-6VO9024	Cable Tray Fitting; Light duty aluminum; 90-degree vertical outside bend elbow; 24" wide; 6" nominal load depth; 5-3/4" usable load depth; 9" rung spacing; 24" radius	EA	4.13
2036ALD-6VI9024	Cable Tray Fitting; Light duty aluminum; 90-Degree vertical inside bend elbow; 36" wide; 6" nominal load depth; 5-3/4" usable load depth; 9" rung spacing; 24" radius	EA	6.43
2036ALD-6VO9024	Cable Tray Fitting; Light duty aluminum; 90-Degree vertical outside bend elbow; 36" wide; 6" nominal load depth; 5-3/4" usable load depth; 9" rung spacing; 24" radius	EA	5.75

## Cable Tray Fittings - Light Duty Aluminum Tee - 4" Load Depth

(TC-CTA-LT-03)

allG offers a variety of cable trays to handle a variety jobsite needs.

Item #	Description	Unit	Wt (lb)
2006ALD-4HT24	Light Duty Cable Tray Fitting; Aluminum; Horizontal tee; 6" wide; 4" load depth; 24" radius	EA	12.00
2012ALD-4HT24	Cable Tray Fitting; Light duty aluminum; Horizontal tee; 12" wide; 4" load depth; 24" radius; Uses cover ALT part # 2012ALD-HT24C	EA	11.80
2018ALD-4HT24	Cable Tray Fitting; Light duty aluminum; Horizontal tee; 18" wide; 4" load depth; 24" radius	EA	13.50
2024ALD-4HT24	Cable Tray Fitting; Light duty aluminum; Horizontal tee; 24" wide; 4" load depth; 24" radius	EA	15.20



Item# 2024ALD-4VI9024



45-DEGREE HORIZONTAL ELBOW

## Reducer Plates & Kits (TC-CTA-ACCRED)

allG offers Cable Tray Reducer Plates and Kits made of aluminum and designed to reduce the size of a cable tray either by 6" or 12".

Item #	Description	Unit	Wt (lb)
7000-2000-ARP-6	Cable Tray Reducer Splice Plate; aluminum; for 6" reduction in tray width	EA	0.36
7000-2000-ARP-12	Cable Tray Reducer Splice Plate; aluminum; for 12" reduction in tray width	EA	0.47
2000-ARP-6	Cable Tray Reducer Splice Plate Kit; aluminum; for 6" reduction in tray width; includes (2) splice plates & hardware	EA	0.80
2000-ARP-12	Cable Tray Reducer Splice Plate Kit; aluminum; for 12" reduction in tray width; includes (2) splice plates & hardware	EA	1.10





Wireless Site Accessories

Item #2000-ARP-6

Item #7000-2000-ARP-6

## Splice Kits (TC-CTA-ACCSPL)

allG offers Splice Kits that are adjustable, allowing vertical elevation changes. They are made of construction aluminum and slightly curved for a spring-fit on straight sections or contour-fit on fittings. These kits meet NEMA VE1 standards.

Item #	Description	Unit	Wt (lb)
2000-4VASK	Vertical Adjustable Splice Kit; For 4" cable tray	EA	0.09
2000-4SPRC	Universal Splice Connector; For 4" nominal load depth; 4" usable load depth cable tray	PR	1.20

## Cable Tray Hold Down Clamps (TC-CTA-01)

allG offers Cable Tray Hold Down Clamps that are ideal for use with allG's 4" load depth aluminum cable tray. Cable Trays sold seperately.

Item #	Description	Unit	Wt (lb)
2000-HDC	Cable Tray Hold Down Clamp; Galvanized; Hardware not included	EA	0.10



Item #2000-4VASK

3

Item #2000-HDC



## **Wireless Site Accessories**

P:800.950.7960 | sales@allGfab.com

Item #	Description	Unit	Wt (lb)
2006ALDC-12	Flat Flange Straight Cable Tray Cover; Aluminum; For 6" cable tray; Fits both GSM & TJC tray; 7-3/4" W $\times$ 12' L	EA	4.00
2009ALDC-12	Flat Flange Straight Cable Tray Cover; Aluminum; For 9" cable tray; Fits both GSM and TJC tray; 10-3/4" W x 12' L	EA	5.25
2012ALDC-12	Flat Flange Straight Cable Tray Cover; Aluminum; For 12" cable tray; Fits both GSM & TJC tray; 13-3/4" W x 12' L	EA	9.20
2012ADPC-4	Flat Straight Cable Tray Cover; 1/8" aluminum diamond plate; For 12" cable tray; 13-3/4" W x 4' L	EA	7.70
2012ADPC-6	Flat Straight Cable Tray Cover; 1/8" aluminum diamond plate; For 12" cable tray; 13-3/4" W x 6' L	EA	13.20
2012ADPC-8	Flat Straight Cable Tray Cover; 1/8" aluminum diamond plate; For 12" cable tray; 13-3/4" W x 8' L	EA	15.40
2012ADPC-12	Flat Straight Cable Tray Cover; 1/8" aluminum diamond plate; For 12" cable tray; 13-3/4" W x 12' L	EA	24.40
2018ALDC-12	Flat Flange Straight Cable Tray Cover; Aluminum; For 18" cable tray; Fits both GSM & TJC tray; 19-3/4" W x 12' L	EA	12.00
2018ADPC-4	Flat Straight Cable Tray Cover; 1/8" aluminum diamond plate; For 18" cable tray; 19-3/4" W x 4' L	EA	11.50
2018ADPC-6	Flat Straight Cable Tray Cover; 1/8" aluminum diamond plate; For 18" cable tray; 19-3/4" W x 6' L	EA	19.00
2018ADPC-8	Flat Straight Cable Tray Cover; 1/8" aluminum diamond plate; For 18" cable tray; 19-3/4" W x 8' L	EA	23.00
2018ADPC-12	Flat Straight Cable Tray Cover; 1/8" aluminum diamond plate; For 18" cable tray; 19-3/4" W x 12' L	EA	39.00
2024ALDC-12	Flat Flange Straight Cable Tray Cover; Aluminum; For 24" cable tray; Fits both GSM & TJC tray; 25-3/4" W x 12' L	EA	15.40
2024ADPC-4	Flat Straight Cable Tray Cover; 1/8" aluminum diamond plate; For 24" cable tray; 25-3/4" W x 4' L	EA	15.40
2024ADPC-6	Flat Straight Cable Tray Cover; 1/8" aluminum diamond plate; For 24" cable tray; 25-3/4" W x 6' L	EA	22.95
2024ADPC-8	Flat Straight Cable Tray Cover; 1/8" aluminum diamond plate; For 24" cable tray; 25-3/4" W x 8' L	EA	30.70
2024ADPC-12	Flat Straight Cable Tray Cover; 1/8" aluminum diamond plate; For 24" cable tray; 25-3/4" W x 12'	EA	46.20

Item# 2012ALDC-12

## **Wireless Site Accessories**

#### Covers - Elbow (TC-CTA-CVR2)

allG offers Cable Tray Covers for a variety of jobsite solutions. See chart below and pick up yours today!

Item #	Description	Unit	Wt (lb)
2006AF-VI9024C	Cable Tray Cover; Light duty aluminum; Flanged; 90-degree bend vertical inside elbow; 24" radius; 6"	EA	2.00
2006AF-VO9024C	Cable Tray Cover; Light duty aluminum; Flanged; 90-degree bend vertical outside elbow; 24" radius; 6"	EA	2.00
2012AF-VI9024C	Cable Tray Cover; Light duty aluminum; Flanged; 90-degree bend vertical inside elbow; 24" radius; 12"	EA	2.60
2012ALD-VI4524C	Cable Tray Cover; Light Duty aluminum; 45-degree bend vertical inside elbow; 24" radius; 12"	EA	2.60
2012ANF-VI9024C	Cable Tray Cover; Light duty aluminum; Non-flanged; 90-degree bend vertical inside elbow; 24" radius; 12" wide x 38" long	EA	2.90
2012ANF-VO9024C	Cable Tray Cover; Light duty aluminum; Non-flanged; 90-degree bend vertical outside elbow; 24" radius; 12" wide x 44" long	EA	2.70
2012ALD-H4524C	Cable Tray Cover; Light duty aluminum; 45-degree horizontal bend; 24" radius; 12"	EA	1.70
2012ALD-H9024C	Cable Tray Cover; Light duty aluminum; 90-degree horizontal bend; 24" radius; 12"	EA	2.40
2012ADP-4H9024C	Cable Tray Cover; heavy duty; 1/8" thick aluminum diamond plate; fits 90 degree horizontal bend; 12" wide; 24" radius	EA	12.00
2012ADP-H4524C	Aluminum diamond plate 1/8" Thick Heavy Duty 45-Degree Horizontal Cover; 12"; with 24" radius	EA	6.03
2018ADP-4H9024C	Cable Tray Cover; heavy duty; 1/8" thick aluminum diamond plate; fits 90 degree horizontal bend; 18" wide; 24" radius	EA	16.50
2018ADP-HT24C	Aluminum Diamond Plate 1/8" Thick Heavy Duty Horizontal Tee Cover; 18"; with 24" radius	EA	27.80
2018ADP-VI9024C	Cable Tray Cover; Heavy Duty; 1/8" Thick Aluminum Diamond Plate; Non-Flanged; 90-Degree; 18"; for Vertical Inside Elbow with 24" Radius; 38" Long	EA	8.95
2018ANF-VI9024C	Cable Tray Cover; Light Duty; Aluminum; Non-Flanged; 90-Degree; 18"; for Vertical Inside Elbow with 24" Radius; 38" Long	EA	2.90
2018ANF-VO9024C	Cable Tray Cover; Light duty; Aluminum; non-flanged; 90-degree; 18"; for vertical outside elbow with 24" radius; 44" long	EA	3.20
2018ALD-H4524C	Aluminum Light Duty 45-Degree Horizontal Bend Cover; 18"; with 24" radius	EA	2.00
2018ALD-H9024C	Aluminum Light Duty 90-Degree Horizontal Bend Cover; 18"; with 24" radius	EA	4.00
2024ANF-VI9024C	Cable Tray Cover; Light duty aluminum; Non-flanged; 90-degree vertical inside elbow; 24" radius; 24" wide x 38" long	EA	3.70
2024ANF-VO9024C	Cable Tray Cover; Light duty aluminum; Non-flanged; 90-degree vertical outside elbow; 24" radius; 24" wide x 44" long	EA	4.50
2024ALD-H4524C	Cable Tray Cover; Light duty aluminum; 45-degree horizontal bend elbow; 24" wide; 24" radius; For ALT part #2024ALD-4H4524	EA	3.60
2024ALD-H9024C	Cable Tray Cover; Light duty aluminum; 90-degree horizontal bend elbow; 24" wide; 24" radius	EA	5.60



Item #2012ALD-HT24C

## Covers - Tees (TC-CTA-CVR)

Item #	Description	Unit	Wt (lb)
2006ALD-HT24C	Light Duty Horizontal Tee Cover; Aluminum; 6" with 24" radius	EA	4.00
2012ALD-HT24C	Cable Tray Cover; Light duty aluminum; Horizontal "T"; 24" radius; 12"; For ALT part #2012ALD-4HT24	EA	6.70
2018ALD-HT24C	Light Duty Horizontal Tee Cover; Aluminum; 18" with 24" radius	EA	7.70
2024ALD-HT24C	Cable Tray Cover; Light duty aluminum; Horizontal "T"; 24" wide; 24" radius; 2 pieces	EA	11.40
2006ALD-H9024C	Light Duty Horizontal Cover; Aluminum; 6" with 24" radius; 90-degree	EA	3.20



## **Wireless Site Accessories**

## Cable Tray - Light Duty Aluminum Non-Vented Cover (TC-CTCC-01)

allG offers a variety of cable trays to handle a variety jobsite needs.

Item #	Description	Unit	Wt (lb)
2006ALDCL-12	Cable Tray Cover; Aluminum; Flat; Louvered; Straight; 7-3/4" wide x 12' long; For 6" cable tray; Fits both GSM & TJC tray	EA	4.18
2009ALDCL-12	Cable Tray Cover; aluminum; flat; louvered; straight; 12' long; 10-3/4" wide; for 9" cable tray; fits both GSM & TJC tray	EA	6.30
2012ALDCL-12	Flat Louvered Straight Cable Tray Cover; Aluminum; 12' long; 13-3/4" wide; for 12" cable tray; Fits both GSM & TJC tray	EA	8.35
2018ALDCL-12	Cable Tray Cover; aluminum; flat; louvered; straight; 12' long; 19-3/4" wide; for 18" cable tray; fits both GSM & TJC tray	EA	12.50
2012ALDC-12	Flat Flange Straight Cable Tray Cover; Aluminum; For 12" cable tray; Fits both GSM & TJC tray; 13-3/4" W x 12' L	EA	9.20
2024ALDC-12	Flat Flange Straight Cable Tray Cover; Aluminum; For 24" cable tray; Fits both GSM & TJC tray; 25-3/4" W x 12' L	EA	15.40
2024ALDCL-12	Cable Tray Cover; aluminum; flat; louvered; straight; 12' long; 25-3/4" wide; for 24" cable tray; fits both GSM & TJC tray	EA	16.70
2012ANF-VI9024C	Cable Tray Cover; Light duty aluminum; Non-flanged; 90-degree bend vertical inside elbow; 24" radius; 12" wide x 38" long	EA	2.90
2018ANF-VI9024C	Cable Tray Cover; Light Duty; Aluminum; Non-Flanged; 90-Degree; 18"; for Vertical Inside Elbow with 24" Radius; 38" Long	EA	2.90
2024ANF-VI9024C	Cable Tray Cover; Light duty aluminum; Non-flanged; 90-degree vertical inside elbow; 24" radius; 24" wide x 38" long	EA	3.70
2012ANF-VO9024C	Cable Tray Cover; Light duty aluminum; Non-flanged; 90-degree bend vertical outside elbow; 24" radius; 12" wide x 44" long	EA	2.70
2018ANF-VO9024C	Cable Tray Cover; Light duty; Aluminum; non-flanged; 90-degree; 18"; for vertical outside elbow with 24" radius; 44" long	EA	3.20
2024ANF-VO9024C	Cable Tray Cover; Light duty aluminum; Non-flanged; 90-degree vertical outside elbow; 24" radius; 24" wide x 44" long	EA	4.50



P:800.950.7960 | sales@allGfab.com

Item# 2012ALDC-12

## Cable Tray - Diamond Plate Covers (TC-CRA-08)

allG offers Diamond Plate Cable Tray Covers made of 1/8" aluminum. These covers are straight and flat and are used to cover cable trays.

Item #	Description	Unit	Wt (lb)
2009ADPC-12	Flat Straight Cable Tray Cover; 1/8" aluminum diamond plate; For 9" cable tray; 10-3/4" W x 12' L	EA	18.72
2012ADPC-4	Flat Straight Cable Tray Cover; 1/8" aluminum diamond plate; For 12" cable tray; 13-3/4" W x 4' L	EA	7.70
2012ADPC-6	Flat Straight Cable Tray Cover; 1/8" aluminum diamond plate; For 12" cable tray; 13-3/4" W x 6' L	EA	13.20
2012ADPC-8	Flat Straight Cable Tray Cover; 1/8" aluminum diamond plate; For 12" cable tray; 13-3/4" W x 8' L	EA	15.40
2012ADPC-12	Flat Straight Cable Tray Cover; 1/8" aluminum diamond plate; For 12" cable tray; 13-3/4" W x 12' L	EA	24.40
2012ADPC-SP	Flat Straight Splice Plate Cable Tray Cover; 1/8" aluminum diamond plate; For 12" cable tray; 13-3/4" W x 13-3/4" L	EA	2.52
2018ADPC-4	Flat Straight Cable Tray Cover; 1/8" aluminum diamond plate; For 18" cable tray; 19-3/4" W x 4' L	EA	11.50
2018ADPC-6	Flat Straight Cable Tray Cover; 1/8" aluminum diamond plate; For 18" cable tray; 19-3/4" W x 6' L	EA	19.00
2018ADPC-8	Flat Straight Cable Tray Cover; 1/8" aluminum diamond plate; For 18" cable tray; 19-3/4" W x 8' L	EA	23.00
2018ADPC-12	Flat Straight Cable Tray Cover; 1/8" aluminum diamond plate; For 18" cable tray; 19-3/4" W x 12' L	EA	39.00
2018ADPC-SP	Flat Straight Splice Plate Cable Tray Cover; 1/8" aluminum diamond plate; For 18" cable tray; 19-3/4" W x 13-3/4" L	EA	3.62
2024ADPC-4	Flat Straight Cable Tray Cover; 1/8" aluminum diamond plate; For 24" cable tray; 25-3/4" W x 4' L	EA	15.40
2024ADPC-6	Flat Straight Cable Tray Cover; 1/8" aluminum diamond plate; For 24" cable tray; 25-3/4" W x 6' L	EA	22.95
2024ADPC-8	Flat Straight Cable Tray Cover; 1/8" aluminum diamond plate; For 24" cable tray; 25-3/4" W x 8' L	EA	30.70
2024ADPC-12	Flat Straight Cable Tray Cover; 1/8" aluminum diamond plate; For 24" cable tray; 25-3/4" W x 12' L	EA	46.20
2024ADPC-SP	Flat Straight Splice Plate Cable Tray Cover; 1/8" aluminum diamond plate; For 24" cable tray; 25-3/4" W x 13-34" L	EA	4.72



Item #2012ADPC-4

Wireless Site Accessories

## Cable Tray Roof Top Ramp (TC-CTCC-06)

allG offers a variety of cable trays to handle a variety jobsite needs.

Item #	Description	Unit	Wt (lb)
2000-RAMP-96	Cable Tray Roof Top Ramp; 96"; hot dippped galvanized finish	EA	257.00



Item# 2000-RAMP-96

Typical Application

Galvanized Steel Angle

#### Galvanized Angle (TC-ACC-01)

allG offers a variety of galvanized angle to handle a variety of jobsite needs.

Item #	Description	Unit	Wt (lb)
2124-18112	Steel Angle; Galvanized; Grade A36; 1/8" x 1-1/2" x 1-1/2" x 20'	EA	26.00
2124-1822	Steel Angle; Galvanized; Grade A36; 1/8" x 2" x 2" x 20'	EA	35.00
2124-3822	Steel Angle; Galvanized; Grade A36; 3/8" x 2" x 2" x 20'	EA	97.76
2124-31622	Steel Angle; Galvanized; Grade A36; 3/16" x 2" x 2" x 20'	EA	51.00
2124-316212	Steel Angle; Galvanized; Grade A36; 3/16" x 2-1/2" x 2-1/2" x 20'	EA	64.00
2124-31633	Steel Angle; Galvanized; Grade A36; 3/16" x 3" x 3" x 20'	EA	77.00
2124-1422-10	Steel Angle; Galvanized; Grade A36; 1/4" x 2" x 2" x 10'	EA	34.00
2124-1422	Steel Angle; Galvanized; Grade A36; 1/4" x 2" x 2" x 20'	EA	68.00
2124-1433-10	Steel Angle; Galvanized; Grade A36; 1/4" x 3" x 3" x 10'; Sold in multiples of 2	EA	52.00
2124-1433	Steel Angle; Galvanized; Grade A36; 1/4" x 3" x 3" x 20'	EA	103.00
2124-14312	Steel Angle; Galvanized; Grade A36; 1/4" x 3-1/2" x 3-1/2" x 20'	EA	6.25
2124-1444-10	Steel Angle; Galvanized; Grade A36; 1/4" x 4" x 4" x 10'	EA	70.00
2124-1444	Steel Angle; Galvanized; Grade A36; 1/4" x 4" x 4" x 20'	EA	140.00

## Galvanized Steel Post Cap (TC-ACC-02)

allG offers high quality Post Caps featuring a press-on design. Made of galvanized steel metal alloy, they are economical, functional, & stylish. These post caps are a great finish to any project. Available in round or square to fit your needs!

Item #	Description	Unit	Wt (lb)
5202-1.5	Post Cap; Galvanized steel; Fits 1-1/2" Schedule 40 steel pipe (1.9" OD)	EA	0.16
5202-2	Post Cap; Galvanized steel; Fits 2" Schedule 40 steel pipe (2-3/8" OD)	EA	0.25
5202-2.5	Post Cap; Galvanized steel; Fits 2-1/2" Schedule 40 steel pipe (2-7/8" OD)	EA	0.30
5202-3	Post Cap; Galvanized steel; Fits 3" Schedule 40 steel pipe (3-1/2" OD)	EA	0.80
5202-3.5	Post Cap; Galvanized steel; Fits 3-1/2" Schedule 40 steel pipe (4" OD)	EA	0.54
5202-4S	Post Cap; Galvanized steel; For 4" x 4" square steel pipe	EA	0.30
5202-4	Post Cap; Galvanized steel; Fits 4" Schedule 40 steel pipe (4-1/2" OD)	EA	1.34
5202-BALL-2.5	Cast Iron Post Ball; Fits 2-1/2" x 2-1/2" square pipe	EA	2.54



Item #5202-1.5

## Grating Fastener (TC-ACC-04)

allG offers Grating Fasteners that include grating clip, bolt, & flange C-clamp.

Item #	Description	Unit	Wt (lb)
2199	Grating Fastener; Fits 1" grating & 1/4" thru 3/4" flange; Includes grating clip, bolt, & flange C-clamp	EA	0.20
2199-1	Grating Fastener; Fits 1-1/2" grating & 1/4" thru 3/4" flange; Includes grating clip, bolt, & flange C-clamp	EA	0.20

#### Hose Clamps - Stainless Steel (TC-ACC-05)

allG offers Hose Clamps made of stainless steel and are the most commonly used hose clamps. They have a wide stainless steel bandwith slotted hex head screw, however, they are not recommended for use with silicone (soft) hose or tube. The banding detaches from the housing so the clamps can be installed and removed without disconnecting the hose or tube.

Item #	Description	Unit	Wt (lb)
2193-12-114	Hose Clamp; #12; Stainless steel; Fits 1/2" thru 1-1/4" hose	EA	0.05
2193-1316-134	Hose Clamp; #20; Stainless steel; Fits 13/16" thru 1-3/4" hose	EA	0.10
2193-1916-212	Hose Clamp; #32; Stainless steel; Fits 1-9/16" thru 2 1/2" hose	EA	0.10
2193-21316-334	Hose Clamp; #52; Stainless steel; Fits 2-13/16" thru 3-3/4" hose	EA	0.10
2193-3916-412	Hose Clamp; #64; Stainless steel; Fits 2-1/2" thru 4-1/2" hose	EA	0.10
2193-178-5	Hose Clamp; #72; Stainless steel; Fits 1-7/8" thru 5" hose	EA	0.05
2193-412-712	Hose Clamp; #104; Stainless steel; Fits 4-1/2" thru 7-1/2" hose	EA	0.12



Item #2199



Item #2193-1316-134

## Wireless Site Accessories

## Banding & Accessories (TC-ACC-06a)

allG offers Banding and Accessories featuring non-magnetic, stainless steel. The medium-duty banding offers resistance to mild corrosive agents and can be used for mounting and cable bundling. The straps can be double wrapped for extra strength.

Item #	Description	Unit	Wt (lb)
2193-BI-12	Band Strap; Stainless steel; 1/2" x 100' roll; 0.025 thick	EA	4.42
2193-BI-VC	Banding Clips; Stainless steel; 1/2"; 100/box	BOX	0.01
2193-BI-EL	Ear-Lokt Style Clips; Stainless steel; For 1/2" banding; 100/box	BOX	0.02
2193-BI-SEAL	Scru-Seals & Racks; For 1/2" banding; 10/box	BOX	0.07
2193-BI-TOOL	Banding Tool; Standard; For use on band widths of 3/16" thru 3/4"; Tensions over 2,400 lbs of force; Cuts off the tail of the clamp being formed; Used to apply stainless steel band & galvanized carbon steel band; Includes a spin handle retaining ring to keep parts intact	EA	4.33



P: 800.950.7960 | sales@allGfab.com

Item# 2193-BI-12 (Sold on Roll)

Item# 2193-BI-TOOL

## Ground Stabilizer Fabric (TC-ACC-10)

allG offers Ground Stabilizer Fabric that is an industry standard geotextile that performs the functions of separation and stabalization in marginal soil conditions. It features a grab tensile strength of 200 lbs.

Item #	Description	Unit	Wt (lb)
9090	Ground Stabilizer Fabric; 12.5' x 432'; 600 square yards	EA	200.00
9090-RX1200	TerraGrid RX1200 Ground Fabric; 13' x 164' roll	EA	N/A



Item# 9090

## Fiber Hanging Grommets (TC-ACC-11)

allG offers Fiber Hanging Grommets that are easily installed, with low maintenance, lasting durability, and cost effectiveness.

Item #	Description	Unit	Wt (lb)
2195-G-3812	Hanger Adapter Grommet; For use with 3/8" cable in 1/2" hanger; Packaged 10/box	EA	0.24
2195-G-78114	Hanger Adapter Grommet; For use with 7/8" cable to 1-1/4" cushion insert; Packaged 10/box	EA	0.10
2195-G-7-10-114	Hanger Adapter Grommet; Accepts (2) 7 mm & (2) 10 mm cables; Used with 1-1/4" universal snap-hanger & 1-1/4" double clamp; Packaged 10/box	EA	N/A
2195-G-27114	Hanger Adapter Grommet; for use with 27mm (1.0625") cable in 1-1/4" hanger; packaged 10/box	EA	0.10
2195-G-414-438-158	Hanger Adapter Grommet; For use with 4 - 0.24 (6MM), 4 - 0.39 (10mm) cable in 1-5/8" hanger; Packaged 10/box	EA	0.16
2195-G-138158	Hanger Adapter Grommet; for use with 1-3/8" cable in 1-5/8" hanger; packaged 10/box	EA	0.25
2195-G-SSHA-38	Andrew Hanger Adapter Grommet; For use with 3/8" cable in 1/2" hanger; 10/box	EA	0.24
2195-GU-78	Universal Hanger Adapter Grommet; For use with 4mm (0.1562") up to 14mm (0.5625") cable in 7/8" hanger; Packaged 10/pack	EA	0.05
2195-GU-158	Universal Hanger Adapter Grommet; For use with 14mm (0.5625") up to 36mm (1.4062") cable in 1-5/8" hanger; Packaged 10/pack	EA	0.13
2195-G-UN158	Universal Hanger Adapter Grommet; For use with 0.24 (6MM), 0.32 (8MM), 0.39 (10mm), 0.47 (12MM), 0.55 (14MM), & 1" (25MM) cable in 1-5/8" hanger; 10/box	EA	0.14



Item #2195-G-3812

## **Wireless Site Accessories**

#### Add On Accessories (TC-ACC-BP)

allG's Add On Accessories has an array of products needed to finish out your jobsite! The Base Plate series can fit 2-3/8" OD, 2-7/8" OD, 3-1/2" OD, or 4" OD existing pipe legs. The Add On Base Plate is available alone or in a kit, which includes the hardware for easy & fast installation. allG also offers the securing kits for the Add On Base Plate to be anchored to concrete. allG also offers lce Bridge Legs with the Base Plate already attached for your convenience; however, anchor kits are sold seperately. See chart below for your solutions! Finally, the Lock Box offered is designed specifically for the Raycap Hybrid Fiber OVP boxes used on Verizon Wireless sites. With your provided lock (allG #5363, sold seperately), you can rest assured that your expensive site equipment is safe & sound.

Item #	Description	Unit	Wt (lb)
7000-2164FT-38	Light Duty Add on Ice Bridge Foot; Fits 2-3/8" OD thru 4" OD pipe; U-bolt kits & anchor kits sold seperately	EA	15.49
2164FT-238	Add On Base Plate Kit; for 2-3/8" OD pipe; adds a foot to existing 2-3/8" OD pipe; includes 1/2" U-bolts, hardware, & 1/2" wedge anchor kit	EA	19.00
2164FT-278	Add On Base Plate Kit; for 2-7/8" OD pipe; adds a foot to existing 2-7/8" OD pipe; includes 1/2" U-bolts, hardware, & 1/2" wedge anchor kit	EA	19.10
2164FT-312	Add On Base Plate Kit; 3-1/2" OD pipe; adds a foot to existing 3-1/2" OD pipe; includes 1/2" U-bolts, hardware, & 1/2" wedge anchor kit	EA	19.20
2164FT-4	Add On Base Plate Kit; for 4" OD pipe; adds a foot to existing 4" OD pipe; includes 1/2" U-bolts, hardware, & 1/2" wedge anchor kit	EA	19.30
4822-12512-KIT	Wedge Anchor Kit; Grade 304 stainless steel; Includes (4) 1/2" x 5-1/2", nuts, & washers	KIT	1.35
4830-KIT	Drop-in Anchor Kit; 1/2"; kit of (4) includes: 1/2" drop-in anchors, 1/2" x 1-1/2" stainless bolts, & 1/2" stainless lock washers	EA	1.00
7000-2164-7-10	Pipe Leg; Galvanized; 3-1/2" OD x 10' with 1/2" x 10" x 10" base plate	EA	74.60
7000-2164-7-14	Pipe Leg; 3-1/2" OD x 14'; With 1/2" x 10" x 10" base plate; Galvanized	EA	99.00
7000-2164-5-10	4"OD x 10'-6" galvanized pipe leg with 1/2" x 12" x 12" base plate	EA	120.00
7000-2164-8-21	4-1/2" OD x 21' galvanized pipe leg with base plate	EA	250.00
5950-212512-LB	Lock Box Designed to Secure a Ray Cap Box; 21" W x 25" H x 12-11/16" D; Double hinged Security Cover; Fits 2-3/8" O.D. thru 3-1/2" O.D. Pipe; U-Bolt Kits Sold Separately.	EA	40.00
2132-GSC-120	Galvanized Security Column; 4" x 4" x 3/16" thick x 120" (10') tall; No column cap; 5202-4S top cap sold seperately	EA	112.00
2118BMFT-7	Beacon Mount; 2-3/8"OD x 84" (7') tall galvanized beacon mount with a 15" x 35" tapered base plate and (4) support gussets; base plate inclues (5) 5/8" mounting holes, no mounting hardware is included	EA	56.00
2164-BP-KIT	Backing plate for attaching pipe with feet to platform grating. To be used with any leg utilizing the 7000-2164-7-10.1 plate. Includes all necessary hardware	EA	16.00



Item #7000-2164FT

Item #7000-2164-5

For updated information, visit allGfab.com



## Lightning Protection

## Secondary Bonding Conductors - Stranded (LP-COND-BND-04)

allG offers Secondary Bonding Conductors which are stranded to increase surface area to ensure the electrical charge from lightning can travel safely to the interconnection of lightning protection components. These braided conductors are UL Listed and increase the surface area without adding weight to the wire, making them easy to install and keeps costs to a minimum.

Iter	m #	Description	Unit	Wt (lb)
14-	100	Secondary Bonding Conductor; Copper; 14-strand; 17 ga; UL Listed; Sold on 100' coils	FT	0.09
A14	4-100	Secondary Bonding Conductor; Aluminum; 11-strand; 14 Ga; UL Listed; Sold on 100' coils	FT	0.05

## Secondary Bonding Conductors - Solid (LP-COND-BND-05)

allG offers Secondary Bonding Conductors which are solid to ensure the electrical charge from lightning can travel safely to the interconnection of lightning protection components. These solid conductors are UL Listed and can withstand the electrical charge without deteriorating, making them perfect for your lightning protection systems.

Item #	Description	Unit	Wt (lb)
60-105	Secondary Bonding Conductor; Solid copper; #6 AWG; UL Listed; Sold on 105' coils	FT	0.08
A40-100	Secondary Bonding Conductor; Solid aluminum; #4 AWG; UL Listed; Sold on 100' coils	FT	0.04

## Class I Conductors (LP-COND-C1-01)

allG offers Class I Conductors which are stranded to increase the surface area to ensure the electrical charge from lightning can travel safely and directly to the ground. These braided conductors are UL Listed and can withstand the electrical charge without deteriorating, making them perfect for your lightning protection systems. The stranding allows an increase in surface area without adding weight to the wire, making them easy to install and keeps costs to a minimum.

Item #	Description	Unit	Wt (lb)
129-500	Class I Lightning Protection Conductor; Copper; 29-strand; 17 gauge; Braided; 59,450 circular mils, 3/8" diameter; 192lbs/1000'; UL Listed; Sold on 500' spools	FT	0.20
129	Class I Lightning Protection Conductor; Copper; 29-strand; 17 gauge; Braided; 59,450 circular mils, 3/8" diameter; 192lbs/1000'; UL Listed; Spooled to special lengths	FT	0.20
132-500	Class I Lightning Protection Conductor; Copper; 32-strand; 17 gauge; Braided; 65,667 circular mils, 7/16" diameter; 217lbs/1000'; UL Listed; Sold on 500' spools	FT	0.22
132	Class I Lightning Protection Conductor; Copper; 32-strand 17 gauge; Braided; 65,667 circular mils, 7/16" diameter; 217lbs/1000'; UL Listed; Spooled to special lengths	FT	0.22
168-400	Class I Lightning Protection Conductor; Copper; 28-strand; 16 gauge; Rope lay; 72,258 circular mils; 5/16" diameter; 230lbs/1000'; UL Listed; Sold on 400' spools	FT	0.24
A119-500	Class I Lightning Protection Conductor; Aluminum; 19-strand; 13 gauge; 105,600 circular mils; 0.373 diameter; 99 lbs/1000'; UL Listed; Sold on 500' spools	FT	0.10
A124-500	Class I Lightning Protection Conductor; Aluminum; 24-strand; 14 gauge; 98,640 circular mils; 0.50 diameter; 102 lbs/1000'; UL Listed; Sold on 500' spools	FT	0.10
A128-500	Class I Lightning Protection Conductor; Aluminum; 28-strand; 14 gauge; 115,047 circular mils; 9/16" diameter; 115 lbs/1000'; UL Listed; Sold on 500' spools	FT	0.12



P: 800.950.7960 | sales@allGfab.com



## **Lightning Protection**

## Class I Conductors - Tinned (LP-COND-C1-03)

allG offers Class I Conductors which are stranded to increase the surface area to ensure the electrical charge from lightning can travel safely and directly to the ground. These braided conductors are UL Listed and can withstand the electrical charge without deteriorating, making them perfect for your lightning protection systems. The stranding allows an increase in surface area without adding weight to the wire, making them easy to install and keeps costs to a minimum.

Item #	Description	Unit	Wt (lb)
129T-500	Class I Lightning Protection Conductor; Tinned copper; 29-strand; 17 gauge; Braided; 59,450 circular mils, 3/8" diameter; 192lbs/1000'; ALT labeled; UL Listed; Sold on 500' spools	FT	0.20
129T	Class I Lightning Protection Conductor; Tinned copper; 29-strand; 17 gauge; Braided; 59,450 circular mils, 3/8" diamter; 192lbs/1000'; UL Listed; Spooled to special lengths	FT	0.20
132T-500	Class I Lightning Protection Conductor; Tinned copper; 32-strand; 17 gauge; Braided; 65,667 circular mils, 7/16" diameter; 217 lbs/1000'; UL Listed; Sold on 500' spools	FT	0.22
168T-400	Class I Lightning Protection Conductor; Tinned copper; 28-strand; 16 gauge; Rope lay; 72,258 circular mils; 5/16" diameter; 230lbs/1000'; UL Listed; Sold on 400' spools	FT	0.24
168T	Class I Lightning Protection Conductor; Tinned copper; 28-strand; 16 gauge; Rope lay; 72,258 circular mils, 5/16" diameter; 230lbs/1000'; UL Listed; Spooled to special lengths	FT	0.23

## Class II Conductors (LP-COND-C2-01)

allG offers Class II Conductors which are stranded to increase the surface area to ensure the electrical charge from lightning can travel safely and directly to the ground. These braided/concentric conductors are UL Listed and can withstand the electrical charge without deteriorating, making them perfect for your lightning protection systems. The stranding allows an increase in surface area without adding weight to the wire, making them easy to install and keeps costs to a minimum.

Item #	Description	Unit	Wt (lb)
228-250	Class II Lightning Protection Conductor; Copper; 28-strand; 14 gauge; Rope lay; 121,968 Circular Mils; 0.50 diameter; 385 lbs/1000'; UL Listed; Sold on 250' spools	FT	0.39
228-200	Class II Lightning Protection Conductor; Copper; 28-strand; 14 gauge; Rope lay; 121,968 Circular Mils; 0.50 diameter; 385 lbs/1000'; UL Listed; Sold on 200' spools	FT	0.39
268-250	Class II Lightning Protection Conductor; Copper; 28-strand; 0.069; Rope lay; 133,308 Circular Mils; 0.50 diameter; 420 lbs/1000'; UL Listed; Sold on 250' spools	FT	0.42
219-40-250	Class II Lightning Protection Conductor; Copper; 19-strand; 0.1055 (10ga); Concentric-stranded; 211,475 circular mils; 0.528 diameter; 653.3 lbs/1000'; UL Listed; Sold on 250' spools	FT	0.66
288-250	Class II Lightning Protection Conductor; Copper; 28-strand; 0.0865; Rope lay; 211,500 circular mils; 0.625 diameter; 660 lbs/1000'; UL Listed; Sold on 250' spools	FT	0.66
A219-400	Class II Lightning Protection Conductor; Aluminum; 19-strand; 0.1055 (10ga); 211,475 circular mils; 0.562 diameter; 199 lbs/1000'; UL Listed; Sold on 400' spools	FT	0.20
A237-400	Class II Lightning Protection Conductor; Aluminum; 37-strand; 0.0756 (13ga); 211,475 circular mils; 0.562 diameter; 200 lbs/1000'; UL Listed; Sold on 400' spools	FT	0.20
A288-500	Class II Lightning Protection Conductor; Aluminum; 28-strand; 0.0865; 211,500 circular mils; 0.625 diameter; 202 lbs/1000'; UL Listed; Sold on 500' spools	FT	0.20

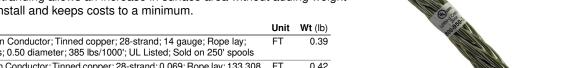
#### Class II Conductors - Tinned (LP-COND-C2-03)

allG offers Class II Conductors which are stranded to increase the surface area to ensure the electrical charge from lightning can travel safely and directly to the ground. These rope lay conductors are UL Listed and can withstand the electrical charge without deteriorating, making them perfect for your lightning protection systems. The stranding allows an increase in surface area without adding weight to the wire, making them easy to install and keeps costs to a minimum.

Item #	Description	Unit	Wt (lb)
228T-250	Class II Lightning Protection Conductor; Tinned copper; 28-strand; 14 gauge; Rope lay; 0.066; 121,968 circular mils; 0.50 diameter; 385 lbs/1000'; UL Listed; Sold on 250' spools	FT	0.39
268T-250	Class II Lightning Protection Conductor; Tinned copper; 28-strand; 0.069; Rope lay; 133,308 circular mils; 0.50 diameter; 420 lbs/1000'; UL Listed; Sold on 250' spools	FT	0.42
288T-250	Class II Lightning Protection Conductor; Tinned copper; 28-strand; 0.0865; Rope lay; 211,500 Circular Mils; 0.625 diameter; 660 lbs/1000'; UL Listed; Sold on 250' spools	FT	0.66
219T-20-500	Class II Lightning Protection Conductor; Tinned copper; 19-strand; 0.084; Concentric-standed; 131,500 Circular Mils; 0.418 diameter; 410.9 lbs/1000'; UL Listed; Sold on 500' spool	FT	0.41









## **Lightning Protection**

## Air Terminals - Solid Copper Blunt Tip (LP-AT-01-02)

allG offers Air Terminals made of solid copper, have a blunt tip, and are UL labeled. Various lengths are available in 3/8", 1/2", 5/8" and 3/4" diameters.

Item #	Description	Unit	Wt (lb
310B	Air Terminal; Solid copper; Blunt tip; UL Listed; 3/8" x 10"	EA	0.36
312B	Air Terminal; Solid copper; Blunt tip; UL Listed; 3/8" x 12"	EA	0.42
318B	Air Terminal; Solid copper; Blunt tip; UL Listed; 3/8" x 18"	EA	0.63
324B	Air Terminal; Solid copper; Blunt tip; UL Listed; 3/8" x 24"	EA	0.85
336B	Air Terminal; Solid copper; Blunt tip; UL Listed; 3/8" x 36"	EA	1.27
348B	Air Terminal; Solid copper; Blunt tip; UL Listed; 3/8" x 48"	EA	1.70
360B	Air Terminal; Solid copper; Blunt tip; UL Listed; 3/8" x 60"	EA	2.13
372B	Air Terminal; Solid copper; Blunt tip; UL Listed; 3/8" x 72"	EA	2.55
384B	Air Terminal; Solid copper; Blunt tip; UL Listed; 3/8" x 84"	EA	2.98
396B	Air Terminal; Solid copper; Blunt tip; UL Listed 3/8" x 96"	EA	3.4
410B	Air Terminal; Solid copper; Blunt tip; UL Listed; 1/2" x 10"	EA	0.63
412B	Air Terminal; Solid copper; Blunt tip; UL Listed; 1/2" x 12"	EA	0.76
418B	Air Terminal; Solid copper; Blunt tip; UL Listed; 1/2" x 18"	EA	1.13
424B	Air Terminal; Solid copper; Blunt tip; UL Listed; 1/2" x 24"	EA	1.5
436B	Air Terminal; Solid copper; Blunt tip; UL Listed; 1/2" x 36"	EA	2.2
448B	Air Terminal; Solid copper; Blunt tip; UL Listed; 1/2" x 48"	EA	3.0
460B	Air Terminal; Solid copper; Blunt tip; UL Listed; 1/2" x 60"	EA	3.7
472B	Air Terminal; Solid copper; Blunt tip; UL Listed; 1/2" x 72"	EA	4.5
484B	Air Terminal; Solid copper; Blunt tip; UL Listed; 1/2" x 84"	EA	5.3
496B	Air Terminal; Solid copper; 1/2" x 96"; Blunt tip; UL Listed	EA	6.0
510B	Air Terminal; Solid copper; Blunt tip; UL Listed; 5/8" x 10"	EA	0.9
512B	Air Terminal; Solid copper; Blunt tip; UL Listed; 5/8" x 12"	EA	1.1
518B	Air Terminal; Solid copper; Blunt tip; UL Listed; 5/8" x 18"	EA	1.7
524B	Air Terminal; Solid copper; Blunt tip; UL Listed; 5/8" x 24"	EA	2.3
536B	Air Terminal; Solid copper; Blunt tip; UL Listed; 5/8" x 36"	EA	3.5
548B	Air Terminal; Solid copper; Blunt tip; UL Listed; 5/8" x 48"	EA	4.7
560B	Air Terminal; Solid copper; Blunt tip; UL Listed; 5/8" x 60"	EA	5.94
572B	Air Terminal; Solid copper; Blunt tip; UL Listed; 5/8" x 72"	EA	7.1
584B	Air Terminal; Solid copper; Blunt tip; UL Listed; 5/8" x 84"	EA	8.3
596B	Air Terminal; Solid copper; Blunt tip; UL Listed; 5/8" x 96"	EA	9.5
5120B	Air Terminal; Solid copper; Blunt tip; UL Listed; 5/8" x 120" (10')	EA	11.8
624B	Air Terminal; Solid copper; Blunt tip; UL Listed; 3/4" x 24"	EA	3.4
636B	Air Terminal; Solid copper; Blunt tip; UL Listed; 3/4" x 36"	EA	5.1
648B	Air Terminal; Solid copper; Blunt tip; UL Listed; 3/4" x 48"	EA	6.82
660B	Air Terminal; Solid copper; Blunt tip; UL Listed; 3/4" x 60"	EA	8.5
672B	Air Terminal; Solid copper; Blunt tip; UL Listed; 3/4" x 72"	EA	10.2
684B	Air Terminal; Solid copper; Blunt tip; UL Listed; 3/4" x 84"	EA	11.93
696B	Air Terminal; Solid copper; Blunt tip; UL Listed; 3/4" x 96"	EA	13.80

## Air Terminals - Solid Full Nickel Blunt Tip (LP-AT-01-02FN)

allG offers Air Terminals made of solid copper with nickel plating and a blunt tip. These air terminals are UL labeled, come in various lengths, and are available in 3/8", 1/2", and 5/8" diameters.

Item #	Description	Unit	Wt (lb)
310BFN	Air Terminal; Solid copper; Full nickel plated; 3/8" x 10"; Blunt tip; UL Listed	EA	0.38
312BFN	Air Terminal; Solid copper; Full nickel plated; 3/8" x 12"; Blunt tip; UL Listed	EA	0.42
318BFN	Air Terminal; Solid copper; Full nickel plated; 3/8" x 18"; Blunt tip; UL Listed	EA	0.65
324BFN	Air Terminal; Solid copper; Full nickel plated; 3/8" x 24"; Blunt tip; UL Listed	EA	0.88
418BFN	Air Terminal; Solid copper; Full nickel plated; 1/2" x 18"; Blunt tip; UL Listed	EA	1.15
424BFN	Air Terminal; Solid copper; Full nickel plated; 1/2" x 24"; Blunt tip; UL Listed	EA	1.51
548BT	Air Terminal; Solid copper; tin plated; 5/8" x 48"; Blunt tip; UL Listed	EA	4.80

Item #312BFN

## **Lightning Protection**

## Air Terminals - Solid Tinned Copper Blunt Tip (LP-AT-01-027)

allG offers Air Terminals made of tinned solid copper with blunt tips. These air terminals are UL labeled, available in various lengths, and come in 3/8" and 1/2" diameters (see table below).

Item #	Description	Unit	Wt (lb)
310BT	Air Terminal; Tinned solid copper; Blunt tip; UL Listed; 3/8" x 10"	EA	0.37
312BT	Air Terminal; Tinned solid copper; Blunt tip; UL Listed; 3/8" x 12"	EA	0.44
318BT	Air Terminal; Tinned solid copper; Blunt tip; UL Listed; 3/8" x 18"	EA	0.65
324BT	Air Terminal; Tinned solid copper; Blunt tip; UL Listed; 3/8" x 24"	EA	0.88
336BT	Air Terminal; Tinned solid copper; Blunt tip; UL Listed; 3/8" x 36"	EA	1.30
348BT	Air Terminal; Tinned solid copper; Blunt tip; UL Listed; 3/8" x 48"	EA	1.75
410BT	Air Terminal; Tinned solid copper; Blunt tip; UL Listed; 1/2" x 10"	EA	0.64
412BT	Air Terminal; Tinned solid copper; Blunt tip; UL Listed; 1/2" x 12"	EA	0.78
418BT	Air Terminal; Tinned solid copper; Blunt tip; UL Listed; 1/2" x 18"	EA	1.16
424BT	Air Terminal; Tinned solid copper; Blunt tip; UL Listed; 1/2" x 24"	EA	1.55
436BT	Air Terminal; Tinned solid copper; Blunt tip; UL Listed; 1/2" x 36"	EA	2.33
448BT	Air Terminal; Tinned solid copper; Blunt tip; UL Listed; 1/2" x 48"	EA	3.08

Item #310BT

## Air Terminals - Solid Copper Taper Tip (LP-AT-01-01)

allG offers Air Terminals made of solid copper with a tapered tip. These air terminals are UL Labeled, come in various lengths, and available in 3/8", 1/2", 5/8" and 3/4" diameters.

Item #	Description	Unit	Wt (lb)
310	Air Terminal; Solid copper; 3/8" x 10"; Taper tip; UL Listed	EA	0.36
312	Air Terminal; Solid copper; 3/8" x 12"; Taper tip; UL Listed	EA	0.43
318	Air Terminal; Solid copper; 3/8" x 18"; Taper tip; UL Listed	EA	0.68
324	Air Terminal; Solid copper; 3/8" x 24"; Taper tip; UL Listed	EA	0.86
336	Air Terminal; Solid copper; 3/8" x 36"; Taper tip; UL Listed	EA	1.30
348	Air Terminal; Solid copper; 3/8" x 48"; Taper tip; UL Listed	EA	1.70
360	Air Terminal; Solid copper; 3/8" x 60"; Taper tip; UL Listed	EA	2.16
372	Air Terminal; Solid copper; 3/8" x 72"; Taper tip; UL Listed	EA	2.59
410	Air Terminal; Solid copper; 1/2" x 10"; Taper tip; UL Listed	EA	0.63
412	Air Terminal; Solid copper; 1/2" x 12"; Taper tip; UL Listed	EA	0.76
418	Air Terminal; Solid copper; 1/2" x 18"; Taper tip; UL Listed	EA	1.13
424	Air Terminal; Solid copper; 1/2" x 24"; Taper tip; UL Listed	EA	1.40
436	Air Terminal; Solid copper; 1/2" x 36"; Taper tip; UL Listed	EA	2.27
448	Air Terminal; Solid copper; 1/2" x 48"; Taper tip; UL Listed	EA	3.02
460	Air Terminal; Solid copper; 1/2" x 60"; Taper tip; UL Listed	EA	3.78
472	Air Terminal; Solid copper; 1/2" x 72"; Taper tip; UL Listed	EA	4.54
512	Air Terminal; Solid copper; 5/8" x 12"; Taper tip; UL Listed	EA	1.19
518	Air Terminal; Solid copper; 5/8" x 18"; Taper tip; UL Listed	EA	1.78
524	Air Terminal; Solid copper; 5/8" x 24"; Taper tip; UL Listed	EA	2.38
536	Air Terminal; Solid copper; 5/8" x 36"; Taper tip; UL Listed	EA	3.56
548	Air Terminal; Solid copper; 5/8" x 48"; Taper tip; UL Listed	EA	4.75
560	Air Terminal; Solid copper; 5/8" x 60"; Taper tip; UL Listed	EA	5.94
572	Air Terminal; Solid copper; 5/8" x 72"; Taper tip; UL Listed	EA	7.13
596	Air Terminal; Solid copper; 5/8" x 96"; Taper tip; UL Listed	EA	9.51
5120	Air Terminal; Solid copper; 5/8" x 120"(10'); Taper tip; UL Listed	EA	11.80
624	Air Terminal; Solid copper; 3/4" x 24"; Taper tip; UL Listed	EA	3.41
636	Air Terminal; Solid copper; 3/4" x 36"; Taper tip; UL Listed	EA	5.11
648	Air Terminal; Solid copper; 3/4" x 48"; Taper tip; UL Listed	EA	6.82
660	Air Terminal; Solid copper; 3/4" x 60"; Taper tip; UL Listed	EA	8.52
672	Air Terminal; Solid copper; 3/4" x 72"; Taper tip; UL Listed	EA	10.22
684	Air Terminal; Solid copper; 3/4" x 84"; Taper tip; UL Listed	EA	11.93
696	Air Terminal; Solid copper; 3/4" x 96"; taper tip; UL Listed	EA	13.63

For updated information, visit allGfab.com

#### P: 800.950.7960 | sales@allGfab.com



## **Lightning Protection**

Air Terminals - Solid Tinned Copper Taper Tip (LP-AT-01-01T)

allG offers Air Terminals made of tinned solid copper with a tapered tip. Each air terminal is UL labeled and available in 1/2" diameter.

Item #	Description	Unit	Wt (lb)
412T	Air Terminal; Tinned solid copper; 1/2" x 12"; Taper tip; UL Listed	EA	0.76



#### Air Terminals - Aluminum Blunt Tip (LP-AT-02-02)

allG offers Air Terminals made of solid aluminum with a blunt tip. These air terminals are UL labeled, come in a variety of lengths, and are available in 1/2" or 5/8" diameters.

Item #	Description	Unit	Wt (lb)
A410B	Air Terminal; Aluminum; 1/2" x 10"; Blunt tip; UL Listed	EA	0.20
A412B	Air Terminal; Aluminum; 1/2" x 12"; Blunt tip; UL Listed	EA	0.22
A418B	Air Terminal; Aluminum; 1/2" x 18"; Blunt tip; UL Listed	EA	0.34
A424B	Air Terminal; Aluminum; 1/2" x 24"; Blunt tip; UL Listed	EA	0.46
A436B	Air Terminal; Aluminum; 1/2" x 36"; Blunt tip; UL Listed	EA	0.69
A448B	Air Terminal; Aluminum; 1/2" x 48"; Blunt tip; UL Listed	EA	0.92
A460B	Air Terminal; Aluminum; 1/2" x 60"; Blunt tip; UL Listed	EA	1.15
A472B	Air Terminal; Aluminum; 1/2" x 72"; Blunt tip; UL Listed	EA	1.38
A484B	Air Terminal; Aluminum; 1/2" x 84"; Blunt tip; UL Listed	EA	1.61
A496B	Air Terminal; Aluminum; 1/2" x 96"; Blunt tip; UL Listed	EA	1.84
A510B	Air Terminal; Aluminum; 5/8" x 10"; Blunt tip; UL Listed	EA	0.31
A512B	Air Terminal; Aluminum; 5/8" x 12"; Blunt tip; UL Listed	EA	0.36
A518B	Air Terminal; Aluminum; 5/8" x 18"; Blunt tip; UL Listed	EA	0.54
A524B	Air Terminal; Aluminum; 5/8" x 24"; Blunt tip; UL Listed	EA	0.72
A536B	Air Terminal; Aluminum; 5/8" x 36"; Blunt tip; UL Listed	EA	1.08
A548B	Air Terminal; Aluminum; 5/8" x 48"; Blunt tip; UL Listed	EA	1.44
A560B	Air Terminal; Aluminum; 5/8" x 60"; Blunt tip; UL Listed	EA	1.80
A572B	Air Terminal; Aluminum; 5/8" x 72"; Blunt tip; UL Listed	EA	2.15
A584B	Air Terminal; Aluminum; 5/8" x 84"; Blunt tip; UL Listed	EA	2.50
A596B	Air Terminal; Aluminum; 5/8" x 96"; Blunt tip; UL Listed	EA	2.88

#### Air Terminals - Aluminum Taper Tip (LP-AT-02-01)

allG offers Air Terminals made of solid aluminum with a tapered tip. These air terminals are UL labeled, available in various lengths, and come in 1/2" or 5/8" diameters.

Item #	Description	Unit	Wt (lb)
A410	Air Terminal; Aluminum; 1/2" x 10"; Taper tip; UL Listed	EA	0.20
A412	Air Terminal; Aluminum; 1/2" x 12"; Taper tip; UL Listed	EA	0.24
A418	Air Terminal; Aluminum; 1/2" x 18"; Taper tip; UL Listed	EA	0.35
A424	Air Terminal; Aluminum; 1/2" x 24"; Taper tip; UL Listed	EA	0.47
A436	Air Terminal; Aluminum; 1/2" x 36"; Taper tip; UL Listed	EA	0.71
A440	Air Terminal; Aluminum; 1/2" x 40"; Taper tip; UL Listed	EA	N/A
A448	Air Terminal; Aluminum; 1/2" x 48"; Taper tip; UL Listed	EA	0.94
A460	Air Terminal; Aluminum; 1/2" x 60"; Taper tip; UL Listed	EA	1.18
A472	Air Terminal; Aluminum; 1/2" x 72"; Taper tip; UL listed	EA	1.41
A510	Air Terminal; Aluminum; 5/8" x 10"; Taper tip; UL Listed	EA	0.31
A512	Air Terminal; Aluminum; 5/8" x 12"; Taper tip; UL Listed	EA	0.46
A518	Air Terminal; Aluminum; 5/8" x 18"; Taper tip; UL Listed	EA	0.55
A524	Air Terminal; Aluminum; 5/8" x 24"; Taper tip; UL Listed	EA	0.74
A536	Air Terminal; Aluminum; 5/8" x 36"; Taper tip; UL Listed	EA	1.10
A548	Air Terminal; Aluminum; 5/8" x 48"; Taper tip; UL Listed	EA	1.47
A560	Air Terminal; Aluminum; 5/8" x 60"; Taper tip; UL Listed	EA	1.94

## **Lightning Protection**

## Air Terminals - Stainless Steel Blunt Tip (LP-AT-03-02)

allG offers Air Terminals made of stainless steel with a blunt tip. These air terminals come in various lengths, and are available in 1/2" or 5/8" diameters.

-			
Item #	Description	Unit	Wt (lb)
418BSS	Air Terminal; Stainless steel; 1/2" x 18"; Blunt tip	EA	1.01
424BSS	Air Terminal; Stainless steel; 1/2" x 24"; Blunt tip	EA	1.34
436BSS	Air Terminal; Stainless steel; 1/2" x 36"; Blunt tip	EA	2.00
448BSS	Air Terminal; Stainless steel; 1/2" x 48"; Blunt tip	EA	2.67
518BSS	Air Terminal; Stainless steel; 5/8" x 18"; Blunt tip	EA	1.78
524BSS	Air Terminal; Stainless steel; 5/8" x 24"; Blunt tip	EA	2.38
536BSS	Air Terminal; Stainless steel; 5/8" x 36"; Blunt tip	EA	3.57
548BSS	Air Terminal; Stainless steel; 5/8" x 48"; Blunt tip	EA	4.76
672BSS	Air Terminal; Stainless steel; 3/4" x 72"; Blunt tip	EA	9.00

## Air Terminals - Stainless Steel Taper Tip (LP-AT-03-01)

allG offers Air Terminals made of stainless steel with a tapered tip. These air terminals come in various lengths, and are available in 1/2" or 3/4" diameters.

Item #	Description	Unit	Wt (lb)
418SS	Air Terminal; Stainless steel; 1/2" x 18"; Taper tip	EA	1.01
424SS	Air Terminal; Stainless steel; 1/2" x 24"; Taper tip	EA	1.34
436SS	Air Terminal; Stainless steel; 1/2" x 36"; Taper tip	EA	2.00
448SS	Air Terminal; Stainless steel; 1/2" x 48"; Taper tip	EA	2.69

## Tower Air Terminals (LP-AT-SP-02)

allG offers Air Terminals typically used in tower applications. Each air terminal provides non-typical lightning protection solutions. See individual description for complete information on each air terminal.

Item #	Description	Unit	Wt (lb)
448-2WH	Air Terminal; Solid copper; 1/2" x 48"; Taper tip; 2" of threads; Includes (2) of each stainless steel nut, flat washer, & lockwasher; UL Listed	EA	3.15
472B-3WH	Air Terminal; Solid copper; Blunt tip; 3" of threads; Includes (2) of each: stainless steel nut, flat washer, & lockwasher; UL Listed; 1/2" x 72"	EA	4.70
548B-3	Air Terminal; Solid copper; Blunt tip; 3" of threads; UL Listed; 5/8" x 48"	EA	4.75
548B-3WH	Air Terminal; Solid copper; Blunt tip; 3" of threads; Includes (2) of each: stainless steel nut, flat washer, & lockwasher; UL Listed; 5/8" x 48"	EA	5.00
596BCC-3WH	Air Terminal; Copper clad steel; 5/8" x 96"; Cold galvanized blunt tip; 3" of 1/2" threads; Includes (2) of each stainless steel nut, flat washer, & lockwasher	EA	7.00
696BCC-3WH	Air Terminal; Copper clad steel; 3/4" x 96"; Cold galvanized blunt tip; 3" of 5/8" threads; Includes (2) of each stainless steel nut, flat washer, & lockwasher	EA	10.25
448BCC	Air Terminal; Copper clad steel; 1/2" x 48"; Blunt tip; 1-1/2" of threads	EA	3.25
561CC	Air Terminal; Copper clad steel; 5/8" x 60"; Cold galvanized taper tip; No threads	EA	4.25
661CC	Air Terminal; Copper clad steel; 3/4" x 60"; Cold galvanized taper tip; No threads	EA	6.35

Item #418BSS

Item #548B-3WH



## **Lightning Protection**

#### Masonry Air Terminal/Base Assembly (LP-AT-SP-07)

allG offers Masonry Air Terminal/Base Assembly Kits consisting of an air terminal, bolt type conductor connector, and masonry mount. The air terminal included in this kit has extra threads and resists breakage. Each air terminal is UL labeled and available in 3/8" or 1/2" diameters.

Item #	Description	Unit	Wt (lb)
771	Air Terminal Assembly; Masonry base; Solid copper; 3/8" x 12"; Blunt tip; UL Listed	EA	0.85
772	Air Terminal Assembly; Masonry base; Solid copper; 1/2" x 12"; Blunt tip; UL Listed	EA	1.25
A772	Air Terminal Assembly; Masonry base; Aluminum; 1/2" x 12"; Blunt tip; UL Listed	EA	0.50



ltem# 771

Typical Application

## Air Terminal Masts (LP-AT-BRC-04)

allG offers Air Terminal Masts that are made of fiberglass and are UL Listed. These Masts are available with a range of tail lengths, made up of allG Part #168 (Class I) or allG Part #228 (Class II) copper lightning protection conductor. They require support by stainless steel clamps (allG Part #490-9; #490-91; & #490-92), which are sold separately. Custom sizes and configurations are available. Contact allG today!

Item #	Description	Unit	Wt (lb)
490-20-168	Air Terminal Mast; Fiberglass; 2" x 16' 3" with 20' tail of ALT part #168 (Class I lightning protection onductor); Includes 30" blunt tip copper air terminal; UL Listed	EA	26.10
490-30-168	Air Terminal Mast; Fiberglass; 2" x 16' 3" with 30' tail of ALT part #168 (Class I lightning protection conductor); Includes 30" blunt tip copper air terminal; UL Listed	EA	29.00
490-40-168	Air Terminal Mast; Fiberglass; 2" x 16' 3" with 40' tail of ALT part #168 (Class I lightning protection conductor); Includes 30" blunt tip copper air terminal; UL Listed	EA	29.86
490-50-168	Air Terminal Mast; Fiberglass; 2" x 16' 3" with 50' tail of ALT part #168 (Class I lightning protection conductor); Includes 30" blunt tip copper air terminal; UL Listed	EA	31.80
490-60-168	Air Terminal Mast; Fiberglass; 2" x 16' 3" with 60' tail of ALT part #168 (Class I lightning protection conductor); Includes 30" blunt tip copper air terminal; UL Listed	EA	33.70
492-25-168	Air Terminal Mast; Fiberglass; 2" x 21' 3" with 25' tail of ALT part #168 (Class I lightning protection conductor); Includes 30" blunt tip copper air terminal; UL Listed	EA	31.00
491-60-228	Air Terminal Mast; Fiberglass; 2" x 3' 3" with 60' tail of ALT part #228 (Class II lightning protection conductor); Includes 30" blunt tip copper air terminal; UL Listed	EA	10.00
490-4-228	Air Terminal Mast; Fiberglass; 2" x 16' 3" with 4' tail of ALT part #228 (Class II lightning protection conductor); Includes 30" blunt tip copper air terminal; UL Listed	EA	24.00
490-20-228	Air Terminal Mast; Fiberglass; 2" x 16' 3" with 20' tail of ALT part #228 (Class II lightning protection conductor); Includes 30" blunt tip copper air terminal; UL Listed	EA	29.50
490-30-228	Air Terminal Mast; Fiberglass; 2" x 16' 3" with 30' tail of ALT part #228 (Class II lightning protection conductor); Includes 30" blunt tip copper air terminal; UL Listed	EA	33.00
490-40-228	Air Terminal Mast; Fiberglass; 2" x 16' 3" with 40' tail of ALT part #228 (Class II lightning protection conductor); Includes 30" blunt tip copper air terminal; UL Listed	EA	36.60
490-50-228	Air Terminal Mast; Fiberglass; 2" x 16' 3" with 50' tail of ALT part #228 (Class II lightning protection conductor); Includes 30" blunt tip copper air terminal; UL Listed	EA	40.20
490-60-228	Air Terminal Mast; Fiberglass; 2" x 16' 3" with 60' tail of ALT part #228 (Class II lightning protection conductor); Includes 30" blunt tip copper air terminal; UL Listed	EA	43.80
490-65-228	Air Terminal Mast; Fiberglass; 2" x 16' 3" with 65' tail of ALT part #228 (Class II lightning protection conductor); Includes 30" copper air terminal; UL Listed	EA	46.00
490-75-228	Air Terminal Mast; Fiberglass; 2" x 16' 3" with 75' tail of ALT part #228 (Class II lightning protection conductor); Includes 30" blunt tip copper air terminal; UL Listed	EA	49.90
490-85-228	Air Terminal Mast; Fiberglass; 2" x 16' 3" with 85' tail of ALT part #228 (Class II lightning protection conductor); Incldues 30" blunt tip copper air terminal; UL Listed	EA	53.80
490-95-228	Air Terminal Mast; Fiberglass; 2" x 16' 3" with 95' tail of ALT part #228 (Class II lightning protection conductor); Includes 30" blunt tip copper air terminal; UL Listed	EA	57.70
490-105-228	Air Terminal Mast; Fiberglass; 2" x 16' 3" with 105' tail of ALT part #228 (Class II lightning protection conductor); Includes 30" blunt tip copper air terminal; UL Listed	EA	61.60
490-115-228	Air Terminal Mast; Fiberglass; 2" x 16' 3" with 115' tail of ALT part #228 (Class II lightning protection conductor); Includes 30" blunt tip copper air terminal; UL Listed	EA	65.50
492-25-228	Air Terminal Mast; Fiberglass; 2" x 21' 3" with 25' tail of ALT part #228 (Class II lightning protection conductor); Includes 30" blunt tip copper air terminal; UL Listed	EA	37.60
490-MO	Air Terminal Mast; Fiberglass; 2" x 16' 3"; Mast only; No conductor; No air terminal; Designed for the air terminal & conductor to be mounted on outside of mast; Air terminal, conductor, & mount bracket sold seperately	EA	19.00

Item #490-\*

#### Flush Mount Air Terminals (LP-AT-SP-10)

allG offers Air Terminal Assemblies with a flush mount. This assembly is UL labeled and a great option when traffic flow prohibits the use of a standard air terminal. The flush mount air terminal is the perfect choice for use on parking decks or heliports.

Item #	Description	Unit	Wt (lb)
748	Air Terminal Assembly; Flush mount; Solid copper; UL Listed	EA	1.28

## Safety Chain Air Terminals (LP-AT-SC)

allG offers Air Terminals with Safety Chains for mounting where safety considerations or window washing equipment can break or damage the air terminals.

Item #	Description	Unit	Wt (lb)
A410B-S9	Air Terminal; Aluminum; 1/2" x 10"; Blunt tip; 9" safety cable; UL Listed	EA	0.19
A412B-S9	Air Terminal; Aluminum; 1/2" x 12"; Blunt tip; 9" safety cable; UL Listed	EA	0.22
A418B-S9	Air Terminal; Aluminum; 1/2" x 18"; Blunt tip; 9" safety cable; UL Listed	EA	N/A
A424B-S9	Air Terminal; Aluminum; 1/2" x 24"; Blunt tip; 9" safety cable; UL Listed	EA	N/A

#### Security Camera Air Terminals (LP-AT-SP-11)

allG offers Air Terminals for Security Cameras or Rooftop Aviation Lights that are copperclad steel. These air terminals are offered with a bend of various radiuses or designed to be offset. Protect your valuable security investments; their location alone makes them very vulnerable. Protect yours from the devastation of lightning today!

		-	-
Item #	Description	Unit	Wt (lb)
596CC-45B	Air Terminal; Copper clad steel; 5/8" x 89"; Offset 18-1/2" with 6" of 1/2-13 threads for protecting pole-mounted security cameras or rooftop aviation lights; Includes stainless steel nuts & washers	EA	6.50
5120CC-45B	Air Terminal; Copperclad steel; 5/8" x 113"; Offset 18-1/2" with 6" of 1/2-13 threads for protecting pole-mounted security cameras or rooftop aviation lights; Includes stainless steel nuts & washers	EA	8.40
6120CC-45B	Air Terminal; Copperclad steel; 3/4" x 117-3/16"; Offset with 46-11/16" with 3" of 5/8-11 threads for protecting pole-mounted security cameras or rooftop aviation lights; Includes stainless steel nuts & washers	EA	11.80
596CC-20R	Air Terminal; copperclad steel; 5/8" x 75"; with 20" radius bend & 6" of 1/2-13 threads for protecting pole-mounted security cameras or rooftop aviation lights; Includes stainless steel nuts & washers	EA	6.50
596CC-12R	Air Terminal; copperclad steel; 5/8" x 84"; with 12" radius bend & 6" of 1/2-13 threads for protecting pole-mounted security cameras or rooftop aviation lights; Includes stainless steel nuts & washers	EA	6.50
5120CC-30R	Air Terminal; Copper clad steel; 5/8" x 87-9/16"; With 30" radius bend & 6" of 1/2-13 threads for protecting pole-mounted security cameras or rooftop aviation lights; Includes stainless steel nuts & washers	EA	8.40
5120CC-18R	Air Terminal; Copper clad steel; 5/8" x 101.25"; Taper tip; With 18" radius bend & 6" of 1/2-13 threads for protecting pole-mounted security cameras or rooftop aviation lights; Includes stainless steel nuts & washers	EA	8.40



Item #748

Item #596CC-20R

Typical Application

## Air Terminal Braces (LP-AT-BRC-01)

allG offers galvanized Air Terminal Braces for use with various length air terminals up to 5/8" in diameter. These braces are also available with feet for adhesive mounting.

Item #	Description	Unit	Wt (lb)
2230-18	Air Terminal Brace; Galvanized; 18" brace for 24" air terminals	EA	0.99
2230-24	Air Terminal Brace; Galvanized; 24" brace for 36" air terminals	EA	1.24
2230-36	Air Terminal Brace; Galvanized; 36" brace for 48" air terminals	EA	1.75
2230-48	Air Terminal Brace; Galvanzied; 48" brace for 60" air terminals	EA	2.25
2230-60	Air Terminal Brace; Galvanzied; 60" brace for 72" air terminals	EA	2.75
2230-72	Air Terminal Brace; Galvanzied; 72" brace for 84" air terminals	EA	3.25
2235-18	Air Terminal Brace; Galvanized; Adhesive feet; 18" brace for 24" air terminals	EA	1.15
2235-24	Air Terminal Brace; Galvanized; Adhesive feet; 24" brace for 36" air terminals	EA	1.39
2235-36	Air Terminal Brace; Galvanized; Adhesive feet; 36" brace for 48" air terminals	EA	1.90
2235-48	Air Terminal Brace; Galvanized; Adhesive feet; 48" brace for 60" air terminals	EA	2.40
2235-60	Air Terminal Brace; Galvanized; Adhesive feet; 60" brace for 72" air terminals	EA	2.90
2235-72	Air Terminal Brace; Galvanized; Adhesive feet; 72" brace for 84" air terminals	EA	3.40



Typical Application

For updated information, visit allGfab.com

## **Lightning Protection**

#### Mast Support Clamps (LP-AT-BRC-05)

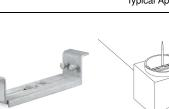
allG offers Mast Support Clamp kits which are used in bracing air terminals to flat and round objects.

Item #	Description	Unit	Wt (lb)
2565	Stand Off Brackets (2) for round members from 1-1/4" OD to 2-1/2" OD; kit includes mounting hardware	EA	2.30
490-9	Support Clamp for ALT Part #490 Mast; Stainless steel; Fits 2" OD; Bolt goes thru support object	EA	0.60
490-91	Support Clamp for ALT Part #490 Mast; Stainless steel; Fits 2" OD mast to round objects 1.9" to 2.875" OD	EA	0.30
490-92	Support Clamp for ALT Part #490 Mast; Stainless steel; With insulators; Fits 2" OD mast to round objects 2.875" to 4" OD	EA	2.70

## Chimney Flue Air Terminal Mounts (LP-AT-BRC-07)

allG offers galvanized steel channel Chimney Flue Air Terminal Mounts which provide attachment for a 3/8" or 1/2" diameter air terminal and is typically used in residential applications. These point mounts are offered with stainless steel hardware. Air terminals are sold seperately.

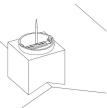
Item #	Description	Unit	Wt (lb)
2205-9-15	Channel Chimney Top Air Terminal Brace; Galvanized steel; Fits span of 9" - 15"	EA	2.32
2205-14-20	Channel Chimney Top Air Terminal Brace; Galvanized steel; Fits span of 14" - 20"	EA	2.60
2205-19-25	Channel Chimney Top Air Terminal Brace; Galvanized steel; Fits span of 19" - 25"	EA	3.10
2205-24-30	Channel Chimney Top Air Terminal Brace; Galvanized steel; Fits span of 24" - 30"	EA	3.60



P: 800.950.7960 | sales@allGfab.com

Item #2565

Item# 2205-19-25

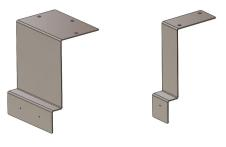


Typical Application

## Parapet Cap Prep Plate (LP-AT-BRC-08)

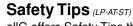
allG offers stainless steel parapet standoff brackets for mounting lightning protection system components in applications where mounting directly to the parapet cap is undesirable.

Item #	Description	Unit	Wt (lb)
2525-PB-BASE	Parapet Wall Prep Bracket for Side Mount Base; Stainless steel; 14	EA	1.65
	gauge		
2525-PB-LC	Parapet Wall Prep Bracket for Loop Clip; Stainless steel; 14 gauge	EA	0.55



Item# 2525-PB-BASE

Item# 2525-PB-LC



allG offers Safety Tips that slip over existing air terminal tips and are held in place with a stainless steel set screw. Safety Balls are also available for a variety of air terminal size applications.

Item #	Description	Unit	Wt (lb)
300-FH	East Coast Flat Protector Air Terminal Safety Tip; Bronze; Fits 3/8" diameter extension	EA	0.60
400-SB	Air Terminal Safety Ball; Brass; Fits 1/2" diameter	EA	0.25
400-FH	East Coast Flat Protector Air Terminal Safety Tip; Bronze; Fits 1/2" diameter extension	EA	0.60
400-BT	Air Terminal Safety Tip; Brass; Fits 3/8", 1/2", & 5/8" diameter; UL Listed	EA	0.33
500-SB	Air Terminal Safety Ball; Brass; Fits 5/8" diameter	EA	0.20
500-FH	East Coast Flat Protector Air Terminal Safety Tip; Bronze; Fits 5/8" diameter extension	EA	0.65
PP382RFC	Retrofit Point Protector; For use with 3/8" copper air terminals	EA	N/A
A400-SB	Air Terminal Safety Ball; Aluminum; Fits 1/2" diameter	EA	0.10
A400-FH	East Coast Flat Protector Air Terminal Safety Tip; Aluminum; Fits 1/2" diameter extension	EA	0.30
A400-BT	Air Terminal Safety Tip; Aluminum; Fits 1/2" & 5/8" diameter; UL Listed	EA	0.12
A400-BT-FH	East Coast Bullet Tip & Fat Head Air Terminal Safety Tip; Aluminum; Fits 1/2" diameter extension	EA	N/A
A500-SB	Air Terminal Safety Ball; Aluminum; Fits 5/8" diameter	EA	0.15
A500-FH	East Coast Flat Protector Air Terminal Safety Tip; Aluminum; Fits 5/8" diameter extension	EA	0.35
PP122RFA	Retrofit Point Protector; For use with 1/2" aluminum air terminals	EA	N/A



Item #400-BT



Typical Application



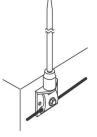
# **Lightning Protection**

#### Air Terminal Adapters (LP-AT-ACC-01)

allG offers Air Terminal Adapters to mount air terminals to male bases or threaded rods. These adapters are available in 3/8", 1/2", and 5/8" diameter and made of brass, aluminum, or tinned copper.

Item #	Description	Unit	Wt (lb)
1702	Air Terminal Adapter; Brass; Fits 3/8" air terminal to 3/8" base	EA	0.15
1702T	Air Terminal Adapter; Tinned brass; Fits 3/8" air terminal to 3/8" base	EA	0.15
1704	Air Terminal Adapter; Brass; Fits 3/8" air terminal to 1/2" base	EA	0.13
A1704	Air Terminal Adapter; Aluminum; Fits 3/8" threaded rod to 1/2" air terminal	EA	0.03
1704T	Air Terminal Adapter; Tinned brass; Fits 3/8" air terminal to 1/2" base	EA	0.13
1705	Air Terminal Adapter; Brass; Fits 3/8" air terminal to 5/8" base	EA	0.09
A1705	Air Terminal Adapter; Aluminum; Fits 3/8" threaded rod to 5/8" air terminal	EA	0.03
1705T	Air Terminal Adapter; Tinned brass; Fits 3/8" air terminal to 5/8" base	EA	0.09
1709	Air Terminal Adapter; Brass; Fits 1/2" air terminal to 1/2" base	EA	0.11
A1709	Air Terminal Adapter; Aluminum; Fits 1/2" air terminal to 1/2" base	EA	0.03
1709T	Air Terminal Adapter; Tinned brass; Fits 1/2" air terminal to 1/2" base	EA	0.11
1710	Air Terminal Adapter; Brass; Fits 1/2" air terminal to 5/8" base	EA	0.09
A1710	Air Terminal Adapter; Aluminum; Fits 5/8" air terminal to 1/2" base	EA	0.03
1710T	Air Terminal Adapter; Tinned brass; Fits 1/2" air terminal to 5/8" base	EA	0.10
1715	Air Terminal Adapter; Brass; Fits 5/8" air terminal to 5/8" base	EA	0.09
A1715	Air Terminal Adapter; Aluminum; Fits 5/8" air terminal to 5/8" base	EA	0.03
1715T	Air Terminal Adapter; Tinned brass; Fits 5/8" air terminal to 5/8" base	EA	0.09





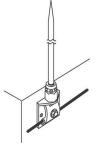
ltem #1704

Typical Application

**Air Terminal Adapters for 5/8'' British Thread Male Bases** (LP-AT-ACC-02) allG offers Air Terminal Adapters that fit British Threaded bases, and engage solid rod points to stud type bases. There are female threads on the top and bottom of the adapters.

io siuu i	o stud type bases. There are lemale threads on the top and bottom of the adapters.				
Item #	Description	Unit	Wt (lb)		
1705-1	Air Terminal Adapter; Brass; Fits 3/8" air terminal to 5/8" British threaded stud base	EA	0.09		
1710-1	Air Terminal Adapter; Brass; Fits 1/2" air terminal to 5/8" British threaded stud base	EA	0.09		
A1710-1	Air Terminal Adapter; Aluminum; Fits 1/2" air terminal to 5/8" Britished threaded stud base	EA	0.02		
1715-1	Air Terminal Adapter; Brass; Fits 5/8" air terminal to 5/8" BritishThreaded stud base	EA	0.12		
A1715-1	Air Terminal Adapter; Aluminum; Fits 5/8" air terminal to 5/8" British threaded stud base	EA	0.04		
1730	Air Terminal Adapter; Brass; Converts 1/2" female threaded base to 5/8" British threaded stud	EA	0.10		
A1730	Air Terminal Adapter; Aluminum; Converts 1/2" female base to 5/8" British threaded stud	EA	0.06		





Item# 1705-1

Typical Application

## Spring Air Terminal Adapter (LP-AT-ACC-05)

allG offers Spring Air Terminal Adapters for mounting where safety considerations or window washing equipment restricts the use of fixed air terminals.

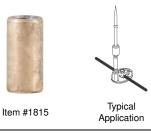
Item #	Description	Unit	Wt (lb)
1750	Spring Air Terminal Adapter; Copper; 3/8" female to 3/8" male	EA	0.40
1750-1	Spring Air Terminal Adapter; Copper; 3/8" female to 1/2" male	EA	0.40
1751	Spring Air Terminal Adapter; Copper; 1/2" female to 3/8" male	EA	0.40
1751-1	Spring Air Terminal Adapter; Copper; 1/2" female to 1/2" male	EA	0.40
A1751-1	Spring Air Terminal Adapter; Aluminum; 1/2" female to 1/2" male	EA	0.30
A1752-1	Spring Air Terminal Adapter; Aluminum; 5/8" female to 5/8" male	EA	0.30

## Couplers - Round (LP-AT-ACC-06)

allG offers threaded, Round Couplers for air terminals-to-rod or rod-to-rod connections.

Description	Unit	Wt (lb)
Round Rod Coupler; Copper; 3/8"	EA	0.11
Round Rod Coupler; Copper/brass; 1/2"	EA	0.13
Round Rod Coupler; Copper; 5/8"	EA	0.09
Round Rod Coupler; Aluminum; 1/2"	EA	0.02
	Round Rod Coupler; Copper; 3/8" Round Rod Coupler; Copper/brass; 1/2" Round Rod Coupler; Copper; 5/8"	Round Rod Coupler; Copper; 3/8"EARound Rod Coupler; Copper/brass; 1/2"EARound Rod Coupler; Copper; 5/8"EA







## **Lightning Protection**

## Couplers - Hex (LP-AT-ACC-07)

allG offers threaded, Hex Couplings for air terminal-to-rod or rod-to-rod connections. These couplings are available in 3/8", 1/2", and 5/8" diameters and are made of aluminum, brass, stainless steel, or copper-to-aluminum (bimetal).

Item #	Description	Unit	Wt (lb)
1830	Hex Rod Coupler; Brass; 3/8" x 1-1/2" long	EA	0.18
1810-38	Hex Rod Coupler; Stainless steel; 3/8" x 1-1/8" long	EA	0.04
1840	Hex Rod Coupler; Brass; 1/2" x 1-1/2" long	EA	0.15
A1840	Hex Rod Coupler; Aluminum; 1/2" x 1-1/2" long	EA	0.05
1810-12	Hex Rod Coupler; Stainless steel; 1/2" x 1-1/4" long	EA	0.06
1850	Hex Rod Coupler; Brass; 5/8" x 1-1/2" long	EA	0.11
A1850	Hex Rod Coupler; Aluminum; 5/8" x 1-1/2" long	EA	0.03
1840BM	Hex Rod Coupler; Copper to aluminum bimetal; 1/2"	EA	0.20

## Extension/Swivel Adapter Kits (LP-AT-ACC-12)

allG offers Adapter Kits designed to be used with allG Part #817-12 base to extend air terminals 2" off of mounting surface. These kits allow for both front-to-back and side-to-side air terminal adjustment. Kits come complete with bracket and hardware, however, air terminal adapter is sold seperately.

Item #	Description	Unit	Wt (lb)
1775	Copper Extension/Swivel Adapter Kit; Designed to be used with 817-12 base; Universal part extends air terminal 2" off mounting surface & allows for both front-to-back & side-to-side air terminal adjustment; Includes bracket & hardware; Point adapter sold seperately	EA	0.25
A1775	Aluminum Extension/Swivel Adapter Kit; Designed to be used with ALT A817-12 base; Universal part extends air terminal 2" off mounting surface & allows for both front-to-back & side-to-side air terminal adjustment; Includes bracket & hardware; Point adapter sold seperately	EA	0.20

## Swivel Air Terminal Adapter for 5/8" British Threads (LP-AT-ACC-08)

allG offers heavy-duty, Swivel Adapters designed to allow plumb air terminal mounting on sloped surfaces; requires a male base with 5/8" British threads.

Item #	Description	Unit	Wt (lb)
1920	Swivel Air Terminal Adapter; Bronze; Heavy duty; British threads	EA	0.47
A1920	Swivel Air Terminal Adapter; Aluminum; Heavy duty; British threads	EA	0.16



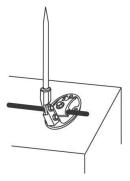
## Swivel Air Terminal Adapters - Female (LP-AT-ACC-09)

allG offers Female Swivel Air Terminal Adapters designed to allow plumb air terminal mounting on sloped surfaces. Available for 3/8", 1/2" and 5/8" air terminals mounting to 3/8", 1/2" or 5/8" standard male bases or threaded rod.

Item #	Description	Unit	Wt (lb)
1930-38-38	Female Swivel Air Terminal Adapter; Brass; 3/8" female to 3/8" female	EA	0.40
1930-38-58	Female Swivel Air Terminal Adapter; Brass; 3/8" female to 5/8" female; Also will reverse to 5/8" female to 3/8" female	EA	0.40
1930-12-12	Female Swivel Air Terminal Adapter; Brass; 1/2" female to 1/2" female	EA	0.40
1930-12-38	Female Swivel Air Terminal Adapter; Brass; 1/2" female to 3/8" female; also will reverse to 3/8" female to 1/2" female	EA	0.40
1930-12-58	Female Swivel Air Terminal Adapter; Brass; 1/2" female to 5/8" female; Also will reverse to 5/8" female to 1/2" female	EA	0.40
A1930-12-12	Female Swivel Air Terminal Adapter; Aluminum; 1/2" female to 1/2" female	EA	0.20
A1930-12-58	Female Swivel Air Terminal Adapter; Aluminum; 1/2" female to 5/8" female; Also will reverse to 5/8" female to 1/2" female	EA	0.20
1930-58-58	Female Swivel Air Terminal Adapter; Brass; 5/8" female to 5/8" female	EA	0.40
A1930-58-58	Female Swivel Air Terminal Adapter; Aluminum; 5/8" female to 5/8" female	EA	0.20







**Typical Application** 





Item #A1840

Item #1775

P: 800.950.7960 | sales@allGfab.com

Typical Application

Item #A1775

55

**Lightning Protection** 

P: 800.950.7960 | sales@allGfab.com

## Swivel Air Terminal Adapters - Male (LP-AT-ACC-10)

allG offers Male Swivel Air Terminal Adapters designed to allow plumb air terminal mounting on sloped surfaces. Available in aluminum, brass, or tinned materials for 3/8", 1/2" and 5/8" air terminals mounting to 3/8", 1/2" or 5/8" bases.

Item #	Description	Unit	Wt (lb)
1950-38-38	Male Swivel Air Terminal Adapter; Brass; 3/8" base; 3/8" air terminal	EA	0.46
1950-12-12	Male Swivel Air Terminal Adapter; Brass; 1/2" base; 1/2" air terminal	EA	0.46
1950-12-38	Male Swivel Air Terminal Adapter; Brass; 1/2" base; 3/8" air terminal	EA	0.46
1950-58-58	Male Swivel Air Terminal Adapter; Brass; 5/8" base; 5/8" air terminal	EA	0.46
A1950-12-12	Male Swivel Air Terminal Adapter; Aluminum; 1/2" base; 1/2" air terminal	EA	0.27
A1950-12-58	Male Swivel Air Terminal Adapter; Aluminum; 1/2" base; 5/8" air terminal	EA	0.27
A1950-58-58	Male Swivel Air Terminal Adapter; Aluminum; 5/8" base; 5/8" air terminal	EA	0.35
A1950-58-12	Male Swivel Air Terminal Adapter; Aluminum; 5/8" base; 1/2" air terminal	EA	0.27
1950T-38-38	Male Swivel Air Terminal Adapter; Tinned brass; 3/8" base; 3/8" air terminal	EA	0.46
1950T-12-12	Male Swivel Air Terminal Adapter; Tinned brass; 1/2" base; 1/2" air terminal	EA	0.46
1950T-58-58	Male Swivel Air Terminal Adapter; Tinned brass; 5/8" base; 5/8" air terminal	EA	0.46

## Dual Side/Top Mount Bases (LP-C2BASE-03)

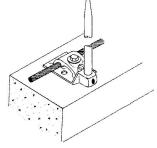
The allG Air Terminal Base is designed for universal side/top mounting on parapets, screen walls or other vertical surfaces. Dual threading allows for top or side mounting. The base has two mounting holes and a bolt type conductor connector and is fabricated in a bronze, tinned bronze, or aluminum for your jobsite requirements.

Item #	Description	Unit	Wt (lb)
817-38	Dual Side/ Top Mount Base; 3/8"; Bronze; Fits conductor sizes 0.292 to 0.528; UL Listed	EA	0.95
817-12	Dual Side/ Top Mount Base; 1/2"; Bronze; Fits conductor sizes 0.292 to 0.528; UL Listed	EA	0.90
817-58	Dual Side/ Top Mount Base; 5/8"; Bronze; Fits conductor sizes 0.292 to 0.528; UL Listed	EA	0.85
A817-12	Dual Side/ Top Mount Base; Aluminum; 1/2"; Internal thread; Fits conductor sizes 0.292 to 0.562; UL Listed	EA	0.31
A817-58	Base; Aluminum; 5/8"; Internal thread; Fits conductor sizes 0.292 to 0.562; UL Listed	EA	0.30
817-38T	Dual Side/ Top Mount Base; 3/8"; Tinned bronze; Fits conductor sizes 0.292 to 0.528; UL Listed	EA	0.90
817-12T	Dual Side/ Top Mount Base; 1/2"; Tinned bronze; Fits conductor sizes 0.292 to 0.528; UL Listed	EA	0.90
817-58T	Dual Side/ Top Mount Base; 5/8"; Tinned bronze; Fits conductor sizes 0.292 to 0.528; UL Listed	EA	0.90
817-38-316	Dual Side/ Top Mount Base; 3/8"; Bronze; Fits conductor sizes 0.292 to 0.528; Includes Grade 316 stainless steel hardware; UL Listed	EA	0.90
817-12-316	Dual Side/ Top Mount Base; 1/2"; Bronze; Fits conductor sizes 0.292 to 0.528; Includes Grade 316 stainless steel hardware; UL Listed	EA	0.90
A817-12-316	Base; 1/2"; Aluminum; Internal thread; Fits conductor sizes 0.292 to 0.562; Includes Grade 316 stainless steel hardware; UL Listed	EA	0.31
A817-12-U	Base; Aluminum; 1/2"; Internal thread; Drilled for adhesive; Fits conductor sizes 0.292 to 0.562; UL Listed	EA	0.30
A817-58-U	Base; Aluminum; 5/8"; Internal thread; Drilled for adhesive; Fits conductor sizes 0.292 to 0.562; UL Listed	EA	N/A
A817-12-3W	Base; 1/2"; Aluminum; Internal thread; Fits conductor sizes 0.292 to 0.562; Has 3-way option, vertical or (2) horizontal; UL Listed	EA	0.30
817-EXT	Extension Bracket; Stainless steel, Fits both ALT #817* & ALT A817* bases	EA	N/A




Typical Application





Typical Application



# For updated information, visit allGfab.com



## **Lightning Protection**

P:800.950.7960 | sales@allGfab.com

## Extended Side Mount Bases (LP-C2BASE-08)

A cast air terminal Base designed for mounting air terminals on vertical surfaces where obstructions are a concern. The base has two mounting holes and a bolt type conductor connector. Fabricated in bronze and aluminum and available in tinned bronze by adding the suffix "T" (ex: 832T-12).

Item #	Description	Unit	Wt (lb)
832-38	Extended Side Mount Base; 3/8"; Bronze; Fits conductor sizes 0.292 to 0.528; UL Listed	EA	0.82
832-12	Extended Side Mount Base; 1/2"; Bronze; Fits conductor sizes 0.292 to 0.528; UL listed	EA	0.81
832-58	Extended Side Mount Base; 5/8"; Bronze; Fits conductor sizes 0.292 to 0.528	EA	0.80
832-38T	Extended Side Mount Base; 3/8"; Tinned bronze; Fits conductor sizes 0.292 to 0.528	EA	1.25
832-12T	Extended Side Mount Base; 1/2"; Tinned bronze; Fits conductor sizes 0.292 to 0.528	EA	1.20
832-58T	Extended Side Mount Base; 5/8"; Tinned bronze; Fits conductor sizes 0.292 to 0.528	EA	1.20
A832-12	Extended Side Mount Base; 1/2"; Aluminum; Fits conductor sizes 0.292 to 0.562	EA	0.45
A832-58	Extended Side Mount Base; 5/8"; Aluminum; Fits conductor sizes 0.292 to 0.562	EA	0.45
832-38-316	Extended Side Mount Base; 3/8"; Bronze; Fits conductor sizes 0.292 to 0.528; Includes Grade 316 stainless steel hardware; UL Listed	EA	0.82
832-12-316	Extended Side Mount Base; 1/2"; Bronze; Fits conductor sizes 0.292 to 0.528; Includes Grade 316 stainless steel hardware; UL Listed	EA	0.81



Item #A832-58

#### Adhesive Mount Bases (LP-C2BASE-10)

The allG Adhesive Base is designed for mounting air terminals where fasteners cannot be used. The base can be secured with adhesive on flat roofs and other surfaces that cannot be penetrated. The base includes bolt type conductor connector and is available in bronze, aluminum, or tinned bronze.

Item #	Description	Unit	Wt (lb)
839-38	Adhesive Base; 3/8"; Bronze; Fits conductor sizes 0.292 to 0.528; UL Listed	EA	0.95
839-12	Adhesive Base; 1/2"; Bronze; Fits conductor sizes 0.292 to 0.528; UL Labeled	EA	0.90
839-58	Adhesive Base; 5/8"; Bronze; Fits conductor sizes 0.292 to 0.528; UL Labeled	EA	0.85
839-38T	Adhesive Base; 3/8"; Tinned bronze; Fits conductor sizes 0.292 to 0.528; UL Labeled	EA	0.91
839-12T	Adhesive Base; 1/2"; Tinned bronze; Dual thread; Fits conductor sizes 0.292 to 0.528; UL Labeled	EA	0.91
839-58T	Adhesive Base; 5/8"; Tinned bronze; Fits conductor sizes 0.292 to 0.528; UL Labeled	EA	0.91
A839-12	Adhesive Base; Aluminum; 1/2"; Fits conductor sizes 0.292 to 0.562; UL Labeled	EA	0.30
A839-58	Adhesive Base; Aluminum; 5/8"; Fits conductor sizes 0.292 to 0.562; UL Labeled	EA	0.38
839-38-316	Adhesive Base; 3/8"; Bronze; Fits conductor sizes 0.292 to 0.528; Includes Grade 316 stainless steel hardware; UL Listed	EA	N/A
839-12-316	Adhesive Base; 1/2"; Bronze; Fits conductor sizes 0.292 to 0.528; Includes Grade 316 stainless steel hardware; UL Listed	EA	N/A
A839-12-316	Adhesive Base; 1/2"; Aluminum; Fits conductor sizes 0.292 to 0.562; Includes Grade 316 stainless steel hardware; UL Labeled	EA	0.30

Item #839-38



Typical Application

## Universal Ridge Mount Bases (LP-C2BASE-11)

allG offers Universal Ridge Mount Bases designed to form to pitched roofs. The anchor hole pattern allows for both fasteners or adhesive type mounting. Available in various materials; depending on your jobsite requirements. The base includes a bolt type conductor connector.

Item #	Description	Unit	Wt (lb)
840-38	Universal Ridge Base; 3/8"; Copper/bronze; Fits conductor sizes 0.292 to 0.528; UL Listed	EA	1.20
840-12	Universal Ridge Base; 1/2"; Copper/bronze; Fits conductor sizes 0.292 to 0.528; UL Listed	EA	1.20
840-58	Universal Ridge Base; 5/8"; Copper/bronze; Fits conductor sizes 0.292 to 0.528; UL Listed	EA	1.20
840BM-12	Universal Ridge Base; Bi-metal; 1/2"; Copper/bronze saddle with aluminum adapter; Fits conductor sizes 0.292 to 0.528	EA	1.12
A840-12	Universal Ridge Base; 1/2"; Aluminum; Fits Class I & Class II conductor sizes 0.292 to 0.562; UL Listed	EA	0.58
A840-58	Universal Ridge Base; 5/8"; Aluminum; Fits Class 1 & Class 2 conductor sizes 0.292 to 0.562; UL Listed	EA	0.58
840-38T	Universal Ridge Base; 3/8"; Tinned copper/tinned bronze; Fits conductor sizes 0.292 to 0.528; UL Listed	EA	1.22
840-12T	Universal Ridge Base; 1/2"; Tinned copper/tinned bronze; Fits conductor sizes 0.292 to 0.528; UL Listed	EA	1.20
840-58T	Universal Ridge Base; 5/8"; Tinned copper/tinned bronze; Fits conductor sizes 0.292 to 0.528; UL Listed	EA	1.21


Item #840-12

Typical Application

## Center Cable Ridge Mount Bases (LP-C2BASE-34)

allG offers Center Cable Ridge Mount Bases that are designed to form to pitched roofs. Mounting holes will accept nails, screws or adhesive type mounting. The female air terminal and bolt type conductor connectors are located at the ridge center. These bases are available in copper, aluminum, or bimetal depending on your jobsite needs.

Item #	Description	Unit	Wt (lb)
840-ARB-38	Center Mount Ridge Base; 3/8"; Copper/bronze; Fits class 1 and class 2 conductor sizes 0.292 to 0.528; UL Listed	EA	1.12
840-ARB-12	Center Mount Ridge Base; 1/2"; Copper/bronze; Fits class 1 and class 2 conductor sizes 0.292 to 0.528; UL Listed	EA	1.14
840-ARB-58	Center Mount Ridge Base; 5/8"; Copper/bronze; Fits class 1 and class 2 conductor sizes 0.292 to 0.528; UL Listed	EA	1.16
840BM-ARB-12	Center Mount Ridge Base; 1/2"; Bi-metal; Copper/bronze saddle with aluminum adapter; Fits class 1 and class 2 conductor sizes 0.292 to 0.528	EA	1.07
A840-ARB-12	Center Mount Ridge Base; 1/2"; Aluminum; Fits Class 1 conductor sizes 0.292 to 0.531; UL Listed	EA	0.81
A840-ARB-58	Center Mount Ridge Base; 5/8"; Aluminum; Fits Class 2 conductor sizes 0.400 to 0.562; UL Listed	EA	0.83
A840-ARB-C158	Center Mount Ridge Base; 5/8"; Aluminum; Fits Class 1 conductor sizes 0.292 to 0.531; UL Listed	EA	0.85



Typical Application

**Lightning Protection** 

## Chimney Flue Bases (LP-C2BASE-36)

allG offers Vertical & Horizontal Flue Bases for air terminals. These bases are available in multiple material and sizes. Stock up today!

Item #	Description	Unit	Wt (lb)
854-38T	Female Horizontal Flue Base; 3/8"; tinned bronze; base fits maximum 1" thick flue and conductor sizes 0.257 to 0.500	EA	1.04
854-12T	Female Horizontal Flue Base; 1/2"; tinned bronze; base fits maximum 1" thick flue and conductor sizes 0.257 to 0.500	EA	1.02
854-58T	Female Horizontal Flue Base; 5/8"; tinned bronze; base fits maximum 1" thick flue and conductor sizes 0.257 to 0.500	EA	1.06
855-38T	Female Vertical Flue Base; 3/8"; Tinned bronze; fits maximum 2-3/4" wide flue and conductor sizes .375 to 0.500	EA	0.81
855-12T	Female Vertical Flue Base; 1/2"; Tinned bronze; fits maximum 2-3/4" wide flue and conductor sizes .375 to 0.500	EA	0.75
855-58T	Female Vertical Flue Base; 5/8"; Tinned bronze; fits maximum 2-3/4" wide flue and conductor sizes .375 to 0.500	EA	0.75
A854-12	Female Horizontal Flue Base; 1/2"; Aluminum; Base fits maximum 1" thick flue and conductor sizes 0.375 to 0.563	EA	0.73
A854-58	Female Horizontal Flue Base; 5/8"; Aluminum; Base fits maximum 1" thick flue and conductor sizes 0.375 to 0.563	EA	N/A
A855-12	Female Vertical Flue Base; 1/2"; Aluminum; fits maximum 2-3/4" wide flue and conductor sizes .375 to 0.563	EA	0.75
A855-58	Female Vertical Flue Base; 1/2"; Aluminum; Fits maximum 2-3/4" wide flue and conductor sizes .375 to 0.563	EA	0.75



Item #A855-12



Item #A854-12

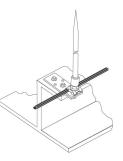
#### Adjustable (Malleable) Bases (LP-C2BASE-13)

allG offers Adjustable (malleable) Bases designed for mounting air terminals on sloped surfaces. The base can be formed for air terminals vertical positioning.

Item #	Description	Unit	Wt (lb)
843-38	Malleable Base; 3/8"; Copper; Fits Class I conductor sizes 0.292 to 0.531; UL Listed	EA	0.95
843-12	Malleable Base; 1/2"; Copper; Fits Class II conductor sizes 0.400 to 0.562; UL Listed	EA	0.95
843-58	Malleable Base; 5/8"; Copper; Fits Class II conductor sizes 0.400 to 0.562; UL Listed	EA	0.95
A843-12	Malleable Base; 1/2"; Aluminum; Fits Class I conductor sizes 0.375 thru 0.563; UL Listed	EA	0.37
A843-58	Malleable Base; 5/8"; Aluminum; Fits Class II conductor sizes 0.375 thru 0.563; UL Listed	EA	0.37
A843-12-316	Malleable Base; 1/2"; Aluminum; Fits Class I conductor sizes 0.375 thru 0.563; Includes Grade 316 stainless steel hardware; UL Listed	EA	0.37



Item #A843-12



Typical Application



## **Lightning Protection**

#### Vertical Mount Bases (LP-C2BASE-14)

allG offers Vertical Mount Bases designed for mounting air terminals to a vertical surface. The conductor connector allows for vertical coursing. Fabricated from brass or aluminum depending on your jobsite needs. \*\*Requires a Loop Clip at the bottom of base for additional support\*\*

	11		
Item #	Description	Unit	Wt (lb)
845-38	Vertical Base; 3/8"; Brass; Fits conductor sizes 0.375 to 0.500; *Requires loop clip at bottom of base for additional support	EA	0.32
845-12	Vertical Base; 1/2"; Brass; Fits conductor sizes 0.375 to 0.500; *Requires loop clip at bottom of base for additional support	EA	0.30
845-58	Vertical Base; 5/8"; Brass; Fits conductor sizes 0.375 to 0.500; *Requires loop clip at bottom of base for additional support	EA	0.28
A845-12	Vertical Base; 1/2"; Aluminum; Fits conductor sizes 0.375 to 0.500; *Requires loop clip at bottom of base for additional support	EA	0.12
A845-58	Vertical Base; 5/8"; Aluminum; Fits conductor sizes 0.375 to 0.500; *Requires loop clip at bottom of base for additional support	EA	0.12



Item #845-12



Typical Application

#### Parallel Standing Seam Mount Bases (LP-C2BASE-16)

allG offers Standing Seam Mount bases designed to mount air terminals on standing roof seams without penetrating the roof or seams, for seams up to 5/8". The conductor courses parallel to seam.

Item #	Description	Unit	Wt (lb)
850-38	Parallel Standing Seam Base; 3/8"; Bronze; Fits conductor sizes 0.375 to 0.528	EA	1.15
850-12	Parallel Standing Seam Base; 1/2"; Bronze; Fits conductor sizes 0.375 to 0.528	EA	1.10
850-58	Parallel Standing Seam Base; 5/8"; Bronze; Fits conductor sizes 0.375 to 0.528	EA	1.05
A850-12	Parallel Standing Seam Base; 1/2"; Aluminum; Fits conductor sizes 0.375 to 0.562	EA	0.25
A850-58	Parallel Standing Seam Base; 5/8"; Aluminum; Fits conductor sizes 0.375 to 0.562	EA	0.25



Item# A850-12

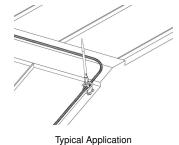
## Standing Seam Mount Bases (LP-C2BASE-15b)

allG offers Standing Seam Mount Bases that can be rotated to route conductor with the seam or against the seam. The copper bases use a stainless steel mount bracket which allows for compatibility with all roof types. The aluminum bases use an aluminum mount bracket. Also available in tinned upon request.

Item #	Description	Unit	Wt (lb)
C852-38	Standing Seam Base; 3/8"; Copper/bronze; Fits conductor sizes 0.375 to 0.500; UL Listed	EA	N/A
C852-12	Standing Seam Base; 1/2"; Copper/bronze; Fits conductor sizes 0.375 to 0.500; UL Listed	EA	N/A
852-38	Standing Seam Base; 3/8"; Stainless steel/bronze; Fits conductor sizes 0.375 to 0.500; UL Listed	EA	1.02
852-2S-38	Standing Seam Base; 3/8"; Stainless steel/ bronze; Fits conductor sizes 0.375 to 0.500; Base has bolts on both sides for centering; UL Listed and fits up to 1.5" wide "T" seam.	EA	1.20
852-12	Standing Seam Base; 1/2"; Stainless steel/bronze; Fits conductor sizes 0.375 to 0.500; UL Listed	EA	1.00
852-2S-12	Standing Seam Base; 1/2"; Stainless steel/ bronze; Fits conductor sizes 0.375 to 0.500; Base has bolts on both sides for centering and fits up to 1.5" wide "T" seam; UL Listed	EA	N/A
852-58	Standing Seam Base; 5/8"; Stainless steel/bronze; Fits conductor sizes 0.375 to 0.500; UL Listed	EA	0.98
A852-12	Standing Seam Base; 1/2"; Aluminum; Fits conductor sizes 0.500 to 0.625; UL Listed	EA	0.74
A852-2S-12	Standing Seam Base; 1/2"; Aluminum; Fits conductor sizes 0.500 to 0.625; Base has bolts on both sides for centering; UL Listed	EA	0.80
A852-58	Standing Seam Base; 5/8"; Aluminum; Fits conductor sizes 0.500 to 0.625; UL Listed	EA	0.72
A852-2S-58	Standing Seam Base; 5/8"; Aluminum; Fits conductor sizes 0.500 to 0.625; Base has bolts on both sides for centering; UL Listed	EA	0.80



Item# A852-12



## **Lightning Protection**

#### Horizontal Pipe Bases (LP-C2BASE-35)

allG offers Horizontal Pipe Bases designed for mounting horizontal pipes, railings, or other round objects. The base has a 2-way bolt type conductor connector which allows parallel or perpendicular conductor coursing on the top side of the pipe and is fabricated from bronze or aluminum.

Item #	Description	Unit	Wt (lb)
858-38-114-2	Horizontal Pipe Base; 3/8"; Bronze; Fits conductor sizes up to 0.563; Fits 1-1/4" to 2" maximum diameter round objects	EA	0.90
858-38-2-212	Horizontal Pipe Base; 3/8"; Bronze; Fits conductor sizes up to 0.563; Fits 2" to 2-1/2" maximum diameter round objects	EA	0.95
858-12-114-2	Horizontal Pipe Base; 1/2"; Bronze; Fits conductor sizes up to 0.563; Fits 1-1/4" to 2" maximum diameter round objects	EA	0.90
858-12-2-212	Horizontal Pipe Base; 1/2"; Bronze; Fits conductor sizes up to 0.563; Fits 2" to 2-1/2" maximum diameter round objects	EA	0.95
A858-12-114-2	Horizontal Pipe Base; 1/2"; Aluminum; Fits conductor sizes up to 0.563; Fits 1-1/4" - 2" maximum diameter round objects	EA	0.60
A858-12-2-212	Horizontal Pipe Base; 1/2"; Aluminum; Fits conductor sizes up to 0.563; Fits 2" to 2-1/2" maximum diameter round objects	EA	0.65
A858-58-114-2	Horizontal Pipe Base; 5/8"; Aluminum; Fits conductor sizes up to 0.563; Fits 1-1/4" - 2" maximum diameter round objects; UL Listed	EA	0.60
A858-58-2-212	Horizontal Pipe Base; 5/8"; Aluminum; Fits conductor sizes up to 0.563; Fits 2" to 2-1/2" maximum diameter round objects	EA	0.65



Item #A858-12-2-212



Item #858-12-2-212



## **Lightning Protection**

P:800.950.7960 | sales@allGfab.com

#### Universal Pipe Rail Mount Bases (LP-SABASE-02)

allG offers Universal Pipe Rail Mount Bases that will mount air terminals and conductors to both horizontal and vertical pipes. The cast clamp base has a stainless steel U-bolt for mounting air terminals on pipes, rails, or other round objects where a conductor connector is required. These based are available in bronze, tinned bronze, and aluminum.

Item #	Description		Wt (lb)
1640-34-114	Universal Pipe Base; Bronze; Fits 3/8", 5/8", & 1/2" air terminals; Fits conductor sizes 0.292 to 0.528; Fits 3/4" to 1-1/4" OD; Allows for both vertical & horizontal mounting	EA	0.64
1640-114-2	Universal Pipe Base; Bronze; Fits 3/8", 5/8", & 1/2" air terminals; Fits conductor sizes 0.292 to 0.528; Fits 1-1/4" to 2" OD; Allows for both vertical & horizontal mounting	EA	0.72
1640-2-212	Universal Pipe Base; Bronze; Fits 3/8", 5/8", & 1/2" air terminals; Fits conductor sizes 0.292 to 0.528; Fits 2" to 2-1/2" OD; Allows for both vertical & horizontal mounting	EA	0.75
1640-212-334	Universal Pipe Base; Bronze; Fits 3/8", 5/8", & 1/2" air terminals; Fits conductor sizes 0.292 to 0.528; Fits 2-1/2" to 3-3/4" OD; Allows for both vertical & horizontal mounting	EA	0.85
1640-312-434	Universal Pipe Base; Bronze; Fits 3/8", 5/8", & 1/2" air terminals; Fits conductor sizes 0.292 to 0.528; Fits 3-1/2" to 4-3/4" OD; Allows for both vertical & horizontal mounting	EA	0.98
1640-412-634	Universal Pipe Base; Bronze; Fits 3/8", 5/8", & 1/2" air terminals; Fits conductor sizes 0.292 to 0.528; Fits 4-1/2" to 6-3/4" OD; Allows for both vertical & horizontal mounting	EA	1.14
1640-712-834	Universal Pipe Base; Bronze; Fits 3/8", 5/8", & 1/2" air terminals; Fits conductor sizes 0.292 to 0.528; Fits 7-1/2" to 8-3/4" OD; Allows for both vertical & horizontal mounting	EA	1.50
1640-834-1034	Universal Pipe Base; Bronze; Fits 3/8", 5/8", & 1/2" air terminals; Fits conductor sizes 0.292 to 0.528; Fits 8-3/4" to 10-3/4" OD; Allows for both vertical & horizontal mounting	EA	1.75
1640-1034-1234	Universal Pipe Base; Bronze; Fits 3/8", 5/8", & 1/2" air terminals; Fits conductor sizes 0.292 to 0.528; Fits 10-3/4" to 12-3/4" OD; Allows for both vertical & horizontal mounting	EA	2.00
1640T-34-114	Universal Pipe Base; Tinned bronze; Fits 3/8", 5/8", & 1/2" air terminals; Fits conductor sizes 0.292 to 0.528; fits 3/4" to 1-1/4" OD; Allows for both vertical & horizontal mounting	EA	0.64
1640T-114-2	Universal Pipe Base; Tinned bronze; Fits 3/8", 5/8", & 1/2" air terminals; Fits conductor sizes 0.292 to 0.528; Fits 1-1/4" to 2" OD; Allows for both vertical & horizontal mounting	EA	0.72
1640T-2-212	Universal Pipe Base; Tinned bronze; Fits 3/8", 5/8", & 1/2" air terminals; Fits conductor sizes 0.292 to 0.528; Fits 2" to 2-1/2" OD; Allows for both vertical & horizontal mounting	EA	0.75
1640T-212-334	Universal Pipe Base; Tinned bronze; Fits 3/8", 5/8", & 1/2" air terminals; Fits conductor sizes 0.292 to 0.528; Fits 2-1/2" to 3-3/4" OD; Allows for both vertical & horizontal mounting	EA	0.85
1640T-312-434	Universal Pipe Base; Tinned bronze; Fits 3/8", 5/8", & 1/2" air terminals; Fits conductor sizes 0.292 to 0.528; Fits 3-1/2" to 4-3/4" OD; Allows for both vertical & horizontal mounting	EA	0.98
1640T-412-634	Universal Pipe Base; Tinned bronze; Fits 3/8", 5/8", & 1/2" air terminals; Fits conductor sizes 0.292 to 0.528; Fits 4-1/2" to 6-3/4" OD; Allows for both vertical & horizontal mounting	EA	1.14
1640T-712-834	Universal Pipe Base; Tinned bronze; Fits 3/8", 5/8", & 1/2" air terminals; Fits conductor sizes 0.292 to 0.528; Fits 7-1/2" to 8-3/4" OD; Allows for both vertical & horizontal mounting	EA	1.50
1640T-834-1034	Universal Pipe Base; Tinned bronze; Fits 3/8", 5/8", & 1/2" air terminals; Fits conductor sizes 0.292 to 0.528; Fits 8-3/4" to 10-3/4" OD; Allows for both vertical & horizontal mounting	EA	1.75
1640T-1034-1234	Universal Pipe Base; Tinned bronze; Fits 3/8", 5/8", & 1/2" air terminals; Fits conductor sizes 0.292 to 0.528; Fits 10-3/4" to 12-3/4" OD; Allows for both vertical & horizontal mounting	EA	2.00
A1640-34-114	Universal Pipe Base; Aluminum; Fits 1/2" & 5/8" air terminals; Fits conductor sizes 0.292 to 0.528; Fits 3/4" to 1-1/4" OD; Allows for both vertical & horizontal mounting	EA	0.30
A1640-114-2	Universal Pipe Base; Aluminum; Fits 1/2" & 5/8" air terminals; Fits conductor sizes 0.292 to 0.528; Fits 1-1/4" to 2" OD; Allows for both vertical & horizontal mounting UL Listed	EA	0.40
A1640-2-212	Universal Pipe Base; Aluminum; Fits 1/2" & 5/8" air terminals; Fits conductor sizes 0.292 to 0.528; Fits 2" to 2-1/2" OD; Allows for both vertical & horizontal mounting	EA	0.40
A1640-212-334	Universal Pipe Base; Aluminum; Fits 1/2" & 5/8" air terminals; Fits conductor sizes 0.292 to 0.528; Fits 2-1/2" to 3-3/4" OD; Allows for both vertical & horizontal mounting	EA	0.45
A1640-312-434	Universal Pipe Base; Aluminum; Fits 1/2" & 5/8" air terminals; Fits conductor sizes 0.292 to 0.528; Fits 3-1/2" to 4-3/4" OD; Allows for both vertical & horizontal mounting	EA	0.50
A1640-412-634	Universal Pipe Base; Aluminum; Fits 1/2" & 5/8" air terminals; Fits conductor sizes 0.292 to 0.528; Fits 4-1/2" to 6-3/4" OD; Allows for both vertical & horizontal mounting	EA	0.70
A1640-712-834	Universal Pipe Base; Aluminum; Fits 1/2" & 5/8" air terminals; Fits conductor sizes 0.292 to 0.528; Fits 7-1/2" to 8-3/4" OD; Allows for both vertical & horizontal mounting	EA	N/A
A1640-834-1034	Universal Pipe Base; Aluminum; Fits 1/2" & 5/8" air terminals; Fits conductor sizes 0.292 to 0.528; Fits 8-3/4" to 10-3/4" OD; Allows for both vertical & horizontal mounting	EA	N/A
A1640-1034-1234		EA	N/A



Item #A1640-114-2

**Typical Application** 

#### Vertical Round Base - Bronze & Tinned (HW-UBT-04)

allG offers a variety of U-Bolts made of bronze or tinned bronze. These U-Bolts are rust-resistant and other sizes are available upon request. Bronze u-bolts are ideal for supporting air terminals on vertical pipe masts or conduit mounted lights, etc.

Item #	Description	Unit	Wt (lb)
1330	U-Bolt Connector; Bronze; Fits 1/2" to 1-7/16" max diameter with 1 round object 0.375 - 0.500 max cable diameter	EA	0.56
1331	U-Bolt Connector; Bronze; Fits 1/2" to 1-1/4" max diameter with 1 round object 0.250 to 0.750 max cable diameter	EA	0.60
1332	U-Bolt Connector; Bronze; Fits 1" to 2-1/8" max diameter with 1 round object 0.375 - 0.500 max cable diameter	EA	1.05
1333	U-Bolt Connector; Bronze; Fits 2" to 3-3/16" max diameter with 1 round object 0.375 - 0.500 max cable diameter	EA	1.65
1334	U-Bolt Connector; Bronze; Fits 3-5/8" to 4-3/16" max diameter with 1 round object 0.375 - 0.500 max cable diameter	EA	2.30
1331T	U-Bolt Connector; Tinned bronze; Fits 1/2" to 1-1/4" max diameter with 1 round object 0.250 - 0.750 max cable diameter	EA	0.60
1332T	U-Bolt Connector; Tinned bronze; Fits 1" to 2-1/8" max diameter with 1 round object 0.375-0.500 max cable diameter	EA	1.05
1333T	U-Bolt Connector; Tinned bronze; Fits 2" to 3-3/16" max diameter with 1 round object 0.375 - 0.500 max cable diameter	EA	1.65

## Vertical Round Base - Aluminum (LP-C2BASE-37)

allG offers a variety of Aluminum U-Bolt clamps. Other sizes are available upon request. These U-Bolts are ideal for supporting air terminals on vertical pipe masts or conduit mounted lights, etc.

Item #	Description	Unit	Wt (lb)
A1330	U-Bolt Connector; Aluminum; Fits 1/2" to 1-7/16" max diameter with 1 round object 0.375 to 0.562 max cable diameter	EA	0.20
A1331	U-Bolt Connector; Aluminum; Fits 1/2" to 1-1/4" max diameter with 1 round object 0.250 to 0.750 max cable diameter	EA	0.30
A1332	U-Bolt Connector; Aluminum; Fits 1" to 2-1/8" max diameter with 1 round object 0.375 to 0.562 max cable diameter	EA	0.36
A1334	U-Bolt Connector; Aluminum; Fits 3-5/8" to 4-3/16" max diameter with 1 round object 0.375 to 0.562 max cable diameter	EA	1.00

## Cone/Dome Mount Base (LP-C2BASE-26)

allG offers Cone/Dome Mount bases that are designed to mount air terminals on dome or cone-shaped structures. The stainless steel mounting brackets mold easily to a wide variety of objects. Each base ncludes a bolt type conductor connector.

Item #	Description	Unit	Wt (lb)
888-38	Heavy Duty Cone/Dome Base; Bronze/stainless steel; For use with 3/8" air terminals; Fits conductor sizes 0.292 to 0.528	EA	1.00
888-12	Heavy Duty Cone/Dome Base; Bronze/stainless steel; For use with 1/2" air terminals; Fits conductor sizes 0.292 to 0.528	EA	1.00
888-58	Heavy Duty Cone/Dome Base; Bronze/stainless steel; For use with 5/8" air terminals; Fits conductor sizes 0.292 to 0.528	EA	1.00
A888-12	Heavy Duty Cone/Dome Base; Aluminum/stainless steel; For use with 1/2" air terminals; Fits conductor sizes 0.292 to 0.528	EA	0.79
A888-58	Heavy Duty Cone/Dome Base; Aluminum/stainless steel; For use with 5/8" air terminals; Fits conductor sizes 0.292 to 0.528	EA	0.79

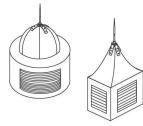
61



Item #1330







Typical Application





For updated information, visit allGfab.com



## **Lightning Protection**

Crimp Ridge Mount Bases (LP-C1BASE-01A)

allG offers Crimp Ridge Mount Bases that feature a 2" wide ridge base with a crimp type conductor connector. The base can be field adjusted for any roof pitch. Offered in aluminum and copper configurations, each ridge base includes an air terminal adaptor.

			•
Item #	Description	Unit	Wt (lb)
1410-38	Crimp Ridge Base; Copper; 3/8" adapter for air terminal	EA	0.58
1410-12	Crimp Ridge Base; Copper; 1/2" adapter for air terminal	EA	0.58
1410-58	Crimp Ridge Base; Copper; 5/8" adapter for air terminal	EA	0.58
A1410-12	Crimp Ridge Base; Aluminum; 1/2" adapter for air terminal	EA	0.26
A1410-58	Crimp Ridge Base; Aluminum; 5/8" adapter for air terminal	EA	0.26

# Item #1410-12

P: 800.950.7960 | sales@allGfab.com

Typical Application

## Concealed Ridge Mount Bases (LP-C1BASE-02)

allG offers Concealed Ridge Mount Bases which feature a 2" wide ridge base with crimp type conductor connector. These bases are ideal for use in new construction where the base and conductor can be concealed. The base includes an adapter for the air terminal.

Item #	Description	Unit	Wt (lb)
1415-38	Concealed Ridge Base; Copper; 3/8" adapter for air terminal	EA	0.69
1415-12	Concealed Ridge Base; Copper; 1/2" adapter for air terminal	EA	0.69
1415-58	Concealed Ridge Base; Copper; 5/8" adapter for air terminal	EA	0.72
A1415-12	Concealed Ridge Base; Aluminum; 1/2" adapter for air terminal	EA	0.31
A1415-58	Concealed Ridge Base; Aluminum; 5/8" adapter for air terminal	EA	0.33

## Crimp Flat Surface Mount Bases (LP-C1BASE-03)

allG offers Crimp Flat Surface Mount Bases that feature a 2" wide base for top, flat, or corner mounting (includes adapter for air terminal).

Item #	Description	Unit	Wt (lb)	
1420-38	Crimp Flat Surface Mount Base; Copper; 3/8" adapter for air terminal; Fits conductor sizes 129 thru 268	EA	0.47	
1420-12	Crimp Flat Surface Mount Base; Copper; 1/2" adapter for air terminal; Fits conductor sizes 129 thru 268	EA	0.47	
1420-58	Crimp Flat Surface Mount Base; Copper; 5/8" adapter for air terminal; Fits conductor sizes 129 thru 268	EA	0.50	
A1420-12	Crimp Flat Surface Mount Base; Aluminum; 1/2" adapter for air terminal; Fits conductor sizes A124 thru A128	EA	0.17	
A1420-58	Crimp Flat Surface Mount Base; Aluminum; 5/8" adapter for air terminal; Fits conductor sizes A124 thru A128	EA	0.19	



allG offers Crimp Adhesive Mount Bases that are ideal for use on flat roofs and other areas where surface cannot be penetrated. The base includes an adapter for the air terminal.

Item #	Description	Unit	Wt (lb)
1425-38	Crimp Adhesive Mount Base; Copper; 3/8" adapter for air terminal; Fits conductor sizes 129 thru 268	EA	0.53
1425-12	Crimp Adhesive Mount Base; Copper; 1/2" adapter for air terminal; Fits conductor sizes 129 thru 268	EA	0.53
1425-58	Crimp Adhesive Mount Base; Copper; 5/8" adapter for air terminal; Fits conductor sizes 129 thru 268	EA	0.56
A1425-12	Crimp Adhesive Mount Base; Aluminum; 1/2" adapter for air terminal; Fits conductor sizes A124 thru A128	EA	0.22
A1425-58	Crimp Adhesive Mount Base; Aluminum; 5/8" adapter for air terminal; Fits conductor sizes A124 thru A128	EA	0.24

## Crimp Side Mount Bases (LP-C1BASE-08)

allG offers Crimp Side Mount Bases and feature female air terminal threads and crimp type conductor connector.

Item #	Description	Unit	Wt (lb)
1455-38	Side Mount Base; Bronze; 3/8" thread; Fits conductor sizes 129 thru 268	EA	0.34
1455-12	Side Mount Base; Bronze; 1/2" thread; Fits conductor sizes 129 thru 268	EA	0.42
A1455-12	Side Mount Base; Aluminum; 1/2" thread; Fits conductor sizes A124 thru A128	EA	0.15



Item# A1425-12

Item #1455-12



Item #1415-12 & A1415-12



Item# A1420-12

## **Lightning Protection**

#### Horizontal Pipe Point Mount Bases (LP-SABASE-01)

allG offers Horizontal Pipe Point Mount Bases that include stainless steel U-bolt for mounting air terminals on pipes, rails, or other round objects where a conductor connector is not required.

Item #	Description	Unit	Wt (lb)
1630-12	Horizontal Pipe Base; Bronze; 1/2" thread; Fits pipe range 1" to 2" OD	EA	0.69
1630-58	Horizontal Pipe Base; Bronze; 5/8" thread; Fits pipe range 1" to 2" OD; UL Listed	EA	N/A
A1630-12	Horizontal Pipe Base Top Mount; Aluminum; 1/2" thread; Fits pipe range 1" to 2" OD	EA	0.22
A1630-58	Horizontal Pipe Base Top Mount; Aluminum; 5/8" thread; Fits pipe range 1" to 2" OD; UL Listed	EA	0.22



Item #A1630-12

Wt (lb)

0.86

0.30

0.30

Unit

EA

EA

ΕA

Typical Application

Item #A1600-58

## Top Mount Bases (LP-SABASE-04)

allG offers Top Mount Bases designed for ease of use and at competitive pricing.

Item #	Description	Unit	Wt (lb)
1600-38	Stamped Top Mount Vent Base; Copper; Brass point adapter for 3/8" air terminals; UL Listed	EA	0.50
1600-12	Stamped Top Mount Vent Base; Copper; Brass point adapter for 1/2" air terminals; UL Listed	EA	0.50
1600-58	Stamped Top Mount Vent Base; Copper; Brass point adapter for 5/8" air terminals; UL Listed	EA	0.50
1620-38	Malleable Bump Back Vent Base; Bronze; Female threads for 3/8" air terminal; UL Listed	EA	0.31
1620-12	Malleable Bump Back Vent Base; Bronze; Female threads for 1/2" air terminal; UL Listed	EA	0.31
A1600-12	Point Mount; Aluminum; Non-malleable; 3 square inch point mount; 1/2" female threads; UL Listed	EA	0.07
A1600-58	Point Mount; Aluminum; Non-malleable; 3 square inch point mount; 5/8" female threads; UL labeled	EA	0.07
A1620-12	Malleable Vent Base; Aluminum; Female threads for 1/2" air terminal; UL Listed	EA	0.13
A1620-58	Malleable Vent Base; Aluminum; Female threads for 5/8" air terminal; UL Listed	EA	0.13

## Side Mount Bases (LP-SABASE-04a)

Description

Item #

1670-12

A1670-12

A1670-58

allG offers Side Mount Bases for ease of use and at competitive pricing.

Female Extended Point Mount Bases (LP-SABASE-04b)

Extended Female Vent Base: Bronze: 1/2" air terminal

Extended Female Vent Base; Aluminum; 1/2" air terminal

Extended Female Vent Base; Aluminum; 5/8" air terminal

Item #	Description	Unit	Wt (lb)
1625-38	Side Mount Vent Base; Bronze; Female threads for 3/8" air terminal	EA	0.47
1625-12	Side Mount Vent Base; Bronze; Female threads for 1/2" air terminal	EA	0.47
A1625-12	Side Mount Vent Base; Aluminum; Female threads for 1/2" air terminal	EA	0.20
A1625-58	Side Mount Vent Base; Aluminum; Female threads for 5/8" air terminal	EA	0.18



Item #A1625-12



Item #A1670-12

For updated information, visit allGfab.com



## **Lightning Protection**

#### Thru Wall Assembly (LP-TWTR-01)

allG offers Thru Wall Assembly designed for penetration, which can be easily sealed while maintaining low resistance grounding. Stainless steel hardware and sealing washers are included, but also sold seperately for your convenience.

Item #	Description	Unit	Wt (lb)
2300	Thru Wall Assembly; 18"; Bronze copper to copper; 1/2" brass threaded rod; Fits conductor sizes 0.292 to 0.528	EA	1.92
A2300	Thru Wall Assembly; 18"; Aluminum to aluminum; 1/2" aluminum threaded rod; Fits conductor sizes 0.292 to 0.562	EA	1.42
2301	Thru Wall Assembly; 18"; Bronze/aluminum bimetal; 1/2" stainless steel threaded rod; Fits conductor sizes 0.292 to 0.562	EA	1.72
TW-HWKIT	Thru Wall Hardware Kit; Includes 1/2" stainless hex nut, 1/2" x 1-1/4" OD stainless washer, 1/2" x 2" OD stainless fender, & 1/2" x 2" OD neoprene washer	EA	0.36

P: 800.950.7960 | sales@allGfab.com

Item #A2300

## Thru Roof Assembly-Thru the Deck Mounts (LP-TWTR-02)

allG offers Thru Roof Assembly - Thru the Deck Mounts that are designed for a thru roof penetration that can be easily sealed while maintaining low resistance grounding. Stainless steel hardware, sealing, washers, and 2" electrical PVC are included, but also sold separately for your convenience.

Item #	Description	Unit	Wt (lb)
2310	Thru Roof Assembly; 18"; bronze copper to copper; 1/2" brass threaded rod; fits conductor sizes 0.292 to 0.528	EA	2.69
A2310	Thru Roof Assembly; 18"; Aluminum to aluminum; 1/2" aluminum threaded rod; Fits conductor sizes 0.292 to 0.562	EA	2.39
2311	Thru Roof Assembly; 18"; bronze / aluminum bimetal; 1/2" stainless steel threaded rod; fits conductor sizes 0.292 to 0.562	EA	2.48
2311BM-24-3	Thru Roof Assembly; 24"; Bronze/aluminum bimetal; 1/2" Stainless steel threaded rod; 3" Cap; Fits conductor sizes 0.292 to 0.562	EA	3.75
2310-HWKIT	Thru the Deck Thru Roof Hardware Kit; Includes 1/2" stainless hex nut, 1/2" x 1-1/4" OD stainless washer, 1/2" x 2" OD stainless fender, 1/2" x 2" OD neoprene washer, 1/2" toggle wing nut, 2-1/2" PVC cap with 17/32" hole, standard brass female vertical base that fits 1/2" point	EA	1.00
A2310-HWKIT	Thru the Deck Thru Roof Hardware Kit; includes 1/2" stainless hex nut, 1/2" x 1-1/4" OD stainless washer, 1/2" x 2" OD stainless fender, 1/2" x 2" OD neoprene washer, 1/2" toggle wing nut, 2-1/2" PVC cap with 17/32" hole, standard aluminum female vertical base that fits 1/2" point	EA	0.85
2310BM-HWKIT	Thru the Deck Thru Roof Hardware Kit; Includes 1/2" stainles hex nut; 1/2" x 1-1/4" OD stainless washer; 1/2" x 2" OD stainless fender; 1/2" x 2" OD neoprene washer; 1/2" toggle wing nut, 2-1/2" PVC cap with 17/32" hole; Bimetal vertical connector	EA	1.05
2310-SUPPORT	Galvanized Steel Thru Roof Support Bracket - Includes 6"x6" Base Plate with 6" 2-7/8"OD Pipe Sleeve	EA	5.37
2312BM-212-2	Thru Roof Assembly; Bronze/aluminum bimetal; 2 - 1/2" aluminum threaded rod; 2" PVC cap; Fits conductor sizes 0.292 to 0.562	EA	0.91
2313-PC-18	Garage Thru Roof Assembly; Copper to copper connection; Poured-in-place; 1/2" x 18" brass threaded rod; 1" PVC cap; Fits conductor sizes 0.292 to 0.562	EA	2.30
2313-PIP-18	Garage Thru Roof Assembly; Copper to copper connection; Pre-cast; 1/2" x 18" brass threaded rod; 1" PVC cap; Fits conductor sizes 0.292 to 0.562	EA	1.90
2315-HWKIT	Thru Roof Hardware assembly with 1/2" brass all thread at top and 849-12-SS at bottom. Fits 1-1/4" PVC	EA	0.65
2315BM-HWKIT	Thru Roof Hardware assembly with 1/2" aluminum all thread at top and 849BM-12-SS at bottom. Fits 1-1/4" PVC	EA	0.55



Item #2311BM-24-3



Item #2313-PC-18

# **Lightning Protection**

## Thru Roof Assembly-Masonry Top Deck Mounts (LP-TWTR-03)

allG offers Thru Roof Assembly - Masonry Top Deck Mounts that are designed for a penetration that can be easily sealed while maintaining low resistance grounding. Stainless steel hardware, sealings, washers, and 2" electrical PVC are included, but also sold seperately for your convenience.

Item #	Description	Unit	Wt (lb)
2320	Masonry Thru Roof Assembly; 18"; bronze copper to copper; 1/2" brass threaded rod; fits conductor sizes 0.292 to 0.528	EA	2.74
A2320	Masonry Thru Roof Assembly; 18"; aluminum to aluminum; 1/2" aluminum threaded rod; fits conductor sizes 0.292 to 0.562	EA	2.39
2321	Masonry Thru Roof Assembly; 18"; bronze / aluminum bimetal; 1/2" stainless steel threaded rod; fits conductor sizes 0.292 to 0.562	EA	2.62
2320-HWKIT	Masonry Thru Roof Hardware Kit; includes 1/2" stainless hex nut, 1/2" x 1-1/4" OD stainless washer, 1/2" x 2" OD stainless fender, 1/2" x 2" OD neoprene washer, 1/2" drop-in anchor, 1/2" toggle wing nut, 2-1/2" PVC cap with 17/32" hole, notched 2" PVC coupler, & parallel connector without bolt	EA	1.30
2320BM-HWKIT	Bimetal Masonry Thru Roof Hardware Kit; includes 1/2" stainless hex nut, 1/2" x 1-1/4" OD stainless washer, 1/2" x 2" OD stainless fender, 1/2" x 2" neoprene washer, 1/2" drop-in anchor, 1/2" toggle wing nut, 2-1/2" PVC cap with 17/32" hole, notched 2" PVC coupler, bimetal 1/2" rod coupler, & parallel connector without bolt	EA	1.50



Item #2321

## Thru Roof Assembly with Vertical Connector (LP-TWTR-04)

allG offers Thru Roof Assembly with Vertical Connectors that are designed to make a sealed roof penetration while maintaining low resistance grounding. Stainless steel hardware and sealing washers are included.

	0		
Item #	Description	Unit	Wt (lb)
2350	Thru Roof Assembly; 18"; bronze copper to copper; 1/2" brass threaded rod; no PVC; fits conductor sizes 0.257 to 0.500	EA	1.50
A2350	Aluminum to Aluminum 18" Thru Roof Assembly; 18"; aluminum to aluminum; 1/2" aluminum threaded rod; no PVC; fits conductor sizes 0.257 to 0.562	EA	1.20
2351	Thru Roof Assembly; 18"; bronze / aluminum bimetal; 1/2" stainless steel threaded rod; no PVC; fits conductor sizes 0.257 to 0.500	EA	1.30

# ltem #2351



## Thru Roof Point Bases with Horizontal Connector (LP-TWTR-05)

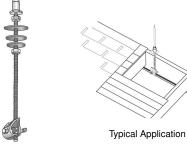
allG offers Thruroof Point Bases with Horizontal Connector that are designed to mount on the roof framing for additional support. The assembly includes an under roof nut and sealing washer.

Item #	Description	Unit	Wt (lb)
2380-38	Thru Roof Point Base; for 3/8" air terminal; 12" bronze; 1/2" brass threaded rod; fits conductor sizes 0.375 to 0.500	EA	1.34
2380-12	Thru Roof Point Base; for 1/2" air terminal; 12" bronze; 1/2" brass threaded rod; fits conductor sizes 0.375 to 0.500	EA	1.34
2380BM-12	Thru Roof Point Base; for 1/2" aluminum air terminal; 12"; bimetal; 1/2" stainless steel threaded rod; fits conductor sizes 0.375 to 0.500	EA	1.31
2380BM-58	Thru Roof Point Base; for 5/8" air terminal; 12"; bimetal; 1/2" stainless steel threaded rod; fits conductor sizes 0.375 to 0.500	EA	1.31
A2380-12	Thru Roof Point Base; for 1/2" air terminal; 12"; aluminum; 1/2" aluminum threaded rod; fits conductor sizes 0.375 to 0.500	EA	0.92
A2380-58	Thru Roof Point Base; for 5/8" air terminal; 12"; aluminum; 1/2" aluminum threaded rod; fits conductor sizes 0.375 to 0.500	EA	0.92

## Thru Roof Point Bases with Vertical Connector (LP-TWTR-06)

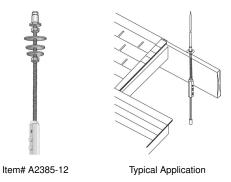
allG offers Thru Roof Point Bases with Vertical Connector that are designed to mount to the roof framing for additional support. The assembly includes and under roof nut and sealing washer.

Item #	Description	Unit	Wt (lb)
2385-38	Vertical Thru Roof Point Base; for 3/8" air terminal; 12"; bronze; 1/2" brass threaded rod; fits conductor sizes 0.375 to 0.500	EA	1.42
2385-12	Vertical Thru Roof Point Base; for 1/2" air terminal; 12"; bronze; 1/2" brass threaded rod; fits conductor sizes 0.375 to 0.500	EA	1.42
A2385-12	Vertical Thru Roof Point Base; for 1/2" air terminal; 12"; aluminum; 1/2" stainless steel threaded rod; fits conductor sizes 0.257 to 0.562	EA	1.10
A2385-58	Vertical Thru Roof Point Base; for 5/8" air terminal; 12"; aluminum; 1/2" aluminum threaded rod; fits conductor sizes 0.257 to 0.562	EA	1.15



Item# A2380-12

30-12



# **Lightning Protection**

P:800.950.7960 | sales@allGfab.com



#### Thru Roof Connector - Vertical (LP-C2BASE-15)

allG Vertical Thru Roof Connectors are used to connect air terminals to a vertical conductor. The base can also be used to connect conductors at thru roof and thru wall locations.

Item #	Description	Unit	Wt (lb)
849-38	Vertical Thru Roof Connector; Brass; Standard; Female; 3/8" air teminal; Fits conductor sizes 129/#2 solid thru 268-3/0 stranded cable; UL Listed	EA	0.28
849-12	Vertical Thru Roof Connector; Brass; Standard; Female; 1/2" air teminal; Fits conductor sizes 129/#2 solid thru 268/#3/0 stranded; UL Listed	EA	0.28
849BM-12	Vertical Thru Roof Connector; Bimetal; Copper conductor to 1/2" aluminum air teminal or threaded rod; UL Listed	EA	0.35
849BM-12-SS	Vertical Thru Roof Connector; Bimetal; Copper conductor to 1/2" aluminum air teminal or threaded rod with allen head set screws; UL Listed	EA	0.33
849-12-SS	Vertical Thru Roof Connector; Brass; Standard; Female; 1/2" air teminal; Fits conductor sizes 129/#2 solid thru 268-3/0 stranded cable with Allen head set screws; UL Listed	EA	0.26
849-58	Vertical Thru Roof Connector; Brass; Standard; Female; 5/8" air teminal; Fits conductor sizes 129/#2 solid thru 268-3/0 stranded cable; UL Listed	EA	0.28
849-121	Vertical Thru Roof Connector; Brass; Heavy duty; Female; 1/2" air teminal; Fits conductor sizes 268-4/0 solid thru 288-250MCM; UL Listed	EA	0.42
849-581	Vertical Thru Roof Connector; Brass; Heavy duty; Female; 5/8" air teminal; Fits conductor sizes 268-4/0 solid thru 288/250MCM; UL Listed	EA	0.42
A849-12	Vertical Thru Roof Connector; Aluminum; Standard; Female; 1/2" air teminal; Fits A124 thru A237 cable; UL Listed	EA	0.11
A849-12-SS	Vertical Thru Roof Connector; Aluminum; Standard; Female; 1/2" air teminal; Fits A124 thru A237 cable with Allen head set screws; UL Listed	EA	0.10
A849-58	Vertical Thru Roof Connector; Aluminum; Standard; Female; 5/8" air teminal; Fits A124 thru A237 cable; UL Listed	EA	0.16
A849-121	Vertical Thru Roof Connector; Aluminum; Heavy duty; Female; 1/2" air teminal; Fits A288 cable; UL Listed	EA	0.17
A849-581	Vertical Thru Roof Connector; Aluminum; Heavy duty; Female; 5/8" air teminal; Fits A288 cable; UL Listed	EA	0.16
849-38T	Vertical Thru Roof Connector; Tinned; Standard; Female; 3/8" air teminal; Fits conductor sizes 129/#2 solid thru 268-3/0 stranded cable; UL Listed	EA	0.30
849-12T	Vertical Thru Roof Connector; Tinned; Standard; Female; 1/2" air teminal; Fits conductor sizes 129/#2 solid thru 268-3/0 stranded cable; UL Listed	EA	0.29



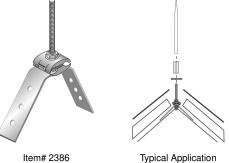
Item# 849-38

Typical Application

## Thru Roof Ridge Mount (LP-TWTR-09)

A flexible base for air terminals that are installed under the roof surface. A 1/2" x 6" stainless steel all-thread and bolt type conductor connector are provided. Sealing washers, adapters, and air terminals sold seperately.

Item #	Description	Unit	Wt (lb)
2386	Ridge Mounted Thru Roof; bronze / stainless steel; 6"; accepts copper or aluminum air terminals; **air terminals, adapters & sealing washers sold seperately**	EA	0.95



**Typical Application** 

## Thru Roof Protectors (LP-TWTR-10)

Item #	Description	Unit	Wt (lb)
2395	Thru Roof Protector; Orange with waterproof tag marked "DO NOT REMOVE"	EA	0.03
7000-2395-TAG	Tag Only; White tag with red lettering: "DO NOT REMOVE THIS IS AN ELECTRICAL GROUND IT MUST REMAIN ACCESSIBLE"	EA	0.03



Item# 2395

## **Lightning Protection**

Steel plate on underside

#### Impalement Protection (HW-TOOLS-58)

allG offers Impalement Protection devices to prevent injuries from protruding rebars. These devices feature curved steel plates and are capable of withstanding, at a minimum, the impact of a 250 pound weight dropped from a height of 10' without penetration or cracking.

Item #	Description	Unit	Wt (lb)
2393	Impalement Protection Device; Steel plated; For round objects 3/8" - 7/8" diameter	EA	0.20

## Roof Flashing (LP-TWTR-11)

allG offers Roof Flashings which slide over Thru Roof Assemblies and conform to any roof pitch; perfect for a variety of jobs! Made of EDPM or cast aluminum, these roof flashings are compounded specifically for maximum resistance to weathering due to ozone and ultraviolet light. They provide a permanent seal that controls gaseous or liquid environments to eliminate leakage and odor contamination.

Item #	Description	Unit	Wt (lb)
2750	EPDM Roof Flashing; slides over min. of 1/4" to max. of 2" thru roof assemblies; conforms to any roof pitch	EA	0.33
A2710	Cast Aluminum Sealing Cone	EA	0.14

## Connectors - Parallel (LP-C2CON-01)

allG offers cast Parallel Connectors for attaching conductor-to-conductor or conductor-to-rod. The connector provides 1-1/2" of contact and includes bolt.

Item #	Description	Unit	Wt (lb)
900	Parallel Connector; bronze; with 1-1/4" bolt; fits conductor sizes 0.292 to 0.528	EA	0.37
900T	Parallel Connector; tinned bronze; 1 bolt; fits conductor sizes 0.437 to 0.500	EA	0.39
900-1	Parallel Connector; Bronze; 1" bolt; Fits conductor sizes 0.292 to 0.528; UL Listed	EA	0.37
A900	Parallel Connector; Aluminum; 1-1/4" bolt included; Fits conductor sizes 0.292 to 0.562; UL Listed	EA	0.15

## Connectors - Parallel - Without Hardware (LP-C2CON-28)

allG offers Parallel Connectors for attaching conductor-to-conductor or conductor-to-rod. The connector provides 1-1/2" of contact. The connector is castings only, with hardware sold separately.

Item #	Description	Unit	Wt (lb)
900-2	Parallel Connector; Bronze; Without bolt; Drilled 17/32"; Fits conductor sizes 0.292 to 0.528 (with standard clearance hole); UL Listed	EA	0.30
900-2T	Parallel Connector; Tinned bronze; Without bolt; Drilled 17/32"; Fits conductor sizes 0.292 to 0.528; UL Listed	EA	0.32
A900-2	Parallel Connector; Aluminum; Bolt not included; Drilled 17/32"; Fits conductor sizes 0.292 to 0.562; UL Listed	EA	0.10

## Connectors - One Bolt Parallel with Countersunk Bolt (LP-C2CON-02)

allG offers One-Bolt Parallel Connectors with Countersunk Bolt for attaching conductor-to-conductor or conductor-to-rod. The connector provides 1-1/2" of contact. The bolt head is recessed into the connector to provide a smooth bottom surface.

Item #	Description	Unit	Wt (lb)
902	Parallel Connector; Bronze; With countersunk bolt; Fits conductor sizes 0.162 to 0.528; UL Listed	EA	0.35
902T	Parallel Connector; Tinned bronze; With countersunk bolt; Fits conductor sizes 0.162 to 0.528; UL Listed	EA	0.37
A902	Parallel Connector; Aluminum; With countersunk bolt; Fits conductor sizes 0.167 to 0.562 UL Listed	EA	0.15
902-316	Parallel Connector; Bronze; With countersunk bolt; Fits conductor sizes 0.162 to 0.528; Includes Grade 316 stainless steel hardware; UL Listed	EA	0.35
A902-316	Parallel Connector; Aluminum; With countersunk bolt; Fits conductor sizes 0.167 to 0.562; Includes Grade 316 stainless steel hardware; UL Listed	EA	0.15



Item# 902



Typical Application

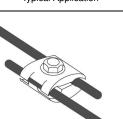


Item #2393





Item #900-1



Typical application

Wireless Site Components | Lightning Protection | Grounding Materials | Electrical Components | Safety Equipment | Contractor Supplies | Tools | Hardware



# **Lightning Protection**

#### Connectors - Two Bolt Parallel (LP-C2CON-03)

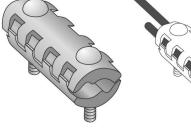
allG offers Two Bolt Parallel Connectors for attaching conductor-to-conductor, conductor-to-rod, or rod-to-rod. The connector provides 2" of contact.

	, , , , , , , , , , , , , , , , , , ,		
Item #	Description	Unit	Wt (lb)
905	Parallel Connector; Bronze; Heavy duty; 2 bolts; Fits conductor sizes 0.162 to 0.528; Rated for direct burial for earth & concrete; UL Listed	EA	0.45
905T	Parallel Connector; heavy duty; tinned bronze; 2 bolts; fits conductor sizes 0.162 to 0.528	EA	0.48
A905	Parallel Connector; Heavy duty; Aluminum; 2 bolts; Fits conductor sizes 0.162 to 0.562; UL Listed	EA	0.22
905-316	Parallel Connector; Bronze; Heavy duty; 2-bolts; Fits conductor sizes 0.162 to 0.528; Rated for direct burial for earth & concrete; Includes Grade 316 stainless steel hardware; UL Listed	EA	0.45
A905-316	Parallel Connector; Heavy duty; Aluminum; 2-bolts; Fits conductor sizes 0.162 to 0.562; Includes Grade 316 stainless steel hardware; UL Listed	EA	0.22

## Connectors - Heavy Duty Parallel (LP-C2CON-04)

allG offers Heavy Duty Parallel Connectors for attaching conductor-to-conductor, conductor-to-rod, or rod-to-rod. The connector provides 4" of contact.

Item #	Description	Unit	Wt (lb)
910	Parallel Connector; Heavy duty; Bronze; 2 bolts; Fits conductor sizes 0.162 to 0.528	EA	0.84
A910	Parallel Connector; Aluminum; Heavy duty; 2 bolts; Fits conductor sizes 0.162 to 0.562	EA	0.30



Item# 910

Item# 925

P: 800.950.7960 | sales@allGfab.com

Item# 905

**Typical Application** 

Typical Application

## Connectors - Cross-Run (LP-C2CON-10)

allG offers Cross-Run Connectors suitable for Class I and Class II lightning and grounding conductor.

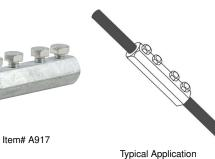
Item #	Description	Unit	Wt (lb)
925	Cross Run Connector; copper; fits conductor sizes 0.375 to 0.500: UL Listed	EA	0.59
A925	Cross Run Connector; aluminum; fits conductor sizes 0.375 to 0.500	EA	0.22
925-316	Cross Run Connector; copper; fits conductor sizes 0.375 to 0.500: includes Grade 316 stainless steel hardware; UL Listed	EA	0.59
A925-316	Cross Run Connector; aluminum; fits conductor sizes 0.375 to 0.500: includes Grade 316 stainless steel hardware; UL Listed	EA	0.22

#### Splicer - Hex Standard Straight (LP-C2CON-06)

allG offers Hex Standard Straight Splicers suitable for use on Class I & Class II lightning and grounding conductor.

Item #	Description	Unit	Wt (lb)
917	Straight Connector; Brass; Standard; Accepts 129/#2 solid thru 268-4/0 cable; UL Listed	EA	0.32
917-316	Straight Connector; Brass; Standard; Accepts 129/#2 solid thru 268-4/0 cable; Includes Grade 316 stainless steel hardware; UL Listed	EA	0.32
917-1	Straight Connector; Heavy duty; Brass; Accepts 129/#2 solid thru 288/250MCM cable; UL Listed	EA	0.53
A917	Straight Connector; Aluminum; Standard; Accepts A124 thru A237 cable; UL Listed	EA	0.16
A917-316	Straight Connector; Aluminum; Standard; Accepts A124 thru A237 cable; Includes Grade 316 stainless steel hardware; UL Listed	EA	0.16

Typical Application





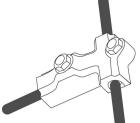
## Connectors - Heavy Duty Tee (LP-C2CON-09)

allG offers Heavy Duty Tee Connectors suitable for Class I and Class II lightning and grounding conductor.

Item #	Description	Unit	Wt (lb)
922	Tee Connector; Bronze; Heavy duty; Fits conductor sizes 0.375 to 0.500	EA	0.73
922T	Tee Connector; heavy duty; tinned bronze; fits conductor sizes 0.375 to 0.500	EA	0.73
A922	Tee Connector; Aluminum; Heavy duty; Fits conductor sizes 0.375 to 0.500	EA	0.26



Item# 927



**Lightning Protection** 

Item #922

Typical Application

Typical Application

Item# 1140BM

## Connectors - Bimetal (LP-C2CON-12)

allG offers Bimetal Connectors that are used to connect copper and aluminum cables. A special joint between the brass and aluminum allows the two metals to be connected.

Item #	Description	Unit	Wt (lb)
927	Bimetal Connector; Brass/aluminum; Straight splice; Fits conductor sizes 0.292 to 0.562; UL Listed	EA	0.36
927-316	Bimetal Connector; Brass/aluminum; Straight splice; Fits conductor sizes 0.292 to 0.562; Includes Grade 316 stainless steel hardware; UL Listed	EA	0.35

## Connectors - Secondary Lugs (LP-C2CON-27)

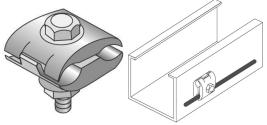
allG offers Bimetal Mini Connectors (lugs) for bonding to aluminum flat surface from copper cable.

Item #	Description	Unit	Wt (lb)
1140	Secondary Bonding Lug; Copper; 1/4" bolt hole; Fits secondary lightning conductor range 60-100 to 14-100; UL Listed	EA	0.18
1140T	Secondary Bonding Lug; Tinned copper; 1/4" bolt hole; Fits secondary lightning conductor range 60-100 to 14-100; UL Listed	EA	0.18
1140BM	Secondary Bonding Lug; Bimetal (aluminum surface to copper secondary conductor); 1/4" bolt hole; Fits secondary lightning conductor range 60-100 to 14-100; UL Listed	EA	0.14
1140BM-316	Secondary Bonding Lug; Bimetal (aluminum surface to copper secondary conductor); 1/4" bolt hole; Fits secondary lightning conductor range 60-100 to 14-100; Includes Grade 316 stainless steel hardware; UL Listed	EA	0.14
A1140	Secondary Bonding Lug; Aluminum; 1/4" bolt hole; Fits secondary lightning conductor range A40-100 to A14-100; UL Listed	EA	0.11
A1140-316	Secondary Bonding Lug; Aluminum; 1/4" bolt hole; Fits secondary lightning conductor range A40-100 to A14-100; Includes Grade 316 stainless steel hardware; UL Listed	EA	0.11

## Connectors - Bolt Thru (LP-C2CON-17)

A cast connector for attaching up to two cables to flat metal surfaces.

Item #	Description	Unit	Wt (lb)
932	Bolt Thru Connector; Bronze; Fits conductor sizes 0.292 to 0.528	EA	0.40
A932	Bolt Thru Connector; Aluminum; Fits conductor sizes 0.292 to 0.562	EA	0.18



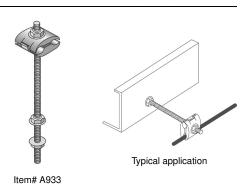
Item# A932

Typical Application

### Connector - Bolt Thru with Extension (LP-C2CON-18)

allG offers Bolt Thru Standoff Connectors for connections requiring an extension.

Item #	Description	Unit	Wt (lb)
933	Bolt Thru Standoff Connector; bronze; fits conductor sizes 0.292 to 0.528	EA	1.10
A933	Bolt Thru Standoff Connector; aluminum; fits conductor sizes 0.292 to 0.562	EA	0.85



For updated information, visit allGfab.com

## **Lightning Protection**

Connectors - Flat Metal (LP-C2CON-19)

allG offers Flat Metal Connectors that are ideal for attaching a conductor to a flat metal surface. The connector allows 1-1/2 square inches of contact to steel.

Item #	Description	Unit	Wt (lb)
935	Flat Metal Connector; Bronze; Fits conductor sizes 0.292 to 0.528; Maximum plate width 0.25"; UL Listed	EA	0.46
935T	Flat Metal Connector; Tinned bronze; Fits conductor sizes 0.292 to 0.528; Maximum plate width 0.25"	EA	0.46
A935	Flat Metal Connector; Aluminum; Fits conductor sizes 0.292 to 0.562; Maximum plate width 0.25"; UL Listed	EA	0.19

## Connectors - Heavy Duty Flat Metal (LP-C2CON-20)

allG offers Heavy Duty Flat Metal Connectors for attaching a conductor to a flat metal surface. The connector allows for 3-1/8 square inches of contact to steel.

Item #	Description	Unit	Wt (lb)
936	Flat Metal Connector; Bronze; Heavy duty; Fits conductor sizes 0.292 to 0.528; Maximum plate width 0.25"; UL Listed	EA	0.55
936-316	Flat Metal Connector; Bronze; Heavy duty; Fits conductor sizes 0.292 to 0.528; Maximum plate width 0.25"; Includes Grade 316 stainless steel hardware; UL Listed	EA	0.55
A936	Flat Metal Connector; Aluminum; Heavy duty; Fits conductor sizes 0.292 to 0.562; Maximum plate width 0.25"; UL Listed	EA	0.20
A936-316	Flat Metal Connector; Aluminum; Heavy duty; Fits conductor sizes 0.292 to 0.562; Maximum plate width 0.25"; Includes Grade 316 stainless steel hardware; UL Listed	EA	0.20

P: 800.950.7960 | sales@allGfab.com

Item# 935

Typical Application

Typical Application

## Connectors - Secondary Flat Metal (LP-C2CON-21)

allG offers Secondary Flat Metal Connectors for attaching a conductor to a flat metal surface. The conductor allows for 3/4 square inches of contact to steel.

Item #	Description	Unit	Wt (lb)
938	Secondary Flat Metal Connector; Bronze; Fits conductor sizes 0.162 to 0.375; Maximum plate width 0.25"	EA	0.20
A938	Secondary Flat Metal Connector; Aluminum; Fits conductor sizes 0.162 to 0.375; Maximum plate width 0.25"	EA	0.08

Item #938

#### Connectors - Secondary (LP-C2CON-23)

allG offers a cast connector suitable for connecting two conductors, two rods, or a conductor to a rod.

Item #	Description	Unit	Wt (lb)
940	Secondary Connector; Bronze; Fits conductor sizes 0.162 to 0.528; UL Listed	EA	0.22
940T	Secondary Connector; Tinned bronze; Fits conductor sizes 0.162 to 0.528; UL Listed	EA	0.22
A940	Secondary Parallel Connector; Aluminum; Fits conductor sizes 0.162 to 0.562; UL Listed	EA	0.11
940-316	Secondary Connector; Bronze; Fits conductor sizes 0.162 to 0.528; Includes Grade 316 stainless steel hardware; UL Listed	EA	0.22
A940-316	Secondary Parallel Connector; Aluminum; Fits conductor sizes 0.162 to 0.562; Includes Grade 316 stainless steel hardware; UL Listed	EA	0.11

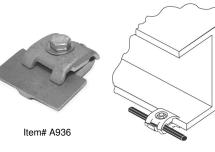


Item #940



Typical application





Wireless Site Components | Lightning Protection | Grounding Materials | Electrical Components | Safety Equipment | Contractor Supplies | Tools | Hardware

Item #A929-1

TION P: 800.950.7960 | sales@allGfab.com

## Connectors - Parallel Secondary Clamp (LP-C2CON-14)

allG offers Parallel Secondary Clamps for joining secondary bonding cables and bonding to secondary metal bodies. Available in stainless steel for copper projects, and aluminum for aluminum projects.

For updated information, visit allGfab.com

Item #	Description	Unit	Wt (lb)
929-1	Secondary Parallel Connector; Bimetal; Stainless steel; Fits both solid and stranded secondary conductors; UL Listed	EA	0.18
A929-1	Secondary Parallel Connector; Aluminum; Fits both solid & stranded secondary conductors; UL Listed	EA	0.18
929-1-316	Secondary Parallel Connector; Bimetal; Stainless steel; Fits both solid and stranded secondary conductors; Includes Grade 316 stainless steel hardware; UL Listed	EA	0.18
A929-1-316	Secondary Parallel Connector; Aluminum; Fits both solid & stranded secondary conductors; Includes Grade 316 stainless steel hardware; UL Listed	EA	0.18

## Connectors - Bimetal Parallel (LP-C2CON-29)

allG offers a bimetal parallel connector used to connect copper and aluminum cables. A stainless steel shim between the brass and aluminum allows the two metals to be connected. The connector is available with or without hardware.

Item #	Description	Unit	Wt (lb)
929-5	Parallel Clamp; Bimetal; Fits both solid & stranded lightning conductors; Includes hardware; UL Listed	EA	0.30
929-5-316	Parallel Clamp; Bimetal; Fits both solid and stranded lightning conductors; Includes Grade 316 stainless steel hardware; UL Listed	EA	0.30
929-5LH-12	Parallel Clamp; Bimetal; Fits both solid and stranded lightning conductors; Hardware not included; UL Listed	EA	0.27

## Clamps - Concealed Base (LP-C2CON-24)

allG offers Concealed Base Clamps for attaching a 1/2" air terminal to a conductor. This clamp is typically used in concealed air terminal assemblies.

Item #	Description	Unit	Wt (lb)
944	Concealed Base Clamp Only; bronze; fits conductor sizes 0.375 to 0.500	EA	0.45
A944	Concealed Base Clamp Only; aluminum; fits conductor sizes 0.375 to 0.500	EA	0.19

## Clamps - 1/2" Rod (LP-C2CON-25)

allG offers Clamps for 1/2" Rods that are ideal for connecting a conductor to a 1/2" roc					
Item #	Description	Unit	Wt (lb)		
960	Rod Clamp; Bronze; 1/2"	EA	0.34		



Item# 1505

Item# 944



Typical Application

Typical Application

Connectors - Crimp Tee (LP-CRMP-01)

allG offers stamped Crimp Tee Connectors for Class I applications.

Item #	Description	Unit	Wt (lb)
1505	Tee Connector; Copper; Crimp style; Fits conductor sizes 0.375 to 0.500 maximum diameter	EA	0.11
A1505	Tee Connector; Aluminum; Crimp style; Fits conductor sizes 0.375 to 0.500 maximum diameter	EA	0.05
1505T	Tee Connector; Tinned copper; Crimp style; Fits conductor sizes .375 to .500 maximum diameter	EA	0.13





Typical Application

Item #929-5

For updated information, visit allGfab.com

## **Lightning Protection**

P: 800.950.7960 | sales@allGfab.com



## Connectors - Crimp Parallel (LP-CRMP-02)

allG offers stamped Crimp Connectors for Class I applications.

Item #	Description	Unit	Wt (lb)
1510	Parallel Connector; Copper; Crimp style; Fits conductor sizes 0.375 to 0.500 maximum diameter	EA	0.08
A1510	Parallel Connector; Aluminum; Crimp style; Fits conductor sizes 0.375 to 0.500 maximum diameter; 20/ bag	EA	0.06
1510T	Parallel Connector; Tinned copper; Crimp style; Fits conductor sizes 0.375 to 0.500 maximum diameter	EA	0.14




**Crimp Connectors** 

**Typical Application** 

## Connectors - Crimp Straight (LP-CRMP-03)

allG offers stamped Straight Crimp Connector for Class I applications.

Item #	Description	Unit	Wt (lb)
1515	Straight Connector; Copper; Crimp style; Fits conductor sizes 0.375 to 0.500 maximum diameter	EA	0.09
1515T	Straight Connector; Tinned copper; Crimp style; Fits conductor sizes 0.375 to 0.500 maximum diameter	EA	0.12
A1515	Straight Connector; Aluminum; Crimp style; Fits conductor sizes 0.375 to 0.500 maximum diameter	EA	0.05



Item #1515

Typical Application

## **Connector - Crimps - Standard to Secondary Bonding**

## Conductor (LP-CRMP-04)

allG offers stamped Standard to Secondary Bonding Conductor Connectors for joining a Class I conductor to a secondary bonding conductor.

Item #	Description	Unit	Wt (lb)
1520	Standard to Secondary Bonding Conductor Connector; copper; crimp style; fits conductor sizes 0.162 to 0.250 maximum diameter	EA	0.07
A1520	Standard to Secondary Bonding Conductor Connector; aluminum; crimp style; fits conductor sizes 0.162 to 0.250 maximum diameter	EA	0.02

## Connectors - Crimp Bimetal Tee (LP-CRMP-05)

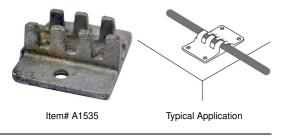
allG offers stamped Crimp Bimetal Tee Connectors suitable for joining copper and aluminum conductors.

Item #	Description	Unit	Wt (lb)
1525	Tee Connector; crimp style; copper to aluminum; copper tap with aluminum run; fits conductor sizes 0.375 to 0.500 maximum diameter	EA	0.05
A1525	Tee Connector; Crimp style; Aluminum to copper; Aluminum tap with copper run; Fits conductor sizes 0.375 to 0.500 maximum diameter	EA	0.05

## Bonding Plates - Crimp (LP-CRMP-06)

allG offers Crimp Bonding Plates for Class I applications.

Item #	Description	Unit	Wt (lb)
1535	Bonding Plate; Copper; Crimp style; Fits conductor sizes 0.375 to 0.500 maximum diameter	EA	0.22
1535T	Bonding Plate; Tinned copper; Crimp style; Fits conductor sizes 0.375 to 0.500 maximum diameter	EA	0.23
A1535	Bonding Plate; Aluminum; Crimp style; Fits conductor sizes 0.375 to 0.500 maximum diameter	EA	0.13







**Typical Application** 



Typical Application

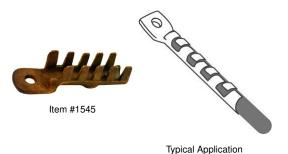
N P: 800.950.7960 | sales@allGfab.com

## **Lightning Protection**

#### Bonding Lugs - Crimp (LP-CRMP-07)

allG offers cast Crimp Lugs for Class I applications.

Item #	Description	Unit	Wt (lb)
1545	Bonding Lug; Bronze; Crimp style; Fits conductor sizes 0.250 to 0.500 maximum diameter	EA	0.14
A1545	Bonding Lug; Crimp style; Aluminum; Fits conductor sizes 0.250 to 0.500 maximum diameter	EA	0.09



Lugs - Crimp Secondary Bonding (LP-CRMP-08)

Item #	Description	Unit	Wt (lb)
1547	Secondary Bonding Lug; crimp style; bronze; fits conductor sizes 0.162 to 0.250 maximum diameter	EA	0.05
A1547	Secondary Bonding Lug; crimp style; aluminum; fits conductor sizes 0.162 to 0.250 maximum diameter	EA	0.02



Typical Application

## Connectors - Crimp Sill Cock Bonding (LP-CRMP-10)

allG offers bronze Crimp Sill Cock Bonding Connectors designed to bond a conductor to an exterior sill cock so that it can be mounted on most standard sill cocks without removal.



Typical application

#### Connectors - Heavy Duty Crimp Sill Cock Bonding (LP-CRMP-11)

A heavy-duty bronze connector designed to bond a conductor to an exterior sill cock. This connector is mounted directly on the outlet tip and includes a hose attachment fitting. A sealing washer is also included.

Item #	Description	Unit	Wt (lb)
1560	Sill Cock Bond Connector; Brass; Heavy duty; Bonds exterior water hydrant; Fits conductor sizes 0.375 to 0.500	EA	0.50
	Fits conductor sizes 0.375 to 0.500		



Item# 1560

Typical Application

#### Bonding Plates - Eight Square Inch Contact (LP-C2BP-01)

allG offers cast Bonding Plate connectors with eight (8) square inches of contact surface. This much surface contact secures the plate denying any movement or sliding. Cables connected to this plate remain stout and straight, ensuring the absolute best protection from lightning.

Item #	Description	Unit	Wt (lb)
1003	Bonding Plate; Bronze; 8-square inches of contact; Fits conductor sizes 0.292 to 0.528; UL Listed	EA	0.63
1003T	Bonding Plate; Tinned bronze; 8-square inches of contact; Fits conductor sizes 0.292 to 0.528	EA	0.64
A1003	Bonding Plate; Aluminum; 8-square inches of contact; Fits conductor sizes 0.292 to 0.562; UL Listed	EA	0.22
1003-316	Bonding Plate; Bronze; 8-square inches of contact; Fits conductor sizes 0.292 to 0.528; includes Grade 316 stainless steel hardware; UL Listed	EA	0.63
A1003-316	Bonding Plate; Aluminum; 8-square inches of contact; Fits conductor sizes 0.292 to 0.562; includes Grade 316 stainless steel hardware; UL Listed	EA	0.22



Item #1003



## **Lightning Protection**

## Bonding Plates (LP-C2BP-03)

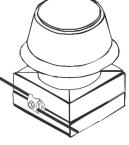
allG offers Bonding Plate connectors with five and a half (5-1/2) inches of surface contact. This much surface contact secures the plate denying any movement or sliding. Cables connected to this plate remain stout and straight, ensuring the absolute best protection from lightning.

Item #	Description	Unit	Wt (lb)
1005	Bonding Plate; Bronze; 3-square inches of contact; Fits conductor sizes 0.292 to 0.528; UL Listed	EA	0.44
1005-316	Bonding Plate; Bronze; 3-square inches of contact; Fits conductor sizes 0.292 to 0.528; Includes Grade 316 stainless steel hardware; UL Listed	EA	0.44
1005BM	Bonding Plate; Bimetal; Aluminum bonding plate/ bronze connector; 5-1/2" of contact; Fits conductor sizes 0.292 to 0.562; UL Listed	EA	0.30
1005BM-316	Bonding Plate; Bimetal; Aluminum bonding plate/ bronze connector; 5-1/2" of contact; Fits conductor sizes 0.292 to 0.562; Includes Grade 316 stainless steel hardware; UL Listed	EA	0.30
A1005	Bonding Plate; Aluminum; 5-1/2" of contact; Fits conductor sizes 0.292 to 0.562; UL Listed	EA	0.19
A1005-316	Bonding Plate; Aluminum; 5-1/2" of contact; Fits conductor sizes 0.292 to 0.562; Includes Grade 316 stainless steel hardware; UL Listed	EA	0.19



Item# A1005

P:800.950.7960 | sales@allGfab.com



Typical Application

## Bonding Plates - Malleable (LP-C2BP-04)

allG offers Bonding Plate connectors that will accept 2 conductors. The plates will fit flat surfaces or can be formed to round surfaces to provide four (4) square inches of contact.

04.14000 0.		000 0	
Item #	Description	Unit	Wt (lb)
1008	Malleable Bonding Plate; copper; fits conductor sizes 0.292 to 0.528; UL Listed	EA	0.62
A1008	Malleable Bonding Plate; Aluminum; Fits conductor sizes 0.292 to 0.562; UL Listed	EA	0.26
1009	Malleable Bonding Plate; Bimetal; Fits conductor sizes 0.292 to 0.528	EA	0.53
1008-316	Malleable Bonding Plate; copper; fits conductor sizes 0.292 to 0.528; includes Grade 316 stainless steel hardware; UL Listed	EA	0.62
A1008-316	Malleable Bonding Plate; Aluminum; Fits conductor sizes 0.292 to 0.562; includes Grade 316 stainless steel hardware; UL Listed	EA	0.26



Item# A1008



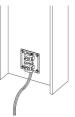
Typical Application

## Bonding Plates - Heavy Duty (LP-C2BP-06)

allG offers Bonding Plate connectors with sixteen (16) square inches of contact surface, preserving the stout, straight conductor lines and prevents movement or sliding.

•			0
Item #	Description	Unit	Wt (lb)
1010	Bonding Plate; Bronze; Heavy duty; 16 square inches of contact; Fits conductor sizes 0.375 to 0.500	EA	1.29
1010T	Bonding Plate; Tinned bronze; Heavy duty; 16 square inches of contact; Fits conductor sizes 0.375 to 0.500	EA	1.29
A1010	Bonding Plate; heavy duty; aluminum; 16 square inches of contact; fits conductor sizes 0.375 to 0.500	EA	0.46





Typical Application

## Bonding Plates - Heavy Duty Steel Flange (LP-C2BP-07)

allG offers Heavy Duty Steel Flange Bonding Plate connectors with eight (8) square inches of contact surface. The clamp will bond steel up to 1" in thickness and accept multiple conductors.

Item #	Description	Unit	Wt (lb)
1020	Flange Bonding Plate; Bronze; Heavy duty; 8 square inches of contact; Fits conductor sizes 0.292 to 0.528	EA	2.10
1020T	Flange Bonding Plate; Tinned bronze; Heavy duty; 8 square inches of contact; Fits conductor sizes 0.292 to 0.528	EA	2.00
A1020	Flange Bonding Plate; Aluminum; Heavy duty; 8 square inches of contact; Fits conductor sizes 0.292 to 0.562	EA	0.75
1020-316	Flange Bonding Plate; Bronze; Heavy duty; 8 square inches of contact; Fits conductor sizes 0.292 to 0.528; includes Grade 316 stainless steel hardware; UL Listed	EA	2.10
A1020-316	Flange Bonding Plate; Aluminum; Heavy duty; 8 square inches of contact; Fits conductor sizes 0.292 to 0.562; includes Grade 316 stainless steel hardware; UL Listed	EA	0.75



Item #1020T

Typical Application

MISSION: Serve every customer with quality products.

ON P: 800.950.7960 | sales@allGfab.com

## **Lightning Protection**

#### Bonding Plates - One Bolt Steel Flange (LP-C2BP-08)

allG offers One Bolt Steel Flange Bonding Plate connectors with four (4) square inches of contact. The clamp will bond to steel up to 1" in thickness.

Item #	Description	Unit	Wt (lb)
1021	Flange Bonding Plate; 1 bolt; bronze; 4 square inches of contact; fits conductor sizes 0.292 to 0.528	EA	1.02
A1021	Flange Bonding Plate; Aluminum; 1 bolt; 4 square inches of contact; Fits conductor sizes 0.292 to 0.562	EA	0.37



Item# A1021

Item #A1030

Typical Application

Typical Application

#### C-Clamp Steel Bonding Plates (LP-C2BP-09)

steel for bonding to surfaces up to 1" in thickness. The clamp provides eight (8) square inches of contact surface. Item # Description Unit Wt (lb) C-Clamp Steel Bonding Plate; Copper; 8 square inches of contact; Fits conductor 1030 EA 2.00 sizes 0.375 to 0.528 UL Labeled A1030 C-Clamp Steel Bonding Plate; Aluminum; 8 square inches of contact; Fits EA 1.10 conductor sizes 0.375 to 0.562 UL Labeled

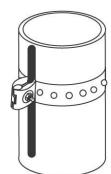
allG offers C-Clamp Steel Bonding Plates that feature heavy-duty, hot dipped galvanized

#### Strap - Ground (LP-C2BS-01)

allG offers Ground Straps that are used to bond pipes and round objects. The strap is 1" wide by 1/16" thick and is available in multiple lengths. The conductor is secured with a heavy duty cast bolt type conductor connector.

Item #	Description	Unit	Wt (lb)
1200	Bonding Strap; copper; fits 3/4" thru 2-1/2" OD; overall length is 10-13/16"; connector fits grounding conductor sizes #2 stranded - 4/0 stranded	EA	0.58
1201	Bonding Strap; Copper; Fits 2" thru 6-1/2" OD; 22-1/4" overall length; Connector fits grounding conductor sizes #2 stranded thru 4/0 stranded; UL Listed	EA	0.80
1209	Bonding Strap; Copper; Fits 6" thru 10-1/2" OD; 35-7/16" overall length; Connector fits grounding conductor sizes #2 stranded thru 4/0 stranded; UL Listed	EA	1.09
1200T	Bonding Strap; tinned copper; fits 3/4" thru 2-1/2" OD; overall length is 10-13/16"; connector fits grounding conductor sizes #2 stranded - 4/0 stranded	EA	0.58
1201T	Bonding Strap; tinned copper; fits 2" thru 6-1/2" OD; overall length is 22-1/4"; connector fits grounding conductor sizes #2 stranded - 4/0 stranded	EA	0.80
1209T	Bonding Strap; tinned copper; fits 6" thru 10-1/2" OD; overall length is 35-7/16"; connector fits grounding conductor sizes #2 stranded - 4/0 stranded	EA	1.09
A1200	Bonding Strap; aluminum; fits 3/4" thru 2-1/2" OD; overall length 10-13/16"; connector fits lightning conductor sizes A124 thru A237	EA	0.29
A1201	Bonding Strap; Aluminum; Fits 2" thru 6-1/2" OD; 22-1/4" overall length; Connector fits lightning conductor sizes A124 thru A237; UL Listed	EA	0.31
A1209	Bonding Strap; Aluminum; Fits 6" thru 10-1/2" OD; 35-7/16" overall length; Connector fits lightning conductor sizes A124 thru A237; UL Listed	EA	0.33

Item #1201



Vertical application



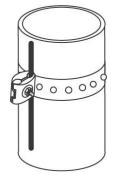
## **Lightning Protection**

P:800.950.7960 | sales@allGfab.com

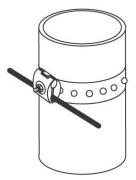
## Strap - Heavy Duty Pipe (LP-C2BS-02)

allG offers 2" wide, Heavy-Duty Pipe Straps that qualify as a water pipe bond as outlined in UL96 and UL96A.

0 = 0 07			
Item #	Description	Unit	Wt (lb)
1240	Pipe Strap; Copper; Heavy duty; Fits 2" thru 4-1/2" OD; Overall length 20-11/16"; Connector fits grounding conductor sizes #2 stranded thru 4/0 stranded	EA	1.40
1246	Pipe Strap; Copper; Heavy duty; Fits 4" thru 6-1/2" OD; Overall length 27-1/4"; Connector fits grounding conductor sizes #2 stranded thru 4/0 stranded	EA	1.65
1248	Pipe Strap; Copper; Heavy duty; Fits 6" thru 8-1/2" OD; Overall length 33-7/8"; Connector fits grounding conductor sizes #2 stranded thru 4/0 stranded	EA	1.92
1250	Pipe Strap; Copper; Heavy duty; Fits 8" thru 10-1/2" OD; Overall length 40-7/16"; Connector fits grounding conductor sizes #2 stranded thru 4/0 stranded	EA	2.18
1260	Pipe Strap; Copper; Heavy duty; Fits 10" thru 12-1/2" OD; Overall length 47"; Connector fits grounding conductor sizes #2 stranded thru 4/0 stranded	EA	2.45
A1240	Pipe Strap; Aluminum; Heavy duty; Fits 2" thru 4-1/2" OD; Overall length 20-11/16"; Connector fits lightning conductor sizes A124 thru A237	EA	0.61
A1246	Pipe Strap; Aluminum; Heavy duty; Fits 4" thru 6-1/2" OD; Overall length 27-1/4"; Connector fits lightning conductor sizes A124 thru A237	EA	0.72
A1248	Pipe Strap; Aluminum; Heavy duty; Fits 6" thru 8-1/2" OD; Overall length 33-7/8"; Connector fits lightning conductor sizes A124 thru A237	EA	0.85
A1250	Pipe Strap; Aluminum; Heavy duty; Fits 8" thru 10-1/2" OD; Overall length 40-7/16"; Connector fits lightning conductor sizes A124 thru A237	EA	0.97
A1260	Pipe Strap; Aluminum; Heavy duty; Fits 10" thru 12-1/2" OD; Overall length 47"; Connector fits lightning conductor sizes A124 thru A237	EA	1.08



Vertical application



Horizontal Application

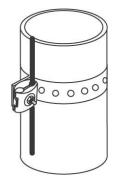
## Straps - Secondary Bonding (LP-C2BS-03)

allG offers Secondary Bonding Straps that feature 1" wide straps, and utilize a secondary cast bonding connector.

Item #	Description	Unit	Wt (lb)
1270	Secondary Bonding Strap; Copper; Fits 3/4" thru 2-1/2" OD; Overall length 10-13/16"; Connector fits grounding conductor sizes #6 solid thru 4/0 stranded	EA	0.25
1272	Secondary Bonding Strap; Copper; Fits 2" thru 6-1/2" OD; Overall length 22-1/4"; Connector fits grounding conductor sizes #6 solid thru 4/0 stranded	EA	0.32
1279	Secondary Bonding Strap; Copper; Fits 6" thru 10-1/2" OD; Overall length 35-7/16"; Connector fits grounding conductor sizes #6 solid thru 4/0 stranded	EA	0.82
1270T	Secondary Bonding Strap; Tinned copper; Fits 3/4" thru 2-1/2" OD; Overall length 10-13/16"; Connector fits grounding conductor sizes #6 solid thru 4/0 stranded	EA	0.25
1272T	Secondary Bonding Strap; Tinned copper; Fits 2" thru 6-1/2" OD; Overall length 22-1/4"; Connector fits grounding conductor sizes #6 solid thru 4/0 stranded	EA	0.32
1279T	Secondary Bonding Strap; Tinned copper; Fits 2" thru 10-1/2" OD; Overall length 35-7/16"; Connector fits grounding conductor sizes #6 solid thru 4/0 stranded	EA	0.82
A1270	Secondary Bonding Strap; Aluminum; Fits 3/4" thru 2-1/2" OD; Overall length 10-13/16"; Connector fits lightning conductor sizes A124 thru A237	EA	0.16
A1272	Secondary Bonding Strap; Aluminum; Fits 2" thru 6-1/2" OD; Overall length 22-1/4"; Connector fits lightning conductor sizes A124 thru A237	EA	0.23
A1279	Secondary Bonding Strap; Aluminum; Fits 6" thru 10-1/2" OD; Overall length 35-7/16"; Connector fits lightning conductor sizes A124 thru A237	EA	0.34



Item# 1279



Vertical application

P: 800.950.7960 | sales@allGfab.com

## **Lightning Protection**

## Rebar Bonding Ground Assembly (LP-TWTR-07)

allG offers Rebar Bonding Ground Assembly that includes 4' of copper/tinned copper conductor exothermically welded or mechanically bolted to 4' of #5 (5/8" diameter) reinforcing steel. The assembly may be wire-tied to the reinforcing steel in foundations, footings, or concrete slabs. Other sizes available upon request.

Item #	Description	Unit	Wt (lb)
2398-168-4	Rebar Bonding Ground Assembly; Mechanically clamped; (4') 28-strand of 16 ga Class I copper tail	EA	6.00
2398-228-4	Rebar Bonding Ground Assembly; mechanically clamped; 28 strands of 14 ga Class II copper tail (4')	EA	6.90
2398-4/0-4	Rebar Bonding Ground Assembly; Mechanically clamped; 4/0 copper tail (4')	EA	7.00
2399-168-4	Rebar Bonding Ground Assembly; exothermically welded; 28 strands of 16 ga copper tail (4')	EA	5.15
2399-168T-4	Rebar Bonding Ground Assembly; exothermically welded; 28 strands of 16 ga tinned copper tail (4')	EA	5.15
2399-228-4	Rebar Bonding Ground Assembly; exothermically welded; 28 strands of 14 ga Class II copper tail (4')	EA	5.90
2399-228T-4	Rebar Bonding Ground Assembly; exothermically welded; 28 strands of 14 ga Class II tinned copper tail (4')	EA	5.90
2399-2STR-4	Rebar Bonding Ground Assembly; exothermically welded; #2 stranded copper tail (4')	EA	5.42
2399-2STRT-4	Rebar Bonding Ground Assembly; exothermically welded; #2 stranded tinned copper tail (4')	EA	5.42
2399-2STR-10	Rebar Bonding Ground Assembly; exothermically welded; #2 stranded copper tail (10')	EA	6.20
2399-1/0-4	Rebar Bonding Ground Assembly; exothermically welded; 1/0 copper tail (4')	EA	5.50
2399-2/0-4	Rebar Bonding Ground Assembly; exothermically welded; 2/0 copper tail (4')	EA	6.00
2399-2/0-10	Rebar Bonding Ground Assembly; exothermically welded; 2/0 copper tail (10')	EA	2.50
2399-3/0-4	Rebar Bonding Ground Assembly; exothermically welded; 3/0 copper tail (4')	EA	6.45
2399-3/0-8	Rebar Bonding Ground Assembly; exothermically welded; 3/0 copper tail (8')	EA	8.50
2399-3/0-15	Rebar Bonding Ground Assembly; exothermically welded; 3/0 copper tail (15')	EA	12.15
2399-3/0-20	Rebar Bonding Ground Assembly; exothermically welded; 3/0 copper tail (20')	EA	14.75
2399-3/0T-4	Rebar Bonding Ground Assembly; exothermically welded; 3/0 tinned copper tail (4')	EA	6.50
2399-4/0-4	Rebar Bonding Ground Assembly; exothermically welded; 4/0 copper tail (4')	EA	7.00
2399-4/0-10	Rebar Bonding Ground Assembly; exothermically welded; 4/0 copper tail (10')	EA	10.50
2399-4/0-15	Rebar Bonding Ground Assembly; exothermically welded; 4/0 copper tail (15')	EA	13.80
2399-4/0T-4	Rebar Bonding Ground Assembly; exothermically welded; 4/0 tinned copper tail (4')	EA	7.00
2399-4/0T-10	Rebar Bonding Ground Assembly; exothermically welded; 4/0 tinned copper tail (10')	EA	10.50
2399-500-4	Rebar Bonding Ground Assembly; exothermically welded; 500 MCM bare copper tail (4')	EA	10.50
2399-168-20	Rebar Bonding Ground Assembly; exothermically welded; 28 strands of 16 ga copper tail (20')	EA	8.80
2399-228-10	Rebar Bonding Ground Assembly; exothermically welded; 28 strands of 14 ga Class II copper tail (10')	EA	8.00
2399-350-4	Rebar Bonding Ground Assembly; exothermically welded; 350 MCM bare copper tail (4')	EA	8.50



Item #2399-168-4



Item #2398-228-4

## Concrete Roof Pavers (LP-PAVERS)

allG offers Concrete Roof Pavers that are ideal for attaching loop clips and air terminal bases. They are available with or without anchors (the anchors will accept #10 to #12 size screws).

Item #	Description	Unit	Wt (lb)
5112	Roof Paver; concrete; round; 7-1/2" x 1-1/2"; with #10 lead anchor for loop clips	EA	5.80
5116	Roof Paver; concrete; round; 10" x 1-1/2"; (2) #10 lead anchors; fits ALT Part #817 series of bases	EA	9.50





P:800.950.7960 | sales@allGfab.com

## **Lightning Protection**

#### Conductor Supports - Adhesive (LP-SPT-04)

allG offers Adhesive Conductor Supports for mounting on flat roofs with adhesives. Available in aluminum and copper, these supports are designed to be used on surfaces which cannnot be penetrated with fasteners.

Item #	Description	Unit	Wt (lb)
2510	Conductor Support; Copper; Adhesive; Maximum conductor size 0.528; 100/bag	EA	0.09
A2510	Conductor Support; Aluminum; Adhesive; Maximum conductor size 0.562; 100/bag	EA	0.04
2510T	Tinned Copper Adhesive Conductor Support - Overall Size 2-1/4" x 3-1/2" - Maximum Conductor Size .528	EA	0.09

## Conductor Supports - Heavy Duty Adhesive (LP-SPT-05)

allG offers Heavy Duty Conductor Supports for mounting with adhesive on flat roof and other surfaces that cannot be penetrated with fasteners.

Item #	Description	Unit	Wt (lb)
2520	Adhesive Conductor Support; Bronze; Heavy duty; Diameter 3-1/8"; Maximum conductor size 0.500	EA	0.30
2520T	Adhesive Conductor Support; Tinned Bronze; Heavy duty; Diameter 3-1/8"; Maximum conductor size 0.500	EA	N/A
A2520	Adhesive Conductor Support; Aluminum; Heavy duty; 3-1/8" diameter; Maximum conductor size 0.500	EA	0.10

## Conductor Supports - Adhesive Stand-Offs (LP-SPT-SO)

allG offers Adhesive Stand-Off Conductor Supports for mounting on flat roofs with adhesives. Available in aluminum and copper, these supports are designed to be used on surfaces which cannnot be penetrated with fasteners.

Item #	Description	Unit	Wt (lb)
C2515	Stand Off Conductor Support; Copper; 2" Tall; Adhesive; Accepts loop clips & screws (sold seperately)	EA	0.40
2515	Stand Off Conductor Support; Stainless steel; 2" Tall; Adhesive; Accepts loop clips & screws (sold seperately)	EA	0.47
A2515	Stand Off Conductor Support; Aluminum; 2" Tall; Adhesive; Accepts loop clips & screws (sold seperately)	EA	0.15
2515-9	Stand Off Conductor Support; Stainless steel; 9" Tall; Adhesive; Accepts loop clips & screws (sold seperately)	EA	1.33
A2515-9	Stand Off Conductor Support; Aluminum; 9" Tall; Adhesive; Accepts loop clips & screws (sold seperately)	EA	0.42
A2515-BR-2	Stand Off Base Riser Support; Aluminum; Adhesive; Accepts A817* base (base sold separately)	EA	0.60



Item #A2515



Item #A2515-9

## Loops - Conductor Nail (LP-LOOP-01)

Item #	Description	Unit	Wt (lb)
2410	Nail Loop; Copper; 3/8" loop width; 5/32" hole size; Maximum conductor size 0.375"; Sold 100/bag	EA	0.01
A2410	Nail Loop; Aluminum; 1/2" loop width; 5/32" hole size; Maximum conductor size 0.375"; 100/Bag	EA	0.01
2410T	Nail Loop; Tinned copper; 3/8" loop width; 5/32" hole size; Maximum conductor size 0.375"; Sold 100/Bag	EA	0.01



Item# A2410

Typical Application



Item #2510

## **Lightning Protection**



P: 800.950.7960 | sales@allGfab.com



Typical application

## Lightning Protection

Loops - Copper 3/4" OD (LP-LOOP-10)

Item #	Description	Unit	Wt (lb)
2495	Conductor Loop; copper; 1" loop width; 5/16" hole size; maximum conductor size 0.750"	EA	0.07

## Heavy Duty One Bolt (LP-SPT-02)

allG offers Heavy Duty One Bolt Standing Seam Supports for heavy duty jobsite solutions! Screws and loop clips sold seperately.

Item #	Description	Unit	Wt (lb)
2474	Standing Seam Conductor Support; Stainless steel/ bronze; Heavy duty; 1-Bolt; Fits up to 1" wide seam & Class I & II lightning protection conductors	EA	0.25
A2474	Standing Seam Conductor Support; Stainless steel & aluminum; Heavy Duty; 1-bolt; Fits up to 1" wide seam & Class I & II lightning protection conductors	EA	0.25
2474-2S	Standing Seam Conductor Support; Stainless steel/ bronze; Heavy duty; (1) bolt on each side; Fits up to 1.5" wide seam & Class I & II lightning protection conductors	EA	0.30

## Heavy Duty Two Bolt (LP-SPT-HD2B)

allG offers Heavy Duty Two Bolt Standing Seam Supports for heavy duty jobsite solutions! Screws and loop clips sold seperately.

Item #	Description	Unit	Wt (lb)
2475	Heavy Duty Standing Seam Conductor Support; stainless steel & copper; 2-bolt; fits up to 1" wide standing seam or beam; fits Class I & Class II lightning protection conductors	EA	0.40



Item #2474



Item #2475

#### Economy (LP-SPT-ECO)

allG offers Economy Standing Seam Supports for your jobsite solutions!

Item #	Description	Unit	Wt (lb)
2472-516	Support Clamp; Brass; Fits seams up to 5/16" wide with 5/32" hole; Screws & loop clips sold seperately	EA	0.11
2472-12	Support Clamp; Brass; Fits seams up to 1/2" wide with 5/32" hole; Screws & loop clips sold seperately	EA	0.11
A2472-316	Standing Seam Clip; Aluminum; Fits seams up to 3/16" wide; Includes vinyl safety tip; Clip accepts standard tek screw & loop clip; Screws & loop clips sold seperately	EA	0.06
A2472-12	Standing Seam Clip; Aluminum; Fits flanges up to 1/2" wide with 5/32" hole; Screws & loop clips sold seperately	EA	0.05
A2472-S5E	Standing Seam Clip; Aluminum; Fits seams up to .30" wide; 1.18" x .98" x 1.97"; Model S-5-E with M10 holes; Screws & loop clips sold separately	EA	0.25
A2472-S5U-M	Standing Seam Clip; Mini; Aluminum; Fits seams up to 0.40" wide; 1.5" x 1.5" x 1.18"; Model S-5-U Mini with M8 holes; Screws & loop clips sold separately	EA	0.25
A2472-S5N-M	Standing Seam Clip; Mini; Aluminum; Fits seams up to 0.56" wide; 1.69" x 1.57" x 1.18"; Model S-5-N Mini with M8-1.25" holes; Screws & loop clips sold separately	EA	0.28



Item #2472-516

N P: 800.950.7960 | sales@allGfab.com

#### Universal (LP-SPT-UNI)

allG offers Universal Standing Seam Supports for your jobsite solutions! Screws and loop clips sold seperately.

Item #	Description	Unit	Wt (lb)
A2473-58	Standing Seam Channel Clip; Aluminum; Fits seams up to 5/8" wide; Clip accepts standard Tek screw & loop clip; Screws & loop clips sold seperately	EA	0.05
A2473-118	Standing Seam Channel Clip; Aluminum; Fits seams 5/8" to 1-1/8" wide; Clip accepts standard Tek screw & loop clip; Screws & loop clips sold seperately	EA	0.15

## Center Mount (LP-SPT-CM)

allG offers Center Mount Standing Seam Supports for your jobsite solutions! Screws and loop clips sold seperately.

Item #	Description	Unit	Wt (lb)
A2473-2S-58	Standing Seam Channel Clip; Aluminum; Fits seams up to 5/8" wide; Clip accepts standard Tek screw & loop clip; Bolts are on both sides for centering; Screws & loop clips sold seperately	EA	0.06
A2473-2S-118	Standing Seam Channel Clip; Aluminum; Fits seams 5/8" to 1-1/8" wide; Clip accepts standard Tek screw & loop clip; Bolts are on both sides for centering; Screws & loop clips sold seperately	EA	0.20



Item #A2473-2S-58

Item #A2473-2S-118

#### Cable Guards - PVC & Copper (GC-CONSP-09)

allG offers PVC and Copper Cable Guards that provide an excellent means of concealing and protecting lightning conductors and cables. Available in a variety of colors and styles.

Item #	Description	Unit	Wt (lb)
2631	PVC Cable Guard; 3/4" ID x 8' length; Molded; UL V0-94 compliant; White	EA	0.96
2632	PVC Cable Guard; 3/4" ID x 8' length; Molded; UL V0-94 compliant; lvory	EA	0.96
2633	PVC Cable Guard; 3/4" ID x 8' length; Molded; UL V0-94 compliant; Red	EA	0.96
2634	PVC Cable Guard; 3/4" ID x 8' length; Molded; UL V0-94 compliant; Brown	EA	0.96
2635	PVC Cable Guard; 3/4" ID x 8' length; Molded; UL V0-94 compliant; Gray	EA	0.96
2635-112	PVC Cable Guard; 1-1/2" ID x 8' length; Molded; UL V0-94 compliant; Gray	EA	2.12
2650-12	PVC Pipe Cable Guard; 1/2" x 10'; Gray; Includes (3) one hole stainless steel straps & anchors for securing to wall	EA	1.81
2650-34	PVC Pipe Cable Guard; 3/4" x 10'; Gray; Includes (5) one hole stainless steel straps & anchors for securing to wall	EA	2.41
2650-1	PVC Cable Guard; 10' x 1" wide; Gray; Includes (3) one hole stainless steel straps & anchors for securing to wall	EA	3.41



Item #2635



Item #2650-12 (less hardware kit)

## **Residential Main Electrical Service Surge Protection Device**

(LP-TVSS-18) allG offers Residential Main Electrical Service Surge Protection Devices (SPD) that meet UL 1449 3rd Edition requirements

Description	Unit	Wt (lb)
The allG Thor Systems Surge Protection Device; 120/240 single phase 3 wire; Inside unit; Meets UL 1449 3rd Edition	EA	2.00
The allG Thor Systems Surge Protection Device; 120/240 single phase 3 wire; Weather tight; Outside unit; Meets UL 1449 3rd Edition	EA	2.00
Flush Mount Plate to fit allG's THOR-120/240-IU Surge Protection Device	EA	0.40
	The allG Thor Systems Surge Protection Device; 120/240 single phase 3 wire; Inside unit; Meets UL 1449 3rd Edition The allG Thor Systems Surge Protection Device; 120/240 single phase 3 wire; Weather tight; Outside unit; Meets UL 1449 3rd Edition Flush Mount Plate to fit allG's THOR-120/240-IU Surge Protection	The allG Thor Systems Surge Protection Device; 120/240 single phase 3 wire; Inside unit; Meets UL 1449 3rd Edition       EA         The allG Thor Systems Surge Protection Device; 120/240 single phase 3 wire; Weather tight; Outside unit; Meets UL 1449 3rd Edition       EA         Flush Mount Plate to fit allG's THOR-120/240-IU Surge Protection       EA



Item #A2473-58

For updated information, visit allGfab.com





## **Lightning Protection**

## Commercial Main Electrical Service Surge Protection Device (LP-TVSS-19)

allG offers Commercial Main Electrical Service Surge Protection Devices (SPD) that meet UL 1449 3rd Edition requirements.

Item #	Description	Unit	Wt (lb)
120208-3	SPD Panel Unit; 3 phase 120/208V, 4W+G, 50ka per phase; Meets or exceeds UL 1449	EA	2.00
120240-1	SPD Panel Unit; Single phase 120/240V; 3W+G split; 50ka per phase	EA	2.00
120240-3D	SPD Panel Unit; 3 phase 120/240V; 4W+G Delta; 50ka per phase	EA	2.00
277480-3	SPD Panel Unit; 3 phase; 277/480V; 4W+G, 50ka per phase	EA	2.00
208Y/120-3	SPD Panel Unit; 3 phase 208Y/120; 4W+G ; 250ka per phase	EA	24.00
480-3D	Emerson SPD Panel Unit; 3 Phase 480V, 3W+G Delta, 50ka per Phase	EA	2.00
480-3D-SPDee	SPDee SPD Panel Unit; 3-Phase 480V; 3W+G Delta; 50ka per phase; UL listed	EA	N/A



Item# 120208-3

## Equipment Panel/Dedicated Circuit Surge Protection Device (LP-TVSS-EPDC)

allG offers Electrical Panel/Dedicated Circuit Surge Protection Devices (SPD) that meet UL 1449 3rd Edition requirements.

Item #	Description	Unit	Wt (lb)
DTK-120HW	Equipment Panel/Dedicated Circuit Surge Protector	EA	0.50




Item #DTK-120HW

#### Coaxial & Cable Television Protectors (LP-TVSS-04)

allG offers Coaxial and Cable Television Protectors that provide a cost-effective means of protecting equipment from surge voltage damage. These devices are designed to protect the coax connected equipment from sudden surges or lightning strikes.

Item #	Description	Unit	Wt (lb)
IS-75F-C1	Polyphaser Broadband Coaxial Protector	EA	0.10
IS-B50LN-C0	Polyphaser Broadband Coaxial Protector (Replacemnt for IS-B50LN-C1)	EA	0.30
AGXZ+15FTF-A	Coaxial Lightning Protector; configured with TNC female connectors for RF operating between 0 to 50 MHz; 15 vdc pass	EA	0.50
IX-1T	PolyPhaser Single Pair Telephone Cable Protector; replaced IS-SPTL with IX-1T, same unit	EA	0.20
IX-2T	PolyPhaser Dual Pair Telephone Cable Protector	EA	0.30
MDS+24-F-F	PolyPhaser Satellite System Protector; 24 Vdc; 75 ohm configured with F female connectors for 300 MHz to 2.5 GHz signals	EA	0.50
APG-BNFNM-090	Gas Tube Arrestor; 90V; 45-2170 MHz, with interface types N female bulkhead & N male	EA	0.35





Item# 4030

Item# IS-B50LN-C1

For updated information, visit allGfab.com

allG offers Surge Protectors for DSL, satelite systems, cable televisions, and home audio/video systems. Please see chart below to protect all of your electronics!

P: 800.950.7960 | sales@allGfab.com

Item #	Description	Unit	Wt (lb)
M2	Max 2 Mutiline Use AC ProtectionModel MD2	EA	0.65
M2A20	Max 2 Single Outlet 20-Amp High Surrent Protection	EA	0.78
M2C	Max 2 Coax, Use Audio/Video ProtectionModel MD2-C	EA	0.65
M2T	Max 2 Tel Home/Office ProtectionModel MD2-TL	EA	0.65
M4-EX	6 Outlet Standard Surge Suppressor Plug Strip	EA	3.50
M8-EX	Panamax Premium 8 Outlet Surge Suppressor Plug Strip	EA	3.50
M8-AV	Panamax 8 Outlet Home Entertainment Plug Strip with Automatic Voltage Monitoring 3 Universal Connectors for Cable, Satellite and Antenna	EA	4.00
M8AVPRO	Premium Panamax 8 Outlet Home Entertainment Plug Strip with Automatic Voltage Monitoring, 2 Telephone Lines, 3 Universal Connectors for Cable, Satellite and Antenna (HDTV)	EA	4.00

## Copper Globes (LP-ORN-CB)

allG offers beautiful Copper Globes that will enhance any lightning protection system, both commercial and residential. Please note each globe purchased requires (2) allG Part #5850-\* to hold their position on the air terminal.

Item #	Description	Unit	Wt (lb)
5890-304P	Large and Small Ornamental Globe Set; Set of two: (1) 2" & (1) 4" diameter polished copper; Must be purchased by the set	EA	0.40

## Glass Globes (LP-ORN-GB)

allG offers beautiful Glass Globes that will enhance any lightning protection system, both commercial and residential. With the colors available, you can mix and match to bring beauty and functionality to your protection components. Please note each globe purchased requires (2) allG Part #5850-\* to hold their position on the air terminal. These beautiful glass globes measure 4-1/2" in diameter and include 5/8" copper or aluminum end caps.

Item #	Description	Unit	Wt (lb)
5805-COBALT	Ornamental Glass Globe; 4-1/2" in diameter; Includes copper end caps; Cobalt blue	EA	1.50
5805-EMERALD	Ornamental Glass Globe; 4-1/2" in diameter; Includes copper end caps; Emerald green	EA	1.50
5805-RUBY	Ornamental Glass Globe; 4-1/2" in diameter; Includes copper end caps; Ruby	EA	1.50
5805-WHITE	Ornamental Glass Globe; 4-1/2" in diameter; Includes copper end caps; Milk white	EA	1.50
A5805-COBALT	Ornamental Glass Globe; 4-1/2" in diameter; Includes aluminum end caps; Cobalt blue	EA	1.50
A5805-EMERALD	Ornamental Glass Globe; 4-1/2" in diameter; Includes aluminum end caps; Emerald green	EA	1.50
A5805-RUBY	Ornamental Glass Globe; 4-1/2" in diameter; Includes aluminum end caps; Ruby	EA	1.50
A5805-WHITE	Ornamental Glass Globe; 4-1/2" in diameter; Includes aluminum end caps; Milk white	EA	1.50

Wireless Site Components | Lightning Protection | Grounding Materials | Electrical Components | Safety Equipment | Contractor Supplies | Tools | Hardware

83











#### P: 800.950.7960 | sales@allGfab.com



## **Lightning Protection**

#### **Ornamental Support Rings** (LP-ORN-SUP)

allG offers Ornamental Support Rings to hold the position of the ornamental globes on the air terminals. Each globe purchased requires (2) support rings; one for the top and one for the bottom. These support rings prevent movement of the ornamental globes due to wind, gravity, hail, etc.

Item #	Description	Unit	Wt (lb)
5850-12	Support Ring for Decorative Globes; Brass; For 1/2" air terminal	EA	0.15
5850-38	Support Ring for Decorative Globes; Brass; For 3/8" air terminal	EA	0.15
5850-58	Support Ring for Decorative Globes; Brass; For 5/8" air terminal	EA	0.10
A5850-12	Support Ring for Decorative Globes; Aluminum; For 1/2" air terminal	EA	0.05
A5850-58	Support Ring for Decorative Globes; Aluminum; For 5/8" air terminal	EA	0.04



Item #5850-12

Item #A5850-58

#### Weathervanes (LP-ORN-WV)

allG offers beautiful Weathervanes available in a variety of sizes and finishes. Each weathervane includes Assembly Rod, Directional Set, and Spacer Globes (see photo to right). Able to withstand a direct strike, these weathervanes are sure to compliment any structure, residential or commercial. Contact allG today to get yours!

Item #	Description	Unit	Wt (lb)
5890-501P	Rooster Weathervane; Polished copper; 25" L x 19" H	EA	12.00
5890-501V1	Rooster Weathervane; Blue verde copper; 25" L x 19" H x 23" wingspan	EA	12.00
5890-515P	Large Rooster Weathervane; Polished copper; 27" L x 25" H	EA	13.00
5890-548P	Country Doctor Weathervane; Polished copper; 26" L x 14" H	EA	13.00
5890-560PA	Labrador Retriever Weathervane; Polished copper; With arrow; 23" L x 17" H	EA	N/A
5890-580PA	Horse with Arrow Weathervane; Polished copper; 45" L x 18" H	EA	21.00
5890-611SP	Small Arrow Weathervane; Polished copper; 23" L x 15" H	EA	11.00
5890-616P	Jumbo Barn Rooster Weathervane; Polished copper; 37" L x 32" H	EA	40.00
5890-968P	White Tail Buck Weathervane; Polished copper; 33" L x 23" H	EA	13.00
5890-667P	American Flag Weathervane; Polished copper; 31" L x 15" H	EA	16.00
5890-715	Morgana Finial; Polished copper; 53"	EA	17.00
5890-742	Victoria Finial; Polished copper; 27"	EA	9.00
5890-743	Victoria Finial; Polished copper; 39"	EA	17.00
5890-9509VI	Pelican Weathervane; Blue verde copper; 26" L x 44" H x 26" wingspan	EA	10.00
5890-9557PA	Moose Weathervane; Polished copper; With arrow; 24" L x 22" H	EA	13.00
5890-955P	Smithsonian Eagle Weathervane; Polished copper; 23" L x 20" H x 23" wingspan	EA	19.00
5890-956P	Large Smithsonian Eagle Weathervane; Polished copper; 41" L x 32" H x 34" wingspan	EA	65.00
5890-955V1	Smithsonian Eagle Weathervane; Blue verde copper; 23" L x 20" H x 23" wingspan	EA	19.00
5890-9605P	Landing Duck Weathervane; Polished copper; 19" L x 17" H x 23" wingspan	EA	13.00
5890-9605V1	Landing Duck Weathervane; Blue verde copper; 19" L x 17" H x 23" wingspan	EA	13.00
5890-9642P	Victorian Arrow Weathervane; Polished copper; 32" L x 25" H	EA	12.00
5890-9699PA	Soaring Hawk Weathervane; Polished copper finish; 30" L x 29" H x 40" wingspan (assembled size)	EA	N/A
5890-00069	Country Doctor Weathervane; Black; 12.5" L x 6.25" H	EA	4.00
5890-00074	Horse Accent Weathervane; Black; 10.5" L x 7" H	EA	N/A
5890-45114	46" Full Bodied Horse Weathervane; verdigris copper; includes adjustable roof mount	EA	15.00



Assembly Rod, Directional Set, & Spacer Globes

#### **Ornamental Vanes** (LP-ORN-VANES)

allG offers beautiful Ornamental Vanes that will enhance any lightning protection system, both commercial and residential; providing beauty and functionality to your protection components. While able to withstand a direct strike, they also add a decorative element to your structure and still keep you protected.

Item #	Description	Unit	Wt (lb)
5815-262	Compass Vane; Fits 5/8" air terminals	EA	0.90
5815-263	Solid Arrow Vane; 18"; Fits 5/8" air terminals	EA	0.40



DN P: 800.950.7960 | sales@allGfab.com

## **Lightning Protection**

#### Finials - Rounded Hollow Decorative (LP-ORN-FIN-03)

allG offers beautiful Hollow Finials that will enhance any lightning protection system. These finials are able to withstand a direct strike, but are lightweight and economical. They are easy to install and have a beautiful rounded "bell" to add elegance to your roofline. With different sizes available, you are sure to enhance your structure with these one-of-a-kind jewels.

Item #	Description	Unit	Wt (lb)
5860-25-PC	Hollow Finial; Polished copper; 25" with 3/8" solid copper air terminal; Base sold separately	EA	2.75
5860-38-PC	Hollow Finial; Polished copper; 38" with 1/2" solid copper air terminal; Base sold separately	EA	3.98
5860-50-PC	Hollow Finial; Polished copper; 50" with 1/2" solid copper air terminal; Base sold separately	EA	5.30

## Finials - Round Solid Decorative (LP-ORN-FIN-01)

Item #	Description	Unit	Wt (lb)
5860-16-12	Solid Finial; Bronze; 16" tall; Largest section is 2.25" diameter; 1/2" internal threads for mounting	EA	3.00
5860-27	Solid Finial; Bronze; 27" tall; Largest section is 4.5" diameter; 1/2" internal threads for mounting; MUST use a 5860-BASE-4 for mount support (sold separately)	EA	20.00
5860-48	Solid Finial; Bronze; 48" tall; Largest section is 9" diameter; 1" diameter x 24" length mounting rod; 1" collar for mounting; MUST use a 5860-BASE-6 for mount support (sold separately)	EA	61.80
5860-16-12T	Solid Finial; Tinned bronze; 16" tall; Largest section is 2.25" diameter; 1/2" internal threads for mounting	EA	5.06
5860-27T	Solid Finial; Tinned bronze; 27" tall; Largest section is 4.5" diameter; 1/2" internal threads for mounting; MUST use a 5860-BASE-4 for mount support (sold separately)	EA	21.49
5860-48T	Solid Finial; Tinned bronze; 48" tall; Largest section is 9" diameter; 1" diameter x 24" length mounting rod; 1" collar for mounting; MUST use a 5860-BASE-6 for mount support (sold separately)	EA	65.00
A5860-16-12	Solid Finial; Aluminum; 16" tall; 2.25" diameter at largest section; 1/2" internal threads for mounting	EA	1.00
A5860-27	Solid Finial; Aluminum; 27" tall, Largest section is 4.5" diameter; Includes internal 1/2" threads for mounting; MUST use A5860-BASE-4 for mount support (sold separately)	EA	9.00
A5860-48	Solid Finial; Aluminum; 48" tall; Largest section is 9" diameter; 1" diameter x 24" length mounting rod attached; 1" collar for mounting; MUST use a A5860-BASE-6 for mount support (sold separately)	EA	21.92



Items 5860-16-12T, 5860-16-12

## Finials - Flat Sided Solid Dectorative (LP-ORN-FIN-02)

Item #	Description	Unit	Wt (lb)
5863-30	Solid Finial; cast bronze; 30" tall; largest section is 4.5" in diameter; 1/2" threaded mounting rod; includes stainless steel nut & washer	EA	12.00
5863-30T	Solid Finial; tinned cast bronze; 30" tall; largest section is 4.5" in diameter; 1/2" threaded mounting rod; includes stainless steel nut & washer	EA	13.00
A5863-30	Solid Finial; aluminum; 30" tall; largest section is 4.5" in diameter; 1/2" threaded mounting rod; includes stainless steel nut & washer	EA	4.00

## 4" Decorative Bases (LP-ORN-DB-01)

An allG 4" decorative base is required to mount 27" solid decorative finials.

Item #	Description	Unit	Wt (lb)
5860-BASE-4	Support Base; Decorative copper; 4" x 4"; For 27" bronze finials	EA	1.93
A5860-BASE-4	Support Base; for 27" aluminum finials; 4" x 4"; decorative aluminum	EA	0.62

## 6" Decorative Bases (LP-ORN-DB-02)

allG offers 6" Decorative Bases is required to mount 48" solid decorative finials.	
--	--

Item #	Description	Unit	Wt (lb)
5860-BASE-6	Support Base; Decorative copper; 6" x 6"; For 48" bronze finials	EA	4.11
A5860-BASE-6	Support Base; For 48" aluminum finials; 6" x 6"; decorative aluminum	EA	1.33



Item# 5860-BASE-6

## **Lightning Protection**

## Snap Clips (LP-SPT-08)

allG offers Snap Clip Conductor Supports that provide an easy attachment of conductors to the flanges of structural shapes. See item descriptions for ranges of flange and conductor sizes.

Item #	Description	Unit	Wt (lb)
2480-SC2C	Caddy Snap Clip; Flange conductor support; Fits flanges 1/16" thru 3/16" thick & conductors 0.375 thru 0.437 diameter	EA	0.01
2480-SC4D	Caddy Snap Clip; Flange conductor support; Fits flanges 3/16" thru 9/32" thick & conductors 0.468 thru 0.562 diameter	EA	0.01

## Wire - Guy (LP-OVHD-WIRE1)

allG offers Guy Wire designed to add stability to free-standing structures.

Item #	Description	Unit	Wt (lb)
4886-38G	Guy Wire; EHS galvanized; 3/8"; 7-strand; 0.120 diameter; 273 lbs/1000 feet	FT	0.27
4886-716G	Guy Wire; EHS galvanized; 7/16"; 7-strand; 0.145 diameter; 399 lbs/1000 feet	FT	0.40
4886-12G	Guy Wire; EHS galvanized; 1/2"; 7-strand; 0.165 diameter; 517 lbs/1000 feet	FT	0.52
4886-58G	Guy Wire; EHS galvanized; 5/8"; 19-strand; 0.125 diameter; 796 lbs/1000 feet	FT	0.80
4886-78G	Guy Wire; EHS galvanized; 7/8"; 9-strand; 0.177 diameter; 1581 lbs/1000 feet	FT	1.58

#### Copper Conductors (LP-OVHD-COND-C1-1.3)

Description	Unit	Wt (lb)
Overhead Lightning Protection Conductor; Copper clad steel; #2; 7-strand of #10; 0.306 overall diameter; Weighs 203.7 lbs/1000'	FT	0.20
Overhead Lightning Protection Conductor; Copper clad steel; #1; 7-strand of #8; 0.385 overall diameter; Weighs 323.9 lbs/1000'	FT	0.32
Overhead Lightning Protection Conductor; Copper clad steel; 1/0; 7-strand of #7; 0.433 overall diameter; Weighs 408.4 lbs/1000'	FT	0.41
Overhead Lightning Protection Conductor; Copper clad steel; 250 MCM; 19-strand of #9 AWG; 40% soft drawn ground conductor; Weighs 700 lbs/1000'; 0.572" overall diameter	FT	0.70
	Overhead Lightning Protection Conductor; Copper clad steel; #2; 7-strand of #10; 0.306         overall diameter; Weighs 203.7 lbs/1000'         Overhead Lightning Protection Conductor; Copper clad steel; #1; 7-strand of #8; 0.385         overall diameter; Weighs 323.9 lbs/1000'         Overhead Lightning Protection Conductor; Copper clad steel; 1/0; 7-strand of #7; 0.433         overall diameter; Weighs 408.4 lbs/1000'         Overhead Lightning Protection Conductor; Copper clad steel; 1/0; 7-strand of #7; 0.433         overall diameter; Weighs 408.4 lbs/1000'         Overhead Lightning Protection Conductor; Copper clad steel; 250 MCM; 19-strand of #9	Overhead Lightning Protection Conductor; Copper clad steel; #2; 7-strand of #10; 0.306         FT           overall diameter; Weighs 203.7 lbs/1000'         FT           Overhead Lightning Protection Conductor; Copper clad steel; #1; 7-strand of #8; 0.385         FT           overall diameter; Weighs 323.9 lbs/1000'         FT           Overhead Lightning Protection Conductor; Copper clad steel; #1; 7-strand of #7; 0.433         FT           overall diameter; Weighs 408.4 lbs/1000'         FT           Overhead Lightning Protection Conductor; Copper clad steel; 250 MCM; 19-strand of #9         FT



Item# 4886-12G



Item# CCSW-2

## Shackles (LP-OVHD-SHACKLE)

allG offers Screw & Bolt Pin Anchor Shackles that are heat-treated and have loads based on a safety factor of 6-to-1. The size, working load limit, and trademark are permanently marked on all shackles.

Item #	Description	Unit	Wt (lb)
4891-12G-BP	Crosby Shackle; 1/2" galvanized; Screw pin type; 2-ton work load limit	EA	0.77
4891-58G-BP	Crosby Shackle; Galvanized; 5/8"; Screw pin; 3.25 ton work load limit	EA	1.51
4891-34G-BP	Crosby Shackle; Galvanized; 3/4"; Screw pin; 4.75 ton work load limit	EA	2.46
4891-38G-SPIM	Screw Pin Safety Anchor Shackle; Galvanized; 3/8"; 1 ton work load limit	EA	0.30

Bolt Pin Shackles

Screw Pin Shackles

#### Thimbles (LP-OVHD-THIMBLE)

allG offers Wire Rope Thimbles that have a galvanized finish and are recommended for light duty applications. Made in the USA.

Item #	Description	Unit	Wt (lb)
4894-38G	Wire Rope Thimble; 3/8"; Galvanized; Standard duty open pattern; MADE in USA	EA	0.09
4894-12G	Wire Rope Thimble; 1/2"; Galvanized; Standard duty closed; MADE in USA	EA	0.17
4894-58G	Wire Rope Thimble; 5/8"; Galvanized; Standard duty closed; MADE in USA	EA	0.30
4894-34G	Wire Rope Thimble; 3/4"; Galvanized; Standard duty closed; MADE in USA	EA	0.40





MISSION: Serve every customer with quality products.







P: 800.950.7960 | sales@allGfab.com





P: 800.950.7960 | sales@allGfab.com

## **Lightning Protection**

87

#### Turnbuckles (LP-OVHD-TBUCKLE)

allG offers Drop Forged Turnbuckles with maximum load ratings based on a straight vertical lift in a gradually increasing manner. These turnbuckles meet the performance requirements of ASTM Specification F1145-92 Type 1 Grade1. Made in the USA.

Item #	Description	Unit	Wt (lb)
4890-129G	Jaw & Eye Turnbuckle; Galvanized; 1/2" threads x 9" body; 6" of adjustemt; 2200 lb max load limit; MADE in USA	EA	1.99
4890-1212G	Jaw & Eye Turnbuckle; Galvanized; 1/2" threads x 12" body; 9" of adjustemt; 2200 lb max load limit; MADE in USA	EA	2.25
4890-589G	Jaw & Eye Turnbuckle; Galvanized; 5/8" threads x 9" body; 6" of adjustemt; 3500 lb max load limit; MADE in USA	EA	3.28
4890-5812G	Jaw & Eye Turnbuckle; Galvanized; 5/8" threads x 12" body; 9" of adjustemt; 3500 lb max load limit; MADE in USA	EA	4.02
4890-349G	Jaw & Eye Turnbuckle; Galvanized; 3/4" threads x 9" body; 6" of adjustemt; 5200 lb max load limit; MADE in USA	EA	5.23
4890-3412G	Jaw & Eye Turnbuckle; Galvanized; 3/4" threads x 12" body; 9" of adjustment; 5200 lb max load limit; MADE in USA	EA	6.03

Item #4890-1212G

#### Rope Clips (LP-OVHD-RPCLIP)

allG offers Wire Rope Clips that feature the "Chicago" trademark embossed on all forged steel clip bases. This identification symbolizes rope clips manufactured to rigid specifications. Component parts are galvanized. Made in the USA.

Item #	Description	Unit	Wt (lb)
4892-38G	Wire Rope Clip; 3/8"; Galvanized malleable iron; Fits up to (2) 7/16" (0.4375) diameter wires; MADE in USA	EA	0.19
4892-12G	Wire Rope Clip; 1/2"; Galvanized malleable iron; Fits up to (2) 1/2" (0.500) diameter wires; MADE in USA	EA	0.33
4892-58G	Wire Rope Clip; 5/8"; Galvanized malleable iron; Fits up to (2) 5/8" (0.625) diameter wires; MADE in USA	EA	0.56
4892-34G	Wire Rope Clip; 3/4"; Galvanized malleable iron; Fits up to (2) 3/4" (0.75) diameter wires; MADE in USA	EA	0.81
4892-78G	Wire Rope U-Bolt Clip; 7/8"; Galvanized malleable iron; Fits up to (2) 7/8" (0.875) diameter wires; MADE in USA	EA	1.40
4892-1G	Wire Rope Clip; 1"; Galvanized malleable iron; Fits up to (2) 1" diameter wires; MADE in USA	EA	N/A



Item #4892-12G


#### Eye Nuts (LP-OVHD-EYENUT)

allG offers Drop Forged Eye Nuts with loads based on a safety factor of 5-to-1. They are drilled and tapped standard. Made in the USA.

Item #	Description	Unit	Wt (lb)
4893-12G	Eye Nut; Hot dip galvanized; 1/2 - 13; 2200 lb capacity rating; MADE in USA	EA	0.30
4893-58G	Eye Nut; Hot dip galvanized; 3600 lb capacity rating; MADE in USA; 5/8"-11	EA	0.62
4893-34G	3/4 - 10 Hot Dip Galvanized Eye Nut - MADE in USA Capacity Rating: 5200 lbs	EA	1.03



Item #4893-12G



Item# 4885-14G

## Lightning Masts (LP-OVHD-POLES)

Item #	Description	Unit	Wt (lb)
4885-14G	3-1/2" OD x 14' Tall Galvanized Lightning Mast with Base Plate - Includes Post Cap, 24" Tall Lightning Rod and Pipe Base - Base Plate Anchor Bolts NOT Included.	EA	115.00
4885-21G	4-1/2" OD x 21' Tall Galvanized Lightning Mast with Base Plate - Includes Post Cap, 24" Tall Lightning Rod and Pipe Base - Base Plate Anchor Bolts NOT Included.	EA	258.00
4885-20GT	20' Tall x 11ga Galvanized Round Tapered Lightning Mast Pole - Anchor Bolts are Included	EA	140.00
4885-50GT	50' Tall x 11ga Galvanized Round Tapered Lightning Mast Pole - Anchor Bolts are Included	EA	680.00
4885HM-28	3-1/2"OD x 28' Max Height Hinged Lightning Mast	EA	182.00

P: 800.950.7960 | sales@allGfab.com



## **Lightning Protection**

#### Eye Bolts (LP-OVHD-EYEBOLT)

allG offers Machine Thread Eye Bolts that feature regular, shoulder, and screw thread. They are drop forged, heat-treated steel eye bolts supplied as standard with a hot galvanized finish. Loads are based on a safety factor of 5-to-1. Made in the USA.

Item #	Description	Unit	Wt (lb)
4889-126G	Eye Bolt; Galvanized; 1/2"-13 x 6"; 3" of threads; Fits 3" OD thru 5-9/16" OD pole; 2200 lb rating capacity; Includes (1) galvanized nut; MADE in USA	EA	0.60
4889-128G	Eye Bolt; Galvanized; 1/2"-13 x 8"; 4" of threads; Fits 4" OD thru 7-9/16" OD pole; 2200 lb rating capacity; Includes (1) galvanized nut; MADE in USA	EA	0.71
4889-1210G	Eye Bolt; Galvanized; 1/2"-13 x 10"; 4" of threads; Fits 6" OD thru 9-9/16" OD pole; 2200 lb rating capacity; Includes (1) galvanized nut; MADE in USA	EA	0.83
4889-1212G	Eye Bolt; Galvanized; 1/2"-13 x 12"; 4" of threads; Fits 8" OD thru 11-9/16" OD pole; 2200 lb rated capacity; Includes (1) galvanized nut; MADE in USA	EA	0.96
4889-586G	Eye Bolt; Galvanized; $5/8"-11 \times 6"$ ; $3"$ of threads; Fits $3"OD$ thru $5"OD$ pole; $3500$ lb rating capacity; Includes (1) galvanized nut; MADE in USA	EA	0.96
4889-588G	Eye Bolt; Galvanized; 5/8"-11 x 8"; 4" of threads; Fits 4" OD thru 7" OD pole; 3500 lb rating capacity; Includes (1) galvanized nut; MADE in USA	EA	1.28
4889-5812G	Eye Bolt; Galvanized; 5/8"-11 x 12"; 4" of threads; Fits 8" OD thru 11" OD pole; 3500 lb rating capacity; Includes (1) galvanized nut; MADE in USA	EA	1.46
4889-5815G	Eye Bolt; Galvanized; 5/8"-11 x 15"; 6" of threads; Fits 9" OD thru 14" OD pole; 3500 lb rating capacity; Includes (1) galvanized nut; MADE in USA	EA	1.68
4889-5818G	Eye Bolt; Galvanized; 5/8"-11 x 18"; 6" of threads; Fits 12" OD thru 17" OD pole; 3500 lb rating capacity; Includes (1) galvanized nut; MADE in USA	EA	1.95
4889-346G	Eye Bolt; Galvanized; 3/4"-10 x 6"; 3" of threads; Fits 3" OD thru 5" OD pole; 5200 lb rating capacity; Includes (1) galvanized nut; MADE in USA	EA	1.60
4889-348G	Eye Bolt; Galvanized; 3/4"-10 x 8"; 4" of threads; Fits 4" OD thru 7" OD pole; 5200 lb rating capacity; Includes (1) galvanized nut; MADE in USA	EA	1.80
4889-3410G	Eye Bolt; Galvanized; 3/4"-10 x 10"; 4" of threads; Fits 6" OD thru 9" OD pole; 5200 lb rating capacity; Includes (1) galvanized nut; MADE in USA	EA	2.00
4889-3412G	Eye Bolt; Galvanized; 3/4"-10 x 12"; 4" of threads; Fits 8" OD thru 11"OD pole; 5200 lb rating capacity; Includes (1) galvanized nut; MADE in USA	EA	2.33
4889-3415G	Eye Bolt; Galvanized; 3/4"-10 x 15"; 6" of threads; Fits 9" OD thru 14" OD pole; 5200 lb rating capacity; Includes (1) galvanized nut; MADE in USA	EA	2.54
4889-3418G	Eye Bolt; Galvanized; 3/4"-10 x 18"; 6" of threads; Fits 12" OD thru 17" OD pole; 5200 lb rating capacity; Includes (1) galvanized nut; MADE in USA	EA	2.90
4889-3424G	Eye Bolt; Galvanized; 3/4"-10 x 24"; 6" of threads; Fits 18" OD thru 23" OD pole; 5200 lb rating capacity; Includes (1) galvanized nut; MADE in USA	EA	3.69
4888-12-112HDG	Machine Eye Bolt; 1/2" x 1-1/2"; Hot-dipped galvanized; Fully threaded; With shoulder	EA	0.38
9028-1	1/4" x 4" Galvanized Eyebolt with 2-1/2" of Threads includes 1/4" Stainless Hex Nut	EA	N/A


0

Item #4889-128G

## Wire Markers (LPOVHD1)

allG offers Tana Wire Markers that are large fiberglass balls that can be attached to power lines and fences to warn aircraft of the location of the wires. Meets FAA specifications and feature easy installation & universal attachment, withstand the elements for over 10 yrs, require no maintenance, do not slip; chafe; oscillate, or cause electrolysis or vibration.

Item #	Description	Unit	Wt (lb)
5800-WM-2412	24" Diameter Tana Wire Marker for 1/2" Cable	EA	9.00



Item# 5800-WM-2412


Alternate view of item# 5800-WM-2412

## Ground Bars - FAA - 1/4" x 4" x 6" Copper with

#### Single Lug Hole (GC-GBAR-07-01)

allG offers 1/4" x 4" x 6" copper Ground Bars with single lug holes and plexiglass covers with various overhangs. Other sizes are available upon request. allG manufactured ground bars meet or exceed UL 467 standards.

•	5		
Item #	Description	Unit	Wt (lb)
3844	Ground Bar; copper; plexiglass cover "MULTI-POINT GROUND"; with 1/2" overhang; includes insulators & stand-off brackets; 1/4" x 4" x 6"	EA	5.00
3844-3	Ground Bar; copper; plexiglass cover "MULTI-POINT GROUND"; with 1" overhang; includes insulators & stand-off; 1/4" x 4" x 6"	EA	5.00
3846	Ground Bar; copper; plexiglass cover "SINGLE-POINT GROUND"; with 1/2" overhang; includes insulators & stand-off; 1/4" x 4" x 6"	EA	5.00
7000-3844	Ground Bar; copper; (4) 3/8", (4) 5/16", & (4) 1/4" punched holes; BAR ONLY; 1/4" x 4" x 6"	EA	1.90



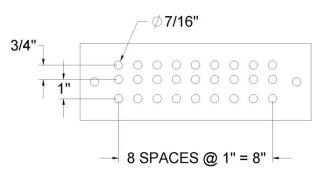
Item #7000-3844

## Ground Bars - FAA - 1/4" x 4" x 12" Copper with

#### Universal Lug (GC-GBAR-07-02)

allG offers 1/4" x 4" x 12" copper Ground Bars with Universal Lugs that are typically specified by the FAA. This bar is available in a "BAR ONLY" version (see chart below). Other sizes available upon request. allG manufactured ground bars meet or exceed UL 467 standards.

Item #	Description	Unit	Wt (lb)
3822-51-12MGP	Ground Bar; Copper; 1/4" x 4" x 12"; (27) 7/16" Punched lug holes on 1" spacing; Fits 3/4", 1", or 1-3/4" lug hole spacing; Includes: Clear, plexiglass cover marked "MAIN GROUND PLATE" in 3/8" black letters, (2) insulators, & (2) standoffs	EA	5.31
3822-51-24MGP	Ground Bar; Copper; 1/4" x 4" x 24"; (63) 7/16" Punched lug holes on 1" spacing; Fits 3/4", 1", or 1-3/4" lug hole spacing; Includes: Clear plexiglass cover marked "MAIN GROUND PLATE" in 3/8" high black letters	EA	9.13
3822-51-12MPG	Ground Bar; Copper; 1/4" x 4" x 12"; (27) 7/16" Punched lug holes on 1" spacing; Fits 3/4", 1", or 1-3/4" lug hole spacing; Includes: Clear, plexiglass cover marked "MULTI-POINT GROUND" in 3/8" black letters with green & orange stripes above & below lettering, (2) insulators, & (2) standoffs	EA	5.31
3822-51-12SPG	Ground Bar; Copper; 1/4" x 4" x 12"; (27) 7/16" Punched lug holes on 1" spacing; Fits 3/4", 1", or 1-3/4" lug hole spacing; Includes: Clear, plexiglass cover marked "SINGLE-POINT GROUND" in 3/8" black letters with yellow & green stripes above & below lettering, (2) insulators, & (2) standoffs	EA	5.31
3822-51-12SUPGP	Ground Bar; Copper; 1/4" x 4" x 12"; (27) 7/16" punched lug holes on 1" spacing; Fits 3/4", 1", or 1-3/4" lug hole spacing; Includes: Clear, plexiglass cover marked "SUPPLEMENTAL GROUND PLATE" in 3/8" black letters with green & orange stripes above & below lettering, (2) insulators, & (2) standoffs	EA	5.31



Item #3822-51-12MGP

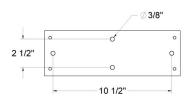


## Ground Bars - FAA - 1/4" x 4" x 12" Copper with

## Single Lug Hole (GC-GBAR-07-03)

allG offers Ground Bars - FAA - 1/4" x 4" x 12" Copper with Single Lug Hole. This bar is typically specified by the FAA and available in other sizes upon request. allG manufactured ground bars meet or exceed UL 467 standards.

Item #	Description	Unit	Wt (lb)
3842	Ground Bar; copper; 1/4" x 7" x 15" clear, plexiglass cover "MAIN GROUND PLATE" in 3/8" black letters; (2) insulators; (2) standoffs; 1/4" x 4" x 12"	EA	16.53
7000-3842	Ground Bar, copper; BAR ONLY; 1/4" x 4" x 12"	EA	3.81



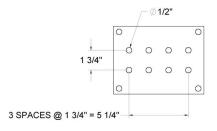
Item# 3842

## Ground Bars - FAA - 1/4" x 6" x 8" Copper with 1-3/4"

Lug Hole (GC-GBAR-07-04)

allG offers Ground Bars - FAA - 1/4" x 6" x 8" Copper with 1-3/4" Lug Hole. This bar is typically specified by the FAA and available in other sizes upon request. allG manufactured ground bars meet or exceed UL 467 standards.

Item #	Description	Unit	Wt (lb)
3838	Ground Bar; copper; 1/4" x 6" x 8", includes insulator mounting kit	EA	5.66
3838-1	Ground Bar; copper; clear covered; 1/4" x 6" x 8" includes insulator mounting kit	EA	6.72
3838-2	Ground Bar; copper; cover marked "MAIN GROUND PLATE"; 1/4" x 6" x 8"	EA	5.66
3838-3	1/4" x 6" x 8" Copper Ground Bar with cover marked "MULTI-POINT GROUND".	EA	5.66
3838-4	1/4" x 6" x 8" Copper Ground Bar with cover marked "SINGLE-POINT GROUND".	EA	5.66
3839	1/4" x 6" x 8" Copper Ground Bar marked "ELECTRONIC SINGLE- POINT GROUND".	EA	6.08
7000-3838	Ground Bar; Copper; 1/4" x 6" x 8"; (8) 1/2" Punched lug holes on 1-3/4" centers & 1-3/4" spacing; (4) 1/2" Mount holes; Bar only	EA	3.70



Item# 3838

TION P: 800.950.7960 | sales@allGfab.com

## **Grounding Materials**

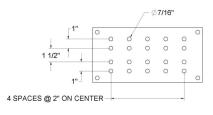
## Ground Bars - FAA - 1/4" x 6" x 12" Copper with 1"

#### Lug Hole (GC-GBAR-07-05)

allG offers Ground Bars - FAA - 1/4" x 6" x 12" Copper with 1" Lug Hole. This bar is typically specified by the FAA and available in 'bar only' or 'tinned'. allG manufactured ground bars meet or exceed UL 467 standards.

Item #	Description	Unit	Wt (lb)
3832-MHO-12SPG	1/4" x 6" x 12" Copper Ground Bar with Mount Holes Only, one 3875-SUPP insulator mount kit. Includes 1/4" x 8" x 14" green plexiglass cover marked "CAUTION ELECTRONIC SINGLE-POINT	EA	8.55
3832-8-12SUPGP	Ground Bar; Copper; 1/4" x 6" x 12"; (20) 7/16" lug holes; (4) 5/16" mounting holes; Includes: (1) 3875-SUPP insulator mount kit & 1/4" x 8" x 14" clear plexiglass cover marked "SUPPLEMENTAL GROUND PLATE" in 3/8" high black letters with green stripes	EA	8.23
3832-8-12MAIN	Ground Bar; Copper; 1/4" x 6" x 12"; (20) 7/16" lug holes; (4) 5/16" mounting holes; Includes: (1) 3875-SUPP insulator mount kit & 1/4" x 8" x 14" clear plexiglass cover marked "MAIN GROUND PLATE" in 3/8" high black letters with green stripes	EA	8.23
3832-8-12EMPG	Ground Bar; Copper; 1/4" x 6" x 12"; (20) 7/16" lug holes; (4) 5/16" mounting holes; Includes: (1) 3875-SUPP insulator mount kit & 1/4" x 8" x 14" clear plexiglass cover marked "ELECTRONIC MULTI POINT GROUND SYSTEM" in 3/8" high black letters with green and orange stripes	EA	8.25
3832-8-12SPG	Ground Bar; Copper; 1/4" x 6" x 12"; (20) 7/16" lug holes; (4) 5/16" mounting holes; Includes: (1) 3875-SUPP insulator mount kit & 1/4" x 8" x 14" clear plexiglass cover marked "CAUTION ELECTRONIC SINGLE-POINT GROUND" in 3/8" high black letters with green and yellow stripes	EA	8.25
3832-8-12TRANS	Ground Bar; Copper; 1/4" x 6" x 12"; (20) 7/16" lug holes; (4) 5/16" mounting holes; Includes: (1) 3875-SUPP insulator mount kit & 1/4" x 8" x 14" clear plexiglass cover marked "TRANSIENT GROUND PLATE" in 3/8" high black letters with green stripes	EA	8.23
3832-5-20MPG	1/4" x 6" x 20" Copper Ground Bar with clear plexiglass cover marked "MAIN GROUND PLATE" in 3/8" high black letters. Ground Bar with Row of (3) 7/16" Holes spaced 2" apart to fit 3/4", 1" and 1-3/4" Lugs, includes Insulator/Mounting Bracket Kit	EA	12.25
3832-8516-12EMPG	1/4" x 6" x 12" Copper Ground Bar with two 7/16" mounting holes, four 5/16" plexiglass mounting holes, twenty 5/16" lug holes, one 3875-SUPP insulator mount kit. Includes 1/4" x 8" x 14" green plexiglass cover marked "ELECTRONIC MULTI-POINT GROUND " in 3/8" high black letters with orange stripes.	EA	8.25

Item# 3832-8-12mpg

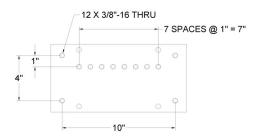


## Ground Bars - FAA - 3/8" x 6" x 12" Copper with 3/8"

#### Tapped (GC-GBAR-07-06)

allG offers Ground Bars - FAA - 3/8" x 6" x 12" Copper with 3/8" Tapped. This bar is typically specified by the FAA and available in other sizes upon request. allG manufactured ground bars meet or exceed UL 467 standards.

Item #	Description	Unit	Wt (lb)
3835-3BARASSY	Ground Bar Assembly with three ground bars 3/8" x 6" x 12" with plexiglass covers and two splice bars.	EA	36.00
7000-3835-47-12	$3/8" \times 6" \times 12"$ Copper Ground with twelve $3/8"$ tapped holes and four 7/16" punched holes.	EA	8.50



Item# 3835-3BARASSY

## Grounding Materials

P: 800.950.7960 | sales@allGfab.com



## Ground Bar Covers - Plexiglass (GC-GBAR-07-10)

allG offers Plexiglass Ground Bar Covers in a variety of sizes, striping, colors, and mount hole configurations. Other sizes and configurations are available upon request. Contact allG today!

Item #	Description	Unit	Wt (lb)
PGC-14C412-MGP	1/4" x 4" x 12" Clear Plexiglass Cover with two 7/16" mounting holes marked "MAIN GROUND PLATE" in 3/8" high black letters.	EA	0.49
PGC-14C412-MPG	1/4" x 4" x 12" Clear Plexiglass Cover with two 7/16" mounting holes marked "MULTI-POINT GROUND" in 3/8" high black letters with green and orange stripes above and below lettering.	EA	0.49
PGC-14C412-SPG	1/4" x 4" x 12" Clear Plexiglass Cover with two 7/16" Mounting holes marked "SINGLE POINT GROUND" in 3/8" high black letters with green and yellow stripes above and below lettering.	EA	0.49
PGC-14C412-SUPGP	1/4" x 4" x 12" Clear Plexiglass Cover with two 7/16" mounting holes marked "SUPPLEMENTAL GROUND PLATE" in 3/8" high black letters with green and orange stripes above and below lettering.	EA	0.49
PGC-14C41212-MPG	1/4" x 4" x 12-1/2" Clear Plexiglass Cover with (2) 7/16" Mounting Holes Marked: "MULTI POINT GROUND" in 3/8" High Black Letters with Green and Orange Stripes Above and Below Lettering	EA	0.52
PGC-14C41834-MPG	1/4" x 4" x 18-3/4" Clear Plexiglass Cover with (2) 7/16" Mounting Holes Marked: "MULTI POINT GROUND" in 3/8" High Black Letters with Green and Orange Stripes Above and Below Lettering	EA	0.77
PGC-14C424-MGP	1/4" x 4" x 24" Clear Plexiglass Cover with two 7/16" mounting holes marked "MAIN GROUND PLATE" in 3/8" high black letters.	EA	0.9
PGC-14C513-MGP	1/4" x 5" x 13" Clear Plexiglass Cover with two 7/16" mounting holes marked "MAIN GROUND PLATE" in 3/8" high black letters.	EA	0.88
PGC-14C513-MPG	1/4" x 5" x 13" Clear Plexiglass Cover with (2) 7/16" mounting holes marked "MULTI POINT GROUND" in 3/8" high black letters. Green and orange stripes are above and below lettering.	EA	1.30
PGC-14C519-MPGP	1/4" x 5" x 19" Clear Plexiglass Cover with orange and green stipes and four 7/16" mounting holes to fit 3880-2 Bracket. Cover is marked "MULTI- POINT GROUND" in 3/8" high black letters. Requires two 3875-PGC-38 NYLON kits to mount to ground bar. Cover is designed for 3822-151-18 Bar.	EA	1.25
PGC-14C519-TRANS	1/4" x 5" x 19" Clear Plexiglass Cover with four 7/16" mounting holes to fit 3880-2 bracket. Cover is Marked "TRANSIENT GROUND" in 3/8" high black letters. Requires two 3875-PGC-38 NYLON kits to mount to ground bar. Cover is designed for 3822-151-18 bar.	EA	1.2
PGC-14C519-SUPGP	1/4" x 5" x 19" Clear Plexiglass Cover with four 7/16" mounting holes to fit 3880-2 Bracket. Cover is marked "SUPPLEMENTAL GROUND PLATE" in 3/8" high black letters. Requires two 3875-PGC-38 NYLON kits to mount to ground bar. Cover is designed for 3822-151-18 bar.	EA	1.2
PGC-14C519-SPG	1/4" x 5" x 19" Clear Plexiglass Cover with yellow and green stipes and four 7/16" mounting holes to Fit 3880-2 bracket. Cover is marked "SINGLE POINT GROUND" in 3/8" high black letters. Requires two 3875-PGC-38 NYLON kits to mount to ground bar. Cover is designed for 3822-151-18 bar.	EA	1.25
PGC-14C519-MGP	1/4" x 5" x 19" Clear Plexiglass Cover with four 7/16" mounting holes to fit 3880-2 Bracket. Cover is marked "MAIN GROUND PLATE" in 3/8" high black letters. (Requires two 3875-PGC-38 NYLON kits to mount to ground bar. Cover is designed for 3822-151-18 bar.	EA	1.2
PGC-14C525-MGP	1/4" x 5" x 25" Clear Plexiglass Cover with two 7/16" mounting holes marked "MAIN GROUND PLATE" in 3/8" high black letters.	EA	1.30
PGC-14C525-MPG	1/4"x5"x25" Clear Plexiglass Cover with two $7/16"$ mounting holes marked "MULTI POINT GROUND" in 3/8" high black letters. Green and orange stripes are above and below lettering.	EA	1.30
PGC-14C525-SPG	1/4" x 5" x 25" Clear Plexiglass Cover with two 7/16" mounting holes marked "SINGLE POINT GROUND" in 3/8" high black letters. Green and yellow stripes are above and below lettering.	EA	1.28
PGC-14C549-MPG	$1/4" \times 5" \times 49"$ Clear Plexiglass Cover with (3) $7/16"$ mounting holes marked "MULTI POINT GROUND" in 3/8" high black letters. Green and orange stripes are above and below lettering.	EA	2.50
PGC-14C614-MGP	1/4" x 6" x 14" Clear Plexiglass Cover with two 7/16" mounting holes marked "MAIN GROUND PLATE" in 3/8" high black letters.	EA	0.92
PGC-14C725-GBB	1/4" x 7" x 25" Clear Plexiglass Cover with two 7/16" mounting holes. Designed to fit Ground Bar 7000-3832-3-24 Cover is marked "GROUND BUS BAR" in 1" high black letters. Uses 3875-13 Mounting Kit to mount bar/plexiglass. Mounting Kit Sold Seperatly	EA	1.5
PGC-14C814-MGP	Plexiglass Cover; Clear; 1/4" x 8" x 14"; (4) 5/16" mounting holes; Marked "MAIN GROUND PLATE" in 3/8" high black letters	EA	1.1
PGC-14C814-EMPG	Plexiglass Cover; 1/4" x 8" x 14"; (4) 5/16" mounting holes; Clear with orange and green stipes and; Marked "ELECTRONIC MULTI-POINT GROUND SYSTEM" in 3/8" high black letters	EA	1.1
PGC-14C814-SPG	Plexiglass Cover; Clear with yellow & green stipes; (4) 5/16" mounting holes; Marked "CAUTION ELECTRONIC SINGLE POINT GROUND" in 3/8" high black letters; 1/4" x 8" x 14"	EA	1.1
PGC-14C814-SUPGP	Plexiglass Cover; Clear with green stipes; (4) 5/16" mounting holes; Marked "SUPPLEMENTAL GROUND PLATE" in 3/8" high black letters; 1/4" x 8" x 14"	EA	1.1(
PGC-14C814-TRANS	1/4" x 8" x 14" Clear Plexiglass Cover with green stipes and four 5/16" mounting holes. Cover is marked "TRANSIENT GROUND PLATE" in 3/8" high black letters.	EA	1.1(
PGC-14C814-4MH316	8" x 14" x 1/4" Clear Plexiglass Cover with (4) 3/16" (.1875) Mount Holes. All Corners have	EA	1



Item# PGC-14C412-MPG

P: 800.950.7960 | sales@allGfab.com

	.25" Radius; no lettering		
PGC-14C822-MGP	1/4" x 8" x 22" Clear Plexiglass Cover with (2) 7/16" mounting holes. Cover is marked "MAIN GROUND PLATE" in 3/8" high black letters.	EA	1.90
PGC-14G814-MGP	Plexiglass Cover; Green; 1/4" x 8" x 14"; (4) 7/16" mounting holes; Marked "MAIN GROUND PLATE" in 3/8" high white letters	EA	1.10
PGC-14G814-MPGP	Plexiglass Cover; Green; 1/4" x 8" x 14"; (4) 7/16" mounting holes; Marked "MULTI-POINT GROUND SYSTEM" in 3/8" high white letters; Orange stripes	EA	1.10
PGC-14G814-SPGP	Plexiglass Cover; Green; 1/4" x 8" x 14"; (4) 7/16" mounting holes; Marked "CAUTION ELECTRONIC SINGLE POINT GROUND" in 3/8" high white letters; Yellow stripes	EA	1.10
PGC-14G814-EMPG	Plexiglass Cover; Green; 1/4" x 8" x 14"; (4) 5/16" mounting holes; Marked "ELECTRONIC MULTI-POINT GROUND" in 3/8" high black letters; Orange stripes	EA	1.10
PGC-14G814-SPG	Plexiglass Cover; Green; 1/4" x 8" x 14"; (4) 5/16" mounting holes; Marked "CAUTION ELECTRONIC SINGLE POINT GROUND" in 3/8" high black letters; Yellow stripes	EA	1.10
PGC-14G814-MPG	Plexiglass Cover; Green; 1/4" x 8" x 14"; (4) 5/16" mounting holes; Marked "MULTI-POINT GROUND" in 3/8" high black letters; Orange stripes	EA	1.10

## Ground Bar Covers - FAA - NEXCOM (GC-GBAR-09a)

allG offers Ground Bar Covers specifically fitting FAA standards. The NEXCOM series of these covers come in a multitude of verbiage and are easy to install, while communicating their message. Made in the USA.

Item #	Description	Unit	Wt (lb)
PGC-NEXCOM-MGP	1/4" x 8" x 14" Clear Plexiglass Cover with radius corners (8) green 7/8" wide stipes and four 3/16" mounting holes. Cover is marked "MAIN GROUND PLATE" in 3/8" high black letters.	EA	1.15
PGC-NEXCOM-MPGP	1/4" x 8" x 14" Clear Plexiglass Cover with radius corners (8) oranage and (8) green 7/8" wide stipes and four 3/16" mounting holes. Cover is marked "MULTIPOINT GROUND PLATE" in 3/8" high black letters.	EA	1.15
PGC-NEXCOM-SPGP	1/4" x 8" x 14" Clear Plexiglass Cover with radius corners (8) yellow and (8) green 7/8" wide stipes and four 3/16" mounting holes. Cover is marked "SINGLE POINT GROUND PLATE" in 3/8" high black letters.	EA	1.15
PGC-NEXCOM-SUPGP	1/4" x 8" x 14" Clear Plexiglass Cover with radius corners (8) red and (8) green 7/8" wide stipes and four 3/16" mounting holes. Cover is marked "SUPPLEMENTAL GROUND PLATE" in 3/8" high black letters.	EA	1.15

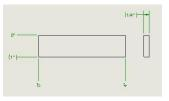
# MAIN GROUND PLATE

Item #PGC-NEXCOM-MPGP

## Ground Bars - 1/4" x 1" Copper (GC-GBAR-141)

allG offers 1/4" x 1" Ground Bars for your grounding solutions! allG manufactured ground bars meet or exceed UL 467 standards.

Item #	Description	Unit	Wt (lb)
3804-BLANK-4	1/4" x 1" x 4" Blank Copper Bar (No Holes and No Hardware Kit)	EA	0.32
3804-BLANK-6	1/4" x 1" x 6" Blank Copper Bar (No Holes and No Hardware Kit)	EA	0.48
3804-BLANK-10	1/4" x 1" x 10" Blank Copper Bar (No Holes and No Hardware Kit)	EA	0.81
3804-1-12	1/4" x 1" x 12" Copper Ground Bar with (8) 5/16" lug Holes and (2) 5/16" Mount Holes - Includes Insulator/Mount Kit	EA	1.40
3804-BLANK-12	1/4" x 1" x 12" Blank Copper Bar (No Holes and No Hardware Kit)	EA	0.97
3804-BLANK-18	1/4" x 1" x 18" Blank Copper Bar (No Holes and No Hardware Kit)	EA	1.45
3804-BLANK-24	1/4" x 1" x 24" Blank Copper Bar (No Holes and No Hardware Kit)	EA	1.93
3804-BLANK-30	1/4" x 1" x 30" Blank Copper Bar (No Holes and No Hardware Kit)	EA	2.46
3804-MHO-30	1/4" x 1" x 30" Copper Ground Bar with (2) 5/16" Mounting Holes Only (No Lug Holes) Includes Insulators and Brackets	EA	2.90
3804-BLANK-32	1/4" x 1" x 32" Blank Copper Bar (No Holes and No Hardware Kit)	EA	2.58
3804-MHO-36	1/4" x 1" x 36" Copper Ground Bar with (2) 5/16" Mounting Holes Only (No Lug Holes) Includes Insulators and Brackets	EA	3.40
3804-BLANK-36	1/4" x 1" x 36" Blank Copper Bar (No Holes and No Hardware Kit)	EA	2.90
3804-MHO-48	1/4"x1"x48" Copper Ground Bar with (3) $5/16"$ Mounting Holes Only (No Lug Holes) Includes Insulators and Brackets	EA	5.00
3804-BLANK-48	1/4" x 1" x 48" Blank Copper Bar (No Holes and No Hardware Kit)	EA	3.86
3804-BLANK-66	1/4" x 1" x 66" Blank Copper Bar (No Holes and No Hardware Kit)	EA	5.31
3804-BLANK-72	1/4" x 1" x 72" Blank Copper Bar (No Holes and No Hardware Kit)	EA	5.80
3804-BLANK-96	1/4" x 1" x 96" Blank Copper Bar (No Holes and No Hardware Kit)	EA	7.75
3804-BLANK-120	1/4" x 1" x 120" Blank Copper Bar (No Holes and No Hardware Kit)	EA	9.66
3804-BLANK-144	1/4" x 1" x 144" Blank Copper Bar (No Holes and No Hardware Kit)	EA	11.60



3804-BLANK-4

**Grounding Materials** 

For updated information, visit allGfab.com

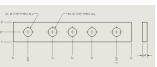


## **Grounding Materials**

P:800.950.7960 | sales@allGfab.com

## Ground Bar - 1/4" x 1" One Row of Lug Holes (GC-GBAR-BAR-06-02)

allG offers all types of specialty Ground Bars, including ground bars with one row of lug holes for various jobsite needs. If you are not finding a ground bar to fit your jobsite need, contact us today to customize your ground bar solutions! allG manufactured ground bars meet or exceed UL 467 standards.



#### 7000-3804-1R-6

Item #	Description	Unit	Wt (lb)
7000-3804-1R-6	1/4" x 1" x 6" Copper Ground Bar with (3) 7/16" Lug Holes and (2) 7/16" Mount Holes - Bar Only	EA	0.45
7000-3804-2MH-1032-40	1/4" x 1" x 40" ground bar with (2) 5/16" mount holes and (38) 10-32 tapped holes. Bar Only.	EA	N/A
7000-3804-1-12	1/4" x 1" x 12" Copper Ground Bar with (8) 5/16" lug holes and (2) 5/16" mount holes.	EA	0.90
7000-3804-19	Ground Bar; Copper; 1/4" x 1" x 19"; (7) 10-32 Tapped holes; No mount holes; Bar only	EA	1.54
7000-3804-19-2MH	Ground Bar; Copper; 1/4" x 1" x 19"; (6) 10-32 Tapped holes; (2) 5/16" Mount holes; Bar only	EA	N/A
7000-3804-MHO-30	Ground Bar; Copper; 1/4" x 1" x 30"; (2) 5/16" mounting holes only (no lug holes); Bar only	EA	2.40
7000-3804-MHO-36	Ground Bar; Copper; 1/4" x 1" x 36"; (2) 5/16" mounting holes only (no lug holes); Bar only	EA	2.90
7000-3804-MHO-48	Ground Bar; Copper; 1/4" x 1" x 48"; (3) 5/16" mounting holes only (no lug holes); Bar only	EA	3.90

DN P: 800.950.7960 | sales@allGfab.com

## **Grounding Materials**

## Ground Bar - 1/4" x 2"; Accepts 3/4" - 1" Lug Hole

Spacing 7/16" Dia. (GC-GBAR-BAR-03-03)

allG offers Ground Bars measuring 1/4" x 2, and accepts 3/4" - 1" Lug Hole Spacing 7/16" diameter. Other sizes are available upon request. allG manufactured ground bars meet or exceed UL 467 standards.

Item #	Description	Unit	Wt (lb)
3812-33-10	1/4" x 2" x 10" Universal Ground Bar with 10 pairs of 7/16" holes/slots for 3/8" lugs with 3/4" to 1" spacings with insulators and brackets.	EA	2.34
3812-33-12	Ground Bar; Copper; 1/4" x 2" x 12"; Universal hole pattern with (13) pairs of 7/16" for 3/8" lugs; 3/4" to 1" spacings; Insulators & brackets	EA	2.50
3812-33-12-6	1/4" x 2" x 12" Universal Ground Bar with 13 Pairs of 7/16" Holes/Slots for 3/8" Lugs with 3/4" to 1" Spacings with 2 Beam Clamps, and 2 Insulators	EA	4.57
3812-33-14	1/4" x 2" x 14" Universal Ground Bar with 16 Pairs of 7/16" Holes/Slots for 3/8" Lugs with 3/4" to 1" Spacings with Insulators and Brackets	EA	2.80
3812-33-14-6	1/4" x 2" x 14" Universal Ground Bar with 16 Pairs of 7/16" Holes/Slots for 3/8" Lugs with 3/4" to 1" Spacings with 2 Beam Clamps, and 2 Insulators	EA	4.89
3812-33-16	1/4" x 2" x 16" Universal Ground Bar with 19 Pairs of 7/16" Holes/Slots for 3/8" Lugs with 3/4" to 1" Spacings with Insulators and Brackets	EA	2.99
3812-33-18	1/4" x 2" x 18" Universal Ground Bar with 22 Pairs of 7/16" Holes/Slots for 3/8" Lugs with 3/4" to 1" Spacings with Insulators and Brackets	EA	3.26
3812-33-20	1/4" x 2" x 20" Universal Ground Bar with 24 pairs of 7/16" holes/slots for 3/8" lugs with 3/4" to 1" spacings with insulators and brackets.	EA	3.50
3812-33-24	1/4" x 2" x 24" Universal Ground Bar with 29 pairs of 7/16" holes/slots for 3/8" lugs with 3/4" to 1" spacings with insulators and brackets.	EA	3.90
3812-33-36	1/4" x 2" x 36" Universal Ground Bar with 44 Pairs of 7/16" Holes/Slots for 3/8" Lugs with 3/4" to 1" Spacings with 3 Insulators and 3 Brackets	EA	5.90
3812-33-48	1/4" x 2" x 48" Universal Ground Bar with 60 Pairs of 7/16" Holes/Slots for 3/8" Lugs with 3/4" to 1" Spacings with 3 Insulators and 3 Brackets	EA	7.30
3812-33-10-6	1/4" x 2" x 10" Universal Ground Bar with 10 Pairs of 7/16" Holes/Slots for 3/8" Lugs with 3/4" to 1" Spacings with 2 Beam Clamps, and 2 Insulators	EA	3.92
7000-3812-33-10	Ground Bar; Copper; 1/4" x 2" x 10"; Universal hole pattern; Bar only	EA	1.24
7000-3812-33-12	Ground Bar; Copper; 1/4" x 2" x 12"; Universal hole pattern with (13) pairs of 7/16" for 3/8" lugs; 3/4" to 1" spacings; Bar only	EA	1.40
7000-3812-33-14	1/4" x 2" x 14" Copper Ground Bar with universal hole pattern - Bar Only	EA	1.70
7000-3812-33-16	1/4" x 2" x 16" Copper Ground Bar with universal hole pattern - Bar Only	EA	1.89
7000-3812-33-18	1/4" x 2" x 18" Copper Ground Bar with universal hole pattern - Bar Only	EA	2.16
7000-3812-33-20	1/4" x 2" x 20" Copper Ground Bar with universal hole pattern - Bar Only	EA	2.40
7000-3812-33-24	1/4" x 2" x 24" Copper Ground Bar with universal hole pattern - Bar Only	EA	2.80
7000-3812-33-36	1/4" x 2" x 36" Copper Ground Bar with universal hole pattern - Bar Only	EA	4.20
7000-3812-33-48	1/4" x 2" x 48" Copper Ground Bar with universal hole pattern - Bar Only	EA	5.60



Item# 3812-33-10

For updated information, visit allGfab.com



## **Grounding Materials**

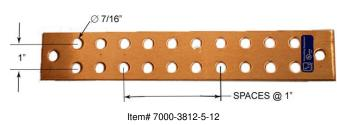
P: 800.950.7960 | sales@allGfab.com

## Ground Bar - 1/4" x 2" 1" Lug Hole Spacing 7/16"

#### Diameter (GC-GBAR-BAR-03-02)

allG offers Ground Bars - 1/4" x 2" 1" Lug Hole Spacing 7/16" Diameter. Other sizes are available upon request. allG manufactured ground bars meet or exceed UL 467 standards.

Item #	Description	Unit	Wt (lb)
3812-5-6	1/4" x 2" x 6" Copper Ground Bar with 7/16" Punched Holes 1" Spaced and 1" Apart - Includes 2 Standoffs and 2 Insulators	EA	1.30
3812-5-8	1/4" x 2" x 8" Copper Bar with 12 punched holes, 2 standoffs and 2 insulators.	EA	2.20
3812-5-10	1/4" x 2" x 10" Copper Ground Bar with 7/16" Punched Holes 1" Spaced and 1" Apart - Includes 2 Standoffs and 2 Insulators	EA	2.50
3812-5-12	Ground Bar; Copper; 1/4" x 2" x 12"; (20) 7/16" punched holes on 1" spacing; (2) 7/16" mount holes; Includes insulators & standoffs	EA	2.80
3812-5-13	1/4" x 2" x 13" Copper Ground Bar with 7/16" punched holes 1" spaced and 1" apart. Includes 2 standoffs and 2 insulators.	EA	2.94
3812-5-24	Ground Bar; Copper; 1/4" x 2" x 24"; 7/16" punched holes on 1" spacing; Includes insulators & standoffs	EA	4.50
7000-3812-5-6	1/4" x 2" x 6" Copper Ground Bar with 7/16" Punched Holes 1" spaced & 1" apart - Bar Only	EA	0.80
7000-3812-5-8	Ground Bar; Copper; 1/4" x 2" x 8"; (12) punched holes; Bar only	EA	1.10
7000-3812-5-10	1/4" x 2" x 10" Copper Ground Bar with 7/16" punched holes 1" spaced & 1" apart - Bar Only	EA	1.40
7000-3812-5-12	Ground Bar; Copper; 1/4" x 2" x 12"; (20) 7/16" punched holes on 1" spacing; (2) 7/16" mount holes; Bar only	EA	1.70
7000-3812-5-13	1/4" x 2" x 13" Copper Ground Bar with 7/16" punched holes 1" spaced & 1" apart - Bar Only	EA	1.84
7000-3812-5-24	1/4" x 2" x 24" Copper Ground Bar with 7/16" punched holes 1" spaced & 1" apart - Bar Only	EA	3.40
7000-3812-5-36	1/4" x 2" x 36" Copper Ground Bar with 7/16" punched holes 1" spaced & 1" apart - Bar Only	EA	4.90

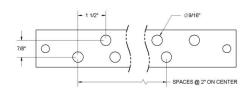


## Ground Bar - 1/4" x 2" 1-3/4" Lug Hole Spacing 9/16"

#### Dia. (GC-GBAR-BAR-03-01)

allG offers Ground Bars - 1/4" x 2" 1-3/4" Lug Hole Spacing 9/16" Dia. Additional sizes are available upon request. allG manufactured ground bars meet or exceed UL 467 standards.

Item #	Description	Unit	Wt (lb)
3812-1-12	1/4" x 2" x 12" Copper Ground Bar with (8) 9/16" holes set at slant to fit (4) lugs with 1-3/4" hole spacing, 2 standoffs, 2 insulators.	EA	3.08
3812-1-24	1/4" x 2" x 24" Copper Ground Bar with (20) 9/16" holes set at slant to fit (10) lugs with 1-3/4" hole spacing, 2 standoffs, 2 insulators.	EA	5.02
3812-1-36	1/4" x 2" x 36" Copper Ground Bar with (32) 9/16" holes set at slant to fit (16) lugs with 1-3/4" hole spacing, 2 standoffs, 2 insulators.	EA	6.96
7000-3812-1-12	1/4" x 2" x 12" Copper Ground Bar with (8) 9/16" holes set at slant to fit lug with 1-3/4" hole spacing - Bar Only	EA	1.93
7000-3812-1-20	1/4" x 2" x 20" Copper Ground Bar with (20) 9/16" holes set at slant to fit lug with 1-3/4" hole spacing - Bar Only	EA	3.22
7000-3812-1-24	1/4" x 2" x 24" Copper Ground Bar with (20) 9/16" holes set at slant to fit lug with 1-3/4" hole spacing - Bar Only	EA	3.86
7000-3812-1-36	$1/4" \times 2" \times 36"$ Copper Ground Bar with (32) 9/16" holes set at slant to fit lug with 1-3/4" hole spacing - Bar Only	EA	5.79



Item# 3812-1-12

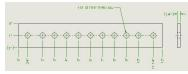
N P: 800.950.7960 | sales@allGfab.com

## **Grounding Materials**

## Ground Bars - 1/4" x 2" One Row of Lug Holes (GC-GBAR-BAR-03-08)

allG offers all types of specialty Ground Bars, including ground bars with one row of lug holes for various jobsite needs. If you are not finding a ground bar to fit your jobsite need, contact us today to customize your ground bar solutions! allG manufactured ground bars meet or exceed UL 467 standards.

•	· ·		
Item #	Description	Unit	Wt (lb)
7000-3812-1R-6	1/4" x 2" x 6" Copper Bar with 1 rows of 7/16" holes on 1" spacing and (2) 7/16" Mount Holes - Bar Only -	EA	0.96
3812-1R-12	1/4" x 2" x 12" Copper Ground Bar with (1) Row of 7/16" Lug Holes on 1" Spacing and (2) 7/16" Mount Holes, 2 standoffs, 2 insulators.	EA	3.00
7000-3812-1R-12	1/4" x 2" x 12" Copper Ground Bar with (1) Row of 7/16" Lug Holes on 1" Spacing and (2) 7/16" Mount Holes - Bar Only	EA	1.80
7000-3812-1R-30	1/4" x 2" x 30" Copper Ground Bar with (1) Row of 7/16" Lug Holes on 1" Spacing and (2) 7/16" Mount Holes - Bar Only	EA	N/A





## Ground Bars - 1/4" x 2" Copper Mount Holes Only (GC-GBAR-BAR-03-07)

allG offers Ground Bars - 1/4" x 2" Copper Mount Holes Only. Other sizes are available upon request. allG manufactured ground bars meet or exceed UL 467 standards.

Item #	Description	Unit	Wt (lb)
3812-MHO-4	1/4" x 2" x 4" Copper Ground Bar with Mounting Holes Only (No Lug Holes) - Includes Insulators and Brackets	EA	1.15
3812-MHO-6	1/4" x 2" x 6" Copper Ground Bar with Mounting Holes Only (No Lug Holes) - Includes Insulators and Brackets	EA	2.06
3812-MHO-8	1/4" x 2" x 8" Copper Ground Bar with Mounting Holes Only (No Lug Holes) - Includes Insulators and Brackets	EA	2.30
3812-MHO-10	1/4" x 2" x 10" Copper Ground Bar with Mounting Holes Only (No Lug Holes). Includes insulators and brackets.	EA	2.70
3812-MHO-12	1/4" x 2" x 12" Copper Ground Bar with Mounting Holes Only (No Lug Holes) - Includes Insulators and Brackets	EA	2.40
3812-MHO-20	1/4" x 2" x 20" Copper Ground Bar with Mounting Holes Only (No Lug Holes) - Includes Insulators and Brackets	EA	3.70
3812-MHO-24	1/4" x 2" x 24" Copper Ground Bar with Mounting Holes Only (No Lug Holes) - Includes Insulators and Brackets	EA	4.50
3812-MHO-36	1/4" x 2" x 36" Copper Ground Bar with Mounting Holes Only (No Lug Holes) - Includes Insulators and Brackets	EA	6.30
3812-MHO-72	1/4" x 2" x 72" Copper Ground Bar with Mounting Holes Only (No Lug Holes) - Includes Insulators and Brackets	EA	12.60
3822-MHO-12	1/4" x 4" x 12" Copper Ground Bar with Mounting Holes Only (No Lug Holes) - Includes Insulators and Brackets	EA	5.00
3822-MHO-24	1/4" x 4" x 24" Copper Ground Bar with Mounting Holes Only (No Lug Holes) - Includes Insulators and Brackets	EA	8.80
7000-3812-MHO-4	1/4" x 2" x 4" Copper Ground Bar with 5/16" Mounting Holes Only (No Lug Holes) - Bar Only	EA	0.65
7000-3812-MHO-6	1/4" x 2" x 6" Copper Ground Bar with Mounting Holes Only (No Lug Holes) - Bar Only	EA	0.96
7000-3812-MHO-8	1/4" x 2" x 8" Copper Ground Bar with Mounting Holes Only (No Lug Holes) - Bar Only	EA	1.20
7000-3812-MHO-10	1/4" x 2" x 10" Copper Ground Bar with Mounting Holes Only (No Lug Holes) - Bar Only	EA	1.60
7000-3812-MHO-12	1/4" x 2" x 12" Copper Ground Bar with Mounting Holes Only (No Lug Holes) - Bar Only	EA	3.70
7000-3812-MHO-20	1/4" x 2" x 20" Copper Ground Bar with mounting holes only (no lug holes) - Bar Only	EA	3.20
7000-3812-MHO-24	1/4" x 2" x 24" Copper Ground Bar with Mounting Holes Only (No Lug Holes) - Bar Only	EA	7.40
7000-3812-MHO-36	1/4" x 2" x 36" Copper Ground Bar with Mounting Holes Only (No Lug Holes) - Bar Only	EA	5.80
7000-3812-MHO-48	1/4" x 2" x 48" Copper Ground Bar with (3) Mounting Holes Only (No Lug Holes) - Bar Only	EA	7.73
7000-3812-MHO-66	1/4" x 2" x 66" Copper Ground Bar with (4) Mounting Holes Only (No Lug Holes) - Bar Only	EA	10.60
7000-3812-MHO-72	1/4" x 2" x 72" Copper Ground Bar with (4) Mounting Holes Only (No Lug Holes) - Bar Only	EA	11.60
7000-3812-MHO-96	1/4" x 2" x 96" Copper Ground Bar with (5) Mounting Holes Only (No Lug Holes) - Bar Only	EA	15.46
7000-3812-MHO-120	1/4" x 2" x 120" Copper Ground Bar with (5) Mounting Holes Only (No Lug Holes) - Bar Only	EA	19.33
7000-3812-MHO-144	1/4" x 2" x 144" Copper Ground Bar with (7) Mounting Holes Only (No Lug Holes) - Bar Only	EA	23.20
7000-3822-MHO-12	1/4" x 4" x 12" Copper Ground Bar with Mounting Holes Only (No Lug Holes) - Bar Only	EA	3.85
7000-3822-MHO-24	1/4" x 4" x 24" Copper Ground Bar with Mounting Holes Only (No Lug Holes) - Bar Only	EA	7.70



Item# 3812-MHO-8

## **Grounding Materials**

## Ground Bars - 1/4" x 3" Copper (GC-GBAR-BAR-08)

allG offers 1/4" x 3" Ground Bars for your grounding solutions! allG manufactured ground bars meet or exceed UL 467 standards.

Item #	Description	Unit	Wt (lb)
3820-1-20	1/4" x 3" x 20" Copper Ground Bar with 26 Punched Holes, and 2 Insulators and 2 Brackets	EA	6.06
7000-3820-1-12	1/4" x 3" x 12" Copper Ground Bar with 7/16" holes in 1-3/4" NEMA hole pattern - Bar Only	EA	2.80
7000-3820-1-20	1/4" x 3" x 20" Copper Ground Bar with 7/16" Holes in 1-3/4" NEMA Hole Pattern - Bar Only	EA	4.70
7000-3820-NMH-1032-33	1/4" x 3" x 33" Copper Ground Bar with (14) 10/32 tapped holes every 2" Starting 3.5" From End (no mount holes) - Bar Only	EA	7.90

## Ground Bar - 1/4" x 4" 3/4" - 1" Universal Pattern

#### 3/4" Hole (GC-GBAR-BAR-0121)

allG offers Ground Bars: 1/4" x 4"-3/4" x 1" Universal Pattern with 3/4" Holes. Other sizes available upon request. allG manufactured ground bars meet or exceed UL 467 standards.


Item #	Description	Unit	Wt (lb)
3822-33-6	Ground Bar; Copper; 1/4" x 4" x 6"; Universal hole pattern, Includes insulators & stand-off brackets	EA	2.70
3822-33-8	Ground Bar; Copper; 1/4" x 4" x 8"; Universal hole pattern, Includes insulators & stand-off brackets	EA	3.16
3822-33-12	Ground Bar; Copper; 1/4" x 4" x 12"; Universal hole pattern; Includes insulators and stand-off brackets	EA	4.20
3822-33-12-6	1/4" x 4" x 12" Copper Ground Bar with universal hole pattern, Includes insulators and beam clamps.	EA	5.56
3822-33-18	1/4" x 4" x 18" Copper Ground Bar with universal hole pattern. Includes insulators and stand-off brackets.	EA	5.20
3822-33-20	Ground Bar; Copper; 1/4" x 4" x 20"; Universal hole pattern; Includes insulators & stand-off brackets	EA	5.74
3822-33-20-6	1/4" x 4" x 20" Copper Ground Bar with universal hole pattern, Includes insulators and beam clamps.	EA	7.05
3822-33-24	Universal Ground Bar; Copper; 1/4" x 4" x 24"; (2) rows of (58) 7/16" x 3/4" & (58) 7/16" punched lug holes; (2) 7/16" mount holes; Includes insulator mount kit	EA	6.86
3822-33-24-6	1/4" x 4" x 24" Copper Ground Bar with universal hole pattern. Includes insulators and beam clamps.	EA	8.40
3822-33-36	1/4" x 4" x 36" Copper Ground Bar with universal hole pattern. Includes insulators and stand-off brackets.	EA	11.40
3822-33-48	1/4" x 4" x 48" Copper Ground Bar with universal hole pattern. Includes insulators and stand-off brackets.	EA	15.40
7000-3822-33-6	Ground Bar; Copper; 1/4" x 4" x 6"; Universal hole pattern; Bar only	EA	1.60
7000-3822-33-8	Ground Bar; Copper; 1/4" x 4" x 8"; Universal hole pattern; Bar only	EA	2.06
7000-3822-33-12	Ground Bar; Copper; 1/4" x 4" x 12"; Universal hole pattern; Bar only	EA	2.88
7000-3822-33-18	1/4" x 4" x 18" Copper Ground Bar with universal hole pattern - Bar Only	EA	4.10
7000-3822-33-20	1/4" x 4" x 20" Copper Ground Bar with universal hole pattern.	EA	4.64
7000-3822-33-24	Universal Ground Bar; Copper; 1/4" x 4" x 24"; (2) rows of (58) 7/16" x 3/4" & (58) 7/16" punched lug holes; (2) 7/16" mount holes; Bar Only	EA	5.76
7000-3822-33-30	1/4" x 4" x 30" Copper Ground Bar with universal hole pattern - Bar Only	EA	7.40
7000-3822-33-36	1/4" x 4" x 36" Copper Ground Bar with universal hole pattern - Bar Only	EA	10.30
7000-3822-33-48	1/4" x 4" x 48" Copper Ground Bar with universal hole pattern - Bar Only	EA	13.70



P:800.950.7960 | sales@allGfab.com

Item #3820-20

Item #7000-3820-12



Item #3822-33-12

ICATION P: 800.950.7960 | sales@allGfab.com

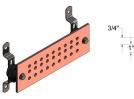
## **Grounding Materials**

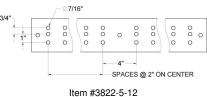
## Ground Bar - 1/4" x 4" Universal Pattern Fits 3/4",

## 1", & 1-3/4" (GC-GBAR-BAR-01-01)

allG offers Universal Patterned Ground Bars - 1/4" x 4" that accept 3/4", 1", & 1-3/4" lugs. Other sizes are available upon request. allG manufactured ground bars meet or exceed UL 467 standards.

Item #	Description	Unit	Wt (lb)
3822-5-10	Ground Bar; Copper; 1/4" x 4" x 10"; (12) 7/16" punched lug holes; Includes (2) insulators & (2) standoffs	EA	4.20
3822-5-12	Ground Bar; Copper; 1/4" x 4" x 12"; (15) 7/16" punched lug holes; Includes (2) insulators & (2) standoffs	EA	4.90
3822-5-16	Ground Bar; Copper; 1/4" x 4" x 16"; (21) 7/16" punched lug holes; Includes (2) insulators & (2) standoffs	EA	6.00
3822-5-18	Ground Bar; Copper; 1/4" x 4" x 18"; (24) 7/16" punched lug holes; Includes (2) insulators & (2) standoffs	EA	6.60
3822-5-20	Ground Bar; Copper; 1/4" x 4" x 20"; (27) 7/16" punched lug holes; Includes (2) insulators & (2) standoffs	EA	7.87
3822-5-24	Ground Bar; Copper; 1/4" x 4" x 24"; (33) 7/16" punched lug holes; Includes (2) insulators & (2) standoffs	EA	8.72
3822-5-26	Ground Bar; Copper; 1/4" x 4" x 26"; (36) 7/16" punched lug holes; Includes (2) insulators & (2) standoffs	EA	9.84
3822-5-30	Ground Bar; Copper; 1/4" x 4" x 30"; 7/16" holes at 3/4", 1" & 1-3/4" spacing on 2" centers; Includes 3875 mounting kit	EA	10.40
3822-5-36	Ground Bar; Copper; 1/4" x 4" x 36"; (51) 7/16" punched lug holes; Includes (2) insulators & (2) standoffs	EA	14.70
3822-5-48	Ground Bar; Copper; 1/4" x 4" x 48"; (66) 7/16" punched lug holes; Includes (3) insulators & (3) standoffs	EA	19.75
3822-5-60	Ground Bar; Copper; 1/4" x 4" x 60"; (84) 7/16" punched lug holes; Includes (3) insulators & (3) standoffs	EA	20.00
3822-5-72	Ground Bar; Copper; 1/4" x 4" x 72"; (102) 7/16" punched lug holes; Includes (3) insulators & (3) standoffs	EA	23.70
3822-51-12	Ground Bar; Copper; 1/4" x 4" x 12"; (27) 7/16" punched lug holes; Includes (2) insulators & (2) standoffs	EA	4.60
3822-51-18	Ground Bar; Copper; 1/4" x 4" x 18"; (45) 7/16" punched lug holes; Includes (2) standoffs & (2) insulators	EA	6.30
3822-51-20	Ground Bar; Copper; 1/4" x 4" x 20"; (51) 7/16" punched lug holes; Includes (2) insulators & (2) standoffs	EA	6.90
3822-51-24	Ground Bar; Copper; 1/4" x 4" x 24"; (63) 7/16" punched lug holes; Includes (2) standoffs & (2) insulators	EA	8.00
3822-51-26	Ground Bar; Copper; 1/4" x 4" x 26"; (69) 7/16" punched lug holes; Includes (2) standoffs & (2) insulators	EA	8.60
3822-51-36	Ground Bar; Copper; 1/4" x 4" x 36"; (99) 7/16" punched lug holes; Includes (2) standoffs & (2) insulators	EA	11.50
3822-51-48	Ground Bar; Copper; 1/4" x 4" x 48"; (129) 7/16" punched lug holes; (3) 7/16" mount holes; Includes 3875-9 insulator mount kit	EA	15.50
3822-51-60	Ground Bar; Copper; 1/4" x 4" x 60"; (159) 7/16" punched lug holes; Includes (3) standoffs & (3) Insulators	EA	18.90
3822-51-72	Ground Bar; Copper; 1/4" x 4" x 72"; (204) 7/16" punched lug holes; Includes (3) standoffs & (3) Insulators	EA	22.30
7000-3822-5-10	Ground Bar Only; Copper; 1/4" x 4" x 10"; (12) 7/16" punched lug holes; Insulators & standoffs sold separately	EA	3.10





Item # 3822-51-12

Wireless Site Components | Lightning Protection | Grounding Materials | Electrical Components | Safety Equipment | Contractor Supplies | Tools | Hardware

# For updated information, visit allGfab.com



## P: 800.950.7960 | sales@allGfab.com

## **Grounding Materials**

7000-3822-5-12	Ground Bar Only; Copper; 1/4" x 4" x 12"; (15) 7/16" punched lug holes; Insulators & standoffs sold separately.	EA	3.70
7000-3822-5-16	Ground Bar Only; Copper; 1/4" x 4" x 16"; (21) 7/16" punched lug holes; Insulators & standoffs sold separately	EA	4.90
7000-3822-5-18	Ground Bar Only; Copper; 1/4" x 4" x 18"; (24) 7/16" punched lug holes; Insulators & standoff sold separately	EA	5.50
7000-3822-5-20	Ground Bar Only; Copper; 1/4" x 4" x 20"; (27) 7/16" punched lug holes; Insulators & standoffs sold separately	EA	5.98
7000-3822-5-24	Ground Bar Only; Copper; 1/4" x 4" x 24"; (33) 7/16" punched lug holes; Insulators & standoffs sold separately	EA	7.20
7000-3822-5-26	Ground Bar Only; Copper; 1/4" x 4" x 26"; (36) 7/16" punched lug holes; Insulators & standoffs sold separately	EA	7.90
7000-3822-5-30	Ground Bar Only; Copper; 1/4" x 4" x 30"; (44) 7/16" holes at 3/4", 1", & 1-3/4" spacing on 2" centers; (2) 7/16" mounting holes; Insulators & standoffs sold separately	EA	9.30
7000-3822-5-72	Ground Bar Only; Copper; 1/4" x 4" x 72"; (102) 7/16" punched lug holes; Insulators & standoffs sold separately	EA	22.00
7000-3822-5-36	Ground Bar Only; Copper; 1/4" x 4" x 36"; (51) 7/16" punched lug holes; Insulators & standoffs sold separately	EA	10.90
7000-3822-5-48	Ground Bar Only; Copper; 1/4" x 4" x 48"; (66) 7/16" punched lug holes; (3) 7/16" mounting holes; Insulators & standoffs sold separately	EA	14.60
7000-3822-5-60	Ground Bar Only; Copper; 1/4" x 4" x 60"; (84) 7/16" punched lug holes; (3) 7/16" mounting holes; Insulators & standoffs sold separately	EA	18.30
7000-3822-51-12	1/4" x 4" x 12 Copper Ground Bar with (27) 7/16" punched lug holes - Bar Only	EA	3.50
7000-3822-51-18	1/4" x 4" x 18" Copper Ground Bar with (45) 7/16" Punched Lug Holes	EA	5.20
7000-3822-51-20	1/4" x 4" x 20" Copper Ground Bar with (51) 7/16" Punched Lug Holes	EA	5.80
7000-3822-51-24	1/4" x 4" x 24" Copper Ground Bar with (63) 7/16" Punched Lug Holes	EA	6.90
7000-3822-51-26	1/4" x 4" x 26" Copper Ground Bar with (69) 7/16" Punched Lug Holes	EA	7.50
7000-3822-51-36	1/4" x 4" x 36" Copper Ground Bar with (99) 7/16" Punched Lug Holes	EA	10.40
7000-3822-51-48	1/4" x 4" x 48" Copper Ground Bar with (129) 7/16" Punched Lug Holes	EA	13.80
7000-3822-51-60	1/4" x 4" x 60" Copper Ground Bar with (159) 7/16" Punched Lug Holes	EA	17.20
7000-3822-51-72	1/4" x 4" x 72" Copper Ground Bar with (204) 7/16" Punched Lug Holes and (3) 7/16" Mount holes.	EA	20.60
7000-3822-51-84	1/4" x 4" x 84" Copper Ground Bar with (237) 7/16" Punched Lug Holes and (4) 7/16" Mount holes.	EA	24.10

ION P: 800.950.7960 | sales@allGfab.com

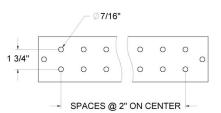
## **Grounding Materials**

## Ground Bar - 1/4" x 4" 1-3/4" NEMA Lug Hole

## Spacing 7/16" (GC-GBAR-BAR-0132)

allG offers Ground Bars - 1/4" x 4" 1-3/4" NEMA Lug Hole Spacing 7/16". Other sizes are available upon request. allG manufactured ground bars meet or exceed UL 467 standards.

Item #	Description	Unit	Wt (lb)
3822-1-6	Ground Bar; Copper; 1/4" x 4" x 6" with 7/16" holes in 1-3/4" NEMA hole pattern; Includes standoffs & insulators	EA	3.00
3822-1-12	1/4" x 4" x 12" Copper Ground Bar with 7/16" Holes in 1-3/4" NEMA Hole Pattern with Stand Offs and Insulators	EA	4.80
3822-1-18	1/4" x 4" x 18" Copper Ground Bar with 7/16" Holes in 1-3/4" NEMA Hole Pattern with Stand Offs and Insulators	EA	6.70
3822-1-20	1/4" x 4" x 20" Copper Ground Bar with 7/16" Holes in 1-3/4" NEMA Hole Pattern with Stand Offs and Insulators	EA	7.10
3822-1-24	1/4" x 4" x 24" Copper Ground Bar with 7/16" Holes in 1-3/4" NEMA Hole Pattern with Stand Offs and Insulators	EA	8.50
3822-1-36	1/4" x 4" x 36" Copper Ground Bar with 7/16" Holes in 1-3/4" NEMA Hole Pattern with Stand Offs and Insulators	EA	12.30
3822-1-48	1/4" x 4" x 48" Copper Ground Bar with 7/16" Holes in 1-3/4" NEMA Hole Pattern with Stand Offs and Insulators	EA	15.60
3822-1-60	1/4" x 4" x 60" Copper Ground Bar with 7/16" Holes in 1-3/4" NEMA Hole Pattern with Stand Offs and Insulators	EA	19.70
7000-3822-1-6	1/4" x 4" x 6" Copper Ground Bar with 7/16" holes in 1-3/4" NEMA hole pattern. Bar Only.	EA	1.85
7000-3822-1-12	1/4" x 4" x 12" Copper Ground Bar with 7/16" Holes in 1-3/4" NEMA Hole Pattern - Bar Only	EA	3.70
7000-3822-1-18	1/4" x 4" x 18" Copper Ground Bar with 7/16" Holes in 1-3/4" NEMA Hole Pattern - Bar Only	EA	5.60
7000-3822-1-20	1/4" x 4" x 20" Copper Ground Bar with 7/16" Lug Holes in 1-3/4" NEMA Hole Pattern and (2) 7/16" Mount Holes - BAR ONLY -	EA	6.00
7000-3822-1-24	1/4" x 4" x 24" Copper Ground Bar with (10) sets of 7/16" Lug Holes in 1-3/4" NEMA Hole Pattern (20) Total Lug Holes and (2) 7/16" Mount Holes - BAR ONLY -	EA	7.40
7000-3822-1-36	1/4" x 4" x 36" Copper Ground Bar with 7/16" Holes in 1-3/4" NEMA Hole Pattern - Bar Only	EA	11.20
7000-3822-1-48	1/4" x 4" x 48" Copper Ground Bar with 7/16" Holes in 1-3/4" NEMA Hole Pattern - Bar Only	EA	14.50
7000-3822-1-60	1/4" x 4" x 60" Copper Ground Bar with 7/16" Holes in 1-3/4" NEMA Hole Pattern - Bar Only	EA	18.00



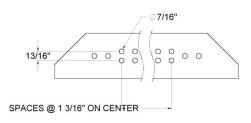
Item# 3822-1-12

## Ground Bar - 1/4" x 4" 13/16" Lug Hole Spacing

## 1-3/16" Horizontal (GC-GBAR-BAR-0147)

allG offers Ground Bars - 1/4" x 4" 13/16" Lug Hole Spacing 1-3/16" Horizontal. Other sizes are available upon request. allG manufactured ground bars meet or exceed UL 467 standards.

Item #	Description	Unit	Wt (lb)
3847-10-32	Coax Assembly Copper Ground Bar with Insulators and 38 Holes	EA	9.48
3847-10-55	1/4" x 4" x 55" Copper Ground Bar with Insulators	EA	17.46
3847-10-82	1/4" x 4" x 82" Copper Ground Bar with Insulators	EA	25.66
7000-3847-10	1/4" x 4" x 32" Dog Eared Copper Ground Bar	EA	9.20
7000-3847-10-55	1/4" x 4" x 55" Dog Eared Copper Ground Bar	EA	16.10
7000-3847-10-82	1/4" x 4" x 82" Dog Eared Copper Ground Bar	EA	24.30



Item# 3847-10-55



P:800.950.7960 | sales@allGfab.com

## **Grounding Materials**

## Ground Bars - 1/4" x 4" x 10" (GC-GBAR-BAR-01-14410)

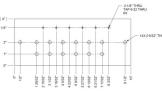
allG manufactured ground bars meet or exceed UL 467 standards.


Item #	Description	Unit	Wt (lb)
3822-30-10	1/4" x 4" x 10" Copper Ground Bar with 12 - 9/32" Punched Holes, 6 - 6/32" Tapped Holes, 2 Standoffs and 2 Insulators	EA	3.80
7000-3822-30-10	1/4" x 4" x 10" Copper Ground Bar with (6) 6/32" tapped holes, (12) 9/32" punched lug holes, & (2) 9/32" punched mount holes - Bar Only	EA	3.10

## Ground Bars - 1/4" x 4" x 18" (GC-GBAR-BAR-01-18)

allG offers Copper Ground bars 1/4" x 4" x 18" with (22) 9/16" holes and (4) 7/16" mount holes to fit the allG Part #3880-2 Bracket. These ground bars are also available in a tinned version and are manufactured in allG's shop in North Texas and are sure to provide exemplary grounding. allG manufactured ground bars meet or exceed UL 467 standards.

Item #	Description	Unit	Wt (lb)
3822-151-18	Ground Bar; Copper; 1/4" x 4" x 18"; (22) 9/16" punched holes & (4) 7/16" mount holes; Includes 3875-2 mounting kit (Bar is also Designed to Fit PGC-14C519-MPGP Cover)	EA	7.10
7000-3822-151-18	1/4" x 4" x 18" Copper Ground Bar with (22) 9/16" Holes and (4) 7/16" Mount Holes to Fit 3880-2 Bracket	EA	5.40





Item #7000-3822-151-18



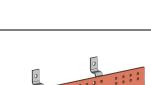
allG offers all types of specialty Ground Bars, including ground bars with one row of lug holes for various jobsite needs. If you are not finding a ground bar to fit your jobsite need, contact us today to customize your ground bar solutions! allG manufactured ground bars meet or exceed UL 467 standards.

Item #	Description	Unit	Wt (lb)
3822-1R-24	1/4" x 4" x 24" Copper Ground Bar with One Row of 7/16" Holes Spaced 2" Apart with 3875 Mounting Kit	EA	8.75
7000-3822-1R-24	1/4" x 4" x 24" Copper Ground Bar with one row of 7/16" holes spaced 2" apart - Bar Only	EA	7.56

## Ground Bars - Telecom (GC-GBAR-BAR-017)


allG offers Ground Bars with various rows of holes. Other sizes available upon request. allG manufactured ground bars meet or exceed UL 467 standards.

Item #	Description	Unit	Wt (lb)
3822-3-9	1/4" x 4" x 13-1/4" Copper Ground Bar with (9) rows of holes- (30) 5/16" and (8) 7/16" Punched Holes. Includes (2) Standoffs, (2) Insulators.	EA	5.45
3822-3-15	1/4" x 4" x 20" Copper Ground Bar with (15) rows of holes (54) 5/16" and (8) 7/16" Punched Holes. Includes (2) standoffs, (2) insulators.	EA	7.48
3822-3-19	1/4" x 4" x 24-1/2" Copper Ground Bar with (19) rows of holes (66) 5/16" and (12) 7/16" Punched Holes. Includes (2) Standoffs, (2) insulators.	EA	8.80
3822-3-23	1/4" x 4" x 29" Copper Ground Bar with (23) rows of holes (82) 5/16" and (12) 7/16" Punched Holes. Includes (2) Standoffs, (2) insulators.	EA	10.15
7000-3822-3-9	1/4" x 4" x 13-1/4" Copper Ground Bar with (9) rows of holes- (30) 5/16" and (8) 7/16" Punched Holes - Bar Only No Brackets No Insulators.	EA	4.00
7000-3822-3-15	1/4" x 4" x 20" Copper Ground Bar with (15) rows of holes (54) 5/16" and (8) 7/16" Punched Holes - Bar Only No Brackets No Insulators.	EA	6.00
7000-3822-3-19	1/4" x 4" x 24-1/2" Copper Ground Bar with (19) rows of holes (66) 5/16" and (12) 7/16" Punched Holes - Bar Only No Brackets No Insulators	EA	7.33
7000-3822-3-23	1/4" x 4" x 29" Copper Ground Bar with (23) rows of holes (82) 5/16" and (12) 7/16" Punched Holes - Bar Only No Brackets No Insulators	EA	8.68

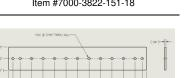




Item #3822-3-15



Item #3822-3-19



7000-3822-1R-24

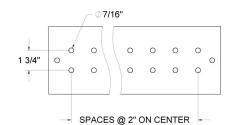
ION P: 800.950.7960 | sales@allGfab.com

## Ground Bar - 1/4" x 6" with 1-3/4" Lug Hole Spacing

#### **& 7/16** (GC-GBAR-BAR-05-01)

allG offers Ground Bar - 1/4" x 6" with 1 3/4" Lug Hole Spacing and 7/16. Other sizes are available upon request. allG manufactured ground bars meet or exceed UL 467 standards.

Item #	Description	Unit	Wt (lb)
3832-1-12	1/4"x6"x12" Copper Ground Bar with 7/16" punched holes in 1-3/4" NEMA hole pattern spaced 2" apart , two stand-off brackets and two insulators.	EA	6.89
3832-1-18	1/4"x6"x18" Copper Ground Bar with 7/16" punched holes in 1-3/4" NEMA hole pattern spaced 2" apart , two stand-off brackets and two insulators.	EA	9.51
3832-1-24	1/4"x6"x24" Copper Ground Bar with 7/16" punched holes in 1-3/4" NEMA hole pattern spaced 2" apart , two stand-off brackets and two insulators.	EA	12.68
3832-1-36	1/4"x6"x36" Copper Ground Bar with 7/16" punched holes in 1-3/4" NEMA hole pattern spaced 2" apart , two stand-off brackets and two insulators.	EA	18.48
3832-1-48	1/4"x6"x48" Copper Ground Bar with 7/16" punched holes in 1-3/4" NEMA hole pattern spaced 2" apart , two stand-off brackets and two insulators.	EA	24.27
7000-3832-1-12	1/4" x 6" x 12" Copper Ground Bar with (10) 7/16" punched holes 2" apart with 1-3/4" NEMA hole spacing - Bar Only	EA	5.79
7000-3832-1-18	1/4" x 6" x 18" Copper Ground Bar with (16) 7/16" punched holes 2" apart with 1-3/4" NEMA hole spacing - Bar Only	EA	8.69
7000-3832-1-24	1/4" x 6" x 24" Copper Ground Bar with (22) 7/16" punched holes 2" apart with 1-3/4" NEMA hole spacing - Bar Only	EA	11.58
7000-3832-1-36	1/4" x 6" x 36" Copper Ground Bar with (34) 7/16" punched holes 2" apart with 1-3/4" NEMA hole spacing - Bar Only	EA	17.38
7000-3832-1-48	1/4" x 6" x 48" Copper Ground Bar with (47) 7/16" punched holes 2" apart with 1-3/4" NEMA hole spacing - Bar Only	EA	23.17



Item# 1/4" x 6" with 1 3/4" lug hole spacing



## **Grounding Materials**

P:800.950.7960 | sales@allGfab.com

**Ground Bars - 1/4" x 6" Universal Pattern; Fits 3/4", 1", & 1-3/4"** (GC-GBAR-BAR-05-02) allG offers Ground Bar - 1/4" x 6" with Universal Pattern which fits 3/4", 1", & 1-3/4". Other sizes available upon request. For BAR ONLY order, use prefix "7000-". allG manufactured ground bars meet or exceed UL 467 standards.

Item #	Description	Unit	Wt (lb)
3832-5-10	1/4" x 6" x 10" Copper Ground Bar with Row of three 7/16" Holes spaced 2" apart to fit 3/4", 1" and 1-3/4" Lugs includes 3875 Insulator/Mounting Bracket Kit	EA	5.75
3832-5-12	1/4" x 6" x 12" Copper Ground Bar with Row of three 7/16" Holes spaced 2" apart to fit 3/4", 1" and 1-3/4" Lugs includes 3875 Insulator/Mounting Bracket Kit	EA	6.70
3832-5-20	1/4" x 6" x 20" Copper Ground Bar with Row of three 7/16" Holes spaced 2" apart to fit 3/4", 1" and 1-3/4" Lugs includes 3875 Insulator/Mounting Bracket Kit	EA	10.35
3832-5-24	1/4" x 6" x 24" Copper Ground Bar with Row of three 7/16" Holes spaced 2" apart to fit 3/4", 1" and 1-3/4" Lugs includes 3875 Insulator/Mounting Bracket Kit	EA	12.30
3832-5-48	1/4" x 6" x 48" Copper Ground Bar with Row of three 7/16" Holes spaced 2" apart to fit 3/4", 1" and 1-3/4" Lugs includes 3875-9 Insulator/Mounting Bracket Kit	EA	24.00
3832-5-60	1/4" x 6" x 60" Copper Ground Bar with Row of three 7/16" Holes spaced 2" apart to fit 3/4", 1" and 1-3/4" Lugs includes 3875-9 Insulator/Mounting Bracket Kit	EA	30.00
3832-51-24	1/4" x 6" x 24" Copper Ground Bar with Row of three 7/16" Holes spaced 1" apart to fit 3/4", 1" and 1-3/4" Lugs includes 3875 Insulator/Mounting Bracket Kit	EA	12.30
3832-51-36	1/4" x 6" x 36" Copper Ground Bar with Row of three 7/16" Holes spaced 1" apart to fit 3/4", 1" and 1-3/4" Lugs includes 3875 Insulator/Mounting Bracket Kit	EA	17.90
3832-51-48	1/4" x 6" x 48" Copper Ground Bar with Row of three 7/16" Holes spaced 1" apart to fit 3/4", 1" and 1-3/4" Lugs includes 3875-9 Insulator/Mounting Bracket Kit	EA	24.10
7000-3832-5-10	1/4" x 6" x 10" Copper Ground Bar with (12) 7/16" punched lug holes - Bar Only	EA	4.65
7000-3832-5-12	1/4" x 6" x 12" Copper Ground Bar with (3) 7/16" punched lug holes, 2" apart - Bar Only	EA	5.58
7000-3832-5-20	1/4" x 6" x 20" Copper Ground Bar with (27) 7/16" punched lug holes - Bar Only	EA	9.25
7000-3832-5-24	1/4" x 6" x 24" Copper Ground Bar with (33) 7/16" punched lug holes - Bar Only	EA	11.20
7000-3832-5-48	$1/4"\ x\ 6"\ x\ 48"$ Copper Ground Bar with (66) $7/16"$ punched lug holes & (3) mounting holes - Bar Only	EA	22.30
7000-3832-5-60	$1/4"\ x\ 6"\ x\ 60"$ Copper Ground Bar with (84) $7/16"$ punched lug holes & (3) mounting holes - Bar Only	EA	27.90
7000-3832-51-24	1/4" x 6" x 24" Copper Ground Bar with Row of three 7/16" Holes spaced 1" apart to fit 3/4", 1" and 1-3/4" Lugs	EA	11.20
7000-3832-51-36	1/4" x 6" x 36" Copper Ground Bar with Row of three 7/16" Holes spaced 1" apart to fit 3/4", 1" and 1-3/4" Lugs.	EA	16.80
7000-3832-51-48	1/4" x 6" x 48" Copper Ground Bar with Row of three 7/16" Holes spaced 1" apart to fit 3/4", 1" and 1-3/4" Lugs	EA	22.40




Item #3832-5-20




Item #7000-3832-5-20

# **Ground Bar - 3/8" x 4" Universal Pattern Fits 3/4", 1", & 1-3/4"** (*GC-GBAR-BAR-071*) allG offers Universal Patterned Ground Bars - 3/8" x 4" that accept 3/4", 1", & 1-3/4" lugs. Other sizes are available upon request. allG manufactured ground bars meet or exceed UL 467 standards.

Item #	Description	Unit	Wt (lb)
3835-5-12	3/8" x 4" x 12" Copper Ground Bar with (15) 7/16" punched lug holes, 2 standoffs and 2 insulators.	EA	6.85
3835-5-24	3/8" x 4" x 24" Copper Ground Bar with (33) 7/16" punched lug holes, 2 standoffs and 2 insulators.	EA	12.35
3835-MHO-12	Ground Bar; Copper; 3/8" x 4" x 12"; (2) 7/16" mount holes only (no lug holes); Includes insulators mount kit	EA	7.10
3835-MHO-30	Ground Bar; Copper; 3/8" x 4" x 30"; (2) 7/16" mount holes only (no lug holes); Includes insulator mount kit	EA	15.75
7000-3835-5-12	Ground Bar; Copper; 3/8" x 4" x 12"; (15) 7/16" Punched lug holes; (2) 7/16" mounting holes; Bar only	EA	5.50
7000-3835-5-24	Ground Bar; Copper; 3/8" x 4" x 24"; (33) 7/16" punched lug holes; (2) 7/16" mounting holes; Bar only	EA	11.00
7000-3835-5-30	3/8" x 4" x 30" Copper Ground Bar Only; (44) 7/16" holes at 3/4", 1", & 1-3/4" spacing on 2" centers; (2) 7/16" mounting holes; Insulators & standoffs sold separately	EA	13.75
7000-3835-5-60	3/8" x 4" x 60" Copper Ground Bar Only; (89) 7/16" holes at 3/4", 1", & 1-3/4" spacing on 2" centers; (2) 7/16" mounting holes; Insulators & standoffs sold separately	EA	27.35
7000-3835-MHO-12	3/8" x 4" x 12" Copper Ground Bar with (2) 7/16" Mount Holes Only (No Lug Holes) - BAR ONLY	EA	5.75
7000-3835-MHO-30	3/8" x 4" x 30" Copper Ground Bar with (2) 7/16" Mount Holes Only (No Lug Holes) - BAR ONLY	EA	14.40



Item # 3835-5-24



Item # 7000-3835-5-12

P: 800.950.7960 | sales@allGfab.com

## Ground Bar - 1/2" x 4" 3/4" thru 1" Universal Lug Hole Spacing

(GC-GBAB-BAB-0911)

allG offers Universal Patterned Ground Bars - 1/2" x 4" that accept 3/4" - 1-3/4" lugs. Other sizes are available upon request. allG manufactured ground bars meet or exceed UL 467 standards. Item # Description Unit Wt (lb) Ground Bar; Copper; 1/2" x 4" x 12"; Universal hole pattern; Bar Only 7000-3836-33-12 FA 5.84

## Ground Bar - 1/2" x 4" 3/4" 1" & 1-3/4" Universal Lug (GC-GBAR-BAR-0912)

allG offers Universal Patterned Ground Bars - 1/2" x 4" that accept 3/4", 1", & 1-3/4" lugs. Other sizes are available upon request. allG manufactured ground bars meet or exceed UL 467 standards.

Item #	Description	Unit	Wt (lb)
3836-5-24	Ground Bar; Copper; $1/2" \times 4" \times 24"$ ; (33) 7/16" punched lug holes; Includes (2) HD standoffs & (2) insulators	EA	16.20
7000-3836-5-24	1/2" x 4" x 24" Copper Ground Bar with (33) 7/16" punched lug holes & (2) mounting holes - Bar Only	EA	14.70
7000-3836-5-48	1/2" x 4" x 48" Copper Ground Bar with (66) 7/16" punched lug holes & (3) mounting holes - Bar Only	EA	29.20

## Ground Bars - 1/2" x 6" 3/4" thru 1" Universal Lug Hole Spacing

(GC-GBAR-BAR-0921)

allG offers Universal Patterned Ground Bars - 1/2" x 6" that accept 3/4" - 1-3/4" lugs. Other sizes are available upon request. allG manufactured ground bars meet or exceed UL 467 standards.

Item #	Description	Unit	Wt (lb)
7000-3837-33-36	1/2" x 6" x 36" Copper Ground Bar with universal hole pattern - Bar Only	EA	28.35

## Ground Bars - 1/2" x 6" 3/4" 1" & 1-3/4" Universal Lug (GC-GBAR-BAR-0922)

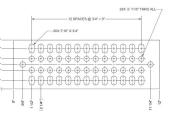
allG offers Universal Patterned Ground Bars - 1/2" x 6" that accept 3/4", 1", & 1-3/4" lugs. Other sizes are available upon request. allG manufactured ground bars meet or exceed UL 467 standards.

Item #	Description	Unit	Wt (lb)	b
7000-3837-5-36	$1/2" \ x \ 6" \ x \ 36"$ Copper Ground Bar with (51) 7/16" punched lug holes & (2) mounting holes - Bar Only.	EA	33.50	


## Ground Bar - 5/8" x 4" Universal Pattern Fits 3/4", 1" & 1-3/4" (GC-GBAR-BAR-10-01)

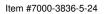
allG offers Universal Patterned Ground Bars - 5/8" x 4" that accept 3/4", 1", & 1-3/4" lugs. Other sizes available upon request all manufactured ground have most or evened LIL 467 standards

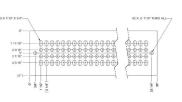
are available upon request. and manufactured ground bars meet or exceed OL 407 standards.						
Item #	Description	Unit	Wt (lb)			
7000-3840-5-24	5/8" x 4" x 24" Copper Ground Bar with (33) 7/16" punched lug holes & (2) mounting holes - Bar Only	EA	18.23			

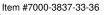


#### Item #7000-3836-33-12









2 58 2 7.6 2X 3



Item #7000-3837-5-36

Item #7000-3840-5-24

## Grounding Materials



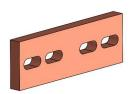
## **Grounding Materials**

P:800.950.7960 | sales@allGfab.com

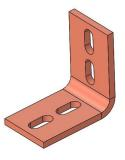
## 2" Copper Bars- HALO Style (GC-GBAR-CU-HALO)

allG offeres HALO style Copper Ground Bars. Other sizes available upton request.

Item #	Description	Unit	Wt (lb)
7000-3812-BB-MHO-144	1/4" x 2" x 144" Copper Buss Bar with (2) Mount Holes Only at Each End & (4) 5/16" Mount Holes Only to fit Splice Plates - Bar Only.	EA	23.10
7000-3852	1/4" x 2" Copper Straight Bus Bar Splice Plate	EA	0.90
7000-3852-18	1/8" x 2" Copper Straight Bus Bar Splice Plate	EA	0.50
7000-3853	1/4" x 2" Copper 90 Degree Corner Splice Plate	EA	N/A
7000-3853-18	1/8" x 2" Copper 90 Degree Corner Bus Bar Splice Plate	EA	0.48
7000-3854	1/4" x 2" x 6" Flat 90 Degree Bus Bar Splice Plate	EA	2.90
7000-3854-18	1/8" x 2" Flat 90 Degree Bus Bar Splice Plate	EA	1.45
7000-3890	1/8" x 1" Wide "Z" Bracket for Halo Stand-Off	EA	N/A
3852	1/4" x 2" Copper Straight Buss Bar Splice Plate with stainless steel hardware.	EA	1.80
3852-18	1/8" x 2" Copper Straight Buss Bar Splice Plate with stainless steel hardware.	EA	0.82
3853	1/4" x 2" Copper 90 degree Corner Buss Bar Splice Plate with stainless steel hardware.	EA	1.80
3853-18	1/8" x 2" Copper 90 degree Corner Buss Bar Splice Plate with stainless steel hardware.	EA	0.80
3854	1/4" x 2" Flat 90 degree Buss Bar Splice Plate with stainless steel hardware.	EA	3.22
3854-18	1/8" x 2" Flat 90 degree Buss Bar Splice Plate with stainless steel hardware.	EA	1.77
3890	Halo Stand-off Insulating Bracket with 2425; Fits #2 through #2/0 conductor	EA	0.20
3890-1	Halo Stand-off Insulating Bracket with 2450; Fits #3/0 Through #4/0 conductor	EA	0.20
3890-2	Halo Stand-off Insulating Bracket with 2405; Includes rubber insulating loop clip	EA	0.40



Item #7000-3852-12

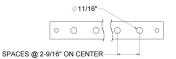


Item #7000-3853

## Ground Bars-1/4" x 2" with 11/16" Dia Polyphaser Mount Holes (GC-GBAR-01-05-7)

allG offers Ground Bars-1/4" x 2" with 11/16" Dia Polyphaser Mount Holes. Other sizes are available upon request. allG manufactured ground bars meet or exceed UL 467 standards.

Item #	Description	Unit	Wt (lb)
3812-PF-26	Polyphaser Ground Bar - 1/4" x 2" x 26" copper ground bar with two 7/16" mount holes and nine 11/16" holes. Includes insulators and stand-off brackets.	EA	4.60
7000-3812-PF-26	1/4" x 2" x 26" Copper Ground Bar with (2) 7/16" mount holes & (9) 11/16" holes - Bar Only	EA	3.50



Item# 3812-PF-26

#### Three Level Copper Arrestor Trapeze (GC-GBAR-01-05-1)

allG offers a 3-Level Copper Trapeze Arrestor Frame that provide a versatile central ground point for lightning arrestors. It has height-adjustable bars and compatible with standard entry ports.

Item #	Description	Unit	Wt (lb)
3847-CU3L	Three Level, Eighteen Arrestor Copper Trapeze Kit. 1-1/4" diameter arrestor mount holes are provided on the trapeze rungs. kit includes stainless steel mounting hardware that can be wall mounted or hung vertically from an ice bridge.	EA	23.10



Item# 3847-CU3L

## Bent Arrestor Bars 1/4" x 6" (GC-GBAR-01-05-8)

allG offers Bent Arrestor Bars with various numbers of holes to fit your needs! Other sizes available upon request. Contact us today!

Item #	Description	Unit	Wt (lb
3832-PF-4	1/4" x 6" Copper four hole polyphaser Ground Bar bent to 90 degrees. Includes 3875 mount kit.	EA	5.00
3832-PF-5	1/4" x 6" Copper five hole polyphaser Ground Bar bent to 90 degrees. Includes 3875 mount kit.	EA	6.00
3832-PF-6	Ground Bar; Copper; 1/4" x 6"; (6) hole polyphaser; Bent to 90 degrees; Includes 3875 mount kit	EA	7.1
3832-PF-7	1/4" x 6" Copper seven hole polyphaser Ground Bar bent to 90 degrees. Includes 3875 mount kit.	EA	8.1
3832-PF-8	1/4" x 6" Copper eight hole polyphaser Ground Bar bent to 90 degrees. Includes 3875 mount kit.	EA	9.2
3832-PF-9	1/4" x 6" Copper nine hole polyphaser Ground Bar bent to 90 degrees. Includes 3875 mount kit.	EA	10.2
3832-PF-10	1/4" x 6" Copper ten hole polyphaser Ground Bar bent to 90 degrees. Includes 3875 mount kit.	EA	11.3
3832-PF-11	1/4" x 6" Copper eleven hole polyphaser Ground Bar bent to 90 degrees. Includes 3875 mount kit.	EA	11.1
3832-PF-12	1/4" x 6" Copper twelve hole polyphaser Ground Bar bent to 90 degrees. Includes 3875 mount kit.	EA	13.4
3832-PF-13	1/4" x 6" Copper thirrteen hole polyphaser Ground Bar bent to 90 degrees. Includes 3875 mount kit.	EA	14.4
3832-PF-14	1/4" x 6" Copper fourteen hole polyphaser Ground Bar bent to 90 degrees. Includes $3875$ mount kit.	EA	15.5
3832-PF-15	1/4" x 6" Copper fifteen hole polyphaser Ground Bar bent to 90 degrees. Includes 3875 mount kit.	EA	16.5
3832-PF-16	1/4" x 6" Copper sixteen hole polyphaser Ground Bar bent to 90 degrees. Includes 3875 mount kit.	EA	17.6
3832-PF-16-1.75	1/4" x 6" x 28" long Copper (16) hole polyphaser Ground Bar bent to 90 degrees; this is a shorter version with hole spacing is 1.75" in lieu of normal 2.25" hole spacing. Includes 3875 mount kit.	EA	N/
3832-PF-17	1/4" x 6" Copper seventeen hole polyphaser Ground Bar bent to 90 degrees. Includes 3875 mount kit.	EA	18.6
3832-PF-18	1/4"x6" Copper eighteen hole polyphaser Ground Bar bent to 90 degrees. Includes 3875 mount kit.	EA	19.7
3832-PF-19	1/4"x6" Copper nineteen hole polyphaser Ground Bar bent to 90 degrees. Includes 3875 mount kit.	EA	20.7
3832-PF-20	1/4" x 6" Copper twenty hole polyphaser Ground Bar bent to 90 degrees. Includes 3875 mount kit.	EA	21.8
7000-3832-PF-4	1/4" x 6" Copper (4) hole polyphaser Ground Bar bent to 90 degrees - Bar Only	EA	3.9
7000-3832-PF-5	1/4" x 6" Copper (5) hole polyphaser Ground Bar bent to 90 degrees - Bar Only	EA	4.9
7000-3832-PF-6	1/4" x 6" Copper (6) hole polyphaser Ground Bar bent to 90 degrees - Bar Only	EA	6.0
7000-3832-PF-7	1/4" x 6" Copper (7) hole polyphaser Ground Bar bent to 90 degrees - Bar Only	EA	7.0
7000-3832-PF-8	1/4" x 6" Copper (8) hole polyphaser Ground Bar bent to 90 degrees - Bar Only	EA	8.1
7000-3832-PF-9	1/4" x 6" Copper (9) hole polyphaser Ground Bar bent to 90 degrees - Bar Only	EA	9.1
7000-3832-PF-10	1/4" x 6" Copper (10) hole polyphaser Ground Bar bent to 90 degrees - Bar Only	EA	10.2
7000-3832-PF-11	1/4" x 6" Copper (11) hole polyphaser Ground Bar bent to 90 degrees - Bar Only	EA	11.2
7000-3832-PF-12	1/4" x 6" Copper (12) hole polyphaser Ground Bar bent to 90 degrees - Bar Only	EA	12.3
7000-3832-PF-13	1/4" x 6" Copper (13) hole polyphaser Ground Bar bent to 90 degrees - Bar Only	EA	13.3
7000-3832-PF-14	1/4" x 6" Copper (14) hole polyphaser Ground Bar bent to 90 degrees - Bar Only	EA	14.4
7000-3832-PF-15	1/4" x 6" Copper (15) hole polyphaser Ground Bar bent to 90 degrees - Bar Only	EA	15.4
7000-3832-PF-16	1/4" x 6" Copper (16) hole polyphaser Ground Bar bent to 90 degrees - Bar Only	EA	16.5
7000-3832-PF-16-1.75		EA	13.0
7000-3832-PF-17	1/4" x 6" Copper (17) hole polyphaser Ground Bar bent to 90 degrees - Bar Only	EA	17.5
7000-3832-PF-18	1/4" x 6" Copper (18) hole polyphaser Ground Bar bent to 90 degrees - Bar Only	EA	18.6
7000-3832-PF-19	1/4" x 6" Copper (19) hole polyphaser Ground Bar bent to 90 degrees - Bar Only	EA	19.6
7000-3832-PF-20	1/4" x 6" Copper (20) hole polyphaser Ground Bar bent to 90 degrees - Bar Only	EA	20.7



Item #3832-PF-6

For updated information, visit allGfab.com



## **Grounding Materials**

7000-3812-5-12T


Bar Only

Bar Only

## Bent Arrestor Bars 1/4" x 6-1/2" (GC-GBAR-01-05-2)

allG offers Bent Arrestor Bars with various numbers of holes to fit your needs! Other sizes available upon request. Contact us today!

Item #	Description	Unit	Wt (lb)
7000-3831-PF-26	1/4" x 6-1/2" x 29-5/8" Copper (26) staggered hole Ground Bar bent to 90 degrees at 4"-Bar Only	EA	14.72



P:800.950.7960 | sales@allGfab.com

EA

EA

1.75

3.45

Item #7000-3831-PF-26

#### 

Item #7000-3812-5-10T

Item #	Description	Unit	Wt (lb)
3812-5-6T	1/4" x 2" x 6" Tinned Copper Ground Bar with 7/16" Punched Holes 1" Spaced and 1" Apart - Includes 2 Standoffs and 2 Insulators	EA	1.32
3812-5-8T	1/4" x 2" x 8" Tinned Copper Bar with 12 punched holes, 2 standoffs and 2 insulators.	EA	2.25
3812-5-10T	1/4" x 2" x 10" Tinned Copper Ground Bar with 7/16" Punched Holes 1" Spaced and 1" Apart - Includes 2 Standoffs and 2 Insulators	EA	2.55
3812-5-12T	1/4" x 2" x 12" Tinned Copper Ground Bar with 7/16" punched holes 1" spaced and 1" apart. Includes 2 standoffs and 2 insulators.	EA	2.85
3812-5-24T	1/4" x 2" x 24" Tinned Copper Ground Bar with 7/16" punched holes 1" spaced and 1" apart. Includes 2 standoffs and 2 insulators.	EA	4.55
7000-3812-5-6T	1/4" x 2" x 6" Tinned Copper Ground Bar with 7/16" punched holes 1" spaced & 1" apart - Bar Only	EA	0.82
7000-3812-5-8T	1/4" x 2" x 8" Tinned Copper Bar with 12 punched holes.	EA	1.15
7000-3812-5-10T	1/4" x 2" x 10" Tinned Copper Ground Bar with 7/16" Punched Holes 1" Spaced and 1" Apart	EA	1.45

Ground Bars - 1/4" x 2" 1" Lug Hole Spacing 7/16" Diameter (GC-TICU-142-02) allG offers Ground Bars - 1/4" x 2" 1" Lug Hole Spacing 7/16" Diameter. Other sizes are available upon

#### Ground Bars - 1/4" x 2" x 66" 7/16" Dia. Holes (GC-TICU-142-66)

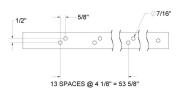
7000-3812-5-24T 1/4" x 2" x 24" Tinned Copper Ground Bar with 7/16" punched holes 1" spaced & 1" apart -

request. allG manufactured ground bars meet or exceed UL 467 standards.

allG offers Ground Bars with 1/4" x 2" x 66", and other sizes are available upon request. Every allG manufactured ground bars meet or exceed UL 467 standards.

1/4" x 2" x 12" Tinned Copper Ground Bar with 7/16" punched holes 1" spaced & 1" apart -

Item #	Description	Unit	Wt (lb)
3812-46-66TBO	1/4" x 2" x 66" Tinned Copper Bar with (29) 7/16" Punched Holes - Bar Only	EA	10.62



## **Grounding Materials**

## Ground Bars - 1/4" x 4" 3/4"-1" Universal Pattern 3/4" Hole (GC-TICU-144-011)

allG offers Ground Bars: 1/4" x 4"-3/4" x 1" Universal Pattern with 3/4" Holes. Other sizes available upon request. allG manufactured ground bars meet or exceed UL 467 standards.

Item #	Description	Unit	Wt (lb)
3822-33-6T	Ground Bar; Tinned copper; 1/4" x 4" x 6"; Universal hole pattern, Includes insulators & stand-off brackets	EA	2.70
3822-33-12T	Universal Ground Bar; Tinned copper; 1/4" x 4" x 12"; Includes (2) standoffs & (2) insulators	EA	4.00
3822-33-12T-6	1/4" x 4" x 12" Tinned Copper Ground Bar with Universal Hole Pattern, Includes Insulators and Beam Clamps	EA	5.54
3822-33-18T	1/4" x 4" x 18" Tinned Copper Ground Bar with universal hole pattern. Includes insulators and stand-off brackets.	EA	5.20
3822-33-20T	Ground Bar; Tinned copper; 1/4" x 4" x 20"; Universal hole pattern; Includes insulators & stand off brackets	EA	5.90
3822-33-24T	Universal Ground Bar; Tinned copper; 1/4" x 4" x 24"; (2) rows of (58) 7/16" x 3/4" & (58) 7/16" punched lug holes; (2) 7/16" mount holes; Includes 3875 insulator mount kit	EA	6.70
3822-33-36T	1/4" x 4" x 36" Tinned Copper Ground Bar with universal hole pattern. Includes insulators and stand-off brackets.	EA	11.40
3822-33-48T	1/4" x 4" x 48" Tinned Copper Ground Bar with universal hole pattern. Includes insulators and stand-off brackets.	EA	15.40
7000-3822-33-6T	Ground Bar; Tinned copper; 1/4" x 4" x 6"; Universal hole pattern; Bar only	EA	1.60
7000-3822-33-12T	1/4" x 4" x 12" Tinned Copper Ground Bar with universal hole pattern - Bar Only	EA	2.90
7000-3822-33-18T	1/4" x 4" x 18" Tinned Copper Ground Bar with universal hole pattern - Bar Only	EA	4.10
7000-3822-33-20T	1/4" x 4" x 20" Tinned Copper Ground Bar with Universal Hole Pattern - Bar Only	EA	4.80
7000-3822-33-24T	Universal Ground Bar; Tinned copper; 1/4" x 4" x 24"; (2) rows of (58) 7/16" x 3/4" & (58) 7/16" punched lug holes; (2) 7/16" mount holes; Bar Only	EA	5.60
7000-3822-33-36T	1/4" x 4" x 36" Tinned Copper Ground Bar with universal hole pattern - Bar Only	EA	10.30
7000-3822-33-48T	1/4" x 4" x 48" Tinned Copper Ground Bar with universal hole pattern - Bar Only	EA	13.70

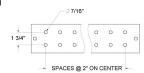


#### Item #7000-3822-33-18T

## Ground Bars - 1/4" x 4" 1-3/4" NEMA Lug hole Spacing 7/16" (GC-TICU-144-031)

allG offers Ground Bars - 1/4" x 4" 1-3/4" NEMA Lug Hole Spacing 7/16". Other sizes are available upon request. allG manufactured ground bars meet or exceed UL 467 standards.

Item #	Description	Unit	Wt (lb)
3822-1-12T	1/4" x 4" x 12" Tinned Copper Ground Bar with 7/16" Holes in 1-3/4" NEMA Hole Pattern with Stand Offs and Insulators	EA	4.80
3822-1-18T	1/4" x 4" x 18" Tinned Copper Ground Bar with 7/16" Holes in 1-3/4" NEMA Hole Pattern with Stand Offs and Insulators	EA	6.70
3822-1-20T	1/4" x 4" x 20" Tinned Copper Ground Bar with 7/16" Holes in 1-3/4" NEMA Hole Pattern with Stand Offs and Insulators	EA	7.10
3822-1-24T	$1/4"\ x\ 4"\ x\ 24"$ Tinned Copper Ground Bar with 7/16" Holes in 1-3/4" NEMA Hole Pattern with Stand Offs and Insulators	EA	8.50
3822-1-36T	$1/4"\ x\ 4"\ x\ 36"$ Tinned Copper Ground Bar with 7/16" Holes in 1-3/4" NEMA Hole Pattern with Stand Offs and Insulators	EA	12.30
3822-1-48T	$1/4"\ x\ 4"\ x\ 48"$ Tinned Copper Ground Bar with 7/16" Holes in 1-3/4" NEMA Hole Pattern with Stand Offs and Insulators	EA	15.60
3822-1-60T	1/4" x 4" x 60" Tinned Copper Ground Bar with 7/16" Holes in 1-3/4" NEMA Hole Pattern with Stand Offs and Insulators	EA	19.80
7000-3822-1-12T	1/4"x4"x12" Tinned Copper Ground Bar with 7/16" Holes in 1-3/4" NEMA Hole Pattern - Bar Only	EA	3.70
7000-3822-1-18T	1/4" x 4" x 18" Tinned Copper Ground Bar with 7/16" Holes in 1-3/4" NEMA Hole Pattern - Bar Only	EA	5.60
7000-3822-1-20T	1/4" x 4" x 20" Tinned Copper Ground Bar with 7/16" Lug Holes in 1-3/4" NEMA Hole Pattern and (2) 7/16" Mount Holes - BAR ONLY -	EA	6.00
7000-3822-1-24T	1/4"x4"x24" Tinned Copper Ground Bar with 7/16" Holes in 1-3/4" NEMA Hole Pattern - Bar Only	EA	7.40
7000-3822-1-36T	1/4" x 4" x 36" Tinned Copper Ground Bar with 7/16" Holes in 1-3/4" NEMA Hole Pattern - Bar Only	EA	11.20
7000-3822-1-48T	1/4" x 4" x 48" Tinned Copper Ground Bar with 7/16" Holes in 1-3/4" NEMA Hole Pattern - Bar Only	EA	14.50
7000-3822-1-60T	1/4" x 4" x 60" Tinned Copper Ground Bar with 7/16" Holes in 1-3/4" NEMA Hole Pattern - Bar Only	EA	18.10

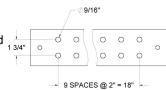




P:800.950.7960 | sales@allGfab.com

**Ground Bars - 1/4" x 4" 1-3/4" NEMA Lug Hole Spacing 9/16"** (GC-TICU-144-032) allG offers Ground Bars: 1/4" x 4" - 1-3/4" NEMA Lug Hole Spacing, and other sizes are available upon request. Available with mounting hardware or bar only in bare or tinned copper. allG manufactured ground bars meet or exceed UL 467 standards.

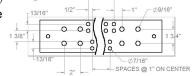
Item #	Description	Unit	Wt (lb)
3822-15-12T	1/4" x 4" x 12" Tinned Copper Ground Bar with 9/16" Holes in 1-3/4" NEMA Hole Pattern with Stand Offs and Insulators	EA	4.70
3822-15-18T	$1/4"\ x\ 4"\ x\ 18"$ Tinned Copper Ground Bar with 9/16" Holes in 1-3/4" NEMA Hole Pattern with Stand Offs and Insulators	EA	6.50
3822-15-20T	1/4" x 4" x 20" Tinned Copper Ground Bar with 9/16" Holes in 1-3/4" NEMA Hole Pattern with Stand Offs and Insulators	EA	7.10
3822-15-24T	1/4" x 4" x 24" Tinned Copper Ground Bar with 9/16" Holes in 1-3/4" NEMA Hole Pattern with Stand Offs and Insulators	EA	8.42
3822-15-24T-3	Tamper Resistant 1/4" x 4" x 24" Tinned Copper Ground Bar with 9/16" Holes in 1-3/4" NEMA Hole Pattern with Stand Offs and Insulators	EA	8.52
3822-15-36T	1/4" x 4" x 36" Tinned Copper Ground Bar with 9/16" Holes in 1-3/4" NEMA Hole Pattern with Stand Offs and Insulators	EA	12.00
3822-15-48T	1/4" x 4" x 48" Tinned Copper Ground Bar with 9/16" Holes in 1-3/4" NEMA Hole Pattern with Stand Offs and Insulators	EA	16.60
7000-3822-15-12T	1/4" x 4" x 12" Tinned Copper Ground Bar with 9/16" Holes in 1-3/4" NEMA Hole Pattern - Bar Only	EA	3.60
7000-3822-15-18T	1/4" x 4" x 18" Tinned Copper Ground Bar with 9/16" Holes in 1-3/4" NEMA Hole Pattern - Bar Only	EA	5.40
7000-3822-15-20T	1/4" x 4" x 20" Tinned Copper Ground Bar with 9/16" Holes in 1-3/4" NEMA Hole Pattern and (2) 7/16" Mount Holes - BAR ONLY -	EA	6.00
7000-3822-15-24T	1/4" x 4" x 24" Tinned Copper Ground Bar with 9/16" Holes in 1-3/4" NEMA Hole Pattern - Bar Only	EA	7.32
7000-3822-15-36T	1/4" x 4" x 36" Tinned Copper Ground Bar with 9/16" Holes in 1-3/4" NEMA Hole Pattern - Bar Only	EA	10.90
7000-3822-15-48T	1/4" x 4" x 48" Tinned Copper Ground Bar with 9/16" Holes in 1-3/4" NEMA Hole Pattern - Bar Only	EA	14.90



## Ground Bars - 1/4" x 4" 13/16" Lug Hole Spacing 4 NEMA Lug (GC-TICU-144-044) SPACES @ 1" ON CENTER

allG offers Ground Bars with 1/4" x 4" - 13/16" NEMA Lug Hole Spacing, and other sizes are available


upon request. allG manufactured ground bars meet or exceed UL 467 standards.			
Item #	Description	Unit	Wt (lb)
3822-4-18T	1/4" x 4" x 18" Tinned Copper Omnipoint Collection Bus Bar with 2 Standoffs and 2 Insulators	EA	6.40
3822-4-24T	$1/4"\ x\ 4"\ x\ 24"$ Tinned Copper Omnipoint Collection Ground Bar with 2 Standoffs and 2 Insulators	EA	8.06
3822-4-24T-3	Tamper Resistant 1/4" x 4" x 24" Tinned Copper Omnipoint Collection Ground Bar with 2 Standoffs and 2 Insulators	EA	8.16
7000-3822-4-18T	1/4" x 4" x 18" Tinned Omnipoint Collection Bus Bar	EA	5.30
7000-3822-4-24T	1/4" x 4" x 24" Tinned Omnipoint Collection (TMGB) Bus Bar	EA	6.96



## Ground Bars - 1/4" x 4" X 18" (GC-TICU-144-18)

allG offers Copper Ground bars 1/4" x 4" x 18" with (22) 9/16" holes and (4) 7/16" mount holes to fit the allG Part #3880-2 Bracket. These ground bars are also available in a tinned version and are manufactured in allG's shop in North Texas and are sure to provide exemplary grounding. allG manufactured ground bars meet or exceed UL 467 standards.

Item #	Description	Unit	Wt (lb)
3822-151-18T	Ground Bar; Tinned copper; 1/4" x 4" x 18"; (22) 9/16" punched holes & (4) 7/16" mount holes; Includes 3875-2 mounting kit (Bar is also Designed to Fit PGC-14C519-MPGP Cover)	EA	7.65
7000-3822-151-18T	1/4" x 4" x 18" Tinned Copper Ground Bar with (22) 9/16" Holes and (4) 7/16" Mount Holes to Fit 3880-2 Bracket	EA	5.50



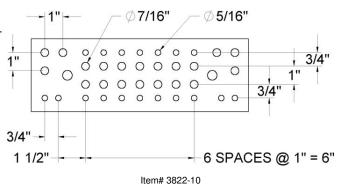
Item #7000-3822-151-18T

## **Grounding Materials**

#### Ground Bars - 12" Long (GC-GBAR-BAR-0161)

allG offers Ground Bars - 12" Long. Other sizes are available upon request. allG manufactured ground bars meet or exceed UL 467 standards.

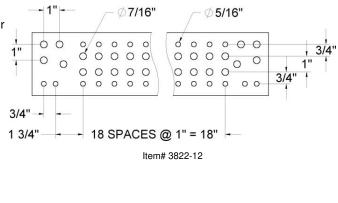
Item #	Description	Unit	Wt (lb)
3822-10	1/4" x 4" x 12" Tinned copper CEGB Ground Bar with two stand-offs and two 1/2" insulators. Ground Bar is marked "CEGB".	EA	5.00
3822-11	Ground Bar; Tinned copper; 1/4" x 4" x 12"; Bar marked "OIGB"; Includes (2) insulators & (2) stainless steel threaded mounting rods	EA	5.00
3822-10-12T-CEGB-BO	1/4" x 4" x 12" Tinned copper Ground Bar with eighteen 5/16", twenty 7/16" and two 17/32" punched holes. Bar is marked "CEGB" in 3/8" high red letters.	EA	3.86
3822-10-12T-OIGB-BO	1/4" x 4" x 12" Tinned copper Ground Bar with eighteen 5/16", twenty 7/16" and two 17/32" punched holes. Bar is marked "OIGB" in 3/8" high red letters.	EA	3.86
7000-3822-10-12T	1/4" x 4" x 12" Tinned copper Ground Bar with eighteen 5/16", twenty 7/16" and two 17/32" punched holes.	EA	3.86



#### Ground Bars - 24" Long (GC-GBAR-BAR-0162)

allG offers Ground Bars - 24" Long that are also available bar only with or without lettering. Other sizes available upon request. allG manufactured ground bars meet or exceed UL 467 standards.

Item #	Description	Unit	Wt (lb)
3822-12-24T-MIGB	1/4" x 4" x 24" Tinned copper Ground Bar with (42) 7/16", (42) 5/16" Lug Holes and (2) 1/2" Mounting Holes. Bar Includes 3875-4 Mounting Kit. Bar is marked "MIGB".	EA	8.80
3822-12-24T-CIGBE	1/4" x 4" x 24" Tinned copper Ground Bar with (42) 7/16", (42) 5/16" Lug Holes and (2) 1/2" Mounting Holes. Bar Includes 3875-4 Mounting Kit. Bar is marked "CIGBE".	EA	8.70
7000-3822-12-24T	1/4" x 4" x 24" Tinned copper Ground Bar with (42) 7/16", (42) 5/16" Lug Holes and (2) 1/2" Mounting Holes. Bar Only.	EA	6.90
3822-12-24T	1/4" x 4" x 24" Tinned copper Ground Bar with (42) 7/16", (42) 5/16" Lug Holes and (2) 1/2" Mounting Holes. Bar Includes 3875-4 Mounting Kit.	EA	8.00



#### Ground Bars - Telecom (GC-GBAR-BAR-0163)

allG offers Ground Bars with various rows of holes. Other sizes available upon request. allG manufactured ground bars meet or exceed UL 467 standards.

Item #	Description	Unit	Wt (lb)
3822-3-9T	B822-3-9T Ground Bar; Tinned copper; 1/4" x 4" x 13-1/4"; (9) rows of holes; (30) 5/16" & (8) 7/16" punched holes; Includes (2) standoffs & (2) insulators		5.45
3822-3-15T	1/4" x 4" x 20" Tinned Copper Ground Bar with (15) rows of holes (54) 5/16" and (8) 7/16" Punched Holes. Includes (2) standoffs, (2) insulators.	EA	7.48
3822-3-19T	1/4" x 4" x 24-1/2" Tinned Copper Ground Bar with (19) rows of holes (66) 5/16" and (12) 7/16" Punched Holes. Includes (2) Standoffs, (2) insulators.	EA	8.80
3822-3-23T	1/4" x 4" x 29" Tinned Copper Ground Bar with (23) rows of holes (82) 5/16" and (12) 7/16" Punched Holes. Includes (2) Standoffs, (2) insulators.	EA	10.15
7000-3822-3-9T	Ground Bar; Tinned copper; 1/4" x 4" x 13-1/4"; (9) rows of holes; (30) 5/16" & (8) 7/16" punched holes; Bar only (no brackets or no insulators)	EA	4.00
7000-3822-3-15T	1/4" x 4" x 20" Tinned Copper Ground Bar with (15) rows of holes (54) 5/16" and (8) 7/16" Punched Holes - Bar Only No Brackets No Insulators	EA	6.00
7000-3822-3-19T	1/4" x 4" x 24-1/2" Tinned Copper Ground Bar with (19) rows of holes (66) 5/16" and (12) 7/16" Punched Holes - Bar Only No Brackets No Insulators	EA	7.33
7000-3822-3-23T	1/4" x 4" x 29" Tinned Copper Ground Bar with (23) rows of holes (82) 5/16" and (12) 7/16" Punched Holes - Bar Only No Brackets No Insulators	EA	8.68



Item #7000-3822-3-9T



Item #7000-3822-3-19T

For updated information, visit allGfab.com



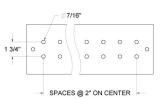
## **Grounding Materials**

P: 800.950.7960 | sales@allGfab.com

## Ground Bars - 1/4" x 6" with 1-3/4" Lug Hole Spacing & 7/16 (GC-TICU-146-01)

allG offers Ground Bar - 1/4" x 6" with 1 3/4" Lug Hole Spacing and 7/16. Other sizes are available upon request. allG manufactured ground bars meet or exceed UL 467 standards.

Item #	Description	Unit	Wt (lb)
3832-1-12T	1/4" x 6" x 12 Tinned Copper Ground Bar with 7/16" punched holes in 1-3/4" NEMA hole pattern spaced 2" apart , two stand-off brackets and two insulators.	EA	6.79
7000-3832-1-12T	1/4" x 6" x 12" Tinned Copper Ground Bar with (10) 7/16" punched holes 2" apart with 1-3/4" NEMA hole spacing - Bar Only	EA	5.79



## Bent Arrestor Bars 1/4" x 6" (GC-TICU-AR-146)

allG offers Bent Arrestor Bars with various numbers of holes to fit your needs! Other sizes available upon request. Contact us today!


Item #	Description	Unit	Wt (lb)
3832-PF-4T	1/4" x 6" Tinned Copper four hole polyphaser Ground Bar bent to 90 degrees. Includes 3875 mount kit.	EA	5.00
3832-PF-8T	1/4" x 6" Tinned Copper eight hole polyphaser Ground Bar bbent to 90 degrees. Includes 3875 mount kit.	EA	9.82
3832-PF-10T	1/4" x 6" Tinned Copper ten hole polyphaser Ground Bar bent to 90 degrees. Includes 3875 mount kit.	EA	11.30
7000-3832-PF-4T	1/4" x 6" Tinned Copper (4) hole polyphaser Ground Bar bent to 90 degrees - Bar Only	EA	3.90
7000-3832-PF-6T	1/4" x 6" Tinned Copper (6) hole polyphaser Ground Bar bent to 90 degrees - Bar Only	EA	6.00
7000-3832-PF-8T	1/4" x 6" Tinned Copper eight hole polyphaser Ground Bar bent to 90 degrees.	EA	8.72
7000-3832-PF-9T	1/4" x 6" Tinned Copper nine hole polyphaser Ground Bar bent to 90 degrees.	EA	9.20
7000-3832-PF-10T	1/4" x 6" Tinned Copper (10) hole polyphaser Ground Bar bent to 90 degrees - Bar Only	EA	10.30
7000-3832-PF-12T	1/4" x 6" Tinned Copper twelve hole polyphaser Ground Bar bent to 90 degree.	EA	12.40



Item #3832-PF-4T

## Bent Arrestor Bars 1/4" x 7-1/2" - Round Holes (GC-TICU-AR-14712-PF)

Item #	Description	Unit	Wt (lb)
7000-3833-PF-8T	Polyphaser Ground Bar; Tinned copper; (8) holes in staggered pattern; 1/4" x 3" x 5" x 16"	EA	9.44
7000-3833-PF-10T	Polyphaser Ground Bar; Tinned copper; (10) holes in staggered pattern; 1/4" x 3" x 5" x 20"	EA	11.81
7000-3833-PF-12T	Polyphaser Ground Bar; Tinned copper; (12) hole in staggered pattern; 1/4" x 3" x 5" x 24"	EA	14.18
7000-3833-PF-14T	Polyphaser Ground Bar; Tinned copper; (14) holes in staggered pattern; 1/4" x 3" x 5" x 28"	EA	16.55
7000-3833-PF-16T	Polyphaser Ground Bar; Tinned copper; (16) holes in staggered pattern; 1/4" x 3" x 5" x 32"	EA	19.00
7000-3833-PF-20T	Polyphaser Ground Bar; Tinned copper; (20) holes in staggered pattern; 1/4" x 3" x 5" x 40"	EA	23.66



ALT part #7000-3833-PF-8T

ALT part #7000-3833-PF-10T

Bent Arrestor Bars 1/4" x 7-1/2" - D-Holes (GC-TICU-AR-14712-PFD)		<b>)</b>	
Item #	Description	Unit	Wt (lb)
7000-3833-PFD-8T	Polyphaser Ground Bar; Tinned copper; (8) D-holes in staggered pattern; 1/4" x 3" x 5" x 16"	EA	9.49
7000-3833-PFD-10T	Polyphaser Ground Bar; Tinned copper; (10) D-holes in staggered pattern; 1/4" x 3" x 5" x 20"	EA	11.88
7000-3833-PFD-14T	Polyphaser Ground Bar; Tinned copper; (14) D-holes in staggered pattern; 1/4" x 3" x 5" x 28"	EA	16.66



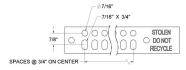
ALT part #7000-3833-PFD-8T ALT part #7000-3833-PFD-10T

## **Grounding Materials**

## Ground Bars - Theft Resistant 1/4" x 2" with Universal Lug Hole (GC-GBAR-08-01)

allG offers Theft Resistant Ground Bars that feature a tinned finish to cover copper base material, engraving as shown in the image, tamper resistant hardware in the stand-off kits, and a small width. These ground bars are offered with or without tamper resistant stand-off kits, and ground bar only. allG manufactured ground bars meet or exceed UL 467 standards.

	•		
Item #	Description	Unit	Wt (lb)
3812-33-12TR	1/4" x 2" x 12" Tinned Copper Tamper Resistant Ground Bar. Fits 5/8", 3/4", 13/16" and 1" lug hole spacing. Includes 3875-3 tamper resistant mount kit.	EA	2.80
3812-33-20TR	1/4" x 2" x 20" Tinned Copper Tamper Resistant Ground Bar. Fits 5/8", 3/4", 13/16" and 1" lug hole spacing. Includes 3875-3 tamper resistant mount kit.	EA	3.70
3812-33-24TR	1/4" x 2" x 24" Tinned Copper Tamper Resistant Ground Bar. Fits 5/8", 3/4", 13/16" and 1" lug hole spacing. Includes 3875-3 tamper resistant mount kit.	EA	4.10
7000-3812-33-12TR	1/4" x 2" x 12" Tinned Copper Tamper Resistant Ground Bar; fits 5/8", 3/4", 13/16", & 1" lug hole spacing - Bar Only	EA	1.60
7000-3812-33-20TR	1/4" x 2" x 20" Tinned Copper Tamper Resistant Ground Bar; fits 5/8", 3/4", 13/16", & 1" lug hole spacing - Bar Only	EA	2.50
7000-3812-33-24TR	1/4" x 2" x 24" Tinned Copper Tamper Resistant Ground Bar; fits 5/8", 3/4", 13/16", & 1" lug hole spacing - Bar Only	EA	2.90

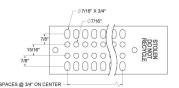


Item# 3812-33-12TR

## Ground Bars - Theft Resistant 1/4" x 4" with Universal Lug Hole (GC-GBAR-08-02)

allG offers Theft Resistant 1/4" x 4" Ground Bars with Universal Lug Holes. These copper Theft Resistant Bars include the following theft-deterrent features: tinned finish to cover copper base material, engraving as shown in the image, and tamper resistant hardware in the stand-off kit. These ground bars are offered with or without tamper resistant stand-off kits, and ground bar only. Other sizes available upon request. allG manufactured ground bars meet or exceed UL 467 standards.

Item #	Description	Unit	Wt (lb)
3822-33-12TR	1/4" x 4" x 12" Tinned Copper Tamper Resistant Ground Bar. Engraved with "STOLEN DO NOT RECYCLE". Includes 3875-3 tamper resistant mount kit.	EA	4.40
3822-33-24TR	Universal Ground Bar; Tinned copper; 1/4" x 4" x 24"; Tamper resistant; (2) rows of (58) 7/16" x 3/4" & (58) 7/16" punched lug holes; (2) 7/16" mount holes; Engraved with "STOLEN DO NOT RECYCLE"; Includes 3875-3 tamper resistant mount kit	EA	7.10
7000-3822-33-12TR	1/4" x 4" x 12" Tinned Copper Tamper Resistant Ground Bar; engraved with "STOLEN DO NOT RECYCLE" - Bar Only	EA	3.20
7000-3822-33-24TR	Universal Ground Bar; Tinned copper; 1/4" x 4" x 24"; Tamper resistant; (2) rows of (58) 7/16" x 3/4" & (58) 7/16" punched lug holes; (2) 7/16" mount holes; Engraved with "STOLEN DO NOT RECYCLE"; Bar Only	EA	5.90




Item# 3822-33-12TR



## **Grounding Materials**

#### Ground Bars -Theft Resistant 1/4" x 4" with Universal Lug Hole (GC-GBAR-08-04)

allG offers Theft Resistant Ground Bars with 1/4" x 4" Univeral Lug Holes. The copper bars include a theft deterrent, tinned finish to cover copper base material, center-line engraving as shown in the image, and tamper resistant hardware in the stand-off kits. These ground bars are offered with or without tamper resistant stand-off kits. Other sizes available upon request. allG manufactured ground bars meet or exceed UI 467 standards.



Item# 3822-33-24TRC

3822-33-12TRC			Wt (lb)
	1/4" x 4" x 12" Tinned Copper Tamper Resistant Ground Bar. Engraved with "STOLEN DO NOT RECYCLE" along bar center. Includes 3875-3 tamper resistant mount kit.	EA	4.40
3822-33-20TRC	1/4" x 4" x 20" Tinned Copper Tamper Resistant Ground Bar. Engraved with "STOLEN DO NOT RECYCLE" along bar center. Includes 3875-3 tamper resistant mount kit.	EA	6.20
3822-33-24TRC	Universal Ground Bar; Tinned copper; 1/4" x 4" x 24"; Tamper resistant; (2) rows of (58) 7/16" x 3/4" & (58) 7/16" punched lug holes; (2) 7/16" mount holes; Engraved with "STOLEN DO NOT RECYCLE" along bar center; Includes 3875-3 tamper resistant mount kit	EA	7.10
7000-3822-33-12TRC	1/4" x 4" x 12" Tinned Copper Tamper Resistant Ground Bar; engraved with "STOLEN DO NOT RECYCLE" along bar center - Bar Only	EA	2.90
7000-3822-33-20TRC	1/4" x 4" x 20" Tinned Copper Tamper Resistant Ground Bar; engraved with "STOLEN DO NOT RECYCLE" along bar center - Bar Only	EA	4.80
7000-3822-33-24TRC	Universal Ground Bar; Tinned copper; 1/4" x 4" x 24"; Tamper resistant; (2) rows of (58) 7/16" x 3/4" & (58) 7/16" punched lug holes; (2) 7/16" mount holes; Engraved with "STOLEN DO NOT RECYCLE" along bar center; Bar Only	EA	5.70
3822-33-20TRA	1/4" x 4" x 20" Tinned Copper Tamper Resistant Ground Bar Engraved with "AT&T PROPERTY STOLEN DO NOT RECYCLE" Includes 3875-3 Tamper Resistant Mount Kit	EA	5.90
3822-33-12TRS	1/4" x 4" x 12" Tinned Copper Tamper Resistant Ground Bar Engraved with "SPRINT NEXTEL PROPERTY" Includes 3875-3 Tamper Resistant Mount Kit	EA	4.40
3822-33-20TRV	1/4" x 4" x 20" Tinned Copper Tamper Resistant Ground Bar Engraved with "STOLEN DO NOT RECYCLE PROPERTY OF VERIZON WIRLESS" Includes 3875-3 Tamper Resistant Mount Kit	EA	5.92
3822-33-24TRA	Universal Ground Bar; Tinned copper; 1/4" x 4" x 24"; Tamper resistant; (2) rows of (58) 7/16" x 3/4" & (58) 7/16" punched lug holes; (2) 7/16" mount holes; Engraved with "AT&T PROPERTY STOLEN DO NOT RECYCLE" along bar center; Includes 3875-3 tamper resistant mount kit	EA	7.10
3822-33-24TRS	Universal Ground Bar; Tinned copper; 1/4" x 4" x 24"; Tamper resistant; (2) rows of (58) 7/16" x 3/4" & (58) 7/16" punched lug holes; (2) 7/16" mount holes; Engraved with "SPRINT NEXTEL PROPERTY"; Includes 3875-3 tamper resistant mount kit	EA	7.10
3822-33-24TRV	Universal Ground Bar; Tinned copper; 1/4" x 4" x 24"; Tamper resistant; (2) rows of (58) 7/16" x 3/4" & (58) 7/16" punched lug holes; (2) 7/16" mount holes; Engraved with "VERIZON WIRELESS PROPERTY STOLEN DO NOT RECYCLE" along bar center; Includes 3875-3 tamper resistant mount kit	EA	7.10

## 1/4" x 2" Galvanized Ground Bars (GC-GBAR-GAL-2)

allG offers Galvanized Steel Ground Bars that have a universal hole pattern with a 1" horizontal spacing. These bars are available in a BAR ONLY option by adding the prefix "7000-" and with optional "STOLEN DO NOT RECYCLE" engraved. Other sizes available upon request. Contact us today! allG manufactured ground bars meet or exceed UL 467 standards.

Item #	Description	Unit	Wt (lb)
3812G-5-6	Ground Bar; Galvanized steel; 1/4" x 2" x 6"; 7/16" punched lug holes on 1" spacing & 1" centers; Includes 3875 insulator mounting kit	EA	1.90
3812G-5-10	Ground Bar; Galvanized steel; 1/4" x 2" x 10"; 7/16" punched lug holes on 1" spacing & 1" centers; Includes 3875 insulator mounting kit	EA	2.50
3812G-5-12	Ground Bar; Galvanized steel; 1/4" x 2" x 12"; 7/16" punched lug holes on 1" spacing & 1" centers; Includes 3875 insulator mounting kit	EA	2.80
7000-3812G-5-6	Ground Bar; Galvanized steel; 1/4" x 2" x 6; 7/16" punched lug holes on 1" spacing & 1" centers; Bar only	EA	0.71
7000-3812G-5-10	Ground Bar; Galvanized steel; 1/4" x 2" x 10"; 7/16" punched lug holes on 1" spacing & 1" centers; Bar only	EA	1.40
7000-3812G-5-12	Ground Bar; Galvanized steel; 1/4" x 2" x 12; 7/16" punched lug holes on 1" spacing & 1" centers; Bar only	EA	1.70

7000-3812G-5-10

# For updated information, visit allGfab.com

P: 800.950.7960 | sales@allGfab.com

## 1/4" x 4" Galvanized Ground Bars (GC-GBAR-GAL-4)

allG offers Galvanized Steel Ground Bars that have a universal hole pattern with 1" horizontal spacing. These bars are available in a BAR ONLY option by adding the prefix "7000-"; and the option of "STOLEN DO NOT RECYCLE" engraved. Other sizes available upon request. allG manufactured ground bars meet or exceed UL 467 standards.

Item #	Description	Unit	Wt (lb)
3822G-51-12	Ground Bar; Galvanized steel; 1/4" x 4" x 12"; Fits 3/4", 1", 1-3/4" single hole lugs & 2-hole lugs; Includes: 3875 insulator mounting kit	EA	4.40
3822G-51-12-VZW	Verizon 1/4" x 4" x 12" Galvanized Steel Ground Bar with 3875 Insulator Mounting Kit - Bar fits 3/4", 1", 1-3/4" 2-Hole Lugs and Single Hole Lugs, Engraved with "VZW STEEL BAR - DO NOT RECYCLE"	EA	4.40
3822G-51-18	Ground Bar; Galvanized steel; 1/4" x 4" x 18"; Fits 3/4", 1", 1-3/4" single hole lugs & 2-hole lugs; Includes: 3875 insulator mounting kit	EA	6.00
3822G-51-18-VZW	Verizon 1/4" x 4" x 18" Galvanized Steel Ground Bar with 3875 Insulator Mounting Kit - Bar fits 3/4", 1", 1-3/4" 2-Hole Lugs and Single Hole Lugs, Engraved with "VZW STEEL BAR - DO NOT RECYCLE"	EA	6.00
3822G-51-20	Ground Bar; Galvanized steel; 1/4" x 4" x 20"; Fits 3/4", 1", 1-3/4" single hole lugs & 2-hole lugs; Includes: 3875 insulator mounting kit	EA	6.55
3822G-51-20-VZW	Verizon 1/4" x 4" x 20" Galvanized Steel Ground Bar with 3875 Insulator Mounting Kit - Bar fits 3/4", 1", 1-3/4" 2-Hole Lugs and Single Hole Lugs, Engraved with "VZW STEEL BAR - DO NOT RECYCLE"	EA	6.55
3822G-51-24	Ground Bar; Galvanized steel; 1/4" x 4" x 24"; Fits 3/4", 1", 1-3/4" single hole lugs & 2-hole lugs; Includes: 3875 insulator mounting kit	EA	7.60
3822G-51-24-VZW	Verizon Ground Bar; Galvanized steel; 1/4" x 4" x 24"; Fits 3/4", 1", 1-3/4" single hole lugs & 2-hole lugs; Engraved with "VZW STEEL BAR - DO NOT RECYCLE"; Includes 3875 insulator mounting kit	EA	7.60
7000-3822G-51-12	1/4" x 4" x 12" Galvanized Steel Ground Bar with (9) Rows of 7/16" Punched Lug Holes for 3/4", 1", 1-3/4" Lug Patterns or Single Hole Lugs and (2) 7/16" Mount Holes - BAR ONLY -	EA	3.30
7000-3822G-51-12S	1/4" x 4" x 12" Galvanized Steel Ground Bar with (9) rows of 7/16" punched lug holes for 3/4", 1", 1-3/4" lug patterns or single hole lugs & (2) 7/16" mount holes; engraved with "STOLEN DO NOT RECYCLE" - Bar Only	EA	3.30
7000-3822G-51-18	1/4" x 4" x 18" Galvanized Steel Ground Bar with (15) Rows of 7/16" Punched Lug Holes for 3/4", 1", 1-3/4" Lug Patterns or Single Hole Lugs and (2) 7/16" Mount Holes - BAR ONLY -	EA	4.90
7000-3822G-51-20	Ground Bar; Galvanized steel; 1/4" x 4" x 20"; (17) rows of 7/16" punched lug holes; (2) 7/16" mount holes; Fits 3/4", 1", 1-3/4" lug patterns or single-hole lugs; Bar only	EA	5.10
7000-3822G-51-20S	1/4" x 4" x 20" Galvanized Steel Ground Bar with (17) rows of 7/16" punched lug holes for 3/4", 1", 1-3/4" lug patterns or single hole lugs & (2) 7/16" mount holes; engraved with "STOLEN DO NOT RECYCLE" - Bar Only	EA	5.10
7000-3822G-51-24	Ground Bar; Galvanized steel; 1/4" x 4" x 24"; (21) rows of 7/16" Punched lug holes; Fits 3/4", 1", 1-3/4" lug patterns or single hole lugs; (2) 7/16" Mount Holes; Bar only	EA	6.50
7000-3822G-51-24S	1/4" x 4" x 24" Galvanized Steel Ground Bar with (21) rows of 7/16" punched lug holes for 3/4", 1", 1-3/4" lug patterns or single hole lugs & (2) 7/16" mount holes; engraved with "STOLEN DO NOT RECYCLE" - Bar Only	EA	6.50

## 1/4" x 4" Galvanized Ground Bars (GC-GBAR-GAL-4a)

allG offers Galvanized Steel Ground Bars that have a universal hole pattern with a 1" horizontal spacing. These bars are available in a BAR ONLY option by adding the prefix "7000-" and with optional "STOLEN DO NOT RECYCLE" engraved. Other sizes available upon request. Contact Us today! allG manufactured ground bars meet or exceed UL 467 standards.

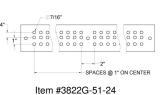
Item #	Description	Unit	Wt (lb)
3822G-33-20	Ground Bar; Galvanized steel; 1/4" x 4" x 20"; Universal hole pattern; Includes: insulators and stand-off brackets	EA	6.05
3822G-33-20-02ST-210	3822-33-20G Galvanized Ground Bar Kit with (2) 10' Tails of #2 Tinned Solid Welded to Bar	EA	10.08
7000-3822G-33-20	Ground Bar; Galvanized steel; 1/4" x 4" x 20"; Universal hole pattern; Bar only	EA	4.32
7000-3822G-33-20-210	7000-3822G-33-20 Bar with (2) 10' Tails of #2 Tinned Solid Welded to Bar	EA	8.98

## 1/4" x 6" Galvanized Ground Bars (GC-GBAR-GAL-6)

allG offers Galvanized Steel Ground Bars that have a universal hole pattern with a 1" horizontal spacing. These bars are available in BAR ONLY option using the prefix "7000-"; and the optional "STOLEN DO NOT RECYCLE" engraved. Other sizes available upon request. allG manufactured ground bars meet or exceed UL 467 standards.

21/8"	ģ <u></u> @ <u>@</u>	- <u>Q</u> <u>Q</u> <u>Q</u>	<u></u>	
378	<u></u>	-00	····	-0 /
	i i i	/		- / I I
(6")				-++
5 1	h t	/		_ # h

Item #	Description	Unit	Wt (lb)
	1/4" x 6" x 20" Galvanized Steel Ground Bar; with row of (3) 9/16" holes spaced 2" apart to fit 3/4", 1" & 1-3/4" lugs; uses ALT Part #3875-Mount Kit; sold seperately	EA	8.20



Grounding Materials



P: 800.950.7960 | sales@allGfab.com



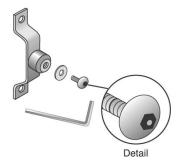
## Ground Bar Stand-off Kits (GC-GBAR-04)

allG offers Ground Bar Stand-off insulator assembly kits for securing ground bars. Item# 3875-3 comes with a tamper security feature. All hardware is included in the assembly kit.

Item #	Description	Unit	Wt (lb)
3875	Ground Bar Insulator & Mounting Bracket Assembly Kit; Includes: (2) 3/8" insulators, (2) universal stainless steel mounting brackets, & hardware	EA	1.10
3875HD	Ground Bar Insulator & Mounting Bracket Assembly Kit; Includes: (2) 3870 insulators, (2) 3880HD stainless steel mounting brackets, & hardware	EA	1.60
3875-1	Ground Bar Insulator & Mounting Bracket Assembly Kit; Includes: (2) 1/4" insulators & (2) universal stainless steel mounting brackets, & hardware	EA	0.55
3875-1-3	Ground Bar Insulator & Mounting Bracket Assembly Kit; Includes: (3) 3872 insulators, (3) 3880 stainless steel mounting brackets, & 1/4" stainless steel hardware	EA	1.02
3875-2	Ground Bar Insulator & Mounting Bracket Assembly Kit; Includes: (4) 3870 insulators, (2) 3880-2 stainless steel mounting brackets, & hardware	EA	1.70
3875-3	Tamper Resistant Ground Bar Insulator & Mounting Bracket Assembly Kit; Includes: (2) 3870 insulators, (2) 3880 stainless steel mounting brackets, & hardware	EA	1.20
3875-TRKIT	Tamper Resistant Hardware Kit; Includes: (4) tamper resistant bolts, (1) security key, (2) flat washers, & (2) lock washers	EA	1.30
3875-4	3880-3 stainless steel mounting brackets, & hardware		1.80
3875-5	Ground Bar Insulator & Mounting Bracket Assembly Kit; Includes: (2) 3873 insulators, (2) 3880-3 stainless steel mounting brackets, & hardware	EA	2.20
3875-6	Ground Bar Insulator & Mounting Assembly Kit; Includes: (2) 3870 insulators, (2) 2" beam clamps, & hardware	EA	2.64
3875-7	Ground Bar Mounting Assembly Kit; Includes: (2) 2" beam clamps & hardware	EA	1.98
3875-9	Ground Bar Insulator & Mounting Bracket Kit; Includes: (3) 3870 insulators, (3) 3880 stainless steel mounting brackets, & hardware; fits 1/8" thru 1/4" thick bars	EA	1.70
3875-10HD	Ground Bar Insulator & Mounting Bracket Assembly Kit; Includes: (2) 3/8" insulators, (2) heavy duty universal stainless steel brackets, & hardware for1/2" thick copper bar	EA	1.45
3875-SUPP	Ground Bar with Plexiglass Cover Insulator / Mounting Bracket Assembly Kit; Includes (8)-3872 and (2)-3880-1-2 with 1/4" Stainless Steel Hardware	EA	N/A
3875-12	Plexiglass/Ground Bar Insulator Mounting Bracket Assembly Kit; fits 6" wide ground bars with plexiglass cover; includes: (4) 3/8" insulators, (2) heavy duty 4-hole stainless steel mounting brackets, & hardware	EA	2.20
3875-MA	Ground Bar Insulator & Mounting Bracket Assembly Kit; Includes: (2) 3870 insulators, (2) 3880 stainless steel mounting brackets, (4) masonary anchors, & hardware	EA	1.40
3875-13	Ground Bar with Plexiglass Cover Insulator & Mounting Bracket Assembly Kit; Includes: (4) 3870 insulators, (2) 3880 stainless steel mounting brackets, & 3/8" stainless steel hardware	EA	1.64
3875-PGC-38NYLON	Plexiglass Cover Two Hole Mounting Kit; Includes (2) 3/8" x 4" nylon threaded rod & 3/8" stainless steel hardware	EA	0.22
3875-PGC-338	Ground Bar with Plexiglass Cover Insulator / Mounting Bracket Assembly Kit for (3) Mounting Hole Ground Bar Includes (6)-3870 3/8" Insulators, (3)-3880 Mounting Brackets with 3/8" Stainless Steel Hardware	EA	3.10
3875-12-3	Ground Bar Insulator & Mounting Bracket Assembly Kit; Includes: (3) 1/2" insulators, (3) 3880-3 stainless steel brackets, & hardware	EA	2.70
3875-38	Ground Bar Insulator & Mounting Bracket Assembly Kit; Includes: (2) 3870 insulators, (2) 3880HD stainless steel mounting brackets, & hardware for 3/8" thick copper bar	EA	1.35
3875-3847	Ground Bar Insulator & Mounting Bracket Assembly Kit; Includes: (2) 3868 insulators & hardware; Stainless steel mounting brackets not included	EA	N/A
3875-3888	Ground Bar Insulator & Mounting Bracket Assembly Kit; Includes: (2) 3870 insulators, (2) 3888 stainless steel mounting brackets, & hardware	EA	1.30
3875-3888-4	Ground Bar Insulator & Mounting Bracket Assembly Kit; Includes: (2) 3868 insulators, (2) 3888-4 stainless steel mounting brackets, & hardware	EA	2.50
3875-3880HD-134	Ground Bar Insulator & Mounting Bracket Assembly Kit; Includes: (2) 3870 insulators, (2) 3880HD-134 stainless steel mounting brackets, & hardware	EA	1.60
3875-6581	Ground Bar Insulator & Mounting Bracket Assembly Kit for Double Insulator Bracket. Kit is Designed for 1/2" Thick Ground Bars - Includes (6) 5/8" Threaded Insulators with (3) 3886-1 Double Hole Heavy Duty Brackets	EA	8.40
3875-BHCP	Ground Bar Insulator Kit Only; Mounting brackets not included; Includes: (4) 3872 insulators & hardware	EA	N/A
3875HD-5	Ground Bar Insulator & Mounting Bracket Assembly Kit; Heavy duty; Includes: (2) 3873 insulators, (2) 3880HD-3 stainless steel mounting brackets, & hardware; fits 1/4" thru 3/4" thick bars	EA	N/A



3875



Tamper resistant bracket kit with hardware

#### Insulators - Poly Thermoset (GC-GBAR-02)

allG offers Poly Thermoset Insulators that are cost-effective, offer great stability of electrical and mechanical parameters, and high resistance to leakage current. They are manufactured from a halogen free, fiberglass reinforced thermalset, unsaturated polyester molded compound (BMC), and the electroplated zinc inserts are threaded to ASME standards.

Item #	Description	Unit	Wt (lb)
3872	Poly Insulator; Small; 1/4" threads; 1" height; 1-1/8" width; 5/16" thread depth; 600 voltage AC	EA	0.06
3872-114	Poly Insulator; small; 1/4" threads; 1-1/4" height; 1-5/8" width; 5/16" thread depth; 750 voltage AC	EA	0.12
3870	Poly Insulator; Standard; 3/8" threads; 1-1/2" height; 2" width; 3/8" thread depth; 1500 voltage AC	EA	0.35
3868	Poly Insulator; Large; 3/8" threads; 2-1/2" height; 2-1/2" width; 5/8" thread depth; 3200 voltage AC	EA	0.72
3869	Poly Insulator; Large; 1/2" threads; 2-1/2" height; 2-1/2" width; 5/8" thread depth; 3200 voltage AC	EA	0.75
3873	Poly Insulator; Large; 5/8" threads; 2-5/8" height; 2-1/2" width; 3/4" thread depth; 3400 voltage AC	EA	0.86



Item# 3868

#3880-2

Item# 3870

Grounding Materials

#### Ground Bar Mounting Brackets: Universal (GC-GBAR-06-UNI)

allG offers Universal Ground Bar Mounting Brackets that include 1" wide stainless steel ground bar mounting brackets, and are offered in a variety of sizes. The dimensions listed are ' Ground Bar Mount Hole Diameter' x 'Base Mounting Hole Diameter' x 'Base Mounting Hole Spacing' x 'Stand-off Height'. Other sizes are available upon request.

Item #	Description	Unit	Wt (lb)
3880	Ground Bar Mounting Bracket; Universal; stands bar off wall 1"; accepts 3/8" hardware for single hole and 5/16" or 1/4" hardware for double hole	EA	0.15
3880-2	Ground Bar Mounting Bracket; Universal; stands bar off wall 1"; accepts 3/8" hardware for single hole and 3/8" hardware for double hole	EA	0.20
3880-2HD	Ground Bar Mounting Bracket; Double Mount Hole; stainless steel; heavy duty; designed for 3/8" and 1/2" thick ground bars; stands bar off wall 1"; accepts 3/8" hardware	EA	0.30
3880-3	Ground Bar Mounting Bracket; Universal; stands bar off wall 1"; accepts 1/2" or 5/8" hardware for single hole and 5/16" or 1/4" hardware for double hole	EA	0.20
3880HD	Ground Bar Mounting Bracket; Universal; Stainless steel; Heavy duty; Stands bar off wall 1"; accepts 3/8" hardware	EA	0.30
3880HD-134	Ground Bar Mounting Bracket; Universal; Stainless steel; Heavy duty; Stands bar off wall 1-3/4"	EA	0.35
3880HD-3	Ground Bar Mounting Bracket; Heavy duty; Universal; Stainless steel; Stands bar off wall 1"; Fits 5/8" threaded insulators	EA	0.30





#3880-3

#### Ground Bar Mounting Brackets: Single Hole (GC-GBAR-06-01)

allG offers Single-Hole Ground Bar Mounting Brackets that include 1" wide stainless steel ground bar mounting brackets, and are offered in a variety of sizes. The dimensions listed are ' Ground Bar Mount Hole Diameter' x 'Base Mounting Hole Diameter' x 'Base Mounting Hole Spacing' x 'Stand-off Height'. Other sizes are available upon request.

Item #	Description	Unit	Wt (lb)
3888-2.5	2-1/2" Single Hole heavy duty stainless steel Ground Bar Mounting Bracket; stands bar off wall 2-1/2"; accepts 3/8" hardware	EA	0.40
3888-4	4" Single Hole heavy duty stainless steel Ground Bar Mounting Bracket; stands bar off wall 4"; accepts 3/8" hardware	EA	0.60
3888-6	6" Single Hole heavy duty stainless steel Ground Bar Mounting Bracket; stands bar off wall 6"; accepts 3/8" hardware	EA	N/A



For updated information, visit allGfab.com



## **Grounding Materials**

#### Ground Bar Mounting Brackets: Double Hole (GC-GBAR-06-02)

allG's 2-hole Ground Bar Mounting Brackets are manufactured in 1" wide stainless steel, and are offered in a variety of sizes. The 7/16" diameter base mount holes are provided on each bracket. The dimensions listed are as follows: 'Ground Bar Mount Hole Diameter' x 'Ground Bar Mount Hole Spacing' x 'Base Mounting Hole Spacing' x 'Stand-off Height'. Additional sizes available upon request.

Item #	Description	Unit	Wt (lb)
3886-516	5/16" Double Hole stainless steel Ground Bar Mounting Bracket for 6" wide ground bars; stands bar off wall 1-3/16"; ground bar mount holes are 5/16" to accept 5/16" or 1/4" hardware	EA	0.40
3886-716	7/16" Double Hole stainless steel Ground Bar Mounting Bracket for 6" wide ground bars; stands bar off wall 1-3/16"; ground bar mount holes are 7/16" to accept 3/8" hardware	EA	0.40
3886-1116	11/16" Double Hole stainless steel Ground Bar Mounting Bracket for 6" wide ground bars; stands bar off wall 1-3/16"; ground bar mount holes are 11/16" to accept 5/8" hardware	EA	0.40



Item #3886-516

P: 800.950.7960 | sales@allGfab.com

Item #3886-716

L Brackets (GC-GBAR-12)

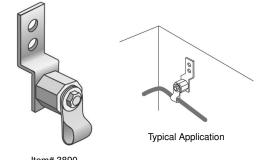
allG offers L Brackets perfect for a variety of tasks. These versatile brackets are made of 1/8" stainless steel and are ideal for your jobsite solutions. Made in the USA.

Item #	Description	Unit	Wt (lb)
3885-BHCP-1	1/8" x 1" x 3" x 4" Stainless Steel L Mounting Bracket with (2) 5/16" Holes and (2) 5/16" x 1" Slotted Holes	EA	0.20
3885-BHCP-2	1/8" x 2" x 1-1/2" x 3-3/8" Stainless Steel L Mounting Bracket with (4) 5/16" Holes	EA	0.30
3885-BHCP-3	1/8" x 2" x 1-1/2" x 3-7/8" Stainless Steel L Mounting Bracket with (2) 5/16" Holes and (2) 516" x 916" Slotted Holes	EA	0.30
3885-L-44	Stainless L Bracket 1/8" Thick 1" Wide 4" x 4" Legs (4) 5/16" Mount Holes	EA	0.30
3885-L-294	Stainless L Bracket 1/8" Thick 2" Wide 4" x 9" Legs (4) 7/16" Mount Holes	EA	0.90

#### Insulators - Halo Stand-off (GC-GBAR-03)

allG offers a Halo Stand-off Insulator assembly that is ideal for securing interior halo grounding ring conductors to structures. Item# 3890-2 features a stainless steel rubber insulated loop clip.

Item #	Description	Unit	Wt (lb)
3890	Halo Stand-off Insulating Bracket with 2425; Fits #2 through #2/0 conductor	EA	0.20
3890-1	Halo Stand-off Insulating Bracket with 2450; Fits #3/0 Through #4/0 conductor	EA	0.20
3890-2	Halo Stand-off Insulating Bracket with 2405; Includes rubber insulating loop clip	EA	0.40



#### ltem# 3890

Loops - Rubber Insulated (LP-LOOP-01a)

allG offers Rubber Insulated Loops that are ideal for indoor/outdoor use where cushion clamps are typically used - eliminating secondary fasteners.

Item #	Description	Unit \	Nt (lb)
2405	Rubber Insulated Stainless Steel Loop Clip - 100/Bag	EA	0.04

## Buss Bar - Various Sizes (GC-GBAR-SPL-04)

allG offers a variety of sizes and length of Copper Buss Bar. Other sizes available upon request.

Item #	Description	Unit	Wt (lb)
3801-BLANK-144	1/8" x 1" x 144" Blank Copper Bar (No Holes and No Hardware Kit)	EA	5.80
3802-BLANK-144	1/8" x 2" x 144" Blank Copper Bar (No Holes and No Hardware Kit)	EA	11.64
3804-BLANK-144	1/4" x 1" x 144" Blank Copper Bar (No Holes and No Hardware Kit)	EA	11.60
3812-BLANK-144	1/4" x 2" x 144" Blank Copper Bar (No Holes and No Hardware Kit)	EA	23.28
7000-3812-BB212-144	1/4" x 2" x 144" Copper Buss Bar with (1) Row of (55) 7/16" Lug Holes on 2-1/2" Spacing and (2) 7/16" x 1" Splice Kit Mount Holes on Each End - Bar Only	EA	22.36
3812-BB212-144	1/4" x 2" x 144" Wall Mount Buss Bar Kit; includes (1) 1/4" x 2" x 144" copper bar with splice plate holes on both ends and 7/16" lug holes every 2-1/2"; also includes (3) insulator/mount bracket kits & (1) straight splice kit	EA	26.00
3822-BLANK-144	1/4" x 4" x 144" Blank Copper Bar (No Holes and No Hardware Kit)	EA	46.44



Item# 2405

Item #3801-BLANK-144



3885-L-44

## Buss Bar Splice Kit - Flat 90 Degree Copper (GC-GBAR-SPL-01)

allG offers Bus Bar Splice Kits that include all necessary stainless steel hardware. Other sizes available upon request.

Item #	Description	Unit	Wt (lb)
3849	90 degree Buss Bar Splice Plate; 1/4" x 1"; Flat; Includes stainless steel hardware	EA	1.61
3854	1/4" x 2" Flat 90 degree Buss Bar Splice Plate with stainless steel hardware.	EA	3.22
3855	1/4" x 4" Flat 90 degree Buss Bar Splice Plate with stainless steel hardware.	EA	2.89
3849-18	90 degree Buss Bar Splice Plate; 1/8" x 1"; Flat; Includes stainless steel hardware	EA	0.96
3854-18	1/8" x 2" Flat 90 degree Buss Bar Splice Plate with stainless steel hardware.	EA	1.77
3855-18	1/8" x 4" Flat 90 degree Buss Bar Splice Plate with stainless steel hardware.	EA	1.61
3856-18	1/8" x 4" Copper Straight Buss Bar Splice Plate with stainless steel hardware.	EA	1.29
3857-18	1/8" x 4" Copper 90 degree Corner Buss Bar Splice Plate with stainless steel hardware.	EA	1.29

## Buss Bar Splice Kit - Straight Copper (GC-GBAR-SPL-02)

allG offers Straight Copper Buss Bar Splice Kits that include all necessary stainless steel hardware. Other sizes available upon request.

Item #	Description	Unit	Wt (lb)
3850-18	Straight Buss Bar Splice Plate; Copper; Inlcudes stainless steel hardware; 1/8" x 1"	EA	0.70
3852-18	1/8" x 2" Copper Straight Buss Bar Splice Plate with stainless steel hardware.	EA	0.82
3850	Straight Buss Bar Splice Plate; Copper; Includes stainless steel hardware; 1/4" x 1"	EA	0.90
3852	1/4" x 2" Copper Straight Buss Bar Splice Plate with stainless steel hardware.	EA	1.80
3856	1/4" x 4" Copper Straight Buss Bar Splice Plate with stainless steel hardware.	EA	3.60

## Buss Bar Splice Kit - 90 Degree Copper (GC-GBAR-SPL-03)

allG offers 90-degree Copper Splice Kits that include all necessary stainless steel hardware. Other sizes available upon request.

Item #	Description	Unit	Wt (lb)
3851-18	1/8" x 1" Copper 90 degree Corner Splice Plate with stainless steel hardware.	EA	0.82
3853-18	1/8" x 2" Copper 90 degree Corner Buss Bar Splice Plate with stainless steel hardware.	EA	0.80
3851	1/4" x 1" Copper 90 degree Corner Splice Plate with stainless steel hardware.	EA	0.90
3853	1/4" x 2" Copper 90 degree Corner Buss Bar Splice Plate with stainless steel hardware.	EA	1.80
3857	1/4" x 4" Copper 90 degree Corner Buss Bar Splice Plate with stainless steel hardware.	EA	3.60

## Security Boxes (GC-BOX)

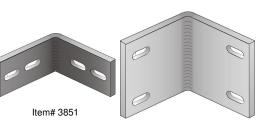
allG offers Security Boxes to deter theft of copper ground bars. The box will secure a ground bar up to 6" wide and 28" long. The box comes with tamper resistant hardware and a key and the holes for the wires are field drilled to ensure your jobsite solutions!

Item #	Description	Unit	Wt (lb)
5950-307-SB	Ground Bar Security Box; 30" L x 7" H x 6-7/8" D; with security lid & key	EA	21.50

Item #5950-307-SB

Item# 3850





Item# 3857

**Grounding Materials** 

Item# 3855





## **Grounding Materials**

## One Hole Standard Barrel Compression with Inspection Window (GC-TCCLUG-04)

allG offers One-Hole Standard Barrel Lugs with Inspection Window to visually ensure full conductor insertion. The color-coded barrels specify die index numbers for proper crimp die selection. allG manufactured compression lugs meet or exceed UL 467 standards.

Item #	Description	Unit	Wt (lb)
1590-1HSBIW-14	Compression Lug; Tinned copper; Standard barrel; #8 stranded wire; 1/4" one-hole; Inspection window; Red color code	EA	0.01
1590-1HSBIW-14-BUR	Burndy Compression Lug; Tinned copper; Standard barrel; #8 stranded wire; 1/4" one-hole; Inspection window; Red color code	EA	0.01
1590-1HSBIW-38	Compression Lug; Tinned copper; Standard barrel; #8 stranded wire; 3/8" one-hole; Inspection window; Red color code	EA	0.01
1579-1HSBIW-516	Compression Lug; tinned copper; standard barrel; #6 stranded wire; 5/16" one hole; with inspection window; blue color code	EA	0.02
1579-1HSBIW-14	Compression Lug; tinned copper; standard barrel; #6 stranded wire; 1/4" one hole; with inspection window; blue color code	EA	0.02
1579-1HSBIW-38	Compression Lug; Tinned copper; Standard barrel; #6 stranded wire; 3/8" one hole; Inspection window; Blue color code	EA	0.02
1580-1HSBIW-14	Compression Lug; tinned copper; standard barrel; #2 stranded wire; 1/4" one hole; with inspection window; brown color code	EA	0.03
1580-1HSBIW-516	Compression Lug; Tinned copper; Standard barrel; #2 stranded wire; 5/16" one hole; Inspection window; Brown color code	EA	0.03
1580-1HSBIW-38	Compression Lug; tinned copper; standard barrel; #2 stranded wire; 3/8" one hole; with inspection window; brown color code	EA	0.03
1580-1HSBIW-12	Compression Lug; Tinned copper; Standard barrel; #2 stranded wire; 1/2" one hole; Inspection window; Brown color code	EA	0.06
1576F-1HSBIW-38-BUR	Burndy Compression Lug; Tinned copper; Standard barrel; 2/0 Flex wire; 3/8" one-hole; Inspection window; Black color code	EA	0.07
1578-1HSBIW-38	Compression Lug; tinned copper; standard barrel; 4/0 wire; 3/8" one hole; with inspection window; purple color code	EA	0.09

Item# 1579-1HSBIW-14

## One Hole Long Barrel Compression (GC-TCCLUG-02)

P: 800.950.7960 | sales@allGfab.com

allG offers One-Hole Long Barrel Lugs that maximize the number of crimps and provides premium wire pull-out strength and electrical performance. allG manufactured compression lugs meet or exceed UL 467 standards.

For updated information, visit allGfab.com

Item #	Description	Unit	Wt (lb)
1591-1HSB-38	Compression Lug; Tinned copper; Standard barrel; #14 - #10 stranded or #12 - #10 solid wire; 3/8" one-hole; No color code; 50/box	EA	0.01
1591-1HLB-14	Compression Lug; Tinned Copper; Long Barrel; #14 - #10 stranded wire or #12 - #10 solid wire; 1/4" one-hole; No color code	EA	0.01
1590-1HLB-14	Compression Lug; Tinned copper; Long barrel; #8 stranded wire; 1/4" one-hole; Red color code	EA	0.01
1579-1HLB-14	Compression Lug; tinned copper; long barrel; #6 wire; 1/4" one hole; blue color code	EA	0.02
1579-1HLB-516	Compression Lug; Tinned copper; Long barrel; #6 wire; 5/16" one hole; Blue color code	EA	0.02
1579-1HLB-38	Compression Lug; Tinned copper; Long barrel; #6 wire; 3/8" one hole; Blue color code	EA	0.02
1587-1HLB-38	Compression Lug; tinned copper; long barrel; #5 wire; 3/8" one hole; blue color code	EA	0.02
1586-1HLB-14	Compression Lug; Tinned copper; Long Barrel; #4 wire; 1/4" one-hole; Gray color code	EA	0.03
1582-1HLB-516	Compression Lug; tinned copper; long barrel; #2 solid & #3 stranded wire; 5/16" one hole; fits both 1/4" & 5/16" hardware; white color code	EA	0.04
1582-1HLB-38	Compression Lug; Tinned copper; Long barrel; #2 solid & #3 stranded wire; 3/8" one hole; White color code	EA	0.04
1580-1HLB-516	Compression Lug; Tinned copper; Long barrel; #2 stranded wire; 5/16" one-hole; Fits both 1/4" & 5/16" hardware; Brown color code	EA	0.05
1580-1HLB-14	Compression Lug; Tinned copper; Long barrell; #2 stranded wire; 1/4" one-hole; Brown color code	EA	0.05
1580-1HLB-38	Compression Lug; Tinned copper; Long barrel; #2 stranded wire; 3/8" one-hole; Brown color code	EA	0.05
1580-1HLB-12	Compression Lug; Tinned copper; Long barrel; #2 stranded wire; 1/2" one-hole; Brown color code	EA	0.08
1575-1HLB-38	Compression Lug; 1/0 Wire; Long barrel; Tinned copper; 3/8" One-hole; Pink color code	EA	0.06
1575-1HLB-12	Compression Lug; 1/0 Wire; Long barrel; Tinned copper; 1/2" One-hole; Pink color code	EA	0.06
1576-1HLB-38	Compression Lug; 2/0 Wire; Long barrel; Tinned copper; 3/8" One-hole; Black color code	EA	0.07
1576-1HLB-12	Compression Lug; 2/0 Wire; Long barrel; Tinned copper; 1/2" One-hole; Black color code	EA	0.07
1577-1HLB-38	Compression Lug; Tinned copper; Long barrel; 3/0 Wire; 3/8" one-hole; Orange color code	EA	0.09
1577-1HLB-12	Compression Lug; Tinned copper; Long barrel; 3/0 Wire; 1/2" one-hole; Orange color code	EA	0.09
1578-1HLB-38	Compression Lug; tinned copper; long barrel; 4/0 wire; 3/8" one hole; purple color code	EA	0.10
1578-1HLB-12	Compression Lug; tinned copper; long barrel; 4/0 wire; 1/2" one hole; purple color code	EA	0.10
1583-1HLB-38	Compression Lug; tinned copper; long barrel; 250 MCM wire; 3/8" one hole; yellow color code	EA	0.13
1583-1HLB-12	Compression Lug; tinned copper; long barrel; 250 MCM wire; 1/2" one hole; yellow color code	EA	0.16



P:800.950.7960 | sales@allGfab.com



## One Hole Long Barrel Compression with Inspection Window (GC-TCCLUG-02a)

allG offers One-Hole Long Barrel Lugs with Inspection Window that visually assures full conductor insertion. allG manufactured compression lugs meet or exceed UL 467 standards.

		Wt (lb)
Compression Lug; Tinned Copper; Long barrel; #14 - #10 stranded wire or #12 - #10 solid wire; 1/4" one-hole; Inspection window; No color code	EA	0.01
Compression Lug; Tinned copper; Long barrel; #8 stranded wire; 1/4" one-hole; Inspection window; Red color code	EA	0.01
Compression Lug; Tinned copper; Long barrel; #6 wire; 1/4" one hole; Inspection window; Blue color code	EA	0.02
Compression Lug; Tinned copper; Long barrel; #6 wire; 5/16" one hole; Inspection window; Blue color code	EA	0.02
Compression Lug; Tinned copper; Long barrel; #6 wire; 3/8" one hole; Inspection window; Blue color code	EA	0.0
Compression Lug; Tinned copper; Long barrel; #4 wire; 1/4" one-hole; Inspection window; Gray color code	EA	0.0
Compression Lug; tinned copper; long barrel; #5 wire; 3/8" one hole with inspection window; blue color code	EA	0.0
Compression Lug; Tinned copper; Long barrel; #2 stranded wire; 3/8" one hole; Inspection window; Brown color code	EA	0.0
Compression Lug; Tinned copper; Long barrel; #2 stranded wire; 1/4" one hole; Inspection window; Brown color code	EA	0.0
Compression Lug; Tinned copper; Long barrel; #2 stranded wire; 5/16" one hole; Inspection window; Brown color code	EA	0.0
Compression Lug; Tinned copper Long barrel; #2 solid & #3 stranded wire; (1) 3/8" hole; Inspection window; White color code	EA	0.0
Compression Lug; Tinned copper Long barrel; #2 solid & #3 stranded wire; (1) 5/16" hole; Inspection window; White color code	EA	0.0
Compression Lug; Tinned copper; Long barrel; 1/0 Wire; 3/8" One-hole; Inspection window; Pink color code	EA	0.0
Compression Lug; Tinned copper; Long barrel; 1/0 Wire; 1/2" One-hole; Inspection window; Pink color code	EA	0.0
Compression Lug; Tinned copper; Long barrel; 2/0 Wire; 3/8" One-hole; Inspection window; Black color code	EA	0.0
Compression Lug; Tinned copper; Long barrel; 2/0 Wire; 1/2" One-hole; Inspection window; Black color code	EA	0.0
Compression Lug; Tinned copper; 3/0 Wire; Long barrel; 3/8" One-hole; Inspection window; Orange color code	EA	0.0
Compression Lug; Tinned copper; 3/0 Wire; Long barrel; 1/2" One-hole; Inspection window; Orange color code	EA	0.0
Compression Lug; tinned copper; long barrel; 4/0 wire; 1/2" one hole; with inspection window; purple color code	EA	0.1
Compression Lug; tinned copper; long barrel; 4/0 wire; 3/8" one hole; with inspection window; purple color code	EA	0.1
Compression Lug; Tinned copper; Long barrel; 250 MCM wire; 3/8" one hole; Inspection window; Yellow color code	EA	0.1
Compression Lug; Tinned copper; Long barrel; 250 MCM wire; 1/2" one hole; Inspection window; Yellow color code	EA	0.1
	<ul> <li>wire; 1/4" one-hole; Inspection window; No color code</li> <li>Compression Lug; Tinned copper; Long barrel; #8 stranded wire; 1/4" one-hole; Inspection window; Red color code</li> <li>Compression Lug; Tinned copper; Long barrel; #6 wire; 5/16" one hole; Inspection window; Blue color code</li> <li>Compression Lug; Tinned copper; Long barrel; #6 wire; 5/16" one hole; Inspection window; Blue color code</li> <li>Compression Lug; Tinned copper; Long barrel; #6 wire; 3/8" one hole; Inspection window; Blue color code</li> <li>Compression Lug; Tinned copper; Long barrel; #4 wire; 1/4" one-hole; Inspection window; Blue color code</li> <li>Compression Lug; Tinned copper; Long barrel; #5 wire; 3/8" one hole; Inspection window; Compression Lug; Tinned copper; Long barrel; #2 stranded wire; 3/8" one hole; Inspection window; Brown color code</li> <li>Compression Lug; Tinned copper; Long barrel; #2 stranded wire; 3/8" one hole; Inspection window; Brown color code</li> <li>Compression Lug; Tinned copper; Long barrel; #2 stranded wire; 5/16" one hole; Inspection window; Brown color code</li> <li>Compression Lug; Tinned copper; Long barrel; #2 stranded wire; 5/16" one hole; Inspection window; Brown color code</li> <li>Compression Lug; Tinned copper Long barrel; #2 stranded wire; 5/16" one hole; Inspection window; White color code</li> <li>Compression Lug; Tinned copper Long barrel; #2 solid &amp; #3 stranded wire; (1) 5/16" hole; Inspection window; White color code</li> <li>Compression Lug; Tinned copper; Long barrel; 1/0 Wire; 1/2" One-hole; Inspection window; Pink color code</li> <li>Compression Lug; Tinned copper; Long barrel; 2/0 Wire; 1/2" One-hole; Inspection window; Black color code</li> <li>Compression Lug; Tinned copper; Long barrel; 2/0 Wire; 1/2" One-hole; Inspection window; Black color code</li> <li>Compression Lug; Tinned copper; Jong barrel; 2/0 Wire; 1/2" One-hole; Inspection window; Black color code</li> <li>Compression Lug; Tinned copper; Jong barrel; 2/0 Wire; 1/2" One-hole; Inspection window; Black color</li></ul>	wire; 1/4" one-hole; Inspection window; No color code         EA           Compression Lug; Tinned copper; Long barrel; #8 stranded wire; 1/4" one-hole; Inspection window;         EA           Compression Lug; Tinned copper; Long barrel; #6 wire; 5/16" one hole; Inspection window;         EA           Compression Lug; Tinned copper; Long barrel; #6 wire; 5/16" one hole; Inspection window;         EA           Blue color code         EA           Compression Lug; Tinned copper; Long barrel; #6 wire; 3/8" one hole; Inspection window;         EA           Blue color code         EA           Compression Lug; Tinned copper; Long barrel; #2 wire; 1/4" one-hole; Inspection window;         EA           Gray color code         EA           Compression Lug; Tinned copper; Long barrel; #2 stranded wire; 3/8" one hole; Inspection window;         EA           Compression Lug; Tinned copper; Long barrel; #2 stranded wire; 1/4" one-hole; Inspection         EA           Window; Brown color code         EA           Compression Lug; Tinned copper; Long barrel; #2 stranded wire; 1/14" one hole; Inspection         EA           Window; Brown color code         EA           Compression Lug; Tinned copper; Long barrel; #2 solid & #3 stranded wire; (1) 5/16" hole;         EA           Inspection window; White color code         EA           Compression Lug; Tinned copper; Long barrel; #2 solid & #3 stranded wire; (1) 5/16" hole;         EA



Item# 1579-1HLBIW-14



Item #1590-1HLBIW-14

## Two Hole Standard Barrel (GC-TCCLUG-2HSB)

allG offers Two-Hole Standard Barrel Lugs that maximize the number of crimps and provides premium wire pull-out strength and electrical performance. allG manufactured compression lugs meet or exceed UL 467 standards.

Item #	Description	Unit	Wt (lb)
1591-2HSB-1458	Compression Lug; Tinned Copper; Standard Barrel; #14 - #10 stranded wire or #12 - #10 solid wire; 1/4" two-hole on 5/8" center; No color code	EA	0.01
1591-2HSB-1058	Compression Lug; Tinned copper; Standard barrel; #14 - #10 stranded wire or #12 - #10 solid; #10 stud two-hole on 5/8" center; No color code	EA	0.01
1590-2HSB-1458	Compression Lug; Tinned copper; Standard barrel; #8 stranded wire; 1/4" two-hole on 5/8" spacing; Red color code	EA	0.02
1590-2HSB-141	Compression Lug; Tinned copper; Standard barrel; #8 stranded wire; 1/4" two-hole on 1" center; Red color code	EA	0.02
1580-2HSB-1458	Compression Lug; tinned copper; short barrel; #2 stranded wire; 1/4" two holes on 5/8" spacing; brown color code	EA	0.05



Item #1591-2HSB-1458

## **Grounding Materials**

### Two Hole Standard Barrel Compression with Inspection Window (GC-TCCLUG-03)

allG offers Two-Hole Standard Barrel Lugs with Inspection Windows that visually assures full conductor insertion. The color-coded barrels specify die index numbers for proper crimp die selection. allG manufactured compression lugs meet or exceed UL 467 standards.

Item #	Description	Unit	Wt (lb)
1591-2HSBIW-1058	Compression Lug; Tinned copper; Standard barrel; #14 - #10 stranded wire or #12 - #10 solid; #10 stud two-hole on 5/8" center; Inspection window; No color code	EA	0.01
1591-2HSBIW-1458	Compression Lug; Tinned copper; Standard barrel; #14 - #10 stranded wire or #12 - #10 solid; 1/4" two-hole on 5/8" center; Inspection window; No color code	EA	0.01
1590-2HLBIW-1434	Compression Lug; Tinned copper; long barrel; #8 stranded wire; 1/4" two-hole on 3/4" spacing; Inspection window; Red color code	EA	0.02
1590-2HSBIW-1458	Compression Lug; Tinned copper; Standard barrel; #8 stranded wire; 1/4" two-hole on 5/8" spacing; Inspection window; Red color code	EA	0.02
1590-2HSBIW-141	Compression Lug; Tinned copper; Standard barrel; #8 stranded wire; 1/4" two-hole on 1" center; Inspection window; Red color code	EA	0.02
1579-2HSBIW-1412	Compression Lug; tinned copper; standard barrel; #6 wire; 1/4" two holes on 1/2" spacing; with inspection window; blue color code	EA	0.02
1579-2HSBIW-1458	Compression Lug; Tinned copper; Short barrel; #6 wire; 1/4" Two-hole on 5/8" spacing; Inspection window; Blue color code	EA	0.02
1579-2HSBIW-1434	Compression Lug; tinned copper; standard barrel; #6 wire; 1/4" two holes on 3/4" spacing; with inspection window; blue color code	EA	0.03
1579-2HSBIW-141	Compression Lug; tinned copper; standard barrel; #6 wire; 1/4" two holes on 1" spacing; with inspection window; blue color code	EA	0.03
1579-2HSBIW-381	Compression Lug; tinned copper; standard barrel; #6 wire; 3/8" two holes on 1" spacing; with inspection window; blue color code	EA	0.03
1580-2HSBIW-1458	Short Barrel Tinned Copper Compression Lug; #2 stranded wire; 1/4" two hole on 5/8" spacing with inspection window; brown color code	EA	0.05
1575-2HSBIW-1458	Compression Lug; 1/0 Wire; Standard barrel; Tinned copper; 1/4" Two-hole on 5/8" spacing; Inspection window; Pink color code	EA	0.08
1575F-2HSBIW-381-BUR	Burndy Compression Lug; 1/0 Flex welding wire; Standard barrel; Tinned copper; 3/8" Two-hole on 1" center; Inspection window; Pink color code	EA	0.25
1578F-2HSBIW-381-BUR	Compression Lug; Tinned copper; Standard barrel; 4/0 flex welding wire; 3/8" two hole on 1" center; Inspection window; Yellow color code	EA	0.02
1585-2HSBIW-381	Compression Lug; Tinned copper; Standard barrel; 500 MCM wire; 3/8" two hole on 1" center spacing; Inspection window; Brown color code	EA	0.52



Item #1579-2HSBIW-141



P:800.950.7960 | sales@allGfab.com

#### Two Hole Long Barrel Compression (GC-TCCLUG-01)

allG offer Two-Hole Long Barrel Compression Lugs that maximize the number of crimps and provides premium wire pull-out strength & electrical performance. The color-coded barrels are marked with specified die index numbers for proper crimp die selection. The enclosed barrel prevents corrosive material from entering when used in harsh environments. allG manufactured compression lugs meet or exceed UL 467 standards.

Item #	Description	Unit	Wt (lb)
1591-2HLB-1458	Compression Lug; Tinned copper; Long barrel; #14-#10 stranded or #12-#10 solid wire; 1/4" two-hole on 5/8" spacing; No color code	EA	0.02
1591-2HLB-1434	Compression Lug; Tinned copper; Long barrel; #14-#10 stranded or #12-#10 solid wire; 1/4" two-hole on 3/4" spacing; No color code	EA	0.02
1591-2HLB-141	Compression Lug; Tinned copper; Long barrel; #14-#10 stranded or #12-#10 solid wire; 1/4" two-hole on 1" spacing; No color code	EA	0.02
1590-2HLB-1458	Compression Lug; Tinned copper; Long barrel; #8 stranded wire; 1/4" two-hole on 5/8" spacing; Red color code	EA	0.02
1590-2HLB-1434	Compression Lug; Tinned copper; Long barrel; #8 stranded wire; 1/4" two-hole on 3/4" spacing; Red color code	EA	0.02
1590-2HLB-141	Compression Lug; Tinned copper; Long barrel; #8 stranded wire; 1/4" two-hole on 1" spacing; Red color code	EA	0.02
1579-2HLB-1458	Compression Lug; Tinned copper; Long barrel; #6 wire; 1/4" two-hole on 5/8" spacing; Blue color code	EA	0.03
1579-2HLB-1434	Compression Lug; Tinned copper; Long barrel; #6 wire; 1/4" two-hole on 3/4" spacing; Blue color code	EA	0.04
1579-2HLB-141	Compression Lug; Tinned copper; Long barrel; #6 wire; 1/4" two-hole on 1" spacing; Blue color code	EA	0.04
1579-2HLB-51634	Compression Lug; Tinned copper; Long barrel; #6 wire; 5/16" two-hole on 3/4" spacing; Blue color code	EA	0.04
1579-2HLB-5161	Compression Lug; Tinned copper; Long barrel; #6 wire; 5/16" two-hole on 1" spacing; Blue color code	EA	0.04
1579-2HLB-3834	Compression Lug; Tinned copper; Long barrel; #6 wire; 3/8" two-hole on 3/4" spacing; Blue color code	EA	0.03
1579-2HLB-381	Compression Lug; Tinned copper; Long barrel; #6 wire; 3/8" two-hole on 1" spacing; Blue color code	EA	0.03
1579-2HLB-12134	Compression Lug; Tinned copper; Long barrel; #6 wire; 17/32" two-hole on 1-3/4" spacing; Blue color code	EA	0.04
1587-2HLB-3834	Compression Lug; Tinned copper; Long barrel; #5 wire; 3/8" two-hole on 3/4" spacing; Blue color code	EA	0.03
1587-2HLB-381	Compression Lug; Tinned copper; Long barrel; #5 wire; 3/8" two-hole on 1" spacing; Blue color code	EA	0.03
1586-2HLB-381	Compression Lug; Tinned copper; Long barrel; #4 wire; 3/8" two-hole on 1" spacing; Gray color code	EA	0.05
1586-2HLB-1434	Compression Lug; Tinned copper; Long barrel; #4 wire; 1/4" two-hole on 3/4" spacing; Gray color code	EA	0.04
1586-2HLB-1458	Compression Lug; Tinned copper; Long barrel; #4 wire; 1/4" two-hole on 5/8" spacing; Gray color code	EA	0.04
1582-2HLB-1434	Compression Lug; Tinned copper; Long barrel; #2 solid & #3 stranded wire; 1/4" two-hole on 3/4" spacing; White color code	EA	0.04
1582-2HLB-1458	Compression Lug; Tinned copper; Long barrel; #2 solid & #3 stranded wire; 1/4" two-hole on 5/8" spacing; White color code	EA	0.04
1582-2HLB-3834	Compression Lug; Tinned copper; Long barrel; #2 solid & #3 stranded wire; 3/8" two-hole on 3/4" spacing; White color code	EA	0.05
1582-2HLB-381	Compression Lug; Tinned copper; Long barrel; #2 solid & #3 stranded wire; 3/8" two-hole on 1" spacing; White color code	EA	0.05
1580-2HLB-1458	Compression Lug; Tinned copper; Long barrel; #2 stranded wire; 1/4" two-hole on 5/8" spacing; Brown color code	EA	0.06
1580-2HLB-1434	Compression Lug; Tinned copper; Long barrel; #2 stranded wire; 1/4" two-hole on 3/4" spacing; Brown color code	EA	0.06
1580-2HLB-141	Compression Lug; Tinned copper; Long barrel; #2 stranded wire; 1/4" two-hole on 1" spacing; Brown color code	EA	0.06
1580-2HLB-3834	Compression Lug; Tinned copper; Long barrel; #2 stranded wire; 3/8" two-hole on 3/4" spacing; Brown color code	EA	0.06
1580-2HLB-5161	Compression Lug; Tinned copper; Long barrel; #2 stranded wire; 5/16" two*hole on 1" spacing; Brown color code	EA	0.06
1580-2HLB-51634	Compression Lug; Tinned copper; Long barrel; #2 stranded wire; 5/16" two-hole on 3/4" spacing; Brown color code	EA	0.06
1580-2HLB-381	Compression Lug; Tinned copper; Long barrel; #2 stranded wire; 3/8" two-hole on 1" spacing; Brown color code	EA	0.06
1580-2HLB-12134	Compression Lug; Tinned copper; Long barrel; #2 stranded wire; 17/32" two-hole on 1-3/4" spacing; Brown color code; #YA2C-2N	EA	0.08
1575-2HLB-381	Compression Lug; Tinned copper; Long barrel; 1/0 wire; 3/8" two-hole on 1" spacing; Pink	EA	0.10



Two-Hole Long Barrel Compression Lugs



Item #1583-2HLB-12134

6

	color code		
1575-2HLB-1458	Compression Lug; Tinned copper; Long barrel; 1/0 wire; 1/4" two-hole on 5/8" spacing; Pink color code	EA	0.10
1575-2HLB-1434	Compression Lug; Tinned copper; Long barrel; 1/0 wire; 1/4" two-hole on 3/4" spacing; Pink color code	EA	0.10
1575-2HLB-12134	Compression Lug; Tinned copper; Long barrel; 1/0 wire; 17/32" two-hole on 1-3/4" spacing; Pink color code	EA	0.12
1576-2HLB-1434	Compression Lug; Tinned copper; Long barrel; 2/0 wire; 1/4" two-hole on 3/4" spacing; Black color code	EA	0.11
1576-2HLB-3834	Compression Lug; Tinned copper; Long barrel; 2/0 wire; 3/8" two-hole on 3/4" spacing; Black color code	EA	0.10
1576-2HLB-381	Compression Lug; Tinned copper; Long barrel; 2/0 wire; 3/8" two-hole on 1" spacing; Black color code	EA	0.10
1576-2HLB-12134	Compression Lug; Tinned copper; Long barrel; 2/0 wire; 17/32" two-hole on 1-34" spacing; Black color code	EA	0.14
1577-2HLB-1434	Compression Lug; Tinned copper; Long barrel; 3/0 wire; 1/4" two-hole on 3/4" spacing; Orange color code	EA	0.14
1577-2HLB-381	Compression Lug; Tinned copper; Long barrel; 3/0 wire; 3/8" two-hole on 1" spacing; Orange color code	EA	0.13
1577-2HLB-12134	Compression Lug; Tinned copper; Long barrel; 3/0 wire; 1/2" two-hole on 1-3/4" spacing; Orange color code	EA	0.17
1578-2HLB-1458	Compression Lug; Tinned copper; Long barrel; 4/0 wire; 1/4" two-hole on 5/8" spacing; Purple color code	EA	0.14
1578-2HLB-1434	Compression Lug; Tinned copper; Long barrel; 4/0 wire; 1/4" two-hole on 3/4" spacing; Purple color code	EA	0.14
1578-2HLB-3834	Compression Lug; Tinned copper; Long barrel; 4/0 wire; 3/8" two-hole on 3/4" spacing; Purple color code	EA	0.15
1578-2HLB-381	Compression Lug; Tinned copper; Long barrel; 4/0 wire; 3/8" two-hole on 1" spacing; Purple color code	EA	0.15
1578-2HLB-12134	Compression Lug; Tinned copper; Long barrel; 4/0 wire; 17/32" two-hole on 1-3/4" spacing; Purple color code	EA	0.19
1583-2HLB-381	Compression Lug; Tinned copper; Long barrel; 250 MCM wire; 3/8" two-hole on 1" spacing; Yellow color code	EA	0.17
1583-2HLB-12134	$Compression \ Lug; Tinned \ copper; \ Long \ barrel; 250 \ MCM \ wire; 1/2" \ two-hole \ on \ 1-3/4" \ spacing; \\ Yellow \ color \ code$	EA	0.23
1584-2HLB-381	Compression Lug; Tinned copper; Long barrel; 350 MCM wire; 3/8" two-hole on 1" spacing; Red color code	EA	0.30
1584-2HLB-12134	Compression Lug; Tinned copper; Long barrel; 350 MCM wire; 1/2" two-hole on 1-3/4" spacing; Red color code	EA	0.30
1589-2HLB-12134	$Compression \ Lug; Tinned \ copper; Long \ barrel; 400 \ MCM \ wire; 1/2" \ two-hole \ on \ 1-3/4" \ spacing; \\ Blue \ color \ code$	EA	0.46
1585-2HLB-12134	Compression Lug; Tinned copper; Long barrel; 500 MCM wire; 1/2" two-hole on 1-3/4" spacing; Brown color code	EA	0.63
1585-2HLB-381	Compression Lug; Tinned copper; Long barrel; 500 MCM wire; 3/8" two-hole on 1" spacing; Brown color code	EA	0.63
1592-2HLB-381	Compression Lug; Tinned copper; Long barrel; 600 MCM wire; 3/8" two-hole on 1" spacing; Green color code	EA	N/A
1581-2HLB-12134	Compression Lug; Tinned copper; Long barrel; 750 MCM wire; 17/32" two-hole on 1-3/4" spacing; Black color code	EA	1.02



P:800.950.7960 | sales@allGfab.com

## Two Hole Long Barrel Compression with Inspection Window (GC-TCCLUG-01a)

allG offer Two-Hole Long Barrel Compression Lugs with Inspection Windows to visually assure full conductor insertion. The lugs maximize the number of crimps and provides premium wire pull-out strength and electrical performance. The color-coded barrels are marked with specified die index numbers for proper crimp die selection. The enclosed barrel prevents corrosive material from entering barrel when used in harsh environments. allG manufactured compression lugs meet or exceed UL 467 standards.

Item #	Description	Unit	Wt (lb)
1591-2HLBIW-1458	Compression Lug; Tinned copper; Long barrel; #14-#10 stranded or #12-#10 solid wire; 1/4" Two-hole on 5/8" center; Inspection window; No color code	EA	0.02
1591-2HLBIW-141	Compression Lug; Tinned copper; Long barrel; #14-#10 stranded or #12-#10 solid wire; 1/4" Two-hole on 1" center; Inspection window; No color code	EA	0.02
1590-2HLBIW-1458	Compression Lug; Tinned copper; Long barrel; #8 stranded wire; 1/4" two-hole on 5/8" center; Inspection window; Red color code	EA	0.02
1590-2HLBIW-141	Compression Lug; Tinned copper; #8 stranded wire; 1/4" two-hole on 1" center; Red color code	EA	0.02
1579-2HLBIW-381	Compression Lug; Tinned copper; Long barrel; #6 Wire; 3/8" two-hole on 1" spacing; Inspection window; Blue color code	EA	0.03
1579-2HLBIW-1458	Compression Lug; Tinned copper; Long barrel; #6 Wire; 1/4" two-hole on 5/8" spacing; Inspection window; Blue color code	EA	0.03
1579-2HLBIW-1434	Compression Lug; Tinned copper; Long barrel; #6 Wire; 1/4" two-hole on 3/4" spacing; Inspection window; Blue color code	EA	0.04
1579-2HLBIW-141	Compression Lug; Tinned copper; Long barrel; #6 Wire; 1/4" Two-hole on 1" center; Inspection window; Blue color code	EA	0.04
1579-2HLBIW-5161	Compression Lug; Tinned copper; Long barrel; #6 wire; 5/16" two-hole on 1" spacing; Inspection window; Blue color code	EA	0.04
1579-2HLBIW-51634	Compression Lug; Tinned copper; Long barrel; #6 wire; 5/16" two-hole on 3/4" spacing; Inspection window; Blue color code	EA	0.04
1579-2HLBIW-12134	Compression Lug; Tinned copper; Long barrel; #6 Wire; 1/2" Two-hole on 1-3/4" spacing; Inspection window; Blue color code	EA	0.04
1579-2HLBIW-3834	Compression Lug; Long barrel; Tinned copper; #6 Wire; 3/8" Two holes on 3/4" center with inspection window; Blue color code	EA	0.04
1587-2HLBIW-381	Compression Lug; Long barrel; Tinned copper; #5 Wire; 3/8" Two holes on 1" center with inspection window; Blue color code	EA	0.03
1587-2HLBIW-3834	Compression Lug; Long barrel; Tinned copper; #5 Wire; 3/8" Two holes on 3/4" center with inspection window; Blue color code	EA	0.0
1582-2HLBIW-1458	Compression Lug; Tinned copper; Long barrel; #2 Solid & #3 stranded; 1/4" Two hole on 5/8" spacing with inspection window; White color code	EA	0.04
1582-2HLBIW-1434	Compression Lug; Tinned copper; Long barrel; #2 Solid & #3 Stranded; 1/4" Two hole on 3/4" spacing with inspection window; White color code	EA	0.04
1582-2HLBIW-3834	Compression Lug; Tinned copper; Long barrel; #2 Solid & #3 Stranded; 3/8" Two-hole on 3/4" spacing; Inspection window; White color code	EA	0.0
1582-2HLBIW-381	Compression Lug; Tinned copper; Long barrel; #2 Solid & #3 Stranded; 3/8" Two-hole on 1" spacing; Inspection window; White color code	EA	0.0
1582-2HLBIW-12134	Compression Lug; Tinned copper; Long barrel; #2 Solid & #3 Stranded; 1/2" Two-hole on 1-3/4" spacing; Inspection window; White color code	EA	0.08
1580-2HLBIW-1458	Compression Lug; Tinned copper; Long barrel; #2 Stranded wire; 1/4" Two-hole on 5/8" spacing; Inspection window; Brown color code	EA	0.06
1580-2HLBIW-1434	Compression Lug; Long barrel; Tinned copper; #2 Stranded; 1/4" Two hole on 3/4" spacing with inspection window; Brown color code	EA	0.06
1580-2HLBIW-141	Compression Lug; Tinned copper; Long barrel; #2 Stranded; 1/4" Two-hole on 1" spacing; Inspection window; Brown color code	EA	0.06
1580-2HLBIW-381	Compression Lug; Tinned copper; Long barrel; #2 Stranded; 3/8" Two-hole on 1" spacing; Inspection window; Brown color code	EA	0.06
1586-2HLBIW-1458	Compression Lug; Tinned copper; Long barrel; #4 wire; 1/4" on 5/8" center spacing with inspection window; Gray color code	EA	0.04
1580-2HLBIW-3834	Compression Lug; Tinned copper; Long barrel; #2 Stranded; 3/8" Two-hole on 3/4" spacing; Inspection window; Brown color code	EA	0.00
1580-2HLBIW-51634	Compression Lug; Tinned copper; Long barrel; #2 Stranded; 5/16" Two-hole on 3/4" spacing; Inspection window; Brown color code	EA	0.06
1580-2HLBIW-5161	Compression Lug; Tinned copper; Long barrel; #2 Stranded; 5/16" Two-hole on 1" spacing; Inspection window; Brown color code	EA	0.00
1586-2HLBIW-1434	Compression Lug; Long barrel; Tinned copper; #4 Wire; 1/4" Two holes on 3/4" center spacing with inspection window; Gray color code	EA	0.04
1586-2HLBIW-381	Compression Lug; Long barrel; Tinned copper; #4 Wire; 3/8" Two holes on 1" center spacing with inspection window; Gray color code	EA	0.0
1580-2HLBIW-12134	Compression Lug; Long barrel; #2 Stranded; 1/2" Two hole on 1-3/4" spacing with inspection window; Brown color code	EA	0.08
1575-2HLBIW-1458	Compression Lug; 1/0 Wire; Long barrel; Tinned copper; 1/4" Two-hole on 5/8" spacing; Inspection window; Pink color code	EA	0.10
1575-2HLBIW-1434	Compression Lug; 1/0 Wire; Long barrel; Tinned copper; 1/4" Two-hole on 3/4" spacing;	EA	0.1



Two-Hole Long Barrel Lugs with Inspection Windows


127

	Inspection window; Pink color code		
1575-2HLBIW-381	Compression Lug; 1/0 Wire; Long barrel; Tinned copper; 3/8" Two-hole on 1" spacing; Inspection window; Pink color code	EA	0.13
1575-2HLBIW-12134	Compression Lug; 1/0 Wire; Long barrel; Tinned copper; 1/2" Two-hole on 1-3/4" spacing; Inspection window; Pink color code	EA	0.12
	***CLOSEOUT SALE*** Burndy Compression Lug; 1/0 Flex welding wire; Long barrel; Tinned copper; 1/4" Two-hole on 5/8" spacing; Inspection window; Pink color code	EA	0.12
1575F-2HLBIW-381-BUR	***CLOSEOUT SALE*** Burndy Compression Lug; 1/0 Flex welding wire; Long barrel; Tinned copper; 3/8" Two-hole on 1" center; Inspection window; Pink color code	EA	N/A
1576-2HLBIW-381	Compression Lug; 2/0 Wire; Long barrel; Tinned copper; 3/8" Two-hole on 1" spacing; Inspection window; Black color code	EA	0.10
1576-2HLBIW-12134	Compression Lug; 2/0 Wire; Long barrel; Tinned copper; 1/2" Two-hole on 1-3/4" spacing; Inspection window; Black color code	EA	0.14
1576F-2HLBW-12134-BUR	Burndy Compression Lug; Tinned copper; Long barrel; 2/0 flex wire; 1/2" two-hole on 1-3/4" spacing; Inspection window	EA	N/A
1576-2HLBIW-1434	Compression Lug; tinned copper; long barrel; 2/0 wire; 1/4" two holes on 3/4" spacing; black color code	EA	0.11
1576-2HLBIW-3834	Compression Lug; 2/0 Wire; Long barrel; Tinned copper; 3/8" Two-hole on 3/4" spacing; Inspection window; Black color code	EA	0.10
1577-2HLBIW-1434	Compression Lug; 3/0 Wire; Long barrel; Tinned copper; 1/4" Two-hole on 3/4" spacing; Inspection window; Orange color code	EA	0.14
1577-2HLBIW-381	Compression Lug; 3/0 Wire; Long barrel; Tinned copper; 3/8" Two-hole on 1" spacing; Inspection window; Orange color code	EA	0.13
1577-2HLBIW-12134	Compression Lug; 3/0 Wire; Long barrel; Tinned copper; 1/2" Two-hole on 1-3/4" spacing; Inspection window; Orange color code	EA	0.17
1578-2HLBIW-3834	Compression Lug; Long barrel; Tinned copper; 4/0 Wire; 3/8" Two holes on 3/4" spacing with inspection window; Purple color code	EA	0.15
1578-2HLBIW-381	Compression Lug; Long barrel; Tinned copper; 4/0 Wire; 3/8" Two holes on 1" spacing with inspection window; Purple color code	EA	0.15
1578-2HLBIW-12134	Compression Lug; Long barrel; Tinned copper; 4/0 Wire; 1/2" Two holes on 1-3/4" spacing with inspection window; Purple color code	EA	0.19
1578-2HLBIW-1434	Compression Lug; tinned copper; long barrel; 4/0 wire; 1/4" two holes on 3/4" spacing with inspection window; purple color code	EA	0.14
1583-2HLBIW-381	Compression Lug; Long barrel; Tinned copper; 250 MCM Wire; 3/8" Two holes on 1" spacing with inspection window; Yellow color code	EA	0.17
1583-2HLBIW-12134	Compression Lug; Long barrel; Tinned copper; 250 MCM Wire; 1/2" Two holes on 1-3/4" spacing with inspection window; Yellow color code	EA	0.23
1585-2HLBIW-12134	Compression Lug; Long barrel; 500 MCM wire; 1/2" Two hole on 1-3/4" spacing with inspection window; Brown color code	EA	0.62
1592-2HLBIW-12134	Compression Lug; Long barrel; 600 MCM wire; 1/2" Two hole on 1-3/4" spacing with inspection window; Green color code	EA	0.92
1581-2HLBIW-381	Compression Lug; Long barrel; 750 MCM wire; 3/8" Two hole on 1" spacing with inspection window; Black color code	EA	0.90
1581-2HLBIW-12134	Compression Lug; Tinned copper; Long barrel; 750 MCM wire; 1/2" two-hole on 1-3/4" spacing; Inspection window; Black color code	EA	N/A

## Two Hole Long Barrel Slotted Compression (GC-TCCLUG-06a)

allG offers Two Hole Long Barrel Slotted Compression Lugs that maximize the number of crimps and provides premium wire pull-out strength and electrical performance. The color-coded barrels are marked with specified die index numbers for proper crimp die selection. allG offers most of these lugs with an added bonus, an Inspection Window! allG manufactured compression lugs meet or exceed UL 467 standards.

Item #	Description	Unit	Wt (lb)
1579-2HLB-716SLOT	Universal Compression Lug; Tinned copper; Long barrel; #6 wire; Slotted to fit 3/8" hardware on 3/4", 13/16" & 1" spacing; Blue color code	EA	0.03
1579-2HLBIW-716SLOT	Universal Compression Lug; Tinned copper; Long barrel; #6 wire; Slotted to fit 3/8" hardware on 3/4", 13/16" & 1" spacing; Inspection window; Blue color code	EA	0.03
1587-2HLB-716SLOT	Universal Compression Lug; Tinned copper; Long barrel; #5 wire; Slotted to fit 3/8" hardware on 3/4", 13/16", & 1" spacing; Blue color code	EA	0.03
1587-2HLBIW-716SLOT	Universal Compression Lug; Tinned copper; Long barrel; #5 wire; Slotted to fit 3/8" hardware on 3/4", 13/16", & 1" spacing; Inspection window; Blue color code	EA	0.03
1580-2HLB-716SLOT	Universal Compression Lug; Tinned copper; Long barrel; #2 stranded wire; Slotted to fit 3/8" hardware on 3/4", 13/16" & 1" spacing; Brown color code	EA	0.06
1580-2HLBIW-716SLOT	Universal Compression Lug; Tinned copper; Long barrel; #2 stranded wire; Slotted to fit 3/8" hardware on 3/4", 13/16" & 1" spacing; Inspection window; Brown color code	EA	0.06
1582-2HLB-716SLOT	Universal Compression Lug; Tinned copper; Long barrel; #2 solid or #3 stranded; Slotted to fit 3/8" hardware on 3/4", 13/16", & 1" spacing; White color code	EA	0.05
1582-2HLBIW-716SLOT	Universal Compression Lug; Tinned copper; Long barrel; #2 solid or #3 stranded; Slotted to fit 3/8" hardware on 3/4", 13/16" & 1" spacing; Inspection window; White color code	EA	0.05



1579-2HLB-716SLOT



## **Grounding Materials**

#### 90 Degree Bend (GC-TCCLUG-90)

allG offers Compression Lugs featuring a 90 Degree Bend. These lugs maximize the number of crimps and provides premium wire pull-out strength and electrical performance. allG manufactured compression lugs meet or exceed UL 467 standards.

Compression Lug; Tinned copper; Long barrel; #8 stranded wire; 1/4" one-hole; Inspection	EA	0.6.
window; 90 degree bend; Red color code	L/(	0.01
Compression Lug; Tinned copper; Long barrel; #6 wire; 1/4" one-hole; Inspection window; 90 degree bend; Blue color code	EA	0.02
Compression Lug; Tinned copper; Long barrel; #2 stranded wire; 3/8" one-hole; 90 degree bend; Brown color code	EA	0.05
Compression Lug; Tinned copper; Long barrel; #2 stranded wire; 3/8" one-hole; Inspection window; 90 degree bend; Brown color code	EA	0.05
Compression Lug; Tinned copper; Long barrel; 3/0 Wire; 3/8" one-hole; 90 degree bend; Orange color code	EA	0.09
Compression Lug; Tinned copper; Standard barrel; #8 stranded wire; 1/4" two-hole on 5/8" spacing; Inspection window; 90 degree bend; Red color code	EA	0.02
Compression Lug; Tinned copper; Long barrel; #6 wire; 1/4" two-hole on 5/8" spacing; 90-degree bend; Blue color code	EA	0.03
Compression Lug; Tinned copper; Long barrel; #6 wire; 1/4" two-hole on 5/8" spacing; Inspection window; 90 degree bend; Blue color code	EA	0.03
Compression Lug; Tinned copper; Long barrel; #6 wire; 1/4" two-hole on 1" spacing; Inspection window; 90 degree bend; Blue color code	EA	0.04
Compression Lug; Tinned copper; Long barrel; #6 wire; 5/16" two-hole on 3/4" spacing; 90-degree bend; Blue color code	EA	0.04
Compression Lug; Tinned copper; Long barrel; #6 wire; 3/8" two-hole on 1" spacing; Inspection window; 90 degree bend; Blue color code	EA	0.03
Compression Lug; Tinned copper; Long barrel; #2 wire; 1/4" two-hole on 5/8" spacing; 90-degree bend; Brown color code	EA	0.06
Compression Lug; Tinned copper; Long barrel; #2 stranded wire; 1/4" two-hole on 5/8" spacing; Inspection window; 90 degree bend; Brown color code	EA	0.06
Compression Lug; Tinned copper; Long barrel; #2 stranded wire; 3/8" two-hole on 1" spacing; Inspection window; 90 degree bend; Brown color code	EA	0.06
	90 degree bend; Blue color code Compression Lug; Tinned copper; Long barrel; #2 stranded wire; 3/8" one-hole; 90 degree bend; Brown color code Compression Lug; Tinned copper; Long barrel; #2 stranded wire; 3/8" one-hole; Inspection window; 90 degree bend; Brown color code Compression Lug; Tinned copper; Long barrel; 3/0 Wire; 3/8" one-hole; 90 degree bend; Orange color code Compression Lug; Tinned copper; Long barrel; 3/0 Wire; 3/8" one-hole; 90 degree bend; Compression Lug; Tinned copper; Standard barrel; #8 stranded wire; 1/4" two-hole on 5/8" spacing; Inspection window; 90 degree bend; Red color code Compression Lug; Tinned copper; Long barrel; #6 wire; 1/4" two-hole on 5/8" spacing; 90-degree bend; Blue color code Compression Lug; Tinned copper; Long barrel; #6 wire; 1/4" two-hole on 5/8" spacing; Inspection window; 90 degree bend; Blue color code Compression Lug; Tinned copper; Long barrel; #6 wire; 1/4" two-hole on 1" spacing; Inspection window; 90 degree bend; Blue color code Compression Lug; Tinned copper; Long barrel; #6 wire; 5/16" two-hole on 1" spacing; Inspection window; 90 degree bend; Blue color code Compression Lug; Tinned copper; Long barrel; #6 wire; 3/8" two-hole on 1" spacing; Inspection window; 90 degree bend; Blue color code Compression Lug; Tinned copper; Long barrel; #6 wire; 3/8" two-hole on 5/8" spacing; 90-degree bend; Brown color code Compression Lug; Tinned copper; Long barrel; #2 wire; 1/4" two-hole on 5/8" spacing; 90-degree bend; Brown color code Compression Lug; Tinned copper; Long barrel; #2 wire; 1/4" two-hole on 5/8" spacing; 90-degree bend; Brown color code Compression Lug; Tinned copper; Long barrel; #2 stranded wire; 1/4" two-hole on 5/8" spacing; 90-degree bend; Brown color code Compression Lug; Tinned copper; Long barrel; #2 stranded wire; 1/4" two-hole on 5/8" spacing; Inspection window; 90 degree bend; Brown color code Compression Lug; Tinned copper; Long barrel; #2 stranded wire; 3/8" two-hole on 5/8" spacing; Inspection window; 90 degre	90 degree bend; Blue color code       EA         Compression Lug; Tinned copper; Long barrel; #2 stranded wire; 3/8" one-hole; 90 degree       EA         bend; Brown color code       EA         Compression Lug; Tinned copper; Long barrel; #2 stranded wire; 3/8" one-hole; Inspection       EA         Window; 90 degree bend; Brown color code       EA         Compression Lug; Tinned copper; Long barrel; 3/0 Wire; 3/8" one-hole; 90 degree bend;       EA         Orange color code       EA         Compression Lug; Tinned copper; Long barrel; #8 stranded wire; 1/4" two-hole on 5/8"       EA         Spacing; Inspection window; 90 degree bend; Red color code       EA         Compression Lug; Tinned copper; Long barrel; #6 wire; 1/4" two-hole on 5/8" spacing;       EA         90-degree bend; Blue color code       EA         Compression Lug; Tinned copper; Long barrel; #6 wire; 1/4" two-hole on 5/8" spacing;       EA         Inspection window; 90 degree bend; Blue color code       EA         Compression Lug; Tinned copper; Long barrel; #6 wire; 1/4" two-hole on 1" spacing;       EA         Inspection window; 90 degree bend; Blue color code       EA         Compression Lug; Tinned copper; Long barrel; #6 wire; 3/8" two-hole on 1" spacing;       EA         Inspection window; 90 degree bend; Blue color code       EA         Compression Lug; Tinned copper; Long barrel; #2 wire; 1/4" two-hole on 5/8" spacing;

Item #1579-1HLBIW-14-90

#### Splices - Tinned Copper Long Barrel Compression (GC-TCCLUG-05)

allG offers Long Barrel Compression Splices in a variety of wire size/make up compilations and are tin-plated to stop corrosion before it starts. These electrical splice connectors are made of seamless copper tubing for maximum current flow, and feature a wire stop to ensure proper cable insertion. allG manufactured compression lugs meet or exceed UL 467 standards.

Item #	Description	Unit	Wt (lb)
1570-8	Compression Splice; tinned copper; Long barrel; #8 stranded wire to #8 stranded wire; red color code	EA	0.02
1570-6	Compression Splice; Tinned copper; Standard barrel; #6 stranded wire to #6 stranded wire; Blue color code	EA	0.10
1570-5	Compression Splice; tinned copper; Standard barrel; #5 stranded wire to #5 stranded wire; blue color code	EA	0.03
1570-4	Compression Splice; Tinned copper; Standard barrel; #4 stranded wire to #4 stranded wire; Gray color code	EA	0.03
1570-3	Compression Splice; tinned copper; Standard barrel; #2 solid to #3 stranded wire; white color code	EA	0.05
1570-2	Compression Splice; tinned copper; Standard barrel; #2 stranded wire to #2 stranded wire; brown color code	EA	0.10
1570-1/0	Compression Splice; Tinned copper; Standard barrel; 1/0 stranded wire to 1/0 stranded wire; Pink color code	EA	0.08
1570-2/0	Compression Splice; Tinned copper; Standard barrel; 2/0 stranded wire to 2/0 stranded wire; Black color code	EA	0.09
1570-3/0	Compression Splice; tinned copper; Standard barrel; 3/0 stranded wire to 3/0 stranded wire; orange color code	EA	0.10
1570-4/0	Compression Splice; Tinned copper; Standard barrel; 4/0 stranded wire to 4/0 stranded wire; Purple color code	EA	0.10
1570-250	Compression Splice; tinned copper; Standard barrel; 250 MCM stranded wire to 250 MCM stranded wire; yellow color code	EA	0.12



Item #1570-6

#### Lug Spacers (GC-TCCLUG-SPACERS)

allG offers Lug Spacers for grounding coax. These spacers are ideal for use where theft can easily occur. With multiple installation options, they are perfect for your grounding needs. Used in conjunction with allG Part #'s: 4310-36, 4620, 4724, 4720 (all sold seperately). allG manufactured compression lugs meet or exceed UL 467 standards. Item # Description Unit Wt (lb) 1598G-121 Lug Spacer; Galvanized; 3/8" thick; (2) 1/2" holes; 1" hole spacing ΕA 0.14 1598-L-112 L Bracket; Stainless steel; 1/8" x 2" x 1-1/2" x 1-1/2"; (3) 7/16" holes; Used ΕA 0.20 for mounting lug spacer all thread to wall 1598SS-7161 Lug Washer; 16 ga stainless steel; (2) 7/16" holes; 1" hole spacing; 1-3/16" EA 0.01 x 11/16"

#### Compression Lug Hardware Kit (GC-TCCLUG-HWKIT)

allG offers a Lug Hardware Kit that includes 3/8" stainless steel hex bolts & nuts, washers, and lockwashers in a convenient pack.

Item #	Description	Unit	Wt (lb)
LUG-HWKIT-3812	Lug Hardware Kit; Includes (2) 3/8" stainless hex nuts, (2) 3/8"-16 x 1-1/4" stainless hex cap bolts, (4) 3/8" x 7/8" OD stainless washers, & (2) 3/8" stainless lockwashers	EA	N/A

Item #1598G-121

Item #1598SS-7161



Stranded Bare - Soft Drawn Copper (EC-CONDTR-BARE-STR)

allG offers Bare Stranded Soft Annealed Copper Wire that is ideal for grounding electrical systems & equipment, or transmission and distribution in electrical networks.

Item #	Description	Unit	Wt (lb)
2801-19STD	Ground Conductor; Bare copper; #10; 19-strand	EA	0.03
2803	Ground Conductor; Bare copper; #8; 7-strand; Random lengths	FT	0.05
2803-500	Ground Conductor; Bare copper; #8; 7-strand; Sold on 500' spools	FT	0.05
2807	Ground Conductor; Bare copper; #6; 7-strand	FT	0.08
2807-250	Ground Conductor; Bare copper; #6; 7-strand; Sold on 250' spool	FT	0.08
2807-500	Ground Conductor; Bare copper; #6; 7-strand; Sold on 500' spool	FT	0.08
2825	Ground Conductor; Bare copper; #4; 7-strand	FT	0.13
2825-250	Ground Conductor; Bare copper; #4; 7-strand; Sold on 250' spools	FT	0.13
2825-500	Ground Conductor; Bare copper; #4; 7-strand; Sold on 500' spools	FT	0.13
2833	Ground Conductor; bare copper; 7-strand; #2	FT	0.2
2833-250	Ground Conductor; bare copper; 7-strand; #2; sold on 250' spools	FT	0.21
2833-500	Ground Conductor; Bare copper; #2; 7-strand; Sold on 500' spools	FT	0.2
2833-19-125	Ground Conductor; Bare copper; #2; 19-strand; Approximate diameter 0.292 inches; Sold on 125' spool	FT	0.21
2833-19-500	Ground Conductor; Bare copper; #2; 19-strand; Approximate diameter 0.292 inches; Sold on 500' spools	FT	0.2
2841	Ground Conductor; Bare copper; 7-strand; #1	FT	0.26
2851	Ground Conductor; Bare copper; 1/0; 19-strand; Approximate diameter 0.373 inches	FT	0.33
2851-7	Ground Conductor; Bare copper; 1/0; 7-strand; Random lengths	FT	0.3
2851-7-500	Ground Conductor; Bare copper; 1/0; 7-strand; Sold on 500' spool	FT	N/A
2851-250	Ground Conductor; Bare copper; 1/0; 19-strand; Approximate diameter 0.373 inches; Sold on 250' spools	FT	0.33
2851-500	Ground Conductor; Bare copper; 1/0; 19-strand; Approximate diameter 0.373 inches; Sold on 500' spools	FT	0.3
2862	Ground Conductor; Bare copper; 2/0; 19-strand; Approximate diameter 0.419 inches	FT	0.4
2862-7	Ground Conductor; Bare copper; 2/0; 7-strand	FT	0.4
2862-7T	2/0 (7) Strand Tinned Bare Copper Ground Conductor	FT	0.4
2862-125	Ground Conductor; Bare copper; 2/0; 19-strand; Approximate diameter 0.419 inches; Sold on 125' spools	FT	0.4
2862-250	Ground Conductor; Bare copper; 2/0; 19-strand; Approximate diameter 0.419 inches; Sold on 250' spools	FT	0.4
2862-500	Ground Conductor; Bare copper; 2/0; 19-strand; Approximate diameter 0.419 inches; Sold on 500' spools	FT	0.42
2869	Ground Conductor; Bare copper; 3/0; 19-strand; Approximate diameter 0.470	FT	0.52
2869-125	Ground Conductor; Bare copper; 3/0; 19-strand; Approximate diameter 0.470; Sold on 125' spools	FT	0.52
2869-250	Ground Conductor; Bare copper; 3/0; 19-strand; Approximate diameter 0.470; Sold on 250' spools	FT	0.52
2869-500	Ground Conductor; Bare copper; 3/0; 19-strand; Approximate diameter 0.470; Sold on 500' spools	FT	0.52
2869T-500	Ground Conductor; Tinned copper; 3/0; 19-strand; Sold on 500' spools	FT	0.52
2874	Ground Conductor; Bare copper; 4/0; 19-strand; Approximate diameter 0.528	FT	0.6
2874-7	4/0 (7) Strand Bare Copper Conductor	FT	0.65
2874-37	4/0 (37) Strand Bare Copper Conductor	FT	0.65
2874-125	Ground Conductor; Bare copper; 4/0; 19-strand; Approximate diameter 0.528; Sold on 125' spools	FT	0.66
2874-250	Ground Conductor; Bare copper; 4/0; 19-strand; Approximate diameter 0.528; Sold on 250' spools	FT	0.6
2874-500	Ground Conductor; Bare copper; 4/0; 19-strand; Approximate diameter 0.528; Sold on 500' spools	FT	0.6
2874-7T	Ground Conductor; Tinned Copper; 4/0; 7-strand	FT	0.6
2885	Ground Conductor; Bare copper; 37-strand; 250 MCM	FT	0.7
2885-250	Ground Conductor: Bare copper; 250 MCM; 37-strand; Sold on 250' spools	FT	0.77
2890	Ground Conductor; Bare copper; 37-strand; 350 MCM	FT	1.08
2892	Ground Conductor; Bare copper; 37-strand; 400 MCM	FT	1.24
2895	Ground Conductor; Bare copper; 500 MCM; 37-strand	FT	1.5
2895-250	Ground Conductor; Bare copper; 500 MCM; 37-strand; Sold on 250' spool	FT	1.54
2895-250	Ground Conductor; Bare copper; 500 MCM; 37-strand; Sold on 250 spool	FT	1.54
2895-500	Ground Conductor; Bare copper; 61-strand; 600 MCM	FT	
	Ground Conductor, date copper, or-strand, our MCM	гι	1.8

#### Solid Bare - Soft Drawn Copper (EC-CONDTR-BARE-SOL)

allG offers Bare Solid Annealed Copper Wire which is primarily designed for the interconnection of telephone equipment. It can also be used for interconnection of other communication and control equipment or low level signaling applications.

Item #	Description	Unit	Wt (lb)
2814	Ground Conductor; Bare copper; #14 solid	FT	0.02
2801	Ground Conductor; Bare copper; Solid; #10	FT	0.03
2802	Ground Conductor; Bare copper; Solid; #8; Approxiamte diameter 0.129; Random lengths	FT	0.05
2802-500	Ground Conductor; Bare copper; Solid; #8; Approximate diameter 0.129; Sold on 500' spools	FT	0.05
2805	#6 Solid Copper Clad 40% soft drawn.	FT	0.07
2806	Ground Conductor; bare copper; solid; #6	FT	0.08
2806-315	Ground Conductor; Bare copper; #6 solid; Sold on 315' spools	FT	0.08
2824	Ground Conductor; bare copper; solid; #4	FT	0.13
2824-500	Ground Conductor; Bare copper; #4 solid; Sold on 500' spool	FT	0.13
2832	Ground Conductor; bare copper; solid; #2	FT	0.20
2832-250	Ground Conductor; bare copper; solid; #2 on 250' spools	FT	0.20
2832-500	Ground Conductor; Bare copper; Solid; #2 on 500' spools	FT	0.20
2850	Ground Conductor; Bare copper; Solid; 1/0	FT	0.32
2872	Ground Conductor; Bare copper; Solid; 4/0	FT	0.64

## Stranded Tinned - Soft Drawn Copper (EC-CONDTR-TIN-STR)

allG offers Tinned Stranded Soft Annealed Copper Wire which offer greater flexiblity and is ideal for unisulated hook-up, jumpers, and grounds in electrical consturction.

Item #	Description	Unit	Wt (lb)
2807T	Ground Conductor; Tinned copper; #6; 7-strand	FT	0.08
2807T-250	Ground Conductor; Tinned copper; #6; 7-strand; Sold on 250' spools	FT	0.08
2807T-500	Ground Conductor; Tinned copper; #6; 7-strand; Sold on 500' spools	FT	0.08
2825T	Ground Conductor; Tinned copper; #4; 7-strand	FT	0.13
2825T-250	Ground Conductor; Tinned copper; #4; 7-strand; Sold on 250' spools	FT	0.13
2825T-500	Ground Conductor; Tinned copper; #4; 7-strand; Sold on 500' spools	FT	0.13
2836	Ground Conductor; Tinned copper #2; 7-strand	FT	0.21
2836-125	Ground Conductor; Tinned copper; #2; 7-strand; Sold on 125' spools	FT	0.21
2836-250	Ground Conductor; Tinned copper; #2; 7-strand; Sold on 250' spools	FT	0.21
2836-500	Ground Conductor; Tinned copper; #2; 7-strand; Sold on 500' spools	FT	0.21
2851T-500	Ground Conductor; Tinned copper; 1/0; 19-strand; Sold on 500' spools	FT	0.33
2863	Ground Conductor; Tinned copper; 2/0; 19-strand; Spooled at random lengths	FT	0.41
2863-125	Ground Conductor; Tinned copper; 2/0; 19-strand; Sold on 125' spools	FT	0.41
2863-250	Ground Conductor; Tinned copper; 2/0; 19-strand; Sold on 250' spools	FT	0.41
2863-500	Ground Conductor; Tinned copper; 2/0; 19-strand; Sold on 500' spools	FT	0.41
2869T	Ground Conductor; Tinned copper; 3/0; 19-strand	FT	0.52
2869T-125	Ground Conductor; Tinned copper; 3/0; 19-strand; Sold on 125' spools	FT	0.52
2869T-250	Ground Conductor; Tinned copper; 3/0; 19-strands; Sold on 250' spools	FT	0.52
2873	Ground Conductor; Tinned copper; 4/0; 19-strand	FT	0.65
2873-125	Ground Conductor; Tinned copper; 4/0; 19-strand; Sold on 125' spools	FT	0.66
2873-250	Ground Conductor; Tinned copper; 4/0; 19-strand; Sold on 250' spools	FT	0.66
2873-500	Ground Conductor; Tinned copper; 4/0; 19-strand; Sold on 500' spools	FT	0.66
2895T	Ground Conductor; Tinned copper; 500 MCM; 37-strand	FT	1.54

## Solid Tinned - Soft Drawn Copper (EC-CONDTR-TIN-SOL)

allG offers Tinned Solid Soft Annealed Copper Wire which offers greater flexiblity and is easily shaped and formed for ease during welding and soldering. It is ideal for grounding in commercial, industrial, residential, and utility applications.

Item #	Description	Unit	Wt (lb)
2808	Ground Conductor; Tinned copper; #6 solid; Spooled to random lengths	FT	0.08
2808-250	Ground Conductor; Tinned copper; #6 solid; Sold on 250' spools	FT	0.08
2808-500	Ground Conductor; Tinned copper; #6 solid; Sold on 500' spools	FT	0.08
2834	Ground Conductor; Tinned copper; #2 solid; Spooled to random lengths	FT	0.20
2834-50	Ground Conductor; Tinned copper; #2 solid; Sold on 50' spools	FT	0.20
2834-125	Ground Conductor; Tinned copper; #2 solid; Sold on 125' spools	FT	0.20
2834-250	Ground Conductor; Tinned copper; #2 solid; Sold on 250' spools	FT	0.20
2834-500	Ground Conductor; Tinned copper; #2 solid; Sold on 500' spools	FT	0.20



## **Grounding Materials**

## THHN/THWN-2 Insulated Bare - #12 through #2 (EC-CONDTR-01b)

allG offers THHN/THWN-2 Insulated #12 - #2 Ground Wire that is primarily used in conduit and cable trays for services, feeders, and branch circuits in commercial or industrial applications. Type THHN/THWN-2 conductor is suitable for use in dry conditions when temperatures do no exceed 90 Degree C and/or in wet conditions when temperatures do not exceed 75 Degree C.

1tem #	Description		Wt (lb)
2800-THHN-BI-125	Ground Conductor; Copper; #12; 19-strand; THHN/THWN-2 insulated; 600V rated; Black; Sold on 125' spools.	FT	0.05
2800-THHN-BI-500	Ground Conductor; Copper; #12; 19-strand; THHN/THWN-2 insulated; 600V rated; Black; Sold on 500' spools	FT	N/A
2800-THHN-BLI-500	Ground Conductor; Copper; #12; 19-strand; THHN/THWN-2 insulated; 600V rated; Blue; Sold on 500' spools	FT	N/A
2800-THHN-GI-500	Ground Conductor; Copper; #12; 19-strand; THHN/THWN-2 insulated; 600V rated; Green; Sold on 500' spools	FT	N/A
2801-THHN-BI-500	Ground Conductor; Copper; #10; 19-strand; THHN/THWN-2 insulated; 600V rated; Black; Sold on 500' spools	FT	N/A
2801-THHN-GI-500	Ground Conductor; Copper; #10; 19-strand; THHN/THWN-2 insulated; 600V rated; Green; Sold on 500' spools	FT	N/A
2801-THHN-GI-1000	Ground Conductor; Copper; #10; 19-strand; THHN/THWN-2 insulated; 600V rated; Green; Sold on 1000' spools	FT	0.04
2801-THHN-GI	Ground Conductor; Copper; #10; 19-strand; THHN/THWN-2 insulated; 600V rated; Green; Spooled to no standard length	FT	N/A
2801-THHN-RI-500	Ground Conductor; Copper; #10; 19-strand; THHN/THWN-2 insulated; 600V rated; Red; Sold on 500' spools	FT	N/A
2801-THHN-WI-500	Ground Conductor; Copper; #10; 19-strand; THHN/THWN-2 insulated; 600V rated; White; Sold on 500' spools	FT	N/A
2803-THHN-BI-500	Ground Conductor; Copper; #8 stranded; THHN/THWN-2 insulated; 600V rated; Black; Sold on 500' spools	FT	0.07
2803-THHN-BI	Ground Conductor; Copper; #8 stranded; THHN/THWN-2 insulated; 600V rated; Black; Spooled to no standard length	FT	N/A
2803-THHN-GI-500	Ground Conductor; Copper; #8 stranded; THHN/THWN-2 insulated; 600V rated; Green; Sold on 500' spools	FT	0.07
2803-THHN-GI	Ground Conductor; Copper; #8 stranded; THHN/THWN-2 insulated; 600V rated; Green; Spooled to no standard length	FT	N/A
2803-THHN-RI-500	Ground Conductor; Copper; #8 stranded; THHN/THWN-2 insulated; 600V rated; Red; Sold on 500' spools	FT	0.07
2803-THHN-WI-500	Ground Conductor; Copper; #8 stranded; THHN/THWN-2 insulated; 600V rated; White; Sold on 500' spools	FT	0.07
2809-THHN-BI-50	Ground Conductor; Copper; #6; 19-strand; THHN/THWN-2 insulated; Approximate diameter 0.27 inches; 600V rated; Black; Sold on 50' coils	FT	0.10
2809-THHN-BI-125	Ground Conductor; Copper; #6; 19-strand; THHN/THWN-2 insulated; Approximate diameter 0.27 inches; 600V rated; Black; Sold on 125' coils	FT	0.10
2809-THHN-BI-250	Ground Conductor; Copper; #6; 19-strand; THHN/THWN-2 insulated; Approximate diameter 0.27 inches; 600V rated; Black; Sold on 250' spoils	FT	0.10
2809-THHN-BI-500	Ground Conductor; Copper; #6; 19-strand; THHN/THWN-2 insulated; Approximate diameter 0.27 inches; 600V rated; Black; Sold on 500' spools	FT	0.10
2809-THHN-BI	Ground Conductor; Copper; #6; 19-strand; THHN/THWN-2 insulated; Approximate diameter 0.27 inches; 600V rated; Black; Spooled to no standard length	FT	0.10
2809-THHN-GI-50	Ground Conductor; Copper; #6; 19-strand; THHN/THWN-2 insulated; Approximate diameter 0.27 inches; 600V rated; Green; Sold on 50' coils	FT	0.10
2809-THHN-GI-125	Ground Conductor; Copper; #6; 19-strand; THHN/THWN-2 insulated; Approximate diameter 0.27 inches; 600V rated; Green; Sold on 125' coils	FT	0.10
2809-THHN-GI-250	Ground Conductor; Copper; #6; 19-strand; THHN/THWN-2 insulated; Approximate diameter 0.27 inches; 600V rated; Green; Sold on 250' spools	FT	0.10
2809-THHN-GI-500	Ground Conductor; Copper; #6; 19-strand; THHN/THWN-2 insulated; Approximate diameter 0.27 inches; 600V rated; Green; Sold on 500' spools	FT	0.10
2809-THHN-GI	Ground Conductor; Copper; #6; 19-strand; THHN/THWN-2 insulated; Approximate diameter 0.27 inches; 600V rated; Green; Spooled to no standard length	FT	0.10
2809-THHN-RI-50	Ground Conductor; Copper; #6; 19-strand; THHN/THWN-2 insulated; Approximate diameter 0.27 inches; 600V rated; Red; Sold on 50' coils	FT	0.10
2809-THHN-RI-125	Ground Conductor; Copper; #6; 19-strand; THHN/THWN-2 insulated; Approximate diameter 0.27 inches; 600V rated; Red; Sold on 125' coils	FT	0.10
2809-THHN-RI-500	Ground Conductor; Copper; #6; 19-strand; THHN/THWN-2 insulated; Approximate diameter 0.27 inches; 600V rated; Red; Sold on 500' spools	FT	0.10
2809-THHN-WI-500	Ground Conductor; Copper; #6; 19-strand; THHN/THWN-2 insulated; Approximate diameter 0.27 inches; 600V rated; White; Sold on 500' spools	FT	0.10
2826-THHN-BI-250	Ground Conductor; Copper; #4; 19-strand; THHN/THWN-2 insulated; Approximate diameter 0.34 inches; 600V rated; Black; Sold on 250' spools	FT	0.16
2826-THHN-BI-500	Ground Conductor; Copper; #4; 19-strand; THHN/THWN-2 insulated; Approximate diameter 0.34 inches; 600V rated; Black; Sold on 500' spools	FT	0.16



Item# 2809-THHN-BI

133

2826-THHN-BI	Ground Conductor; Copper; #4; 19-strand; THHN/THWN-2 insulated; Approximate diameter 0.34 inches; 600V rated; Black; Spooled to no standard length	FT	0.18
2826-THHN-GI-250	Ground Conductor; Copper; #4; 19-strand; THHN/THWN-2 insulated; Approximate diameter 0.34 inches; 600V rated; Green; Sold on 250' spools	FT	0.16
2826-THHN-GI-500	Ground Conductor; Copper; #4; 19-strand; THHN/THWN-2 insulated; Approximate diameter 0.34 inches; 600V rated; Green; Sold on 500' spools	FT	0.16
2826-THHN-GI	Ground Conductor; Copper; #4; 19-strand; THHN/THWN-2 insulated; Approximate diameter 0.34 inches; 600V rated; Green; Spooled to no standard length	FT	0.16
2826-THHN-RI-500	Ground Conductor; Copper; #4; 19-strand; THHN/THWN-2 insulated; Approximate diameter 0.34 inches; 600V rated; Red; Sold on 500' spools	FT	0.18
2835-THHN-BI-50	Ground Conductor; Copper; #2; 19-strand; THHN/THWN-2 insulated; Approximate diameter 0.40 inches; 600V rated; Black; Sold on 50' coil	FT	0.24
2835-THHN-BI-250	Ground Conductor; Copper; #2; 19-strand; THHN/THWN-2 insulated; Approximate diameter 0.40 inches; 600V rated; Black; Sold on 250' spools	FT	0.24
2835-THHN-BI-500	Ground Conductor; Copper; #2; 19-strand; THHN/THWN-2 insulated; Approximate diameter 0.40 inches; 600V rated; Black; Sold on 500' spools	FT	0.24
2835-THHN-BI	Ground Conductor; Copper; #2; 19-strand; THHN/THWN-2 insulated; Approximate diameter 0.40 inches; 600V rated; Black; Spooled to no stardard length	FT	0.24
2835-THHN-BLI-500	Ground Conductor; Copper; #2; 19-strand; THHN/THWN-2 insulated; Approximate diameter 0.40 inches; 600V rated; Blue; Sold on 500' spools	FT	0.24
2835-THHN-BLI	Ground Conductor; Copper; #2; 19-strand; THHN/THWN-2 insulated; Approximate diameter 0.40 inches; 600V rated; Blue; Spooled to no stardard length	FT	0.24
2835-THHN-GI-50	Ground Conductor; Copper; #2; 19-strand; THHN/THWN-2 insulated; Approximate diameter 0.40 inches; 600V rated; Green; Sold on 50' coil	FT	0.24
2835-THHN-GI-125	Ground Conductor; Copper; #2; 19-strand; THHN/THWN-2 insulated; Approximate diameter 0.40 inches; 600V rated; Green; Sold on 125' spools	FT	0.24
2835-THHN-GI-250	Ground Conductor; Copper; #2; 19-strand; THHN/THWN-2 insulated; Approximate diameter 0.40 inches; 600V rated; Green; Sold on 250' spools	FT	0.24
2835-THHN-GI-500	Ground Conductor; Copper; #2; 19-strand; THHN/THWN-2 insulated; Approximate diameter 0.40 inches; 600V rated; Green; Sold on 500' spools	FT	0.24
2835-THHN-GI	Ground Conductor; Copper; #2; 19-strand; THHN/THWN-2 insulated; Approximate diameter 0.40 inches; 600V rated; Green; Spooled to no stardard length	FT	0.24
2835-THHN-RI-50	Ground Conductor; Copper; #2; 19-strand; THHN/THWN-2 insulated; Approximate diameter 0.40 inches; 600V rated; Red; Sold on 50' coil	FT	0.24
2835-THHN-RI-500	Ground Conductor; Copper; #2; 19-strand; THHN/THWN-2 insulated; Approximate diameter 0.40 inches; 600V rated; Red; Sold on 500' spool	FT	0.24
2835-THHN-WI-500	Ground Conductor; Copper; #2; 19-strand; THHN/THWN-2 insulated; Approximate diameter 0.40 inches; 600V rated; White; Sold on 500' spool	FT	0.24

## THW Insulated Tinned Copper - #6 through #2 (EC-CONDTR-GRD-THWITC)

Item #	Description	Unit	Wt (lb)
2835-THW-GI-250	Ground Conductor; Copper; #2; 7-strand; THW insulated; Approximate diameter 0.412 inches; Sun-resistant; Indoor/outdoor; Green; Sold on 250' spool	FT	0.25
2835-THW-GI-500	Ground Conductor; Copper; #2; 7-strand; THW insulated; Approximate diameter 0.412 inches; Sun-resistant; Indoor/outoor; Green; Sold on 500' spools	FT	0.25
2835-THW-GI	Ground Conductor; Copper; #2; 19-strand; THW insulated; Approximate diameter 0.412 inches; Sun-resistant; Indoor/outoor; Green; Spooled to no stardard length	FT	N/A

## XHHW Insulated Bare - #6 through #2 (EC-CONDTR-XHHWIB6-2)

Item #	Description	Unit	Wt (lb)
2809-XHHW-2-GI	Ground Conductor; Copper; #6; XHHW-2 insulated; Green; Spooled to no standard length	FT	0.10
2809-XHHW-2-BI	Ground Conductor; Copper; #6; XHHW-2 insulated; Black; Spooled to no standard length	FT	0.10
2809-XHHW-2-RI	Ground Conductor; Copper; #6; XHHW-2 insulated; Red; Spooled to no standard length	FT	N/A
2835-XHHW-2-GI	Ground Conductor; Copper; #2 stranded; XHHW-2 insulated; Green	FT	0.23



## THHN/THWN-2 Insulated Bare - 1/0 through 750 MCM (EC-CONDTR-01d)

allG offers THHN/THWN-2 Insulated 1/0 - 750 MCM Ground Wire that is primarily used in conduit and cable trays for services, feeders, and branch circuits in commercial or industrial applications. Type THHN/THWN-2 conductor is suitable for use in dry conditions when temperatures do no exceed 90 Degree C and/or in wet conditions when temperatures do not exceed 75 Degree C.

Item # 2855-THHN-BI	Description Ground Conductor; Copper; 1/0; 19-strand; THHN/THWN-2 insulated; 600V rated; Black;	FT	Wt (lb) 0.38
	Spooled to no special length		
2855-THHN-BLI	Ground Conductor; Copper; 1/0; 19-strand; THHN/THWN-2 insulated; 600V rated; Blue; Spooled to no standard length	FT	0.38
2855-THHN-BLI-500	Ground Conductor; Copper; 1/0; 19-strand; THHN/THWN-2 insulated; 600V rated; Blue; Sold on 500' spool	FT	0.38
2855-THHN-GI	Ground Conductor; Copper; 1/0; 19-strand; THHN/THWN-2 insulated; 600V rated; Green; Spooled to no standard length	FT	0.38
2855-THHN-GI-250	Ground Conductor; Copper; 1/0; 19-strand; THHN/THWN-2 insulated; 600V rated; Green; Sold on 250' spool	FT	0.38
2855-THHN-GI-500	Ground Conductor; Copper; 1/0; 19-strand; THHN/THWN-2 insulated; 600V rated; Green; Sold on 500' spool	FT	0.38
2855-THHN-RI	Ground Conductor; Copper; 1/0; 19-strand; THHN/THWN-2 insulated; 600V rated; Red; Spooled to no standard length	FT	0.38
2855-THHN-RI-500	Ground Conductor; Copper; 1/0; 19-strand; THHN/THWN-2 insulated; 600V rated; Red; Sold on 500' spool	FT	0.38
2865-THHN-GI	Ground Conductor; Copper; 2/0; 19-strand; THHN/THWN-2 insulated; 600V rated; Green; Spooled to no standard length	FT	0.47
2865-THHN-GI-50	Ground Conductor; Copper; 2/0; 19-strand; THHN/THWN-2 insulated; 600V rated; Green; Sold on 50' spool	FT	0.47
2865-THHN-GI-125	Ground Conductor; Copper; 2/0; 19-strand; THHN/THWN-2 insulated; 600V rated; Green; Sold on 125' spool	FT	0.47
2865-THHN-GI-250	Ground Conductor; Copper; 2/0; 19-strand; THHN/THWN-2 insulated; 600V rated; Green; Sold on 250' spool	FT	0.47
2865-THHN-GI-500	Ground Conductor; Copper; 2/0; 19-strand; THHN/THWN-2 insulated; 600V rated; Green; Sold on 500' spool	FT	0.47
2865-THHN-BI	Ground Conductor; Copper; 2/0; 19-strand; THHN/THWN-2; 600V rated; Black; Spooled to no standard length	FT	0.47
2865-THHN-BI-500	Ground Conductor; Copper; 2/0; 19-strand; THHN/THWN-2 insulated; 600V rated; Black; Sold on 500' spool	FT	0.47
2865-MTW-BI	Ground Conductor; Copper; 2/0; MTW insulated; 1330-strands; Black; Meets UL 1284; Spooled to random lengths	FT	N/A
2870-THHN-BI	Grond Conductor; Copper; 3/0; 19-strand; THHN/THWN-2 insulated; 600V rated; Black; Spooled to random lenghts	FT	0.57
2870-THHN-BI-500	Ground Conductor; Copper; 3/0; 19-strand; THHN/THWN-2 insulated; 600V rated; Black; Sold on 500' spools	FT	0.57
2870-THHN-GI	Ground Conductor; Copper; 3/0; 19-strand; THHN/THWN-2 insulated; 600V rated; Green; Spooled to no standard length	FT	0.58
2870-THHN-GI-125	Ground Conductor; Copper; 3/0; 19-strand; THHN/THWN-2 insulated; 600V rated; Green; Sold on 125' spool	FT	0.58
2870-THHN-GI-250	Ground Conductor; Copper; 3/0; 19-strand; THHN/THWN-2 insulated; 600V rated; Green; Sold on 250' spool	FT	0.58
2870-THHN-GI-500	Ground Conductor; Copper; 3/0; 19-strand; THHN/THWN-2 insulated; 600V rated; Green; Sold on 500' spool	FT	0.58
2870-HMWPE	Ground Conductor; Copper; 3/0; 7-strand; HMWPE insulated	FT	N/A
2870-USE-2-GI	Ground Conductor; Copper; 3/0; USE-2 insulated; Green; Random lengths Rated for RHH/RHW-2 or USE-2	FT	N/A
2875-THHN-BI	Ground Conductor; Copper; 4/0; 19-strand; THHN/THWN-2 insulated; 600V rated; Black; Spooled to no standard length	FT	0.73
2875-THHN-GI	Ground Conductor; copper; 4/0; 19-strand; THHN/THWN-2 insulated; 600V rated; Green; Spooled to no standard length	FT	0.73
2875-THHN-GI-50	Ground Conductor; Copper; 4/0; 19-strand; THHN/THWN-2 insulated; 600V rated; Green; Sold on 50' spool	FT	0.73
2875-THHN-GI-125	Ground Conductor; Copper; 4/0; 19-strand; THHN/THWN-2 insulated; 600V rated; Green; Sold on 125' spool	FT	0.73
2875-THHN-GI-250	Ground Conductor; Copper; 4/0; 19-stand; THHN/THWN-2 insulated; 600V rated; Green; Sold on 250' spool	FT	0.73
2875-THHN-GI-500	Ground Conductor; Copper; 4/0; 19-strand; THHN/THWN-2 insulated; 600V rated; Green; Sold on 500' spool	FT	0.73
2875-MTW-BI	Ground Conductor; Copper; 4/0; MTW insulated; 2109-strands; Black; Meets UL 1284; Spooled to random lengths	FT	N/A
2887-THHN-BI	Ground Conductor; Copper; 250 MCM; 37-strand; THHN/THWN-2 insulated; 600V rated; Black; Spooled to no standard length	FT	0.89
2887-THHN-GI	Ground Conductor; Copper; 250 MCM; 37-strand; THHN/THWN-2 insulated; 600V rated;	FT	N/A



P:800.950.7960 | sales@allGfab.com

Stranded Green THHN/THWN-2 Insulated Copper Wire

	Green; Spooled to no standard length		
2887-THHN-GI-500	Ground Conductor; Copper; 250 MCM; 37-strand; THHN/THWN-2 insulated; 600V rated; Green; 500' spool	FT	0.89
2890-THHN-BI	Ground Conductor; Copper; 350 MCM; 37-strand; THHN/THWN-2 insulated; 600V rated; Black; Spooled to no standard length	FT	1.24
2890-THHN-GI	Ground Conductor; Copper; 350 MCM; THHN/THWN-2 insulated; 37-strands; 600V rated; Green; Spooled to no standard length	FT	1.24
2896-THHN-GI	Ground Conductor; Copper; 600 MCM; THHN/THWN-2 insulated; 37-strand; 600V rated; Green; Spooled to no standard length	FT	2.02
2898-THHN-BI	Ground Conductor; Copper; 500 MCM; 37-strands; THHN/THWN-2 insulated; 600V rated; Black; Spooled to no standard length	FT	1.68
2898-THHN-GI	Ground Conductor; Copper; 500 MCM; 37-strand; THHN/THWN-2 insulated; 600V rated; Green; Spooled to no standard length	FT	1.68
2898-THHN-GI-250	Ground Conductor; Copper; 500 MCM; 37-strand; THHN/THWN-2 insulated; 600V rated; Green; Sold on 250 ft spools	FT	1.68
2898-THHN-GI-500	Ground Conductor; Copper; 500 MCM; 37-strand; THHN/THWN-2 insulated; 600V rated; Green; Sold on 500 ft spools	FT	1.68
2899-THHN-BI	Ground Conductor; Copper; 750 MCM; 61-strand; THHN/THWN-2 insulated; 600V rated; Black; Minimum order of 200'	FT	2.66
2899-THHN-GI-200	Ground Conductor; Copper; 750 MCM; THHN/THWN-2 insulated; 61-strands; 600V rated; Green; Sold on 200' spools	FT	2.66

#### HMWPE Insulated Bare - 1/0 through 750 MCM (EC-CONDTR-HMWPEB1750)

Item #	Description	Unit	Wt (lb)
2870-HMWPE	Ground Conductor; Copper; 3/0; 7-strand; HMWPE insulated	FT	N/A

## XHHW Insulated Bare - 1/0 through 750 MCM (EC-CONDTR-XHHWB1-750)

Item #	Description	Unit	Wt (lb)
2865-XHHW-2-GI	2/0 (19) Stranded Green XHHW-2 Insulated Copper Ground Conductor	FT	0.45

#### THHN/THWN-2 Insulated Bare with Colored Tracer (EC-CONDTR-01e)

allG offers Stranded Copper Green THHN/THWN-2 Insulated Wire with either an Orange, Red, or Yellow Tracer. This wire is used to conductively locate buried utility lines for the gas, water, sewer, telecommunication, and electrical markets. Type THHN/THWN-2 conductor is suitable for use in dry conditions when temperatures do no exceed 90 Degree C and/or in wet conditions when temperatures do not exceed 75 Degree C.

Item #	Description	Unit	Wt (lb)
2809-THHN-GI-O	Ground Conductor; Copper; #6; 19-strand; THHN/THWN-2 insulated; Approximate diameter 0.27 inches; 600V rated; Green with orange tracer	FT	0.11
2809-THHN-GI-R	Ground Conductor; Copper; #6; 19-strand; THHN/THWN-2 insulated; Approximate diameter 0.27 inches; 600V rated; Green with red tracer	FT	0.11
2809-THHN-GI-Y	Ground Conductor; Copper; #6; 19-strand; THHN/THWN-2 insulated; Approximate diameter 0.27 inches; 600V rated; Green with yellow tracer	FT	0.11
2826-THHN-GI-O	Ground Conductor; Copper; #4;19-strand; THHN/THWN-2 insulated; Approximate diameter 0.34 inches; 600V rated; Green with orange tracer	FT	0.16
2826-THHN-GI-R	Ground Conductor; Copper; #4; 19-strand; THHN/THWN-2 insulated; Approximate diameter 0.34 inches; 600V rated; Green with red tracer	FT	0.16
2826-THHN-GI-Y	Ground Conductor; Copper; #4; 19-strand; THHN/THWN-2 insulated; Approximate diameter 0.34 inches; 600V rated; Green with yellow tracer	FT	0.16
2835-THHN-GI-O	Ground Conductor; Copper; #2; 19-strand; THHN/THWN-2 insulated; Approximate diameter 0.40 inches; 600V rated; Green with orange tracer	FT	0.24
2835-THHN-GI-R	Ground Conductor; Copper; #2; 19-strand; THHN/THWN-2 insulated; Approximate diameter 0.40 inches; 600V rated; Green with red tracer	FT	0.24
2835-THHN-GI-Y	Ground Conductor; Copper; #2; 19-strand; THHN/THWN-2 insulated; Approximate diameter 0.40 inches; 600V rated; Green with yellow tracer	FT	0.24
2865-THHN-GI-O	Ground Conductor; copper; 2/0; 19-strand;THHN/THWN-2 insulated; 600V rated; Green with orange tracer; Spooled to no standard length	FT	0.47
2865-THHN-GI-R	Ground Conductor; copper; 2/0; 19-strand; THHN/THWN-2 insulated; 600V rated; Green with red tracer; Spooled to no standard length	FT	0.47
2865-THHN-GI-Y	Ground Conductor; Copper; 2/0; 19-strand; THHN/THWN-2 insulated; 600V rated; Green with yellow tracer; Spooled to no standard length	FT	0.47
2875-THHN-GI-O	Ground Conductor; Copper; 4/0; 19-strand; THHN/THWN-2 insulated; 600V rated; Green with orange tracer; Spooled to no standard length	FT	0.73
2875-THHN-GI-R	Ground Conductor; Copper; 4/0; 19-strand; THHN/THWN-2 insulated; 600V rated; Green with red tracer; Spooled to no standard length	FT	0.73
2875-THHN-GI-Y	Ground Conductor; Copper; 4/0; 19-strand; THHN/THWN-2 insulated; 600V rated; Green with yellow tracer; Spool to no standard length	FT	0.73



Item# 2875-THHN-GI-Y





## THW Insulated Bare with Colored Tracer (EC-CONDTR-THWBCT)

Item #	Description	Unit	Wt (lb)
2887-THW-2-GI-O	Ground Conductor; Copper; 250 MCM; 37-strand; THW-2 insulated;	FT	0.89
	Green with orange tracer		

#### Bonding Conductor - Strap (LP-COND-BND-01)

allG offers Bonding Conductor Strap that is ideal for grounding, and applications requiring bonding and grounding for lightning protection.

Item #	Description	Unit	Wt (lb)
91-2	Bonding Strap; 16 mil, C110, Temper half hard; 2" x 0.016" (26 ga)	FT	0.13
91-3	Bonding Strap; Copper; 3" x 0.016" (26 ga)	FT	0.19
91-4	Bonding Strap; copper; 4" x 0.016" (26 Ga.)	FT	0.25
91-6	Bonding Strap; Copper; 6" x 0.016" (26 ga); Cut to length	FT	0.38
91-12	Bonding Strap; Copper; 12" x 0.016" (26 ga); Cut to length	FT	0.76
94-2	Bonding Strap; copper; 2" x .020" (24 Ga.)	FT	0.16
91-6-24GA	Bonding Strap; copper; 6" x 0.020" (24 Ga.)	FT	0.47
91-2-20GA	Bonding Strap; copper 2" x 0.032" (20 Ga.)	FT	0.26
91-3-20GA	Bonding Strap; Copper; 3" x 0.032" (20 ga)	FT	0.38
91-4-20GA	Bonding Strap; Copper; 4" x 0.032" (20 ga)	FT	0.51



Item# 91-1

#### Bonding Conductor - Flexible Strap (LP-COND-BND-03)

allG offers Flexible Straps that are typically used where flexibility, custom configurations, and solderability are a prime concern. They are made of a tight weave of multi-stranded, soft drawn, tinned copper that is ideal for shielding material for cables. It can also be used as a ground strap which provides an excellent, low resistance ground path.

Item #	Description	Unit	Wt (lb)
83	Flexible Bonding Strap; tinned copper; 1/2" wide	FT	0.09
85	Flexible Bonding Strap; tinned copper; 3/4" wide	FT	0.17
87	Flexible Bonding Strap; Tinned copper; 1" wide	FT	0.27
89	Flexible Bonding Strap; tinned copper; 1-1/2" wide	FT	0.27



Item #83

#### Post Clamps (GC-POSTCLAMP)

allG offers Post Clamps that fit bar-to-flat surface posts. They feature high copper alloy and are UL certified.

Item #	Description	Unit	Wt (lb)
1572-1-4/0	Servit Post Clamp; Bronze; Fits one cable #1 thru 4/0 stranded; 5/8"-11 threaded stud 3/4" long	EA	1.00
1572-1-350	Servit Post Clamp; Bronze; Fits one cable #1 thru 350MCM stranded; 5/8"-11 threaded stud 3/4" long	EA	N/A
1572-2-1/0	Servit Post Clamp; Bronze; Fits one cable #2 thru 1/0 stranded; 1/2"-13 threaded stud 9/16" long	EA	1.00
1572-2-30	Servit Post Clamp; Bronze; Fits one cable #2 thru 3/0 solid; 1/2" threaded stud	EA	N/A



Item #1572-2-1/0

## C-Taps - Thin Wall (GC-CTAP-02)

allG offers Thin Wall C-Taps that are manufactured from high conductivity wrought copper. They feature low resistance, compact size, and excellent electrical conductivity.

Item #	Description	Unit	Wt (lb)
1571-2	C-Tap; Copper; #6 stranded to #6 stranded; Brown color code; Utilizes manual crimp tool	EA	0.03
1571-3	C-Tap; Copper; #2 stranded to #6 stranded; Pink color code; Utilizes manual crimp tool	EA	0.04
1571-4	C-Tap; Copper; #2 solid or #2 stranded to #2 solid or #2 stranded; Orange color code; Utilizes manual crimp tool	EA	0.08
1571-9	C-Tap; Copper; Heavy duty; 1/0 stranded to #3 stranded thru #2 stranded; Utilizes hydraulic crimp tool	EA	0.09
1571-42	C-Tap; Copper; #1, 1/0, 2/0 stranded run range; #12-#2 stranded tap range; Purple color code; Utilizes manual crimp tool	EA	0.09
1571-5	C-Tap; Copper; 3/0 stranded to #6 stranded; Yellow color code; Utilizes manual crimp tool	EA	0.10



Item# 1571-3

#### C-Taps - Crimpit - Heavy Duty (GC-CTAP-1b)

allG offers Heavy Duty C-Tap Crimpits that can accommodate many cable combinations, allowing maximum flexibility for the design and installation of a system.

Item #	Description	Unit	Wt (lb)
1571-7	C-Tap; Copper; Heavy duty; 4/0 stranded thru 500 MCM to #6 stranded thru #2 solid; Utilizes hydraulic crimp tool	EA	0.40
1571-11	C-Tap; Copper; Tin Plated; Heavy duty; 4/0 stranded to 500 MCM; Brown color code; Utilizes hydraulic crimp tool	EA	0.60

## C-Taps - Crimpit - #12 Solid thru 4/0 Stranded (GC-CTAP-01)

allG offers C-Tap Crimpit connectors that are range-taking, C-shaped compression connectors, which make tap or parallel copper connections from #12 sol. to 4/0 stranded conductors.

Item #	Description	Unit	Wt (lb)
1571-1	C-Tap; Copper; Heavy duty; #2 solid or stranded to #8 solid thru #4 stranded; Utilizes hydraulic crimp tool	EA	0.08
1571	C-Tap; Copper; Heavy duty; #2 solid or stranded to #2 solid or stranded; Utilizes hydraulic crimp tool	EA	0.07
1571-9	C-Tap; Copper; Heavy duty; 1/0 stranded to #3 stranded thru #2 stranded; Utilizes hydraulic crimp tool	EA	0.09
1571-18	C-Tap; Heavy duty; Copper; 1/0 solid thru 2/0 stranded to 1/0 solid thru 2/0 stranded; Utilizes hydraulic crimp tool	EA	0.16
1571-8	C-Tap; Heavy duty; Copper; 3/0 solid thru 4/0 stranded to 3/0 solid thru 4/0 stranded; Utilizes hydraulic crimp tool	EA	0.25
1571-13	C-Tap; Copper; Heavy duty; 3/0 solid thru 4/0 stranded to 1/0 solid thru 2/0 stranded; Utilizes hydraulic crimp tool	EA	0.25
1571-14	C-Tap; Copper; Heavy duty; 3/0 solid thru 4/0 stranded to #6 solid thru #2 stranded; Utilizes hydraulic crimp tool	EA	0.25
1571-15	C-Tap; Copper; Heavy duty; 3/0 stranded thru 250 MCM stranded to 3/0 stranded thru 250 MCM stranded; Utilizes hydraulic crimp tool	EA	N/A
1571-16	C-Tap; Copper; Heavy duty; 3/0 stranded thru 250 MCM to #6 solid thru 2/0 stranded; Utilizes hydraulic crimp tool	EA	0.01
1571-19	C-Tap; Copper; 300 MCM thru 500 MCM or 3/4" rod to #6 solid thru 2/0 stranded; Utilizes hydraulic crimp tool	EA	0.37

# ltem #1571-1

## allG offers C-Tap Hytaps that are ideal to use as a tap connector or tap splice connector. These taps are acceptable for direct burial in the earth and concrete. They can accommodate a conductor range

C-Taps - Hytap #8 sol - 500 kcmil (GC-GTAP-03)

from #8 solid - 500 kcmil plus 1/2", 5/8", and 3/4" copper bonded ground rods.				
Item # Description			Wt (lb)	
1571-12	C-Tap; Copper; Heavy duty; 1/0 stranded thru 250 MCM or 1/2" - 5/8" rod to 1/0 stranded thru 2/0 stranded; Utilizes hydraulic crimp tool	EA	0.25	
1571-20	C-Tap; Copper; Heavy duty; 3/0 stranded thru 250 MCM or 5/8"-3/4" rod to 250 MCM thru 500 MCM; Utilizes hydraulic crimp tool	EA	N/A	

# t Wt (lb) 0.25

Item# 1571-12

## C-Taps - Hytap #6 Solid thru 500 kcmil (GC-CTAP-1a)

allG offers C-Tap Hytap Connectors that accomodate a variety of cable combinations from #6 solid through 500 kcmil. The 'C' - shaped opening permits placing two continuous parallel cables into the conductor groove.

Item #	Description	Unit	Wt (lb)
1571-6	C-Tap; Copper; Heavy duty; #6 solid thru #2 stranded to #6 solid thru #2 stranded; Utilizes hydraulic crimp tool	EA	0.08
1571-17	C-Tap; Copper; Heavy duty; #1 stranded thru 2/0 stranded or 3/8" rod to #7 stranded thru #2 stranded; Utilizes hydraulic crimp tool	EA	0.35
1571-10	C-Tap; Copper; Heavy duty; #1 stranded thru 2/0 stranded to #1 stranded thru 2/0 stranded; Utilizes hydraulic crimp tool	EA	0.09
1571-19	C-Tap; Copper; 300 MCM thru 500 MCM or 3/4" rod to #6 solid thru 2/0 stranded; Utilizes hydraulic crimp tool	EA	0.37
1571-300-500	C-Tap; Copper; Heavy duty; 300 MCM thru 500 MCM to 300 MCM thru 500 MCM; Utilizes hydraulic crimp tool	EA	N/A



Item# 1571-10



Item# 1571-7

#### C-Tap Covers (GC-CTAP-COVERS)

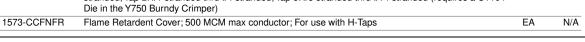
allG offers C-Tap Covers which are insulated and flame retardent. These covers are perfect to protect your C-Taps!

Item #	Description	Unit	Wt (lb)
1571-CFOFR	Flame Retardent Cover; 2/0 Max conductor; .80" Max conductor length; For use with C-Tap or H-Tap; Works with ALT part # 1571-2 & 1571-17	EA	0.18
1571-CFDFR	Flame Retardent Cover; 250 MCM Max conductor; For use with C-Tap & H-Tap; Works with ALT part #1571-14	EA	0.18
1571-CFNFR	Flame Retardent Cover; 500 MCM max conductor; For use with C-Tap & H-Tap; Works with allG part #1571-11	EA	0.20

#### H-Taps (GC-HTAP)

allG offers a variety of H-Taps for your jobsite solutions!

Item #	Description
1573-2	H-Tap; Copper; #2 to #2; Brown color code
1573-YH292CWCC	H-Tap; Tinned copper; 250 MCM-#2 run; #2-#6 stranded/solid tap 1; #8-#14 tap 2; Purple color code
1573-YH2929	H-Tap; Copper; 250 MCM-#2 run; 250 MCM-#2 tap; Purple color code
1573-YH3939	H-Tap; Copper; 750 MCM to 750 MCM; Yellow color code
1574-6	Double H-Tap Connector; For #6 rebar, 3/4" ground rod or 400 MCM to Tap 1: 3/0 stranded thru 1/0 stranded; Tap 2: #1 stranded thru #4 stranded; Tap 3: #8 stranded thru #14 stranded (requires a U1104



#### Cross Connectors (GC-CC)

allG offers Cross Connectors made of copper for ground rod to grid connections.

Item #	Description	Unit	Wt (lb)
1565-YGL29C29	Cross Connector; Hygrid; #2 stranded thru 250MCM to #2 stranded thru 250MCM; Or 1/2" thru 5/8" rod to #2 stranded thru 250MCM; Utilizes hydraulic crimp tool	EA	1.50
1565-YGLR29C34	Cross Connector; Ground Rod-to-Grid; GridLok; High strength; Irreversible compression; #2 stranded thru 250MCM to 3/4" rod; Utilizes hydraulic crimp tool	EA	1.65



Item #1565-YGL29C29

Item #1565-YGLR29C34

#### Compression Tools (GC-CTOOL)

allG offers a range of Compression Tools that are ideal for installation of both mechanical and hydraulic compression lugs and taps. They feature comfort grip handles, heat-treated steel jaws, and have approximately 9000 crimp cycle life with high strength fasteners and plated jaws.

Item #	Description	Unit	Wt (lb)
5399-1	Patriot Hydraulic Self-Contained Crimping Tool; 12 ton; 1.65" jaw opening; Uses 18v lithium batteries	EA	30.00
5399-5	Mechanical Compression Tool; Ratchet hand; Full cycle; #8 thru #1 stranded (Y1MRTC)	EA	1.46
5399-2	Mechanical Compression Tool; Multiple crimp selections; Rotatable die wheels; #8 thru 4/0	EA	9.16
5399-3	Hydraulic Compression Tool; Includes carrying case; #8 thru 750MCM; Dies sold separately	EA	14.50
5330-KP1022D	Wire Crimper; 9-1/4" overall length; Crimps/strips 10-22 ga wire	EA	1.05





P: 800.950.7960 | sales@allGfab.com

Unit Wt (lb)

EA

EA

EA

EA

EA

0.10

N/A

N/A

N/A

0.75



MISSION: Serve every customer with quality products.



Item #1574-6

## **Grounding Materials**

## U Connector Dies (GC-UDIES)

allG offers U Connector Dies designed for reliable and controllable electrical connections. Available in numerous wire sizes, allG is sure to have what you need!

Item #	Description		Wt (lb)
UDIE-8	U Die; #8 copper wire; Used in a Y750HSXT Burndy HYPRESS 12-ton hydraulic hand operated crimp tool	EA	0.45
UDIE-6	U Die; #6 copper wire; Used in a Y750HSXT Burndy HYPRESS 12-ton hydraulic hand operated crimp tool	EA	0.45
UDIE-4	U Die; #4 copper wire; Used in a Y750HSXT Burndy HYPRESS 12-ton hydraulic hand operated crimp tool	EA	0.45
UDIE-2SOL	U Die; #2 solid copper wire; Used in a Y750HSXT Burndy HYPRESS 12-ton hydraulic hand operated crimp tool	EA	0.45
UDIE-2	U Die; #2 stranded wire; Used in a Y750HSXT Burndy HYPRESS 12-ton hydraulic hand operated crimp tool	EA	0.45
UDIE-1/0	U Die; 1/0 copper wire; Used in a Y750HSXT Burndy HYPRESS 12-ton hydraulic hand operated crimp tool	EA	0.45
UDIE-2/0	U Die; 2/0 copper wire; Used in a Y750HSXT Burndy HYPRESS 12-ton hydraulic hand operated crimp tool	EA	0.45
UDIE-3/0	U Die; 3/0 copper wire; Used in a Y750HSXT Burndy HYPRESS 12-ton hydraulic hand operated crimp tool	EA	0.45
UDIE-4/0	U Die; 4/0 copper wire; Used in a Y750HSXT Burndy HYPRESS 12-ton hydraulic hand operated crimp tool	EA	0.45
UDIE-250	U Die; 250 MCM copper wire; Used in a Y750HSXT Burndy HYPRESS 12-ton hydraulic hand operated crimp tool Quote D412703	EA	0.45
UDIE-350	U Die; 350 MCM copper wire; Used in a Y750HSXT Burndy HYPRESS 12-ton hydraulic hand operated crimp tool	EA	0.45
UDIE-500	U Die; 500 MCM copper wire; Used in a Y750HSXT Burndy HYPRESS 12-ton hydraulic hand operated crimp tool	EA	0.45
UDIE-750	U Die; 750 MCM copper wire; Used in a Y750HSXT Burndy HYPRESS 12-ton hydraulic hand operated crimp tool	EA	0.45
UDIE-C-U1104	U Die; For copper crimpit (ALT part #1571-1 1571-7, or #1571-11); Used in a Y750HSXT Burndy HYPRESS 12-ton hydraulic hand operated crimp tool	EA	0.25
UDIE-C-UC25	U Die; For copper crimpit (ALT part #1571-4); Used in a Y750HSXT Burndy HYPRESS 12-ton hydraulic hand operated crimp tool	EA	0.20
UDIE-C-UC	U Die; Stainless steel; For installing HYGROUND compression grounding connectors (ALT part #1571-6); Compatible with Y35, Y39, Y750 series, PAT750-18V series, Y46, PAT46-18V tools; Used in a Y750HSXT Burndy HYPRESS 12-ton hydraulic hand operated crimp tool; Brown color code	EA	N/A
UDIE-C-UD3	U Die; For copper crimpit (ALT part #1571-8, #1571-13 or #1571-14); Used in a Y750HSXT Burndy HYPRESS 12-ton hydraulic hand operated crimp tool	EA	0.45
UDIE-C-UO	U Die; For copper heavy duty c-taps (ALT part #1571-11 or #1571-17); Used in a Y750HSXT Burndy HYPRESS 12-ton hydraulic hand operated crimp tool	EA	0.59
UDIE-C-U997	U Die; For installing HYGROUND compression grounding connectors (ALT part #1571-12); Compatible with Y35, Y39, Y750 series, PAT750-18V series, Y46, PAT46-18V tools; Used in a Y750HSXT Burndy HYPRESS 12-ton hydraulic hand operated crimp tool; Orange color code	EA	0.39
UDIE-C-U1011	U Die; Stainless steel; For installing HYGROUND compression grounding connectors (ALT part #1571-19 and 1589-YGLR29C34); Compatible with Y35, Y39, Y750 series, PAT750-18V series, Y46, PAT46-18V tools; Used in a Y750HSXT Burndy HYPRESS 12-ton hydraulic hand operated crimp tool	EA	N/A
UDIE-C-PU998	U Die; Stainless steel; For installing HYGROUND compression grounding connectors (ALT part #1571-20); Compatible with Y35, Y39, Y750 series, PAT750-18V series, Y46, PAT46-18V tools; Used in a Y750HSXT Burndy HYPRESS 12-ton hydraulic hand operated crimp tool; Orange color code	EA	N/A
UDIE-KIT-CU	U Die Kit; Stainless steel; For copper lugs 6 AWG thru 750 MCM; Includes carrying case	EA	N/A
UDIE-PT29291	U Die Carrying Case; Steel; Carries 15 dies	EA	2.75
PDIE-K-R	P Die: Stainless steel: Index K-R; Yellow	EA	N/A



Item #UDIE-750



Item #UDIE-C-U1104



#### Split Bolt Connectors (EC-MISC-08)

allG offers Split Bolt Connectors that are ideal for use with code conductors. They are UL Listed and CSA Certified up to 600V, with temperature ratings up to 90 degree C. They feature wire range-taking capability that minimizes inventory requirements, and a pressure bar with a secure connection for multiple conductor combinations that assures premium wire pullout strength.



P: 800.950.7960 | sales@allGfab.com

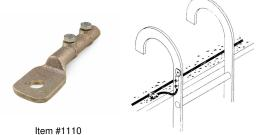
Item #961-2

Item #	Description	Unit	Wt (lb)
961-6	Split Bolt Connector; Minimum of (2) each #8 stranded; Maximum of (2) each #6 stranded	EA	0.10
961-2	Split Bolt Connector; Minimum of (2) each #6 stranded; Maximum of (2) each #2 stranded	EA	0.10
961-10	Split Bolt Connector; Minimum of (2) each #4 stranded; Maximum of (2) each 1/0 stranded	EA	N/A
961-2/0	Split Bolt Connector; Minimum of (2) each #2 solid; Maximum of (2) each 2/0 stranded	EA	0.20
961-3/0	Split Bolt Connector; Minimum of (2) each #1 stranded; Maximum of (2) each 3/0 stranded	EA	0.40
961-250	Split Bolt Connector; Minimum of (2) each #1 stranded; Maximum of (2) each 250 MCM stranded	EA	0.40
961-500	Split Bolt Connector; Minimum of (2) each 2/0 stranded; Maximum of (2) each 500 MCM stranded	EA	0.80
961-750	Split Bolt Connector; Minimum of (2) each 4/0 stranded; Maximum of (2) each 750 MCM	EA	1.70

## Lugs - Mechanical Bonding (GC-MLUG-01)

allG offers Mechanical Bonding Lugs with 3/8" & 9/16" bolt holes. These lugs are available in bronze or aluminum, depending on your bonding needs. Holes may be modified for other sizes.

Item #	Description	Unit	Wt (lb)
1110	Bonding Lug; Bronze; 3/8" bolt hole; Fits lightning conductor range 129 to 268	EA	0.50
1110-1	Bonding Lug; Bronze; 9/16" bolt hole; Fits lightning conductor range 129 to 268	EA	0.50
A1110	Bonding Lug; aluminum; 3/8" bolt hole; fits lightning conductor range A124 to A288	EA	0.30
A1110-1	Bonding Lug; Aluminum; 9/16" bolt hole; Fits lightning conductor range A124 to A288	EA	0.30



Typical Application

## Lugs - Secondary Mechanical Bonding (GC-MLUG-03)

allG offers Secondary Mechanical Bonding Lugs with 1/4" bolt hole for easy fitting; making your secondary bonding easy! They are also available in a variety of materials, depending on your jobsite needs.

Item #	Description	Unit	Wt (lb)
1140	Secondary Bonding Lug; Copper; 1/4" bolt hole; Fits secondary lightning conductor range 60-100 to 14-100; UL Listed	EA	0.18
1140T	Secondary Bonding Lug; Tinned copper; 1/4" bolt hole; Fits secondary lightning conductor range 60-100 to 14-100; UL Listed	EA	0.18
A1140	Secondary Bonding Lug; Aluminum; 1/4" bolt hole; Fits secondary lightning conductor range A40-100 to A14-100; UL Listed	EA	0.11
1140-316	Secondary Bonding Lug; Copper; 1/4" bolt hole; Fits secondary lightning conductor range 60-100 to 14-100; Includes Grade 316 stainless steel hardware; UL Listed	EA	0.18
A1140-316	Secondary Bonding Lug; Aluminum; 1/4" bolt hole; Fits secondary lightning conductor range A40-100 to A14-100; Includes Grade 316 stainless steel hardware; UL Listed	EA	0.11

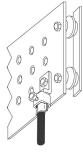
## Lugs - Copper Single Hole Solderless (GC-MLUG-04)

allG offers Copper, Single Hole, Soderless Lugs that are used to attach ground conductors to ground bars, or any type of metal object. The lug are made of electrolytic copper.

Description	Unit	Wt (lb)
Solderless Lug; Copper; (1) 1/4" mounting hole; Fits grounding conductor range #8 solid to #2 stranded	EA	0.10
Solderless Lug; Copper; (1) 1/4" mounting hole; Fits grounding conductor range #6 solid to 1/0 stranded	EA	0.10
Solderless Lug; Copper; (1) 5/16" mounting hole; Fits grounding conductor range #2 solid to 4/0 stranded	EA	0.20
Solderless Lug; Copper; (1) 3/8" mounting hole; Fits grounding conductor range 4/0 solid to 500 MCM	EA	0.80
	range #8 solid to #2 stranded Solderless Lug; Copper; (1) 1/4" mounting hole; Fits grounding conductor range #6 solid to 1/0 stranded Solderless Lug; Copper; (1) 5/16" mounting hole; Fits grounding conductor range #2 solid to 4/0 stranded Solderless Lug; Copper; (1) 3/8" mounting hole; Fits grounding conductor	Solderless Lug; Copper; (1) 1/4" mounting hole; Fits grounding conductor range #8 solid to #2 stranded       EA         Solderless Lug; Copper; (1) 1/4" mounting hole; Fits grounding conductor range #6 solid to 1/0 stranded       EA         Solderless Lug; Copper; (1) 5/16" mounting hole; Fits grounding conductor range #2 solid to 4/0 stranded       EA         Solderless Lug; Copper; (1) 5/16" mounting hole; Fits grounding conductor range #2 solid to 4/0 stranded       EA         Solderless Lug; Copper; (1) 3/8" mounting hole; Fits grounding conductor       EA



Item #A1140



Typical Application

**Typical Application** 

For updated information, visit allGfab.com

allG offers Copper, Two Hole, Gounding Lugs that are made of copper for superior conductivity. The lugs are excellent for attaching conductors to ground bars or any type of metal object.

P: 800.950.7960 | sales@allGfab.com

Item #	Description	Unit	Wt (lb)
1163	Lug; copper; (2) 3/8" mounting holes on 1" spacing; fits grounding conductor range #6 solid to #2 stranded	EA	0.30
1164	Lug; copper; (2) 17/32" mounting holes on 1-3/4" spacing; fits grounding conductor range #6 solid to 2/0 stranded	EA	0.40
1165	Lug; copper; (2) 17/32" mounting holes on 1-3/4" spacing; fits grounding conductor range 2/0 solid to 250 MCM	EA	0.70

## Lugs - Heavy Duty Mechanical Bonding with 4" of Contact (GC-MLUG-08)

allG offers Heavy Duty Mechanical Bonding Lugs that are ideal for primary cable to metal surface bonding. They have over four square inches of contact, include stainless steel bolts, and are available in aluminum or bronze, depending on your jobsite need.

Item #	Description	Unit	Wt (lb)
1112	Lug; Bronze; Heavy duty; 4" of surface contact; Fits grounding conductor range #2 to 3/0; Fits lightning conductor range 129 to 228	EA	0.64
A1112	Lug; heavy duty; aluminum; 4" of surface contact; fits lightning conductor range A124 to A237	EA	0.24

## Exothermic Lugs (GC-EXLUG)

allG offers a variety of configurations of exothermic lugs which include offset, straight, and curved lugs in one-hole and two-hole set-ups. Other configurations are available upon request.

0			
Item #	Description	Unit	Wt (lb)
38-4152-00	Exothermic Lug; Tinned copper; Offset; 2-hole; 1/8" x 1"	EA	0.20
38-4155-00	Exothermic Lug; Tinned copper; Offset; 2-hole; 3/16" x 1"	EA	0.73
38-4167-00	Exothermic Lug; Tinned copper; Offset; 2-hole; 3/8" x 1-1/2"	EA	2.18
38-4200-00	Exothermic Lug; Copper; Straight; 1-hole; 1/8" x 1"	EA	N/A
38-4202-00	Exothermic Lug; Tinned copper; Straight; 2-hole; 1/8" x 1"	EA	0.48

## Guy Wire Ground Clamps - Tinned Bronze (GC-GWC-01)

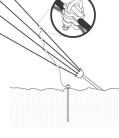
allG offers Tinned Bronze Guy Wire Ground Clamps that are ideal for attaching grounding conductor to tower guy wires. The clamps have 2 extra jam nuts for a secure connection.

Item #	Description	Unit	Wt (lb)
990	Guy Wire Grounding Clamp; Tinned bronze; 3/8" through 1-1/8"; Fits conductor sizes 0.162 to 0.528	EA	1.10



Item #990

Item #1311



Typical Application

## Guy Wire Ground Clamps - U-Bolt Parallel (GC-GWC-03)

allG offers U-Bolt Guy Wire Ground Clamps that are a tinned bronze, parallel connector. Specifically configured to be a guy wire ground clamp, these U-Bolts style clamps are equipped with jam nuts to ensure an excellent connection. The U-Bolt and hardware are made of stainless steel.

Item #	Description	Unit	Wt (lb)
1311	U-Bolt Parallel Guy Wire Ground Clamp; Tinned bronze; Fits guy wire sizes 1/4" to 7/8"; Fits grounding conductor range #6 solid to 4/0 stranded	EA	0.60




Item #1163

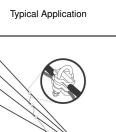
Typical Application



Item #1112







Da





For updated information, visit allGfab.com



## Guy Wire Ground Clamps - Tinned Bronze Two Bolt (GC-GWC-04)

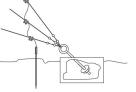
allG offers Tinned Bronze Two-Bolt Guy Wire Ground Clamps that are a cast, tinned bronze, parallel connector. These clamps are designed for attaching cable-to-cable, cable-to-rod, or rod-to-rod, and are ideal for attaching grounding conductor to tower guy wires. The clamps include jam nuts and have 2" of contact on each conductor.

Item #	Description	Unit	Wt (lb)
905-2	Parallel Guy Wire Ground Clamp; Tinned bronze; Two-bolt; Heavy duty; Includes (2) extra nuts; Fits guy wire sizes 3/8" to 3/4"; Fits grounding conductor range 0.162 to 0.528	EA	0.50



Item #905-2

P: 800.950.7960 | sales@allGfab.com



Typical Application

## Guy Wire Ground Clamps - Parallel (GC-GWC-06)

allG offers Parallel Guy Wire Clamps that can be used for connecting two different conductors, such as copper and galvanized steel.

Item #	Description

Item #	Description	Unit	Wt (lb)
901	Parallel Guy Wire Ground Clamp; bronze; includes jam nut; fits conductor range 0.292 to 0.528	EA	0.40
901T	Parallel Guy Wire Ground Clamp; tinned bronze; includes jam nut; fits conductor range 0.292 to 0.528	EA	0.40
901G	Parallel Guy Wire Ground Clamp; bronze; includes 1/2" galvanized hardware; fits conductor range 0.292 to 0.528	EA	0.40
901GT	Parallel Guy Wire Ground Clamp; tinned bronze; includes 1/2" galvanized hardware; fits conductor range 0.292 to 0.528	EA	0.40

#### Waveguide Ladder Support Clamp (GC-CONSP-01)

allG offers Waveguide Ladder Support Clamps that are cast, tinned bronze connectors. These clamps are ideal for securing ground conductors to ladder supports.

Item #	Description	Unit	Wt (lb)
940-5	Waveguide Ladder Support Clamp; tinned bronze; fits conductor sizes 0.162 to 0.528	EA	0.30





Item #901

Item #940-5

Typical Application

## Fence Ground Clamps (GC-CONSP-04)

allG offers Fence Ground Clamps that include a clasp and stainless steel hardware. The clasp may be rotated to allow the conductor to be routed in a straight line on cyclone fences. These clamps are available in bronze or aluminum.

Item #	Description	Unit	Wt (lb)
2553	Fence Ground Clamp; Bronze; Adjustable; Overall size is 1-1/4" x 1-1/2"; Fits conductor sizes 0.162 to 0.500	EA	0.10
A2553	Fence Ground Clamp; aluminum; Adjustable; Overall size is 1-1/4" x 1-1/2"; Fits conductor sizes 0.162 to 0.500	EA	0.10



Typical Application

#### Beam Clamps - Malleable Iron (GC-CONSP-05)

allG offers Malleable Iron Beam Clamps that are ideal for use on a beam, girder, or other structural members. Each clamp has two tapped mounting holes.

Item #	Description	Unit	Wt (lb)
2590	Iron Beam Clamp; Zinc plated; 2"; Malleable; 3/8"-16 tapped holes; 3/4" maximum plate thickness	EA	0.70
2591	Iron Beam Clamp; Zinc plated; 1"; Malleable; 1/4"-20 tapped holes; 11/16" maximum plate thickness	EA	0.20



Item #2590

## **Grounding Materials**

#### Beam Clamps with Conductor Support (GC-CONSP-06)

allG offers Beam Clamps with Conductor Supports that are galvanized, malleable. iron support clamps with tinned copper loops and stainless steel hardware. Connects to objects up to 11/16" thick.

Item #	Description	Unit	Wt (lb)
2595	Beam Clamp; Includes tinned loop clip; Fits 11/16" thick surface; loop fits conductor sizes 0.375 to 0.528	EA	0.20
2595-1	Beam Clamp with 3872 Insulator and 2450 Loop Clip - Fits 11/16" Thick Surface	EA	0.40
2595-2	Beam Clamp with 3872 Insulator and 2405 Rubber Insulated SS Loop Clip - Fits 11/16" Thick Surface	EA	0.40

#### Pipe Clamps - Brass Heavy Duty (GC-PCLMP-01)

allG offers Heavy Duty Pipe Clamps made of brass that are ideal for connecting conductors to water pipes or ground rods. They fit 1-3/4" NEMA lugs and include 1/2" mounting hardware.

Description	Unit	Wt (lb)
Water Pipe Clamp; brass; 1/4" x 4"; fits 3/4" to 1-7/8" OD	EA	4.50
Water Pipe Clamp; brass; 1/4" x 4"; fits 1-7/8" to 2-1/4" OD	EA	5.30
Water Pipe Clamp; brass; 1/4" x 4"; fits 2-1/8" to 2-1/2" OD	EA	5.50
Water Pipe Clamp; brass; 1/4" x 4"; fits 2-7/16" to 3-3/8" OD	EA	5.70
Water Pipe Clamp; brass; 1/4" x 4"; fits 3-1/8" to 3-7/8" OD	EA	6.50
Water Pipe Clamp; brass; 1/4" x 4"; fits 3-7/8" to 4-3/4" OD	EA	7.20
Water Pipe Clamp; brass; 1/4" x 4"; fits 3-3/4" to 5" OD	EA	8.00
Water Pipe Clamp; brass; 1/4" x 4"; fits 5-1/2" to 6-3/8" OD	EA	9.10
	Water Pipe Clamp; brass; 1/4" x 4"; fits 3/4" to 1-7/8" OD           Water Pipe Clamp; brass; 1/4" x 4"; fits 1-7/8" to 2-1/4" OD           Water Pipe Clamp; brass; 1/4" x 4"; fits 2-1/8" to 2-1/2" OD           Water Pipe Clamp; brass; 1/4" x 4"; fits 2-7/16" to 3-3/8" OD           Water Pipe Clamp; brass; 1/4" x 4"; fits 3-1/8" to 3-7/8" OD           Water Pipe Clamp; brass; 1/4" x 4"; fits 3-1/8" to 3-7/8" OD           Water Pipe Clamp; brass; 1/4" x 4"; fits 3-7/8" to 4-3/4" OD           Water Pipe Clamp; brass; 1/4" x 4"; fits 3-3/4" to 5" OD	Water Pipe Clamp; brass; 1/4" x 4"; fits 3/4" to 1-7/8" OD         EA           Water Pipe Clamp; brass; 1/4" x 4"; fits 1-7/8" to 2-1/4" OD         EA           Water Pipe Clamp; brass; 1/4" x 4"; fits 2-1/8" to 2-1/2" OD         EA           Water Pipe Clamp; brass; 1/4" x 4"; fits 2-7/16" to 3-3/8" OD         EA           Water Pipe Clamp; brass; 1/4" x 4"; fits 3-1/8" to 3-7/8" OD         EA           Water Pipe Clamp; brass; 1/4" x 4"; fits 3-1/8" to 3-7/8" OD         EA           Water Pipe Clamp; brass; 1/4" x 4"; fits 3-1/8" to 3-7/8" OD         EA           Water Pipe Clamp; brass; 1/4" x 4"; fits 3-7/8" to 4-3/4" OD         EA           Water Pipe Clamp; brass; 1/4" x 4"; fits 3-3/4" to 5" OD         EA

#### Gas Pipe Ground Clamps (GC-PCLMP-02)

allG offers Gas Pipe Ground Clamps that fit a variety of sizes of pipe or stranded conductors and offering a convenient grounding source.

	5 5		
Item #	Description	Unit	Wt (lb)
1306-1	Gas Pipe Ground Clamp; Cast bronze; Fits 1/2" thru 1" OD pipe & #10 thru #2 stranded conductors; Includes stainless steel hardware	EA	0.20
1306-2	Gas Pipe Ground Clamp; Cast bronze; Fits 1-1/4" thru 2" OD pipe & #10 thru #2 stranded conductors; Includes stainless steel hardware	EA	0.60
1306-4	Gas Pipe Ground Clamp; Cast bronze; Fits 2-1/2" thru 4" OD pipe & #10 thru #4 stranded conductors; Includes stainless steel hardware	EA	1.00

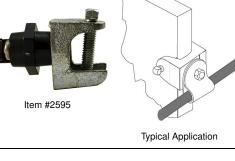
Item #1306-1

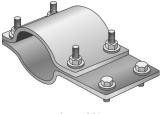
#### Water Pipe Ground Clamps (GC-PCLMP-03)

allG offers Water Pipe Ground Clamps that fit a variety of sizes of pipe or stranded conductors and offer a convenient grounding source.

Item #	Description	Unit	Wt (lb)
1305-1	Water Pipe Ground Clamp; Cast bronze; Fits 1/2" thru 1" IPS pipe & #10 thru #2 stranded conductors	EA	0.20
1305-2	Water Pipe Ground Clamp; Cast bronze; Fits 1-1/4" thru 2-3/8" IPS pipe & #10 thru #2 stranded conductors	EA	0.60
1305-4	Water Pipe Ground Clamp; Cast bronze; Fits 2-1/2" thru 4" OD pipe & #10 thru #2 stranded conductors	EA	1.00







Item #951




#### AGE - 8' Vertical (GC-AGE-01-01)

The Advanced Grounding Electrode (AGE) is an allG trademarked product. It is a chemically enhanced grounding electrode system. Each AGE kit includes the following components: 12" long, double wall, high-traffic area test well; a copper AGE electrode; a 4', exothermically welded tail; allG ground enhancement material; and specially formulated starter material. Ground Resistance Enhancement Material and Recharge Materials are also available. Special rod lengths, conductor sizes, and tail lengths are available upon request. allG manufactured chemical ground rods meet or exceed UL 467 standards.

Item #	Description	Unit	Wt (lb)
3450	Vertical Advanced Grounding Electrode Kit Assembly; 4/0 bare tail; 8'	EA	303.00
3450-02G	Vertical Advanced Grounding Electrode Kit Assembly; #2 stranded green insulated tail; 8'	EA	303.00
3450-02ST	Vertical Advanced Grounding Electrode Kit Assembly; #2 solid tinned tail; 8'	EA	303.00
3450-168	Vertical Advanced Grounding Electrode Kit Assembly; 168 28 strands of 16 ga copper tail; 8'	EA	303.00
3450-30	Vertical Advanced Grounding Electrode Kit Assembly; 3/0 stranded bare copper tail; 8'	EA	303.00
3450-20	Vertical Advanced Grounding Electrode Kit Assembly; 2/0 bare copper tail; 8'	EA	303.00
3450-228	Vertical Advanced Grounding Electrode Kit Assembly; 28 strands of 14 ga copper tail; 8'	EA	303.00
3450-250	Vertical Advanced Grounding Electrode Kit Assembly; 250 MCM copper tail; 8'	EA	303.00
3450-40G	Vertical Advanced Grounding Electrode Kit Assembly; 4/0 green insulated copper tail; 8'	EA	303.00
3450-40T	Vertical Advanced Grounding Electrode Kit Assembly; 4/0 stranded tinned copper tail; 8'	EA	303.00
3450-500	Vertical Advanced Grounding Electrode Kit Assembly; 500 MCM copper tail; 8'	EA	303.00



P:800.950.7960 | sales@allGfab.com



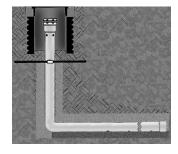
Typical Application

#### AGE - 8' Horizontal (GC-AGE-01a-01)

The Advanced Grounding Electrode (AGE) is an allG trademarked product. It is a chemically enhanced grounding electrode system. Each AGE kit includes the following components: 12" long, double wall, high-traffic area test well; a copper AGE electrode; a 4', exothermically welded tail; allG ground enhancement material; and specially formulated starter material. Ground Resistance Enhancement Material and Recharge Materials are also available. Special rod lengths, conductor sizes, and tail lengths are available upon request. Rods listed have a 30" neck length. Neck lengths are also available in 18" and 24". Specify neck length. allG manufactured chemical ground rods meet or exceed UL 467 standards.

Item #	Description	Unit	Wt (lb)
3459	Horizontal Advanced Grounding Electrode Kit Assembly; 4/0 bare copper tail; 8'	EA	303.00
3459-02G	Horizontal Advanced Grounding Electrode Kit Assembly; #2 stranded green insulated copper tail; 8'	EA	303.00
3459-02ST	Horizontal Advanced Grounding Electrode Kit Assembly; #2 solid tinned copper tail; 8'	EA	303.00
3459-168	Horizontal Advanced Grounding Electrode Kit Assembly; 168 28 strands of 16 ga copper tail; 8'	EA	303.00
3459-30	Horizontal Advanced Grounding Electrode Kit Assembly; 3/0 stranded bare copper tail; 8'	EA	303.00
3459-18N-02ST	Horizontal Advanced Grounding Electrode Kit Assembly; #2 solid tinned copper tail; 18" neck; 8'	EA	303.00
3459-18N-40	Horizontal Advanced Grounding Electrode Kit Assembly; 4/0 stranded copper tail; 18" neck; 8'	EA	303.00
3459-20	Horizontal Advanced Grounding Electrode Kit Assembly; 2/0 bare copper tail; 8'	EA	303.00
3459-228	Horizontal Advanced Grounding Electrode Kit Assembly; 28 strands of 14 ga copper tail; 8'	EA	303.00
3459-24N-40	Advanced Grounding Electrode (AGE) Kit Assembly; Horizontal; 8' with 24" neck; 4 ft 4/0 bare copper tail	EA	303.00
3459-250	Horizontal Advanced Grounding Electrode Kit Assembly; 250 MCM copper tail; 8'	EA	303.00
3459-40G	Horizontal Advanced Grounding Electrode Kit Assembly; 4/0 green insulated copper tail; 8'	EA	303.00
3459-40T	Horizontal Advanced Grounding Electrode Kit Assembly; 4/0 stranded tinned copper tail; 8'	EA	303.00
3459-500	Horizontal Advanced Grounding Electrode Kit Assembly; 500 MCM copper tail; 8'	EA	303.00





Typical Application

# **Grounding Materials**

#### AGE Recharge Material (GC-AGE-02)

The Advanced Grounding Electrode (AGE) is an allG trademarked product. The Recharge Kit comes complete with the necessary chemicals to refill the AGE chemical ground rod. Available in quantities to match the length of the vertical and horizontal ground rod.

Item #	Description	Unit	Wt (lb)
3490-8	AGE Chemical Recharge Material; for 8' rod	EA	16.00
3490-10	AGE Chemical Recharge Material; for 10' rod	EA	20.00
3490-12	AGE Chemical Recharge Material; for 12' rod	EA	24.00
3490-14	AGE Chemical Recharge Material; for 14' rod	EA	28.00
3490-16	AGE Chemical Recharge Material; for 16' rod	EA	32.00
3490-20	AGE Chemical Recharge Material; for 20' rod	EA	41.00



#### AGE Starter Kit (GC-AGE-GE-01)

The Advanced Grounding Electrode (AGE) is an allG trademarked product. The AGE Starter Kit includes loose fill natural organic material designed to help distribute the AGE chemistry consistently into the surrounding earth.

Item #	Description	Unit	Wt (lb)
3541	AGE Starter Kit; Includes starter mixture & 10 lbs of recharge	EA	27.25

#### AGE - Ground Enhancement Material (GC-AGE-GE-02)

allG offers Ground Enhancement Material that is an economical, low-resistivity grounding backfill. The material creates a positive, low-resistance connection between the grounding system and the earth.

Item #	Description	Unit	Wt (lb)
3520	Ground Enhancement Material; 25 lbs	EA	25.00

#### Bentonite Clay (GC-AGE-GE-03)

allG offers Bentonite Clay which is is a natural clay that is hydroscopic and has very low resistivity.

Item #	Description	Unit	Wt (lb)
3530	Bentonite Back Fill; 25 lbs; Requires 50 lbs/cubic foot	EA	25.00



Item# 3530







Item# 3520

P: 800.950.7960 | sales@allGfab.com



#### Carbo 60 - Coke Breeze (GC-AGE-GE-04)

allG offers Carbo 60 Coke Breeze. The 50-pound bag features high-quality, engineered materials with high conductivity, resistance to corrosive environments, and easy pouring and filling.

Item #	Description	Unit	Wt (lb)
3510	Carbo 60 Coke Breeze; 50 lbs; 60 lbs/cubic foot	EA	50.00





Item# 2902CC-8

#### Ground Rods - Copper Clad Standard (GC-GROD-01)

allG offers Copper Clad Standard Ground Rods with no threads. The copper is moleculary bonded to nickel-sealed, high-strength steel cores. The cold-rolled threads have continuous, unbroken grain flows that are stronger than cut threads. They resist corrosion better than galvanized rods, allowing for a 30-year service life in most soils. The state-of-the-art manufacturing process ensures uniform plating thickness. The rods meet or exceed the requirements of ANSI/UL 467-1984, CSA, and ANSI/NEMA GR-1.

Item #	Description	Unit	Wt (lb)
2901CC-8	Ground Rod; Copper clad; Full size; UL 467 compliant; UL listed; 1/2" x 8'; (2902)	EA	5.00
2902CC-8	Ground Rod; Copper clad; UL 467 compliant; UL listed; 5/8" x 8'; (2908)	EA	6.55
2902CC-10	Ground Rod; Copper clad; No threads; UL 467 compliant; UL listed; 5/8" x 10'; (2920)	EA	8.40
2903CC-8	Ground Rod; Copper clad; UL 467 compliant; UL listed; 3/4" x 8'; (2940)	EA	9.70
2903CC-10	Ground Rod; Copper clad; No threads; UL 467 compliant; UL listed; 3/4" x 10'; (2960)	EA	12.10
2904CC-10	Ground Rod; Copper clad; No threads; UL 467 compliant; 1" x 10'; (2980)	EA	23.00
2913CC-10	Ground Rod; Copper clad; 13 mils thick; UL 467 compliant; UL listed; 5/8" x 10'	EA	N/A

#### Ground Rods - Copper Clad Sectional (GC-GROD-01a)

allG offers Copper Clad Sectional Ground Rods that are ideal for use when it is necessary to deep-drive rods. The cold-rolled threads are stronger than cut threads. The rods have 1-1/2" thread at both ends. allG manufactured ground rods meet or exceed UL 467 standards.

Item #	Description	Unit	Wt (lb)
2902CC-10S	Ground Rod; Copper clad; Sectional; UL 467 compliant; UL listed; 5/8" x 10'; (2921)	EA	8.40
2903CC-8S	Ground Rod; Copper clad; Sectional; UL 467 compliant; UL listed; 3/4" x 8'; (2941)	EA	9.70
2903CC-10S	Ground Rod; Copper clad; Sectional; UL 467 compliant; UL listed; 3/4" x 10'; (2961)	EA	12.10
2904CC-10S	Ground Rod; Copper clad; Sectional; UL 467 compliant; UL listed; 1" x 10'; (2981)	EA	23.00

#### Ground Rods - Solid Copper (GC-GROD-02)

allG offers Solid Copper Ground Rods that resist corrosion better than galvanized rods, allowing for a long service life in most soils. These ground rods are solid copper. allG manufactured ground rods meet or exceed UL 467 standards.

Item #	Description	Unit	Wt (lb)
2901-8	Ground Rod; Solid copper; UL listed; 1/2" x 8'; (2901)	EA	6.09
2901-10	Ground Rod; Solid copper; UL listed; 1/2" x 10'; (2906)	EA	7.61
2902-8	Ground Rod; Solid copper; UL listed; 5/8" x 8'; (2909)	EA	9.51
2902-10	Ground Rod; Solid copper; UL listed; 5/8" x 10'; (2919)	EA	11.89
2903-8	Ground Rod; Solid copper; UL listed; 3/4" x 8'; (2953)	EA	13.69
2903-10	Ground Rod; Solid copper; 3/4" x 10'; UL listed; (2959)	EA	17.12
2903-10S	Ground Rod; Solid copper; Sectional; UL listed; 3/4" x 10'; (2959-1)	EA	17.10
2904-10	Ground Rod; Solid copper; UL listed; 1" x 10'; (2979)	EA	30.43



Item #2903CC-10S

For updated information, visit allGfab.com

#### Ground Rods - Galvanized Steel Standard (GC-GROD-03)

allG offers Standard Galvanized Steel Grounds that are ideal for cathodic protection. These ground rods are solid and have no threads. allG manufactured ground rods meet or exceed UL 467 standards.

Item #	Description	Unit	Wt (lb)
2902G-8	Ground Rod; Galvanized; 5/8" x 8'; (2938)	EA	8.80
2903G-10	Ground Rod; Galvanized; Meets ANSI/NEMA GR1; 3/4" x 10'; (2978)	EA	15.90

## Ground Rods - Stainless Steel Standard (GC-GROD-04)

allG offers Standard Stainless Steel Ground Rods that feature solid stainless steel or an extended service life, and ideal for use in highly corrosive soils. No threads. allG manufactured ground rods meet or exceed UL 467 standards.

Item #	Description	Unit	Wt (lb)
2901SS-10	Ground Rod; 304 stainless steel; UL listed; 1/2" x 10'; (2904)	EA	6.60
2902SS-8	Ground Rod; 304 stainless steel; UL listed; 5/8" x 8'; (2925)	EA	8.00
2902SS-10	Ground Rod; 304 stainless steel; UL listed; 5/8" x 10'; (2926)	EA	10.00
2902SS-12	Ground Rod; 304 stainless steel; UL listed; 5/8" x 12'; (2935)	EA	12.50
2903SS-8	Ground Rod; 304 stainless steel; UL listed; 3/4" x 8'; (2945)	EA	12.00
2903SS-10	Ground Rod; 304 stainless steel; UL listed; 3/4" x 10'	EA	15.00
2903SS-316-10	Ground Rod; 316 stainless steel; UL listed; 3/4" x 10'; (2966-316)	EA	15.00
2903SS-12	Ground Rod; 304 stainless steel; UL listed; 3/4" x 12'; (2975)	EA	18.00
2904SS-10	Ground Rod; 304 stainless steel; UL listed; 1" x 10'; (2986)	EA	26.70

#### Ground Rods - Stainless Steel Sectional (GC-GROD-04a)

allG offers Stainless Steel Sectional Ground Rods that are used to reduce ground resistance in poor soils such as sand and gravel. These ground rods include 1-1/2" of thread at both ends. allG manufactured ground rods meet or exceed UL 467 standards.

Item #	Description	Unit	Wt (lb)
2901SS-10S	Ground Rod; 304 stainless steel; Sectional; UL listed; 1/2" x 10'; (2907)	EA	6.60
2902SS-8S	Ground Rod; 304 stainless steel; Sectional; UL listed; 5/8" x 8'; (2925-2)	EA	8.00
2902SS-10S	Ground Rod; 304 stainless steel; Sectional; UL listed; 5/8" x 10'; (2928)	EA	10.00
2902SS-12S	Ground Rod; 304 stainless steel; Sectional; UL listed; 5/8" x 12'; (2937)	EA	12.50
2903SS-4S	Ground Rod; 304 stainless steel; Sectional; UL listed; 3/4" x 4'; (2949)	EA	6.00
2903SS-5S	Ground Rod; 304 stainless steel; Sectional; UL listed; 3/4" x 5'; (2968-5)	EA	7.40
2903SS-8S	Ground Rod; 304 stainless steel; Sectional; UL listed; 3/4" x 8'; (2947)	EA	12.00
2903SS-10S	Ground Rod; 304 stainless steel; Sectional; UL listed; 3/4" x 10'	EA	15.00
2903SS-12S	Ground Rod; 304 stainless steel; Sectional; UL listed; 3/4" x 12'; (2977)	EA	18.00
2904SS-10S	Ground Rod; 304 stainless steel; Sectional; UL listed; 1" x 10'; (2988)	EA	26.70

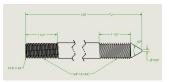
### Ground Rods - Stainless Steel Threaded (GC-GROD-04b)

allG offers Stainless Steel Threaded Ground Rods that are used to reduce ground resistance in poor soils such as sand and gravel. These rods include 1-1/2" of thread at top end only. allG manufactured ground rods meet or exceed UL 467 standards.

Item #	Description	Unit	Wt (lb)
2901SS-10T	Ground Rod; 304 stainless steel; Threaded; UL listed; 1/2" x 10'; (2903)	EA	6.60
2902SS-10T	Ground Rod; 304 stainless steel; Threaded; UL listed; 5/8" x 10'; (2927)	EA	10.00
2902SS-12T	Ground Rod; 304 stainless steel; Threaded; UL listed; 5/8" x 12'; (2936)	EA	12.50
2903SS-8T	Ground Rod; 304 stainless steel; Threaded; UL listed; 3/4" x 8'; (2946)	EA	12.00
2903SS-10T	Ground Rod; 304 stainless steel; Threaded; 1-1/2" of threads at top only; UL listed; 3/4" x 10'	EA	15.00
2903SS-12T	Ground Rod; 304 stainless steel; UL listed; 3/4" x 12'; (2976)	EA	18.00
2904SS-10T	Ground Rod; 304 stainless steel; Threaded; UL listed; 1" x 10'; (2987)	EA	26.70

Item# 2901SS-10

Item #2902G-8



Item #2903SS-10S



Item #

3040-58

3040-34

3040-1

3050-12

3050-58

3050-34

3050-1

#### P: 800.950.7960 | sales@allGfab.com



Inside View

## **Grounding Materials**

#### Ground Rod Driving Sleeve (GC-GROD-05)

allG offers Ground Rod Driving Sleeves that are used to prevent damage to the top of the ground rod when driving into position. For use with standard rods only.

Item #	Description	Unit	Wt (lb)
3070-58	Ground Rod Driving Sleeve; 5/8"	EA	1.30
3070-34	Ground Rod Driving Sleeve; 3/4"	EA	1.30

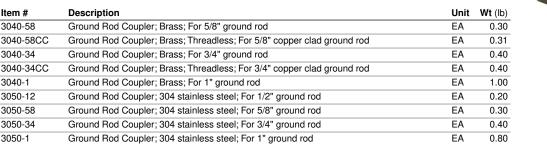
## Ground Rod Couplers (GC-GROD-06)

allG offers Ground Rod Couplers that are ideal for use when connecting threaded or sectional ground rods.

Item #3040-58

Item #3050-58

Item #3070-34





Item #3060-58

#### Ground Rod Drive Studs (GC-GROD-07)

allG offers Ground Rod Drive Studs that are heavy duty steel and ideal for driving threaded or sectional ground rods. The stud is screwed into the coupler for driving.

Item #	Description	Unit	Wt (lb)
3060-58	Ground Rod Drive Stud; Heavy duty; Steel; Hex cap; 5/8"	EA	0.20
3060-34	Ground Rod Drive Stud; Steel; Heavy duty; Hex cap; 3/4"	EA	0.30
3060-1	Ground Rod Drive Stud; Heavy duty; Steel; Hex cap; 1"	EA	1.00

## **Grounding Materials**

#### Rebar Bonding Ground Assembly (LP-TWTR-07)

allG offers Rebar Bonding Ground Assembly that includes 4' of copper/tinned copper conductor exothermically welded or mechanically bolted to 4' of #5 (5/8" diameter) reinforcing steel. The assembly may be wire-tied to the reinforcing steel in foundations, footings, or concrete slabs. Other sizes available upon request.

Item #	Description	Unit	Wt (lb)
2398-168-4	Rebar Bonding Ground Assembly; Mechanically clamped; (4') 28-strand of 16 ga Class I copper tail	EA	6.00
2398-228-4	Rebar Bonding Ground Assembly; mechanically clamped; 28 strands of 14 ga Class II copper tail (4')	EA	6.90
2398-4/0-4	Rebar Bonding Ground Assembly; Mechanically clamped; 4/0 copper tail (4')	EA	7.00
2399-168-4	Rebar Bonding Ground Assembly; exothermically welded; 28 strands of 16 ga copper tail (4')	EA	5.15
2399-168T-4	Rebar Bonding Ground Assembly; exothermically welded; 28 strands of 16 ga tinned copper tail (4')	EA	5.15
2399-228-4	Rebar Bonding Ground Assembly; exothermically welded; 28 strands of 14 ga Class II copper tail (4')	EA	5.90
2399-228T-4	Rebar Bonding Ground Assembly; exothermically welded; 28 strands of 14 ga Class II tinned copper tail (4')	EA	5.90
2399-2STR-4	Rebar Bonding Ground Assembly; exothermically welded; #2 stranded copper tail (4')	EA	5.42
2399-2STRT-4	Rebar Bonding Ground Assembly; exothermically welded; #2 stranded tinned copper tail (4')	EA	5.42
2399-2STR-10	Rebar Bonding Ground Assembly; exothermically welded; #2 stranded copper tail (10')	EA	6.20
2399-1/0-4	Rebar Bonding Ground Assembly; exothermically welded; 1/0 copper tail (4')	EA	5.50
2399-2/0-4	Rebar Bonding Ground Assembly; exothermically welded; 2/0 copper tail (4')	EA	6.00
2399-2/0-10	Rebar Bonding Ground Assembly; exothermically welded; 2/0 copper tail (10')	EA	2.50
2399-3/0-4	Rebar Bonding Ground Assembly; exothermically welded; 3/0 copper tail (4')	EA	6.45
2399-3/0-8	Rebar Bonding Ground Assembly; exothermically welded; 3/0 copper tail (8')	EA	8.50
2399-3/0-15	Rebar Bonding Ground Assembly; exothermically welded; 3/0 copper tail (15')	EA	12.15
2399-3/0-20	Rebar Bonding Ground Assembly; exothermically welded; 3/0 copper tail (20')	EA	14.75
2399-3/0T-4	Rebar Bonding Ground Assembly; exothermically welded; 3/0 tinned copper tail (4')	EA	6.50
2399-4/0-4	Rebar Bonding Ground Assembly; exothermically welded; 4/0 copper tail (4')	EA	7.00
2399-4/0-10	Rebar Bonding Ground Assembly; exothermically welded; 4/0 copper tail (10')	EA	10.50
2399-4/0-15	Rebar Bonding Ground Assembly; exothermically welded; 4/0 copper tail (15')	EA	13.80
2399-4/0T-4	Rebar Bonding Ground Assembly; exothermically welded; 4/0 tinned copper tail (4')	EA	7.00
2399-4/0T-10	Rebar Bonding Ground Assembly; exothermically welded; 4/0 tinned copper tail (10')	EA	10.50
2399-500-4	Rebar Bonding Ground Assembly; exothermically welded; 500 MCM bare copper tail (4')	EA	10.50
2399-168-20	Rebar Bonding Ground Assembly; exothermically welded; 28 strands of 16 ga copper tail (20')	EA	8.80
2399-228-10	Rebar Bonding Ground Assembly; exothermically welded; 28 strands of 14 ga Class II copper tail (10')	EA	8.00
2399-350-4	Rebar Bonding Ground Assembly; exothermically welded; 350 MCM bare copper tail (4')	EA	8.50



Item #2399-168-4



Item #2398-228-4

#### Ground Rod Clamps - U-Bolt (GC-GRCLMP-04)

allG offers U-Bolt Ground Rod Clamps that are cast bronze and include stainless steel u-bolt and hardware. These ground rod clamps provide for 2 conductor connections.

Item #	Description	Unit	Wt (lb)
3021	U-Bolt Ground Rod Clamp; bronze; fits 3/8" to 3/4" max. dia. ground rod; range 0.292 to 0.528	EA	0.50



ltem #3021

Typical Application

#### Ground Rod Clamps - U-Bolt Parallel (GC-GRCLMP-01)

allG offers U-Bolt Parallel Ground Rod Clamps made of bronze or aluminum and include stainless steel u-bolts and hardware. These ground rod clamps provide for one (1) or two (2) cable/rod connections.

Item #	Description	Unit	Wt (lb)
1310	U-Bolt Parallel Ground Rod Clamp; Bronze; Fits 1/4" to 7/8" max diameter ground rod with 1 or 2 grounding conductors; Range #6 solid to 4/0 stranded	EA	0.50
A1310	U-Bolt Parallel Ground Rod Clamp; Stainless steel; Fits 3/4" max diameter ground rod with 1 or 2 grounding conductors; Range 0.162 to 0.562 max diameter	EA	0.20



For updated information, visit allGfab.com



## **Grounding Materials**

P: 800.950.7960 | sales@allGfab.com

#### Ground Rod Clamps - U-Bolt Flat Back (GC-GRCLMP-02)

allG offers U-Bolt Flat Back Ground Rod Clamps made of bronze and include stainless steel u-bolt and hardware. These ground rod clamps have 1-1/2" of rod contact and provide for one (1) or two (2) conductor connections.

Item #	Description	Unit	Wt (lb)
3020	U-Bolt Flat Back Ground Rod Clamp; Bronze; Fits 3/8" to 3/4" max diameter ground rod; Range 0.292 to 0.529; UL Listed	EA	0.70
3020-1	U-Bolt Flat Back Ground Rod Clamp; Bronze; Fits 3/8" to 1" max diameter ground rod; Range 0.292 to 0.529; UL Listed	EA	0.70



Item #3020

Typical Application

#### Ground Rod Clamps - One Bolt (GC-GRCLMP-07)

allG offers One Bolt Ground Rod Clamps made of cast bronze with a stainless steel bolt.

Item #	Description	Unit	Wt (lb)
3007	Ground Rod Clamp; Bronze; 1 bolt; 1/2"; Fits up to #2 stranded	EA	0.10
3008	Ground Rod Clamp; Bronze; 1 bolt; 5/8"; Fits up to 1/0	EA	0.10
3009	Ground Rod Clamp; Bronze; 1 bolt; 3/4"; Fits up to 1/0	EA	0.10



Item #3009

Typical Application

#### Ground Rod Clamps - Heavy Duty One Bolt (GC-GRCLMP-06)

allG offers Heavy Duty One Bolt Ground Rod Clamps made of cast bronze with a stainless steel bolt.

Item #	Description	Unit	Wt (lb)
3005	Ground Rod Clamp; heavy duty; bronze; 1 bolt; 5/8"; fits up to 4/0	EA	0.20
3006	Ground Rod Clamp; Heavy duty; Cast bronze; 1 bolt; 3/4"; Fits up to 4/0	EA	0.30



Item #3006

Typical Application

#### Ground Rod Clamps - Heavy Duty Two Bolt (GC-GRCLMP-08)

allG offers a Heavy Duty Ground Rod Clamp made of bronze and includes two (2) stainless steel bolts. These ground rod clamps provide enough contact between the rod and conductor for superior lightning protection.

Item #	Description	Unit	Wt (lb)
3010	Ground Rod Clamp; Heavy duty; Bronze; Fits 1/2" rods; Maximum conductor size 0.528	EA	0.30
3012	Ground Rod Clamp; Heavy duty; Bronze; Fits 5/8" rods; Maximum conductor size 0.528	EA	0.50
3014	Ground Rod Clamp; Bronze; Heavy duty; Fits 5/8" to 3/4" rods; Max conductor size 0.528	EA	0.50



Item #3014

Typical Application



151

P: 800.950.7960 | sales@allGfab.com

### Ground Rod Clamps - Standard Duty (GC-GRCLMP-09)

allG offers Standard Duty Ground Rod Clamps made of brass and includes two (2) stainless steel bolts. These ground rod clamps allow enough contact between rod and conductor for superior lightning protection.

For updated information, visit allGfab.com

Item #	Description	Unit	Wt (lb)
3014U	Ground Rod Clamp; Brass; Standard duty; Fits 1/2", 5/8", & 3/4" rods; Max conductor size 0.528	EA	0.32

## Ground Rod Clamps - Superior Multi-Purpose (GC-GRCLMP-03)

allG offers Superior Multi-Purpose Ground Rod Clamps that are cast bronze and include stainless steel hardware. These ground rod clamps provide enough contact between rod and conductor for superior lightning protection.

Item #	Description	Unit	Wt (lb)
3030	Superior Ground Rod Cross Run Clamp; Bronze; Fits 3/8" to 1" max diameter ground rod; Range 0.292 to 0.528	EA	0.60
3030-1	Superior Ground Rod Cross Run Clamp; Bronze; Fits 1/2" to 1-1/2" max diameter ground rod; Range 0.500 to 1.000	EA	2.10

#### Ground Receptacles without Clamp (GC-FGR-01-01)

Ground Receptacles with Clamp (GC-FGR-01-02)

Ground Receptacle; Bronze; 5/8"; Includes clamp & set screw

Ground Receptacle; Bronze; 3/4"; Includes clamp & set screw

Ground Receptacle; Bronze; Threaded for 1/2" ground rod; Includes clamp

Ground Receptacle; Bronze; Threaded for 5/8" ground rod; Includes clamp

Ground Receptacle; Bronze; Threaded for 3/4" ground rod; Includes clamp

Ground Receptacle; Bronze; 3/4"; Includes heavy duty clamp & set screw

Ground Receptacle; Bronze; Threaded for 5/8" ground rod; Includes heavy duty clamp

Ground Receptacle; Bronze; Threaded for 3/4" ground rod; Includes heavy duty clamp

a heavy-duty clamp for connections up to #4/0.

Description

Item #

3604-58

3604-34

3605-12

3605-58

3605-34

3604HD-34

3605HD-58

3605HD-34

allG offers Ground Receptacles without a Clamp that are cast bronze with brass ball type ground stud. Receptacles may be ordered threaded or with a set screw for attachment to ground rods.

Item #	Description	Unit	Wt (lb)
3602-12	Ground Receptacle; Bronze; 1/2"; Includes set screw	EA	1.70
3602-58	Ground Receptacle; Bronze; 5/8"; Includes set screw	EA	1.70
3602-34	Ground Receptacle; Bronze; 3/4"; Includes set screw	EA	1.70
3603-34	Ground Receptacle; Bronze; Threaded for 3/4" ground rod	EA	1.70

allG offers Ground Receptacles with a Clamp that are cast bronze with brass ball type ground stud. Receptacles may be ordered threaded or with a set screw for attachment to ground rods. The following 2



Unit Wt (lb)

1.90

1.90

1.90

1.90

1.90

2.00

2.00

2.00

EA

EA

EA

EA

EA

EA

FA

FA

Item #3030

Item #3602-12

Typical Application

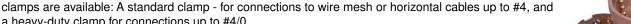
Item# 3604-12





Item #3014U

Typical Application



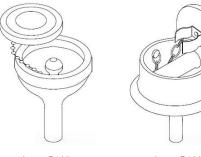


## **Grounding Materials**

#### Ground Receptacles - Exothermic (GC-FGR-EXO)

allG offers Grounding Receptacles for use in static grounding systems. They are easily connected to the grounding system conductor and/or ground rods with an exothermic weld. These receptacles are designed for simple installation.

Item #	Description	Unit	Wt (lb)
B165	Ground Receptacle; Aircraft; Copper alloy cast; 5/8" ball stud; For exothermically welded connection	EA	1.76
B166	Ground Receptacle; Combination tie-down & static; Aircraft; Copper alloy cast; 3/4" attachment bar; For exothermically welded connection	EA	4.50



Item #B165

Item #B166

#### Ground Plates - Flush Floor (GC-FGR-03)

allG offers Flush Floor Ground Plates that are cast bronze and accepts 1-3/4" NEMA lugs. Requires 4/0 Exothermic Mold for connection to cast stud.

Item #	Description	Unit	Wt (lb)
B162-2Q	Ground Plate; (2) tapped holes on 1-3/4" spacing; 4/0 stud	EA	0.72
B161-2Q	Ground Plate; (4) 3/8" tapped holes on 1" spacing; 4/0 stud	EA	1.05
B161-2QT	Ground Plate; Tinned; (4) 3/8" tapped holes on 1" spacing; 4/0 stud	EA	1.05
B164-2Q	Ground Plate; (4) 1/2" tapped holes on 1-3/4" spacing; 4/0 stud	EA	1.42



Ground Plates - Flush Floor

#### Ground Receptacle Studs (GC-FGR-02)

allG offers replacement Studs made of brass and used in floor ground receptacles and ground bars.

Item #	Description	Unit	Wt (lb)
3699-58-1234	Ground Receptacle Ball Stud; Brass; 5/8" ball diameter; 1/2-13 x 3/4" stud	EA	0.10
3699-12-T	Ground Receptacle "T" Stud; Brass; 1/2"	EA	N/A

#### Aircraft Tie Down - Copper Clad (GC-ATDA-01)

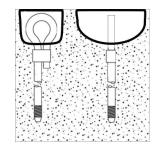
allG offers Aircraft Tie Downs which are the best quality stakes to anchor equipment to the ground.

Item #	Description	Unit	Wt (lb)
3757	Tie Down Rod; Copper clad; Threaded; 3/4" x 10'	EA	13.50
5715-TLP218	Thompson 218 Ground Rod Driver; 2-part tool to drive tie down ground rods	EA	5.00





Item #3699-58-1234



ltem #3757

Typical Application

#### Depression Mold (GC-ATDA-02)

all offers plastic Depression Molds that are ideal for deep depression concrete pours for aircraft tie down rods.

Item #	Description	Unit	Wt (lb)
3799	Depression Mold; Plastic; 3/4"	EA	0.45



Item #3799

## **Grounding Materials**

#### Vehicle Grounding (GC-VG)

allG offers Vehicle Grounding Clamps made of beryllium copper and fit for heavy duty.

Item #	Description	Unit	Wt (lb)
3390	Ground Connector/Clamp for Vehicle Grounding; Heavy duty construction; Beryllium copper; Accomodates #4 stranded flexible copper cable	EA	1.80

#### Ground Plates with Standard Bronze Connectors (GC-GPLT-01)

Ground Plates with Heavy Duty Bronze Connectors (GC-GPLT-02)

meet NEC Section 250-52.3.d ground requirements.

Description

compliant; 1' x 2'

compliant: 1' x 2'

compliant; 2' x 2'

compliant; 1.5' x 1.5

compliant; 1.5' x 1.5'

2

x 1.5'

x 1.5'

Item #

3221

3231

3241

3251

3222

3232

3242

3252

3254

allG offers Ground Plates with Bronze Connectors that are manufactured from 10 or 20 gauge copper. The plates have 1 or 2 bronze connectors, and are excellent for ground termination where ground rods do not provide the low resistance desired. \*\*Note: 10 guage plates meet the NEC Section 250-52.3.d ground requirements.

Item #	Description	Unit	Wt (lb)
3212	Ground Plate; 20 ga copper; Includes (1) standard bronze connector; UL 96 & 467 compliant; 1' x 1'	EA	1.80
3219	Ground Plate; 20 ga copper; Includes (1) standard bronze connector; UL 96 & 467 compliant; 1' x 2'	EA	3.30
3220	Ground Plate; 20 ga copper; Includes (2) standard bronze connectors; UL 96 & 467 compliant; 1' x 2'	EA	3.70
3229	Ground Plate; 20 ga copper; Includes (1) standard bronze connector; UL 96 & 467 compliant; 1.5' x 1.5'	EA	3.80
3230	Ground Plate; 20 ga copper; Includes (2) standard bronze connectors; UL 96 & 467 compliant; 1.5' x 1.5'	EA	4.20
3234	Ground Plate; 20 ga copper; Includes (1) standard bronze connector; UL 96 & 467 compliant; 2' x 2'	EA	6.30
3235	Ground Plate; 20 ga copper; Includes (2) standard bronze connectors; UL 96 & 467 compliant; 2' x 4'	EA	14.20
3239	Ground Plate; Heavy duty; 10 ga copper; Includes (1) standard bronze connector; UL 96 & 467 compliant; 1' x 2'	EA	9.10
3240	Ground Plate; Heavy duty; 10 ga copper; Includes (2) standard bronze connectors; UL 96 & 467 compliant; 1' x 2'	EA	9.50
3249	Ground Plate; Heavy duty; 10 ga copper; Includes (1) standard bronze connector; UL 96 & 467 compliant; 1.5' x 1.5'	EA	13.80
3250	Ground Plate; Heavy duty; 10 ga copper; Includes (2) standard bronze connectors; UL 96 & 467 compliant; 1.5' x 1.5'	EA	14.60

allG offers Ground Plates with Heavy Duty Connectors manufactured from either 10 or 20 gauge copper. The plates have either 1 or 2 bronze, 8-square inch bonding plates for conductor connectors. Each connector will accept 1 or 2 conductors parallel or perpendicular to the plate. Excellent for ground termination

where ground rods are impractical or do not provide the low resistance desired. \*\*Note: 10 gauge plates

Ground Plate; 20 ga copper; Includes (1) heavy duty bronze connector; UL 96 & 467 compliant; 1' x

Ground Plate; 20 ga copper; Includes (1) heavy duty bronze connector; UL 96 & 467 compliant; 1.5'

Ground Plate; Heavy duty; 10 ga copper; Includes (1) heavy duty bronze connector; UL 96 & 467

Ground Plate; Heavy duty; 10 ga copper; Includes (1) heavy duty bronze connector; UL 96 & 467

Ground Plate; 20 ga copper; Includes (2) heavy duty bronze connectors; UL 96 & 467 compliant; 1.5'

Ground Plate; Heavy duty; 10 ga copper; Includes (2) heavy duty bronze connectors; UL 96 & 467

Ground Plate; Heavy duty; 10 ga copper; Includes (2) heavy duty bronze connectors; UL 96 & 467

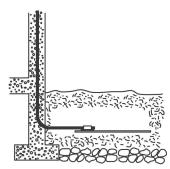
Ground Plate; Heavy duty; 10 ga copper; Includes (1) heavy duty bronze connector; UL 96 & 467

Ground Plate; 20 ga copper; with (2) heavy duty bronze connector; 1' x 2'



Item #3390

Item #3219



Typical Application



Unit

EA

EA

EA

EA

FΔ

FA

EA

EA

EA

Wt (lb)

3.50

3.90

9.50

10.80

4 20

4.50

10.10

11.60

18.00

Item #3222

Typical Application



## **Grounding Materials**

Ground Plates without Connectors (GC-GPLT-03)

allG offers Ground Plates with no connectors or holes. The plates are manufactured from solid copper.

Item #	Description	Unit	Wt (lb)
3212PO	Ground Plate; 20 ga copper; No holes or connectors; UL 96 & 467 compliant; 1' x 1'	EA	1.50
3224PO	Ground Plate; 20 ga copper; No holes or connectors; UL 96 & 467 compliant; 1' x 18"	EA	2.23
3223PO	Ground Plate; 20 ga copper; No holes or connectors; UL 96 & 467 compliant; 1' x 2'	EA	2.97
3229PO	Ground Plate; 20 ga copper; No holes or connectors; UL 96 & 467 compliant; 1.5' x 1.5'	EA	3.38
3234PO	Ground Plate; 20 ga copper; No holes or connectors; UL 96 & 467 compliant; 2' x 2'	EA	6.00
3233PO	Ground Plate; 20 ga copper; No holes or connectors; UL 96 & 467 compliant; 2' x 3'	EA	9.00
3235PO	Ground Plate; 20 ga copper; No holes or connectors; UL 96 & 467 compliant; 2' x 4'	EA	13.30
3239PO	Ground Plate; Heavy duty; 10 ga copper; No holes or connectors; UL 96 & 467 compliant; 1' x 2'	EA	8.71
3245PO	Ground Plate; Heavy duty; 10 ga copper; No holes or connectors; UL 96 & 467 compliant; 1.5' x 1.5'	EA	9.80
3279-1212	Ground Plate; Copper; No holes or connectors; UL 96 & 467 compliant; 1/4" x 12" x 12"	EA	11.75
3279-1224	Ground Plate; Copper; No holes or connectors; UL 96 & 467 compliant; 1/4" x 12" x 24"	EA	23.50
3279-1818	Ground Plate; Copper; No holes or connectors; UL 96 & 467 compliant; 1/4" x 18" x 18"	EA	26.45
3279-1848	Ground Plate; Copper; No holes or connectors; UL 96 & 467 compliant; 1/4" x 18" x 48"	EA	69.75
3279-2424	Ground Plate; Copper; No holes or connectors; UL 96 & 467 compliant; 1/4" x 24" x 24"	EA	46.50
3279-3030	Ground Plate; Copper; No holes or connectors; UL 96 & 467 compliant; 1/4" x 30" x 30"	EA	72.66
3279-3048	Ground Plate; Copper; No holes or connectors; UL 96 & 467 compliant; 1/4" x 30" x 48"	EA	116.25
3279-3664	Ground Plate; Copper; No holes or connectors; UL 96 & 467 compliant; 1/4" x 36" x 64"	EA	185.20

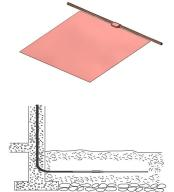


Copper Ground Plate with No Holes or Connectors

#### Ground Plates with Exothermic Connection - 10GA (GC-GPLT-04-10GA)

allG offers Exothermic Connection Ground Plates manufactured from 10 gauge solid copper. The plates have an exothermically welded conductor tail, and are excellent as a ground termination where ground rods are impractical or do not provide the low resistance desired. \*\*Note: 10 gauge plates meet NEC Section 250-52.3.d ground requirements.

Item #	Description	Unit	Wt (lb)
3270-6SOL-10	Ground Plate; Heavy duty; 10 ga copper; No holes or connectors; Includes 10' of #6 solid welded tail; UL 96 & 467 compliant; 1' x 2'	EA	9.80
3270-2STR-10	Ground Plate; Heavy duty; 10 ga copper; No holes or connectors; Includes 10' of #2 stranded welded tail; UL 96 & 467 compliant; 1' x 2'	EA	10.80
3272	Ground Plate; Heavy duty; 10 ga copper; No holes or connectors; Includes 10' of #2 solid tinned welded tail; UL 96 & 467 compliant; 1' x 2'	EA	10.80
3275	Ground Plate; Heavy duty; 10 ga copper; No holes or connectors; Includes 10' of 1/0 welded tail; UL 96 & 467 compliant; 1' x 2'	EA	12.00
3276	Ground Plate; Heavy duty; 10 ga copper; No holes or connectors; Includes 10' of 2/0 welded tail; UL 96 & 467 compliant; 1' x 2'	EA	12.80
3276-3/0	Ground Plate; Heavy duty; 10 ga copper; No holes or connectors; Includes 10' of 3/0 welded tail; UL 96 & 467 compliant; 1' x 2'	EA	14.40
3277	Ground Plate; Heavy duty; 10 ga copper; No holes or connectors; Includes 10' of 4/0 welded tail; UL 96 & 467 compliant; 1' x 2'	EA	15.90
3270	Ground Plate; Heavy duty; 10 ga copper; No holes or connectors; Includes 10' of 28/14 welded tail; UL 96 & 467 compliant; 1' x 2'	EA	12.50



155

**Grounding Materials** 

#### Ground Plates with Exothermic Connection - 20GA (GC-GPLT-04-20GA)

allG offers Exothermic Connection Ground Plates manufactured from 20 gauge solid copper. The plates have an exothermically welded conductor tail, and are excellent as a ground termination where ground rods are impractical or do not provide the low resistance desired.

Item #	Description	Unit	Wt (lb)
3260	Ground Plate; 20 ga copper; No holes or connectors; Includes 10' of 28/14 welded tail; UL 96 & 467 compliant; 1' x 2'	EA	6.70
3262	Ground Plate; 20 ga copper; No holes or connectors; Includes 10' of #2 solid tinned welded tail; UL 96 & 467 compliant; 1' x 2'	EA	5.00
3265	Ground Plate; 20 ga copper; No holes or connectors; Includes 10' of 1/0 welded tail; UL 96 & 467 compliant; 1' x 2'	EA	6.20
3266	Ground Plate; 20 ga copper; No holes or connectors; Includes 10' of 2/0 welded tail; UL 96 & 467 compliant; 1' x 2'	EA	7.00
3267	Ground Plate; 20 ga copper; No hole or connectors; Includes 10' of 4/0 welded tail; UL 96 & 467 compliant; 1' x 2'	EA	9.50
3223-6SOL-12	Ground Plate; 20 ga copper; No holes or connectors; Includes 12' of #6 solid welded tail; UL 96 & 467 compliant; 1' x 2'	EA	N/A
3229-2STR-10	Ground Plate; 20 ga copper; No holes or connectors; Includes 10' of #2 stranded welded tail; UL 96 & 467 compliant; 18" x 18"	EA	4.25
3229-2TSOL-10	Ground Plate; 20 ga copper; No holes or connectors; Includes 10' of #2 solid tinned welded tail; UL 96 & 467 compliant; 18" x 18"	EA	7.50
3229-4STR-10	Ground Plate; 20 ga copper; No holes or connectors; Includes 10' of #4 stranded welded tail; UL 96 & 467 compliant; 18" x 18"	EA	4.00
3229-2/0T-10	Ground Plate; 20 ga copper; No holes or connectors; Includes 10' of 2/0 tinned welded tail; UL 96 & 467 compliant; 18" x 18"	EA	8.00
3229-4/0T-10	Ground Plate; 20 ga copper; No holes or connectors; Includes 10' of 4/0 tinned welded tail; UL 96 & 467 compliant; 18" x 18"	EA	8.50
3234-6SOL-10	Ground Plate; 20 ga copper; No holes or connectors; Includes 10' of #6 solid welded tail; UL 96 & 467 compliant; 2' x 2'	EA	7.00
3234-2TSOL-10	Ground Plate; 20 ga copper; No holes or connectors; Includes 10' of #2 solid tinned welded tail; UL 96 & 467 compliant; 2' x 2'	EA	8.25
3234-2/0-10	Ground Plate; 20 ga copper; No holes or connectors; Includes 10' of 2/0 stranded welded tail; UL 96 & 467 compliant; 2' x 2'	EA	10.50

## Ground Plates with Exothermic Connection - 1/4" (GC-GPLT-04-14)

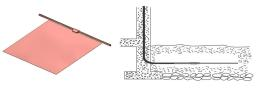
allG offers Exothermic Connection Ground Plates manufactured from 1/4" thick solid copper. The plates have an exothermically welded conductor tail, and are excellent as a ground termination where ground rods are impractical or do not provide the low resistance desired.

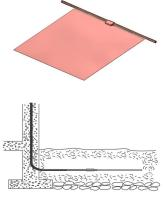
Item #	Description	Unit	Wt (lb)
3279-1224-4STR-10	Ground Plate; Copper; No holes or connectors; Includes 10' of #4 stranded welded tail; UL 96 & 467 compliant; 1/4" x 12" x 24"	EA	25.00
3279-1224-6SOL-10	Ground Plate; Copper; No holes or connectors; Includes 10' of #6 solid welded tail; UL 96 & 467 compliant; 1/4" x 12" x 24"	EA	24.50
3279-1224-4/0-10	Ground Plate; Copper; No holes or connectors; Includes 10' of 4/0 bare stranded welded tail; UL 96 & 467 compliant; 1/4" x 12" x 24"	EA	30.10
3279-2424-3/0-10	Ground Plate; Copper; No holes or connectors; Includes 10' of 3/0 stranded bare welded tail; UL 96 & 467 compliant; 1/4" x 24" x 24"	EA	52.20
3279-2424-4/0-10	Ground Plate; Copper; No holes or connectors; Includes 10' of 4/0 stranded bare welded tail; UL 96 & 467 compliant; 1/4" x 24" x 24"	EA	53.50

## Ground Plates with Serrated Edges (GC-GPLT-05)

Item #	Description	Unit	Wt (lb)
3280	Ground Plate; copper; 1/4" x 24" x 24"; plate only; with serrated edges on all (4) sides	EA	41.27
3280-40	Ground Plate; copper; with 10' of 4/0 bare welded tail; 1/4" x 24" x 24"; with serrated edges on all (4) sides	EA	48.00
3280-3S	Ground Plate; copper; 1/4" x 24" x 24"; plate only; with serrated edges on (3) sides	EA	42.54

Item #3280







N P: 800.950.7960 <u>sales@allGfab.com</u>



## Grounding Materials

#### Static Discharge Reels (GC-STATICREEL)

allG offers Static Discharge Reels that feature automatic E-Z pull rewinding, rugged steel construction, compact enclosed design, positive ratchet lock, lock on /lock off switch, and steel cable installed. All reels have a 100-amp universal alligator grounding clip.

Item #	Description	Unit	Wt (lb)
3397-50	Static Discharge Grounding Reel; 1/8"; Enclosed; 50' long cable with alligator grounding clip	EA	50.00
3397-100	Static Discharge Grounding Reel; 3/32"; Enclosed; 100' long cable with alligator grounding clip	EA	80.00
3397Y	Static Discharge Grounding Reel; Enclosed; 35' single cable with dual (Y) 15' long cables with alligator grounding clip	EA	60.00



Item #3397-50

#### Static Discharge Plate (GC-SDP)

allG offers the Static Discharge Plate for a multitude of various jobsite solutions!

Item #	Description	Unit	Wt (lb)
3397-SDP	Static Discharge Plate Assembly; includes 1/4" x 6" x 8" copper plate & 4" x 4" x 2-9/16" deep stainless steel box	EA	5.20

#### U-Bolt Ground Clamps for 1/2" through 1-1/4" (GC-UBOLT-01)

allG offers a U-Bolt Ground Clamp with stainless steel hardware. May be used with conductor parallel or perpendicular.

- 1- 1			
Item #	Description	Unit	Wt (lb)
1331	U-Bolt Connector; Bronze; Fits 1/2" to 1-1/4" max diameter with 1 round object 0.250 to 0.750 max cable diameter	EA	0.60
1331T	U-Bolt Connector; Tinned bronze; Fits 1/2" to 1-1/4" max diameter with 1 round object 0.250 - 0.750 max cable diameter	EA	0.60
A1331	U-Bolt Connector; Aluminum; Fits 1/2" to 1-1/4" max diameter with 1 round object 0.250 to 0.750 max cable diameter	EA	0.30
1331SQ	U-Bolt Connector with Square U-Bolt Tube; Bronze; Fits 1/2" to 1-1/4" max diameter with 1 round object 0 250 - 0 750 max cable diameter	EA	0.60



Item #3397-SDP

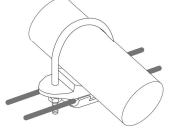
#### U-Bolt Ground Clamps - Twin Connectors (GC-UBOLT-02)

allG offers U-Bolt Ground Clamps with Twin Connectors in bronze, aluminum, or tinned. These clamps include stainless steel U-Bolts and hardware. The conductor connector accepts one or two conductors.

Item #	Description	Unit	Wt (lb)
1372	U-Bolt Twin Connector; Bronze; Fits 1-1/4" to 2" max dia; With (2) wires 0.292 to 0.528 max diameter	EA	0.80
1373	U-Bolt Twin Connector; Bronze; Fits 2" to 3" max dia; With (2) wires 0.292 to 0.528 max diameter	EA	1.04
1374	U-Bolt Twin Connector; Bronze; Fits 3" to 4-1/2" max diameter; With (2) wires 0.292 to 0.528 max diameter	EA	1.70
1376	U-Bolt Twin Connector; Bronze; Fits 4" to 6-3/4" max diameter; With (2) wires 0.292 to 0.528 max dia	EA	2.30
A1372	U-Bolt Twin Connector; Aluminum; Fits 1-1/4" to 2" max diameter; (1) or (2) wires 0.292 to 0.562 max diameter	EA	0.30
A1373	U-Bolt Twin Connector; Aluminum; Fits 2" to 3" max diameter; (1) or (2) wires 0.292 to 0.562 max diameter	EA	0.40
A1374	U-Bolt Twin Connector; Aluminum; Fits 3" to 4-1/2" max diameter; (1) or (2) wires 0.292 to 0.562 max diameter	EA	0.70
1372T	U-Bolt Twin Connector; tinned bronze; fits 1-1/4" to 2" max dia; with (2) wires 0.292 to 0.528 max dia	EA	0.50
1373T	U-Bolt Twin Connector; tinned bronze; fits 2" to 3" max dia; with (2) wires 0.292 to 0.528 max dia	EA	1.04
1374T	U-Bolt Twin Connector; Tinned bronze; Fits 3" to 4-1/2" max diameter; With (2) wires 0.292 to 0.528 max diameter	EA	1.54
1376T	U-Bolt Twin Connector; tinned bronze; fits 4" to 6-3/4" max dia; with (2) wires 0.292 to 0.528 max dia	EA	2.30



ltem #1372



Typical Application

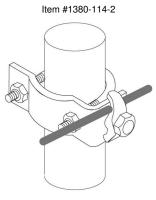
## **Grounding Materials**

### U-Bolt Ground Clamps with One Connector (GC-UBOLT-03)

allG offers U-Bolt Ground Clamps with One Connector, made of bronze or aluminum. The conductor connector has stainless steel hardware and can be rotated to accommodate vertical or horizontal connections.

Item #	Description	Unit	Wt (lb)
1380-34-114	U-Bolt Clamp; bronze; fits 3/4" to 1-1/4" max dia; with (1) wire 0.162 to 0.500 max dia	EA	0.30
1380-114-2	U-Bolt Clamp; bronze; fits 1-1/4" to 2" max dia; with (1) wire 0.162 to 0.500 max dia	EA	0.31
1380-2-212	U-Bolt Clamp; bronze; fits 2" to 2-1/2" max dia; with (1) wire 0.162 to 0.500 max dia	EA	0.40
1380-212-334	U-Bolt Clamp; bronze; fits 2-1/2" to 3-3/4" max dia; with (1) wire 0.162 to 0.500 max dia; UL listed	EA	0.50
1380-312-434	U-Bolt Clamp; bronze; fits 3-1/2" to 4-3/4" max dia; with (1) wire 0.162 to 0.500 max dia	EA	0.60
1380-412-634	U-Bolt Clamp; bronze; fits 4-1/2" to 6-3/4" max dia; with (1) wire 0.162 to 0.500 max dia	EA	0.80
1380SS-34-114	U-Bolt Clamp; stainless steel; fits 3/4" to 1-1/4" max dia; with (1) wire 0.162 to 0.500 max dia	EA	0.29
1380SS-114-2	U-Bolt Clamp; stainless steel; fits 1-1/4" to 2" max dia; with (1) wire 0.162 to 0.500 max dia	EA	0.30
1380SS-2-212	U-Bolt Clamp; stainless steel; fits 2" to 2-1/2" max dia; with (1) wire 0.162 to 0.500 max dia	EA	0.39
1380SS-212-334	U-Bolt Clamp; stainless steel; fits 2-1/2" to 3-3/4" max dia; with (1) wire 0.162 to 0.500 max dia	EA	0.49
1380SS-312-434	U-Bolt Clamp; stainless steel; fits 3-1/2" to 4-3/4" max dia; with (1) wire 0.162 to 0.500 max dia	EA	0.59
1380SS-412-634	U-Bolt Clamp; stainless steel; fits 4-1/2" to 6-3/4" max dia; with (1) wire 0.162 to 0.500 max dia	EA	0.78
A1380-34-114	Secondary Bond U-Bolt Clamp; aluminum; fits 3/4" to 1-1/4" max dia; with (1) wire 0.162 to 0.500 max dia	EA	0.20
A1380-114-2	Secondary Bond U-Bolt Clamp; aluminum; fits 1-1/4" to 2" max dia; with (1) wire 0.162 to 0.500 max dia	EA	0.25
A1380-2-212	U-Bolt Clamp; aluminum; fits 2" to 2-1/2" max dia; with (1) wire 0.162 to 0.500 max dia	EA	0.40
A1380-212-334	Secondary Bond U-Bolt Clamp; Aluminum; Fits 2-1/2" to 3-3/4" max diameter; With (1) wire 0.162 to 0.500 max diameter; UL listed	EA	0.40
A1380-312-434	U-Bolt Clamp; aluminum; fits 3-1/2" to 4-3/4" max dia; with (1) wire 0.162 to 0.500 max dia	EA	0.45
A1380-412-634	U-Bolt Clamp; aluminum; fits 4-1/2" to 6-3/4" max dia; with (1) wire 0.162 to 0.500 max dia	EA	0.60





Typical Application



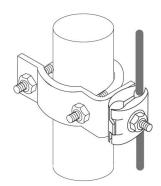
P: 800.950.7960 | sales@allGfab.com

#### U-Bolt Ground Clamps with Heavy Duty Connector (GC-UBOLT-07)

allG offers a U-Bolt Ground Clamp with Heavy Duty Connector in a variety of materials. The heavy duty conductor connector is cast metal and accepts one or two conductors. It can be rotated to accommodate vertical or horizontal connections.

Item #	Description	Unit	Wt (lb)
1390-34-114	U-Bolt Clamp; Brass/bronze; Fits 3/4" to 1-1/4" max diameter; (1) or (2) wires 0.292 to 0.528 max diameter; UL Listed	EA	0.60
1390-114-2	U-Bolt Clamp; Brass/bronze; Fits 1-1/4" to 2" max dia; (1) or (2) wires with 0.292 to 0.528 max diameter; UL Listed	EA	0.70
1390-2-212	U-Bolt Clamp; Brass/bronze; Fits 2" to 2-1/2" max diameter; (1) or (2) wires 0.292 to 0.528 max diameter; UL Listed	EA	0.80
1390-212-334	U-Bolt Clamp; Brass/bronze; Fits 2-1/2" to 3-3/4" max diameter; With (1) or (2) wires 0.292 to 0.528 max diameter; UL listed	EA	0.90
1390-312-434	U-Bolt Clamp; Brass/bronze; Fits 3-1/2" to 4-3/4" max diameter; (1) or (2) wires 0.292 to 0.528 max diameter; UL Listed	EA	1.00
1390-412-634	U-Bolt Clamp; Brass/bronze; Fits 4-1/2" to 6-3/4" max diameter; (1) or (2) wires 0.292 to 0.528 max diameter; UL Listed	EA	1.10
1390-712-834	U-Bolt Clamp; Brass/bronze; Fits 7-1/2" to 8-3/4" max diameter; (1) or (2) wires 0.292 to 0.528 max diameter; UL Listed	EA	1.50
1390-834-1034	U-Bolt Clamp; Brass/bronze; Fits 8-3/4" to 10-3/4" max diameter; (1) or (2) wires 0.292 to 0.528 max diameter; UL Listed	EA	1.80
1390-1034-1234	U-Bolt Clamp; Brass/bronze; Fits 10-3/4" to 12-3/4" max diameter; (1) or (2) wires 0.292 to 0.528 max diameter; UL Listed	EA	2.60
1390BM-34-114	U-Bolt Clamp; Aluminum/bronze bimetal; Fits 3/4" to 1-1/4" max diameter; (1) or (2) wires 0.292 to 0.528 max diameter; UL Listed	EA	0.45
1390BM-114-2	U-Bolt Clamp; Aluminum/bronze bimetal; Fits 1-1/4" to 2" max diameter; (1) or (2) wires 0.292 to 0.528 max diameter; UL Listed	EA	0.55
1390BM-2-212	U-Bolt Clamp; Aluminum/bronze bimetal; Fits 2" to 2-1/2" max diameter; With (1) or (2) wires 0.292 to 0.528 max diameter; UL Listed	EA	0.55
1390BM-212-334	U-Bolt Clamp; Aluminum/bronze bimetal; Fits 2-1/2" to 3-3/4" max diameter; (1) or (2) wires 0.292 to 0.528 max diameter; UL Listed	EA	0.60
1390BM-312-434	U-Bolt Clamp; Aluminum/bronze bimetal; Fts 3-1/2" to 4-3/4" max diameter; (1) or (2) wires 0.292 to 0.528 max diameter; UL Listed	EA	0.65
1390BM-412-634	U-Bolt Clamp; Aluminum/bronze bimetal; Fits 4-1/2" to 6-3/4" max diameter; (1) or (2) wires 0.292 to 0.528 max diameter; UL Listed	EA	0.85
1390BM-712-834	U-Bolt Clamp; Aluminum/bronze bimetal; Fits 7-1/2" to 8-3/4" max diameter; (1) or (2) wires 0.292 to 0.528 max diameter; UL Listed	EA	1.35
1390BM-834-1034	U-Bolt Clamp; Aluminum/bronze bimetal; Fits 8-3/4" to 10-3/4" max diameter; (1) or (2) wires 0.292 to 0.528 max diameter; UL Listed	EA	1.65
1390BM-1034-1234	U-Bolt Clamp; Aluminum/bronze bimetal; Fits 10-3/4" to 12-3/4" max diameter; (1) or (2) wires 0.292 to 0.528 max diameter; UL Listed	EA	1.75
A1390-34-114	U-Bolt Clamp; Aluminum; Fits 3/4" to 1-1/4" max diameter; (1) or (2) wires 0.292 to 0.562 max diameter; UL Listed	EA	0.30
A1390-114-2	U-Bolt Clamp; Aluminum; Fits 1-1/4" to 2" max diameter; (1) or (2) wires 0.292 to 0.562 max diameter; UL Listed	EA	0.40
A1390-2-212	U-Bolt Clamp; Aluminum; Fits 2" to 2-1/2" max diameter; (1) or (2) wires 0.292 to 0.562 max diameter; UL Listed	EA	0.40
A1390-212-334	U-Bolt Clamp; Aluminum; Fits 2-1/2" to 3-3/4" max diameter; (1) or (2) wires 0.292 to 0.562 max diameter; UL Listed	EA	0.45
A1390-312-434	U-Bolt Clamp; Aluminum; Fits 3-1/2" to 4-3/4" max diameter; (1) or (2) wires 0.292 to 0.562 max diameter; UL Listed	EA	0.50
A1390-412-634	U-Bolt Clamp; Aluminum; Fits 4-1/2" to 6-3/4" max diameter; (1) or (2) wires 0.292 to 0.562 max diameter; UL Listed	EA	0.70
A1390-712-834	U-Bolt Clamp; Aluminum; Fits 7-1/2" to 8-3/4" max diameter; (1) or (2) wires 0.292 to 0.562 max diameter; UL Listed	EA	1.20
A1390-834-1034	U-Bolt Clamp; Aluminum; Fits 8-3/4" to 10-3/4" max diameter; (1) or (2) wires 0.292 to 0.562 max diameter; UL Listed	EA	1.50
A1390-1034-1234	U-Bolt Clamp; Aluminum; Fits 10-3/4" to 12-3/4" max diameter; (1) or (2) wires 0.292 to 0.562 max diameter; UL Listed	EA	1.60
1390T-34-114	U-Bolt Clamp; Tinned/stainless; Fits 3/4" to 1-1/4" max diameter; (1) or (2) wires 0.292 to 0.528 max diameter; UL Listed	EA	0.60
1390T-114-2	U-Bolt Clamp; Tinned/stainless; Fits 1-1/4" to 2" max diameter; (1) or (2) wires 0.292 to 0.528 max diameter; UL Listed	EA	0.70
1390T-2-212	U-Bolt Clamp; Tinned/stainless; Fits 2" to 2-1/2" max diameter; (1) or (2) wires 0.292 to 0.528 max diameter; UL Listed	EA	0.80
1390T-212-334	U-Bolt Clamp; Tinned/stainless; Fits 2-1/2" to 3-3/4" max diameter; With (1) or (2) wires 0.292 to 0.528 max diameter; UL Listed	EA	0.90
1390T-312-434	U-Bolt Clamp; Tinned/stainless; Fits 3-1/2" to 4-3/4" max diameter; (1) or (2) wires 0.292 to 0.528 max diameter; UL Listed	EA	1.00
1390T-412-634	U-Bolt Clamp; Tinned/stainless; Fits 4-1/2" to 6-3/4" max diameter; (1) or (2) wires 0.292	EA	1.10





Vertical application

159

	to 0.528 max diameter; UL Listed		
1390T-712-834	U-Bolt Clamp; Tinned/stainless; Fits 7-1/2" to 8-3/4" max diameter; (1) or (2) wires 0.292 to 0.528 max diameter; UL Listed	EA	1.50
1390T-834-1034	U-Bolt Clamp; Tinned/stainless; Fits 8-3/4" to 10-3/4" max diameter; (1) or (2) wires 0.292 to 0.528 max diameter; UL Listed	EA	1.75
1390T-1034-1234	U-Bolt Clamp; Tinned/stainless; Fits 10-3/4" to 12-3/4" max diameter; (1) or (2) wires 0.292 to 0.528 max diameter; UL Listed	EA	2.00
1390-34-114-316	U-Bolt Clamp; Brass/bronze; Fits 3/4" to 1-1/4" max diameter; (1) or (2) wires 0.292 to 0.528 max diameter; Includes Grade 316 stainless steel hardware; UL Listed	EA	0.60
1390-114-2-316	U-Bolt Clamp; Brass/bronze; Fits 1-1/4" to 2" max dia; (1) or (2) wires with 0.292 to 0.528 max diameter; Includes Grade 316 stainless steel hardware; UL Listed	EA	0.70
1390-2-212-316	U-Bolt Clamp; Brass/bronze; Fits 2" to 2-1/2" max diameter; (1) or (2) wires 0.292 to 0.528 max diameter; Includes Grade 316 stainless steel hardware; UL Listed	EA	0.80
1390-212-334-316	U-Bolt Clamp; Brass/bronze; Fits 2-1/2" to 3-3/4" max diameter; With (1) or (2) wires 0.292 to 0.528 max diameter; Includes Grade 316 stainless steel hardware; UL listed	EA	0.90
1390-312-434-316	U-Bolt Clamp; Brass/bronze; Fits 3-1/2" to 4-3/4" max diameter; (1) or (2) wires 0.292 to 0.528 max diameter; Included Grade 316 stainless steel hardware; UL Listed	EA	1.00
1390-412-634-316	U-Bolt Clamp; Brass/bronze; Fits 4-1/2" to 6-3/4" max diameter; (1) or (2) wires 0.292 to 0.528 max diameter; Includes Grade 316 stainless steel hardware; UL Listed	EA	1.10
1390-712-834-316	U-Bolt Clamp; Brass/bronze; Fits 7-1/2" to 8-3/4" max diameter; (1) or (2) wires 0.292 to 0.528 max diameter; Includes Grade 316 stainless steel hardware; UL Listed	EA	1.50
1390-834-1034-316	U-Bolt Clamp; Brass/bronze; Fits 8-3/4" to 10-3/4" max diameter; (1) or (2) wires 0.292 to 0.528 max diameter; Includes Grade 316 stainless steel hardware; UL Listed	EA	1.80
1390-1034-1234-316	U-Bolt Clamp; Brass/bronze; Fits 10-3/4" to 12-3/4" max diameter; (1) or (2) wires 0.292 to 0.528 max diameter; Includes Grade 316 stainless steel hardware; UL Listed	EA	2.60
A1390-34-114-316	U-Bolt Clamp; Aluminum; Fits 3/4" to 1-1/4" max diameter; (1) or (2) wires 0.292 to 0.562 max diameter; Includes Grade 316 stainless steel hardware; UL Listed	EA	0.30
A1390-114-2-316	U-Bolt Clamp; Aluminum; Fits 1-1/4" to 2" max diameter; (1) or (2) wires 0.292 to 0.562 max diameter; Includes Grade 316 stainless steel hardware; UL Listed	EA	0.40
A1390-2-212-316	U-Bolt Clamp; Aluminum; Fits 2" to 2-1/2" max diameter; (1) or (2) wires 0.292 to 0.562 max diameter; Includes Grade 316 stainless steel hardware; UL Listed	EA	0.40
A1390-212-334-316	U-Bolt Clamp; Aluminum; Fits 2-1/2" to 3-3/4" max diameter; (1) or (2) wires 0.292 to 0.562 max diameter; Includes Grade 316 stainless steel hardware; UL Listed	EA	0.45
A1390-312-434-316	U-Bolt Clamp; Aluminum; Fits 3-1/2" to 4-3/4" max diameter; (1) or (2) wires 0.292 to 0.562 max diameter; Includes Grade 316 stainless steel hardware; UL Listed	EA	0.50
41390-412-634-316	U-Bolt Clamp; Aluminum; Fits 4-1/2" to 6-3/4" max diameter; (1) or (2) wires 0.292 to 0.562 max diameter; Includes Grade 316 stainless steel hardware; UL Listed	EA	0.70
41390-712-834-316	U-Bolt Clamp; Aluminum; Fits 7-1/2" to 8-3/4" max diameter; (1) or (2) wires 0.292 to 0.562 max diameter; Includes Grade 316 stainless steel hardware; UL Listed	EA	1.20
41390-834-1034-316	U-Bolt Clamp; Aluminum; Fits 8-3/4" to 10-3/4" max diameter; (1) or (2) wires 0.292 to 0.562 max diameter; Includes Grade 316 stainless steel hardware; UL Listed	EA	1.50
	U-Bolt Clamp; Aluminum; Fits 10-3/4" to 12-3/4" max diameter; (1) or (2) wires 0.292 to	EA	1.60

#### U-Bolt Ground Clamps with Secondary Connector (GC-UB-2C)

allG offers U-Bolt Ground Clamps with Secondary Connectors made of stainless steel/bronze or stainless steel/aluminum to provide the most versitility when grounding.

Item #	Description	Unit	Wt (lb)
1391-34-114	U-Bolt Clamp; bronze; fits 3/4" to 1-1/4" max. dia.; 1 or 2 wires; 0.162 - 0.528 max. dia.	EA	0.50
1391-114-2	U-Bolt Clamp; bronze; fits 1-1/4" to 2" max. dia.; 1 or 2 wires; 0.162 - 0.528 max. dia.	EA	0.60
1391-2-212	U-Bolt Clamp; bronze; fits 2" to 2-1/2" max. dia.; 1 or 2 wires; 0.162 - 0.528 max. dia.	EA	0.60
1391-212-334	U-Bolt Clamp; Bronze; Fits 2-1/2" to 3-3/4" max. diameter; 1 or 2 wires; 0.162 - 0.528 max diameter; UL listed	EA	0.70
1391-312-434	U-Bolt Clamp; bronze; fits 3-1/2" to 4-3/4" max. dia.; 1 or 2 wires; 0.162 - 0.528 max. dia.	EA	0.80
1391-412-634	U-Bolt Clamp; bronze; fits 4-1/2" to 6-3/4" max. dia.; 1 or 2 wires; 0.162 - 0.528 max. dia.	EA	1.00
A1391-34-114	U-Bolt Clamp; aluminum; fits 3/4" to 1-1/4" max. dia.; 1 or 2 wires; 0.162 - 0.562 max. dia.	EA	0.30
A1391-114-2	U-Bolt Clamp; aluminum; fits 1-1/4" to 2" max. dia.; 1 or 2 wires; 0.162 - 0.562 max. dia.	EA	0.50
A1391-2-212	U-Bolt Clamp; aluminum; fits 2" to 2-1/2" max. dia.; 1 or 2 wires; 0.162 - 0.562 max. dia.	EA	0.50
A1391-212-334	U-Bolt Clamp; Aluminum; Fits 2-1/2" to 3-3/4" max diameter; 1 or 2 wires; 0.162 - 0.562 max diameter; UL listed	EA	0.60
A1391-312-434	U-Bolt Clamp; aluminum; fits 3-1/2" to 4-3/4" max. dia.; 1 or 2 wires; 0.162 - 0.562 max. dia.	EA	0.70
A1391-412-634	U-Bolt Clamp; Aluminum; Fits 4-1/2" to 6-3/4" max diameter; 1 or 2 wires; 0.162 - 0.562 max diameter	EA	0.90





P: 800.950.7960 | sales@allGfab.com

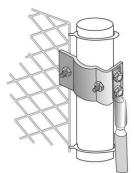
## U-Bolt Grounds Clamp for Fence Post (GC-UBOLT-09)

allG offers U-Bolt Ground Clamps made of stainless steel fence post grounding bracket and stainless steel hardware. The bracket includes either one (1) or (2) tinned two hole long barrel compression lug(s) with white or blue color code, depending on your need. Please see chart below.

Item #	Description	Unit	Wt (lb)
1397	U-Bolt Clamp; 2" wide; with #2 solid compression lug; stainless steel; fits 3/4" to 1-1/4" diameter pipe	EA	0.40
1397-1	U-Bolt Clamp; 2" wide; with #2 solid compression lug; stainless steel; fits 1-1/4" to 2" diameter pipe	EA	0.50
1397-1-2	U-Bolt Clamp; 2" wide; with #2 solid & #6 stranded compression lugs; stainless steel; fits 1-1/4" to 2" diameter pipe	EA	0.65
1397-2	U-Bolt Clamp; Stainless steel; 2" wide; With #2 solid compression lug; Fits 2" to 2-1/2" diameter pipe	EA	0.60
1397-3	U-Bolt Clamp; Stainless steel; Fits 2-1/2" to 3-3/4" diameter pipe; 2" wide with #2 solid compression lug; UL listed	EA	1.20
1397-3-3/0	U-Bolt Clamp; Stainless steel; Fits 2-1/2" to 3-3/4" diameter pipe; 2" wide with #3/0 compression lug; UL listed	EA	1.30
1397-4	U-Bolt Clamp; 2" wide; with #2 solid compression lug; stainless steel; fits 3-1/2" to 4-3/4" diameter pipe	EA	1.50
1397-5	U-Bolt Clamp; 2" wide; with #2 solid compression lug; stainless steel; fits 4-3/4" to 6-3/4" diameter pipe	EA	1.70



Item #1397



Typical Application

#### U-Bolt Grounds Clamp with Insulator (GC-UBOLT-10)

allG offers an Insulating Ground Clamp with stainless steel hardware. The insulator fitting is designed to allow mounting of ground bars to round objects where insulating the conductor or ground bar is necessary.

Item #	Description	Unit	Wt (lb)
1392-34-114	U-Bolt Clamp; with insulator; fits 3/4" to 1-1/4" max dia; with (1) 1-3/4" x 1-3/4" poly insulator	EA	0.50
1392-114-2	U-Bolt Clamp; with insulator; fits 1-1/4" to 2" max dia; with (1) 1-3/4" x 1-3/4" poly insulator	EA	0.50
1392-2-212	U-Bolt Clamp; with insulator; fits 2" to 2-1/2" max dia; with (1) 1-3/4" x 1-3/4" poly insulator	EA	0.60
1392-212-334	U-Bolt Clamp; Fits 2-1/2" to 3-3/4" max diameter; With (1) 1-3/4" x 1-3/4" poly insulator; UL listed	EA	0.70
1392-312-434	U-Bolt Clamp; stainless steel; with insulator; fits 3-1/2" to 4-3/4" max dia; with (1) 1-3/4" x 1-3/4" poly insulator	EA	0.90
1392-412-634	U-Bolt Clamp; with insulator; fits 4-1/2" to 6-3/4" max dia; with (1) 1-3/4" x 1-3/4" poly insulator	EA	1.00



Typical Application

#### Pedestal Ground Clamps - Heavy Duty Connector (GC-PED-03)

allG offers Heavy Duty Connector Pedestal Ground Clamps that feature (2) offset bolt pressure cable holders to permit perpendicular conductors to be coursed without kinks or bends.

Item #	Description	Unit	Wt (lb)
1390-34-114	U-Bolt Clamp; Brass/bronze; Fits 3/4" to 1-1/4" max diameter; (1) or (2) wires 0.292 to 0.528 max diameter; UL Listed	EA	0.60
1390T-34-114	U-Bolt Clamp; Tinned/stainless; Fits 3/4" to 1-1/4" max diameter; (1) or (2) wires 0.292 to 0.528 max diameter; UL Listed	EA	0.60

#### Pedestal Ground Clamps - Standard Connector (GC-PED-02)

allG offers Standard Connector Pedestal Ground Clamps that are ideal for accommodate cross runs without adding an additional connector.

Item #	Description	Unit	Wt (lb)
1391-34-114	U-Bolt Clamp; bronze; fits 3/4" to 1-1/4" max. dia.; 1 or 2 wires; 0.162 - 0.528 max. dia.	EA	0.50
A1391-34-114	U-Bolt Clamp; aluminum; fits 3/4" to 1-1/4" max. dia.; 1 or 2 wires; 0.162 - 0.562 max. dia.	EA	0.30





## **Grounding Materials**

#### Pedestal Ground Clamps - Square Pedestals (GC-UBOLT-03a)

allG offers Square U-bolt Pedestal Ground Clamps with stainless steel hardware. The conductor connector is bronze and can be rotated to accommodate vertical or horizontal connections. Specifically configured for a computer floor pedestal ground clamp.

Item #	Description	Unit	Wt (lb)
1361	Square U-Bolt Pedestal Clamp; Bronze; Fits 3/4" to 1-1/4" square pedestal; wire min dia 0.162 to max dia of 0.500	EA	0.11



Typical Application

Typical Application

#### Pedestal Ground Clamps - Square Pedestal - Two Clip

#### Connector (GC-UBOLT-04a)

allG offers U-Bolt Pedestal Ground Clamps with stainless steel hardware. The conductor connectors are cast bronze and can be rotated to accommodate vertical or horizontal connections. Specifically configured for computer floor pedestal ground clamp.

Description	Unit	Wt (lb)
Square U-Bolt Pedestal Clamp; bronze; fits 3/4" to 1-1/4" square pedestal; (2) wires min dia 0.162 to max dia of 0.500	EA	0.30
Universal Pedestal Clamp; Bronze with stainless steel L-bolt; Fits 1" to 1-1/2" OD square OR round computer pedestals; (2) wires minimum diameter 0.1285 to maximum diameter of 0.2576	EA	1.03
	Square U-Bolt Pedestal Clamp; bronze; fits 3/4" to 1-1/4" square pedestal; (2) wires min dia 0.162 to max dia of 0.500 Universal Pedestal Clamp; Bronze with stainless steel L-bolt; Fits 1" to 1-1/2" OD square OR round computer pedestals; (2) wires minimum diameter 0.1285	Square U-Bolt Pedestal Clamp; bronze; fits 3/4" to 1-1/4" square pedestal; (2)       EA         wires min dia 0.162 to max dia of 0.500       Universal Pedestal Clamp; Bronze with stainless steel L-bolt; Fits 1" to 1-1/2"       EA         OD square OR round computer pedestals; (2) wires minimum diameter 0.1285       EA

**Pedestal Ground Clamps - Two Clip Connectors** (GC-UBOLT-04) A U-bolt ground clamp with stainless steel hardware. The conductor connectors are cast bronze and can be rotated to accommodate vertical or horizontal connections.

Specifically configured for computer floor pedestal.

dia 0.162 to max dia of 0.500

min diameter to 0.500 max diameter

Description

ltem# 1364

Unit

EA

FA

Wt (lb)

0.30

0 45

Item #1363

Typical Application

Pedestal Ground Clamps - Cast Heavy Duty Bronze (GC-UBOLT-06)

U-Bolt Pedestal Clamp; Bronze; Fits 3/4" to 1-1/4" pedestal; (2) wires 0.162

U-Bolt Pedestal Clamp; bronze; fits 3/4" to 1-1/2" pedestal; (2) wires min

allG offers a heavy duty, cast bronze ground clamp with a stainless steel U-Bolt and hardware. Excellent for ground computer floor pedestals.

Item #	Description	Unit	Wt (lb)
1366	Pedestal Ground Clamp; Bronze with stainless steel U-Bolt; Fits 3/4" to 1-1/4" OD; #12 solid thru 4/0 stranded	EA	1.10

## Pedestal Ground Clamps - Square Pedestal -Cast Heavy Duty

#### Brz (GC-UBOLT-06a)

Item #

1364

1364-112

allG offers a heavy duty, cast bronze Ground Clamp with a stainless steel U-Bolt and hardware. Excellent for ground computer floor pedestals.

Item #	Description	Unit	Wt (lb)
1367	Ground Clamp; Bronze with stainless steel U-Bolt; Fits 1-1/4" square; #12 solid thru 4/0 stranded	EA	1.10

### Pedestal Ground Clamps - Square Pedestal-Two Standard

#### Connector (GC-UBOLT-05)

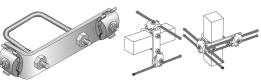
allG offers U-Bolt Ground Clamps with stainless steel hardware. The conductor connectors are cast metal and can accept up to four (4) conductors. They also can be rotated to allow for vertical or horizontal mounting.

Item #	Description	Unit	Wt (lb)
1393-34-114	Ground Clamp; bronze; with stainless steel U-Bolt; fits 3/4" to 1-1/4" OD; (2) to (4) wires min dia 0.162 to max dia of 0.528	EA	0.70



Item #1367

Typical Application



Item #1393-34-114

Typical Application





For updated information, visit allGfab.com

#### P:800.950.7960 | sales@allGfab.com



## **Grounding Materials**

#### Pedestal Ground Clamps - Clip Connector (GC-PED-04)

allG offers U-Bolt Ground Clamps with a Clip Connector in bronze or aluminum. Perfect for your grounding needs!

Item #	Description	Unit	Wt (lb)
1380-34-114	U-Bolt Clamp; bronze; fits 3/4" to 1-1/4" max dia; with (1) wire 0.162 to 0.500 max dia	EA	0.30
A1380-34-114	Secondary Bond U-Bolt Clamp; aluminum; fits 3/4" to 1-1/4" max dia; with (1) wire 0.162 to 0.500 max dia	EA	0.20



Item #1380-34-114

#### Pedestal Ground Clamps - Economy (GC-PED-01)

allG offers Economy Pedestal Ground Clamps that will support #2 wire, #8 stranded (.146) to #4 stranded (.280). They fit post sizes up to 1" in diameter (round or square), and have slots in fastener grip wire to provide positive contact with post. The clamps grip wire directly to post allowing a low resistance connection across bare metal contacts, and installs easily with a screwdriver or nut driver.

Item #	Description	Unit	Wt (lb)
1360	Pedestal Ground Clamp; Fits both round & square pedestals; Up to 1" OD; Wire sizes #8 thru #4 stranded; UL listed	EA	0.07
1360-U	Universal Raised Floor Pedestal Wire Clamp; Fits both Round & Square Pedestals up to 2" OD & wire sizes #8 thru #2 stranded; UL listed (25 per Package)	EA	0.55

#### Cadweld Molds - Type GL (GC-EXO-MOLD-GL)

allG offers exothermic molds that are available in both Cadweld and Thermoweld. Other sizes are available upon raguant

request.				
Item #	Description	Unit	Wt (lb)	
GLC-CE1T	Cadweld Mold; 1/8" x 1" Copper Lug to #2 Solid Horizontal Tap; Uses WM-32 shots & L-160 handles; (M-2036-S)	EA	5.00	Item# GLC-C
GLC-CE1V	Cadweld Mold; 1/8" x 1" Copper Lug to #2 Stranded Horizontal Tap; Uses WM-32 shots & L-160 handles; (M-2036)	EA	5.00	
GLC-DE2Q	Cadweld Mold; 3/16" x 1" Copper Lug to 4/0 Stranded Horizontal Tap; Uses WM-65 shots & L-160 handles; (M-2041)	EA	5.00	

#### Cadweld Molds - Type GM (GC-EXO-MOLD-GM)

allG offers exothermic molds that are available in both Cadweld and Thermoweld. Other sizes are available upon request.

Item #	Description	Unit	Wt (lb)
GMR-181V	Cadweld Mold; 3/4" Copper Clad Ground Rod Vertical Thru to #2 Stranded Horizontal "T" Connection; Uses WM-90 shots & L-160 handles; (M-2534)	EA	5.00
GMR-181T	Cadweld Mold; 3/4" Copper Clad Ground Rod Vertical Thru to #2 Solid Horizontal "T" Connection; Uses WM-90 shots & L-160 handles; (M-2534-S)	EA	N/A
GMR-182C	Cadweld Mold; 3/4" Copper Clad Ground Rod Vertical Thru to 1/0 Stranded Horizontal "T" Connection; Uses WM-115 shots & L-160 handles; (M-6796)	EA	5.00
GMR-182Q	Cadweld Mold; 3/4" Copper Clad Ground Rod Vertical Thru to 4/0 Stranded Horizontal "T"; Uses WM-150 shots & L-160 handles; (N/A)	EA	N/A



Item# GMR-181T

### Cadweld Molds - Type GP (GC-EXO-MOLD-GP)

allG offers exothermic molds that are available in both Cadweld and Thermoweld. Other sizes are available upon request.

Item #	Description	Unit	Wt (lb)
GPR-331V	Cadweld Mold; 3/4" Steel or Solid Copper Ground Rod Vertical Thru Parallel to #2 Stranded Vertical Thru; Uses WM-200 shots & L-160 handles; (M-6593-N)	EA	6.00
GPR-182C	Cadweld Mold; 3/4" Copper Clad Ground Rod Vertical Thru Parallel to 1/0 Stranded Vertical Thru; Uses WM-250 shots & L-160 handles; (M-7287)	EA	5.00
GPR-182Q	Cadweld Mold; 3/4" Copper Clad Ground Rod Vertical Thru Parallel to 4/0 Stranded Vertical Thru; Uses WM-250 shots & L-160 handles; (M-5784)	EA	6.00
GPR-332Q	Cadweld Mold; 3/4" Steel Ground Rod Vertical Thru Parallel to 4/0 Stranded Vertical Thru; Uses WM-250 shots & L-160 handles; (M-5784-N)	EA	N/A



Item# GPR-181H





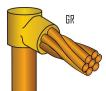
CE1G

## **Grounding Materials**

#### Cadweld Molds - Type GR (GC-EXO-MOLD-GR)

allG offers exothermic molds that are available in both Cadweld and Thermoweld. Other sizes are available upon request.

Item #	Description	Unit	Wt (lb)
GRT-161H	Cadweld Mold; #6 Stranded Horizontal Horizontal Tap to Top of Vertical 5/8" Copper Clad Ground Rod; Uses WM-32 shots; Handles included; (M-8414)	EA	5.00
GRC-161T	Cadweld Mold; #2 Solid Horizontal Tap to Top of Vertical 5/8" Copper Clad Ground Rod; Uses WM-65 shots & L-160 handles; (M-503-S)	EA	5.00
GRC-162C	Cadweld Mold; 1/0 Stranded Horizontal Tap to Top of Vertical 5/8" Copper Clad Ground Rod; Uses WM-90 shots & L-160 handles; (M-505)	EA	5.00
GRC-162G	Cadweld Mold; 2/0 Stranded Horizontal Tap to Top of Vertical 5/8" Copper Clad Ground Rod; Uses WM-90 shots & L-160 handles; (M-506)	EA	5.00
GRC-162Q	Cadweld Mold; 4/0 Stranded Horizontal Tap to Top of Vert 5/8" Copper Clad Ground Rod; Uses WM-90 shots & L-160 handles; (M-508)	EA	5.00
GRC-168C	Cadweld Mold; 29/32 Lightning Protection Conductor Horizontal Tap to Top of 5/8" Copper Clad Ground Rod; Uses WM-115 shots & L-160 handles; (M-5073)	EA	5.00
GRC-169C	Cadweld Mold; 7/#7 Copperveld Conductor Horizontal Tap to Top of Vertical 5/8" Copper Clad Ground Rod; Uses WM-90 shots & L-160 handles; (M-9166)	EA	5.00
GRC-181H	Cadweld Mold; #6 Stranded Horzintal Tap to Top of Vertical 3/4" Copper Clad Ground Rod; Uses WM-90 shots & L-160 handles; (M-5878)	EA	N/A
GRC-181L	Cadweld Mold; #4 Stranded Horzintal Tap to Top of Vertical 3/4" Copper Clad Ground Rod; Uses WM-90 shots & L-160 handles; (M-5593)	EA	5.00
GRC-181V	Cadweld Mold; #2 Stranded Horizontal Tap to Top of Vertical 3/4" Copper Clad Ground Rod; Uses WM-90 shots & L-160 handles; (M-5781)	EA	5.00
GRC-181T	Cadweld Mold; #2 Solid Horizontal Tap to Top of Vertical 3/4" Copper Clad Ground Rod; Uses WM-90 shots & L-160 handles; (M-5781-S)	EA	5.00
GRC-182Q	Cadweld Mold; 4/0 Stranded Horizontal Tap to Top of Vertical 3/4" Copper Clad Ground Rod; Uses WM-90 shots & L-160 handles; (M-518)	EA	5.00
GRC-188C	Cadweld Mold; 129/132 Lightning Protection Conductor Horizontal Tap to Top of Vertical 3/4" Copper Clad Ground Rod; Uses WM-115 shots & L-160 handles; (M-5085)	EA	5.00
GRT-161G	Cadweld Mold; #6-#8 Solid or #8 Stranded Horizontal Tap to Top of Vertical 5/8" Copper Clad Ground Rod; Uses WM-32 shots; Handles included; (M-8412)	EA	3.00
GRT-181G	Cadweld Mold; #6-#8 Solid or #8 Stranded Horizontal Tap to Top of Vertical 3/4" Copper Clad Ground Rod; Uses WM-32 shots; Handles included; (M-8421)	EA	3.00
GRT-181H	Cadweld Mold; #6 Stranded Horizontal Tap to Top of Vertical 3/4" Copper Clad Ground Rod; Uses WM-32 shots; Handles included; (M-8422)	EA	3.00



Item# GRC-161T

#### Cadweld Molds - Type GS (GC-EXO-MOLD-GS)

allG offers Exothermic Molds that are available in both Cadweld and Thermoweld. Other sizes are available upon request.

Item #	Description	Unit	Wt (lb)
GSC-162G	Cadweld Mold; 2/0 Stranded Horizontal Tap Parallel to 5/8" Horizontal Thru Copper Clad Ground Rod; Uses WM-150 shots & L-160 handles; (N/A)	EA	5.00



Wireless Site Components | Lightning Protection | Grounding Materials | Electrical Components | Safety Equipment | Contractor Supplies | Tools | Hardware



P:800.950.7960 | sales@allGfab.com

#### Cadweld Molds - Type GT (GC-EXO-MOLD-GT)

allG offers exothermic molds that are available in both Cadweld and Thermoweld. Other sizes are available upon request.



Item# GTT-161G

14 m m #	Description	11	
Item #			Wt (lb)
GTT-14A1G	Cadweld Mold; #6 Solid Horizontal Thru Top of Vertical 1/2" Steel Ground Rod; Uses WM-32 shots; Handles included; (M-8434-S)	EA	N/A
GTT-161G	Cadweld Mold; #6 Solid Horizontal Thru Top of Vertical 5/8" Copper Clad Ground Rod; Uses WM-32 shots; Handles included; (M-8441-S)	EA	3.00
GTC-141T	Cadweld Mold; Vertical 1/2" Copper Clad Ground Rod to #2 Solid Horizontal Thru Top; Uses WM-90 shots & L-160 handles; (M-537-S)	EA	5.00
GTC-151T	Cadweld Mold; Vertical 1/2" Unthreaded Copper Clad Ground Rod to #2 Solid Horizontal Thru Top; Uses WM-90 shots & L-160 handles; (N/A)	EA	5.00
GTC-142C	Cadweld Mold; Vertical 1/2" Copper Clad Ground Rod to 1/0 Stranded Horizontal Thru Top; Uses WM-90 shots & L-160 handles; (M-539)	EA	N/A
GTC-142G	Cadweld Mold; Vertical 1/2" Copper Clad Ground Rod to 2/0 Stranded Horizontal Thru Top; Uses WM-90 shots & L-160 handles; (M-540)	EA	5.00
GTC-148C	Cadweld Mold; Vertical 1/2" Copper Clad Ground Rod to 29/32 Ropelay Lightning Protection Conductor Horizontal Thru Top; Uses WM-115 shots & L-160 handles; (M-2375)	EA	N/A
GTC-161H	Cadweld Mold; Vertical 5/8" Copper Clad Ground Rod to #6 Stranded Horizontal Thru Top; Uses WM-90 shots & L-160 handles; (N/A)	EA	N/A
GTC-161G	Cadweld Mold; Vertical 5/8" Copper Clad Ground Rod to #6 Solid Horizontal Thru Top; Uses WM-90 shots & L-160 handles; (N/A)	EA	N/A
GTC-161L	Cadweld Mold; Vertical 5/8" Copper Clad Ground Rod to #4 Stranded Horizontal Thru Top; Uses WM-90 shots & L-160 handles; (M-5915)	EA	5.00
GTC-161V	Cadweld Mold; Vertical 5/8" Copper Clad Ground Rod to #2 Stranded Horizontal Thru Top; Uses WM-90 shots & L-160 handles; (M-545)	EA	5.00
GTC-161T	Cadweld Mold; Vertical 5/8" Copper Clad Ground Rod to #2 Solid Horizontal Thru Top; Uses WM-90 shots & L-160 handles; (M-545-S)	EA	5.00
GTC-162C	Cadweld Mold; Vertical 5/8" Copper Clad Ground Rod to 1/0 Stranded Horizontal Thru Top ; Uses WM-90 shots & L-160 handles; (M-547)	EA	5.00
GTC-162G	Cadweld Mold; Vertical 5/8" Copper Clad Ground Rod to 2/0 Stranded Horizontal Thru Top; Uses WM-115 shots & L-160 handles; (M-548)	EA	5.00
GTC-162L	Cadweld Mold; Vertical 5/8" Copper Clad Ground Rod to 3/0 Stranded Horizontal Thru Top; Uses WM-115 shots & L-160 handles; (M-549)	EA	5.00
GTC-162Q	Cadweld Mold; Vertical 5/8" Copper Clad Ground Rod to 4/0 Stranded Horizontal Thru Top; Uses WM-115 shots & L-160 handles; (M-550)	EA	5.00
GTC-162V	Cadweld Mold; Vertical 5/8" Copper Clad Ground Rod to 250 MCM Horizontal Thru Top; Uses WM-150 shots & L-160 handles; (M-551)	EA	5.50
GTC-163Q	Cadweld Mold; Vertical 5/8" Copper Clad Ground Rod to 500 MCM Horizontal Thru Top; Uses WM-250 shots & L-160 handles; (M-555)	EA	N/A
GTC-168N	Cadweld Mold; Vertical 5/8" Copper Clad Ground Rod to 28/16 Lightning Protection Conductor Horizontal Thru Top; Uses WM-90 shots & L-160 handles; (M-11481)	EA	N/A
GTC-168C	Cadweld Mold; Vertical 5/8" Copper Clad Ground Rod to 29/32 Lightning Conductor Horizontal Thru Top; Uses WM-150 shots & L-160 handles; (M-5099)	EA	5.00
GTC-168D	Cadweld Mold; Vertical 5/8" Copper Clad Ground Rod to 28/505 Lightning Protection Conductor Horizontal Thru Top; Uses WM-150 shots & L-160 handles; (M-5095)	EA	5.00
GTC-169F	Cadweld Mold; Vertical 5/8" Copper Clad Ground Rod to 19/#9 Copperweld Wire Horizontal Thru Top; Uses WM-150 shots & L-160 handles; (N/A)	EA	5.00
GTC-181E	Cadweld Mold; Vertical 3/4" Copper Clad Ground Rod to #8 Stranded Horizontal Thru Top; Uses WM-90 shots & L-160 handles; Requires (2) B-133-1L sleeves; (N/A)	EA	N/A
GTC-181H	Cadweld Mold; Vertical 3/4" Copper Clad Ground Rod to #6 Stranded Horizontal Thru Top; Uses WM-90 shots & L-160 handles; (N/A)	EA	3.00
GTC-181G	Cadweld Mold; Vertical 3/4" Copper Clad Ground Rod to #6 Solid Horizontal Thru Top; Uses WM-90 shots & L-160 handles; (N/A)	EA	5.00
GTC-331H	Cadweld Mold; Vertical Full 3/4" Steel Ground Rod to #6 Stranded Horizontal Thru Top; Uses WM-90 shots & L-160 handles; (N/A)	EA	N/A
GTC-181L	Cadweld Mold; Vertical 3/4" Copper Clad Ground Rod to #4 Stranded Horizontal Thru Top; Uses WM-90 shots & L-160 handles; (M-6201)	EA	N/A
GTC-181V	Cadweld Mold; Vertical 3/4" Copper Clad Ground Rod to #2 Stranded Horizontal Thru Top; Uses WM-90 shots & L-160 handles; (M-556)	EA	5.00
GTC-331V	Cadweld Mold; Vertical Full 3/4" Steel Ground Rod to #2 Stranded Horizontal Thru Top; Uses WM-90 shots & L-160 handles; (M-556-N)	EA	N/A
GTC-181T	Cadweld Mold; Vertical 3/4" Copper Clad Ground Rod to #2 Solid Horizontal Thru Top; Uses WM-90 shots & L-160 handles; (M-556-S)	EA	5.00
GTC-181Y	Cadweld Mold; Vertical 3/4" Copper Clad Ground Rod to #1 Stranded Horizontal Thru Top; Uses WM-90 shots & L-160 handles; (M-557)	EA	5.00
GTC-182C	Cadweld Mold; Vertical 3/4" Copper Clad Ground Rod to 1/0 Stranded Horizontal Thru Top; Uses WM-115 shots & L-160 handles; (M-558)	EA	5.00
GTC-332C	Cadweld Mold; Vertical Full 3/4" Steel Ground Rod to 1/0 Stranded Horizontal Thru Top; Uses WM-115 shots & L-160 handles; (M-558-N)	EA	N/A

6

## **Grounding Materials**

GTC-182G	Cadweld Mold; Vertical 3/4" Copper Clad Ground Rod to 2/0 Stranded Horizontal Thru Top; Uses WM-115 shots & L-160 handles; (M-559)	EA	5.00
GTC-332G	Cadweld Mold; Vertical Full 3/4" Steel Ground Rod to 2/0 Stranded Horizontal Thru Top; Uses WM-115 shots & L-160 handles; (N/A)	EA	4.00
GTC-182L	Cadweld Mold; Vertical 3/4" Copper Clad Ground Rod to 3/0 Stranded Horizontal Thru Top; Uses WM-115 shots & L-160 handles; (M-560)	EA	5.00
GTC-182LW	Cadweld Mold; Vertical 3/4" Copper Clad Ground Rod to 3/0 Stranded Horizontal Thru Top with Wear Plates; Uses WM-115 shots & L-160 handles; (N/A)	EA	N/A
GTC-332L	Cadweld Mold; Vertical Full 3/4" Steel Ground Rod to 3/0 Stranded Horizontal Thru Top; Uses WM-115 shots & L-160 handles; (M-560-N)	EA	N/A
GTC-182Q	Cadweld Mold; Vertical 3/4" Copper Clad Ground Rod to 4/0 Stranded Horizontal Thru Top; Uses WM-115 shots & L-160 handles; (M-561)	EA	5.00
GTC-182QW	Cadweld Mold; Vertical 3/4" Copper Clad Ground Rod to 4/0 Stranded Horizontal Thru Top with Wear Plates; Uses WM-115 shots & L-160 handles; (N/A)	EA	6.50
GTC-332Q	Cadweld Mold; Vertical Full 3/4" Steel Ground Rod to 4/0 Stranded Horizontal Thru Top; Uses WM-115 shots & L-160 handles; (M-561-N)	EA	5.00
GTC-182V	Cadweld Mold; Vertical 3/4" Copper Clad Ground Rod to 250 MCM Stranded Horizontal Thru Top; Uses WM-115 shots & L-160 handles; (M-562)	EA	5.00
GTC-332V	Cadweld Mold; Vertical Full 3/4" Steel Ground Rod to 250 MCM Horizontal Thru Top; Uses WM-150 shots & L-160 handles; (M-562-N)	EA	N/A
GTC-183Q	Cadweld Mold; Vertical 3/4" Copper Clad Ground Rod to 500 MCM Horizontal Thru Top; Uses WM-250 shots & L-160 handles; (M-566)	EA	5.00
GTC-333Q	Cadweld Mold; Vertical Full 3/4" Steel Ground Rod to 500 MCM Horizontal Thru Top; Uses WM-250 shots & L-160 handles; (M-566-N)	EA	N/A
GTC-183X	Cadweld Mold; Vertical 3/4" Copper Clad Ground Rod to 600 MCM Horizontal Thru Top; Uses (2) WM-150 shots & L-160 handles; (N/A)	EA	6.00
GTC-188N	Cadweld Mold; Vertical 3/4" Copper Clad Ground Rod to 28/16 Lightning Protection Conductor Horizontal Thru Top; Uses WM-115 shots & L-160 handles; (M-5106)	EA	N/A
GTC-188C	Cadweld Mold; Vertical 3/4" Copper Clad Ground Rod to 29/32 Lightning Protection Conductor Horizontal Thru Top; Uses WM-150 shots & L-160 handles; (M-5105)	EA	5.00
GTC-188D	Cadweld Mold; Vertical 3/4" Copper Clad Ground Rod to 28/505 Lightning Protection Conductor Horiztonal Thru Top; Uses WM-150 shots & L-160 handles; (M-5102)	EA	5.00
GTC-222Q	Cadweld Mold; Vertical 1" Copper Clad Ground Rod to 4/0 Stranded Horizontal Thru Top; Uses WM-150 shots & L-160 handles; (M-572)	EA	N/A
GTC-228D	Cadweld Mold; Vertical 1" Copper Clad Ground Rod to 28/505 Lightning Protection Conductor Horizontal Thru Top; Uses WM-200 shots & L-160 handles; (M-2395)	EA	5.00
GTP-181H	Cadweld Mold; #6 Stranded Horizontal Thru Top of Vertical 3/4" Copper Clad Ground Rod; Uses WM-45 shots; Handles included; (M-8452)	EA	3.00
GTP-181G	Cadweld Mold; #6 Solid Horizontal Thru Top of Vertical 3/4" Copper Clad Ground Rod; Uses WM-45 shots; Handles included; (M-8452-S)	EA	3.00
GTP-181K	Cadweld Mold; #4 Solid Horizontal Thru Top of Vertical 3/4" Copper Clad Ground Rod; Uses WM-65 shots; Handles included; (M-8454-S)	EA	3.00
GTP-331H	Cadweld Mold; #6 Stranded Horizontal Thru Top of Vertical 3/4" Full Size Steel Ground Rod; Uses WM-45 shots; Handles included; (M-8452-N)	EA	N/A
GTP-331G	Cadweld Mold; #6 Solid Horizontal Thru Top of Vertical 3/4" Full Size Steel Ground Rod; Uses WM-45 shots; Handles included; (M-8452-NS)	EA	N/A
GTD-184L	Cadweld Mold; Vertical 3/4" Copper Clad Ground Rod to 750 MCM Horizontal Thru Top; Uses (2) WM-200 shots & L-159 handles; (M-567)	EA	N/A



## **Grounding Materials**

## $Cadweld \ Molds \ \textbf{-} \ \textbf{Type} \ \textbf{GY}_{(\textit{GC-EXO-MOLD-GY})}$

allG offers exothermic molds that are available in both Cadweld and Thermoweld. Other sizes are available upon request.



Item# GYE-161T

Item #	Description		Wt (lb)
GYP-16005M	#4 Stranded or Solid Horizontal Thru to Side 5/8" Vertical Ground Rod Cadweld Mold Only; Uses WM-65 shots & B-399-ES handle; (M-5729 or M-5729-S)	EA	5.00
GYP-16006M	Cadweld Mold; Vertical 5/8" Ground Rod to #2 Solid or Stranded Horizontal Thru Side (Mold Only); Uses WM-65 shots & B-399-ES handle; (M-5730 or M-5730-S)	EA	3.00
GYP-18009M	Cadweld Mold; Vertical 3/4" Ground Rod to #2 Solid or Stranded Horizontal Thru Side (Mold Only); Uses WM-65 shots & B-399-ES handle; (M-5847)	EA	3.00
GYR-181H	Cadweld Mold; Vertical 3/4" Copper Clad Ground Rod to #6 Stranded Horizontal Thru Side; Uses WM-90 shots & L-160 handles; Requires B-112 adapter sleeve; (N/A)	EA	4.00
GYE-161V	Cadweld Mold; Vertical 5/8" Threaded Copper Clad Ground Rod to #2 Stranded Horizontal Thru Side; Uses WM-90 shots & L-160 handles; (M-2158-T)	EA	N/A
GYE-161T	Cadweld Mold; Vertical 5/8" Copper Clad Ground Rod to #2 Solid Horizontal Thru Side; Uses WM-90 shots & L-160 handles; (N/A)	EA	N/A
GYE-162C	Cadweld Mold; Vertical 5/8" Copper Clad Ground Rod to 1/0 Stranded Horizontal Thru Side; Uses WM-115 shots & L-160 handles; (N/A)	EA	N/A
GYE-162G	Cadweld Mold; Vertical 5/8" Copper Clad Ground Rod to 2/0 Stranded Horizontal Thru Side; Uses WM-115 shots & L-160 handles; (M-1587)	EA	7.00
GYE-162Q	Cadweld Mold; Vertical 5/8" Copper Clad Ground Rod to 4/0 Stranded Horizontal Thru Side; Uses WM-150 shots & L-160 handles; (M-1588)	EA	7.00
GYE-168C	Cadweld Mold; Vertical 5/8" Copper Clad Ground Rod to 29/17 & 32/17 Lightning Protection Conductor Horizontal Thru Side; Uses WM-150 shots & L-160 handles; (M-5118)	EA	7.00
GYE-168D	Cadweld Mold; Vertical 5/8" Copper Clad Ground Rod to 28/505 Lightning Protection Conductor Horizontal Thru Side; Uses WM-150 shots & L-160 handles; (M-5115)	EA	6.65
GYE-181L	Cadweld Mold; Vertical 3/4" Copper Clad Ground Rod to #4 Stranded Horizontal Thru Side; Uses WM-90 shots & L-160 handles; (M-2160)	EA	N/A
GYE-181K	Cadweld Mold; Vertical 3/4" Copper Clad Ground Rod to #4 Solid Horizontal Thru Side; Uses WM-90 shots & L-160 handles; (M-2160-S)	EA	5.00
GYE-181T	Cadweld Mold; Vertical 3/4" Copper Clad Ground Rod to #2 Solid Horizontal Thru Side; Uses WM-90 shots & L-160 handles; (M-5847-S)	EA	7.00
GYE-182C	Cadweld Mold; Vertical 3/4" Copper Clad Ground Rod to 1/0 Stranded Horizontal Thru Side; Uses WM-115 shots & L-160 handles; (M-1594)	EA	7.00
GYE-182G	Cadweld Mold; Vertical 3/4" Copper Clad Ground Rod to 2/0 Stranded Horizontal Thru Side; Uses WM-115 shots & L-160 handles; (M-1595)	EA	7.00
GYE-182GW	Cadweld Mold; Vertical 3/4" Copper Clad Ground Rod to 2/0 Stranded Horizontal Thru Side with Wear Plates; Uses WM-115 shots & L-160 handles; Uses WM-115 shots & L-160 handles; (N/A)	EA	7.00
GYE-182L	Cadweld Mold; Vertical 3/4" Copper Clad Ground Rod to 3/0 Stranded Horizontal Thru Side; Uses WM-150 shots & L-160 handles; (M-6608)	EA	7.00
GYE-182Q	Cadweld Mold; Vertical 3/4" Copper Clad Ground Rod to 4/0 Stranded Horizontal Thru Side; Uses WM-150 shots & L-160 handles; (M-1596)	EA	7.00
GYE-182QW	Cadweld Mold; Vertical 3/4" Copper Clad Ground Rod to 4/0 Stranded Horizontal Thru Side with Wear Plates; Uses WM-150 shots & L-160 handles; (N/A)	EA	7.00
GYE-188N	Cadweld Mold; Vertical 3/4" Copper Clad Ground Rod to 28/16 Lightning Protection Conductor Horizontal Thru Side; Uses WM-115 shots & L-160 handles; (M-5125)	EA	N/A
GYE-332C	Cadweld Mold; Vertical 3/4" Steel Ground Rod to 1/0 Stranded Horizontal Thru Side; Uses WM-115 shots & L-160 handles; (M-1594-N)	EA	N/A
GYE-332G	Cadweld Mold; Vertical 3/4" Steel Ground Rod to 2/0 Stranded Horizontal Thru Side; Uses WM-115 shots & L-160 handles; (M-1595-N)	EA	8.00
GYE-332Q	Cadweld Mold; Vertical 3/4" Steel Ground Rod to 4/0 Stranded Horizontal Thru Side; Uses WM-150 shots & L-160 handles; (N/A)	EA	N/A
GYE-372Q	Cadweld Mold; Vertical 1" Steel Ground Rod to 4/0 Stranded Horizontal Thru Side; Uses WM-150 shots & L-160 handles; (N/A)	EA	7.00
GYJ-183Q	Cadweld Mold; Vertical 3/4" Copper Clad Ground Rod to 500 MCM Horizontal Thru Side; Uses WM-500 shots & L-159 handles; (M-1601)	EA	16.00

## **Grounding Materials**

#### Cadweld Molds - Type HA (GC-EXO-MOLD-HA)

allG offers exothermic molds that are available in both Cadweld and Thermoweld. Other sizes are available upon request.

Item #	Description	Unit	Wt (lb)
HAA-1H	Cadweld Mold; #6 Stranded Horizontal Dead End On Surface to Horizontal Steel; Uses WM-45 shots; Handles included; (M-628)	EA	3.00
HAA-1G	Cadweld Mold; #6 Solid Horizontal Dead End On Surface to Horizontal Steel; Uses WM-45 shots; Handles included; (M-628-S)	EA	N/A
HAA-1H-350C	Cadweld Mold; #6 Stranded Horizontal Dead End On Surface to Horizontal 3" thru 4" Diameter Steel Pipe; Uses WM-45 shots; Handles included; (N/A)	EA	3.00
HAA-1L	Cadweld Mold; #4 Stranded Horizontal Dead End On Surface to Horizontal Steel; Uses WM-45 shots; Handles included; (M-629)	EA	5.00
HAA-1V	Cadweld Mold; #2 Stranded Horizontal Dead End On Surface to Horizontal Steel; Uses WM-45 shots; Handles included; (M-630)	EA	3.00
HAA-1V-162C	Cadweld Mold; #2 Stranded Horizontal Dead End On Surface to Horizontal 1-1/4" thru 2" Steel Pipe; Uses WM-45 shots; Handles included; (M-6016)	EA	3.00
HAA-1T	Cadweld Mold; #2 Solid Horizontal Dead End On Surface to Horizontal Steel; Uses WM-45 shots; Handles included; (M-630-S)	EA	3.00
HAA-1T-162C	Cadweld Mold; #2 Solid Horizontal Dead End On Surface to Horizontal 1-1/4" thru 2" Steel Pipe; Uses WM-45 shots; Handles included; (M-6016-S)	EA	N/A
HAA-1V-7C	Cadweld Mold; #2 Stranded Horizontal Dead End On Surface to Horizontal 6" thru 8" OD Steel Pipe; Uses WM-45 shots; Handles included; (M-2514)	EA	5.00
HAA-1Y	Cadweld Mold; ALT #2825-CC5A05 Horizontal Dead End On Surface to Horizontal Steel; Uses WM-65 shots; Handles included; (N/A)	EA	5.00
HAA-8N	Cadweld Mold; 28/16 Lightning Protection Conductor Horizontal Dead End on Surface to Horizontal Flat Steel; Uses WM-65 shots; Handles included; (M-11480)	EA	N/A
HAC-1H013	Cadweld Mold; #6 Stranded Horizontal Dead End to 26 Ga x 2" Wide Copper Strip SRG Connection; Uses WM-25 shots & L-160 handles; (M-2763)	EA	N/A
HAH-2Q-350C	Cadweld Mold; 4/0 Stranded Horizontal Dead End On Surface to 3" thru 4" Horizontal Steel Pipe; Uses WM-115 shots; Includes handles; (M-9236)	EA	8.00
HAH-2Q8C	Cadweld Mold; 4/0 Stranded Horizontal Dead End On Surface to 6" thru 10" Horizontal Steel Pipe; Uses WM-115 shots; Includes handles; (M-9237)	EA	N/A
XLHAC-1H013	Smokeless Cadweld Mold; #6 Stranded Horizontal Tap to 26 Ga x 2" or Wider Copper Strip; Uses XL-25 shots & XLL-160 handles; (LE-2763)	EA	N/A
XLHAC-1V012	Smokeless Cadweld Mold; #2 Stranded Horizontal Tap to Horizontal 26 Ga x 1-1/2" & Wider Copper Strip; Uses XL-32 shots & XLL-160 handles; (LE-6254)	EA	4.75

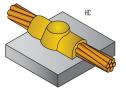
HA

Item# HAA-1H

#### Cadweld Molds - Type HC (GC-EXO-MOLD-HC)

allG offers exothermic molds that are available in both Cadweld and Thermoweld. Other sizes are available upon request.

Item #	Description	Unit	Wt (lb)
HCA-1V	Cadweld Mold; #2 Stranded Horizontal Thru to Horizontal Flat Steel (Cable on Surface); Uses WM-45 shots; Includes frame & handles; (M-604)	EA	3.00
HCA-1T	Cadweld Mold; #2 Solid Horizontal Thru to Horizontal Flat Steel (Cable on Surface); Uses WM-45 shots; Includes frame & handles; (M-604-S)	EA	3.00

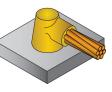


Item# HCA-1H

#### Cadweld Molds - Type HS (GC-EXO-MOLD-HS)

allG offers exothermic molds that are available in both Cadweld and Thermoweld. Other sizes are available upon request.

Item #	Description	Unit	Wt (lb)
HSC-2C	Cadweld Mold; 1/0 Stranded Dead End (Cable Off Surface) to Horizontal Flat Steel; Uses WM-90 shots & L-160 handles; (M-644)	EA	5.00
HSC-2G	Cadweld Mold; 2/0 Stranded Dead End (Cable Off Surface) to Horizontal Flat Steel; Uses WM-90 shots & L-160 handles; (M-645)	EA	5.00
HSC-2L	Cadweld Mold; 3/0 Stranded Dead End (Cable Off Surface) to Horizontal Flat Steel; Uses WM-115 shots & L-160 handles; (M-646)	EA	N/A
HSC-2LW	Cadweld Mold; 3/0 Stranded Dead End (Cable Off Surface) to Horizontal Flat Steel with Wear Plates; Uses WM-115 shots & L-160 handles; (M-646W)	EA	5.25
HSC-2Q	Cadweld Mold; 4/0 Stranded Dead End (Cable Off Surface) to Horizontal Flat Steel; Uses WM-115 shots & L-160 handles; (M-647)	EA	5.00
HSC-2V	Cadweld Mold; 250 MCM Dead End (Cable Off Surface) to Horizontal Flat Steel; Uses WM-115 shots & L-160 handles; (M-648)	EA	N/A
HSC-8C	Cadweld Mold; 29/32 Lightning Conductor Horizontal Dead End (Cable Off Surface) to Horizontal Flat Steel; Uses WM-115 shots & L-160 handle; (M-10900)	EA	N/A



Item# HSC-2G



**Grounding Materials** 

#### Cadweld Molds - Type HT (GC-EXO-MOLD-HT)

allG offers exothermic molds that are available in both Cadweld and Thermoweld. Other sizes are available upon request.

Item #	Description	Unit	Wt (lb)
HTC-2Q	Cadweld Mold; 4/0 Stranded Horizontal Thru to Horizontal Flat Steel (Cable Off Surface); Uses WM-150 shots & L-160 handles; (M-619)	EA	5.00
HTC-8D	Cadweld Mold; 28/505 Lightning Protection Conductor Horiztonal Thru to Horizontal Flat Steel (Cable Off Surface); Uses WM-150 shots & L-160 handles; (N/A)	EA	N/A

#### Cadweld Molds - Type LE (GC-EXO-MOLD-LE)

allG offers exothermic molds that are available in both Cadweld and Thermoweld. Other sizes are available upon request.

Item #	Description	Unit	Wt (lb)
LEC-2Q009	Cadweld Mold; 4/0 Stranded Horizontal Thru to Horizontal Tap 20 Ga Copper Strip; Uses WM-90 shots & L-160 handles; (M-6631)	EA	5.00
LEC-8C002	Cadweld Mold; 129 Lightning Protection Conductor Horizontal Thru to Horizontal Tap 20 Ga Copper Strip; Uses WM-115 shots & L-160 handles; (N/A)	EA	5.00
LEC-8D002	Cadweld Mold; 228 (28R) Lightning Protection Conductor Horizontal Thru to Horizontal Tap 20 Ga Copper Ground Plate; Uses WM-65 shots & L-160 handles; (N/A)	EA	5.00

#### Cadweld Molds - Type LJ (GC-EXO-MOLD-LJ)

allG offers exothermic molds that are available in both Cadweld and Thermoweld. Other sizes are available upon request.

Item #	Description	Unit	Wt (lb)
LJC-EG1G	Cadweld Mold; #6 Solid Horizontal Tap to Horizontal 1/4" x 1-1/2" & Wider Copper Bus Bar; Uses WM-65 shots & L-160 handles; (M-8054-S)	EA	5.00
LJC-CE1T	Cadweld Mold; #2 Solid Horizontal Tap to Horizontal 1/8" x 1" & Wider Copper Bus Bar; Uses WM-45 shots & L-160 handles; (M-10046)	EA	N/A
LJC-EG1V	Cadweld Mold; #2 Stranded Horizontal Tap to Horizontal 1/4" x 1- 1/2" & Wider Copper Bus Bar; Uses WM-65 shots & L-160 handles; (M-5415)	EA	5.00
LJC-EG1T	Cadweld Mold; #2 Solid Horizontal Tap to Horizontal 1/4" x 1-1/2" & Wider Copper Bus Bar; Uses WM-65 shots & L-160 handles; (M-5415-S)	EA	5.00
LJC-CE2C	Cadweld Mold; 1/0 Stranded Horizontal Tap to Horizontal 1/8" x 1" & Wider Copper Bus Bar; Uses WM-90 shots & L-160 handles; (M-7012)	EA	N/A
LJC-EG2C	Cadweld Mold; 1/0 Stranded Horizontal Tap to Horizontal 1/4" x 1-1/2" & Wider Copper Bus Bar; Uses WM-90 shots & L-160 handles; (M-1651)	EA	N/A
LJC-EG2G	Cadweld Mold; 2/0 Stranded Horizontal Tap to Horizontal 1/4" x 1-1/2" & Wider Copper Bus Bar; Uses WM-90 shots & L-160 handles; (M-1652)	EA	5.00
LJC-EG2L	Cadweld Mold; 3/0 Stranded Horizontal Tap to Horizontal 1/4" x 1-1/2" & Wider Copper Bus Bar; Uses WM-90 shots & L-160 handles; (M-1653)	EA	N/A
LJC-EG2Q	Cadweld Mold; 4/0 Stranded Horizontal Tap to Horizontal 1/4" x 1-1/2" & Wider Copper Bus Bar; Uses WM-90 shots & L-160 handles; (M-1654)	EA	5.00
LJC-2V001	Cadweld Mold; 250 MCM Horizontal Tap to Horizontal 20 Ga Copper Plate; Uses WM-115 shots & L-160 handles; (N/A)	EA	5.00
LJC-EG2V	Cadweld Mold; 250 MCM Horizontal Tap to Horizontal 1/4" x 1-1/2" & Wider Copper Bus Bar; Uses WM-115 shots & L-160 handles; (M-1655)	EA	N/A

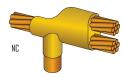
Item# HTC-2G

Item# LEC-1T003

#### Cadweld Molds - Type NC (GC-EXO-MOLD-NC)

allG offers exothermic molds that are available in both Cadweld and Thermoweld. Other sizes are available upon reauest.

Item #	Description	Unit	Wt (lb)
NCR-161T	Cadweld Mold; #2 Solid Horizontal Parallel Run & Tap to Top of Vertical 5/8" Copper Clad Ground Rod; Uses WM-115 shots & L-160 handles; (M-5395-S)	EA	5.00
NCR-182C	Cadweld Mold; 1/0 Stranded Horizontal Parallel Run & Tap to Top of 3/4" Copper Clad Ground Rod; Uses WM-150 shots & L-160 handles; (M-6025)	EA	5.00
NCR-182Q	Cadweld Mold; 4/0 Stranded Horizontal Parallel Run & Tap to Top of 3/4" Copper Clad Ground Rod; Uses WM-250 shots & L-160 handles; (M-2566)	EA	5.00
NCR-182V	Cadweld Mold; 250 MCM Horizontal Parallel Run & Tap to Top of 3/4" Copper Clad Ground Rod; Uses WM-250 shots & L-159 handles; (M-5904)	EA	8.00



Item# NCR-161T



LJ

## **Grounding Materials**

ND

169

RUN #2

RUN #1

#### Cadweld Molds - Type ND (GC-EXO-MOLD-ND)

allG offers exothermic molds that are available in both Cadweld and Thermoweld. Other sizes are available upon request.

Item #	Description	Unit	Wt (lb)	
NDR-161T	Cadweld Mold; #2 Solid (2 wires) Horizontal Parallel Thru Top of 5/8" Copper Clad Ground Rod; Uses WM-150 shots & L-160 handles; (M-5702-S)	EA	5.00	
NDR-181T	Cadweld Mold; #2 Solid (2 wires) Thru Top of 3/4" Copper Clad Ground Rod; Uses WM-150 shots & L160 handles; (M-2320-S)	EA	5.00	Item# NDR-161T

#### Cadweld Molds - Type PC (GC-EXO-MOLD-PC)

allG offers exothermic molds that are available in both Cadweld and Thermoweld. Other sizes are available upon request.

Item #	Description	Unit	Wt (lb)
PCC-1H1H	Cadweld Mold; #6 Stranded to #6 Stranded Horizontal Parallel Tap; Uses WM-25 shots & L-160 handles; (M-1271)	EA	5.00
PCC-1V1H	Cadweld Mold; #2 Stranded Horizontal Thru Stacked Parallel to #6 Stranded Horizontal Tap; Uses WM-32 shots & L-160 handles; (M-1278)	EA	N/A
PCC-1T1T	Cadweld Mold; #2 Solid to #2 Solid Horizontal Parallel Tap; Uses WM-65 shots & L-160 handles; (M-1276-S)	EA	5.00
PCC-2G1T	Cadweld Mold; 2/0 Stranded to #2 Solid Horizontal Parallel Tap; Uses WM-90 shots & L-160 handles; (M-6724)	EA	5.00
PCC-2G2G	Cadweld Mold; 2/0 Stranded to 2/0 Stranded Horizontal Parallel Tap; Uses WM-115 shots & L-160 handles; (M-1294)	EA	N/A
PCC-2Q1G	Cadweld Mold; 4/0 Stranded to #6 Solid Horizontal Parallel Tap; Uses WM-90 shots & L-160 handles; (M-1309)	EA	5.00
PCC-2Q1V	Cadweld Mold; 4/0 Stranded to #2 Stranded Horizontal Parallel Tap; Uses WM-115 shots & L-160 handles; (M-1306)	EA	5.00
PCC-2Q2Q	Cadweld Mold; 4/0 Stranded to 4/0 Stranded Horizontal Parallel Tap; Uses WM-150 shots & L-160 handles; (M-1302)	EA	5.00
PCC-3Q3Q	Cadweld Mold; 500 MCM to 500 MCM Horizontal Parallel Tap; Uses (2) WM-150 shots & L-160 handles; (N/A)	EA	N/A

#### Cadweld Molds - Type PG (GC-EXO-MOLD-PG)

allG offers exothermic molds that are available in both Cadweld and Thermoweld. Other sizes are available upon request.

Item #	Description	Unit	Wt (lb)
PGT-1D1D	Cadweld Mold; #8 Solid Horizontal Thru Parallel to #8 Solid Horizontal Thru; Uses WM-15 shots; Handles included; (N/A)	EA	N/A
PGT-1H1H	Cadweld Mold; #6 Stranded Horizontal Thru Parallel to #6 Stranded Horizontal Thru; Uses WM-25 shots; Handles included; (M-5618)	EA	3.00
PGT-1G1G	Cadweld Mold; #6 Solid Horizontal Thru Parallel to #6 Solid Horizontal Thru; Uses WM-25 shots; Handles included; (M-5618-S)	EA	3.00

#### Cadweld Molds - Type PH (GC-EXO-MOLD-PH)

allG offers exothermic molds that are available in both Cadweld and Thermoweld. Other sizes are available upon request.

Item #	Description	Unit	Wt (lb)
PHR-1V1V	Cadweld Mold; #2 Stranded Vertical Thru Parallel to #2 Stranded Vertical Thru; Uses WM-115 shots & L-160 handles; (N/A)	EA	5.50
PHR-1T1T	Cadweld Mold; #2 Solid Vertical Thru Parallel to #2 Solid Vertical Thru; Uses WM-115 shots & L-160 handles; (M-7304-S)	EA	6.00
PHR-2C2C	Cadweld Mold; 1/0 Stranded Vertical Thru Parallel to 1/0 Stranded Vertical Thru; Uses WM-150 shots & L-160 handles; (M-0005)	EA	5.00
PHR-2L2L	Cadweld Mold; 3/0 Stranded Vertical Thru Parallel to 3/0 Stranded Vertical Thru; Uses WM-250 shots & L-160 handles; (M-8899)	EA	N/A
PHJ-2Q2Q	Cadweld Mold; 4/0 Stranded Vertical Thru Parallel to 4/0 Stranded Vertical Thru; Uses (2) WM-200 shots & L-159 handles; (M-6596)	EA	12.00
PHJ-8K8K	Cadweld Mold; 507 Lightning Protection Conductor Vertical Thru Parallel to 507 Lightning Protection Conductor Vertical Thru; Uses (2) WM-200 shots & L-159 handles; (N/A)	EA	N/A



Item# PHR-1T1T

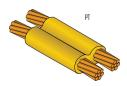


Item# PCC-1H1H



P:800.950.7960 | sales@allGfab.com

**Cadweld Molds - Type PT** (GC-EXO-MOLD-PT) allG offers exothermic molds that are available in both Cadweld and Thermoweld. Other sizes are available upon request.



Item# PTC-1G2G

Item #	Description	Unit	Wt (lb)
PTC-1E1E	Cadweld Mold; #8 Stranded Horizontal Thru Parallel to #8 Stranded Horizontal Thru; Uses 25 shots & L-160 handles; (N/A)	EA	5.00
PTC-1D1D	Cadweld Mold; #8 Solid Horizontal Thru Parallel to #8 Solid Horizontal Thru; Uses 25 shots & L-160; (N/A)	EA	N/A
PTC-1H1H	Cadweld Mold; #6 Stranded Horizontal Thru Parallel to #6 Stranded Horizontal Thru; Uses WM-32 shots & L-160 handles; (M-5965)	EA	N/A
PTC-1G1G	Cadweld Mold; #6 Solid Horizontal Thru Parallel to #6 Solid Horizontal Thru; Uses WM-32 shots & L-160 handles; (M-5965-S)	EA	5.00
DISCPTC-1G2G	DISCONTINUED Cadweld Mold; #6 Solid Horizontal Thru Parallel to 2/0 Stranded Horizontal Thru; Uses WM-65 shots & L-160 handles; (M-6214)	EA	5.00
PTC-1L1L	Cadweld Mold; #4 Stranded Horizontal Thru Parallel to #4 Stranded Horizontal Thru; Uses WM-32 shots & L-160 handles; (M-1311)	EA	5.00
PTC-1V1H	Cadweld Mold; #2 Stranded Horizontal Thru Parallel to #6 Stranded Horizontal Thru; Uses WM-45 shots & L-160 handles; (M-5631)	EA	5.00
PTC-1V1V	Cadweld Mold; #2 Stranded Horizontal Thru Parallel to #2 Stranded Horizontal Thru; Uses WM-65 shots & L-160 handles; (M-1313)	EA	5.00
PTC-1T1H	Cadweld Mold; #2 Solid Horizontal Thru Parallel to #6 Str Horizontal Thru; Uses WM-45 shots & L-160 handles; (M-5989)	EA	5.00
PTC-1T1G	Cadweld Mold; #2 Solid Horizontal Parallel Thru to #6 Solid Horizontal Thru; Uses WM-45 shots & L-160 handles; (M-5631-S)	EA	5.00
PTC-1T1K	Cadweld Mold; #2 Solid Horizontal Thru Parallel to #4 Solid Horizontal Thru; Uses WM-65 shots & L-160 handles; (N/A)	EA	N/A
PTC-1T1V	Cadweld Mold; #2 Solid Horizontal Thru Parallel to #2 Stranded Horizontal Thru; Uses WM-65 shots & L-160 handles; (M-5973)	EA	5.00
PTC-1T1T	Cadweld Mold; #2 Solid Horizontal Thru Parallel to #2 Solid Horizontal Thru; Uses WM-65 shots & L-160 handles; (M-1313-S)	EA	5.00
PTC-1Y1T	Cadweld Mold; #1 Stranded Horizontal Thru Parallel to #2 Solid Horizontal Thru; Uses WM-65 shots & L-160 handles; (M-6017)	EA	5.00
PTC-2C1V	Cadweld Mold; 1/0 Stranded Horizontal Thru Parallel to #2 Stranded Horizontal Thru; Uses WM-65 shots & L-160 handles; (M-1320)	EA	5.00
PTC-2C1T	Cadweld Mold; 1/0 Stranded Horizontal Thru Parallel to #2 Solid Horizontal Thru; Uses WM-65 shots & L-160 handles; (M-6044)	EA	5.00
PTC-2C2C	Cadweld Mold; 1/0 Stranded Horizontal Thru Parallel to 1/0 Stranded Horizontal Thru; Uses WM-90 shots & L-160 handles; (M-1318)	EA	5.00
PTC-2G1H	Cadweld Mold; 2/0 Stranded Horizontal Thru Parallel to #6 Stranded Horizontal Thru; Uses WM-90 shots & L-160 handles; (M-5342)	EA	4.50
PTC-2G1T	Cadweld Mold; 2/0 Stranded Horizontal Thru Parallel to #2 Solid Horizontal Thru; Uses WM-90 shots & L-160 handles; (M-8289)	EA	5.00
PTC-2G1V	Cadweld Mold; 2/0 Stranded Horizontal Thru Parallel to #2 Stranded Horizontal Thru; Uses WM-90 shots & L-160 handles; (M-1325)	EA	5.00
PTC-2G2G	Cadweld Mold; 2/0 Stranded Horizontal Thru Parallel to 2/0 Stranded Horizontal Thru; Uses WM-115 shots & L-160 handles; (M-1322)	EA	5.00
PTC-2G8C	Cadweld Mold; 2/0 Stranded Horizontal Thru Parallel to 129 Lightning Protection Conductor Horizontal Thru; Uses WM-150 shots & L-160 handles; (N/A)	EA	5.50
PTC-2G8D	Cadweld Mold; 2/0 Stranded Horizontal Thru Parallel to 228 Lightning Protection Conductor Horizontal Thru; Uses WM-150 shots & L-160 handles; (N/A)	EA	5.50
PTC-2L1G	Cadweld Mold; 3/0 Stranded Horizontal Thru Parallel to #6 Solid Horizontal Thru; Uses WM-90 shots & L-160 handles; (M-5679)	EA	5.50
PTC-2L1V	Cadweld Mold; 3/0 Stranded Horizontal Thru Parallel to #2 Stranded Horizontal Thru; Uses WM-115 shots & L-160 handles; (M-1330)	EA	N/A
PTC-2L2L	Cadweld Mold; 3/0 Stranded Horizontal Thru Parallel to 3/0 Stranded Horizontal Thru; Uses WM-150 shots & L-160 handles; (M-1326)	EA	5.00
PTC-2L2LW	Cadweld Mold; 3/0 Stranded Horizontal Thru Parallel to 3/0 Stranded Horizontal Thru with Wear Plates; Uses WM-150 shots & L-160 handles; (N/A)	EA	N/A
PTC-2L8D	Cadweld Mold; 3/0 Stranded Horizontal Thru Parallel to 228 Lightning Protection Conductor Horizontal Thru; Uses WM-150 shots & L-160 handles; (N/A)	EA	5.50
PTC-2Q1H	Cadweld Mold; 4/0 Stranded Horizontal Thru Parallel to #6 Stranded Horizontal Thru; Uses WM-90 shots & L-160 handles; (M-5684)	EA	5.00
PTC-2Q1G	Cadweld Mold; 4/0 Stranded Horizontal Thru Parallel to #6 Solid Horizontal Thru; Uses WM-90 shots & L-160 handles; (M-6552)	EA	5.00
PTC-2Q1L	Cadweld Mold; 4/0 Stranded Horizontal Thru Parallel to #4 Stranded Horizontal Thru; Uses WM-150 shots & L-160 handles; (M-5340)	EA	N/A
PTC-2Q1K	Cadweld Mold; 4/0 Stranded Horizontal Thru Parallel to #4 Solid Horizontal Thru; Uses WM-150 shots & L-160 handles; (M-5703)	EA	5.00
PTC-2Q1V	Cadweld Mold; 4/0 Stranded Horizontal Thru Parallel to #2 Stranded Horizontal Thru; Uses WM-150 shots & L-160 handles; (M-1336)	EA	5.00
PTC-2Q1VW	Cadweld Mold; 4/0 Stranded Horizontal Thru Parallel to #2 Stranded Horizontal Thru with Wear Plates	EA	6.00

**a** 

PTC-2Q1T	(on the 4/0 Opening Only); Uses WM-150 shots & L-160 handles; (N/A) Cadweld Mold; 4/0 Stranded Horizontal Thru Parallel to #2 Solid Horizontal Thru; Uses WM-150 shots & L-160 handles; (M-6805)	EA	5.00
PTC-2Q2C	Cadweld Mold; 4/0 Stranded Horizontal Thru Parallel to 1/0 Stranded Horizontal Thru; Uses WM-150 shots & L-160 handles; (M-1334)	EA	5.00
PTC-2Q2G	Cadweld Mold; 4/0 Stranded Horizontal Thru Parallel to 2/0 Stranded Horizontal Thru; Uses WM-150 shots & L-160 handles; (M-1333)	EA	5.00
PTC-2Q2GW	Cadweld Mold; 4/0 Stranded Horizontal Thru Parallel to 2/0 Stranded Horizontal Thru with Wear Plates; Uses WM-150 shots & L-160 handles; (N/A)	EA	6.00
PTC-2Q2Q	Cadweld Mold; 4/0 Stranded Horizontal Thru Parallel to 4/0 Stranded Horizontal Thru; Uses WM-200 shots & L-160 handles; (M-1331)	EA	5.00
PTC-2Q2QW	Cadweld Mold; 4/0 Stranded Horizontal Thru Parallel to 4/0 Stranded Horizontal Thru with Wear Plates; Uses WM-200 shots & L-160 handles; (N/A)	EA	5.00
PTC-2Q8C	Cadweld Mold; 4/0 Stranded Horizontal Thru Parallel to 29/32 Lightning Protection Conductor Horizontal Thru; Uses WM-150 shots & L-160 handles; (M-1150)	EA	5.00
PTC-2Q8D	Cadweld Mold; 4/0 Stranded Horizontal Thru Parallel to 228 Lightning Protection Conductor Horizontal Thru; Uses WM-150 shots & L-160 handles; (M-2060)	EA	5.00
PTC-2Q8K	Cadweld Mold; 4/0 Stranded Horizontal Thru Parallel to TLP 507 Lightning Protection Conductor Horizontal Thru; Uses WM-200 shots & L-160 handles; (N/A)	EA	5.00
PTC-2Q9F	Cadweld Mold; 4/0 Stranded Horizontal Thru Parallel to 19/#9 Copperweld Horizontal Thru; Uses WM-200 shots & L-160 handles; (M-8831)	EA	N/A
PTC-2Q9G	Cadweld Mold; 4/0 Stranded Horizontal Thru Parallel to 19/#8 Copperweld Horizontal Thru; Uses WM-250 shots & L-160 handles; (N/A)	EA	N/A
PTC-2V1V	Cadweld Mold; 250 MCM Horizontal Thru Parallel to #2 Stranded Horizontal Thru; Uses WM-150 shots & L-160 handles; (M-1343)	EA	5.20
PTC-2V2G	Cadweld Mold; 250 MCM Horizontal Thru Parallel to 2/0 Stranded Horizontal Thru; Uses WM-250 shots & L-160 handles; (M-1340)	EA	5.20
PTC-2V2Q	Cadweld Mold; Mold 250 MCM Horizontal Thru Parallel to 4/0 Stranded Horizontal Thru; Uses WM-200 shots & L-160 handles; (M-1338)	EA	5.20
PTC-2V2V	Cadweld Mold; 250 MCM Horizontal Thru Parallel to 250 MCM Horizontal Thru; Uses WM-250 shots & L-160 handles; (M-1337)	EA	5.50
PTC-3D3D	Cadweld Mold; 350 MCM Horizontal Thru Parallel to 350 MCM Horizontal Thru; Uses (2) WM-150 shots & L-160 handles; (N/A)	EA	N/A
PTC-3Q2G	Cadweld Mold; 500 MCM Horizontal Thru Parallel to 2/0 Stranded Horizontal Thru; Uses WM-150 shots & L-160 handles; (M-1378)	EA	N/A
PTC-3Q2L	Cadweld Mold; 500 MCM Horizontal Thru Parallel to 3/0 Stranded Horizontal Thru; Uses WM-200 shots & L-160 handles; (M-1377)	EA	N/A
PTC-3Q2Q	Cadweld Mold; 500 MCM Horizontal Thru Parallel to 4/0 Stranded Horizontal Thru; Uses WM-200 shots & L-160 handles; (M-1376)	EA	5.00
PTC-3Q8D	Cadweld Mold; 500 MCM Horizontal Thru Parallel to 28/505 Lightning Protection Conductor Horizontal Thru; Uses (2) WM-150 shots & L-160 handles; (N/A)	EA	N/A
PTC-8C1V	Cadweld Mold; 29/32 Lightning Protection Conductor Horizontal Thru Parallel to #2 Stranded Horizontal Thru; Uses WM-115 shots & L-160 handles; (N/A)	EA	5.00
PTC-8C8C	Cadweld Mold; 29/32 Lightning Protection Conductor Horizontal Thru Parallel to 29/32 Lightning Protection Conductor Horizontal Thru; Uses WM-150 shots & L-160 handles; (M-1207)	EA	5.00
PTC-8D8C	Cadweld Mold; 28/505 Lightning Protection Conductor Horizontal Thru Parallel to 29/32 Ropelay Lightning Protection Conductor Horizontal Thru; Uses WM-150 shots & L-160 handles; (N/A)	EA	N/A
PTC-8D8D	Cadweld Mold; 28/505 Lightning Protection Conductor Horizontal Thru Parallel to 28/505 Lightning Protection Conductor Horizontal Thru; Uses WM-200 shots & L-160 handles; (M-2213)	EA	5.00
PTC-8F8F	Cadweld Mold; 268 Lightning Protection Conductor Horizontal Thru Parallel to 268 Lightning Protection Conductor Horizontal Thru; Uses WM-200 shots & L-160 handles; (N/A)	EA	N/A
PTC-8K8K	Cadweld Mold; 507 Lightning Protection Conductor Horizontal Thru Parallel to 507 Lightning Protection Conductor Horizontal Thru; Uses (2) WM-150 shots & L-160 handles; (N/A)	EA	5.00
PTC-9F9F	Cadweld Mold; 19/#9 Copperweld Horizontal Thru Parallel to 19/#9 Copperweld Horizontal Thru; Uses WM-250 shots & L-160 handles; (M-9379)	EA	N/A
PTD-3Q3Q	Cadweld Mold; 500 MCM Horizontal Thru Parallel to 500 MCM Horizontal Thru; Uses (2) WM-200 shots & L-159 handles; (M-1371)	EA	6.00
PTD-3X3Q	Cadweld Mold; 600 MCM Horizontal Thru Parallel to 500 MCM Horizontal Thru; Uses WM-500 shots & L-159 handles; (N/A)	EA	6.00
PTD-4L3Q	Cadweld Mold; 750 MCM Horizontal Thru Parallel to 500 MCM Horizontal Thru; Uses WM-500 shots & L-159 handles; (M-1383)	EA	N/A

For updated information, visit allGfab.com

P: 800.950.7960 | sales@allGfab.com



## **Grounding Materials**

Cadweld Molds - Type RD (GC-EXO-MOLD-RD)

allG offers exothermic molds that are available in both Cadweld and Thermoweld. Other sizes are available upon request.



Item# RDC-521T

Item #	Description	Unit	Wt (lb)
RDC-531H	Cadweld Mold; Horizontal #5 Rebar to #6 Stranded Horizontal Thru "X"; Uses WM-65 shots, L-160 handles, & B-141A packing materials; (M-7724)	EA	N/A
RDM-522L	Cadweld Mold; 3/0 Stranded Horizontal Thru to Horizontal #4 Rebar "X"; Includes frame; Uses WM-150 shots & B-141A packing materials; (M-7722)	EA	8.00
RDM-522Q	Cadweld Mold; 4/0 Stranded Horizontal Thru to Horizontal #4 Rebar "X"; Includes frame; Uses WM-150 shots & B-141A packing materials; (M-7723)	EA	N/A
RDM-532Q	Cadweld Mold; 4/0 Stranded Horizontal Thru to Horizontal #5 Rebar; Includes frame; Uses WM-150 shots & B-141A packing materials; (M-7731)	EA	5.00
RDH-542Q	Cadweld Mold; 4/0 Stranded Horizontal Thru to Horizontal #6 & Larger Rebar "X" ; Uses WM-150 shots & B-144-C packing material; Handles included; (M-7739)	EA	8.00

#### Cadweld Molds - Type RJ (GC-EXO-MOLD-RJ)

allG offers exothermic molds that are available in both Cadweld and Thermoweld. Other sizes are available upon

request.			
Item #	Description	Unit	Wt (lb)
RJC-541L	Cadweld Mold; #4 Stranded Horizontal Tap to Side of #6 Vertical Rebar; Uses 65 shots, L-160 handles, & B-140-A packing material; (M-7909)	EA	5.00
RJC-531T	Cadweld Mold; #2 Solid Horizontal Tap to Side of #5 Vertical Rebar; Uses WM-65 shots, L-160 handles, & B-140-A packing materials; (M-7902-S)	EA	N/A
RJC-542Q	Cadweld Mold; 4/0 Stranded Horizontal Tap to Side of #6 Vertical Rebar; Uses WM-150 shots, L-160 handles, & B-140-A packing materials; (M-7915)	EA	N/A
RJE-592G	Cadweld Mold; 2/0 Stranded Horizontal Tap to Side of #11 Vertical Rebar "T"; Includes frame; Uses WM-150 shots, L-160 handles, & B-144B packing materials; (M-7921)	EA	5.50
RJC-532Q	Cadweld Mold; 4/0 Stranded Horizontal Tap to Side of #5 Vertical Rebar; Uses WM-150 shots, L-160 handles, & B-140-A packing materials; (M-7907)	EA	5.00
RJE-572Q	Cadweld Mold; 4/0 Stranded Horizontal Tap to Side of #9 Vertical Rebar "T"; Includes frame; Uses WM-150 shots, L-160 handles, & B-144B packing materials; (M-7923)	EA	N/A
RJE-592Q	Cadweld Mold; 4/0 Stranded Horizontal Tap to Side of #11 Vertical Rebar "T"; Includes frame; Uses WM-150 shots, L-160 handles, & B-144B packing materials; (M-7955)	EA	5.00



Item# RJC-521H

#### Cadweld Molds - Type RR (GC-EXO-MOLD-RR)

allG offers exothermic molds that are available in both Cadweld and Thermoweld. Other sizes are available upon request.

Item #	Description	Unit	Wt (lb)
RRA-561T	Caldweld Mold; Horizontal #8 Rebar to #2 Solid Horizontal Parallel Tap; Uses WM-45 shots & B-143-B packing material; Handles included; (N/A)	EA	N/A
RRA-531H	Caldweld Mold; Horizontal #5 Rebar to #6 Stranded Horizontal Parallel Tap; Uses WM-25 shots & B-143-B packing material; Handles included; (N/A)	EA	N/A
RRA-521T	Caldweld Mold; Horizontal #4 Rebar to #2 Solid Horizontal Parallel Tap; Uses WM-45 shots & B-143-A packing material; Handles included; (M-7510-S)	EA	3.00
RRC-532Q	Cadweld Mold; Horizontal #5 Rebar to 4/0 Stranded Horizontal Parallel Tap; Uses WM-115 shots & L-160 handles; (M-7523)	EA	N/A
RRH-542Q	Cadweld Mold; Horizontal #6 Rebar to 4/0 Stranded Horizontal Parallel Tap; Uses WM-115 shots & B-144-C packing material; Handles included; (M-7531)	EA	N/A
RRH-562Q	Cadweld Mold; Horizontal #8 Rebar to 4/0 Stranded Horizontal Parallel Tap; Uses WM-115 shots & B-144-C packing material; Handles included; (NA)	EA	5.25



Item# RRA-521T

### Cadweld Molds - Type RT (GC-EXO-MOLD-RT)

allG offers exothermic molds that are available in both Cadweld and Thermoweld. Other sizes are available upon request.

Item #	Description	Unit	Wt (lb)
RTH-552G	Cadweld Mold; #7 Rebar Horizontal Thru Stacked Parallel on top of 2/0 Stranded Horizontal Thru; Uses WM-115 shots & B-144-C packing material; Handles included; (N/A)	EA	N/A
RTH-552Q	Cadweld Mold; #7 Rebar Horizontal Thru Stacked Parallel on top of 4/0 Stranded Horizontal Thru; Uses WM-150 shts & B-144-C packing material; Handles included; (N/A)	EA	N/A
RTH-562G	Cadweld Mold; #8 Rebar Horizontal Thru Stacked Parallel on top of 2/0 Stranded Horizontal Thru; Uses WM-115 shots & B-144-C packing material; Handles included; (N/A)	EA	N/A
RTH-572Q	Cadweld Mold; #9 Rebar Horizontal Thru Stacked Parallel on top of 4/0 Stranded Horizontal Thru; Uses WM-150 shts & B-144-C packing material; Handles included; (N/A)	EA	N/A

## **Grounding Materials**

#### Cadweld Molds - Type SS (GC-EXO-MOLD-SS)

allG offers Exothermic Molds that are available in both Cadweld and Thermoweld. Other sizes are available upon request.



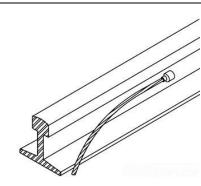
Item# SSC-1G

Item #	Description	Unit	Wt (lb)
SSC-1H	Cadweld Mold; #6 Stranded to #6 Stranded Horizontal Straight Splice; Uses WM-25 shots & L-160 handles; (M-200)	EA	3.00
SSC-1V	Cadweld Mold; #2 Stranded to #2 Stranded Horizontal Straight Splice; Uses WM-32 shots & L-160 handles; (M-203)	EA	N/A
SSC-2C	Cadweld Mold; 1/0 Stranded to 1/0 Stranded Horizontal Straight Splice; Uses WM-45 shots & L-160 handles; (M-205)	EA	5.00
SSC-2G	Cadweld Mold; 2/0 Stranded to 2/0 Stranded Horizontal Straight Splice; Uses WM-65 shots & L-160 handles; (M-206)	EA	5.00
SSC-2G1T	Cadweld Mold; 2/0 Stranded to #2 Solid Horizontal Straight Splice; Uses WM-45 shots & L-160 handles; (M-6968)	EA	5.00
SSC-2L	Cadweld Mold; 3/0 Stranded to 3/0 Stranded Horizontal Straight Splice; Uses WM-90 shots & L-160 handles; (M-207)	EA	N/A
SSC-2LW	Cadweld Mold; 3/0 Stranded to 3/0 Stranded Horizontal Straight Splice with Wear Plates; Uses WM-90 shots & L-160 handles; (N/A)	EA	N/A
SSC-2Q	Cadweld Mold; 4/0 Stranded to 4/0 Stranded Horizontal Straight Splice; Uses WM-90 shots & L-160 handles; (M-208)	EA	5.00
SSC-2QW	Cadweld Mold; 4/0 Stranded to 4/0 Stranded Horizontal Straight Splice with Wear Plates; Uses WM-90 shots & L-160 handles; (N/A)	EA	N/A
SSC-2Q8K	Cadweld Mold; 4/0 Stranded to 507 Lightning Protection Conductor Horizontal Straight Splice with Wear Plates; Uses WM-90 shots & L-160 handles; (N/A)	EA	N/A
SSC-2V	Caldweld Mold; 250 MCM to 250 MCM Horizontal Straight Splice; Uses WM-115 shots & L-160 handles; (M-209)	EA	N/A
SSC-3H	Caldweld Mold; 400 MCM to 400 MCM Horizontal Straight Splice; Uses WM-150 shots & L-160 handles; (M-212)	EA	N/A
SSC-3Q	Caldweld Mold; 500 MCM to 500 MCM Horizontal Straight Splice; Uses WM-200 shots & L-160 handles; (M-213)	EA	5.00
SSC-8D	Cadweld Mold; 28/505 to 28/505 Lightning Protection Conductor Horizontal Straight Splice; Uses WM-90 shots & L-160 handles; (M-5012)	EA	5.00
SSC-8F	Cadweld Mold; 268 to 268 Lightning Protection Conductor Horizontal Straight Splice; Uses WM-90 shots & L-160 handles; (M-5016)	EA	N/A
SSC-8K	Cadweld Mold; TLP 507 to TLP 507 Lightning Protection Conductor Straight Splice; Uses WM-115 shots & L-160 handles; (M-2180)	EA	5.00
SST-1K	Cadweld Mold; #4 Solid to #4 Solid Horizontal Straight Splice; Uses WM-25 shots; Handles included; (M-201-S)	EA	4.10
SST-1V	Cadweld Mold; #2 Stranded to #2 Stranded Horizontal Straight Splice; Uses WM-32 shots; Handle clamp included; (M-5625)	EA	1.75
SST-1T	Cadweld Mold; #2 Solid to #2 Solid Horizontal Straight Splice; Uses WM-32 shots; Handles included; (M-5625-S)	EA	1.75

#### Cadweld Molds - Type ST (GC-EXO-MOLD-ST)

allG offers exothermic molds that are available in both Cadweld and Thermoweld. Other sizes are available upon request.

Description	Unit	Wt (lb)
Cadweld Mold; 3/0 Stranded Horizontal Tap Parallel to Rail Web of 85 lb to 150 lb; Weld on left side of rail; Uses PB115 shots & L-160 and C-120J handles; T-43 mold sealer recommended; (N/A)	EA	N/A
Cadweld Mold; 3/0 Stranded Horizontal Tap Parallel to Rail Web of 85 lb to 150 lb; Weld on right side of rail; Uses PB115 shots & L-160 and C-120J handles; T-43 mold sealer recommended; (N/A)	EA	N/A
Cadweld Mold; 4/0 Stranded Horizontal Tap Parallel to Rail Web of 85 lb to 150 lb; Weld on left side of rail; Uses PB115 shots & L-160 and C-120J handles; T-43 mold sealer recommended; (N/A)	EA	5.00
Cadweld Mold; 4/0 Stranded Horizontal Tap Parallel to Rail Web of 85 lb to 150 lb; Weld on right side of rail; Uses PB115 shots & L-160 and C-120J handles; T-43 mold sealer recommended; (N/A)	EA	5.00
	Cadweld Mold; 3/0 Stranded Horizontal Tap Parallel to Rail Web of 85 lb to 150 lb; Weld on left side of rail; Uses PB115 shots & L-160 and C-120J handles; T-43 mold sealer recommended; (N/A) Cadweld Mold; 3/0 Stranded Horizontal Tap Parallel to Rail Web of 85 lb to 150 lb; Weld on right side of rail; Uses PB115 shots & L-160 and C-120J handles; T-43 mold sealer recommended; (N/A) Cadweld Mold; 4/0 Stranded Horizontal Tap Parallel to Rail Web of 85 lb to 150 lb; Weld on left side of rail; Uses PB115 shots & L-160 and C-120J handles; T-43 mold sealer recommended; (N/A) Cadweld Mold; 4/0 Stranded Horizontal Tap Parallel to Rail Web of 85 lb to 150 lb; Weld on left side of rail; Uses PB115 shots & L-160 and C-120J handles; T-43 mold sealer recommended; (N/A)	Cadweld Mold; 3/0 Stranded Horizontal Tap Parallel to Rail Web of 85 lb to 150 lb; Weld on left side of rail; Uses PB115 shots & L-160 and C-120J handles; T-43 mold sealer recommended; (N/A)       EA         Cadweld Mold; 3/0 Stranded Horizontal Tap Parallel to Rail Web of 85 lb to 150 lb; Weld on right side of rail; Uses PB115 shots & L-160 and C-120J handles; T-43 mold sealer recommended; (N/A)       EA         Cadweld Mold; 4/0 Stranded Horizontal Tap Parallel to Rail Web of 85 lb to 150 lb; Weld on left side of rail; Uses PB115 shots & L-160 and C-120J handles; T-43 mold sealer recommended; (N/A)       EA         Cadweld Mold; 4/0 Stranded Horizontal Tap Parallel to Rail Web of 85 lb to 150 lb; Weld on left side of rail; Uses PB115 shots & L-160 and C-120J handles; T-43 mold sealer recommended; (N/A)       EA         Cadweld Mold; 4/0 Stranded Horizontal Tap Parallel to Rail Web of 85 lb to 150 lb; Weld on right side of rail; Uses PB115 shots & L-160 and C-120J handles; T-43 mold sealer       EA



Item #STR-2Q-LH

#### Cadweld Molds - Type SV (GC-EXO-MOLD-SV)

allG offers exothermic molds that are available in both Cadweld and Thermoweld. Other sizes are available upon request.

Item #	Description	Unit	Wt (lb)
SVR-2Q8D	Cadweld Mold; 4/0 Stranded to 28/505 Lightning Protection Conductor Vertical Straight Splice; Uses WM-115 shots & L-160 handles; (M-8279)	EA	N/A

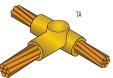




P:800.950.7960 | sales@allGfab.com

#### Cadweld Molds - Type TA (GC-EXO-MOLD-TA)

allG offers exothermic molds that are available in both Cadweld and Thermoweld. Other sizes are available upon request. allG provides more solutions in our exothermic mold line up with the ERICO CADWELD EXOLON connections ("smokeless molds"). The virtual elimination of smoke and a unique electronic starting system makes this an ideal solution for sensitive applications.



Item# TAC-8D1H

Item #	Description		Wt (lb)
TAC-1D1D	Cadweld Mold; #8 Solid Horizontal Run to #8 Solid Horizontal Tap "T"; Uses WM-32 shots & L-160 handles; (N/A)	EA	N/A
TAC-1G1G	Cadweld Mold; #6 Solid Horizontal Run to #6 Solid Horizontal Tap "T"; Uses WM-32 shots & L-160 handles; (M-5072-S)	EA	N/A
TAC-1L1L	Cadweld Mold; #4 Stranded Horizontal Run to #4 Stranded Horizontal Tap "T"; Uses WM-32 shots & L-160 handles; (M-221)	EA	N/A
TAC-1V1V	Cadweld Mold; #2 Stranded Horizontal Run to #2 Stranded Horizontal Tap "T"; Uses WM-45 shots & L-160 handles; (M-223)	EA	5.00
TAC-1T1V	Cadweld Mold; #2 Solid Horizontal Run to #2 Stranded Horizontal Tap "T"; Uses WM-45 shots & L-160 handles; (M-5856)	EA	5.00
TAC-1T1T	Cadweld Mold; #2 Solid Horizontal Run to #2 Solid Horizontal Tap "T"; Uses WM-45 shots & L-160 handles; (M-223-S)	EA	5.00
TAC-1T9F	Cadweld Mold; #2 Solid Horizontal Run to 19/#9 Copperweld Horizontal Tap "T"; Uses WM-115 shots & L-160 handles; (M-13437)	EA	N/A
TAC-2C1V	Cadweld Mold; 1/0 Stranded Horizontal Thru to #2 Stranded Horizontal Tap "T"; Uses WM-45 shots & L-160 handles; (M-230)	EA	4.75
TAC-2C2C	Cadweld Mold; 1/0 Stranded Horizontal Thru to 1/0 Stranded Horizontal Tap "T"; Uses WM-90 shots & L-160 handles; (M-228)	EA	5.00
TAC-2G1H	Cadweld Mold; 2/0 Stranded Horizontal Thru to #6 Stranded Horizontal Tap "T"; Uses WM-45 shots & L-160 handles; B-112 sleeve recommended; (M-5074)	EA	5.00
TAC-2G1V	Cadweld Mold; 2/0 Stranded Horizontal Thru to #2 Stranded Horizontal Tap "T"; Uses WM-45 shots & L-160 handles; (M-235)	EA	5.00
TAC-2G2G	Cadweld Mold; 2/0 Stranded Horizontal Thru to 2/0 Stranded Horizontal Tap "T"; Uses WM-90 shots & L-160 handles; (M-232)	EA	5.00
TAC-2G8N	Cadweld Mold; 2/0 Stranded Horizontal Thru to 28/16 Lightning Protection Conductor Horizontal Tap "T"; Uses WM-90 shots & L-160 handles; (M-12476)	EA	N/A
TAC-2G8D	Cadweld Mold; 2/0 Stranded Horizontal Thru to 28/505 Lightning Protection Conductor Horizontal Tap "T"; Uses WM-90 shots & L-160 handles; (N/A)	EA	N/A
TAC-2L2L	Cadweld Mold; 3/0 Stranded Horizontal Thru to 3/0 Stranded Horizontal Tap "T"; Uses WM-115 shots & L-160 handles; (M-236)	EA	5.00
TAC-2L2LW	Cadweld Mold; 3/0 Stranded Horizontal Thru to 3/0 Stranded Horizontal Tap "T" with Wear Plates; Uses WM-115 shots & L-160 handles; (N/A)	EA	N/A
TAC-2L8C	Cadweld Mold; 3/0 Stranded Horizontal Thru to 29/32 Lightning Protection Conductor Horizontal Tap "T"; Uses WM-115 shots & L-160 handles; (M-5244)	EA	5.33
TAC-2Q1V	Cadweld Mold; 4/0 Stranded Horizontal Thru to #2 Stranded Horizontal Tap "T"; Uses WM-90 shots & L-160 handles; (M-246)	EA	5.00
TAC-2Q1VW	Cadweld Mold; 4/0 Stranded Horzontal Thru to #2 Stranded Horizontal Tap "T" with Wear Plates; Uses WM-90 shots & L-160 handles; (M-246-CW)	EA	N/A
TAC-2Q1T	Cadweld Mold; 4/0 Stranded Horizontal Thru to #2 Solid Horizontal Tap "T"; Uses WM-90 shots & L-160 handles; (M-5348)	EA	5.00
TAC-2Q2C	Cadweld Mold; 4/0 Stranded Horizontal Thru to 1/0 Stranded Horizontal Tap "T"; Uses WM-90 shots & L-160 handles; (M-244)	EA	5.00
TAC-2Q2G	Cadweld Mold; 4/0 Stranded Horizontal Thru to 2/0 Stranded Horizontal Tap "T"; Uses WM-90 shots & L-160 handles; (M-243)	EA	5.00
TAC-2Q2L	Cadweld Mold; 4/0 Stranded Horizontal Thru to 3/0 Stranded Horizontal Tap "T; Uses WM-115 shots & L-160 handles; (M-242)	EA	5.00
TAC-2Q2LW	Cadweld Mold; 4/0 Stranded Horizontal Thru to 3/0 Stranded Horizontal Tap "T with Wear Plates; Uses WM-115 shots & L-160 handles; (M-242W)	EA	5.30
TAC-2Q2Q	Cadweld Mold; 4/0 Stranded Horizontal Thru to 4/0 Stranded Horizontal Tap "T"; Uses WM-150 shots & L-160 handles; (M-241)	EA	5.00
TAC-2Q2QW	Cadweld Mold; 4/0 Stranded Horizontal Thru to 4/0 Stranded Horizontal Tap "T" with Wear Plates; Uses WM-150 shots & L-160 handles; (M-241W)	EA	5.25
TAC-2Q8N	Cadweld Mold; 4/0 Stranded Horizontal Thru to 28/16 Lightning Protection Conductor Horizontal Tap "T"; Uses WM-90 shots & L-160 handles; (M-2270)	EA	N/A
TAC-2Q8C	Cadweld Mold; 4/0 Stranded Horizontal Thru to 29/32 Lightning Protection Conductor Horizontal Tap "T"; Uses WM-115 shots & L-160 handles; (M-5020)	EA	5.00
TAC-2Q8D	Cadweld Mold; 4/0 Stranded Horizontal Thru to 28/505 Lightning Protection Conductor Horizontal Tap "T"; Uses WM-115 shots & L-160 handles; (M-5036)	EA	5.00
TAC-2V1V	Caldweld Mold; 250 MCM Horizontal Run to #2 Stranded Horizontal Tap "T"; Uses WM-90 shots & L-160 handles; (M-253)	EA	N/A
TAC-2V2C	Caldweld Mold; 250 MCM Horizontal Run to 1/0 Stranded Horizontal Tap "T"; Uses WM-90 shots & L-160 handles; (M-251)	EA	5.00
			N/A

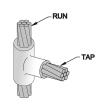
## **Grounding Materials**

TAC-2V2V	Cadweld Mold; 250 MCM Horizontal Thru to 250 MCM Horizontal Tap "T"; Uses WM-150 shots & L-160 handles; (M-247)	EA	5.00
TAC-3D3D	Cadweld Mold; 350 MCM Horizontal Run to 350 MCM Horizontal Tap "T"; Uses WM-200 shots & L-160 handles; (M-262)	EA	5.00
TAC-3H3H	Cadweld Mold; 400 MCM Horizontal Run to 400 MCM Horizontal Tap "T"; Uses WM-250 shots & L-160 handles; (M-271)	EA	N/A
TAC-3Q2C	Cadweld Mold; 500 MCM Horizontal Run to 1/0 Stranded Horizontal Tap; Uses WM-90 shots & L-160 handles; (M-287)	EA	N/A
TAC-3Q2Q	Cadweld Mold; 500 MCM Horizontal to 4/0 Stranded Horizontal Tap "T"; Uses WM-150 shots & L-160 handles; (M-285)	EA	5.00
TAC-3Q2QW	Cadweld Mold; 500 MCM Horizontal to 4/0 Stranded Horizontal Tap "T" with Wear Plates; Uses WM-150 shots & L-160 handles; (M-285-CW)	EA	N/A
TAC-3Q3Q	Cadweld Mold; 500 MCM Horizontal Run to 500 MCM Horizontal Tap "T"; Uses (2) WM-150 shots & L-160 handles; (M-280)	EA	N/A
TAC-8N8N	Cadweld Mold; 28/16 Lightning Protection Conductor Horizontal Thru to 28/16 Lightning Protection Conductor Horizontal Tap "T"; Uses WM-65 shots & L-160 handles; (M-5056)	EA	N/A
TAC-8C8C	Cadweld Mold; 29/32 Lightning Protection Conductor Horizontal Thru to 29/32 Lightning Protection Conductor Horizontal Tap "T"; Uses WM-115 shots & L-160 handles; (M-5048)	EA	5.00
TAC-8D8N	Cadweld Mold; 28/505 Lightning Conductor Horizontal Thru to 28/16 Lightning Conductor Horizontal Tap "T"; Uses WM-90 shots & L-160 handles; (M-2185)	EA	N/A
TAC-8D8D	Cadweld Mold; 28/505 Lightning Conductor Horizontal Thru to 28/505 Lightning Conductor Horizontal Tap "T"; Uses WM-115 shots & L-160 handles; (M-5287)	EA	5.00
TAC-8K8K	Cadweld Mold; 507/288 Lightning Protection Conductor Horizontal Thru to 507/288 Lightning Protection Conductor Horizontal Tap "T"; Uses WM-200 shots & L-160 handles; (M-2247)	EA	N/A
TAC-9C9C	Cadweld Mold; 7/#7 Copperweld Horizontal Thru to 7/#7 Copperweld Horizontal Tap "T" Tap; Uses WM-90 shots & L-160 handles; (M-9198)	EA	5.00
TAC-9F9F	Cadweld Mold; 19/#9 Copperweld Horizontal Thru to 19/#9 Copperweld Horizontal Tap "T"; Uses WM-150 shots & L-160 handles; (M-9067)	EA	5.00
XLTAC-2Q2Q	Smokeless Cadweld Mold; 4/0 Stranded Horizontal Run to 4/0 Stranded Horizontal Tap "T"; Uses XL-150 shots & XLL-160 handles; (LE-241)	EA	5.00

## Cadweld Molds - Type TC (GC-EXO-MOLD-TC)

allG offers exothermic molds that are available in both Cadweld and Thermoweld. Other sizes are available upon request.

Item #	Description	Unit	Wt (lb)
TCR-2Q2Q	Cadweld Mold; 4/0 Stranded Vertical Thru to 4/0 Stranded Horizontal Tap"T"; Uses WM-200 shots & L-160 handles; (N/A)	EA	5.00





## **Grounding Materials**

#### Cadweld Molds - Type VB (GC-EXO-MOLD-VB)

allG offers exothermic molds that are available in both Cadweld and Thermoweld. Other sizes are available upon request.

Item #	Description	Unit	Wt (lb)
VBC-1E	Cadweld Mold; #8 Stranded Vertical Cable Drop to Vertical Steel; Uses WM-45 shots & L160 handles; (M-5547)	EA	5.00
VBC-1T	Cadweld Mold; #2 Solid Vertical Cable Drop to Vertical Steel; Uses WM-65 shots & L-160 handles; (M-2781-S)	EA	5.00
VBC-1T-V3C	Cadweld Mold; #2 Solid Vertical Cable Drop to 1-1/4" thru 4" Steel Pipe; Uses WM-65 shots & B-160-V handles; (M-6199-S)	EA	5.00
VBC-1V	Cadweld Mold; #2 Stranded Vertical Cable Drop to Vertical Steel; uses WM-65 shots & L-160 handles; (M-2781)	EA	5.00
VBC-1Y	Cadweld Mold; ALT# 2825-CC5A05 Vertical Cable Drop to Vertical Steel; Uses WM-90 shots & L-160 handles; (M-5361)	EA	5.25
VBC-2C	Cadweld Mold; 1/0 Stranded Vertical Cable Drop to Vertical Steel; Uses WM-115 shots & L-160 handles; (M-2189)	EA	5.00
VBC-2G	Cadweld Mold; 2/0 Stranded Vertical Cable Drop to Vertical Steel; Uses WM-115 shots & L-160 handles; (M-2540)	EA	5.00
VBC-2G009	Cadweld Mold; 2/0 Stranded Performed Flexible Jumper Bond Vertical Cable Drop to 1-1/4" thru 3-1/2" Fence Post; Uses WM-90 shots & L-160 handles; (M-5495)	EA	5.00
VBC-2L	Cadweld Mold; 3/0 Stranded Vertical Cable Drop to Vertical Steel; Uses WM-150 & L-160 handles; (M-5362)	EA	N/A
VBC-2LW	Cadweld Mold; 3/0 Stranded Vertical Cable Drop to Vertical Steel with Wear Plates; Uses WM-150 & L-160 handles; (M-5362W)	EA	5.00
VBC-2Q	Cadweld Mold; 4/0 Stranded Vertical Cable Drop to Vertical Steel; Uses WM-150 shots & L-160 handles; (M-8718)	EA	5.00
VBC-2QW	Cadweld Mold; 4/0 Stranded Vertical Cable Drop to Vertical Steel with Wear Plates; Uses WM-150 shots & L-160 handles; (N/A)	EA	N/A
VBC-2Q003	Cadweld Mold; 4/0 Stranded Performed Flexible Jumper Bond Vertical Cable Drop to 1-1/4" to 3-1/2" Vertical Pipe; Uses WM-115 shots & L-160 handles; (M-6622)	EA	5.00
VBC-2Q-V3C	Cadweld Mold; 4/0 Stranded Vertical Cable Drop to 1-1/4" thru 4" Steel Pipe; Uses WM-150 shots & L-160 handles; (M-5622)	EA	N/A
VBC-2QV2	Cadweld Mold; 4/0 Stranded Vertical Cable Drop to 2" Vertical Steel Pipe; Uses WM-150 shots & L-160 handles; (N/A)	EA	5.00
VBC-8C	Cadweld Mold; 29/32 Lightning Protection Conductor Vertical Cable Drop to Vertical Steel; Uses WM-90 shots & L-160 handles; (M-2555)	EA	4.60



Item# VBC-1T

#### Cadweld Molds - Type VF (GC-EXO-MOLD-VF)

allG offers exothermic molds that are available in both Cadweld and Thermoweld. Other sizes are available upon request.

Item #	Description	Unit	Wt (lb)
VFC-1H	Cadweld Mold; #6 Stranded Vertical Tap to Vertical Steel; Uses WM-65 shots & L-160 handles; (M-1635)	EA	N/A
VFC-1H-V3C	Cadweld Mold; #6 Stranded Vertical Tap to 2" thru 4" Vertical Steel Pipe; Uses WM-65 shots & B-160-V handles; (M-8236)	EA	5.00
VFC-1V-V3C	Cadweld Mold; #2 Stranded Vertical Tap to 2" thru 4" Vertical Steel Pipe; Uses WM-65 shots & B-160-V handles; (M-6618)	EA	5.00
VFC-1T	Cadweld Mold; #2 Solid Vertical Tap To Vertical Steel; Uses WM-65 shots & L-160 handles; (M-1638-S)	EA	5.00
VFC-1T-V3C	Cadweld Mold; #2 Solid Vertical Tap to 2" thru 4" Vertical Steel Pipe; Uses WM-65 shots & B-160-V handles; (M-6618-S)	EA	5.00
VFC-2C	Cadweld Mold; 1/0 Stranded Vertical Tap to Vertical Steel; Uses WM-150 shots & L-160 handles; (M-1640)	EA	N/A
VFC-2G	Cadweld Mold; 2/0 Stranded Vertical Tap to Vertical Steel; Uses WM-150 shots & L-160 handles; (M-1641)	EA	5.00
VFC-2G-V3C	Cadweld Mold; 2/0 Stranded Vertical Tap to 2" thru 4" Vertical Steel Pipe; Uses WM-150 shots & B-160-V handles; (M-7993)	EA	N/A
VFR-2Q	Cadweld Mold; 4/0 Stranded Vertical Tap to Vertical Steel; Uses WM-200 shots & L-160 handles; (M-1643)	EA	N/A
VFR-2Q-V3C	Cadweld Mold; 4/0 Stranded Vertical Tap to 2" thru 4" Vertical Steel Pipe; Uses WM-200 shots & L-160 handles; (M-6615)	EA	6.00
VFR-2Q-V21C	Cadweld Mold; 4/0 Stranded Vertical Tap to 12" thru 24" Vertical Steel Pipe; Uses WM-200 shots & L-160 handles; (N/A)	EA	5.00
VFF-3Q	Cadweld Mold; 500 MCM Vertical Tap to Vertical Steel; Uses (2) WM-200 shots & L-159 handles; (M-1648)	EA	N/A
VFC-8C	Cadweld Mold; 29/32 Lightning Protection Conductor Vertical Tap to Vertical Steel; Uses WM-115 shots & L-160 handles; (M-5185)	EA	4.60

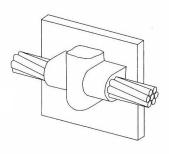


Item# VFC-1H

#### Cadweld Molds - Type VG (GC-EXO-MOLD-VG)

allG offers exothermic molds that are available in both Cadweld and Thermoweld. Other sizes are available upon request.

Item #	Description	Unit	Wt (lb)
VGT-1H004M	Cadweld Mold; #6 Stranded Horizontal Through to Side of Vertical 7/8" Square Pedestal (Cable On Surface); Uses WM-15 shots & B-399AS handles; (M-6125)	EA	3.00



RUN

#### Cadweld Molds - Type VN (GC-EXO-MOLD-VN)

allG offers exothermic molds that are available in both Cadweld and Thermoweld. Other sizes are available upon request.

Item #	Description	Unit	Wt (lb)	
VNC-1T-LH-1.5	Cadweld Mold; #2 Solid Horizontal Left Tap On Surface to 1-1/2" Vertical Steel Pipe; Uses WM-45 shots & L-160 handles; (M-2569-LS1)	EA	5.00	Item# VNC-1T-LH-1.5
VNC-1T-RH-1.5	Cadweld Mold; #2 Solid Horizontal Right Tap On Surface to 1-1/2" Vertical Steel Pipe; Uses WM-45 shots & L-160 handles; (N/A)	EA	5.00	

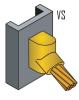




P:800.950.7960 | sales@allGfab.com

## Cadweld Molds - Type VS (GC-EXO-MOLD-VS)

allG offers exothermic molds that are available in both Cadweld and Thermoweld. Other sizes are available upon request.



Item# VSC-1H

Item #	Description	Unit	Wt (lb)
VSC-1E	Cadweld Mold; #8 Stranded 45 Degree Angular Cable Drop to Vertcal Steel; Uses WM-45 shots & L-160 handles; (N/A)		N/A
VSC-1H	Cadweld Mold; #6 Stranded 45 Degree Angular Cable Drop to Vertical Steel; Uses WM-45 shots & L-160 handles; Requires B-112 sleeves; (M-585)		5.00
VSC-1H-V3C	Cadweld Mold; #6 Stranded 45 Degree Angular Cable Drop to 1-1/2" thru 4" Vertical Steel Pipe; Uses WM- 45 shots & L-160 handles; (N/A)		5.00
VSC-1G-V1.25	Cadweld Mold; #6 Solid 45 Degree Angular Cable Drop to 1-1/4" Vertical Steel Pipe; Uses WM-45 shots & L-160 handles; (N/A)	EA	N/A
VSC-1L	Cadweld Mold; #4 Stranded 45 Degree Angular Cable to Vertical Steel; Uses WM-45 shots & L-160 handles; (M-586)	EA	5.00
VSC-1L-V3C	Cadweld Mold; #4 Stranded 45 Degree Angular Cable Drop to 1-1/2" thru 4" Vertical Steel Pipe; Uses WM-45 shots & L-160 handles; (M-2476)		5.00
VSC-1T	adweld Mold; #2 Solid 45 Degree Angular Cable Drop to Vertical Steel; Uses WM-45 shots & L-160 Indles; (M-588-S)		5.00
VSC-1T-V150	weld Mold; #2 Solid 45 Degree Angular Cable Drop to 1-1/2" Vertical Steel Pipe; Uses WM-45 shots 160 handles; (N/A)		5.00
VSC-1T-V3C	Cadweld Mold; #2 Solid 45 Degree Angular Cable Drop to 1-1/2" thru 4" Vertical Steel Pipe; Uses WM-45 shots & L-160 handles; (m-9233-S)		5.00
VSC-1T-V5C	weld Mold; #2 Solid 45 Degree Angular Drop to 4" thru 6" Vertical Pipe; Uses WM-45 shots & L-160 dles; (M-2480-S)		5.00
VSC-1T-V8C	eld Mold; #2 Solid 45 Degree Angular Drop to 6" thru 10" Vertical Steel Pipe; Uses WM-45 shots, handles, & B-158 chain; (M-2583-S)		N/A
VSC-1V	Cadweld Mold; #2 Stranded 45 Degree Angular Cable Drop to Vertical Steel; Uses WM-45 shots & L-160 handles; (M-588)	EA	5.00
VSC-1V-V3C	Cadweld Mold; #2 Stranded 45 Degree Angular Cable Drop to 1-1/2" thru 4" Vertical Steel Pipe; Uses WM-45 shots & L-160 handles; (M-9233)	EA	5.00
VSC-2C	adweld Mold; 1/0 Stranded 45 Degree Angular Cable Drop to Vertical Steel; Uses WM-90 shots & L-160 andles; (M-590)		5.00
VSC-2B	Cadweld Mold; 1/0 Solid 45 Degree Angular Cable Drop to Vertical Steel; Uses WM-90 shots & L-160 andles; (M-590-S)		N/A
VSC-2C-V3C	Cadweld Mold; 1/0 Stranded 45 Degree Angular Cable Drop to 2" thru 4" Vertical Steel Pipe; Uses WM-90 shots & L-160 handles; (M-2486)		5.00
VSC-2C-V8C	Cadweld Mold; 1/0 Stranded 45 Degree Angular Cable Drop to 6" thru 10" Vertical Steel Pipe; Uses WM-90 shots & L-160 handles; (M-2488)		5.00
VSC-2C-V21C	Cadweld Mold; 1/0 Stranded 45 Degree Angular Cable Drop to 12" thru 30" Vertical Steel Pipe; Uses WM-90 shots & L-160 handles; (M-2489)		5.00
VSC-2G	Cadweld Mold; 2/0 Stranded 45 Degree Angular Cable Drop to Vertical Steel; Uses WM-90 shots & L-160 handles; (M-591)		5.00
VSC-2G-V3C	Cadweld Mold; 2/0 Stranded 45 Degree Angular Cable Drop to 2" thru 4" Vertical Steel Pipe; Uses WM-90 shots & L-160 handles; (M-8833)		5.00
VSC-2G-V5C	Cadweld Mold; 2/0 Stranded 45 Degree Angular Cable Drop to 4" thru 6" Vertical Steel Pipe; Uses WM-90 shots & L-160 handles; (M-2490)		5.00
VSC-2G-V8C	Cadweld Mold; 2/0 Stranded 45 Degree Angular Cable Drop to 6" thru 10" Vertical Steel Pipe; Uses WM-90 shots & L-160 handles; (M-2491)		5.00
VSC-2L	Cadweld Mold; 3/0 Stranded 45 Degree Angular Cable Drop to Vertical Steel; Uses WM-115 shots & L-160 handles; (M-592)	EA	5.00
VSC-2L-V3C	Cadweld Mold; 3/0 Stranded 45 Degree Angular Cable Drop to 2" thru 4" Vertical Steel Pipe; Uses WM-115 shots & L-160 handles; (M-2493)	EA	5.00
VSC-2L-V21C	Cadweld Mold; 3/0 Stranded 45 Degree Angular Cable Drop to 12" thru 14" Vertical Steel Pipe; Uses WM-115 shots & L-160 handles; (M-2496)	EA	N/A
VSC-2Q	Cadweld Mold; 4/0 Stranded 45 Degree Angular Cable Drop to Vertical Steel; Uses WM-115 shots & L-160 handles; (M-593)	EA	5.00
VSC-2QW	Cadweld Mold; 4/0 Stranded 45 Degree Angular Cable Drop to Vertical Steel with Wear Plates; Uses WM-115 shots & L-160 handles; (N/A)	EA	N/A
VSC-2Q-V150	Cadweld Mold; 4/0 Stranded 45 Degree Angular Cable Drop to 1-1/2" Vertical Steel Pipe; Uses WM-115 shots & L-160 handles; (N/A)	EA	5.00
VSC-2Q-V3C	Cadweld Mold; 4/0 Stranded 45 Degree Angular Drop to 2" thru 4" Vertical Pipe; Uses WM-115 shots & L-160 & B-160-V handles; (M-9021)	EA	5.00
VSC-2Q-V5C	Cadweld Mold; 4/0 Stranded 45 Degree Angular Cable Drop to 5" Vertical Steel Pipe; Uses WM-115 shots & L-160 handles; (M-2497)	EA	5.00
VSC-2Q-V8C	Cadweld Mold; 4/0 Stranded 45 Degree Angular Cable Drop to 6" thru 10" Vertical Steel Pipe; Uses WM-115 shots & L-160 handles; (M-2498)	EA	5.00
VSC-2V	Cadweld Mold; 250 MCM 45 Degree Angular Cable Drop to Vertical Steel; Uses WM-115 shots & L-160 handles; (M-594)		N/A
VSC-3D	Cadweld Mold; 350 MCM 45 Degree Angular Cable Drop to Vertical Steel; Uses WM-200 shots & L-160 handles; (N/A)	EA	6.00

# **Grounding Materials**

179

VSC-3Q-V10	Cadweld Mold; 500 MCM 45 Degree Angular Cable Drop to 10" Vertical Steel Pipe; Uses WM-200 shots & L-160 handles; (N/A)	EA	N/A
VSC-3X	Cadweld Mold; 600 MCM 45 Degree Angular Cable Drop to Vertical Steel; Uses WM-200 shots & L-160 handles; (N/A)	EA	6.25
VSC-8N	Cadweld Mold; 28/16 Lightning Protection Conductor 45 Degree Angular Cable Drop to Vertical Steel; Uses WM-65 shots & L-160 handles; (M-5150)	EA	5.00
VSC-8C	Cadweld Mold; 29/32 Lightning Conductor 45 Degree Angular Cable Drop to Vertical Steel; Uses WM-90 shots & L-160 handles; (M-5149)	EA	5.00
VSC-8D	Cadweld Mold; 28/505 Lightning Conductor 45 Degree Angular Cable Drop to Vertical Steel; Uses WM-115 shots & L-160 handles; (M-5146)	EA	5.00
VSC-8D-V21C	Cadweld Mold; 228 Lightning Protection Conductor 45 Degree Angular Cable Drop to 12" thru 30" Vertical Steel Pipe; Uses WM-115 shots & L-160 handles; (N/A)	EA	5.00
VSC-8D-V3C	Cadweld Mold; 228 Lightning Protection Conductor 45 Degree Angular Cable Drop to 2" thru 4" Vertical Steel Pipe; Uses WM-115 shots & L-160 handles; (N/A)	EA	5.00
VSC-9F-V3C	Cadweld Mold; 19/#9 Copperweld 45 Degree Angular Cable Drop to 2" thru 4" Vertical Steel Pipe; Uses WM-90 shots & L-160 handles; (N/A)	EA	5.00

#### Cadweld Molds - Type VT (GC-EXO-MOLD-VT)

allG offers exothermic molds that are avaliable in both Cadweld and Thermoweld. Other sizes are available upon request.

Item #	Description	Unit	Wt (lb)
VTC-8D	Cadweld Mold; 28/505 Lightning Protection Conductor Horizontal Thru to Side of Vertical Steel; Uses WM-150 shots & L-160 handles; (N/A)	EA	N/A

# $Cadweld \ Molds \ \textbf{-} \ \textbf{Type} \ \textbf{VV}_{(\textit{GC-EXO-MOLD-VV})}$

allG offers Exothermic Molds that are available in both Cadweld and Thermoweld. Other sizes are available upon request.

Item #	Description	Unit	Wt (lb)
VVC-1T	Cadweld Mold; #2 Solid Vertical Thru Parallel to Vertical Steel; Uses WM-115 shots & L-160 handles; (M-1218-S)	EA	5.00
VVR-2L	Cadweld Mold; 3/0 Stranded Vertical Thru Parallel to Vertical Steel; WM-250 shots & L-160 handles; (M-1222)	EA	N/A
VVR-2G-V3C	Cadweld Mold; 2/0 Stranded Vertical Thru Parallel to 2"-4" Vertical Steel Pipe; Uses WM-200 shots & L-160 handles; (M-1202)	EA	N/A
VVR-2Q	Cadweld Mold; 4/0 Stranded Vertical Thru Parallel to Vertical Steel; Uses WM-250 shots & L-160 handles; (M-1223)	EA	6.00
VVC-2Q-V125	Cadweld Mold; 4/0 Stranded Vertical Thru Parallel to Vertical 1-1/4" Steel Pipe; Uses WM-250 shots & L-160 handles; (N/A)	EA	6.00
VVR-8D	Cadweld Mold; 28/505 Lightning Protection Conductor Vertical Thru Parallel to Vertical Steel; Uses WM-250 shots & L-160 handles; (M-5154)	EA	6.00

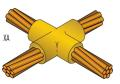


Item# VVC-1T

#### Cadweld Molds - Type XA (GC-EXO-MOLD-XA)

allG offers Exothermic Molds that are available in both Cadweld and Thermoweld. Other sizes are available upon request.

Item #	Description	Unit	Wt (lb)
XAC-1V1V	KAC-1V1V Cadweld Mold; #2 Stranded Horizontal to #2 Stranded Horizontal Cable Cross "X"; Tap cable cut (cables in same plane); Uses WM-65 shots & L-160 handles; (M-425)		5.00
XAC-1T1T	Cadweld Mold; #2 Solid Horizontal to #2 Solid Horizontal Cable Cross "X"; Tap cable cut (cables in same plane); Uses WM-65 shots & L-160 handles; (M-425-S)	EA	5.00
XAC-2G2G	Cadweld Mold; 2/0 Stranded Horizontal to 2/0 Stranded Horizontal Cable Cross "X"; Tap cable cut (cables in same plane); Uses WM-115 shots & L-160 handles; (M-434)	EA	4.50
XAC-2Q2Q	Cadweld Mold; 4/0 Stranded Horizontal to 4/0 Stranded Horizontal Cable Cross "X"; Tap cable cut (cables in same plane); Uses WM-200 shots & L-160 handles; (M-443)	EA	5.00
XAC-2V2V	Cadweld Mold; 250 MCM Horizontal to 250 MCM Horizontal Cable Cross "X"; Tap cable cut (cables in same plane); Uses WM-200 shots & L-160 handles; (M-449)	EA	6.00



Item# XAC-1T1T



Wireless Site Components | Lightning Protection | Grounding Materials | Electrical Components | Safety Equipment | Contractor Supplies | Tools | Hardware



# **Grounding Materials**

Cadweld Molds - Type XB (GC-EXO-MOLD-XB)

allG offers Exothermic Molds that are available in both Cadweld and Thermoweld. Other sizes are available upon request. The XBM mold is available in an updated model (XBQ) for use without a frame/welder. Same mold, only the XBQ uses the L160 Handle Clamp. Please contact allG for more information or any questions!

Item #	Description	Unit	Wt (lb)
XBC-1T1T	Cadweld Mold; Horizontal #2 Solid Overlapped (Not Cut) to Horizontal #2 Solid "X"; Uses WM-90 shots & L-160 handles; (M-2689-S)	EA	5.00
XBM-2Q2Q	4/0 Stranded Overlapped (Not Cut) 4/0 Stranded "X" Cadweld Mold; Uses WM-250 shots & includes frame with handles; (NA)	EA	7.00
XBQ-2C2C	Cadweld Mold; Horizontal 1/0 Stranded Overlapped (Not Cut) to Horizontal 1/0 Stranded "X"; Uses WM-150 shots & L-160 handles; (M-2694)	EA	5.50
XBQ-2L2L	Cadweld Mold; Horizontal 3/0 Stranded Overlapped (Not Cut) to Horizontal 3/0 Stranded "X"; Uses WM-250 shots & L-160 handles; (M-2702)	EA	5.50
XBQ-2Q2Q	Cadweld Mold; Horizontal 4/0 Stranded Overlapped (Not Cut) to Horizontal 4/0 Stranded "X"; Uses WM-250 shots & L-160 handles; (M-2707)	EA	7.00
XBQ-9F9F	Cadweld Mold; Horizontal 19/#9 Copperweld Overlapped (Not Cut) to Horizontal 19/#9 Copperweld "X"; Uses WM-200 shots & L-160 handles; (M-9186)	EA	5.00

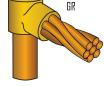


Item# XBC-1T1T

Exothermic Single Shot Kits-GR (GC-EXO-SSK-GR)
--

allG offers Exothermic Molds that are available in both Cadweld and Thermoweld. Other sizes are available upon request.

Item #	Description	Unit	Wt (lb)
GR1-141L	Cadweld Mold Single Shot Exothermic Kit; Vertical 1/2" Copper Clad Ground Rod to #3/#4 Solid or #4/#6 Stranded Horizontal Tap; (N/A)	EA	0.42
GR1-161G	Cadweld Mold Single Shot Exothermic Kit; Vertical 5/8" Copper Clad Ground Rod to #6/#8 Solid or #8 Stranded Horizontal Tap; (M-2012)	EA	0.43
GR1-161V	Cadweld Mold Single Shot Exothermic Kit; Vertical 5/8" Copper Clad Ground Rod to #2/#1 Solid or #3/#2 Stranded Horizontal Tap; (M-2014)	EA	N/A
GR1-162C	Cadweld Mold Single Shot Exothermic Kit; Vertical 5/8" Copper Clad Ground Rod to 2/0-1/0 Solid or 1/0-#1 Stranded Horizontal Tap; (M-2015)	EA	0.49
GR1-162Q	Cadweld Mold Single Shot Exothermic Kit; Vertical 5/8" Copper Clad Ground Rod to 4/0 Stranded Horizontal Tap; (N/A)	EA	0.58
GR1-181L	Cadweld Mold Single Shot Exothermic Kit; Vertical 3/4" Ground Rod to #3/#4 Solid or #4/#6 Stranded Horizontal Tap; (M-2018)	EA	0.55
GR1-181V	Cadweld Mold Single Shot Exothermic Kit; Vertical 3/4" Copper Clad Ground Rod to #1/#2 Solid or #2/#3 Stranded Horizontal Tap; (M-2019)	EA	0.55
GR1-182C	Cadweld Mold Single Shot Exothermic Kit; Vertical 3/4" Copper Clad Ground Rod to 2/0-1/0 Solid or 1/0-#1 Stranded Horizontal Tap; (M-2020)	EA	0.60
GR1-182Q	Cadweld Mold Single Shot Exothermic Kit; Vertical 3/4" Copper Clad Ground Rod to 4/0 Stranded Horizontal Tap; (N/A)	EA	0.57

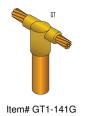


Item# GR1-141G

#### Exothermic Single Shot Kits-GT (GC-EXO-SSK-GT)

allG offers Exothermic Single Shot Kits that are avaliable in both Cadweld and Thermoweld. Must be purchased in Standard Package.

Item #	Description	Unit	Wt (lb)
GT1-161L	Cadweld Mold Single Shot Exothermic Kit; Vertical 5/8" Copper Clad Ground Rod to #3/#4 Solid or #4/#6 Stranded Horizontal Thru; (M-2028)	EA	0.45
GT1-161V	Cadweld Mold Single Shot Exothermic Kit; Vertical 5/8" Copper Clad Ground Rod to #1/#2 Solid or #2/#3 Stranded Horizontal Thru; (M-2029)	EA	0.60
GT1-162C	Cadweld Mold Single Shot Exothermic Kit; 5/8" Copper Clad Groumd Rod to 2/0-1/0 Solid or 1/0-#1 Stranded Horizontal Thru; (M-2030)	EA	0.59
GT1-162G	Cadweld Mold Single Shot Exothermic Kit; Vertical 5/8" Copper Clad Ground Rod to 2/0 Stranded Horizontal Thru; (N/A)	EA	N/A
GT1-181G	Cadweld Mold Single Shot Exothermic Kit; Vertcal 3/4" Copper Clad Ground Rod to #6/8 Solid or #8 Stranded Horizontal Thru; (M-2031)	EA	0.60
GT1-181L	Cadweld Mold Single Shot Exothermic Kit; Vertical 3/4" Copper Clad Ground Rod to #3/#4 Solid or #4/#6 Stranded Horizontal Thru; (M-2032)	EA	0.57
GT1-181V	Cadweld Mold Single Shot Exothermic Kit; Vertical 3/4" Copper Clad Ground Rod to #1/#2 Solid or #2/#3 Stranded Horizontal Thru; (M-2033)	EA	0.57
GT1-182C	Cadweld Mold Single Shot Exothermic Kit; Vertical 3/4" Copper Clad Ground Rod to 2/0-1/0 Solid or 1/0-#1 Stranded Horizontal Thru; (M-2034)	EA	0.58
GT1-182G	Cadweld Mold Single Shot Exothermic Kit; Vertical 3/4" Copper Clad Ground Rod to 2/0 Stranded Horizontal Thru; (N/A)	EA	N/A



#### Exothermic Single Shot Kits-NX (GC-EXO-SSK-NX)

allG offers exothermic single shots that are avaliable in both Cadweld and Thermoweld.

Item #	Description	Unit	Wt (lb)
NX1-181V	Cadweld Mold Single Shot Exothermic Kit; #1 & #2 Solid or #2 & #3 Stranded Horizontal Run Cables to Vertical 3/4" Ground Rod; (M-2110)	EA	0.57

#### Exothermic Handles & Handle Accessories (GC-EXO-HSS-01)

allG offers Exothermic Handles that are avaliable in both Cadweld and Thermoweld. All handles include a striker.

Item #	em # Description		Wt (lb)
B-160-V	Handle Clamp; With chain support; For vertical pipe; Flint gun sold separately; (40-0106-32)	EA	3.90
B-396	Clamp Handles; Magnetic; For type C molds or Price Key (PK) 4 & 17 molds; (40-4431-00)	EA	N/A
B-399-A	EZ Change Handle Only; No spring clamp; For type N, P, & T molds; For 7/8" square pedestals	EA	0.79
B-399-ES	Cadweld Mold Handles; For use with molds: GYP-16005M, GYP-16006M, & GYP-18009M	EA	1.00
L-159	Mold Handles; (40-0107-00)	EA	5.00
L-160	Cadweld Mold Handles; Flint gun sold separately; (40-0106-00)	EA	5.00
B-158	Replacement Chain for B-160V; 20" long	EA	N/A
C-120J	Vice Clamp Assembly for Rail Connections; Utilized in addition to L-160 handles to position ST & TP Cadweld molds	EA	N/A

Item# B-160-V

## Cadweld Exothermic Shots (GC-EXO-HSS-02)

allG offers exothermic shots which produces molten metal, intended for making permanent connections.

Item #	Description	Unit	Wt (lb)
WM-15	Cadweld 15 Weld Metal; 20/box	EA	0.05
WM-25	Cadweld 25 Weld Metal; 20/box	EA	0.07
WM-32	32 Weld Metal; 20/box	EA	0.10
WM-45	Cadweld 45 Weld Metal; 20/box	EA	0.14
WM-65	Cadweld 65 Weld Metal; 20/box	EA	0.17
WM-90	Cadweld 90 Weld Metal; 10/box	EA	0.24
WM-115	115 Weld Metal; 10/box	EA	0.31
WM-150	Cadweld 150 Weld Metal; 10/box	EA	0.40
WM-200	200 Weld Metal; 10/box	EA	0.52
WM-250	Cadweld 250 Weld Metal; 10/box	EA	0.60
WM-500	500 Weld Metal; 10/box	EA	N/A
XL-25	Smokeless Weld Metal; 25; 4 shots/box; (LE-25)	EA	1.50
XL-32	Smokeless Weld Metal; 32; 4 shots/box; ( LE-32)	EA	0.13
XL-45	Smokeless Weld Metal; 45; 4 shots/box; (LE-45)	EA	N/A
XL-90	Smokless Weld Metal; 90; 4 shots/box; (LE-90)	EA	0.28
XL-115	Cadweld Smokless Weld Metal; 115; 4 shots/box; (LE-115)	EA	2.50
XL-150	Smokeless Weld Metal; 150; 4 shots/box; (LE-150)	EA	N/A
XL-200	Smokeless Weld Metal; 200; 4 shots/box; (LE-200)	EA	0.55



Weld Metal - Exothermic Shot

**Grounding Materials** 

Item# NX1-141G

For updated information, visit allGfab.com

# **Grounding Materials**

P:800.950.7960 | sales@allGfab.com



#### Cadweld Plus Shots (GC-EXO-HSS-02a)

allG offers the CADWELD PLUS WELD METAL which produces a permanent exothermic connection that will not loosen, corrode, or increase in resistance for the life of the installation.

Item #	Description	Unit	Wt (lb)
25PLUSF20	Cadweld Plus Weld Metal; 25; Red color code; 20/pack	EA	0.14
32PLUSF20	Cadweld Plus Weld Metal; 32; White color code; 20/pack	EA	0.14
45PLUSF20	Cadweld Plus Weld Metal; 45; Light blue color code; 20/pack	EA	0.15
65PLUSF20	Cadweld Plus Weld Metal; 65; Dark green color code; 20/pack	EA	0.23
90PLUSF20	Cadweld Plus Weld Metal; 90; Gray color code; 10/pack	EA	0.30
115PLUSF20	Cadweld Plus Weld Metal; 115; Orange color code; 10/pack	EA	0.34
150PLUSF20	Cadweld Plus Weld Metal; 150; Dark blue color code; 10/pack	EA	0.45
200PLUSF20	Cadweld Plus Weld Metal; 200; Yellow color code; 10/pack	EA	0.52
250PLUSF20	Cadweld Plus Weld Metal; 250; Purple color code; 10/pack	EA	0.76
300PLUSF20	Cadweld Plus Weld Metal; 300; Light green color code; 10/pack	EA	0.83



Cadwell Plus Shots



Item# 250PLUSF20

#### Cadweld Plus Control Unit (GC-EXO-HSS-02b)

allG offers the Cadweld Plus Control Unit. It is a small, hand-held, battery-powered ignition tool that helps simplify the welded connection process. This unit eliminates the need for starting material and flint igniters by utilizing an electronic ignition. The field-replaceable lead offers increased flexibility and versatility in hard-to-reach areas. This CE/UL recognized battery-powered unit is designed for 600 connections with one set of 8 standard AA batteries (included), and requires no special batteries or chargers.

•			
Item #	Description	Unit	Wt (lb)
PLUSCU2L6	Cadweld Plus Control Unit; 0-130 degree F working temperature; 6' cable length; Compatible with AA & rechargable batteries	EA	2.05
PLUSCU-USED	Used Cadweld Plus Control Unit	EA	2.05
PLUSCU2RLD6	Replacement Lead; For Cadweld Plus Control Unit (ALT Part #PLUSCU2L6); 6'	EA	N/A
PLUSCULDQC	Replacement Lead; For Cadweld Plus Control Unit (ALT Part #PLUSCU); 6'	EA	0.30

#### Exothermic Welding Disks (GC-EXO-HSS-03)

allG offers exothermic welding disks that hold the powdered weld metal until the weld is made. Available in 3 sizes.

Item #	Description	Unit	Wt (lb)
B117A	Disc for Exothermic Molds; 3/4"; using 15 thru 32 shot sizes; 100/pack; (37-0320-01)	EA	0.01
B117B	Disc for Exothermic Molds; 1"; using 45 thru 115 shot sizes; 50/pack; (37-0320-02)	EA	0.01
B117C	Disc for Exothermic Molds; 1-1/2"; Using 150 thru 500 shot sizes; 50/pack; (37-0320-03)	EA	0.01



Item# B117A



Item #PLUSCU

#### Exothermic Adapter Sleeves (GC-EXO-HSS-04)

allG offers Exothermic Adapter Sleeves that are used to adapt a limited range of smaller cables to larger molds.

Item #	Description	Unit	Wt (lb)
B-112	Adapter Sleeve; #6 Stranded or #5 Solid in #2 Stranded mold; (38-0202-00)	EA	0.20
B-133-1L	Adapter Sleeve; #7/8/10 stranded or #6/8 solid in #4 stranded mold; (38-0201-00)	EA	0.20
B-133-1V	Adapter Sleeve; #4/5 stranded & #5 stranded or #3/4 solid in #2 stranded mold; (38-0207-00)	EA	0.20
B-133-2C	Adapter Sleeve; #2 stranded or #1 solid in 1/0 mold; (38-0203-00)	EA	0.30
B-133-2Q	Adapter Sleeve; Tinned copper; 2/0-1/0 stranded or 3/0 solid in 4/0 stranded mold; (38-0240-00)	EA	0.70
B-133-168	Adapter Sleeve; 168 (28/16) Lightning Protection wire to 4/0 stranded mold; (N/A)	EA	0.02

# Propane Torches & Heaters (GC-EXO-ACC-01)

allG offers Torch Heads featuring a trigger-start and made of cast aluminum. It is a self-igniting, high-temperature torch head designed for easy operation. Simply pull the trigger for ignition, and release it to turn off. This head produces a swirl flame and burns propane or mapp gas. Pressure regulation allows the flame to burn in any direction and ensures consistent performance. Even while the flame burns, the replaceable brass tip stays cool. The stainless steel burn tube, cast aluminum body, and brass burn tip are constructed for durability. The Propane Cylinder supplies the torch head, lanterns, stoves, grills, and other gas appliances. It is lightweight and easy to use. The cylinder is not refillable but can be recycled at some locations. The Shop Heater is perfect for directing warmth to a designated area.

Item #	Description	Unit	Wt (lb)
5709	Self-Igniting Torch Head	EA	1.30
5710	Propane Cylinder; 16.4 oz	EA	2.25
SHOPHEAT	FER Heater; Single head 15M BTU propane tank; Top mount	EA	3.00

#### Exothermic Flint Gun (GC-EXO-ACC-03)

allG offers Exothermic Flint Guns which are used to ignite the starting material when making an exothermic connection. Replacement flints are also available.

Item #	Description	Unit	Wt (lb)	
T-320	Thermoweld Flint Gun	EA	1.00	0
T-320-CAD	Cadweld Flint Gun	EA	1.00	)
T-320A	Replacement Flint; 1/pack	EA	1.00	
B321-30	Flint Gun Extension; 30"; Attaches to T-320 Flint Gun to extend distance from mold when ingniting	EA	2.10	Item# T-320

#### Exothermic Mold Cleaning Brushes (GC-EXO-ACC-04)

allG offers Exothermic Mold Cleaning Brushes that removes slag from molds - especially vertical split molds.

Item #	Description	Unit	Wt (lb)
T-314	Wire Brush; Dual replacable brushes (which can be rotated to provide new cleaning bristles); Generally used for cleaning coarse conductors	EA	1.00
T-313	Card Cloth Brush; Made with short, stiff bristles; Generally used for cleaning concentric conductors & ground bars	EA	0.30
T-394	Mold Cleaning Brush; Large molds; (38-3922-00)	EA	1.00

#### Exothermic Slag Removal Spade (GC-EXO-ACC-05)

allG offers Exothermic Slag Removal Spades that are used to remove the slag after making an exothermic connection.

Item #	Description	Unit	Wt (lb)
B-136A	Slag Removal Spade; #65 & smaller; (40-0319-01)	EA	0.20
B-136B	Slag Removal Spade; #90 & larger; (40-0319-03)	EA	0.30

Item# B-136A

183



Item #B-112



Item #5710

Item #5709





Item# T-394

Item# T-313

For updated information, visit allGfab.com

# **Grounding Materials**

#### Exothermic Mold Sealer (GC-EXO-ACC-06)

allG offers Exothermic Mold Sealer that is ideal for sealing hot or cold molds to retard leakage from large stranded conductors. It is required on certain molds such as types HA, HB, HC, VG and VN. Item # Description Unit Wt (lb) 25

T-403	Cadweld Mold Sealer (Duc Seal); 2 lb tub; (38-4129-00)	EA	2.25
5799	Duct Seal; Adheres to metal, wood, plastic, rubber, & painted surfaces; Non-hardening; Non-toxic; 1 lb package	EA	1.00

#### Exothermic Copper Wrap Sleeves (GC-EXO-ACC-07)

allG offers Exothermic Copper Wrap Sleeves that are ideal for wrapping cable until the diameter is the same as the cable opening in the mold.

Item #	Description	Unit Wt (lb)	
B-140-A	Copper Wrap Sleeves: (38-0329-00)	EA 0.01	

#### Exothermic Ceramic Fiber Rebar Packing (GC-EXO-ACC-08)

allG offers Exothermic Ceramic Fiber Rebar Packing that is needed on all rebar connections or where the weld is made to an irregular surface. The packing keeps the weld metal inside the mold area providing a proper exothermic weld. It is used between the mold and the rebar or irregular surface.

Item #	Description	Unit	Wt (lb)
B-143-A	Ceramic Packing; 20/package; (38-4061-00)	EA	0.40
B-143-B	Ceramic Packing; 20/package; (38-4061-00)	EA	0.25
B-144-A	Ceramic Fiber Packing; (38-4062-00)	EA	0.40
B-144-C	Ceramic Fiber Packing	EA	0.40

#### Exothermic Tinned Copper Sleeves for Special Applications (GC-EXO-ACC-09)

allG offers Special Application Exothermic Tinned Copper Sleeves that create a superior bond, and are ideal for protecting light wire and braided wire during exothermic welding.

Item #	Description	Unit	Wt (lb)
S09F	Sleeve for #2 Stranded or 3/4" Flexible Strap	EA	0.30
S429F2E16	Sleeve for 1" Flex Braid or 1/0 Welding Wire	EA	0.20
S429F2J16	Sleeve for 1" Flex Braid or 2/0 Welding Wire	EA	0.30
S429F2S16	Sleeve for 4/0 Welding Cable	EA	0.01





Item# B-140-A



Item# B-143-A



**Tinned Copper Sleeves** 







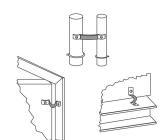
P: 800.950.7960 | sales@allGfab.com

# **Grounding Materials**

#### Grounding Straps - Flexible (GC-GRSTRP-01)

allG offers Flexible Grounding Straps that are designed to bond across two metal objects when movement is inevitable. These straps are highly effective in areas where vibration, expansion, and contraction are factors in grounding metal bodies (i.e. fence gates, steel framing, metal doors, etc.).

Item #1220T



Typical Applications

Item #	Description	Unit	Wt (lb)
1220T-1H14-6	Flexible Bonding Strap; tinned copper; 1/4" one hole lug on each end; 3/4" x 6"	EA	0.10
1220T-1H14-8	Flexible Bonding Strap; tinned copper; 1/4" one hole lug on each end; 3/4" x 8"	EA	0.13
1220	Flexible Bonding Strap; copper; 3/8" one hole lug on each end; 3/4" x 12"	EA	0.20
1220T	Flexible Bonding Strap; tinned copper; 3/8" one hole lug on each end; 3/4" x 12"	EA	0.20
1220T-14	Flexible Bonding Strap; tinned copper; 1/4" one hole lug on each end; 3/4" x 12"	EA	0.20
1225	Flexible Bonding Strap; copper; 3/8" two hole lug spaced 1-3/4" on each end; 3/4" x 15"	EA	0.20
1225T	Flexible Bonding Strap; tinnd copper; 3/8" two hole lug spaced 1-3/4" on each end; 3/4" x 15"	EA	0.20
1224T-1414	Flexible Bonding Strap; tinned copper; 1/4" one hole lug on each end; 3/4" x 16"	EA	0.30
1224T-1412	Flexible Bonding Strap; tinned copper; (1) 1/4" & (1) 1/2" one hole lugs on opposite ends; 3/4" x 16"	EA	0.30
1224T-1212	Flexible Bonding Strap; tinned copper; 1/2" one hole lug on each end; 3/4" x 16"	EA	0.30
1231-1H38-6	Flexible Bonding Strap; copper; 3/8" one hole lug on each end; 1" x 6"	EA	0.20
1231-1H38-10	Flexible Bonding Strap; copper; 3/8" one hole lug on each end; 1" x 10"	EA	0.38
1231-1H12-6	Flexible Bonding Strap; copper; 1/2" one hole lug on each end; 1" x 6"	EA	0.19
1231-1H12-38	Flexible Bonding Strap; copper; 1/2" one hole lug on each end; 1" x 38"	EA	0.90
1230	Flexible Bonding Strap; copper; 3/8" one hole lug on each end; 1" x 12"	EA	0.40
1230T	Flexible Bonding Strap; tinned copper; 3/8" one hole lug on each end; 1" x 12"	EA	0.40
1231	Flexible Bonding Strap; copper; 3/8" two hole lug with 1-3/4" spacing on each end; 1" x 15"	EA	0.50
1231T	Flexible Bonding Strap; tinned copper; 3/8" two hole lug spaced 1-3/4" on each end; 1" x 15"	EA	0.50
1231-18T	Flexible Bonding Strap; tinned copper; 1/2" two hole lug spaced 1-3/4" on each end; 1" x 18"	EA	0.55
1231-18T-14	Flexible Bonding Strap; tinned copper; 1/4" two hole lug spaced 1-3/4" on each end; 1" x 18"	EA	0.55
1231-19T	Flexible Bonding Strap; tinned copper; 1/2" two hole lug spaced 1-3/4" on each end; 1" x 19"	EA	0.57
1231-1H38-20	Flexible Bonding Strap; copper; 3/8" one hole lug on each end; 1" x 20"	EA	0.60
1231-2H12-20T	Flexible Bonding Strap; tinned copper; 1/2" two hole lug spaced 1-3/4" on each end; 1" x 20"	EA	0.59
1231-2H12-25T	Flexible Bonding Strap; tinned copper; 1/2" two hole lug spaced 1-3/4" on each end; 1" x 25"	EA	0.72
1231-20T-38	Flexible Bonding Strap; tinned copper; 3/8" two hole lug spaced 1-3/4" on each end; 1" x 20"	EA	0.60
1232	Flexible Bonding Strap; copper; 3/8" one hole lug on each end; 1" x 24"	EA	0.70
1232T	Flexible Bonding Strap; tinned copper; 3/8" one hole lug on each end; 1" x 24"	EA	0.70
1232T-38134	Flexible Bonding Strap; tinned copper; 3/8" two hole lug spaced 1-3/4" on each end; 1" x 24"	EA	0.70
1233T	Flexible Bonding Strap; tinned copper; 11/16" one hole lug on each end; 1" x 36"	EA	1.05
88	Tinned Copper 1-3/8" Wide Flex Bonding Strap	FT	0.12

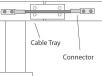
#### Grounding Jumper - Flexible (GC-GRSTRP-02)

allG offers Flexible Grounding Jumpers that are manufactured for use in grounding cable trays, or any application where a flexible connection is needed. The kit utilizes (2) tinned copper compression lugs with 3/4" hole spacing or spring clips for easy connection to a wide variety of grounding applications.

Item #	Description	Unit	Wt (lb)
1236-12-1434	Grounding Jumper; 1/4" two hole lug spaced 3/4" on each end; #6 insulated x 12" long	EA	0.20
1236-12-381	Grounding Jumper; 3/8" two hole lug spaced 1" on each end; #6 insulated x 12" long	EA	0.20
1236-24-1434	Grounding Jumper; 1/4" two hole lug spaced 3/4" on each end; #6 insulated x 24" long	EA	0.30
1236-24-381	Grounding Jumper; 3/8" two hole lug spaced 1" on each end; #6 insulated x 24" long	EA	0.30
1236-36-1434	Grounding Jumper; 1/4" two hole lug spaced 3/4" on each end; #6 insulated x 36" long	EA	0.40
1236-36-381	Grounding Jumper; 3/8" two hole lug spaced 1" on each end; #6 insulated x 36" long	EA	0.40
1280-6-72	Grounding Jumper with Clip Ends; flexible; 72" (6') long; #6 green insulated jumper; with spring clips on each end	EA	0.65



Item #1236-12-1434



Typical Application

0



# **Grounding Materials**

#### Gate Grounding Assembly Kit (GC-GRSTRP-03)

allG offers Gate Grounding Assembly Kits with 2 u-bolt clamps, with different diameters, which allow for gate and fence post connections. The kits utilize tinned copper flexible braid strap and tinned copper lugs. The u-bolts are stainless steel to ensure metal compatibility

Item #	Description	Unit	Wt (lb)
1234	Gate Jumper Assembly Kit; tinned copper/stainless steel; includes: 1" x 24" flex strap; max dia: 2" OD gate frame & 3-3/4" fence post	EA	1.40
1235	Gate Jumper Assembly Kit; tinned copper/stainless steel; includes: 1" x 24" flex strap; max dia: 2" OD gate frame & 4-1/2" fence post. (fits 1-1/4" to 2" OD pipe on one side & 3-1/2" to 4-1/2" OD on other side)	EA	1.50
1235-1	Gate Jumper Assembly Kit; tinned copper/stainless steel; includes: 1" x 24" flex strap with #2 compression lug; max dia: 2" OD gate frame & 4-1/2" fence post. (fits 1-1/4" to 2" OD pipe on one side & 3-1/2" to 4-1/2" OD on other side)	EA	2.20
1235-2-658	Gate Jumper Assembly Kit; Tinned copper/stainless steel; Includes: 1" x 24" flex strap; Max diameter: 2" OD gate frame & 6-5/8" fence post; With #2 compression lug; Max diameter: 6-5/8" fence post; (fits 1-1/4" to 2" pipe on one side & 4-1/2" to 6-5/8" OD on other side)	EA	2.51
1235-278-278-36	Gate Jumper Assembly Kit; tinned copper/stainless steel; includes: 1" x 36" flex strap; max dia: 3-1/2" OD gate frame & 3-1/2" fence post. (fits 2-7/8" to 3-1/2" OD pipe on one side & 2-7/8" to 3-1/2" OD on other side)	EA	1.94
1235-278-658	Gate Jumper Assembly Kit; Tinned copper/stainless steel; Includes: 1" x 24" flex strap; Max diameter: 3-1/2" OD gate frame & 6-5/8" fence post; With #2 compression lug; Max diameter: 6-5/8" fence post; (fits 2-7/8" to 3-1/2" OD pipe on one side & 4-1/2" to 6-5/8" OD on other side)	EA	2.72
1235-412-412-36	Gate Jumper Assembly Kit; tinned copper/stainless steel; includes: 1" x 36" flex strap; max dia: 4-1/2" OD gate frame & 4-1/2" fence post. (fits 3-1/2" to 4-1/2" OD pipe on one side & 3-1/2" to 4-1/2" OD on other side)	EA	1.72



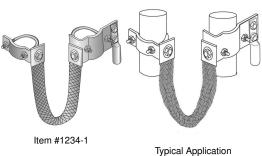
Item# 1234

Typical Application

#### Gate Grounding Assembly Kit with Compression Lug (GC-GRSTRP-04)

allG offers Gate Grounding Assembly Kits with 2 U-Bolt clamps, with different diameters, which allow for gate and fence post connections. The Kits utilize tinned copper, flexible braided straps and include a #2 solid tinned, two hole, long barrel compression lug with a white color code. The Kits include stainless steel brackets and hardware.

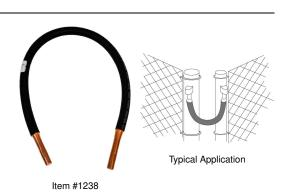
Item #	Description	Unit	Wt (lb)
1234-1	Gate Jumper Assembly Kit; tinned copper/stainless steel; includes: 1" x 24" flex strap with #2 compression lug; max dia: 2" OD gate frame & 3-3/4" fence post	EA	2.00
1235-1	Gate Jumper Assembly Kit; tinned copper/stainless steel; includes: 1" x 24" flex strap with #2 compression lug; max dia: 2" OD gate frame & 4-1/2" fence post. (fits 1-1/4" to 2" OD pipe on one side & 3-1/2" to 4-1/2" OD on other side)	EA	2.20
1235-278-658	Gate Jumper Assembly Kit; Tinned copper/stainless steel; Includes: 1" x 24" flex strap; Max diameter: 3-1/2" OD gate frame & 6-5/8" fence post; With #2 compression lug; Max diameter: 6-5/8" fence post; (fits 2-7/8" to 3-1/2" OD pipe on one side & 4-1/2" to 6-5/8" OD on other side)	EA	2.72



#### \_\_\_\_\_

**Gate Grounding Jumper for Exothermic Welds** (GC-GRSTRP-05) allG offers Gate Grounding Jumpers for Exothermic Welds that feature a flexible grounding connector manufactured for use with standard exothermic welding molds. The multi-stranded copper conductor is black neoprene insulated, and each end is modified, as shown, for easy field welding.

Item #	Description	Unit	Wt (lb)
1237	Flexible Gate Jumper; Fits standard #2 solid molds; #2 x 24"	EA	0.45
1238	Flexible Gate Jumper; Fits standard 2/0 molds; 2/0 x 24"	EA	1.10
1239	Flexible Gate Jumper; Fits standard 4/0 molds; 4/0 x 24"	EA	1.60



# **Grounding Materials**

#### Test Wells - Heavy Duty (GC-TW-02)

The allG Heavy Duty Test Wells are constructed of PVC or steel. Each test well comes with a cast iron lid marked "Ground" and has a cast iron ring for support. Lids with security bolts may be ordered by adding the suffix "-1" when ordering. The test well is H20 load rated with PVC being rated for 15,000 pounds and the steel test well being rated at 9,000 pounds. The test well meets all requirements of the 'Buy American Act'. Other test well lengths are available upon request.

Item #	Description	Unit	Wt (lb)
3100	Test Well; Sch 80 PVC; Heavy duty; Cast iron cover marked "Ground"; H20 rated for 15,000 lbs; 12" diameter x 12" deep	EA	40.00
3120	Test Well; Sch 80 PVC; Heavy duty; Cast iron cover marked "Ground"; H20 rated for 15,000 lbs; 12" diameter x 18" deep	EA	49.00
3140	Test Well; Sch 80 PVC; Heavy duty; Cast iron cover marked "Ground"; H20 rated for 15,000 lbs; 12" diameter x 24" deep	EA	58.00
3160	Test Well; Sch 80 PVC; Heavy duty; Cast iron cover marked "Ground"; H20 rated for 15,000 lbs; 12" diameter x 36" deep	EA	75.00
3100-1	Test Well; Sch 80 PVC; Heavy duty; Cast iron cover marked "Ground" with security bolts; H20 rated for 15,000 lbs; 12" diameter x 12" deep	EA	41.00
3100-48	Test Well; Sch 80 PVC; Heavy duty; Cast iron cover marked "Ground"; H20 rated for 15,000 lbs; 12" diameter x 48" deep	EA	94.00
3120-1	Test Well; Sch. 80 PVC; Heavy duty; Cast iron cover marked "Ground" with security bolts; H20 rated for 15,000 lbs; 12" diameter x 18" deep	EA	50.00
3140-1	Test Well; Sch 80 PVC; Heavy duty; Cast iron cover marked "Ground" with seurity bolts; H20 rated for 15,000 lbs; 12" diameter x 24" deep	EA	59.00
3160-1	Test Well; Sch 80 PVC; Heavy duty; Cast iron cover marked "Ground" with security bolts; H20 rated for 15,000 lbs; 12" diameter x 36" deep	EA	76.00
3102	Test Well; Heavy duty; Steel; Cast iron cover marked "Ground"; H20 rated for 9000 lbs; 12" diameter x 12" deep	EA	56.00
3122	Test Well; Steel; Heavy duty; Cast iron cover marked "Ground"; H20 rated for 9000 lbs; 12" diameter x 18" deep	EA	73.00
3142	Test Well; Steel; Heavy duty; Cast iron cover marked "Ground"; H20 rated for 9000 lbs; 12" diameter x 24" deep	EA	90.00
3145	Test Well; Sch 80 PVC; Heavy duty; Cast iron cover marked "Ground"; H20 rated for 15,000 lbs; 12" diameter x 30" deep	EA	67.00
3162	Test Well; Steel; Heavy duty; Cast iron cover marked "Ground"; H20 rated for 9000 lbs; 12" diameter x 36" deep	EA	123.00
3179	Test Well; Sch 80 PVC; Heavy duty; Cast iron cover marked "Ground"; H20 rated for 15,000 lbs; 12" diameter x 42" deep	EA	83.00
3102-1	Test Well; Steel; Heavy duty; Cast iron cover marked "Ground" with security bolts; H20 rated for 9000 lbs; 12" diameter x 12" deep	EA	57.00
3122-1	Test Well; Steel; Heavy duty; Cast iron cover marked "Ground" with security bolts; H20 rated for 9000 lbs; 12" diameter x 18" deep	EA	74.00
3142-1	Test Well; Steel; Heavy duty; Cast iron cover marked "Ground" with security bolts; H20 rated for 9000 lbs; 12" diameter x 24" deep	EA	91.00
3162-1	Test Well; Steel; Heavy duty; Cast iron cover marked "Ground" with security bolts; H20 rated for 9000	EA	123.00

Item# 3100



**Typical Application** 



# **Grounding Materials**

P:800.950.7960 | sales@allGfab.com

#### Test Wells - Heavy Duty High Traffic Area (GC-TW-03)

The allG Heavy Duty, High Traffic Area Test Wells are constructed from PVC, steel, or concrete. Each test well comes with a cast iron lid marked "Ground" and has a cast iron ring for support. Lids with security bolts may be ordered by adding the suffix "-1" when ordering. The test well is H20 load rated with PVC being rated for 13,000 pounds, steel rated at 9,000 pounds, and concrete being rated for 36,000 pounds. These test wells meet all requirements of the 'Buy American Act'. Other lengths are available upon request.

Item #	Description	Unit	Wt (lb)
3110	Test Well; Sch 80 PVC; High traffic area; Cast iron cover marked "Ground"; H20 rated for 15,000; 12" diameter x 12" deep	EA	41.00
3112	Test Well; Steel; High traffic area; Cast iron cover marked "Ground"; H20 rated for 9000; 12" diameter x 12" deep	EA	59.00
3114	Test Well; Concrete; High traffic area; Cast iron cover marked "Ground"; H20 rated for 36,000 lbs; 12" diameter x 12" deep	EA	63.30
3130	Test Well; Sch 80 PVC; High traffic area; Cast iron cover marked "Ground"; H20 rated for 15,000 lbs; 12" diameter x 18" deep	EA	50.00
3132	Test Well; Steel; High traffic area; Cast iron cover marked "Ground"; H20 rated for 9000 lbs; 12" diameter x 18" deep	EA	76.00
3150	Test Well; Sch 80 PVC; High traffic area; Cast iron cover marked "Ground"; H20 rated for 15,000 lbs; 12" diameter x 24" deep	EA	59.00
3152	Test Well; Steel; High traffic area; Cast iron cover marked "Ground"; H20 rated for 9000 lbs; 12" diameter x 24" deep	EA	93.00
3165	Test Well; Sch 80 PVC; High traffic area; Cast iron cover marked "Ground"; H20 rated for 15,000 lbs; 12" diameter x 30" deep	EA	68.00
3170	Test Well; Sch 80 PVC; High traffic area; Cast iron cover marked "Ground"; H20 rated for 15,000 lbs; 12" diameter x 36" deep	EA	77.00
3172	Test Well; Steel; High traffic area; Cast iron cover marked "Ground"; H20 rated for 9000 lbs; 12" diameter x 36" deep	EA	126.00
3175	Test Well; Sch 80 PVC; High traffic areal; Cast iron cover marked "Ground"; H20 rated for 15,000 lbs; 12" diameter x 42" deep	EA	84.00
3110-1	Test Well; Sch 80 PVC; High traffic area; Cast iron cover marked "Ground" with security bolst; H20 rated for 15,000; 12" diameter x 12" deep	EA	42.00
3112-1	Test Well; Steel; High traffic area; Cast iron cover marked "Ground" with security bolts; H20 rated for 9000; 12" diameter x 12" deep	EA	60.00
3114-1	Test Well; Concrete; High traffic area; Cast iron cover marked "Ground" with security bolts; H20 rated for 36,000 lbs; 12" diameter x 12" deep	EA	63.30
3130-1	Test Well; Sch 80 PVC; High traffic area; Cast iron cover marked "Ground" with security bolts; H20 rated for 15,000 lbs; 12" diameter x 18" deep	EA	51.00
3132-1	Test Well; Steel; High traffic area; Cast iron cover marked "Ground" with security bolts; H20 rated for 9000 lbs; 12" diameter x 18" deep	EA	77.00
3150-1	Test Well; Sch 80 PVC; High traffic area; Cast iron cover marked "Ground" with security bolts; H20 rated for 15,000 lbs; 12" diameter x 24" deep	EA	60.00
3152-1	Test Well; Steel; High traffic area; Cast iron cover marked "Ground" with security bolts; H20 rated for 9000 lbs; 12" diameter x 24" deep	EA	94.00
3170-1	Test Well; Sch 80 PVC; High traffic area; Cast iron cover marked "Ground" with security bolts; H20 rated for 15,000 lbs; 12" diameter x 36" deep	EA	78.00
3172-1	Test Well; Steel; High traffic area; Cast iron cover marked "Ground" with security bolts; H20 rated for 9000 lbs; 12" diameter x 36" deep	EA	126.00
3175-1	Test Well; Sch 80 PVC; High traffic area; Cast iron cover marked "Ground" with security bolts; H20 rated for 15,000 lbs; 12" diameter x 42" deep	EA	85.00
3114USA	Test Well; Concrete; High traffic area; Cast iron cover marked "Ground"; H20 rated for 36,000 lbs; 12-1/2" diameter x 12" deep; Made in the USA	EA	74.00
3114USA-1	Test Well; Concrete; High traffic area; Cast iron cover marked "Ground" with security bolts; H20 rated for 36,000 lbs; 12-1/2" diameter x 12" deep; Made in the USA	EA	86.00

Item #3114



Item #3112

## Test Wells - Light Duty (GC-TW-LT-01)

allG offers Test Wells to enable a visual inspection; ensuring your grounding system is fully functional. These test wells are for light duty but sustain durabilty in all weather conditions.

Item #	Description	Unit	Wt (lb)
3118	Test Well; Black HDPE; Light duty; Cover marked "Ground"; allG logo; 12" diameter x 10-1/2" deep	EA	4.50
3118-1	Test Well; Black HDPE; Light duty; Cover marked "Ground" with security bolted lid; 12" diameter x 10-1/2" deep	EA	4.50
3118-EXT	Test Well Extension; Black HDPE; Light duty; 17" (makes ALT Part #3118 test well 24" deep)	EA	4.00



Item #3118

#### Test Wells - Concrete Test Well Extension (GC-TW-06)

Test well extension for heavy duty concrete test wells. The extension is the same as the concrete heavy duty test well without lid or cast iron lid support. Extensions are stackable to allow lengthening of concrete test wells. The test well extension meets all requirements of the 'Buy American Act'.

Item #	Description	Unit	Wt (lb)
3184	Test Well Extension; concrete; 12" deep x 12" dia	EA	36.00

#### Test Wells - High Traffic Area (GC-TW-05)

The allG standard high traffic area test well is constructed from Schedule 40 PVC. Each test well includes a cast iron lid marked "Ground" and a cast iron ring for support. Lids with security bolts may be ordered by adding the suffix "-1" when ordering. The test well is H20 load rated for 13,000 pounds and can withstand temperatures up to, but not exceeding, 140 degrees fahrenheit. The test well meets all requirements of the 'Buy American Act'. Other test well lengths are available upon request.

Item #	Description	Unit	Wt (lb)
3111	Test Well; Sch 40 PVC; High traffic area; Cast iron cover marked "Ground"; H20 rated for 13,000 lbs; 140 degree max temperature; 12" diameter x 12" deep	EA	36.00
3131	Test Well; Sch 40 PVC; High traffic area; Cast iron cover marked "Ground"; H20 rated for 13,000 lbs; 140 degree max temperature; 12" diameter x 18" deep	EA	40.00
3151	Test Well; Sch 40 PVC; High traffic area; Cast iron cover marked "Ground"; H20 rated for 13,000 lbs; 140 degree max temperature; 12" diameter x 24" deep	EA	45.00
3157	Test Well; Sch 40 PVC; High traffic area; Cast iron cover marked "Ground"; H20 rated for 13,000 lbs; 140 degree max temperature; 12" diameter x 30" deep	EA	50.00
3171	Test Well; Sch 40 PVC; High traffic area; Cast iron cover marked "Ground"; H20 rated for 13,000 lbs; 140 degree max temperature; 12" diameter x 36" deep	EA	55.00
3111-1	Test Well; Sch 40 PVC; High traffic area; Cast iron cover marked "Ground" with security bolt; H20 rated for 13,000 lbs; 140 degree max temperature; 12" diameter x 12" deep	EA	37.00
3131-1	Test Well; Sch 40 PVC; High traffic area; Cast iron cover marked "Ground" with security bolt; H20 rated for 13,000; 140 degree max temperature; 12" diameter x 18" deep	EA	41.00
3151-1	Test Well; Sch 40 PVC; High traffic area; Cast iron cover marked "Ground" with security bolts; H20 rated for 13,000 lbs; 140 degree max temperature; 12" diameter x 24" deep	EA	46.00
3157-1	Test Well; Sch 40 PVC; High traffic area; Cast iron cover marked "Ground" with security bolt; H20 rated for 13,000; 140 degree max temp; 12" diameter x 30" deep	EA	51.00
3171-1	Test Well; Sch 40 PVC; High traffic area; Cast iron cover marked "Ground" with security bolts; H20 rated for 13,000 lbs; 140 degree max temperature; 12" diameter x 36" deep	EA	56.00

#### Test Wells - Cast Iron Lid (GC-TW-04)

The allG standard test well is constructed from Schedule 40 PVC. Each test well includes a cast iron lid marked "Ground" and a cast iron ring to support the lid. Lids with security bolts may be ordered by adding the suffix "-1" when ordering. The test well is H20 load rated for 13,000 pounds and can withstand temperatures up to, but not exceeding, 140 degrees fahrenheit. The test well meets all requirements of the 'Buy American Act'. Other test well lengths are available upon request.

Item #	Description	Unit	Wt (lb)
3101	Test Well; Sch 40 PVC; Cast iron cover marked "Ground"; H20 rated for 13,000 lbs; 140 degree max temperature; 12" diameter x 12" deep	EA	34.00
3121	Test Well; Sch 40 PVC; Standard duty; Cast iron cover marked "Ground"; H20 rated for 13,000 lbs; 140 degree max temperature; 12" diameter x 18" deep	EA	40.00
3141	Test Well; Sch 40 PVC; Heavy duty; Cast iron cover marked "Ground"; H20 rated for 13,000 lbs; 140 degree max temperature; 12" diameter x 24" deep	EA	44.00
3155	Test Well; Sch 40 PVC; Standard duty; Cast iron cover marked "Ground"; H20 rated for 13,000 lbs; 140 degree max temperature; 12" diameter x 30" deep	EA	48.00
3161	Test Well; Sch 40 PVC; Heavy duty; Cast iron cover marked "Ground"; H20 rated for 13,000 lbs; 140 degree max temperature; 12" diameter x 36" deep	EA	53.00
3181	Test Well; Sch 40 PVC; Standard duty; Cast iron cover marked "Ground"; H20 rated for 13,000 lbs; 140 degree max temperature; 12" diameter x 48" deep	EA	62.00
3101-1	Test Well; Sch 40 PVC; Heavy duty; Cast iron cover marked "Ground" with security bolts; H20 rated for 13,000 lbs; 140 degree max temperature; 12" diameter x 12" deep	EA	35.00
3121-1	Test Well; Sch 40 PVC; Standard duty; Cast iron cover marked "Ground" with security bolts; H20 rated for 13,000 lbs; 140 degree max temperature; 12" diameter x 18" deep	EA	41.00
3141-1	Test Well; Sch 40 PVC; Heavy duty; Cast iron cover marked "Ground" with security bolts; H20 rated for 13,000 lbs; 140 degree max temperature; 12" diameter x 24" deep	EA	45.00
3155-1	Test Well; Sch 40 PVC; Standard duty; Cast iron cover marked "Ground" with security bolts; H20 rated for 13,000 lbs; 140 degree max temperature; 12" diameter x 30" deep	EA	49.00
3161-1	Test Well; Sch 40 PVC; Heavy duty; Cast iron cover marked "Ground" with security bolts; H20 rated for 13,000 lbs; 140 degree max temperature; 12" diameter x 36" deep	EA	54.00



Item #3111

Item# 3101



Grounding Materials

Item #3184

189



# **Grounding Materials**

#### Test Wells - Galvanized Steel Lid (GC-TW-09)

allG offers Ground Test Wells made of Schedule 40 PVC with a galvanized steel lid. Lid has offset lift hole and/or lift handles and positioning tabs. The test well can withstand temperatures up to, but not exceeding, 140 degrees fahrenheit. The test wells meet all requirements of the 'Buy American Act'. Other test well lengths are available upon request.

Description	Unit	Wt (lb)
Test Well; Economy; Sch 40 PVC; Galvanized steel cover marked "Ground"; 140 degree max temperature; 12" deep x 10" diameter	EA	13.98
Test Well; Economy; Sch 40 PVC; Galvanized steel cover marked "Ground"; 140 degree max temperature; 18" deep x 10" diameter	EA	18.00
Test Well; Economy; Sch 40 PVC; Galvanized steel cover marked "Ground"; 140 degree max temperature; 24" deep x 10" diameter	EA	22.52
Test Well; Economy; Sch 40 PVC; Galvanized steel cover marked "Ground"; 140 degree max temperature; 30" deep x 10" diameter	EA	26.00
Test Well; Economy; Sch 40 PVC; Galvanized steel cover marked "Ground"; 140 degree max temperature; 36" deep x 10" diameter	EA	32.00
Test Well; Economy; Sch 40 PVC; Galvanized steel cover marked "Ground"; 140 degree max temperature; 48" deep x 10" diameter	EA	38.00
Test Well; Economy; Sch 40 PVC; Galvanized steel cover marked "Ground"; 140 degree max temperature; 12" deep x 12" diameter	EA	20.00
Test Well; Economy; Sch 40 PVC; Galvanized steel cover marked "Ground"; 140 degree max temperature; 18" deep x 12" diameter	EA	25.75
Test Well; Economy; Sch 40 PVC; Galvanized steel cover marked "Ground"; 140 degree max temperature; 24" deep x 12" diameter	EA	31.50
Test Well; Economy; Sch 40 PVC; Galvanized steel cover marked "Ground"; 140 degree max temperature; 36" deep x 12" diameter	EA	43.00
Test Well; Economy; Sch 40 PVC; Galvanized steel cover marked "Ground" with lift handle; 140 degree max temperature; 12" deep x 18" diameter	EA	30.00
Test Well; Economy; Sch 40 PVC; Galvanized steel cover marked "Ground" with lift handle; 140 degree max temperature; 24" deep x 18" diameter	EA	59.00
Test Well; Economy; Sch 40 PVC; Galvanized steel cover marked "Ground" with lift handle & security bolts; 140 degree max temperature; 24" deep x 18" diameter	EA	60.00
Test Well; Economy; Sch 40 PVC; Galvanized steel cover marked "Ground" with lift handle; 140 degree max temperature; 30" deep x 18" diameter	EA	74.00
Test Well; Economy; Sch 40 PVC; Galvanized steel cover marked "Ground" with lift handle; 140 degree max temperature; 36" deep x 18" diameter	EA	89.00
	<ul> <li>Test Well; Economy; Sch 40 PVC; Galvanized steel cover marked "Ground"; 140 degree max temperature; 12" deep x 10" diameter</li> <li>Test Well; Economy; Sch 40 PVC; Galvanized steel cover marked "Ground"; 140 degree max temperature; 18" deep x 10" diameter</li> <li>Test Well; Economy; Sch 40 PVC; Galvanized steel cover marked "Ground"; 140 degree max temperature; 24" deep x 10" diameter</li> <li>Test Well; Economy; Sch 40 PVC; Galvanized steel cover marked "Ground"; 140 degree max temperature; 30" deep x 10" diameter</li> <li>Test Well; Economy; Sch 40 PVC; Galvanized steel cover marked "Ground"; 140 degree max temperature; 36" deep x 10" diameter</li> <li>Test Well; Economy; Sch 40 PVC; Galvanized steel cover marked "Ground"; 140 degree max temperature; 36" deep x 10" diameter</li> <li>Test Well; Economy; Sch 40 PVC; Galvanized steel cover marked "Ground"; 140 degree max temperature; 12" deep x 10" diameter</li> <li>Test Well; Economy; Sch 40 PVC; Galvanized steel cover marked "Ground"; 140 degree max temperature; 12" deep x 12" diameter</li> <li>Test Well; Economy; Sch 40 PVC; Galvanized steel cover marked "Ground"; 140 degree max temperature; 18" deep x 12" diameter</li> <li>Test Well; Economy; Sch 40 PVC; Galvanized steel cover marked "Ground"; 140 degree max temperature; 24" deep x 12" diameter</li> <li>Test Well; Economy; Sch 40 PVC; Galvanized steel cover marked "Ground"; 140 degree max temperature; 24" deep x 12" diameter</li> <li>Test Well; Economy; Sch 40 PVC; Galvanized steel cover marked "Ground"; 140 degree max temperature; 24" deep x 12" diameter</li> <li>Test Well; Economy; Sch 40 PVC; Galvanized steel cover marked "Ground" with lift handle; 140 degree max temperature; 24" deep x 18" diameter</li> <li>Test Well; Economy; Sch 40 PVC; Galvanized steel cover marked "Ground" with lift handle; 140 degree max temperature; 24" deep x 18" diameter</li> <li>Test Well; Economy; Sch 40 PVC; Galvanized steel cover marked "Ground" with lift handle; 140 degree max temperature; 24" deep x 18" diameter&lt;</li></ul>	Test Well; Economy; Sch 40 PVC; Galvanized steel cover marked "Ground"; 140 degree max temperature; 12" deep x 10" diameterEATest Well; Economy; Sch 40 PVC; Galvanized steel cover marked "Ground"; 140 degree max temperature; 24" deep x 10" diameterEATest Well; Economy; Sch 40 PVC; Galvanized steel cover marked "Ground"; 140 degree max temperature; 24" deep x 10" diameterEATest Well; Economy; Sch 40 PVC; Galvanized steel cover marked "Ground"; 140 degree max 



Item #3198-24



Item #3190-24

# **Grounding Materials**

#### Test Wells - Corrugated Economy with Cast Iron Lid (GC-TW-01)

The allG HDPE, high traffic area Test Well is constructed of lightweight, ribbed, double wall plastic. The well can be easily cut on site for shallow well sites. It can also be drilled or otherwise modified to allow entry of additional cables or grounds by cutting notches or holes in the sides. Each test well comes with a cast iron lid marked "Ground" and has a cast iron ring for support. Lids with security bolts may be ordered by adding the suffix "-1" when ordering. The test well meets all requirements of the 'Buy American Act'. Other test well lengths are available upon request.

Item #	Description	Unit	Wt (lb)
3180-12	Test Well; High traffic area; Corrugated black plastic; Cast iron cover marked "Ground"; 12" deep x 10" diameter	EA	25.00
3180-18	Test Well; High traffic area; Corrugated black plastic; Cast iron cover marked "Ground"; 18" deep x 10" diameter	EA	26.00
3180-24	Test Well; High traffic area; Corrugated black plastic; Cast iron cover marked "Ground"; 24" deep x 10" dia	EA	27.00
3180-30	Test Well; high traffic area; corrugated black plastic; cast iron cover marked "Ground"; 30" deep x 10" dia	EA	28.00
3180-36	Test Well; high traffic area; corrugated black plastic; cast iron cover marked "Ground"; 36" deep x 10" dia	EA	29.00
3180-48	Test Well; high traffic area; corrugated black plastic; cast iron cover marked "Ground"; 48" deep x 10" dia	EA	31.00
3180-12-1	Test Well; high traffic area; corrugated black plastic; cast iron cover marked "Ground" with security bolts; 12" deep x 10" dia	EA	26.00
3180-18-1	Test Well; high traffic area; corrugated black plastic; cast iron cover marked "Ground" with security bolts; 18" deep x 10" dia	EA	27.00
3180-24-1	Test Well; high traffic area; corrugated black plastic; cast iron cover marked "Ground" with security bolts; 24" deep x 10" dia	EA	28.00
3180-30-1	Test Well; high traffic area; corrugated black plastic; cast iron cover marked "Ground" with security bolts; 30" deep x 10" dia	EA	29.00
3180-36-1	Test Well; high traffic area; corrugated black plastic; cast iron cover marked "Ground" with security bolts; 36" deep x 10" dia	EA	30.00
3180-48-1	Test Well; high traffic area; corrugated black plastic; cast iron cover marked "Ground" with security bolts; 48" deep x 10" dia	EA	31.00



Item #3180-12

#### Test Wells - Corrugated Economy with Galvanized Steel Lid (GC-TW-10)

The allG HDPE high traffic area Test Well is constructed of lightweight, ribbed, double wall plastic. The well can be easily cut on site for shallow well sites. It can also be drilled or otherwise modified to allow entry of additional cables or grounds by cutting notches or holes in the sides. Each test well comes with a galvanized steel lid. Lid has offset lift hole and positioning tabs. The test well meets all requirements of the 'Buy American Act'. Other test well lengths are available upon request.

Item #	Description	Unit	Wt (lb)
3197-12	Test Well; Economy; Corrugated black plastic; Galvanized steel cover marked "Ground"; 12" deep x 10" diameter	EA	15.00
3197-18	Test Well; Economy; Corrugated black plastic; Galvanized steel cover marked "Ground"; 18" deep x 10" diameter		19.00
3197-24	Test Well; Economy; Corrugated black plastic; Galvanized steel cover marked "Ground"; 24" deep x 10" diameter	EA	10.80
3197-30	Test Well; Economy; Corrugated black plastic; Galvanized steel cover marked "Ground"; 30" deep x 10" diameter	EA	26.00
3197-36	197-36 Test Well; Economy; Corrugated black plastic; Galvanized steel cover marked "Ground"; 36" deep x 10" diameter		31.00
3191-12	Test Well; Economy; Corrugated black plastic; Galvanized steel cover marked "Ground" with lift handle; 12" deep x 18" diameter		27.00
3191-24	Test Well; Economy; Corrugated black plastic; Galvanized steel cover marked "Ground" with lift handle; 24" deep x 18" diameter		33.00
3191-30	Test Well; Economy; Corrugated black plastic; Galvanized steel cover marked "Ground" with lift handle; 30" deep x 18" diameter	EA	36.00
3191-36 Test Well; Economy; Corrugated black plastic; Galvanized steel cover marked "Ground" with lift handle; 36" deep x 18" diameter		EA	39.00
3196-36			N/A
3197-12-HICKS	Test Well; Economy; Corrugated black plastic; Galvanized steel cover marked "Ground and Hicks"; 12" deep x 10" diameter	EA	15.00
3197-12-JUPITER	Test Well; Economy; Corrugated black plastic; Galvanized steel cover marked "Bonded of Jupiter" logo; 12" deep x 10" diameter	EA	15.00



Item #3197-12

For updated information, visit allGfab.com





# **Grounding Materials**

#### Test Wells - Rectangular Structural Plastic (GC-TW-07)

allG's Rectangular Structural Plastic Test Wells are constructed of HDPE plastic and include a steel lid with two hex bolts for security. The test well meets all requirements of the 'Buy American Act'.

Item #	Description	Unit	Wt (lb)
3194-30	Test Well; HDPE; Light duty; Galvanized steel cover marked "Ground" with hardware; 30" deep x 17" wide x 30" long	EA	72.00
3194	Test Well; HDPE; Light duty; Galvanized steel cover marked "Ground" with hardware; 18" deep x 17" wide x 30" long	EA	56.00



Item #3194-30

Item #3194

#### Test Wells - Rectangular Concrete (GC-TW-08)

allG's Concrete Ground Test Well is manufactured with an inner welded wire frame for strength. The test well may be ordered with a galvanized steel lid or a concrete lid with cast iron inspection flap. Both lids are marked "Ground". The test well meets all requirements of the 'Buy American Act'.

Item #	Description	Unit	Wt (lb)
3195-CL	Test Well; Concrete; Concrete cover marked "Ground"; 12" deep x 15-3/4" wide x 22-3/4" long	EA	146.00
3195-IL	Test Well; Concrete; Galvanized steel cover marked "Ground"; 12" deep x 15-3/4" wide x 22-3/4" long	EA	122.00
3195-E	Test Well Extension; Concrete; 12" deep x 15-3/4" wide x 22-3/4" long	EA	112.00
3195-H20	Test Well; Concrete; Steel cover marked "Ground"; H20 load rating (40,000 lbs); 12" deep x 15-5/8" wide x 22-1/4" long	EA	174.00
3195-EH20	Test Well Extension; Concrete; H20 load rating when used with ALT Part #3195-H20; 12" deep x 15-5/8" wide x 22-1/4" long; **Only fits ALT Part #3195-H20	EA	129.00



Concrete Test Well

## Testing Equipment - Ground Resistance Testers (GC-TEQ)

allG offers Ground Resistant Testers that are ideal for testing all aspects of a grounding system; including bonding continuity, soil resistivity, touch potentials, and resistance to ground or ground rods and grids.

tem # Description		Unit	Wt (lb)
6100-675	AEMC 675 Clamp-On Meter; dual display of voltage & current simutaneously; includes test leads & soft carrying case		4.00
6100-3640-150	AEMC 3640 Kit; Measures ground resistance (2 & 3 point); Includes: (1) meter, (1) 16' lead, (2) 150' leads on spools with wind-up handles, (4) T-shaped ground rods, (1) molded hard carrying case, batteries, & user's manual	EA	2.90
6100-3640-MANUAL	User's Manual for AEMC 3640 & 4610 Ground Resistance Testers	EA	0.23
6100-3460-ACCESSORY	AEMC 3640 Accessory Kit; includes: (1) 30' lead-green, (2) 150' leads, (1-red,1-blue) on spools with wind-up handles, (2) 5' leads (1-red,1-blue), (2) 14.5" T-shaped ground rods, 1 set of 5 spaded lugs, & carrying bag		25.00
6100-6416	AEMC 6416 Clamp-On Ground Resistance Tester Kit; includes: meter, users manual, calibration checker, (4) 1.5v AA batteries, & carrying case	EA	2.20
6100-6417	AEMC Model 6417 Clamp-On Ground Resistance Tester; Includes battery, calibration loop, bluetooth USB adapter, USB stick with Data View software, and User's Manual & instruction manual in a hard carrying case		2.20
6100-4620-300			3.50
6100-4620-500			N/A
6100-PROBE	Heavy Duty Test Probe for testing resistance. Meant for use with clamp-on style resistance testers.	EA	5.00

#### Testing Equipment - Continuity Testers (GC-TEQb)

allG offers continuity testers that checks the continuity of dead circuits, ground on conduit systems and identifies wires in multi-wire cables. They feature a light signal that indicates a completed circuit, a bulb in the end that can serve as flashlight, a pocket clip that functions as probe, and a removable test lead with an alligator clip.

Item #	Description	Unit	Wt (lb)
5791-12	Continuity Tester; 12' coiled lead	EA	0.55



Item# 6100-4610-300



Item# 6100-PROBE




ALT Item #5791-12

# **Grounding Materials**

#### Grounding Mats (GC-PFWM-01)

allG offers Grounding Mats that provide a convenient, effecient, and economical way to improve grounding systems at facilities where large area grounding is required. The wire mesh grounding mats are custom manufactured to your specifications, and can be constructed from solid copper clad steel, pure copper, tinned copper wire, or stainless steel. The long and cross wires of an allG ground mat are silver brazed at the crossing points. This method provides joints with a breaking strength strong enough to resist separation during installation and strong enough to bear the traffic of heavy vehicles. allG grounding mats are offered on a square foot bases. Specify length and width when placing an order.

Item #	Description	Unit	Wt (lb)
3302-10SOL	Grounding Mat; wire mesh, #10 solid copper; 2" centers	SQFT	0.41
3303-10SOL	Grounding Mat; wire mesh, #10 solid copper; 3" centers	SQFT	0.27
3304-10SOL	Grounding Mat; wire mesh, #10 solid copper; 4" centers	SQFT	0.19
3306-10SOL	Grounding Mat; wire mesh, #10 solid copper; 6" centers	SQFT	0.14
3312-10SOL	Grounding Mat; wire mesh, #10 solid copper; 12" centers	SQFT	0.07
3304-8SOL	Grounding Mat; wire mesh, #8 solid copper; 4" centers	SQFT	0.33
3306-8SOL	Grounding Mat; wire mesh, #8 solid copper; 6" centers	SQFT	0.23
3308-8SOL	Grounding Mat; wire mesh, #8 solid copper; 8" centers	SQFT	0.18
3312-8SOL	Grounding Mat; wire mesh, #8 solid copper; 12" centers	SQFT	0.12
3302-6SOL	Grounding Mat; wire mesh, #6 solid copper; 2" centers	SQFT	1.02
3304-6SOL	Grounding Mat; wire mesh, #6 solid copper; 4" centers	SQFT	0.49
3304-6CC	Grounding Mat; wire mesh, #6 solid copper clad; 4" centers	SQFT	0.44
3306-6SOL	Grounding Mat; wire mesh, #6 solid copper; 6" centers	SQFT	0.33
3306-6CC	Grounding Mat; wire mesh, #6 solid copper clad; 6" centers	SQFT	0.29
3306-6SOLT	Grounding Mat; wire mesh, #6 solid tinned copper; 6" centers	SQFT	0.33
3308-6SOL	Grounding Mat; wire mesh, #6 solid copper; 8" centers	SQFT	0.30
3308-6CC	Grounding Mat; wire mesh, #6 solid copper clad; 8" centers	SQFT	0.25
3312-6SOL	Grounding Mat; wire mesh, #6 solid copper; 12" centers	SQFT	0.16
3312-6CC	Grounding Mat; wire mesh, #6 solid copper clad; 12" centers	SQFT	0.15
3324-6SOL	Grounding Mat; wire mesh, #6 solid copper; 24" centers	SQFT	0.10
3324-6CC	Grounding Mat; wire mesh, #6 solid copper clad; 24" centers	SQFT	0.08
3328-6CC	Grounding Mat; wire mesh, #6 copper clad; 28" centers	SQFT	0.09
3304-4SOL	Grounding Mat; wire mesh, #4 solid copper; 4" centers	SQFT	0.10
3306-4SOL	Grounding Mat; wire mesh, #4 solid copper; 6" centers	SQFT	0.55
3312-4SOL	Grounding Mat; wire mesh, #4 solid copper; 12" centers	SQFT	0.28
3324-4STR	Grounding Mat; wire mesh, #4 stranded copper; 24" centers	SQFT	0.16
3306-2SOL	Grounding Mat; wire mesh, #2 solid copper; 6" centers	SQFT	0.87
3306-2SOLT	Grounding Mat; wire mesh, #2 solid tinned copper; 6" centers	SQFT	0.87
3308-2SOL	Grounding Mat; wire mesh, #2 solid copper; 8" centers	SQFT	0.66
3312-2SOL	Grounding Mat; wire mesh, #2 solid copper; 12" centers	SQFT	0.48
3324-2SOL	Grounding Mat; wire mesh, #2 solid copper; 24" centers	SQFT	0.24
3348-2TSOL	Grounding Mat; wire mesh, #2 tinned solid copper; 48" centers	SQFT	0.12




Grounding Mat

#### Grounding Mats - Special Application (GC-PFWM-02)

allG offers Special Application Grounding Mats that are convenient, efficient, and economical for safe grounding in high voltage installations. Also, they are great for wherever large area equipotential grounds are required.

Item #	Description	Unit	Wt (lb)
3306-4X6-1/0	Grounding Mat; wire mesh, #6 solid copper; 6" centers; 4' x 6'; with 1/0 (19) strand bare copper center tail; 1/0 tail has 6" overhang on each end	EA	13.00
3325-6	Communication Grounding Mat; wire mesh, #6 solid tinned copper; 6" centers 12' x 12'; 4/0 tinned perimeter, loops, & pigtails	EA	95.00
3308-6SOL-4X6-40	Grounding Mat; wire mesh, #6 solid copper; 8" centers; 4' x 6'; with 4/0 stranded bare center tail 8' long along 6' length with 1' overhang on each end	EA	8.50



Item #3325-5

For updated information, visit allGfab.com



# **Grounding Materials**

#### Signal Reference Grids (GC-SRG)

allG offers a Signal Reference Grid (SRG) that is customized & manufactured to your specifications. The SRG is made from 2" x 26 Gauge copper strips factory welded at each crossover & available in section widths from 4' to 16'. The SRG is shipped in tubes and protected for transporting.

		•	
Item #	Description	Unit	Wt (lb)
3350-1	Signal Reference Grid; 2" x 26 Ga copper; 1' centers; available section widths: 4' - 18'; requires ALT Part #M-6164 mold to splice sections together	SQFT	0.17
3350-2	Signal Reference Grid; 2" x 26 Ga copper; 2' centers; available section widths: 4' - 18'; requires ALT Part #M-6164 Mold to splice sections together	SQFT	0.17
3351-24	Signal Reference Grid; 2" x 26 Ga x 24" with (1) 5/16" hole; Low Impedance Riser (LIR)	EA	0.25
3351-48	Signal Reference Grid; 2" x 26 Ga x 48" with (1) 5/16" hole; Low Impedance Riser (LIR)	EA	0.50

#### RFI Shielding Copper (GC-RFI)

allG offers copper & tape for RFI Shielding in a 1.4 Mil and 5.0 Mil. thickness. Easy to work with and offering protection, this set-up is great for a variety of jobsite solutions.



P:800.950.7960 | sales@allGfab.com

Signal Reference Grid



MISSION: Serve every customer with quality products.

# **Electrical Components**

#### PVC Conduit (EC-CON-01-01)

allG offers PVC Conduit which is the lightest in weight compared to other conduit materials, but don't let that fool you on the durability. allG's PVC conduit is tough, durable, with high tensile strength, yet easy to handle and install right on the jobsite. This conduit is corrosion resistant, non-magnetic, non-galvanic, self-extinguishing, & impact resistant. The belled end eliminates the need for special couplings. The Schedule 40 & Schedule 80 conduit conforms to UL 651, Federal Specifications, & Military Specifications. They are ideal for use in underground applications. Schedule 40 can be used in walls, floors, and ceilings under NEC Article 352. Schedule 80 is for above-ground and entrance applications. The best thing about allG's PVC Conduit? It's usually more cost efficient compared to other conduit materials.

Item #	Description	Unit	Wt (lb)
5220-12	PVC Conduit; Schedule 40; 1/2" x 10' length; Gray	EA	1.64
5220-34	PVC Conduit; Schedule 40; 3/4" x 10' length; UL 651 compliant; Gray	EA	2.30
5220-1	PVC Conduit; Schedule 40; 1" x 10' length; Gray	EA	3.40
5220-1-12	PVC Conduit; Schedule 40; 1" x 12" Length; Gray	EA	N/A
5220-114	PVC Conduit; Schedule 40; 1-1/4" x 10' length; Gray	EA	4.60
5220-112	PVC Conduit; Schedule 40; 1-1/2" x 10' length; Gray	EA	5.18
5220-2	PVC Conduit; Schedule 40; 2" x 10' length; Gray	EA	7.30
5220-2-12	PVC Conduit; Schedule 40; 2" x 12" length; Gray	EA	0.78
5220-2-18	PVC Conduit; Schedule 40; 18" length; Gray	EA	1.05
5220-2-24	PVC Conduit; Schedule 40; 2" x 24" length; Gray	EA	1.56
5220-2-28	PVC Conduit; Schedule 40; 2" x 28" length; Gray	EA	1.64
5220-2-36	PVC Conduit; Schedule 40; 2" x 3' length; Gray	EA	2.34
5220-3	PVC Conduit; Schedule 40; 3" x 10' length; Gray	EA	14.35
5220-4	PVC Conduit; Schedule 40; 4" x 10' length; Gray	EA	20.43
5220-6	PVC Conduit; Schedule 40; 6" x 10' length; Gray	EA	36.00
5220-8	PVC Conduit; Schedule 40; 8" x 10' length; Gray	EA	55.30
5221-12	PVC Conduit; Schedule 80; 1/2" x 10' length; Gray	EA	2.05
5221-34	PVC Conduit; Schedule 80; 3/4" x 10' length; Gray	EA	2.78
5221-1	PVC Conduit; Schedule 80; 1" x 10' length; Gray	EA	4.09
5221-114	PVC Conduit; Schedule 80; 1-1/4" x 10' length; Gray	EA	5.67
5221-112	PVC Conduit; Schedule 80; 1-1/2" x 10' length; Gray	EA	6.86
5221-2	PVC Conduit; Schedule 80; 2" x 10' length; Gray	EA	9.49
5221-3	PVC Conduit; Schedule 80; 3" x 10' length; Gray	EA	19.38
5221-4	PVC Conduit; Schedule 80; 4" x 10' length; Gray	EA	28.33

# the carcun

Item #5220-12

#### PVC Female Adapters (EC-CON-01-02)

allG offers PVC Female Adapters that join male pipe thread to PVC. They are ideal for use with Schedule 40 and Schedule 80 PVC conduit.

Item #	Description	Unit	Wt (lb)
5213-12	PVC Female Adapter; 1/2"	EA	0.03
5213-34	PVC Female Adapter; 3/4"	EA	0.04
5213-1	PVC Female Adapter; 1"	EA	0.07
5213-114	PVC Female Adapter; 1-1/4"	EA	0.11
5213-112	PVC Female Adapter; 1-1/2"	EA	0.13
5213-2	PVC Female Adapter; 2"	EA	0.18
5213-3	PVC Female Adapter; 3"	EA	0.46
5213-4	PVC Female Adapter; 4"	EA	0.71



Item# 5213-12

#### PVC Male Adapters (EC-CON-01-03)

allG offers PVC Male Adapters that join female pipe thread to PVC. They are ideal for use with Schedule 40 and Schedule 80 PVC conduit.

5211-12	PVC Male Adapter; 1/2"		
5211-12	FVG Male Adapter, 1/2	EA	0.02
5211-34	PVC Male Adapter; 3/4"	EA	0.02
5211-1	PVC Male Adapter; 1"	EA	0.05
5211-114	PVC Male Adapter; 1-1/4"	EA	0.07
5211-112	PVC Male Adapter; 1-1/2"	EA	0.10
5211-2	PVC Male Adapter; 2"	EA	0.15
5211-3	PVC Male Adapter; 3"	EA	0.36
5211-4	PVC Male Adapter; 4"	EA	0.56



Item# 5211-12



P: 800.950.7960 | sales@allGfab.com

#### PVC Couplings (EC-CON-01-04)

allG offers PVC Couplings that are rust and corrosion resistant and easy to install.

Item #	Description	Unit	Wt (lb)
5214-12	PVC Coupling; 1/2"	EA	0.03
5214-34	PVC Coupling; 3/4"	EA	0.04
5214-1	PVC Coupling; 1"	EA	0.07
5214-114	PVC Coupling; 1-1/4"	EA	0.09
5214-112	PVC Coupling; 1-1/2"	EA	0.13
5214-2	PVC Coupling; 2"	EA	0.16
5214-2-N	2" PVC Coupling Notched Out for LP Wire to Thru Roof Connection	EA	0.15
5214-3	PVC Coupling; 3"	EA	0.48
5214-4	PVC Coupling; 4"	EA	0.75

#### PVC 90 Degree Elbow with Plain End (EC-CON-01-05)

allG offers PVC 90-degree Elbows which allow routing changes of cables in a conduit or pipe. The elbow bends are pre-formed, without the use of a PVC hot box, to save time and labor costs on the jobsite. The interior walls are smooth instead of corrugated to make pulls and cable feeds fast and easy.

	<b>e</b> 1		
Item #	Description	Unit	Wt (lb)
5216-12	90 Degree Elbow; Schedule 40 PVC; Standard radius (4"); Plain ends; 1/2"	EA	0.16
5216-34	90 Degree Elbow; Schedule 40 PVC; Standard radius (4-1/2"); Plain ends; 3/4"	EA	0.23
5216-1	90 Degree Elbow; Schedule 40 PVC; Standard radius (5-3/4"); Plain ends; 1"	EA	0.40
5216-114	90 Degree Elbow; Schedule 40 PVC; Standard radius (7-1/4"); Plain ends; 1-1/4"	EA	1.20
5216-112	90 Degree Elbow; Schedule 40 PVC; Standard radius (8-1/4"); Plain ends; 1-1/2"	EA	0.85
5216-2	90 Degree Elbow; Schedule 40 PVC; Standard radius (9-1/2"); Plain ends; 2"	EA	0.93
5216-2-24	90 Degree Elbow; Schedule 40 PVC; 24" radius; Plain ends; 2"	EA	2.06
5216-2-36	90 Degree Elbow; Schedule 40 PVC; 36" radius; Plain ends; 2"	EA	3.80
5216-3	90 Degree Elbow; Schedule 40 PVC; Standard radius (13"); Plain ends; 3"	EA	5.03
5216-3-24	90 Degree Elbow; Schedule 40 PVC; 24" radius; Plain ends; 3"	EA	6.10
5216-3-36	90 Degree Elbow; Schedule 40 PVC; 36" radius; Plain ends; 3"	EA	8.70
5216-4	90 Degree Elbow; Schedule 40 PVC; Standard radius (16"); Plain ends; 4"	EA	7.48
5216-4-24	90 Degree Elbow; Schedule 40 PVC; 24" radius; Plain ends; 4"	EA	9.00
5216-4-36	90 Degree Elbow; Schedule 40 PVC; 36" radius; Plain ends; 4"	EA	12.80
5216-6	90 Degree Elbow; Schedule 40 PVC; Standard radius (30"); Plain ends; 6"	EA	22.00
5216-1-80	90 Degree Elbow; Schedule 80 PVC; Standard radius (5-3/4"); Plain ends; 1"	EA	0.48
5216-114-80	90 Degree Elbow; Schedule 80 PVC; Standard radius (7-1/4"); Plain ends; 1-1/4"	EA	0.80
5216-2-80	90 Degree Elbow; Schedule 80 PVC; Standard radius (9-1/2"); Plain ends; 2"	EA	1.80
5216-2-36-80	90 Degree Elbow; Schedule 80 PVC; 36" radius; Plain ends; 2"	EA	5.20
5216-3-80	90 Degree Elbow; Schedule 80 PVC; 24" radius; Plain ends; 3"	EA	8.79
5216-3-36-80	90 Degree Elbow; Schedule 80 PVC; 36" radius; Plain ends; 3"	EA	11.70
5216-4-36-80	90 Degree Elbow; Schedule 80 PVC; 36" radius; plain ends; 4"	EA	17.70

Item #5214-12

Item #5216-12

#### PVC 45 Degree Elbow with Plain End (EC-CON-01-06)

allG offers 45-degree PVC Elbows that are designed with a belled end, and suitable for applications reaching up to 122-degrees Fahrenheit. They are UL listed and suitable for above ground, buried, or concrete-encased applications.

Item #	Description	Unit	Wt (lb)
5215-12	45 Degree Elbow; Schedule 40 PVC; Standard radius (4"); Plain ends; 1/2"	EA	0.07
5215-34	45 Degree Elbow; Schedule 40 PVC; Standard radius (4-1/2"); Plain ends; 3/4"	EA	0.11
5215-1	45 Degree Elbow; Schedule 40 PVC; Standard radius (5-3/4"); Plain ends; 1"	EA	0.18
5215-114	45 Degree Elbow; Schedule 40 PVC; Standard radius (7-1/4"); Plain ends; 1-1/4"	EA	0.33
5215-112	45 Degree Elbow; Schedule 40 PVC; Standard radius (8-1/4"); Plain ends; 1-1/2"	EA	0.35
5215-2	45 Degree Elbow; Schedule 40 PVC; Standard radius (9-1/2"); Plain ends; 2"	EA	0.53
5215-3	45-Degree Elbow; Schedule 40 PVC; Standard radius (13"); Plain ends; 3"	EA	2.52
5215-4	45 Degree Elbow; Schedule 40 PVC; Standard radius (16"); Plain ends; 4"	EA	3.93



Item# 5215-12

## PVC Reducer Coupling (EC-CON-01-07)

allG offers PVC Reducer Couplings that feature socket PVC pipe fittings that are NSF listed, 140-degrees Farenheit working temperature, UV resistance of PVC pipe and fittings, and a white water-based latex paint. Available in a variety of reductions for all your reduction needs!

Item #	Description	Unit	Wt (lb)
5217-112	PVC Reducer Coupling; 1" to 1/2"	EA	0.04
5217-134	PVC Reducer Coupling; 1" to 3/4"	EA	0.03
5217-1141	PVC Reducer Coupling; 1-1/4" to 1"	EA	0.04
5217-112114	PVC Reducer Coupling; 1-1/2" to 1-1/4"	EA	0.04
5217-32	PVC Reducer Coupling; 3" to 2"	EA	0.56
5217-43	PVC Reducer Coupling; 4" to 3"	EA	0.96

## PVC End Caps (EC-CON-01-08)

allG offers PVC End Caps, perfect for keeping debris out of the conduit, allG's end caps meet NEMA TC3 requirements and are easy to install.

Item #	Description	Unit	Wt (lb)	10 Jan 1
5210-12	PVC End Cap; 1/2"	EA	0.02	
5210-34	PVC End Cap; 3/4"	EA	0.05	
5210-1	PVC End Cap; 1"	EA	0.07	
5210-114	PVC End Cap; 1-1/4"	EA	0.10	Item #5210-12
5210-112	PVC End Cap; 1-1/2"	EA	0.13	
5210-2	PVC End Cap; 2"	EA	0.25	
5210-212	PVC End Cap; 2-1/2"	EA	0.33	
5210-3	PVC End Cap; 3"	EA	0.60	
5210-4	PVC End Cap; 4"	EA	0.83	

## PVC Cement & Cleaner (EC-CON-01-09)

allG offers PVC Cement and Cleaner to handle a variety jobsite needs. The PVC Cement is specially formulated to bond PVC pipe and fittings. It works by softening pipe and fitting surfaces to create a strong bond. Also included is a dauber stem for easy application. The regular-bodied solvent cement features excellent gap-filling qualities and is compatible with PVC piping systems. It can be used for potable water, pressure and drain, waste and vent piping, and is compatible with Schedule 40 and Schedule 80 pipe. The PVC Cleaner removes surface dirt, grease, and grime. It is clear, flows freely, and evaporates quickly. Apply at temperatures 40-100 degrees Farenheit.

Control of the second s

Item# 5208

Item# 5209

Item #	Description	Unit	Wt (lb)
5208	PVC Cement; Quart (32 oz)	EA	2.20
5209	PVC Cleaner; Quart (32 oz)	EA	1.90

#### PVC Conduit Body (EC-CON-01-10)

allG offers PVC L-Shaped (LB) and Thru-body (Type C) Conduit Bodies for easy access and pulling of wires through conduit a run. These conduit bodies are ideal for use with Schedule 40 and Schedule 80, non-metallic solvent weld fittings. It is also rust and corrosion resistant.

Description	Unit	Wt (lb)
Type C Conduit Body; PVC; 1-1/2"	EA	0.90
Type LB Conduit Body; PVC; 1"	EA	0.41
Type LB Conduit Body; PVC; 1-1/4"	EA	0.69
Type LB Conduit Body; PVC; 1-1/2"	EA	0.76
Type LB Conduit Body; PVC; 2"	EA	1.43
Type LB Conduit Body; PVC; 3"	EA	3.70
Type LB Conduit Body; PVC; 4"	EA	4.88
Type LL Conduit Body; PVC; 1"	EA	N/A
	Type C Conduit Body; PVC; 1-1/2" Type LB Conduit Body; PVC; 1" Type LB Conduit Body; PVC; 1-1/4" Type LB Conduit Body; PVC; 1-1/2" Type LB Conduit Body; PVC; 2" Type LB Conduit Body; PVC; 3" Type LB Conduit Body; PVC; 4"	Type C Conduit Body; PVC; 1-1/2"EAType LB Conduit Body; PVC; 1"EAType LB Conduit Body; PVC; 1-1/4"EAType LB Conduit Body; PVC; 1-1/2"EAType LB Conduit Body; PVC; 2"EAType LB Conduit Body; PVC; 3"EAType LB Conduit Body; PVC; 4"EA

#### Conduit Cover (EC-CON-01-11)

allG offers Conduit Covers which provide an excellent means for concealing and protecting conduit. allG's covers are galvanized and easy to install, with lasting durability and versatility. Made in the USA.

Item #	Description	Unit	Wt (lb)
CC-14GAG-3612	Conduit Cover; 14 guage; 3" x 6" x 12" x 10' long	EA	82.00



**Electrical Components** 







Item #5225-LB-1









#### Conduit Support Bracket (EC-CON-01-12)

allG offers Conduit Brackets which provide an excellent means for supporting conduit. allG's brackets are galvanized and easy to install, with lasting durability and versatility. Made in the USA.

Item #	Description	Unit	Wt (lb)
CSH-14GAG-416.5	4" x 16.5" x 14ga Galvanized Steel Conduit Support Hanger with (2) Flanges, Includes (10) 1-9/32" Holes and (6) 1/4" Mounting holes	EA	2.40
CSH-14GAG-417	4" x 17" x 14ga Galvanized Steel Conduit Support Hanger Includes (1) 1/8" Mounting hole	EA	1.93
CSH-14GAG-421	4" x 21" x 14ga Galvanized Steel Conduit Support Hanger Includes (1) 3/16" Mounting hole	EA	2.31
CSP-18GAG-44-1	4"x4"x18ga Galvanized Steel Conduit Support Plate Includes (4) 1", (1) 3/4" and (2) 1/4" holes	EA	0.18
CSP-18GAG-44-114	4" x 4" x 18ga Galvanized Steel Conduit Support Plate Includes (4) 1-1/4" and (3) 7/16" holes	EA	0.18
CSP-18GAG-475-114	Conduit Support Plate; Galvanized steel; Includes (4) 1-1/4" & (3) 7/16" holes; 4-3/4" x 4-3/4" x 18ga	EA	0.25
CSP-18GAG-66-112	6" x 6" x 18ga Galvanized Steel Conduit Support Plate Includes (4) 1-1/2" and (1) 7/16" hole	EA	0.43
CSP-18GAG-66-2	6" x 6" x 18ga Galvanized Steel Conduit Support Plate Includes (4) 2" and (1) 7/16" hole	EA	0.41
CSP-18GAG-88-112	8" x 8" x 18ga Galvanized Steel Conduit Support Plate Includes (6) 1-1/2" and (1)7/16" hole	EA	0.69

#### Rigid Metal Grounding Insulated Bushings (EC-CON-02-17)

allG offers Grounding Insulated Bushings that include an aluminum lug and are ideal for use with rigid conduit and IMC. The plastic liner is durable and will not chip, crack, swell, or shrink. It resists corrosion, chemicals, and temperature extremes. The bushings are UL listed for use with copper or aluminum grounding conductors.

Item #	Description	Unit	Wt (lb)
5270-1-GB	Grounding Insulated Bushing; malleable; 1"	EA	0.20
5270-2-GB	Grounding Insulated Bushing; malleable; up to 1/0 lug; 2"	EA	0.30
5270-3-GB	Grounding Insulated Bushing; Malleable; Up to 1/0 lug; 3"	EA	0.70
5270-4-GB	Grounding Insulated Bushing; malleable; up to 1/0 lug; 4"	EA	1.00



Item #CSH-14GAG-416.5



Item #5270-4-GB

#### Rigid Metal Lock Rings (EC-CON-02-10)

allG offers Rigid Metal Lock Rings used to prevent components from becoming loose during rotation.

	5 1 1	0	0		
Item #	Description			Unit	Wt (lb)
5270-12-LR	Lock Ring Nut; Steel; 1/2"			EA	0.10
5270-34-LR	Lock Ring Nut; Steel; 3/4"			EA	0.02
5270-1-LR	Lock Ring Nut; Steel; 1"			EA	0.10
5270-114-LR	Lock Ring Nut; Steel; 1-1/4"			EA	0.10
5270-112-LR	Lock Ring Nut; Steel; 1-1/2"			EA	0.10
5270-2-LR	Lock Ring Nut; Steel; 2"			EA	0.10
5270-212-LR	Lock Ring Nut; Steel; 2-1/2"			EA	0.14
5270-3-LR	Lock Ring Nut; Steel; 3"			EA	0.20
5270-4-LR	Lock Ring Nut; Steel; 4"			EA	0.30
5270-6-LR	Lock Ring Nut; Steel; 6"			EA	0.40

#### Conduit Straps - 1 Hole (EC-CON-02-11)

allG offers 1-Hole Conduit Straps that are designed to support Schedule 40 and Schedule 80 steel sized piping or tubing in a horizontal position from sides of structural members. Stainless steel hangers are recommended for applications where corrosion is possible.

Description	Unit	Wt (lb)
Conduit Strap; Stainless steel; 1-hole; 1/2"; 25/bag	EA	0.05
Conduit Strap; Stainless steel; 1 hole; 3/4"; 25/bag	EA	0.05
Conduit Strap; 1 hole; stainless steel; 1"; 25/bag	EA	0.10
Rigid Metal Conduit Strap; 1-1/2"; Stainless steel; One hole; 50/bag	EA	0.15
Rigid Metal Conduit; 1 hole strap; 3/4"	EA	0.05
Rigid Metal Conduit Strap; 1 hole; 2"	EA	0.30
Rigid Metal Conduit Strap; Zinc plated steel; 1-hole; 3"	EA	0.60
	Conduit Strap; Stainless steel; 1-hole; 1/2"; 25/bag Conduit Strap; Stainless steel; 1 hole; 3/4"; 25/bag Conduit Strap; 1 hole; stainless steel; 1"; 25/bag Rigid Metal Conduit Strap; 1-1/2"; Stainless steel; One hole; 50/bag Rigid Metal Conduit; 1 hole strap; 3/4" Rigid Metal Conduit Strap; 1 hole; 2"	Conduit Strap; Stainless steel; 1-hole; 1/2"; 25/bagEAConduit Strap; Stainless steel; 1 hole; 3/4"; 25/bagEAConduit Strap; 1 hole; stainless steel; 1"; 25/bagEARigid Metal Conduit Strap; 1-1/2"; Stainless steel; One hole; 50/bagEARigid Metal Conduit; 1 hole strap; 3/4"EARigid Metal Conduit Strap; 1 hole; 2"EA



Item #5270-12-LR

Item #5270-12-SS-1HS

#### Conduit Straps - 2 Hole (EC-CON-02-2HLSTRP)

allG offers 2-Hole Conduit Straps that are designed to secure EMT conduit to wood, masonry, or similar surfaces.

Item #	Description	Unit	Wt (lb)
5270-12-2HS	Rigid Metal Conduit; 2 hole strap; 1/2"	EA	0.10
5270-34-2HS	Rigid Metal Conduit; 2 hole strap; 3/4"	EA	0.10
5270-1-2HS	Rigid Metal Conduit; 2 hole strap; 1"	EA	0.10
5270-2-2HS	Rigid Metal Conduit; 2 hole strap; 2"	EA	0.10
5270-3-2HS	Rigid Metal Conduit; 2 hole strap; 3"	EA	0.30
5270-12-SS-2HS	Rigid Metal Conduit Strap; 1/2"; Stainless Steel; Two hole	EA	0.03
5270-34-SS-2HS	Rigid Metal Conduit Strap; 3/4"; Stainless Steel; Two hole	EA	0.30

#### Rigid Metal Conduit - Plastic Bushings (EC-CON-02-14)

allG offers Plastic Bushings that are ideal for use on threaded, rigid, or IMC conduits to prevent wires from being damaged as they pass through the end of the conduit. They have a 105-degree Celcius rating.

Item #	Description	Unit	Wt (lb)
5270-12-PB	Plastic Conduit Bushing; 1/2"	EA	0.10
5270-34-PB	Plastic Conduit Bushing; 3/4"	EA	0.01
5270-1-PB	Plastic Conduit Bushing; 1"	EA	0.10
5270-114-PB	Plastic Conduit Bushing; 1-1/4"	EA	0.10
5270-112-PB	Plastic Conduit Bushing; 1-1/2"	EA	0.10
5270-2-PB	Plastic Conduit Bushing; 2"	EA	0.10
5270-212-PB	Plastic Conduit Bushing; 2-1/2"	EA	0.06
5270-3-PB	Plastic Conduit Bushing; 3"	EA	0.10
5270-4-PB	Plastic Conduit Bushing; 4"	EA	0.20
5270-6-PB	Plastic Conduit Bushing; 6"	EA	0.35

#### Rigid Metal - Weather Heads (EC-CON-02-16)

allG offers Weather Heads that are designed for service masts of threaded or unthreaded rigid conduit, IMC, or EMT.

Item #	Description	Unit	Wt (lb)
5270-2-WH	Service Entrance Conduit Cap Weather Head; 2"	EA	1.40
5270-3-WH	Service Entrance Cap Weather Head; 3"	EA	5.36
5270-4-WH	Service Entrance Conduit Cap Weather Head; 4"	EA	7.00

#### EMT Conduit (EC-CON-03)

allG offers EMT (Electrical Metallic Tubing) Conduit which provides easy bending, cutting, and joining while resisting flattening, kinking, and splitting. This creates smooth, continuous raceways for fast wire pulling.

Item #	Description	Unit	Wt (lb)
5223-EMT-12	EMT Conduit; 1/2" x 10' length	EA	3.00
5223-EMT-34	EMT Conduit; 3/4" x 10' length	EA	4.60
5223-EMT-1	EMT Conduit; 1" x 10' length	EA	6.70
5223-EMT-114	EMT Conduit; 1-1/4" x 10' length	EA	10.10
5223-EMT-112	EMT Conduit; 1-1/2" x 10' length	EA	11.60
5223-EMT-2	EMT Conduit; 2" x 10' length	EA	14.80
5223-EMT-212	EMT Conduit; 2-1/2" x 10' length	EA	21.60
5223-EMT-3	EMT Conduit; 3" x 10' length	EA	28.94
5223-EMT-312	EMT Conduit; 3-1/2" x 10' length	EA	N/A
5223-EMT-4	EMT Conduit; 4" x 10' length	EA	39.30



**Electrical Components** 



Item #5270-12-PB



Item #5270-2-WH

EMT Conduit



## EMT Conduit - Elbows (EC-CON-90DE)

allG offers EMT (Electrical Metallic Tubing) Conduit in a 45 & 90 Degree Elbow to provide easy cutting and joining while resisting flattening, kinking, and splitting. This creates smooth, continuous raceways for fast wire pulling.

•			
Item #	Description	Unit	Wt (lb)
5223-EMT-3-45	EMT Conduit Elbow; 3"; 45 degree; 13" radius; 17-1/2" off-set; 3-1/8" straight	EA	4.38
5223-EMT-2-90	EMT Conduit Elbow; 2" 90 degree; 9-1/2" radius; 14" offset; 2" straight	EA	2.96
5223-EMT-3-90	EMT Conduit Elbow; 3"; 90 degree; 13" radius; 18-3/4" offset; 3-1/8" straight	EA	7.01
5223-EMT-4-90	EMT Conduit Elbow; 4"; 90 degree; 16" radius; 23-3/8" offset; 3-3/8" straight	EA	13.10



allG offers EMT Conduit Couplers for a variety of jobsite needs! They are galvanized steel and made to safely join two pieces of EMT conduit for indoor use. UL and CSA listed.

Item #	Description	Unit	Wt (lb)
5223-CPL-12	EMT Conduit Coupling; Galvanized; 1/2"	EA	0.10
5223-CPL-34	EMT Conduit Coupling; Galvanized; 3/4"	EA	N/A
5223-CPL-1	EMT Conduit Coupling; Galvanized; 1"	EA	0.23



P: 800.950.7960 | sales@allGfab.com

EMT Elbows



Item #5223-CPL-34

#### EMT Conduit Couplings - Concrete Tight (EC-CON-CPL-CONCRETE)

Item #	Description	Unit	Wt (lb)
5223-CTCPL-2	EMT Compression Coupling; 2"; Zinc-plated steel; Concrete-tight; RoHS compliant; UL 514B, UL listed file E200730, NEMA FB-1, Federal specification W-F-408E	EA	0.79
5223-CTCPL-3	EMT Compression Coupling; 3"; Zinc die-cast; Concrete-tight; UL 5148, UL File E172239, ANSI/NEMA FB-1, C-UL listed for Canada, Federal Specification A-A-50553A	EA	2.63
5223-CTCPL-4	EMT Compression Coupling; 4"; Zinc die-cast; Concrete-tight; UL 5148, UL File E172239, ANSI/NEMA FB-1, C-UL listed for Canada, Federal Specification A-A-50553A	EA	3.93

#### Liquid Tight, Metallic, Flexible Conduit (EC-CON-FC-M)

allG offers Liquid Tight, Metallic, Flexible Conduit that provides superior wire protection in harsh, damp environments. It is nonconductive, noncorrosive, and resistant to oil acid; ozone; and alkaline., It is easy to handle, transport and install. This conduit is ideal for industrial, air conditioning, heating, and outdoor lighting applications. It also meets UL standard 514B.

Item #	Description	Unit	Wt (lb)
5226M-34-100	Flexible Conduit; Metallic; 3/4"; 100 ft/roll	FT	N/A

Flexible, Steel Conduit (EC-CON-FLEXST)

allG offers Flexible Steel Conduit for your jobsite solutions.

Item #	Description	Unit	Wt (lb)
5227-38-100	Flexible Conduit; Steel; 3/8" x 100 ft roll	FT	0.17
5227-12	Flexible Conduit; Steel; 1/2"; 100 ft/roll	FT	0.24
5227-12-90	Flexible Conduit Fitting; 90 Degree for Steel Flex; Die Cast; Size 1/2"	EA	0.10
5227-12-SC	Flexible Conduit Fitting; Straight for Steel Flex; Die Cast: Size 1/2"	EA	0.16





Item #5227-12-90

Item #5227-12-SC





5226M-34-100

N P: 800.9<u>50.7960 | sales@allGfab.com</u>

#### Inner Duct (EC-CON-04)

allG offers Inner Duct made of High Density Polyethylene (HDPE) for running fibers optics.

Item #	Description	Unit	Wt (lb)
5228-34-O	HDPE Innerduct; 3/4"; Orange; With pull string; Single wall; Average ID .774"; Average OD 1.06"; 500 ft/roll	FT	0.13
5228-114-O-50	HDPE Innerduct; 1-1/4"; Orange; With pull string; Single wall; Average ID 1.36"; Average OD 1.65"; 50' coil	FT	0.18
5228-114-O	HDPE Innerduct; 1-1/4"; Orange; With pull string; Single wall; Average ID 1.36"; Average OD 1.65"	FT	0.18
5228-112-O-500	HDPE Innerduct; 1-1/2"; Orange; With pull string; Single wall; Average ID 1.590"; Average OD 1.890"; 500 ft/ roll	FT	0.23
5228-112-O-750	HDPE Innerduct; 1-1/2"; Orange; With pull string; Single wall; Average ID 1.590"; Average OD 1.890"; 750 ft/ roll	FT	0.23
5228-112-W-500	HDPE Innerduct; 1-1/2"; White; With pull string; Single wall; Average ID 1.590"; Average OD 1.890"; 500 ft/roll	FT	0.23



#### Telco Boxes (EC-TELEC-01)

allG offers Telco Boxes that carry a NEMA 3R rating and come with a hinged cover. The telco boxes are offered with a T-handle or padlock and wooden backboard. allG also offers the Telco box only.

Item #	Description	Unit	Wt (lb)
5950-181818-THWBB	Telco Box; 18" W x 18" H x 18" D; Hinged cover; NEMA 3R rated; Includes installed locking T-handle & wooden backboard	EA	54.45
5950-24248-THWBB	Telco Box; 24" H x 24" H x 8" D; Hinged cover; NEMA 3R rated; Includes installed locking T-handle & wood backboard	EA	65.00
5950-242412-THWBB	Telco Box; 24" H x 24" H x 12" D; Hinged cover; NEMA 3R rated; Includes installed locking T-handle & wooden backboard	EA	75.00
5950-303012-THWBB	Telco Box; 30" W x 30" H x 12" D; Hinged cover; NEMA 3R rated; Includes installed locking T-handle & wooden backboard	EA	93.00
5950-303612-THWBB	Telco Box; 30" W x 36" H x 12" D; Hinged cover; NEMA 3R rated; Includes installed locking T-handle & wooden backboard	EA	115.00
5950-303618-THWBB	Telco Box; 30" W x 36" H x 18" D; Hinged cover; NEMA 3R rated; Includes installed locking T-handle & wooden backboard	EA	130.00
5950-363612-THWBB	Telco Box; 36" H x 36" H x 12" D; Hinged cover; NEMA 3R rated; Includes installed locking T-handle & wooden backboard	EA	125.00
5950-363618-THWBB	Telco Box; 36" H x 36" H x 18" D; Hinged cover; NEMA 3R rated; Includes installed locking T-handle & wooden backboard	EA	126.00
5950-364812-THWBB	Telco Box; 36" W x 48" H x 12" D; Hinged cover; NEMA 3R rated; Includes installed locking T-handle & wooden backboard	EA	179.00
5950-484812-THWBB	Telco Box; 48" H x 48" H x 12" D; Double hinged doors; NEMA 3R rated; Includes installed locking T-handle & wooden backboard	EA	256.07
5950-484816-THWBB	Telco Box; 48" H x 48" H x 16" D; Double hinged doors; NEMA 3R rated; Includes installed locking T-handle & wooden backboard	EA	279.32
5950-181818	Telco Box; 18" W x 18" H x 18" D; Hinged cover; NEMA 3R rated	EA	51.50
5950-24248	Telco Box; 24" W x 24" H x 8" D; Hinged cover; Locks with padlock hasp; NEMA 3R rated	EA	50.02
5950-242412	Telco Box; 24" W x 24" H x 12" D; Hinged cover; Locking T-handle; NEMA 3R rated	EA	70.00
5950-303012	Telco Box; 30" W x 30" H x 12" D; Hinged cover; Locking T-handle; NEMA 3R rated	EA	84.00
5950-303612	Telco Box; 30" W x 36" H x 12" D; Hinged cover; Locking T-handle; NEMA 3R rated	EA	104.00
5950-363612	Telco Box; 36" W x 36" H x 12" D; Hinged cover; Locking T-handle; NEMA 3R rated	EA	111.00
5950-364812	Telco Box; 36" W x 48" H x 12" D; Hinged cover; Locking T-handle; NEMA 3R rated	EA	160.00
5950-484812	Telco Box; 48" W x 48" H x 12" D; Double-hinged doors; Locking T-handle; NEMA 3R rated	EA	229.60
5950-484816	Telco Box; 48" W x 48" H x 16" D; Double-hinged doors; Locking T-handle; NEMA 3R rated	EA	370.00



Item# 5950-24246-THWBB

#### Telco Box Backboards (EC-TELEC-TBB)

allG offers Telco Box Backboards which are pre-drilled for easy jobsite installation. These backboards are made from 3/4" plywood for lasting durability. Available in a variety of sizes, you are sure to get the backboard you need!

Description	Unit	Wt (lb)
Backboard; pre-drilled; 3/4" plywood; for ALT Part #5950-181818 Telco box	EA	2.86
Backboard; pre-drilled; 3/4" plywood; for ALT Part #5950-242412 fiberglass telco box	EA	5.60
Backboard; pre-drilled; 3/4" plywood; for ALT Part #5950-303012 Telco box	EA	9.30
Backboard; pre-drilled; 3/4" plywood; for ALT Part #5950-303612 Telco box	EA	11.40
Backboard; pre-drilled; 3/4" plywood; for ALT Part #5950-363612 Telco box	EA	13.90
Backboard; pre-drilled; 3/4" plywood; for ALT Part #5950-364812 Telco box	EA	19.00
Backboard; pre-drilled; 3/4" plywood; for 48" x 48" Telco box	EA	22.00
	Backboard; pre-drilled; 3/4" plywood; for ALT Part #5950-181818 Telco box Backboard; pre-drilled; 3/4" plywood; for ALT Part #5950-242412 fiberglass telco box Backboard; pre-drilled; 3/4" plywood; for ALT Part #5950-303012 Telco box Backboard; pre-drilled; 3/4" plywood; for ALT Part #5950-303612 Telco box Backboard; pre-drilled; 3/4" plywood; for ALT Part #5950-363612 Telco box Backboard; pre-drilled; 3/4" plywood; for ALT Part #5950-363612 Telco box Backboard; pre-drilled; 3/4" plywood; for ALT Part #5950-364812 Telco box	Backboard; pre-drilled; 3/4" plywood; for ALT Part #5950-181818 Telco boxEABackboard; pre-drilled; 3/4" plywood; for ALT Part #5950-242412 fiberglass telco boxEABackboard; pre-drilled; 3/4" plywood; for ALT Part #5950-303012 Telco boxEABackboard; pre-drilled; 3/4" plywood; for ALT Part #5950-303612 Telco boxEABackboard; pre-drilled; 3/4" plywood; for ALT Part #5950-303612 Telco boxEABackboard; pre-drilled; 3/4" plywood; for ALT Part #5950-363612 Telco boxEABackboard; pre-drilled; 3/4" plywood; for ALT Part #5950-363612 Telco boxEABackboard; pre-drilled; 3/4" plywood; for ALT Part #5950-364812 Telco boxEA





#### Lock Boxes (EC-TELEC-LB)

allG offers the only Lock Box to deter theft or damage and prevent downtime, loss of revenue, and costly repairs to your valuable cable. This easy-to-install, all-steel security box is easily implemented into existing sites or new installs. Constructed to withstand outdoor conditions and made in the USA, with your provided lock, you can rest assured your expensive site equipment is safe and sound. Make sure you grab a padlock (allG Part #5363).

Item #	Description	Unit	Wt (lb)
5950-212512-LB	Lock Box Designed to Secure a Ray Cap Box; 21" W x 25" H x 12-11/16" D; Double hinged Security Cover; Fits 2-3/8" O.D. thru 3-1/2" O.D. Pipe; U-Bolt Kits Sold Separately.	EA	40.00



**Closed View** 

P: 800.950.7960 | sales@allGfab.com

#### Telco & Lock Box Accessories (EC-TELEA)

allG offers Telco & Lock Box Accessories for all your needs! From ground bars to locks, allG has you covered! The Isolated Ground Bar is made from high conductivity copper. The base is made from high strength, glass-filled polyester. It accommodates 7 circuits of copper wire ranging from 2 - 14 gauge.

Item #	Description	Unit	Wt (lb)
3899	Isolated Copper Ground Bar with polyester base	EA	0.31
5950-FAN	Telco Muffin Fan; 115v	EA	1.10
5950-CORD	Telco Fan Cord; 2' length 45 deg; 2; C90; UL Listed, CSA Certified; blunt cut	EA	0.10
5950-GUARD	Telco Fan Guard	EA	0.10
5950-VENT	Vent for Telco Box	EA	1.90
5950-TH	Locking T-Handle; For Telco boxes	EA	0.43
5950-PLH Padlock Handle for Telco Boxes; for use with Type 3R double-door enclosures; designed to fit existing 3-pt locking rod & cam assembly; handle is steel with a bright plated finish		EA	0.51
5345	Master® Safety Lockout Padlocks; Xenoy; black; 1-3/4" length	EA	0.30
5363	Master Padlock; 1-5/16" x 1/2" x 1-9/16"; Vinyl covered brass; Hardened steel shackle; Double locking	EA	0.20
5346-SM	DISCONTINUED Plug Lockout; Small	EA	0.20
5346-LG	DISCONTINUED Plug Lockout; Large	EA	0.30
5981-LO-112DIT	Lockout Tab; 1-1/2" diameter; Double interlocking hasp with interlocking tabs; Red vinyl plastic-coated body with (6) locking holes; Ideal for locking disconnects, switches, & panel boxes	EA	N/A





Item #3899

#### Junction Boxes - NEMA 3R (EC-TELEC-02)

allG offers NEMA 3R Junction Boxes that are ideal for outdoor use, primarily to provide a degree of protection against falling rain or sleet. They are durable and provide protection in outdoor applications against rain, sleet and snow, or indoors against dripping water. This style of electrical enclosure can be used as a wiring box, junction box or pull box in commercial and general industrial applications requiring an industrial cabinet or NEMA enclosure. Note: Knockouts are not provided on Junction Boxes.

Item #	Description	Unit	Wt (lb)
5955-12x12x6	Junction Box; Galvanized steel; Screw cover; No knockouts; NEMA 3R rated; UL listed, Type 1; ANSI 61 gray acrylic electrocoat finish; 12" W x 12" H x 6" D	EA	10.10
5955-12x12x8	Junction Box; Galvanized steel; Screw cover; No knockouts; NEMA 3R rated; UL listed, Type 1; ANSI 61 gray acrylic electrocoat finish; 12" W x 12" H x 8" D	EA	11.52
5955-18x18x8	Junction Box; Galvanized steel; Screw cover; No knockouts; NEMA 3R rated; UL listed, Type 1; ANSI 61 gray acrylic electrocoat finish; 18" W x 18" H x 8" D	EA	24.00
5955-24x24x12	Junction Box; Galvanized steel; Screw cover; No knockouts; NEMA 3R rated; UL listed, Type 1; ANSI 61 gray acrylic electrocoat finish; 24" W x 24" H x 12" D	EA	44.00



Item# 5955-12X12X6

#### Junction Boxes - NEMA 3R PVC (EC-TELEC-03)

allG offers PVC NEMA 3R Junction Boxes that are ideal for outdoor use, primarily to provide a degree of protection against falling rain or sleet. They are durable and provide protection in outdoor applications against rain, sleet and snow, or indoors against dripping water. This style of electrical enclosure can be used as a wiring box, junction box, or pull box in commercial and general industrial applications requiring an industrial cabinet or NEMA enclosure. Knockouts are not provided on Junction Boxes. allG also offers a complete Mounting Kit (allG Part #5255-MNT-KIT) for your convenience (sold separately).

Item #	Description	Unit	Wt (lb)
5255-6X6X6	Junction Box (J-Box); PVC; 6" W x 6" H x 6" D; NEMA 3R rated	EA	3.40
5255-12X12X6	Junction Box (J-Box); PVC; 12" W x 12" H x 6" D; NEMA 3R rated	EA	9.18
5255-12X12X8	Junction Box (J-Box); PVC; 12" W x 12" H x 8" D; NEMA 3R rated	EA	10.00
5255-MNT-KIT	Mounting Kit for ALT Part #5255-* PVC Junction Boxes; Includes (2) 1/4" x 4" x 60" steel mount bars; 3/8" x 72" stainless steel all thread; 3/8" x 24" stainless steel all thread; (4) 14 ga 1-5/8" slot channel strut; (16) 1-5/8" plastic end caps; (24) 3/8" spring nuts; (24) 3/8" x 1-1/4" stainless steel bolts; (40) 3/8" x 7/8" OD stainless steel washer; (40) 3/8" stainless steel lockwashers	EA	98.50

# Fiberglass Enclosures (EC-FE)

Channel Strut (EC-PTR-04)

Description

Item #

2176-2

2176-5

2176-8

2176-20

2176

2170

2174

2175

2176-PB

2171

and it is resusable, which saves time and labor.

allG offers Fiberglass Enclosures to protect your valuable jobsite materials. Easy-to-install and secure. your materials will be protected in both inside and outside conditions.

Item #	Description	Unit	Wt (lb)
5906-242410	Fiberglass Enclosure; 24" W x 24" H x 10" D; NEMA 4X rated; Allied Moulded Products (AM242410RL); raised, quick-release latch hinged cover	EA	26.00
5906-363616	Fiberglass Enclosure; 36" W x 36" H x 16" D; NEMA 4X rated; Allied Moulded Products (AM363616RL); twist latch cover	EA	77.00
5906-242410-WBB	Fiberglass Enclosure; 24" W x 24" H x 10" D; NEMA 4X rated; Allied Moulded Products (AM242410RL); raised, quick-release latch hinged cover w/ wooden backboard	EA	32.00

allG offers Channel Strut made of steel as an economical solution for virtually any electrical, mechanical, and industrial support application. It provides strength and stability to various support system applications

Item #5255-12x12x6

Item #5906-242410



#### Channel Strut Accessories (EC-PTR-CHNLSRTACC)

Item #	Description	Unit	Wt (lb)
2176-PB	Post Base (Foot); For 1-5/8" x 1-5/8" channel strut; Hardware not included	EA	3.68
2176-PB-WH	Post Base (Foot); For 1-5/8" x 1-5/8" channel strut; Includes hardware	EA	N/A

Channel Strut; Galvanized; 9/16" slot holes on 2" centers; 14 gauge; 1-5/8" x 13/16" x 10'

Channel Strut; Galvanized; 14 gauge; 9/16" slot holes on 2" centers; 1-5/8" x 1-5/8" x 24" (2')

Channel Strut; Galvanized; 14 gauge; 9/16" slotted holes on 2" centers; 1-5/8" x 1-5/8" x 5'

Channel Strut; Galvanized; 14 gauge; 9/16" slotted holes on 2" centers; 1-5/8" x 1-5/8" x 8'

Channel Strut; Galvanized; 14 gauge; 9/16" slotted holes on 2" centers; 1-5/8" x 1-5/8" x 20'

Channel Strut; 9/16" slot holes on 2" centers; 14 gauge; galvanized; 1-5/8" x 1-5/8" x 10'

Channel Strut; Galvanized; 14 gauge; 3/4" holes on 2" centers; 1-5/8" x 1-5/8" x 10'

Channel Strut; Galvanized; 14 gauge; 3/4" holes on 3" centers; 1-5/8" x 1-5/8" x 10'

Channel Strut; Galvanized; No holes; 14 gauge; 1-5/8" x 1-5/8" x 10'

Post Base (Foot); For 1-5/8" x 1-5/8" channel strut; Hardware not included



Unit

EA

EA

EA

EA

EA

EA

EA

EA

EA

FA

Wt (lb)

14.00

2.80

7.00

11.20

11.64

23.28

14.42

17.00

19.00

3 68









P:800.950.7960 | sales@allGfab.com

#### Channel Strut - Conduit Straps (EC-CON-02-13)

allG offers Channel Strut Conduit Straps that are available in both stainless steel and galvanized. They are ideal for use in conjunction with channel strut and to suspend electrical tubes and pipes from the ceiling.

Item #	Description	Unit	Wt (lb)
2189-12	Strut Strap; 1/2"; Galvanized; Fits 0.84" OD pipe; Zinc hardware included	EA	0.10
2189-34	Strut Strap; 3/4"; Galvanized; Fits 1.05" OD pipe; Zinc hardware included	EA	0.15
2189-1	Strut Strap; 1"; Galvanized; Fits 1-5/16" OD pipe; Zinc hardware included	EA	0.15
2189-114	Strut Strap; 1-1/4"; Galvanized; Fits 1.66" OD pipe; Zinc hardware included	EA	0.20
2189-112	Strut Strap; 1-1/2"; Galvanized; Fits 1.9" OD pipe; Zinc hardware included	EA	0.30
2189-2	Strut Strap; 2"; Galvanized; Fits 2-3/8" OD pipe; Zinc hardware included	EA	0.35
2189-212	Strut Strap; 2-1/2"; Galvanized; Fits 2-7/8" OD pipe; Zinc hardware included	EA	0.35
2189-3	Strut Strap; 3"; Galvanized; Fits 3-1/2" OD pipe; Zinc hardware included	EA	0.45
2189-312	Strut Strap; 3-1/2"; Galvanized; Fits 4" OD pipe; Zinc hardware included	EA	0.60
2189-4	Strut Strap; 4"; Galvanized; Fits 4-1/2" OD pipe; Zinc hardware included	EA	0.65
2189-12-SS	Strut Strap; 1/2"; Stainless steel; Fits 0.84" OD pipe; Stainless steel hardware included	EA	0.10
2189-34-SS	Strut Strap; 3/4"; Stainless steel; Fits 1.05" OD pipe; Stainless steel hardware included	EA	0.15
2189-1-SS	Strut Strap; 1"; Stainless steel; Fits 1-5/16" OD pipe; Stainless steel hardware included	EA	0.15
2189-114-SS	Strut Strap; 1-1/4"; Stainless steel; Fits 1.66" OD pipe; Stainless steel hardware included	EA	0.15
2189-112-SS	Strut Strap; 1-1/2"; Stainless steel; Fits 1.9" OD pipe; Stainless steel hardware included	EA	0.25
2189-2-SS	Strut Strap; 2"; Stainless steel; Fits 2-3/8" OD pipe; Stainless steel hardware included	EA	0.35
2189-212-SS	Strut Strap; 2-1/2"; Stainless steel; Fits 2-7/8" OD pipe; Stainless steel hardware included	EA	0.35
2189-3-SS	Strut Strap; 3"; Stainless steel; Fits 3-1/2" OD pipe; Stainless steel hardware included	EA	0.45
2189-312-SS	Strut Strap; 3-1/2"; Stainless steel; Fits 4" OD pipe; Stainless steel hardware included	EA	0.55
2189-4-SS	Strut Strap; 4"; Stainless steel; Fits 4-1/2" OD pipe; Stainless steel hardware included	EA	0.65

#### Channel Strut Spring Nuts (EC-PTR-HW-02)

allG offers Channel Strut Spring Nuts that are self-aligning and designed to provide resistance to pull-out and side slip in excess of the full strength of the channels with which they are used. These nuts have an electro-galvanized finish and are designed for use with A and C series channels and inserts.

Item #	Description	Unit	Wt (lb)
2191-14	Channel Spring Nut; Electro-galvanized; 1/4"-20	EA	0.07
2191-38	Channel Spring Nut; Electro-galvanized; 3/8"-16	EA	0.09
2191-12	Channel Spring Nut; Electro-galvanized; 1/2"-13	EA	0.12
2191-38SS	Channel Spring Nut; Stainless steel; 3/8"	EA	0.11

#### Twirl (Cone) Nuts (HW-NUT-CONE)

allG offers Twirl Nuts (aka Cone Nuts) for all of your metal framing/strut applications.

Item #	Description	Unit	Wt (lb)
2190-38	Twirl Nut; Gold; 3/8"-16	EA	0.10



Item #2189-12



Item# 2191-14



Gold Twirl Nut (Channel Strut not included)

#### Channel Strut Saddle Nuts (EC-PTR-HW-04)

allG offers Channel Strut Saddle Nuts a s single part that is ideal for replacing spring nuts and base plates.

Item #	Description	Unit	Wt (lb)
2196-38	Saddle Nut; Electro-galvanized; 3/8"	EA	0.19



Item #2196-38

Typical application

# Channel Strut Galvanized Square Washer (EC-PTR-HW-05)

allG offers Channel Strut Galvanized Square Washers that connect strut channels to each other as well as to other structures. All angle brackets, hinges, braces, and plates are compatible with 1 5/8" wide strut channel.

Item #	Description	Unit	Wt (lb)
2194-38	Square Washer; Galvanized; 7/16" hole; 1/4" thick x 1-5/8" x 1-5/8"; Fits up to 3/8" bolts	EA	0.20
2194-58	Square Washer; Galvanized; 11/16" hole; 1/4" thick x 1-5/8" x 1-5/8"; Fits up to 5/8" bolts	EA	0.26
2194-12	Square Washer; Galvanized; 9/16" hole; 1/4" thick x 1-5/8" x 1-5/8"; Fits up to 1/2" bolts	EA	0.20

#### Channel Strut Plastic End Caps (EC-PTR-HW-06)

allG offers Channel Strut Plastic End Caps, made from PVC, that are ideal for use with B22/B24 strut.

		1 /	,		
Item #	Description			Unit	Wt (lb)
2171-EC	Plastic End Cap; 7/8"			EA	0.03
2170-EC	End Cap; Plastic; 1-5/8"			EA	0.04



**Electrical Components** 

1011# 2104 00



Item# 2170-EC



P:800.950.7960 | sales@allGfab.com

#### Equipment Platforms with Jack-Up Legs (EC-EPLT-06)

The galvanized steel Equipment Platform includes jack-up legs for platform leveling. Each platform leg provides up to 11" of leg adjustment. Rotating the adjustment bolt at the top of each leg provides the leg adjustments that can be made with or without the equipment cabinets in place. The platform comes complete with mounting hardware and bar grating.



Item #2110J-48



Item #2110JWIC-1015

complete with mo	bunting hardware and bar grating.		
Item #	Description	Unit	Wt (lb)
2110J-44	Equipment Platform; 4' x 4'; Galvanized steel; Ground mounted; (4) jack-up legs	EA	472.00
2110J-48	Equipment Platform; 4' x 8'; galvanized steel; ground mounted; (4) jack-up legs.	EA	686.00
2110J-410	Equipment Platform; 4' x 10'; galvanized steel; ground mounted; (6) jack-up legs	EA	896.00
2110J-414	Equipment Platform; 4' x 14'; galvanized steel; ground mounted; (6) jack-up legs	EA	N/A
2110J-610	Equipment Platform; 6' x 10'; galvanized steel; ground mounted; (6) jack-up legs	EA	988.00
2110J-1015	Equipment Platform; 10' x 15'; galvanized steel; ground mounted; (6) jack-up legs	EA	N/A
2110J-68HD	Equipment Platform; Heavy Duty 6' x 8'; galvanized steel; ground mounted; (4) jack-up legs; breaks down to allow roof access through elevator; no member is over 6' long	EA	N/A
2110J-88HD	Equipment Platform; Heavy Duty 8' x 8' galvanized steel; ground mounted; (6) jack-up legs; includes holes in side channels to fit 2110JC-88 canopy	EA	N/A
2110JC-68	Equipment Platform Canopy; 6' x 8' lce Canopy Kit; fits 2110J-68HD Platform; breaks down to allow roof access through elevator; no member is over 6' long	EA	900.00
2110JC-88	Equipment Platform Canopy; 8' x 8' Bolt-on Ice Canopy Kit; fits ALT Part #2110J-88 ; includes post and roof frames; 50% roof coverage; perimeter equipment rack and interior equipment rack	EA	960.00
2110JC-88-LIER	8' x 8' Bolt-on Ice Canopy Kit; fits ALT Part #2110J-88 Equipment Platform; includes post and roof frames; 100% roof coverage; perimeter equipment rack; does not include an interior equipment rack	EA	957.57
2110JC-1015	10' x 15' Bolt-on Ice Canopy Kit; fits ALT Part #2110J-1015 Equipment Platform	EA	N/A
2110JWIC-88	8' x 8' Adjustable Platform with Ice Canopy with Unistrut. Includes: Jack up platform with (6) adjustable jack legs and 1" x 1/8" grating (4) 3-1/2" OD Canopy legs (3) Additional 3-1/2" pipe for internal equipment rack (2) 1/4" x 3" x 3" Canopy support angle (2) 24" x 10' grip strut (8) Sticks of unistrut All necessary hardware	EA	N/A
2110JWIC-68HD	6' x 8' Adjustable Platform with Ice Canopy and Equipment Racks; platform, canopy and equipent racks breakdown to allow roof access through elevator; no piece is longer than 6' Includes: Jack up platform with (4) adjustable jack legs and 1" x 1/8" grating (4) 3-1/2" OD Canopy legs (2) Equipment racks (2) 1/4" x 3" x 3" Canopy support angle (2) 24" x 10' grip strut (8) Sticks of unistrut All necessary hardware	EA	N/A
2110JWIC-88HD	8' x 8' Heavy Duty Adjustable Platform with Ice Canopy and Equipment Racks Includes: Jack up platform with (6) adjustable jack legs and 1" x 1/8" grating (4) 3-1/2" OD Canopy legs (3) Additional 3-1/2" pipe for internal equipment rack (2) 1/4" x 3" x 3" Canopy support angle (2) 24" x 10' grip strut (8) Sticks of unistrut All necessary hardware	EA	N/A
2110JWIC-88-LIER	8' x 8' Adjustable Platform with Ice Canopy with Unistrut less the interior equipment rack Includes: Jack up platform with (6) adjustable jack legs and 1" x 1/8" grating (4) 3-1/2" OD Canopy legs (2) 1/4" x 3" x 3" Canopy support angle (2) 1/4" x 3" x 5" Canopy support angle (4) 24" x 10' grip strut (4) Sticks of unistrut All necessary hardware	EA	N/A
2110J-88	Equipment Platform; 8' x 8'; galvanized steel; ground mounted; (6) jack-up legs; includes holes in side channel to fit 2110JC-88-LIER canopy	EA	N/A
2110JWIC-1015	Equipment Platform; 10' x 15'; galvanized steel; ground mounted; (6) jack-up legs; covered with ice canopy; includes (1) ALT Part #2110J-1015 Equipment Platform & (1) ALT Part #2110JC-1015 Ice Canopy Kit	EA	N/A
2110J-2SK	Stair Kit; Two Step Stair Kit; fits 2110J-88, 2110J-88HD and 2110J-68HD platforms	EA	58.00
2110J-68HDEXT-2	Platform Extension Kit; 2' extension; fits 2110J-68HD platform; 2' x 8' spliced extension; breaks down to allow roof access through elevator; no member is over 6' long	EA	450.00
2110J-68HDEXT-4	Platform Extension Kit; 4' extension; fits 2110J-68HD platform; 4' x 8' spliced extension; breaks down to allow roof access through elevator; no member is over 6' long	EA	732.00
2110J-88EXT-2	Platform Extension Kit; 2' extension; fits 2110J-88 platform; 2' x 8' extension	EA	390.00
2110J-88EXT-4	Platform Extension Kit; 4' extension; fits 2110J-88 platform; 4' x 8' extension	EA	595.00
2110J-88HDEXT-2	Platform Extension Kit; 2' extension; fits 2110J-88HD platform; 2' x 8' extension	EA	408.00
2110J-88HDEXT-4	Platform Extension Kit; 4' extension; fits 2110J-88HD platform; 4' x 8' extension	EA	699.00
2110JC-68EXT-2	Ice Canopy Extension Kit; 2' extension; fits 2110JC-68 canopy; 2' x 8' spliced extension; breaks down to allow roof access through elevator; no member is over 6' long	EA	150.00
2110JC-68EXT-4	Ice Canopy Extension Kit; 4' extension; fits 2110JC-68 canopy; 4' x 8' spliced extension; breaks down to allow roof access through elevator; no member is over 6' long	EA	295.00
2110JC-88EXT-2	Ice Canopy Extension Kit; 2' extension; fits 2110JC-88 canopy; 2' x 8' extension	EA	117.00
2110JC-88EXT-4	Ice Canopy Extension Kit; 4' extension; fits 2110JC-88 canopy; 4' x 8' extension	EA	243.00
2110J-68HD-HRKIT	Handrail Kit; handrail kit for 6' x 8' platform without a canopy; fits 2110J-68HD platform; only fits when buying platform without the canopy; kit breaks down to allow roof access through elevator; no member is over 6' long	EA	375.00
2110J-88HRKIT	Handrail Kit; handrail kit for 8' x 8' platform without a canopy; fits 2110J-88, 2110J-88TM or 2110J-88HD platforms; only fits when buying platform without the canopy	EA	385.00

2110J-88EXT-2HRKIT Handrial Kit; handrail kit for 2' x 8' extension: fits 2110J-88EXT-2, 2110J-68HDEXT-2 and

2110J-88EXT-4HRKIT Handrial Kit; handrail kit for 4' x 8' extension: fits 2110J-88EXT-4, 2110J-68HDEXT-4 and EA

2110J-88HDEXT-2

ΕA

95.00

200.00

# **Electrical Components**

#### 2110J-88HDEXT-4

2110JWIC-68HDHRKIT	Handrail Kit; handrail kit for 6' x 8' platform with a canopy; fits 2110JWIC-68HD platform; only fits when buying platform with the canopy; kit breaks down to allow roof access through elevator; no member is over 6' long	EA	280.00
2110JWIC-88HRKIT	Handrail Kit; handrail kit for 8' x 8' platform with a canopy; fits 2110JWIC-88, 2110JWIC-88HD or 2110JWIC-88-LIER platforms; only fits when buying platform with the canopy	EA	375.00
2110J-810	Equipment Platform; 8' x 10'; galvanized steel; ground mounted; (6) jack-up legs	EA	N/A
2110J-814	Equipment Platform; 8' x 14'; galvanized steel; ground mounted; (6) jack-up legs	EA	N/A
2110J-1010	Equipment Platform; 10' x 10'; galvanized steel; ground mounted; (6) jack-up legs	EA	N/A
2110J-1012	Equipment Platform; 10' x 12'; galvanized steel; ground mounted; (6) jack-up legs	EA	N/A
2110-44-3	Equipment Platform; 4' x 4'; galvanized steel; 3-1/2" OD x 36" legs and 1/8" x 1" grating. Grating hardware also provided.	EA	333.00
2110JWIC-88-LWU	Lightweight Platform; 8' x 8'; Adjustable top deck height from 18-1/2" to 26-1/2"; Includes: full coverage canopy & equipment rack, (3) unitsrut, & hardware for attachment to uprights on canopy; Light field drilling required	EA	N/A
2110JWIC-88-LWU-EXT	Lightweight 8' x 8' Platform with 4' extension and unistrut kit	EA	N/A
2110,JWIC-88-LWU-HRKIT	Handrail kit for lightweight 8x8 platform with canopy. Requires minimal field drilling.	EA	65.00
2110JWIC-1010-LWU	10' x 10' lightweight platform with adjustment from 18-1/2" to 26-1/2" top deck height. Includes full coverage canopy and equipment rack with (3) unitsrut and hardware for attachment to uprights on canopy (light field drilling required)	EA	N/A

#### Loadcenter - 120/240V Main Lug (EC-PDE-01)

allG offers Loadcenters that are offered in a variety of configurations. Each Loadcenter carries a NEMA 3R rating.

Item #	Description	Unit	Wt (lb)
5978-100-612ML	Loadcenter; 100A; 6/12 circuit ML; 1 Phase; 120/240V; NEMA 3R	EA	9.40
5978-125-1224ML	Loadcenter; 125A; 12/24 circuit ML; 1 Phase; 120/240V; NEMA 3R	EA	21.00
5978-125-12ML	Loadcenter; 125A; 12 circuit ML; 1 Phase; 120/240V; NEMA 3R	EA	20.40
5978-125-24ML	Loadcenter; 125A; 24 circuit ML; 1 Phase; 120/240V; NEMA 3R	EA	24.00
5978-200-12ML	Loadcenter; 12 circuit ML; 1 Phase; 120/240V; NEMA 3R	EA	27.00
5978-200-30ML	Loadcenter; 200A; 30 circuit ML; 1 Phase; 120/240V; NEMA 3R	EA	32.00



Item# 5978-100-612ML

#### Disconnect & Fuse - NEMA Fused (EC-PDE-02)

allG offers NEMA Fused general duty safety switches that are designed for residential and commercial applications where durability and economy are prime considerations. Typical loads are lighting, air conditioning, and appliances. When equipped with fuses, over-current and short circuit protection is also available. The switches are also suitable as service equipment when equipped with a factory-installed neutral assembly or a field-installed equipment grounding kit.

Item #	Description	Unit	Wt (lb)
5979-100-FD-3R	Fused Disconnect; 100A; 250V; 1 Phase; NEMA 3R	EA	32.00
5979-F-100-250V	Time Delay Fuse; 100A; 250V	EA	0.25
5979-200-FD-3R	Fused Disconnect; 200A; 250V; 1 Phase; NEMA 3R	EA	32.00
5979-F-200-250V	Time Delay Fuse; 200A; 250V	EA	1.00



Item# 5979-100-FD-3R



P:800.950.7960 | sales@allGfab.com

#### Circuit Breakers (EC-PDE-03)

allG offers Circuit Breakers that are QO (plug-on) and QOB (bolt-on) one and two- pole thermal-magnetic. They provide overcurrent protection and switching on AC and DC systems. Plug-on QO circuit breakers are for use in QO load centers, NQ and NQOD panelboards, OEM mounting bases, and Speed-D switchboard distribution panels. Bolt-on QOB circuit breakers are for use in NQO and NQOD panelboards.





Item# 5978-20CB-2

Item# 5978-20CB-1

Item #	Description	Unit	Wt (lb)
5978-15CB-1	Square D Circuit Breaker; 15A; 1 pole; 120V	EA	0.27
5978-20CB-1	Circuit Breaker; 20A; 1 pole; 120V	EA	0.30
5978-20CB-2	Circuit Breaker; 20A; 2 pole; 120V	EA	0.50
5978-20TCB	20A, 1 Pole, 120V Tandum Circuit Breaker.	EA	0.30
5978-30CB-1	Circuit Breaker; 30A; 1 pole; 120V	EA	0.30
5978-30CB-2	Circuit Breaker; 30A; 2 pole; 120V	EA	0.50
5978-40CB-2	Circuit Breaker; 40A; 2 pole; 120V	EA	0.60
5978-50CB-2	Circuit Breaker; 50 AMP; 2 Pole; 120 Volt	EA	0.60
5978-60CB-2	Circuit Breaker; 60A; 2 pole; 120V	EA	0.60
5978-100-MCB-2	Main Circuit Breaker; 100A; 2 pole; 120/240V	EA	1.30
5978-125-MCB-2	Main Circuit Breaker; 125A; 2 pole; 120/240V	EA	1.30
5978-200-MCB-2	Main Circuit Breaker; 200A; 2 pole; 120V	EA	2.60
5970-60CB	Meter Center Circuit Breaker; 60A	EA	0.70
5970-100CB	Meter Center Circuit Breaker; 100A; 2 pole; 10,000 AIR rating	EA	2.70
5978-100CB-2	Circuit Breaker; 100A; 2 pole; 240V; Bolt-on mounting	EA	N/A
5970-200CB	Meter Center Circuit Breaker; 200A, 2 pole; 10,000 AIR rating	EA	2.70

#### Disconnect Hub - Weatherproof (EC-PDE-04)

allG offers Weatherproof Disconnect Hubs that are designated Rainproof (NEMA 3R rainproof construction), and utilizes bolt-on hubs listed below. The off-center conduit thread openings and elongated mounting holes provide guick and easy adjustment to eliminate costly conduit offsets and bends.

	Wt (lb)
-1/4"; weatherproof EA	0.20
"; Weatherproof EA	0.20

#### Meter Center Hub (EC-MC-05)

allG offers a Meter Center Hub that features a standard small RL opening for 2" conduit.

Item #	Description	Unit	Wt (lb)
5950-HUB-2	Disconnect Hub; 2"; For Milbank meterbase	EA	0.20





Item# 5950-HUB-2

Ground Terminal Strip (EC-PDE-06)					
Item #	Description	Unit	Wt (lb)		
5978-GTS-7	Ground Terminal Strip; 7 hole; #12 thru #4 wire	EA	0.10		
5978-GTS-15	Ground Terminal Strip; 20 hole; #12 thru #4 wire	EA	0.20		





Item# 5978-GTS-7

#### Terminal Lugs - 1-Wire (EC-RGTER-05)

allG offers Terminal Lugs that are ideal for use with copper or aluminum wire.

Item #	Description	Unit	Wt (lb)
1170-2	Terminal Lug; Tin plated; Universal; 1-conductor; Fits grounding conductor range #14 stranded to #2 stranded	EA	0.02
1170-20	Terminal Lug; Tin plated; Universal; 1-conductor; Fits grounding conductor range #6 stranded to 2/0 stranded	EA	0.03
1170-500	Terminal Lug; Tin plated; Universal; 1-conductor; Fits grounding conductor range #4 stranded to 500 MCM stranded	EA	0.28



Item# 1170-6

#### Terminal Lugs - 2-Wire (EC-RGTER-06)

allG offers Terminal Lugs ideal for use with copper or aluminum wire.

	5		
Item #	Description	Unit	Wt (lb)
1171-1/0	Terminal Lug; Tin plated; Universal; 2-conductor; Fits grounding conductor range #14 stranded to 1/0 stranded	EA	0.06
1171-250	Terminal Lug; Tin plated; Universal; 2-conductor; Fits grounding conductor range #6 stranded to 250 MCM stranded	EA	0.19
1171-600	Terminal Lug; Tin plated; Universal; 2-conductor; Fits grounding conductor range #2 stranded to 600 MCM stranded	EA	0.47

#### Meter Centers (EC-MC-01)

allG offers Meter Centers that are NEMA Type 3R construction and meet EUSERC standards. The meter socket jaws are spring reinforced on MP devices, and the stainless steel cover haps and latches meet tough coastal utility sealing requirments. The ringless meters have barrel lock provisions.

Item #	Description	Unit	Wt (lb)
5970-4	Meter Center; 600A; 4 position, NEMA 3R	EA	150.00
5970-5	Meter Center; 800A, 5 position; NEMA 3R	EA	173.00
5970-6	Meter Center; 800A, 6 position; NEMA 3R	EA	173.00
5970-3R	Ringless Meter Center; 400A; 3 position; NEMA 3R	EA	99.00
5970-4R	Ringless Meter Center; 600A; 4 position; 200 amps per position; NEMA 3R	EA	115.00
5970-4RLB	Ringless Meter Center; 600A; 4 position; 225 amps per position; lever bypass; NEMA 3R	EA	267.00
5970-5R	Ringless Meter Center; 800A; 5 position; NEMA 3R	EA	173.00
5970-6R	Ringless Meter Center; 800A; 6 position; NEMA 3R	EA	173.00
5970-6R-HB	Ringless Meter Center: 800A. 6 position with horned bypass: NEMA 3Rtg	EA	155.00



Item #1171-1/0

Item# 5970-5



#### Meter Center Accessories (EC-MC-02)

allG offers Meter Center Accessories: Aluminum Sealing Rings & Meter Socket Lexan Covers. The rings are compatible with CSED, Meter-Pak, EZM, and Square D individual meters. The covers are designed to cover socket openings and are made from plastic/polycarbon.

Item #	Description	Unit	Wt (lb)
5970-SR	Meter Center; Aluminum sealing ring; Screw Type	EA	0.10
5970-C	Meter Socket Lexan Cover	EA	0.20

#### Meter Can - Overhead Ringless (EC-MC-04)

allG offers Ringless Meter Cans that are light gray and feature electrostatically applied powder paint that offers a durable, non-fading finish.

Item #	Description	Unit	Wt (lb)
5950-CAN-125	Ringless Meter Can; 125A overhead	EA	6.50
5950-CAN-200	Ringless Meter Can; 200A overhead/under ground combination	EA	9.70
5950-CAN-200-LBP	Ringless Meter Can; 200A overhead/under ground combination; With lever by-pass	EA	22.00





Item #5950-CAN-125

Back view of item #5950-CAN-125

Electrical Components

209

ket Lexan Covers. The neters. The covers are

Item #5970-C

Item #5970-SR



# Electrical Components

#### Gutter - NEMA 3R (EC-GUTT-01)

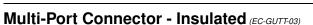
allG offers NEMA 3R Gutters in various lengths that are designed for outdoor or indoor installations. They protect wiring against outside rain, sleet, snow, or indoors against dripping water. The drip shield top and smooth seamless sides, front, and back prevent the elements from entering the enclosure. allG also offers the Gutter Support Bracket.

Item #	Description	Unit	Wt (lb)
5956-12X12X48	Gutter; NEMA 3R; Utility specification; 12" x 12" x 48"	EA	45.00
5956-12x12x72	Gutter; NEMA 3R; Utility specification; 12" x 12" x 72"	EA	71.00
5956-12x12x96	Gutter; NEMA 3R; Utility specification; 12" x 12" x 96"	EA	85.00
5956-12x12x120	Gutter; NEMA 3R; Utility specification; 12" x 12" x 120"	EA	110.00
5956-SUPPORT	Gutter Support Bracket; galvanized steel; 3/16" x 2"	EA	2.51

#### Distribution Block - Three Pole (EC-GUTT-02)

allG offers a Distribution Block - Three Pole that include the following features: 600 V, 860 Ampere, 3 Pole, 2 Primary Openings Per Pole, 4 Awg To 500 Kcmil Primary Opening Wire Size, 4 Secondary Openings Per Pole, 6 To 4/0 Awg Secondary Opening Wire Size, Conductor Material Copper/Aluminum, and Bdbcover1 Cover.

Item #	Description	Unit	Wt (lb)
5935	Distribution Block; 3 pole; run fits 2 conductors from 4/0 - 500MCM; tap fits 4 conductors from #6 - 4/0	EA	3.50



allG offers Multi-Port Connectors that are insulated and have single-sided entry. They fit wire sizes from #4 to 600 MCM.



Item #5956-12x12x72

ltem# 5935





ICATION P: 800.950.7960 | sales@allGfab.com

#### Tape - Electrical (EC-TAPE-01)

allG offers Tape in a variety of colors and uses. The electrical tapes for splicing and insulating wires up to 600V. These tapes are UL Listed and made of rubber adhesive with soft poly vinyl chloride film backing. For your convenience, allG offers Buckets of Electrical Tape! Quantities and sizes listed below. allG also offers Duct Tape, Tower Tape, Foam Tape, etc. See chart below for your tape solutions!

Item #	Description		Wt (lb)
5750-BLACK	Electrical Tape; 3/4" x 60' roll; Black; Import	EA	0.18
5750-BLK100	Electrical Tape; (100) rolls; 3/4" x 60'; black; sold by the bucket	BOYET	21.00
5750-3M-BLACK	Black Electrical Tape; 3M 1700 UV Resistant; 3/4" x 60' roll	EA	0.20
5750-3M-BLACK100	Black Electrical Tape; 3M 1700 UV Resistant; 3/4" x 60' roll; Sold by the bucket; 100 rolls per bucket	BUNET	23.00
5750-BLACK-2	Electrical Tape; 2" x 20' roll; Black	EA	0.20
5750-BLACK-75	Electrical Tape; (75) rolls; 2" x 20'; black; sold by the bucket	BOET	18.00
5750-BLUE	Electrical Tape; 3/4" x 60' roll; Blue; Import	EA	0.18
5750-BLU100	Electrical Tape; (100) rolls; 3/4" x 60'; Blue; Sold by the bucket	BLOYET	21.00
5750-3M-BLUE	Blue Electrical Tape; 3M 1700 UV Resistant; 3/4" x 60' roll	EA	0.20
5750-3M-BLUE100	Blue Electrical Tape; 3M 1700 UV Resistant; 3/4" x 60' roll; Sold by the bucket; 100 rolls per bucket	BOÆ	23.00
5750-BROWN	Electrical Tape; 3/4" x 60' roll; Brown; Import	EA	0.18
5750-BRO100	Electrical Tape; (100) rolls; 3/4" x 60'; brown; sold by the bucket	BLOYET	21.00
5750-3M-BROWN	Brown Electrical Tape; 3M 1700 UV Resistant; 3/4" x 60' roll	EA	0.20
5750-3M-BROWN100	Brown Electrical Tape; 3M 1700 UV Resistant; 3/4" x 60' roll; Sold by the bucket; 100 rolls per bucket	BOÆ	23.00
5750-GRAY	Electrical Tape; 3/4" x 60' roll; Gray; Import	EA	0.18
5750-GRAY100	Electrical Tape; (100) rolls; 3/4" x 60'; gray; sold by the bucket	BLOYET	21.00
5750-3M-GRAY	Gray Electrical Tape; 3M 1700 UV Resistant; 3/4" x 60' roll	EA	0.20
5750-3M-GRAY100	Gray Electrical Tape; 3M 1700 UV Resistant; 3/4" x 60' roll; Sold by the bucket; 100 rolls per bucket	B.04ET	23.00
5750-GREEN	Electrical Tape; 3/4" x 60' roll; Green; Import	EA	0.18
5750-GRE100	Electrical Tape; (100) rolls; 3/4" x 60'; green; sold by the bucket	BLOYET	21.00
5750-3M-GREEN	Green Electrical Tape; 3M 1700 UV Resistant; 3/4" x 60' roll	EA	0.20
5750-3M-GREEN100	Green Electrical Tape; 3M 1700 UV Resistant; 3/4" x 60' roll; Sold by the bucket; 100 rolls per bucket	BOÆ	23.00
5750-ORANGE	Electrical Tape; 3/4" x 60' roll; Orange; Import	EA	0.18
5750-OR100	Electrical Tape; (100) rolls; 3/4" x 60'; orange; sold by the bucket	BLOYET	21.00
5750-3M-ORANGE	Orange Electrical Tape; 3M 1700 UV Resistant; 3/4" x 60' roll	EA	0.20
5750-3M-ORANGE100	Orange Electrical Tape; 3M 1700 UV Resistant; 3/4" x 60' roll; Sold by the bucket; 100 rolls per bucket	B.0Æ	23.00
5750-RED	Electrical Tape; 3/4" x 60' roll; Import; Red;	EA	0.18
5750-RED100	Electrical Tape; (100) rolls; 3/4" x 60'; red; sold by the bucket	BLOYET	21.00
5750-3M-RED	3M Electrical Tape; Red; 1700 UV resistant; 3/4" x 60' roll	EA	0.20
5750-3M-RED100	Red Electrical Tape; 3M 1700 UV Resistant; 3/4" x 60' roll; Sold by the bucket; 100 rolls per bucket	B.04ET	23.00
5750-VIOLET	Electrical Tape; 3/4" x 60' roll; Violet; Import	EA	0.18
5750-VIO100	Electrical Tape; (100) rolls; 3/4" x 60'; violet; sold by the bucket	BOET	21.00
5750-3M-VIOLET	3M 1700 UV Resistant Electrical Tape; 3/4" x 60' roll; Violet	EA	0.20
5750-3M-VIOLET100	Violet Electrical Tape; 3M 1700 UV Resistant; 3/4" x 60' roll; Sold by the bucket; 100 rolls per bucket	B.0Æ	23.00
5750-WHITE	Electrical Tape; 3/4" x 60' roll; White; Import	EA	0.18
5750-WH100	Electrical Tape; (100) rolls; 3/4" x 60'; white; sold by the bucket	BOYET	21.00
5750-3M-WHITE	White Electrical Tape; 3M 1700 UV Resistant; 3/4" x 60' roll	EA	0.20
5750-3M-WHITE100	White Electrical Tape; 3M 1700 UV Resistant; 3/4" x 60' roll; Sold by the bucket; 100 rolls per bucket	B.04ET	23.00
5750-WHITE-2	Electrical Tape; 2" x 20' roll; White	EA	0.20
5750-YELLOW	Electrical Tape; 3/4" x 60' roll; Yellow; Import	EA	0.18
5750-YEL100	Electrical Tape; (100) rolls; 3/4" x 60'; yellow; sold by the bucket	BLOYET	21.00
5750-3M-YELLOW	Yellow Electrical Tape; 3M 1700 UV Resistant; 3/4" x 66' roll	EA	0.20
5750-3M-YELLOW100			23.00
5750-MC140	Electrical Tape; 3/4" x 60'; (140) mixed color rolls; Includes (25) black, (20) blue, (20) green, (20) red, (10) orange, (10) white, (10) brown, (10) gray, (10) yellow, (5) violet; Sold by the bucket	BLOXET	28.35
5750-TT	Tower Tape; 2" x 100' roll	EA	0.60
5753	Duct Tape; 1.88" x 55 yard roll; Gray	EA	1.30
	Thread Seal Tape; 1/2" x 520"	EA	0.20
5750-TEFLON	Thead Sear Tape, 1/2 x 320	LA	0.20



Items #5750-3 & #5750-4



Item #5750-MC140



# **Electrical Components**

	Pressure-sensitive; For use on coated and bare metals		
5751-1814	Waterproof & Airtight Foam Tape; 1/8' x 1/4' x 17' roll; Closed cell; Self-sticking adhesive back; Gray	EA	0.84
5751-316112	Camper-Seal Foam Tape; 3/16" x 1-1/4" x 30' roll; Closed-cell foam; Self-adhesive; Cushions vibrations; Blocks out air & moisture; Gray	EA	0.50
5751-38316	Weatherseal Foam Tape; 3/8" x 3/16" x 17' roll; Vinyl; Self-sticking; Water resistant; Suitable for indoor & outdoor use	EA	0.35

#### Tape - Safety (EC-TAPE-02)

allG offers Safety Tapes, detectable and non-detectable, available in 3" & 6" widths.

Item #	Description	Unit	Wt (lb)
5750-11	Caution Tape; "Caution"; Non-detectable; 3" x 1000'; Yellow with black lettering	EA	5.50
5750-BT	Caution Tape; "Caution Electric Line Buried Below"; Non-detectable; 6" x 1000'; Red	EA	9.90
5750-BDT-3	Caution Tape; "Caution Electric Line Buried Below"; Detectable; 3" x 1000'; Red	EA	7.50
5750-BDT-6	Caution Tape; "Caution Electric Line Buried Below"; Detectable; 6" x 1000'; Red	EA	15.00
5750-BDT-TELE	Caution Tape; "Caution Telephone Cable Buried Below"; Detectable; 6" x 1000'; Orange	EA	14.60
5750-BARRICADE	Barricade Tape; Red with black lettering; Reads: "DANGER"; 2 mil thick; 3" x 1000' roll	EA	1.88
5750-SFTYYEL	Safety Tape; Industrial vinyl floor tape; 3" x 36 yards; 6 mil vinyl; Unlaminated; General purpose; Yellow	EA	1.20
5750-STA-1-4	Safety Tape Applicator; For 1" to 4" wide tape	EA	19.00



Item #5750-11



Item #5750-BDT-6

#### Tape - Fish Tape (EC-TAPE-01a)

allG offers Fish Tape that is ideal for use as an insulating material between equipment and cables

Item #	Description	Unit	Wt (lb)
5750-FISH	Fish Paper; 3" x 50' x 0.01 thick; Used as an insulating material between electrical equipment & cables; Gray	EA	1.00
5750-FISH-ADH	Fish Paper; 3" x 50' x 0.01 thick; Used as an insulating material between electrical equipment & cables; Adhesive backed; Gray	EA	1.00
5750-FISH-ADH-412	Fish Paper; 4.5" x 50' x 0.01 thick; Used as an insulating material between electrical equipment & cables; Adhesive backed; Gray	EA	N/A



Item# 5750-FISH

#### Weatherproof Kit (EC-TAPE-03)

allG offers Weatherproof Kits that include (6) rolls of butyl rubber tape, (2) rolls of 3/4", and (1) roll of 2" electrical tape. The Universal Cold Shrink Weatherproofing Kit fits 1/2" to 7/8" coax splice and is designed for easy installtion. Whatever your weatherproofing needs, allG has you covered.

Item #	Description	Unit	Wt (lb)
5750-CWP	Connector Weather Proofing Kit; Includes (6) rolls of butyl tape, (2) rolls of 3/4", & (1) roll of 2" black electrical tape	EA	2.55
5750-CS-1278	Universal Cold Shrink Weather Proofing Kit; Fits 1/2" to 7/8" coax splice	EA	0.80
5750-CWP-3M	***CLOSEOUT SALE*** 3M Connector Weather Proofing Kit; Includes (6) rolls of butyl tape, (2) rolls of 3/4" black electrical tape, & (1) roll of 2" black electrical tape	EA	3.25



Item #5750-CWP



Item #5750-CS-1278

# Weatherproofing Coax Tape (EC-TAPE-07)

allG offers Coax Tape that is UV and weather resistant, adheres to itself, provides water-tight seal, eliminating the need for traditional mastic and butyl. The self-amalgamating tapes are designed to provide long-term environmental seals for feeder, jumper, and antenna connections.

Item #	Description	Unit	Wt (lb)
5750-SF-34	Self-Fusing Tape; 3/4" x 30'; 30 mil thickness; Provides water-tight seal; Adheres to itself; Black	EA	0.45
5750-SF-2	Self-Fusing Tape; 2" x 30' long; 30 mil thickness; Provides water-tight seal; Adheres to itself; Black	EA	1.20
5750-RWT-112	Self-Amalgamating Tape; 1-1/2" width x 15' length; 30 mil thickness; Provides water-tight seal; Adheres to itself; Black	EA	0.40
5752-20-40	3M 85-14 Splicing Kit; 2/0 to 4/0	EA	N/A

#### Tape - Splicing (EC-TAPE-04)

allG offers Splicing Tape for insulation and moisture blockage. Sold individually in 2" or 3/4" widths.

Item #	Description	Unit	Wt (lb)
5750-2-ST	Splicing Tape; 2" x 22' roll	EA	0.20
5750-34-ST	Splicing Tape; 3/4" x 22' roll	EA	0.10

#### Tape - Butyl (EC-TAPE-05)

Tape - Pipe Wrap (EC-TAPE-06)

Description

Pipe Wrap; 2" x 100' roll

Item #

5750-2-PW

5750-CS-1278

allG offers Butyl tape, combining the adhesive power of tape with the sealing power of caulk for a variety of jobsite uses. Sold per roll or by the bucket for your convenience!

Item #	Description	Unit	Wt (lb)
5750-BUTYL	Butyl Tape; 2-1/2" x 2' roll	EA	0.25
5750-BUTYL-50	Butyl Tape; (50) rolls; 2-1/2" x 2'; sold by the bucket	B.0ÆT	15.00

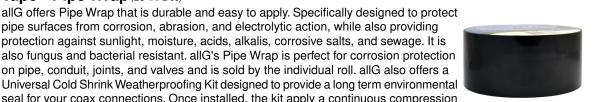
pipe surfaces from corrosion, abrasion, and electrolytic action, while also providing protection against sunlight, moisture, acids, alkalis, corrosive salts, and sewage. It is

on pipe, conduit, joints, and valves and is sold by the individual roll. allG also offers a

seal for your coax connections. Once installed, the kit apply a continuous compression seal around the coax diameter which prevents water from migrating into your connections.

Universal Cold Shrink Weather Proofing Kit; Fits 1/2" to 7/8" coax splice

Manufactured from UV and weather resistant EPDM rubber, this kit is designed to operate in severe climate applications; perfect for all of your coax connections.



Item #5750-2-PW



Item #5750-CS-1278





**Electrical Components** 

Item #5750-RWT-112



5750-2-ST

5750-BUTYL

Unit Wt (lb)

1.10

0.80

ΕA

EA

P:800.950.7960 | sales@allGfab.com



#### Mule Tape (EC-TAPE-08)

allG offers Mule Tape with an 1800 lbs. pull rating, making it perfect for a variety of jobsite solutions. When you need strong binding power, what better to use than a mule?

Item #	Description	Unit	Wt (lb)
5776	Wire Pulling Tape; Numbered; Mule tape; 1800 lb pull rating; 500' spool	EA	3.45
5776-3000	Wire Pulling Tape; Mule tape; Numbered; 1800 lb pull rating; 3000' spool	EA	36.50

#### Cable Ties - Nylon (EC-NTIE-01)

allG offers Cable Ties that are manufactured from natural Nylon 66. They are strong and flexible, and designed for quick and easy use. They can be wrapped around a bundle quickly and the tail easily inserted into the self-locking head. The smaller standard size ties even have bent tails to facilitate rapid tail-to-head insertion by user. Don't forget the Tool!

Item #	Description	Unit	Wt (lb)
2497-18-4WP	Cable Tie; 4" long; 18 lb strength; Fits max 13/16" OD; Weatherproof & UV resistant nylon; 100/bag	BAG	0.01
2497-18-4WP-1000	Cable Tie; 4" long; 18 lb strength; Fits max 13/16" OD; Weatherproof & UV resistant nylon; 1000/bag	BAG	0.45
2497-30-6WP	Cable Tie; 6" long; 30 lb strength; Fits max 1-3/8" OD; Weatherproof & UV resistant nylon; 100/bag	BAG	0.01
2497-3M-50-11	***CLOSEOUT SALE*** 3M Cable Tie; 11" long; 50 lb strength; Fits max 3" OD; Nylon; For indoor use; 500/bag	BAG	0.01
2497-75-8WP	Cable Tie; 8" long; 75 lb strength; Fits max 2" OD; Weatherproof & UV resistant nylon; 100/bag	BAG	0.01
2497-75-11WP	Cable Tie; 11" long; 75 lb strength; Fits max 3" OD; Weatherproof & UV resistant nylon; 100/bag	BAG	0.01
2497-75-14WP	Cable Tie; 14" long; 75 lb strength; Fits max 4" OD; Weatherproof & UV resistant nylon; 100/bag	BAG	0.01
2497-100-11SS	Cable Tie; 11" long; 100 lb strength; Stainless steel; Best for use in harsh, saltwater, or sanitary environments; Resists chemical & radiation exposure; 10/bag (cannot break bag)	BAG	0.13
2497-120-8WP	Cable Tie; 8" long; 120 lb strength; Fits max 2" OD; Weatherproof & UV resistant nylon; 100/bag	BAG	0.01
2497-120-12WP	Cable Tie; 12" long; 120 lb strength; Fits max 3" OD; Weatherproof & UV resistant nylon; 100/bag (cannot break bag)	BAG	0.01
2497-120-15WP	Cable Tie; 15" long; 120 lb strength; Fits max 4" OD; Weatherproof & UV resistant nylon; 50/bag (cannot break bag)	BAG	0.01
2497-175-21WP	Cable Tie; 21" long; 175 lb strength; Fits max 5.5" OD; Weatherproof & UV resistant nylon; 50/bag	BAG	0.01
2497-CTT	Zip/Cable Tie Tool; Tightens & cuts cable ties up to 175lbs tensile strength	EA	0.11

Item #2497-75-8WP

Item #2497-CTT

#### Mounting Cable Ties - Nylon (EC-NTIE-02)

allG offers Mounting Cable Ties that are manufactured from natural Nylon 66, and are designed for quick and easy use. The are strong and flexible, and can be wrapped around a bundle quickly and the tail easily inserted into a self-locking head. The smaller standard size ties even have bent tails to facilitate rapid tail-to-head insertion by user.

Item #2497-120-14WP

#### Cable Hanger Clips (EC-NTIE-03)

allG offers Cable Hanger Clips that have contact edges with a full radius of product protection. The cable clips are injection molded, and sizes are clearly marked on each clip. Requires screws for mounting (sold seperately).

Item #	Description	Unit	Wt (lb)
2494-42WP	Cable Hanger Clip; Nylon; Fits 0.42" OD; Weatherproof; UV resistant; Requires #10 screw for mounting; Black; 100/pack	EA	0.01
2494-42	Cable Hanger Clip; Nylon; Fits 0.42" OD; Requires #10 screw for mounting; White	EA	0.30



Item# 2494-42WP



Item #5776-3000



# **Electrical Components**

#### Tags (EC-MISC-03)

allG offers Tags that feature round holes for mounting, screwing, or wiring into position.

		-	•
Item #	Description	Unit	Wt (lb)
5759-2	Tags; Brass; 1-1/2"; Round; Marked "Do Not Disconnect"	EA	0.02
5759-BLANK	Tags; 1-1/2"; Round; Brass; Blank	EA	0.02
5759-FIBER	Fiber Tags; 1-3/4 x 1"; Oblong; Blank; 100/bag	EA	0.02
9309	Bond Tag for Gas/Water/Electric; Yellow Tag with Black Ink	EA	0.01



Item #5759-2



Item #5759-FIBER

Heat Shrink Tubing Rolls & Sticks (EC-MISC-07)

allG offers Heat Shrink Tubing in various sizes to be used in wire harnesses and other electrical applications to bundle, insulate, and protect wires and electrical components. After placing heat shrinkable tubing over an object to be covered, heat is applied to cause the tubing to shrink in size and conform tightly to the object, providing a barrier of protection.

Item #	Description	Unit	Wt (lb)
5110-14C	Heat Shrink; 1/4"; Thin wall; #12 - #8 wire; 2:1 shrink ratio; Clear; 50 ft/roll	ROLL	2.25
5110-14C-4	Heat Shrink Stick; 1/4" x 48"; Thin wall; #12 - #8 wire; 2:1 shrink ratio; Clear	EA	0.03
5110-38B	Heat Shrink; 3/8"; Thin wall; #6 - #8 wire; 2:1 shrink ratio; Black; 25 ft/roll	ROLL	1.00
5110-38B-4	Heat Shrink Stick; 3/8" x 48"; Thin wall; #6 - #8 wire; 2:1 shrink ratio; Black	EA	0.09
5110-38C	Heat Shrink; 3/8"; Thin wall; #6 - #8 wire; 2:1 shrink ratio; Clear; 50 ft/roll	ROLL	1.50
5110-38C-4	Heat Shrink Stick; 3/8" x 48"; Thin wall; #6 - #8 wire; 2:1 shrink ratio; Clear	EA	0.04
5110-38G	Heat Shrink; 3/8"; Thin wall; #6 - #8 wire; 2:1 shrink ratio; Green; 250 ft/roll	ROLL	8.50
5110-38G-4	Heat Shrink Stick; 3/8" x 48"; Thin wall; #6 - #8 wire; 2:1 shrink ratio; Green	EA	0.12
5110-12B	Heat Shrink; 1/2"; Thin wall; #2 - #6 wire; 2:1 shrink ratio; Black; 25 ft/roll	ROLL	1.40
5110-12B-4	Heat Shrink Stick; 1/2" x 48"; Thin wall; #2 - #6 wire; 2:1 shrink ratio; Black	EA	0.07
5110-12C	Heat Shrink; 1/2"; Thin wall; #2 - #6 wire; 2:1 shrink ratio; Clear; 25 ft/roll	ROLL	1.40
5110-12C-4	Heat Shrink Stick; 1/2" x 48"; Thin wall; #2 - #6 wire; 2:1 shrink ratio; Clear	EA	0.05
5110-12G	Heat Shrink; 1/2"; Thin wall; #2 - #6 wire; 2:1 shrink ratio; Green; 25 ft/roll	ROLL	1.40
5110-34B	Heat Shrink; 3/4"; Thin wall; 1/0 - 3/0 wire; 2:1 shrink ratio; Black; 50 ft/roll	ROLL	1.70
5110-34B-4	Heat Shrink Stick; 3/4" x 48"; Thin wall; 1/0 - 3/0 wire; 2:1 shrink ratio; Black	EA	0.11
5110-34C	Heat Shrink; 3/4"; Thin wall; 1/0 - 3/0 wire; 2:1 shrink ratio; Clear; 50 ft/roll	ROLL	1.70
5110-34C-4	Heat Shrink Stick; 3/4" x 48"; Thin wall; 1/0 - 3/0 wire; 2:1 shrink ratio; Clear	EA	0.10
5110-34G	Heat Shrink; 3/4"; Thin wall; 1/0 - 3/0 wire; 2:1 shrink ratio; Green; 25 ft/roll	ROLL	1.70
5110-1B	Heat Shrink; 1"; Thin wall; 2/0 - 250 MCM wire; 2:1 shrink ratio; Black; 25 ft/roll	ROLL	1.20
5110-1B-4	Heat Shrink Stick; 1" x 48" stick; Thin wall; 2/0 - 250 MCM wire; 2:1 shrink ratio; Black	EA	0.18
5110-1C	Heat Shrink; 1"; Thin wall; 2/0 - 250 MCM wire; 2:1 shrink ratio; Clear; 25 ft/roll	ROLL	1.20
5110-1G	Heat Shrink; 1"; Thin wall; 2/0 - 250 MCM wire; 2:1 shrink ratio; Green; 25 ft/roll	ROLL	1.20
5110-112B	Heat Shrink; 1-1/2"; Thin wall; 350 MCM - 750 MCM wire; 2:1 shrink ratio; Black; 25 ft/roll	ROLL	2.51
5110-112C	Heat Shrink; 1-1/2"; Thin wall; 350 MCM - 750 MCM wire; 2:1 shrink ratio; Clear; 25 ft/roll	ROLL	2.51
5110-112G	Heat Shrink; 1-1/2"; Thin wall; 350 MCM - 750 MCM wire; 2:1 shrink ratio; Green; 25 ft/roll	ROLL	2.51

Item #5110-38C



Tubing in Use

### Flags - Marking (EC-MISC-12b)

allG offers Marking Flags featuring fluorescent orange PVC for high visibility. Each flag measures 2-1/2" x 3-1/2" and is securely fastened to a 21" long metal stake.

Item #	Description	Unit	Wt (lb)
MARK-FLAG-ORANGE	Marking Flags; Flag measures 2-1/2" x 3-1/2"; Stake measures 21"; Fluorescent	EA	0.03
	orange; 100/bundle		





**Electrical Components** 

Paint - Marking (EC-MISC-12)

allG offers Aervoe Survey Marking Paint which is a superior upside down marking paint that is designed for survey marking. It provides the best quality paint in terms of color visibility and retention, durability, and a lasting mark of up to 6 months. The colors are formulated to meet standards set by OSHA and APWA/One Call Systems.

Item #	Description	Unit	Wt (lb)	
9041-M-ORNG	Marking Paint; 20 oz can; Inverted; Fluorescent orange	EA	1.50	
9041-M-PINK	Krylon Marking Paint; 20 oz can; Inverted; Hot pink	EA	1.20	
9041-M-WHITE	Marking Paint; 15 oz; Inverted; White	EA	1.50	

#### Scotchkote (EC-PROT-01)

allG offers 3M (14853) Electrical Coating that seals wiring insulation to protect from corrosion. A brush-applied coating resists moisture; oil; and acids, and helps prevent cable and connector corrosion due to battery outgassing.

Item #	Description	Unit	Wt (lb)
5746	Scotchkote Protectant; 15 oz can	EA	1.00

#### Antioxident Compounds (EC-PROT-02)

allG offers Antioxident Compounds consisting of a non-petroleum base and can be used in various combinations of aluminum and copper connections. UL Listed.

Item #	Description	Unit	Wt (lb)
5705	Antioxidant Compound; For copper-to-copper connections; 8 oz squeeze bottle	EA	0.60
5705-1	Antioxidant Compound; For aluminum-to-copper & aluminum-to-aluminum connections; Squeeze bottle; 8 oz	EA	0.60
5706-1	One Gallon Can "Kopr Shield" Anti-Oxidant Compound for Copper to Copper Connections	EA	9.10

#### Cold Galvanizing Spray (EC-PROT-03)

allG offers Cold Galvanizing Spray which is an effective way to repair hot-dip galvanizing that has been damaged by abrasion, scratching, cutting, or welding. It stops rust and corrosion on any iron or steel surface, and will continue to protect against corrosion even if scratched.

Item #	Description	Unit	Wt (lb)
9041-GALV-C	Cold Galvanizing Spray Paint; 12 oz can	EA	1.08
9041-GALV-C-GAL	Cold Galvanzizing Paint; Gallon; 93% zinc rich; Low VOC	EA	20.00
9041-GALV-B	Brite Galvanizing Spray Paint; 12 oz can	EA	1.08

Item #9041-M-ORNG

Item# 5746



Item #5705



Item Item #9041-GALV-C

#9041-GALV-B



217

### Bolts - Stainless Steel Hex Cap (HW-BOLT-01)

allG offers stainless steel Hex Cap Bolts that are designed for application in fastening jobs.

Item #	Description		Wt (lb
4400-2	Bolt; #10 - 24 HWH; 5/8"; Stainless steel; Fully-threaded	EA	0.0
4407	Hex Cap Bolt; Stainless steel; 1/4" x 3/8"	EA	0.0
4400	Hex Cap Bolt; Stainless steel; 1/4" x 1/2"; 25/bag	EA	0.0
4401	Bolt; Hex cap; Stainless steel; 1/4" x 3/4"; 25/bag	EA	0.0
4402	Hex Cap Bolt; Stainless steel; 1/4" x 3/4"; 25/bag	EA	0.0
4403	Hex Cap Bolt; Stainless steel; 1/4" x 1"; 25/bag	EA	0.0
4403-1	Hex Cap Bolt; Stainless steel; 1/4" x 1-1/4"; 25/bag	EA	0.0
4403-1-28	Hex Cap Bolt; Stainless steel; 1/4"-28 x 1-1/4"; 25/bag	EA	N/.
4404	Hex Cap Bolt; Stainless steel; 1/4" x 1-1/2"; 25/bag	EA	0.0
4404SB	Hex Cap Bolt; Silicon bronze; Fully threaded; 1/4" x 1-1/2"	EA	0.0
4405	Bolt; Hex cap; Stainless steel; 1/4" x 2"; 25/bag	EA	0.0
4406	Hex Cap Bolt; Stainless steel; 1/4" x 2-1/2"; 25/bag	EA	0.0
4406-3-BULK	Hex Cap Bolt; Stainless steel; 1/4" x 3"	EA	0.0
4406-4-BULK	Hex Cap Bolt; Stainless steel; FULLY THREADED; 1/4"-20 x 4"	EA	0.0
4410	Hex Cap Bolt; Stainless steel; 5/16" x 1/2"; 25/bag	EA	0.0
4410-316	Hex Cap Bolt; Grade 316 stainless steel; 5/16" x 1/2"	EA	0.0
4412	Bolt; Hex cap; Grade 304 stainless steel; 5/16" x 3/4"; 25/bag	EA	0.0
4412-1	Hex Cap Bolt; Grade 304 stainless steel; 5/16" x 7/8"	EA	0.0
4412-1-316	Hex Cap Bolt; Grade 316 stainless steel; 5/16" x 7/8"	EA	N/
4413	Hex Cap Bolt; Stainless steel; 5/16" x 1"; 25/bag	EA	0.0
1417	Bolt; Hex cap; Stainless steel; 5/16" x 1-1/4"; 25/bag	EA	0.0
4414-BULK	Hex Cap Bolt; Stainless steel; 5/16" x 1-1/2"	EA	0.0
4415-BULK	Hex Cap Bolt; Stainless steel; 5/16" x 2"	EA	0.0
4416-BULK	Hex Cap Bolt; Stainless steel; 5/16" x 2-1/2"	EA	0.0
4418-BULK	Hex Cap Bolt; Stainless steel; 5/16" x 4"	EA	0.0
4420	Hex Cap Bolt; Stainless steel; 3/8" x 1/2"; 25/bag	EA	0.0
4421	Hex Cap Bolt; Stainless steel; 3/8" x 5/8"	EA	0.0
4422	Hex Cap Bolt; Stainless steel; 3/8" x 3/4"	EA	0.0
4423	Hex Cap Bolt; Stainless steel; 3/8" x 1"; 25/bag	EA	0.0
4427	Hex Cap Bolt; Stainless steel; 3/8" x 1-1/4"; 25/bag	EA	0.0
4427SB	Hex Cap Bolt; Silicon bronze; 3/8" x 1-1/4"	EA	N/
4424	Hex Cap Bolt; Stainless steel; 3/8" x 1-1/2"; 25/bag	EA	0.0
4424-316	Hex Cap Bolt; Grade 316 stainless steel; 3/8" x 1-1/2"	EA	0.0
4424-5	Bolt; Hex cap; Stainless steel; 3/8" x 1-3/4"; 25/bag	EA	0.0
4425	Hex Cap Bolt; 3/8" x 2"; Stainless steel; 25/bag	EA	0.0
4425SB	Hex Cap Bolt: Silicon bronze; 3/8" x 2"	EA	N/
4426	Bolt; Hex cap; Stainless steel; 3/8" x 2-1/2"; 25/bag	EA	0.0
4426-316	Hex Cap Bolt; Grade 316 stainless steel; 3/8" x 2-1/2"	EA	N/
4451	Hex Cap Bolt; Stainless steel; 1/2" x 3/4"	EA	0.0
4453	Hex Cap Bolt; Stainless steel; 1/2" x 1"	EA	0.0
4454	Hex Cap Bolt; Stainless steel; 1/2" x 1-1/2"; 25/bag	EA	0.1
4455	Hex Cap Bolt; Stainless steel; 1/2" x 2"	EA	0.1
4456	Hex Cap Bolt; Stainless steel; 1/2" x 2-1/2"	EA	0.1
4454-3	Hex Cap Bolt, Stainless steel, 1/2 x 2-1/2 Hex Cap Bolt; Stainless steel; Partially threaded; 1/2" x 3"	EA	N/
4459-412	Hex Cap Bolt, Stainless steel, 1/2" x 4-1/2"	EA	0.2
4459-412	Bolt; Hex cap; Stainless steel; 5/8" x 1"	EA	0.2
4466 4467-1	Hex Cap Bolt; 18/8 stainless steel; Fully threaded; 5/8" x 2-1/4"	EA	0.1
1-107-1	Hex Cap Bolt, 10/0 stamless steel, Pully tilleaded, 5/6 x 2-1/4 Hex Cap Bolt; Stainless steel; 3/4" x 1"	LA	0.3 N/



Item #4406



#### Bolts - Galvanized Hex Cap (HW-BOLT-06)

allG offers Galvanized Hex Cap Bolts that are designed for a variety of fastening applications.

Item #	Description	Unit	Wt (lb)
4402G	Hex Cap Bolt; Galvanized steel; 1/4"-20 x 3/4"	EA	N/A
4423G	Hex Cap Bolt; Grade 5 galvanized; Type 1; 3/8" x 1"; 25/bag	EA	0.04
4424G	Hex Cap Bolt; Grade 5 galvanized; Type 1; Fully threaded; 3/8" x 1-1/2"; 25/bag	EA	0.06
4425G	Hex Cap Bolt; Grade 5 galvanized; Type 1; 3/8" x 2"; 25/bag	EA	N/A
4425G-2	Hex Cap Bolt; Shoulder; Grade A307 galvanized; 1" thread size; 3/8" x 2"	EA	0.08
4425G-3	Hex Cap Bolt; Shoulder; Grade A307 galvanized; 1-1/2" thread size; 3/8" x 3"	EA	0.10
4425G-312	Hex Cap Bolt; Grade 5 galvanized; Fully threaded; 3/8" x 3-1/2"; 10/bag	EA	1.07
4425G-4	Hex Cap Bolt; Grade 5 galvanized; Fully threaded; 3/8" x 4"; 10/bag	EA	1.19
4453G-A325	Hex Cap Bolt; Grade A325 galvanized; Fully threaded; 1/2"-13 x 1"	EA	0.08
4454G	Hex Cap Bolt; Grade A325-T galvanized; Type 1; 1/2" x 1-1/2"; 25/bag	EA	0.15
4455G	Hex Cap Bolt; Grade A325 galvanized; Type 1; Fully threaded; 1/2" x 2"	EA	0.18
4456G	Hex Cap Bolt; Grade 5 galvanized; Type 1; Fully threaded; 1/2" x 2-1/2"	EA	N/A
4457G	Hex Cap Bolt; Grade 5 galvanized; Type 1; Fully threaded; 1/2" x 3"	EA	0.19
4458G	Hex Cap Bolt; Grade 5 galvanized; Type 1; Fully threaded; 1/2" x 3-1/2"	EA	0.43
4459G	Hex Cap Bolt; Grade 5 galvanized; Fully threaded; 1/2" x 4"	EA	0.49
4454G-6	Hex Cap Bolt; Grade 5 galvanized; Type 1; Fully threaded; 1/2" x 6"	EA	0.38
4466G-11-5	Hex Cap Bolt; Grade A325 galvanized; 5/8"-11 x 5"	EA	0.52
4467G-112	Hex Cap Bolt; Shoulder; Grade A325 galvanized; 1-1/4" threads; 5/8" x 1-1/2"	EA	0.22
4467G-2	Hex Cap Bolt; Shoulder; Grade A325 galvanized; 1-1/4" threads; 5/8" x 2"	EA	0.25
4467G-214	Hex Cap Bolt; Grade A325 galvanized; 1-1/4" threads; 5/8" x 2-1/4"	EA	0.26
4467G-212	Hex Cap Bolt; Shoulder; Grade A325 galvanized; 1-1/4" threads; 5/8" x 2-1/2"	EA	0.34
4467G-234	Hex Cap Bolt; Shoulder; Grade A325 galvanized; 1-1/4" threads; 5/8" x 2-3/4"	EA	0.38
4467G-4	Hex Cap Bolt; Shoulder; Grade A325 galvanized; 1-1/4" threads; 5/8"-11 x 4"	EA	0.42
4467G-6	Hex Cap Bolt; Shoulder; Grade A325 galvanized; 1-1/4" threads; 5/8"-11 x 6"	EA	0.59
4470G	Hex Cap Bolt; Grade A325-T galvanized; Type 1; Fully threaded; 3/4" x 2-1/2"	EA	0.50
4471G	Hex Cap Bolt; Grade A325-T galvanized; Type 1; Fully threaded; 3/4" x 3"	EA	0.55
4472G	Hex Cap Bolt; Grade A325 galvanized; Type 1; 2" shank; 3/4" x 3-1/2"	EA	0.62
4472G-434	Hex Cap Bolt; Grade A325 galvanized; Type 1; 3/4" x 4-3/4"	EA	N/A
4473G-78X3	Hex Cap Bolt; Grade A325 galvanized; Not fully threaded; 7/8" x 3"	EA	N/A
4473G-78x312	Hex Cap Bolt; Grade A325 galvanized; Not fully threaded; 7/8" x 3-1/2"	EA	0.73
4473G-1X234	Hex Cap Bolt; Grade A325 galvanized; Not fully threaded; 1" x 2-3/4"	EA	0.97
4473G-1X314	Hex Cap Bolt; Grade A325 galvanized; Not fully threaded; 1" x 3-1/4"	EA	1.05



Item #4454G

#### J-Bolts (HW-BOLT-07)

allG offers galvanized or stainless steel J-Bolts that resistant to wear and tear for long lasting performance.

Item #	Description	Unit	Wt (lb)
4480G	J-Bolt; Grade A36 galvanized; 3/8" x 8" x 3/8" radius x 1" hook x 6 -1/2" of threads	EA	0.30
4480G-3812	J-Bolt; Galvanized; 3/8" x 12" x 3/8" radius x 1" hook x 6-1/2" of threads	EA	0.34
4482	J-Bolt; Stainless steel; Material: 3/8" x 2-1/4" x 7/8" radius x 1" hook x 1" of threads	EA	0.36



Item #4480G

#### Lag Bots (HW-BOLT-LAG)

allG offers Lag bolts for a variety of securing jobs!

Item #	Description	Unit	Wt (lb)
4424G-14-112	Lag Bolt; Galvanized; 1/4" x 1-1/2"	EA	0.02
4424G-14-3	Lag Bolt; Galvanized; 1/4" x 3"	EA	0.04
4424G-38-112	Lag Bolt; Galvanized; 3/8" x 1-1/2"	EA	0.05
4424G-38-3	Lag Bolt; Galvanized; 3/8" x 3"	EA	0.09



#### U-Bolts - Stainless Steel (HW-UBT-01)

allG offers a variety of stainless steel, rust-resistant U-Bolts. Stainless steel U-Bolts are ideal for outdoor and marine settings to secure piping, conduit, or tubing. Other sizes are available upon request.

Item #	Description	Unit	Wt (lb)
4490	U-Bolt; Stainless steel; 1" of threads; Fits 1" OD pipe; 1/4" x 1-3/4" x 1-1/4"	EA	0.04
4490-134	U-Bolt; stainless steel; 1-3/8" of threads; fits 1-3/4" OD pipe; 1/4" x 3-1/4" x 2"	EA	0.12
4491	U-Bolt; Stainless steel; 1" threads; Fits 1" square tube; 1/4" x 1-3/4" x 1-1/4"	EA	0.05
4497	U-Bolt; Stainless steel; 2-1/8" of threads; Fits 3/4" OD pipe; 5/16" x 2-3/4" x 13/16"	EA	0.14
4498	U-Bolt; stainless steel; 2-1/8" of threads; fits 1" OD pipe; 5/16" x 3" x 1-1/16"	EA	0.15
4496	U-Bolt; Stainless steel; 1-3/8" of threads (max usable thread is 1.031"); Fits 1-7/8" OD pipe; 5/16" x 2-1/2" x 2"	EA	0.14
4492	U-Bolt; Stainless steel; 1-1/2" of threads (Max usable thread is .969"); Fits 2-3/8" OD pipe; 5/16" x 2-11/16" x 2-1/2"	EA	0.16
4493	U-Bolt; Stainless steel; 2-1/4" of threads; Fits 3-1/2" OD pipe; 5/16" x 4" x 3-3/4"	EA	0.23
4494	U-Bolt; Stainless steel; 2-1/2" of threads; Fits 4-1/2" OD pipe; 5/16" x 5" x 4-3/4"	EA	0.29
4495	U-Bolt; Stainless steel; 3-5/8" of threads; Fits 6-5/8" OD pipe; 5/16" x 7" x 6-3/4"	EA	0.40
4477	U-Bolt; Stainless steel; 2-1/2" of threads; Fits 1.9" OD pipe; 3/8" x 4" x 2"	EA	0.30
4499-4	U-Bolt; stainless steel; 2-1/2" of threads; fits 2-3/8" OD pipe; 1/2" x 4-1/4" x 2-7/16"	EA	0.59
4499-2	U-Bolt 1/2"; Stainless steel; Fits 2-7/8" OD pipe; 3" of threads; 1/2" x 4-1/2" x 3"	EA	0.64
4499	U-Bolt; Stainless steel; 3" of threads; fits 3-1/2" OD pipe; 1/2" x 5-13/16" x 3-9/16"	EA	0.80
4485-1	U-Bolt 5/8"; Stainless steel; Fits 4-1/2" OD pipe; 4-3/8" of threads; 5/8" x 7-1/2" x 5"	EA	1.30
4477-834	U-Bolt; Stainless steel; 4-1/16" of threads; Fits 8-5/8" OD pipe; 3/8" x 9" x 8-3/4"	EA	0.55
4477-1034	U-Bolt; Stainless steel; 3-7/8" of thread; Fits 10-3/4" OD pipe; 3/8" x 9-15/16" x 11"	EA	0.65
4477-1234	U-Bolt; Stainless steel; 3-7/8" of thread; Fits 12-3/4" OD pipe; 3/8" x 11-1/2" x 13"	EA	0.75





Hardware

Item #4490



# Hardware

#### U-Bolts - Galvanized (HW-UBT-03)

allG offers galvanized U-Bolts and galvanized hardware. Dimension listings are as follows: "Nominal diameter" X "length from inside of U to threaded tip " X "inside width between threads". Pick up an Economy Pack for your convenience!

4477G-50         U-Bolt 38": Galvanized, Fils 1.9" OD pipe; Includes economical bulk packed U-Bolt, filat         EA         C           4477G-KIT         U-Bolt Kit 38": Galvanized, Fils 1.9" OD pipe; Includes: (1) U-Bolt, (2) flat washers, (2)         EA         C           4477-1G         U-Bolt Kit 38": Galvanized, Fils 2.38" OD pipe; Includes: (1) U-Bolt, (2) flat washers, (2)         EA         C           4477-1G         U-Bolt 38": Galvanized, Fils 2.38" OD pipe; Includes: (1) U-Bolt, (2) flat washers, (2)         EA         C           4477-1G         U-Bolt Kit 38": Galvanized, Fils 2.38" OD pipe; Includes: (1) U-Bolt, (2) flat washers, (2)         EA         C           4477-256         U-Bolt 38": Galvanized, Fils 2.78" OD pipe; Includes: (1) U-Bolt, (2) flat washers, (2)         EA         C           4477-256         U-Bolt 38": Galvanized; Fils 3-12" OD pipe; Includes: (1) U-Bolt, (2) flat washers, (2)         EA         C           4477-264         U-Bolt 38": Galvanized; Fils 3-12" OD pipe; Includes: (1) U-Bolt, (2) flat washers, (2)         EA         C           4477-265         U-Bolt 38": Galvanized; Fils 3-12" OD pipe; Includes: (1) U-Bolt, (2) flat washers, (2)         EA         C           4477-264         U-Bolt 38": Galvanized; Fils 3-12" OD pipe; Includes economical bulk packed U-Bolt, falt 38": Galvanized; Fils 3-12" OD pipe; Includes: (1) U-Bolt, (2) flat washers, (2)         EA         C           4477-30-KIT         U-Bolt 172"	Item #	Description	Unit	
washers, lock washers, & nuts         4477G-KIT         U-Bolt Ki 38°, Galvanized; Fits 2-38° OD pipe; Includes: (1) U-Bolt, (2) flat washers, (2)         EA         (1)           4477-1G-KIT         U-Bolt 38°, Galvanized; Fits 2-38° OD pipe; Includes: (1) U-Bolt, (2) flat washers, (2)         EA         (1)           4477-1G-KIT         U-Bolt 38°, Galvanized; Fits 2-38° OD pipe; Includes: (1) U-Bolt, (2) flat washers, (2)         EA         (1)           4477-1G-KIT         U-Bolt XI 38°, Galvanized; Fits 2-78° OD pipe; Includes: (1) U-Bolt, (2) flat washers, (2)         EA         (1)           4477-25G         U-Bolt XI 38°, Galvanized; Fits 2-78° OD pipe; Includes: (1) U-Bolt, (2) flat washers, (2)         EA         (1)           4477-25G         U-Bolt XI 38°, Galvanized; Fits 2-78° OD pipe; Includes: (1) U-Bolt, (2) flat washers, (2)         EA         (1)           4477-26         U-Bolt XI 38°, Galvanized; Fits 2-78° OD pipe; Includes: (1) U-Bolt, (2) flat washers, (2)         EA         (1)           4477-26         U-Bolt XI 38°, Galvanized; Fits 3-12° OD pipe; Includes: (1) U-Bolt, (2) flat washers, (2)         EA         (1)           4477-26         U-Bolt XI 38°, Galvanized; Fits 3-12° OD pipe; Includes: (1) U-Bolt, (2) flat washers, (2)         EA         (1)           4477-36-W         U-Bolt XI 38°, Galvanized; Fits 3-12° OD pipe; Includes: (1) U-Bolt, (2) flat washers, (2)         EA         (1)           4477-36-SO         U-Bolt		U-Bolt 3/8"; Galvanized; Fits 1.9" OD pipe; 2-1/2" of threads; 3/8" x 4" x 2"	EA	0.24
lock washers, & (2) nuls         4477-16         L-Boll 39", Galvanized, Fits 2-38" OD pipe; 2-1/2" of threads; 3/8" x 4-1/2" x 2-7/16"         EA         Cl           4477-16-50         U-Boll 39", Galvanized, Fits 2-38" OD pipe; Includes economical bulk packed U-Bolt, EA         EA         Cl           4477-16-KIT         U-Bolt Kil 39", Galvanized, Fits 2-78" OD pipe; Includes: (1) U-Bolt, (2) flat washers, EA         Cl         Cl           4477-25.G         U-Bolt 38", Galvanized, Fits 2-78" OD pipe; Includes: (1) U-Bolt, (2) flat washers, EA         EA         Cl           4477-25.G         U-Bolt Kil 39", Galvanized, Fits 2-78" OD pipe; Includes: (1) U-Bolt, (2) flat washers, EA         EA         Cl           4477-26         U-Bolt Kil 39", Galvanized, Fits 3-12" OD pipe; Includes: (1) U-Bolt, (2) flat washers, EA         EA         Cl           4477-26         U-Bolt Kil 39", Galvanized, Fits 3-12" OD pipe; Includes: (1) U-Bolt, (2) flat washers, EA         Cl         Cl           4477-36         U-Bolt Kil 38", Galvanized, Fits 3-12" OD pipe; Includes: (1) U-Bolt, (2) flat washers, EA         Cl         Cl           4477-36         U-Bolt Kil 38", Galvanized, Fits 3-12" OD pipe; Includes: (1) U-Bolt, (2) flat washers, EA         Cl         Cl           4477-36         U-Bolt Kil 38", Galvanized, Fits 4-10" OD pipe; Includes: (1) U-Bolt, (2) flat washers, (2)         EA         Cl           4477-36         U-Bolt Kil 38", Galvanized, Fits 4-0		washers, lock washers, & nuts		0.33
4477-1G-50         U-Bolt 38°: Galvanized; Fits 2-38° CO pipe; Includes economical bulk packed U-Bolt, flat washers, lock washers, & nuts         EA           4477-1G-KIT         U-Bolt Kil 38°: Galvanized; Fits 2-38° CO pipe; Includes: (1) U-Bolt, (2) flat washers, (2) lock washers, & (2) nuts         EA           4477-2.50         U-Bolt 38°: Galvanized; Fits 2-78° CO pipe; Includes economical bulk packed U-Bolt, (2) lock washers, & (2) nuts         EA           4477-2.50         U-Bolt 38°; Galvanized; Fits 2-78° CO pipe; Includes conomical bulk packed U-Bolt, (2) lock washers, & (2) nuts         EA           4477-2.50         U-Bolt 38°; Galvanized; Fits 2-78° CO pipe; Includes conomical bulk packed U-Bolt, (2) lock washers, & (2) nuts         EA           4477-2.50         U-Bolt 38°; Galvanized; Fits 3-1/2° CO pipe; Includes conomical bulk packed U-Bolt, (2) lock washers, & (2) nuts         EA           4477-26         U-Bolt 38°; Galvanized; Fits 3-1/2° CO pipe; Includes: (1) U-Bolt, (2) flat washers, (2) lock washers, & (2) nuts         EA           4477-36         U-Bolt 38°; Galvanized; Fits 4° CO pipe; Includes: (1) U-Bolt, (2) flat washers, (2) lock washers, & (2) nuts         EA           4477-36         U-Bolt 38°; Galvanized; Fits 1-5/16° CO pipe; 2° of threads; 1/2° x 4-1/2°         EA           4477-36         U-Bolt 112°; Galvanized; Fits 1-5/16° CO pipe; 2° of threads; 1/2° x 4° x         EA           4499-61         U-Bolt 112°; Galvanized; Fits 1-5/16° CO pipe; 2° of threads; 1/2° x 4° x         EA		lock washers, & (2) nuts	EA	0.33
Ifat washers, lock washers, & nuts         EA           4477-1G-KIT         U-Boit Ki 30; Galvanized; Fits 2-38° OD pipe; Includes: (1) U-Boit, (2) flat washers, & (2) lock washers, & (2) lock washers, & (2) lock washers, & (2) lock washers, & nuts         EA           4477-2.5G         U-Boit 30°; Galvanized; Fits 2-78° OD pipe; Includes: conomical bulk packed U-Boit, flat washers, lock washers, & nuts         EA           4477-2.5G         U-Boit 30°; Galvanized; Fits 2-78° OD pipe; Includes: (1) U-Boit, (2) flat washers, [20] kock washers, & nuts         EA           4477-26-5D         U-Boit 30°; Galvanized; Fits 3-12° OD pipe; 1/cludes: conomical bulk packed U-Boit, [20] kock washers, a lock washers, a nuts         EA           4477-26-KIT         U-Boit 30°; Galvanized; Fits 3-12° OD pipe; Includes: (1) U-Boit, (2) flat washers, [20] kock washers, a lock washers, a nuts         EA           4477-3G-KIT         U-Boit Kii 726 Galvanized; Fits 4° OD pipe; Includes: (1) U-Boit, (2) flat washers, [20] kock washers, a lock washers, a nuts         EA           4477-3G-KIT         U-Boit Kii 726 Galvanized; Fits 4° OD pipe; Includes: (1) U-Boit, (2) flat washers, [20] kock washers, a lock washers, a l	4477-1G	U-Bolt 3/8"; Galvanized; Fits 2-3/8" OD pipe; 2-1/2" of threads; 3/8" x 4-1/2" x 2-7/16"	EA	0.26
<ul> <li>(2) lock washers, &amp; (2) nuts</li> <li>(477-2.5G</li> <li>U-Bolt 38"; Galvanized; Fits 2-7/8" OD pipe; Includes economical bulk packed U-Bolt, EA</li> <li>(477-2.5G-50</li> <li>U-Bolt 38"; Galvanized; Fits 2-7/8" OD pipe; Includes economical bulk packed U-Bolt, EA</li> <li>(2) lock washers, &amp; (2) nuts</li> <li>(477-2G-KIT</li> <li>U-Bolt 38"; Galvanized; Fits 3-12" OD pipe; 1-12" of threads; 3/8" x 5-13/16" x 3-9/16"</li> <li>EA</li> <li>(2) Lock washers, &amp; (2) nuts</li> <li>(477-2G-50</li> <li>U-Bolt 38"; Galvanized; Fits 3-12" OD pipe; Includes economical bulk packed U-Bolt, EA</li> <li>(2) Lock washers, &amp; (2) nuts</li> <li>(2) Lock washers, &amp; nuts</li> <li>(499-4G</li> <li>(4) L-Bolt 1/2"; Galvanized; Fits 2-7/8" OD pipe; 1ncludes conomical bulk packed U-Bolt, 1/2"</li> <li>(4) L-Bolt 1/2"; Galvanized; Fits 2-7/8" OD pipe; 1ncludes conomical bulk packed U-Bolt, 1/2"</li> <li>(4) L-Bolt 1/2"; Galvanized; Fits 2-7/8" OD pipe; 1ncludes conomical bulk packed U-Bolt, 1/2"</li> <li>(4) L-Bolt 1/2"; Galvanized;</li></ul>	4477-1G-50		EA	0.35
4477-2:5G-50         U-Bott 3/8": Galvanized: Fits 2-7/8" OD pipe; Includes economical bulk packed U-Bott, flat washers, lock washers, & nuts         EA           4477-2:GG-KIT         U-Bott Kit 3/8": Galvanized; Fits 2-7/8" OD pipe; Includes: (1) U-Bott, (2) flat washers, (2) lock washers, & (2) nuts         EA           4477-2:GG-WIT         U-Bott 3/8": Galvanized; Fits 3-1/2" OD pipe; Includes economical bulk packed U-Bott, flat washers, lock washers, & nuts         EA           4477-2:GG-WIT         U-Bott 3/8": Galvanized; Fits 3-1/2" OD pipe; Includes: (1) U-Bott, (2) flat washers, (2) lock washers, & (2) nuts         EA           4477-3:G-WIT         U-Bott 3/8": Galvanized; Fits 4" OD pipe; Includes economical bulk packed U-Bott, flat washers, lock washers, & nuts         EA           4477-3:G-WIT         U-Bott 3/8": Galvanized; Fits 4" OD pipe; Includes: (1) U-Bott, (2) flat washers, (2) lock washers, at (2) nuts         EA           4477-3:G-WIT         U-Bott 1/2"; Galvanized; Fits 4" OD pipe; Includes: (1) U-Bott, (2) flat washers, (2) lock washers, at (2) nuts         EA           4499-G1         U-Bott 1/2"; Galvanized; Fits 2-3/8" OD pipe; 2" of threads; 1/2" x 4" x         EA           4499-4G         U-Bott 1/2"; Galvanized; Fits 2-3/8" OD pipe; Includes economical bulk packed U-Bott, 1/2" 4/9, 4/9, 4/1/2"; Galvanized; Fits 2-3/8" OD pipe; Includes economical bulk packed U-Bott, 1/2"; Galvanized; Fits 2-3/8" OD pipe; Includes economical bulk packed U-Bott, 1/2" Galvanized; Fits 2-3/8" OD pipe; Includes economical bulk packed U-Bott, 1/2"; Galvanized; Fits 2-7/8" OD pipe; Includes economical bulk packed U-Bott, 1/2	4477-1G-KIT		EA	0.35
filt washers, lock washers, & nuts         EA           4477-2.5G-KIT         U-Bolt Kit 3/8"; Galvanized; Fils 3-1/2" OD pipe; 1ncludes: (1) U-Bolt, (2) flat washers, (2) lock washers, & (2) nuts         EA           4477-2G         U-Bolt 3/8"; Galvanized; Fils 3-1/2" OD pipe; 1ncludes economical bulk packed U-Bolt, EA         (2)           4477-2G         U-Bolt 3/8"; Galvanized; Fils 3-1/2" OD pipe; 1ncludes economical bulk packed U-Bolt, EA         (2)           4477-2G         U-Bolt 3/8"; Galvanized; Fils 3-1/2" OD pipe; 1ncludes: (1) U-Bolt, (2) flat washers, (2)         (2)           4477-3G         U-Bolt 3/8"; Galvanized; Fils 3-1/2" of threads; 3/8" x 6-3/8" x 4-1/8"         EA           (477-3G         U-Bolt 3/8"; Galvanized; Fils 4"OD pipe; 1ncludes economical bulk packed U-Bolt, flat         EA           4477-3G         U-Bolt 1/2"; Galvanized; Fils 4"OD pipe; 1ncludes: (1) U-Bolt, (2) flat washers, (2)         EA           4477-3G         U-Bolt 1/2"; Galvanized; Fils 4"OD pipe; 2" of threads; (1/2" x 4" x)         EA           4477-3G         U-Bolt 1/2"; Galvanized; Fils 4"OD pipe; 2" of threads; (1/2" x 4" x)         EA           4477-3G         U-Bolt 1/2"; Galvanized; Fils 2-3/8" OD pipe; 2" of threads; 1/2" x 4" x         EA           4477-3G         U-Bolt 1/2"; Galvanized; Fils 2-3/8" OD pipe; 1ncludes economical bulk packed U-Bolt, EA         EA           4499-4G         U-Bolt 1/2"; Galvanized; Fils 2-3/8" OD pipe; 1ncludes economical bulk pack	4477-2.5G	U-Bolt 3/8"; Galvanized; Fits 2-7/8" OD pipe; 3" of threads; 3/8" x 4-1/2" x 3"	EA	0.28
<ul> <li>(2) lock washers, 8 (2) nuts</li> <li>4477-263</li> <li>U-Bolt 3/8"; Galvanized; Fits 3-1/2" OD pipe; 1ncludes economical bulk packed U-Bolt, EA</li> <li>(477-26-KIT</li> <li>U-Bolt 3/8"; Galvanized; Fits 3-1/2" OD pipe; 1ncludes: (1) U-Bolt, (2) flat washers, EA</li> <li>(2) lock washers, 8 (2) nuts</li> <li>4477-305</li> <li>U-Bolt 3/8"; Galvanized; Fits 4" OD pipe; 1ncludes economical bulk packed U-Bolt, flat</li> <li>4477-305</li> <li>U-Bolt 3/8"; Galvanized; Fits 4" OD pipe; 1ncludes economical bulk packed U-Bolt, flat</li> <li>EA</li> <li>(2) lock washers, 8 (2) nuts</li> <li>4477-305</li> <li>U-Bolt 3/8"; Galvanized; Fits 4" OD pipe; 1ncludes economical bulk packed U-Bolt, flat</li> <li>EA</li> <li>(2) EA</li> <li>(3) U-Bolt 3/8"; Galvanized; Fits 4" OD pipe; 1ncludes: (1) U-Bolt, (2) flat washers, (2)</li> <li>EA</li> <li>(1) L-Bolt 1/2"; Galvanized; Fits 4" OD pipe; 2" of threads; 1/2" x 4" x</li> <li>EA</li> <li>(2) Lock washers, 8 (2) nuts</li> <li>4499-4G</li> <li>U-Bolt 1/2"; Galvanized; Fits 5-3/8" OD pipe; 1ncludes economical bulk packed U-Bolt, flat washers, lock washers, 8 nuts</li> <li>4499-4G</li> <li>U-Bolt 1/2"; Galvanized; Fits 2-3/8" OD pipe; 1ncludes: (1) U-Bolt, (2) flat washers, EA</li> <li>(2) lock washers, 8 (2) nuts</li> <li>EA</li> <li>(4) EA</li> <li>(2) lock washers, 8 (1)</li> <li>EA</li> <li>(2) lock washers, 8 (2) nuts</li> <li>EA</li> <li>(4) D-Bolt 1/2"; Galvanized; Fits 2-7/8" OD pipe; Inclu</li></ul>	4477-2.5G-50		EA	0.38
<ul> <li>4477-2G-50</li> <li>U-Bolt 3/8"; Galvanized; Flis 3-1/2" OD pipe; Includes economical bulk packed U-Bolt, flat washers, lock washers, &amp; nuts</li> <li>4477-2G-KIT</li> <li>U-Bolt Ki 3/8"; Galvanized; Flis 4" OD pipe; 3-1/2" of threads; 3/8" x 6-3/8" x 4-1/8"</li> <li>EA</li> <li>4477-3G</li> <li>U-Bolt 3/8"; Galvanized; Flis 4" OD pipe; 1ncludes: (1) U-Bolt, (2) flat washers, (2) nuts</li> <li>4477-3G-50</li> <li>U-Bolt 3/8"; Galvanized; Flis 4" OD pipe; 1ncludes: (1) U-Bolt, (2) flat washers, (2)</li> <li>EA</li> <li>EA</li> <li>4477-3G-50</li> <li>U-Bolt 1/2"; Galvanized; Flis 4" OD pipe; 1ncludes: (1) U-Bolt, (2) flat washers, (2)</li> <li>EA</li> <li>EA</li> <li>4477-3G-KIT</li> <li>U-Bolt 1/2"; Galvanized; Flis 4" OD pipe; 2" of threads; 1/2" x 4" x</li> <li>EA</li> <li>4499-G-1</li> <li>U-Bolt 1/2"; Galvanized; Flis 4" OD pipe; 2" of threads; 1/2" x 4" x</li> <li>EA</li> <li>4499-4G</li> <li>U-Bolt 1/2"; Galvanized; Flis 2-3/8" OD pipe; 2" of threads; 1/2" x 4" x</li> <li>2-1/2"</li> <li>4499-4G-50</li> <li>U-Bolt 1/2"; Galvanized; Flis 2-3/8" OD pipe; 1ncludes: (1) U-Bolt, (2) flat washers, (2) nuts</li> <li>4499-4G-50</li> <li>U-Bolt 1/2"; Galvanized; Flis 2-7/8" OD pipe; 3" of threads; 1/2" x 4-1/2" x 3"</li> <li>EA</li> <li>(2) lock washers, &amp; (2) nuts</li> <li>4499-2G-50</li> <li>U-Bolt 1/2"; Galvanized; Flis 2-7/8" OD pipe; 1ncludes: (1) U-Bolt, (2) flat washers, (2) Ruts</li> <li>4499-2G-50</li> <li>U-Bolt 1/2"; Galvanized; Flis 2-7/8" OD pipe; 3" of threads; 1/2" x 4-1/2" x 3"</li> <li>EA</li> <li>(499-2G-KIT</li> <li>U-Bolt 1/2"; Galvanized; Flis 3-1/2" OD pipe; 3" of threads; 1/2" x 5-3/16" x 3-9/16"</li> <li>EA</li> <li>(499-2G-KIT</li> <li>U-Bolt 1/2"; Galvanized; Flis 3-1/2" OD pipe; 1ncludes: (1) U-Bolt, (2) flat washers, (2) Nuts</li> <li>4499-3G</li> <li>U-Bolt 1/2"; Galvanized; Flis 3-1/2" OD pipe; 3" of threads; 1/2" x 5-3/16" x 4-9/16"</li> <li>EA</li> <li>(2) lock washers, &amp; nuts</li> <li>4499-3G</li> <li>U-Bolt 1/2"; Galvanized; Flis 3-1/2" OD pipe; 3" of threads; 1/2" x 5-3/1</li></ul>	4477-2.5G-KIT		EA	0.38
Ifalt washers, lock washers, & nuts         EA           4477-2G-KIT         U-Bolt Kit 38°; Galvanized; Fits 3-1/2° OD pipe; Includes: (1) U-Bolt, (2) flat washers,         EA         (1)           4477-3G         U-Bolt 3/8°; Galvanized; Fits 4° OD pipe; 3-1/2° of threads; 3/8° x 6-3/8° x 4-1/8°         EA         (1)           4477-3G         U-Bolt 3/8°; Galvanized; Fits 4° OD pipe; Includes economical bulk packed U-Bolt, flat         EA         (1)           4477-3G-SO         U-Bolt Kit 3/8°; Galvanized; Fits 4° OD pipe; Includes: (1) U-Bolt, (2) flat washers, (2)         EA         (1)           4499-G1         U-Bolt Kit 3/8°; Galvanized; Fits 4° OD pipe; 2° of threads (1-7/16° of usable threads);         EA         (2)           4499-4G         U-Bolt 1/2°; Galvanized; Fits 2-3/8° OD pipe; 2° of threads; 1/2° x 4° x         EA         (2)           4499-4G         U-Bolt 1/2°; Galvanized; Fits 2-3/8° OD pipe; Includes economical bulk packed U-Bolt, EA         (2)         <	4477-2G	U-Bolt 3/8"; Galvanized; Fits 3-1/2" OD pipe; 3-1/2" of threads; 3/8" x 5-13/16" x 3-9/16"	EA	0.35
<ul> <li>(2) lock washers, &amp; (2) nuts</li> <li>4477-3G</li> <li>U-Bolt 3/8"; Galvanized; Fits 4" OD pipe; 3-1/2" of threads; 3/8" x 6-3/8" x 4-1/8"</li> <li>EA</li> <li>4477-3G-50</li> <li>U-Bolt 3/8"; Galvanized; Fits 4" OD pipe; Includes economical bulk packed U-Bolt, flat washers, lock washers, &amp; nuts</li> <li>4477-3G-51</li> <li>U-Bolt Kit 3/8"; Galvanized; Fits 4" OD pipe; Includes: (1) U-Bolt, (2) flat washers, (2) EA</li> <li>(2) Lobit 1/2"; Galvanized; Fits 1-5/16" OD pipe; 2" of threads (1-7/16" of usable threads); EA</li> <li>(3) LPBolt 1/2"; Galvanized; Fits 1-5/16" OD pipe; 2" of threads (1-7/16" of usable threads); EA</li> <li>(499-4G</li> <li>U-Bolt 1/2"; Galvanized; Fits 2-3/8" OD pipe; 2" of threads; 1/2" x 4" x</li> <li>EA</li> <li>(499-4G-50</li> <li>U-Bolt 1/2"; Galvanized; Fits 2-3/8" OD pipe; Includes economical bulk packed U-Bolt, fat washers, lock washers, &amp; nuts</li> <li>4499-4G-50</li> <li>U-Bolt 1/2"; Galvanized; Fits 2-7/8" OD pipe; Includes economical bulk packed U-Bolt, fat washers, lock washers, &amp; nuts</li> <li>4499-2G</li> <li>U-Bolt 1/2"; Galvanized; Fits 2-7/8" OD pipe; Includes economical bulk packed U-Bolt, fat washers, lock washers, &amp; nuts</li> <li>4499-2G-50</li> <li>U-Bolt 1/2"; Galvanized; Fits 2-7/8" OD pipe; Includes economical bulk packed U-Bolt, fat washers, lock washers, &amp; nuts</li> <li>4499-2G-51</li> <li>U-Bolt 1/2"; Galvanized; Fits 3-1/2" OD pipe; Includes: (1) U-Bolt, (2) flat washers, EA</li> <li>(2) lock washers, &amp; (2) nuts</li> <li>4499-G-KIT</li> <li>U-Bolt K1 1/2"; Galvanized; Fits 3-1/2" OD pipe; Includes economical bulk packed U-Bolt, fat washers, lock washers, &amp; nuts</li> <li>4499-3G</li> <li>U-Bolt K1 1/2"; Galvanized; Fits 3-1/2" OD pipe; Includes: (1) U-Bolt, (2) flat washers, EA</li> <li>(2) lock washers, &amp; (2) nuts</li> <li>4499-3G</li> <li>U-Bolt K1 1/2"; Galvanized; Fits 3-1/2" OD pipe; Includes: (1) U-Bolt, (2) flat washers, (2) nuts</li> <li>4499-3G-KIT</li> <li>U-Bolt K1 1/2"; Galvanized; Fits 4-1/2" OD pipe; Includes: (1) U-Bolt, (2) flat washe</li></ul>	4477-2G-50		EA	0.45
<ul> <li>4477-3G-50</li> <li>U-Bolt 3/8"; Galvanized; Fits 4" OD pipe; Includes economical bulk packed U-Bolt, flat washers, lock washers, &amp; nuts</li> <li>4477-3G-KIT</li> <li>U-Bolt 1/2"; Galvanized; Fits 4" OD pipe; 2" of threads (1-7/16" of usable threads); EA</li> <li>(1/2" 13 x 2-7/8" x 1-3/8"</li> <li>4499-4G</li> <li>U-Bolt 1/2"; Galvanized; Fits 1-5/16" OD pipe; 2" of threads (1-7/16" of usable threads); EA</li> <li>(1/2" 13 x 2-7/8" x 1-3/8"</li> <li>4499-4G</li> <li>U-Bolt 1/2"; Galvanized; Fits 2-3/8" OD pipe; 2" of threads (1-7/16" of usable threads); EA</li> <li>(1/2" 13 x 2-7/8" x 1-3/8"</li> <li>4499-4G</li> <li>U-Bolt 1/2"; Galvanized; Fits 2-3/8" OD pipe; 2" of threads (1/2" x 4" x EA</li> <li>(2) Lock washers, &amp; (2) nuts</li> <li>(3) L-Bolt 1/2"; Galvanized; Fits 2-7/8" OD pipe; Includes: (1) U-Bolt, (2) flat washers, EA</li> <li>(2) lock washers, &amp; nuts</li> <li>(2) lock washers, &amp; nuts</li> <li>(3) L-Bolt 1/2"; Galvanized; Fits 2-7/8" OD pipe; Includes: (1) U-Bolt, (2) flat washers, EA</li> <li>(4) L-Bolt K1 1/2"; Galvanized; Fits 2-7/8" OD pipe; Includes: (1) U-Bolt, (2) flat washers, EA</li> <li>(2) lock washers, &amp; nuts</li> <li>(3) L-Bolt 1/2"; Galvanized; Fits 3-1/2" OD pipe; Includes: (1) U-Bolt, (2) flat washers, EA</li> <li>(4) L-Bolt K1 1/2"; Galvanized; Fits 3-1/2" OD pipe; Includes economical bulk packed U-Bolt, EA</li> <li>(4) L-Bolt K1 1/2"; Galvanized; Fits 3-1/2" OD pipe; Includes economical bulk packed U-Bolt, EA</li> <li>(4) L-Bolt K1 1/2"; Galvanized; Fits 3-1/2" OD pipe; Includes economical bulk packed U-Bolt, EA</li> <li>(2) lock washers, &amp; (2) nuts</li> <li>(4) L-Bolt K1 1/2"; Galvanized; Fits 3-1/2" OD pipe; Includes: (1) U-Bolt, (2) flat washers, (2)</li> <li>(2) lock washers, &amp; (2) nuts</li> <li>(4) L-Bolt K1 1/2"; Galvanized; Fits 4-1/2" OD pipe; Includes: (1) U-Bolt, (2) flat wash</li></ul>	4477-2G-KIT		EA	0.45
washers, lock washers, & nuts           4477-3G-KIT         U-Bolt Kit 3/8", Galvanized; Fits 4" OD pipe; Includes: (1) U-Bolt, (2) flat washers, (2)         EA         (1)           4499G-1         U-Bolt 1/2", Galvanized; Fits 1-5/16" OD pipe; 2" of threads (1-7/16" of usable threads);         EA         (1)           4499-4G         U-Bolt 1/2"; A307 grade A galvanized; Fits 2-3/8" OD pipe; 2" of threads; 1/2" x 4" x         EA         (1)           4499-4G         U-Bolt 1/2"; Galvanized; Fits 2-3/8" OD pipe; Includes economical bulk packed U-Bolt, fat washers, lock washers, & nuts         EA         (2)           4499-4G-KIT         U-Bolt Kit 1/2"; Galvanized; Fits 2-7/8" OD pipe; 3" of threads; 1/2" x 4-1/2" x 3"         EA         (2)           4499-2G         U-Bolt Kit 1/2"; Galvanized; Fits 2-7/8" OD pipe; 3" of threads; 1/2" x 4-1/2" x 3"         EA         (2)           4499-2G         U-Bolt Kit 1/2"; Galvanized; Fits 2-7/8" OD pipe; 3" of threads; 1/2" x 4-1/2" x 3"         EA         (2)           4499-2G-50         U-Bolt Kit 1/2"; Galvanized; Fits 2-7/8" OD pipe; 1ncludes: conomical bulk packed U-Bolt, fat washers, 8 (2) nuts         EA         (2)           4499-2G-KIT         U-Bolt Kit 1/2"; Galvanized; Fits 3-1/2" OD pipe; 1ncludes: (1) U-Bolt, (2) flat washers, EA         (2)         (2)         (2)         (2)         (2)         (2)         (2)         (2)         (2)         (2)         (2)         (2)	4477-3G	U-Bolt 3/8"; Galvanized; Fits 4" OD pipe; 3-1/2" of threads; 3/8" x 6-3/8" x 4-1/8"	EA	0.38
lock washers, & (2) nuts         EA           4499G-1         U-Bolt 1/2"; Galvanized; Fits 1-5/16" OD pipe; 2" of threads (1-7/16" of usable threads);         EA           4499-4G         U-Bolt 1/2"; A307 grade A galvanized; Fits 2-3/8" OD pipe; 2" of threads; 1/2" x 4" x         EA           4499-4G         U-Bolt 1/2"; Galvanized; Fits 2-3/8" OD pipe; Includes economical bulk packed U-Bolt, flat washers, lock washers, & nuts         EA           4499-4G-KIT         U-Bolt 1/2"; Galvanized; Fits 2-3/8" OD pipe; Includes: (1) U-Bolt, (2) flat washers, EA         (2) lock washers, & (2) nuts           4499-2G         U-Bolt 1/2"; Galvanized; Fits 2-7/8" OD pipe; 3" of threads; 1/2" x 4-1/2" x 3"         EA           4499-2G-U         U-Bolt Kit 1/2"; Galvanized; Fits 2-7/8" OD pipe; 3" of threads; 1/2" x 4-1/2" x 3"         EA           4499-2G-KIT         U-Bolt Kit 1/2"; Galvanized; Fits 2-7/8" OD pipe; 3" of threads; 1/2" x 5-13/16" x 3-9/16"         EA           4499-2G-KIT         U-Bolt Kit 1/2"; Galvanized; Fits 3-1/2" OD pipe; 3" of threads; 1/2" x 5-13/16" x 3-9/16"         EA           4499-2G         U-Bolt Kit 1/2"; Galvanized; Fits 3-1/2" OD pipe; 3" of threads; 1/2" x 5-3/8" x 4-1/8"         EA           4499-3G         U-Bolt 1/2"; Galvanized; Fits 3-1/2" OD pipe; 1ncludes: (1) U-Bolt, (2) flat washers, EA         (2) lock washers, & (2) nuts           4499-3G-50         U-Bolt 1/2"; Galvanized; Fits 4" OD pipe; 2-3/4" of threads; 1/2" x 5-3/8" x 4-1/8"         EA	washers, lock washers, & nuts		EA	0.48
1/2" 13 x 2-7/8" x 1-3/8"         4499-4G       U-Bolt 1/2", 3037 grade A galvanized; Fits 2-3/8" OD pipe; 2" of threads; 1/2" x 4" x 2-1/2"       EA         4499-4G-50       U-Bolt 1/2"; Galvanized; Fits 2-3/8" OD pipe; Includes economical bulk packed U-Bolt, fat washers, lock washers, & nuts       EA         4499-4G-50       U-Bolt Kit 1/2"; Galvanized; Fits 2-3/8" OD pipe; Includes: (1) U-Bolt, (2) flat washers, EA       (2) lock washers, & (2) nuts       EA         4499-2G       U-Bolt Kit 1/2"; Galvanized; Fits 2-7/8" OD pipe; Includes economical bulk packed U-Bolt, fat washers, lock washers, & nuts       EA       (2) lock washers, & (2) nuts         4499-2G-KIT       U-Bolt Kit 1/2"; Galvanized; Fits 2-7/8" OD pipe; Includes: (1) U-Bolt, (2) flat washers, [C) lock washers, & (2) nuts       EA       (2) lock washers, & (2) nuts         4499-2G       U-Bolt 1/2"; Galvanized; Fits 3-1/2" OD pipe; Includes: (1) U-Bolt, (2) flat washers, [C) lock washers, & (2) nuts       EA       (2) lock washers, & (2) nuts         4499-3G       U-Bolt 1/2"; Galvanized; Fits 3-1/2" OD pipe; Includes: (1) U-Bolt, (2) flat washers, [C) lock washers, & nuts       EA       (2) lock washers, & (2) nuts         4499-3G       U-Bolt 1/2"; Galvanized; Fits 3-1/2" OD pipe; Includes: (1) U-Bolt, (2) flat washers, [C) lock washers, & lock washers, & nuts       EA       (2) lock washers, & (2) nuts         4499-3G-50       U-Bolt 1/2"; Galvanized; Fits 4" OD pipe; Includes: (1) U-Bolt, (2) flat washers, [C)       EA       (2) lock washers, & (2) nuts	4477-3G-KIT		EA	0.48
2-1/2"         2-1/2"           4499-4G-50         U-Bolt 1/2"; Galvanized; Fits 2-3/8" OD pipe; Includes economical bulk packed U-Bolt, flat washers, lock washers, & nuts         EA           4499-4G-KIT         U-Bolt Kit 1/2"; Galvanized; Fits 2-3/8" OD pipe; Includes: (1) U-Bolt, (2) flat washers, & (2) nuts         EA           4499-2G         U-Bolt 1/2"; Galvanized; Fits 2-7/8" OD pipe; 3" of threads; 1/2" x 4-1/2" x 3"         EA           (2) lock washers, & (2) nuts         EA         (2) lock washers, bock washers, a nuts           4499-2G-KIT         U-Bolt Kit 1/2"; Galvanized; Fits 2-7/8" OD pipe; Includes economical bulk packed U-Bolt, flat washers, lock washers, a nuts         EA           4499-G-S0         U-Bolt Kit 1/2"; Galvanized; Fits 3-1/2" OD pipe; 3" of threads; 1/2" x 5-13/16" x 3-9/16"         EA           4499G-S0         U-Bolt 1/2"; Galvanized; Fits 3-1/2" OD pipe; Includes economical bulk packed U-Bolt, flat washers, lock washers, a nuts         EA           4499G-KIT         U-Bolt Kit 1/2"; Galvanized; Fits 3-1/2" OD pipe; Includes: (1) U-Bolt, (2) flat washers, EA         (2) lock washers, & (2) nuts           4499-3G         U-Bolt 1/2"; Galvanized; Fits 4" OD pipe; 2-3/4" of threads; 1/2" x 5-3/6" x 4-1/8"         EA           (499-3G-KIT         U-Bolt Kit 1/2"; Galvanized; Fits 4" OD pipe; Includes economical bulk packed U-Bolt, flat washers, lock washers, a nuts         EA         (2) lock washers, a (2) nuts           4499-3G         U-Bolt Kit 1/2"; Galvanized; Fit	4499G-1		EA	0.34
flat washers, lock washers, & nuts       EA         4499-4G-KIT       U-Bolt Kit 1/2"; Galvanized; Fits 2-3/8" OD pipe; Includes: (1) U-Bolt, (2) flat washers, (2) nuts       EA         4499-2G       U-Bolt 1/2"; Galvanized; Fits 2-7/8" OD pipe; 3" of threads; 1/2" x 4-1/2" x 3"       EA         4499-2G-50       U-Bolt 1/2"; Galvanized; Fits 2-7/8" OD pipe; 3" of threads; 1/2" x 4-1/2" x 3"       EA         4499-2G-50       U-Bolt 1/2"; Galvanized; Fits 2-7/8" OD pipe; Includes economical bulk packed U-Bolt, flat washers, lock washers, & nuts       EA         4499-2G       U-Bolt Kit 1/2"; Galvanized; Fits 3-1/2" OD pipe; 3" of threads; 1/2" x 5-13/16" x 3-9/16"       EA         4499G       U-Bolt 1/2"; Galvanized; Fits 3-1/2" OD pipe; 3" of threads; 1/2" x 5-13/16" x 3-9/16"       EA         4499G       U-Bolt 1/2"; Galvanized; Fits 3-1/2" OD pipe; 1ncludes economical bulk packed U-Bolt, flat washers, k0 washers, & nuts       EA         4499G-KIT       U-Bolt Kit 1/2"; Galvanized; Fits 3-1/2" OD pipe; 1ncludes: (1) U-Bolt, (2) flat washers, EA       C         4499-3G-U       U-Bolt Kit 1/2"; Galvanized; Fits 4" OD pipe; 1ncludes economical bulk packed U-Bolt, flat       EA       C         4499-3G-KIT       U-Bolt Kit 1/2"; Galvanized; Fits 4" OD pipe; 1ncludes economical bulk packed U-Bolt, flat       EA       C         4499-3G-KIT       U-Bolt Kit 1/2"; Galvanized; Fits 4-1/2" OD pipe; 3" of threads; 1/2" x 6-13/16" x 4-9/16"       EA       C	4499-4G		EA	0.44
(2) lock washers, & (2) nuts         EA           4499-2G         U-Bolt 1/2"; Galvanized; Fits 2-7/8" OD pipe; 3" of threads; 1/2" x 4-1/2" x 3"         EA           4499-2G-50         U-Bolt 1/2"; Galvanized; Fits 2-7/8" OD pipe; Includes economical bulk packed U-Bolt, flat washers, lock washers, & nuts         EA           4499-2G-KIT         U-Bolt Kit 1/2"; Galvanized; Fits 2-7/8" OD pipe; Includes: (1) U-Bolt, (2) flat washers, (2) lock washers, & (2) nuts         EA           4499G         U-Bolt Kit 1/2"; Galvanized; Fits 3-1/2" OD pipe; 3" of threads; 1/2" x 5-13/16" x 3-9/16"         EA           4499G-50         U-Bolt Kit 1/2"; Galvanized; Fits 3-1/2" OD pipe; Includes economical bulk packed U-Bolt, flat washers, lock washers, & nuts         EA           4499G-KIT         U-Bolt Kit 1/2"; Galvanized; Fits 3-1/2" OD pipe; Includes: (1) U-Bolt, (2) flat washers, [2) lock washers, & (2) nuts         EA           4499-3G         U-Bolt 1/2"; Galvanized; Fits 4" OD pipe; Includes economical bulk packed U-Bolt, flat washers, lock washers, a nuts         EA           4499-3G-50         U-Bolt 1/2"; Galvanized; Fits 4" OD pipe; Includes: (1) U-Bolt, (2) flat washers, (2) lock washers, & (2) nuts         EA           4499-3G-KIT         U-Bolt Kit 1/2"; Galvanized; Fits 4-1/2" OD pipe; 3" of threads; 1/2" x 6-13/16" x 4-9/16"         EA           4499-3G-G-KIT         U-Bolt Kit 1/2"; Galvanized; Fits 4-1/2" OD pipe; 3" of threads; 1/2" x 6-13/16" x 4-9/16"         EA           4499-3G-G-KIT         U-Bolt Kit	4499-4G-50		EA	0.69
<ul> <li>4499-2G-50</li> <li>U-Bolt 1/2"; Galvanized; Fits 2-7/8" OD pipe; Includes economical bulk packed U-Bolt, flat washers, lock washers, &amp; nuts</li> <li>4499-2G-KIT</li> <li>U-Bolt Kit 1/2"; Galvanized; Fits 2-7/8" OD pipe; Includes: (1) U-Bolt, (2) flat washers, EA</li> <li>(2) lock washers, &amp; (2) nuts</li> <li>4499G</li> <li>U-Bolt 1/2"; Galvanized; Fits 3-1/2" OD pipe; 3" of threads; 1/2" x 5-13/16" x 3-9/16"</li> <li>EA</li> <li>(499G-50</li> <li>U-Bolt 1/2"; Galvanized; Fits 3-1/2" OD pipe; 3" of threads; 1/2" x 5-13/16" x 3-9/16"</li> <li>EA</li> <li>(2) lock washers, &amp; (2) nuts</li> <li>4499G-50</li> <li>U-Bolt 1/2"; Galvanized; Fits 3-1/2" OD pipe; Includes economical bulk packed U-Bolt, flat washers, lock washers, &amp; nuts</li> <li>4499-3G</li> <li>U-Bolt 1/12"; Galvanized; Fits 4" OD pipe; 2-3/4" of threads; 1/2" x 5-3/8" x 4-1/8"</li> <li>EA</li> <li>(2) lock washers, &amp; (2) nuts</li> <li>EA</li> <li>(499-3G-50</li> <li>U-Bolt 1/2"; Galvanized; Fits 4" OD pipe; Includes economical bulk packed U-Bolt, flat washers, lock washers, &amp; nuts</li> <li>EA</li> <li>(2) lock washers, &amp; (2) nuts</li> <li>EA</li> <li>(3) U-Bolt 1/2"; Galvanized; Fits 4" OD pipe; Includes economical bulk packed U-Bolt, flat washers, lock washers, &amp; nuts</li> <li>EA</li> <li>(499-3G-60</li> <li>U-Bolt 1/2"; Galvanized; Fits 4-1/2" OD pipe; 3" of threads; 1/2" x 6-13/16" x 4-9/16"</li> <li>EA</li> <li>(499-5G-50</li> <li>U-Bolt 1/2"; Galvanized; Fits 4-1/2" OD pipe; 3" of threads; 1/2" x 7-13/16" x 4-9/16"</li> <li>EA</li> <li>(2) lock washers, &amp; (2) nuts</li> <li>EA</li> <li>(499-5G-KIT</li> <li>U-Bolt Kit 1/2"; Galvanized; Fits 5-9/16" OD pipe; 3" of threads; 1/2" x 7-13/16" x 5-5/8"</li> <li>EA</li> <li>(499-8G</li> <li>U-Bolt 1/2"; Galvanized; Fits 6-5/8" OD pipe; 3-3/4" of threads; 1/2" x 7-13/16" x 5-5/8"</li> <li>EA</li> <li>(499-8G</li> <li>U-Bolt Kit 1/2"; Galvanized; Fits 6-5/8" OD pipe; 3-3/4" of threads; 1/2" x 2-1/16"</li> <li>EA</li> <li>(499-8G</li> <li>U-Bolt 1/2"; Galvanized; Fits 2-3/8" OD pipe; 2-1/2" of thread</li></ul>	4499-4G-KIT		EA	0.69
flat washers, lock washers, & nuts 4499-2G-KIT U-Bolt Kit 1/2"; Galvanized; Fits 2-7/8" OD pipe; Includes: (1) U-Bolt, (2) flat washers, EA (2) lock washers, & (2) nuts 4499G U-Bolt 1/2"; Galvanized; Fits 3-1/2" OD pipe; 3" of threads; 1/2" x 5-13/16" x 3-9/16" EA (4499G-50 U-Bolt 1/2"; Galvanized; Fits 3-1/2" OD pipe; Includes economical bulk packed U-Bolt, EA flat washers, lock washers, & nuts 4499G-KIT U-Bolt Kit 1/2"; Galvanized; Fits 3-1/2" OD pipe; Includes: (1) U-Bolt, (2) flat washers, EA (2) lock washers, & (2) nuts 4499-3G U-Bolt 1/2"; Galvanized; Fits 4" OD pipe; 2-3/4" of threads; 1/2" x 5-3/8" x 4-1/8" EA (4499-3G-50 U-Bolt 1/2"; Galvanized; Fits 4" OD pipe; 2-3/4" of threads; 1/2" x 5-3/8" x 4-1/8" EA (4499-3G-50 U-Bolt 1/2"; Galvanized; Fits 4" OD pipe; Includes economical bulk packed U-Bolt, flat washers, lock washers, & nuts 4499-3G-50 U-Bolt 1/2"; Galvanized; Fits 4" OD pipe; Includes: (1) U-Bolt, (2) flat washers, (2) Lock washers, & (2) nuts 4499-3G-U-Bolt 1/2"; Galvanized; Fits 4" OD pipe; 3" of threads; 1/2" x 6-13/16" x 4-9/16" EA (4499-5G-U-Bolt 1/2"; Galvanized; Fits 4-1/2" OD pipe; 3" of threads; 1/2" x 6-13/16" x 4-9/16" EA (2) lock washers, & (2) nuts 4499-5G-50 U-Bolt 1/2"; Galvanized; Fits 4-1/2" OD pipe; 1ncludes economical bulk packed U-Bolt, EA flat washers, lock washers, & nuts 4499-5G-KIT U-Bolt Kit 1/2"; Galvanized; Fits 4-1/2" OD pipe; 3" of threads; 1/2" x 7-13/16" x 5-5/8" EA (2) lock washers, & (2) nuts 4499-5G-KIT U-Bolt Kit 1/2"; Galvanized; Fits 5-9/16" OD pipe; 3" of threads; 1/2" x 7-13/16" x 5-5/8" EA (4499-8G U-Bolt 1/2"; Galvanized; Fits 5-9/16" OD pipe; 3" of threads; 1/2" x 9-1/2" x 6-3/4" EA (2) lock washers, & (2) nuts 4489-3G U-Bolt Kit 1/2"; Galvanized; Fits 5-9/16" OD pipe; 3" of threads; 1/2" x 9-1/2" x 6-3/4" EA (4499-8G U-Bolt Kit 1/2"; Galvanized; Fits 5-9/16" OD pipe; 3" of threads; 5/8" x 4" x 2-1/16" EA (2) lock washers, & (2) nuts 4489-3G U-Bolt Kit 1/2"; Galvanized; Fits 2-7/8" OD pipe; 2" of threads; 5/8" x 4" x 2-1/16" EA (2) lock washers, & (2)	4499-2G	U-Bolt 1/2"; Galvanized; Fits 2-7/8" OD pipe; 3" of threads; 1/2" x 4-1/2" x 3"	EA	0.50
(2) lock washers, & (2) nuts         4499G       U-Bolt 1/2"; Galvanized; Fits 3-1/2" OD pipe; 3" of threads; 1/2" x 5-13/16" x 3-9/16"       EA         4499G-50       U-Bolt 1/2"; Galvanized; Fits 3-1/2" OD pipe; Includes economical bulk packed U-Bolt, flat washers, lock washers, & nuts       EA         4499G-KIT       U-Bolt Kit 1/2"; Galvanized; Fits 3-1/2" OD pipe; Includes: (1) U-Bolt, (2) flat washers, (2) lock washers, & (2) nuts       EA         4499-3G       U-Bolt 1/2"; Galvanized; Fits 4" OD pipe; 2-3/4" of threads; 1/2" x 5-3/8" x 4-1/8"       EA         4499-3G-50       U-Bolt 1/2"; Galvanized; Fits 4" OD pipe; 2-3/4" of threads; 1/2" x 5-3/8" x 4-1/8"       EA         4499-3G-50       U-Bolt 1/2"; Galvanized; Fits 4" OD pipe; 1ncludes economical bulk packed U-Bolt, flat       EA         4499-3G-KIT       U-Bolt Kit 1/2"; Galvanized; Fits 4" OD pipe; 1ncludes: (1) U-Bolt, (2) flat washers, (2)       EA         4499-3G       U-Bolt Kit 1/2"; Galvanized; Fits 4-1/2" OD pipe; 3" of threads; 1/2" x 6-13/16" x 4-9/16"       EA         4499-5G       U-Bolt 1/2"; Galvanized; Fits 4-1/2" OD pipe; 1ncludes economical bulk packed U-Bolt, flat washers, lock washers, & nuts       EA         4499-5G-KIT       U-Bolt Kit 1/2"; Galvanized; Fits 4-1/2" OD pipe; 1ncludes: (1) U-Bolt, (2) flat washers, EA       EA         4499-5G-KIT       U-Bolt Kit 1/2"; Galvanized; Fits 6-5/8" OD pipe; 3-3/4" of threads; 1/2" x 7-13/16" x 5-5/8"       EA         4499-8G       U-Bolt Kit 1/2	4499-2G-50		EA	0.75
4499G-50       U-Bolt 1/2"; Galvanized; Fits 3-1/2" OD pipe; Includes economical bulk packed U-Bolt, flat washers, lock washers, & nuts       EA       (1)         4499G-KIT       U-Bolt Kit 1/2"; Galvanized; Fits 3-1/2" OD pipe; Includes: (1) U-Bolt, (2) flat washers, EA       (2)         4499-3G       U-Bolt 1/2"; Galvanized; Fits 4" OD pipe; 2-3/4" of threads; 1/2" x 5-3/8" x 4-1/8"       EA       (2)         4499-3G-50       U-Bolt 1/2"; Galvanized; Fits 4" OD pipe; Includes economical bulk packed U-Bolt, flat washers, lock washers, & nuts       EA       (2)         4499-3G-KIT       U-Bolt ti 1/2"; Galvanized; Fits 4" OD pipe; Includes: (1) U-Bolt, (2) flat washers, (2)       EA       (2)         4499-3G-KIT       U-Bolt ti 1/2"; Galvanized; Fits 4" OD pipe; 3" of threads; 1/2" x 6-13/16" x 4-9/16"       EA       (2)         4499-5G       U-Bolt ti 1/2"; Galvanized; Fits 4-1/2" OD pipe; 3" of threads; 1/2" x 6-13/16" x 4-9/16"       EA       (2)         4499-5G-50       U-Bolt ti 1/2"; Galvanized; Fits 4-1/2" OD pipe; 1ncludes economical bulk packed U-Bolt, flat washers, lock washers, & nuts       EA       (2)<	4499-2G-KIT		EA	0.75
flat washers, lock washers, & nuts4499G-KITU-Bolt Kit 1/2"; Galvanized; Fits 3-1/2" OD pipe; Includes: (1) U-Bolt, (2) flat washers, (2) lock washers, & (2) nutsEA4499-3GU-Bolt 1/2"; Galvanized; Fits 4" OD pipe; 2-3/4" of threads; 1/2" x 5-3/8" x 4-1/8"EA4499-3G-50U-Bolt 1/2"; Galvanized; Fits 4" OD pipe; Includes economical bulk packed U-Bolt, flat washers, lock washers, & nutsEA4499-3G-KITU-Bolt Kit 1/2"; Galvanized; Fits 4" OD pipe; Includes: (1) U-Bolt, (2) flat washers, (2) lock washers, & (2) nutsEA4499-5GU-Bolt I/2"; Galvanized; Fits 4-1/2" OD pipe; 3" of threads; 1/2" x 6-13/16" x 4-9/16"EA4499-5G-50U-Bolt 1/2"; Galvanized; Fits 4-1/2" OD pipe; Includes economical bulk packed U-Bolt, flat washers, lock washers, & nutsEA4499-5G-KITU-Bolt Kit 1/2"; Galvanized; Fits 4-1/2" OD pipe; Includes economical bulk packed U-Bolt, flat washers, lock washers, & nutsEA4499-5G-KITU-Bolt Kit 1/2"; Galvanized; Fits 4-1/2" OD pipe; Includes: (1) U-Bolt, (2) flat washers, (2) lock washers, & (2) nutsEA4499-7GU-Bolt Kit 1/2"; Galvanized; Fits 5-9/16" OD pipe; 3" of threads; 1/2" x 7-13/16" x 5-5/8"EA4499-8GU-Bolt 1/2"; Galvanized; Fits 6-5/8" OD pipe; 3-3/4" of threads; 1/2" x 9-1/2" x 6-3/4"EA4499-8GU-Bolt Kit 1/2"; Galvanized; Fits 6-5/8" OD pipe; 3-3/4" of threads; 1/2" x 2-1/16"EA4499-8GU-Bolt Sit 1/2"; Galvanized; Fits 6-5/8" OD pipe; 2-1/2" of threads; 5/8" x 4" x 2-1/16"EA4485GU-Bolt Sit 1/2"; Galvanized; Fits 2-3/8" OD pipe; 2" of threads; 5/8" x 4 1/2" x 2 5/8"EA4485-GU-Bolt 5/8"; Galvanize	4499G	U-Bolt 1/2"; Galvanized; Fits 3-1/2" OD pipe; 3" of threads; 1/2" x 5-13/16" x 3-9/16"	EA	0.62
(2) lock washers, & (2) nuts         4499-3G       U-Bolt 1/2"; Galvanized; Fits 4" OD pipe; 2-3/4" of threads; 1/2" x 5-3/8" x 4-1/8"       EA         (4499-3G-50       U-Bolt 1/2"; Galvanized; Fits 4" OD pipe; Includes economical bulk packed U-Bolt, flat washers, lock washers, & nuts       EA         (4499-3G-KIT       U-Bolt Kit 1/2"; Galvanized; Fits 4" OD pipe; Includes: (1) U-Bolt, (2) flat washers, (2)       EA         (4499-3G-KIT       U-Bolt Zi 1/2"; Galvanized; Fits 4-1/2" OD pipe; 3" of threads; 1/2" x 6-13/16" x 4-9/16"       EA         (4499-5G       U-Bolt 1/2"; Galvanized; Fits 4-1/2" OD pipe; 3" of threads; 1/2" x 6-13/16" x 4-9/16"       EA         (4499-5G-50       U-Bolt 1/2"; Galvanized; Fits 4-1/2" OD pipe; Includes economical bulk packed U-Bolt, flat washers, lock washers, & nuts       EA         4499-5G-KIT       U-Bolt Kit 1/2"; Galvanized; Fits 4-1/2" OD pipe; Includes: (1) U-Bolt, (2) flat washers, [2) lock washers, & (2) nuts       EA         4499-7G       U-Bolt Kit 1/2"; Galvanized; Fits 5-9/16" OD pipe; 3" of threads; 1/2" x 7-13/16" x 5-5/8"       EA         4499-8G       U-Bolt 1/2"; Galvanized; Fits 6-5/8" OD pipe; 3" of threads; 1/2" x 9-1/2" x 6-3/4"       EA         4499-8G       U-Bolt Kit 1/2"; Galvanized; Fits 6-5/8" OD pipe; 1ncludes: (1) U-Bolt, (2) flat washers, [2) lock washers, & (2) nuts       EA         4499-8G       U-Bolt Kit 1/2"; Galvanized; Fits 6-5/8" OD pipe; 1ncludes: (1) U-Bolt, (2) flat washers, [2) lock washers, & (2) nuts       EA	4499G-50		EA	0.87
4499-3G-50       U-Bolt 1/2"; Galvanized; Fits 4" OD pipe; Includes economical bulk packed U-Bolt, flat washers, lock washers, & nuts       EA         4499-3G-KIT       U-Bolt Kit 1/2"; Galvanized; Fits 4" OD pipe; Includes: (1) U-Bolt, (2) flat washers, (2)       EA         4499-3G       U-Bolt Kit 1/2"; Galvanized; Fits 4-1/2" OD pipe; 3" of threads; 1/2" x 6-13/16" x 4-9/16"       EA         4499-5G       U-Bolt 1/2"; Galvanized; Fits 4-1/2" OD pipe; 3" of threads; 1/2" x 6-13/16" x 4-9/16"       EA         4499-5G-50       U-Bolt 1/2"; Galvanized; Fits 4-1/2" OD pipe; Includes economical bulk packed U-Bolt, flat washers, lock washers, & nuts       EA         4499-5G-KIT       U-Bolt Kit 1/2"; Galvanized; Fits 4-1/2" OD pipe; Includes: (1) U-Bolt, (2) flat washers, EA       EA         4499-5G-KIT       U-Bolt Kit 1/2"; Galvanized; Fits 5-9/16" OD pipe; 3" of threads; 1/2" x 7-13/16" x 5-5/8"       EA         4499-7G       U-Bolt 1/2"; Galvanized; Fits 5-9/16" OD pipe; 3" of threads; 1/2" x 9-1/2" x 6-3/4"       EA         4499-8G       U-Bolt Kit 1/2"; Galvanized; Fits 6-5/8" OD pipe; 3-3/4" of threads; 1/2" x 9-1/2" x 6-3/4"       EA         4499-8G       U-Bolt Kit 1/2"; Galvanized; Fits 2" OD pipe; 2-1/2" of threads; 5/8" x 4" x 2-1/16"       EA         4499-8G       U-Bolt 5/8"; Galvanized; Fits 2" OD pipe; 2" of threads; 5/8" x 4 1/2" x 2 5/8"       EA         4485G       U-Bolt 5/8"; Galvanized; Fits 2-3/8" OD pipe; 2" of threads; 5/8" x 4 1/2" x 2 5/8"       EA	4499G-KIT		EA	0.87
washers, lock washers, & nuts           4499-3G-KIT         U-Bolt Kit 1/2"; Galvanized; Fits 4" OD pipe; Includes: (1) U-Bolt, (2) flat washers, (2) lock washers, & (2) nuts         EA         (1)           4499-5G         U-Bolt 1/2"; Galvanized; Fits 4-1/2" OD pipe; 3" of threads; 1/2" x 6-13/16" x 4-9/16"         EA         (1)           4499-5G         U-Bolt 1/2"; Galvanized; Fits 4-1/2" OD pipe; 3" of threads; 1/2" x 6-13/16" x 4-9/16"         EA         (1)           4499-5G         U-Bolt 1/2"; Galvanized; Fits 4-1/2" OD pipe; Includes economical bulk packed U-Bolt, flat washers, lock washers, & nuts         EA         (2)           4499-5G-KIT         U-Bolt Kit 1/2"; Galvanized; Fits 4-1/2" OD pipe; Includes: (1) U-Bolt, (2) flat washers, (2) lock washers, & (2) nuts         EA         (2)           4499-7G         U-Bolt 1/2"; Galvanized; Fits 5-9/16" OD pipe; 3" of threads; 1/2" x 7-13/16" x 5-5/8"         EA         (2)           4499-8G         U-Bolt 1/2"; Galvanized; Fits 6-5/8" OD pipe; 3-3/4" of threads; 1/2" x 9-1/2" x 6-3/4"         EA         (2)           4499-8G         U-Bolt Kit 1/2"; Galvanized; Fits 6-5/8" OD pipe; 3-3/4" of threads; 1/2" x 9-1/2" x 6-3/4"         EA         (2)           4499-8G         U-Bolt Kit 1/2"; Galvanized; Fits 2" OD pipe; 2-1/2" of threads; 5/8" x 4" x 2-1/16"         EA         (2)           4485G         U-Bolt 5/8"; Galvanized; Fits 2-3/8" OD pipe; 2" of threads; 5/8" x 4 1/2" x 2 5/8"         EA         (2) <td>4499-3G</td> <td>U-Bolt 1/2"; Galvanized; Fits 4" OD pipe; 2-3/4" of threads; 1/2" x 5-3/8" x 4-1/8"</td> <td>EA</td> <td>0.60</td>	4499-3G	U-Bolt 1/2"; Galvanized; Fits 4" OD pipe; 2-3/4" of threads; 1/2" x 5-3/8" x 4-1/8"	EA	0.60
lock washers, & (2) nuts           4499-5G         U-Bolt 1/2"; Galvanized; Fits 4-1/2" OD pipe; 3" of threads; 1/2" x 6-13/16" x 4-9/16"         EA           4499-5G-50         U-Bolt 1/2"; Galvanized; Fits 4-1/2" OD pipe; Includes economical bulk packed U-Bolt, flat washers, lock washers, & nuts         EA           4499-5G-KIT         U-Bolt Kit 1/2"; Galvanized; Fits 4-1/2" OD pipe; Includes: (1) U-Bolt, (2) flat washers, (2) lock washers, & (2) nuts         EA           4499-7G         U-Bolt Kit 1/2"; Galvanized; Fits 5-9/16" OD pipe; 3" of threads; 1/2" x 7-13/16" x 5-5/8"         EA           4499-8G         U-Bolt 1/2"; Galvanized; Fits 6-5/8" OD pipe; 3-3/4" of threads; 1/2" x 9-1/2" x 6-3/4"         EA           4499-8G         U-Bolt Kit 1/2"; Galvanized; Fits 6-5/8" OD pipe; 3-3/4" of threads; 1/2" x 9-1/2" x 6-3/4"         EA           4499-8G         U-Bolt Kit 1/2"; Galvanized; Fits 6-5/8" OD pipe; Includes: (1) U-Bolt, (2) flat washers, (2) lock washers, & (2) nuts         EA           4485-G         U-Bolt S/8"; Galvanized; Fits 2" OD pipe; 2-1/2" of threads; 5/8" x 4" x 2-1/16"         EA           4485-1G         U-Bolt 5/8"; Galvanized; Fits 2-3/8" OD pipe; 2" of threads; 5/8" x 4 1/2" x 2 5/8"         EA           4485-3G         U-Bolt 5/8"; Galvanized; Fits 2-7/8" OD pipe; 2" of threads; 5/8" x 4-1/2" x 3"         EA           4485-312G         U-Bolt 5/8"; Galvanized; Fits 3-1/2" OD pipe; 3" of threads; 5/8" x 5-13/16" x 3-9/16"         EA           4485-312G	4499-3G-50		EA	0.85
4499-5G-50       U-Bolt 1/2"; Galvanized; Fits 4-1/2" OD pipe; Includes economical bulk packed U-Bolt, flat washers, lock washers, & nuts       EA         4499-5G-KIT       U-Bolt Kit 1/2"; Galvanized; Fits 4-1/2" OD pipe; Includes: (1) U-Bolt, (2) flat washers, (2) lock washers, & (2) nuts       EA         4499-7G       U-Bolt 1/2"; Galvanized; Fits 5-9/16" OD pipe; 3" of threads; 1/2" x 7-13/16" x 5-5/8"       EA         4499-8G       U-Bolt 1/2"; Galvanized; Fits 5-9/16" OD pipe; 3" of threads; 1/2" x 9-1/2" x 6-3/4"       EA         4499-8G       U-Bolt 1/2"; Galvanized; Fits 6-5/8" OD pipe; 3-3/4" of threads; 1/2" x 9-1/2" x 6-3/4"       EA         4499-8G       U-Bolt Kit 1/2"; Galvanized; Fits 6-5/8" OD pipe; Includes: (1) U-Bolt, (2) flat washers, (2) lock washers, & (2) nuts       EA         4485G       U-Bolt S/8"; Galvanized; Fits 2" OD pipe; 2-1/2" of threads; 5/8" x 4" x 2-1/16"       EA         4485-1G       U-Bolt 5/8"; Galvanized; Fits 2-3/8" OD pipe; 2" of threads; 5/8" x 4 1/2" x 2 5/8"       EA         4485-3G       U-Bolt 5/8"; Galvanized; Fits 2-7/8" OD pipe; 2" of threads; 5/8" x 4 1/2" x 3"       EA         4485-312G       U-Bolt 5/8"; Galvanized; Fits 3-1/2" OD pipe; 3" of threads; 5/8" x 5-13/16" x 3-9/16"       EA         4485-312G       U-Bolt 5/8"; Galvanized; Fits 3-1/2" OD pipe; 3" of threads; 5/8" x 5-13/16" x 3-9/16"       EA         4485-312G       U-Bolt 5/8"; Galvanized; Fits 3-1/2" OD pipe; 3" of threads; 5/8" x 5-13/16" x 3-9/16"       EA <td>4499-3G-KIT</td> <td></td> <td>EA</td> <td>0.85</td>	4499-3G-KIT		EA	0.85
flat washers, lock washers, & nuts         4499-5G-KIT       U-Bolt Kit 1/2"; Galvanized; Fits 4-1/2" OD pipe; Includes: (1) U-Bolt, (2) flat washers, (2) lock washers, & (2) nuts       EA         4499-7G       U-Bolt 1/2"; Galvanized; Fits 5-9/16" OD pipe; 3" of threads; 1/2" x 7-13/16" x 5-5/8"       EA         4499-8G       U-Bolt 1/2"; Galvanized; Fits 5-9/16" OD pipe; 3" of threads; 1/2" x 7-13/16" x 5-5/8"       EA         4499-8G       U-Bolt 1/2"; Galvanized; Fits 6-5/8" OD pipe; 3-3/4" of threads; 1/2" x 9-1/2" x 6-3/4"       EA         4499-8G-KIT       U-Bolt Kit 1/2"; Galvanized; Fits 6-5/8" OD pipe; Includes: (1) U-Bolt, (2) flat washers, (2) lock washers, & (2) nuts       EA         4485G       U-Bolt 5/8"; Galvanized; Fits 2" OD pipe; 2-1/2" of threads; 5/8" x 4" x 2-1/16"       EA         4485-1G       U-Bolt 5/8"; Galvanized; Fits 2-3/8" OD pipe; 2" of threads; 5/8" x 4 1/2" x 2 5/8"       EA         4485-3G       U-Bolt 5/8"; Galvanized; Fits 2-7/8" OD pipe; 2-1/2" of threads; 5/8" x 4-1/2" x 3"       EA         4485-312G       U-Bolt 5/8"; Galvanized; Fits 3-1/2" OD pipe; 3" of threads; 5/8" x 5-13/16" x 3-9/16"       EA         4485-312G       U-Bolt 5/8"; Galvanized; Fits 3-1/2" OD pipe; 3" of threads; 5/8" x 5-13/16" x 3-9/16"       EA         4485-312G-A307       U-Bolt 5/8"; A307 galvanized; Grade A; Fits 3-1/2" OD pipe; 3" of threads; 5/8" x 5-13/16"       EA	4499-5G	U-Bolt 1/2"; Galvanized; Fits 4-1/2" OD pipe; 3" of threads; 1/2" x 6-13/16" x 4-9/16"	EA	0.75
(2) lock washers, & (2) nuts         4499-7G       U-Bolt 1/2"; Galvanized; Fits 5-9/16" OD pipe; 3" of threads; 1/2" x 7-13/16" x 5-5/8"       EA         4499-8G       U-Bolt 1/2"; Galvanized; Fits 6-5/8" OD pipe; 3-3/4" of threads; 1/2" x 9-1/2" x 6-3/4"       EA         4499-8G       U-Bolt 1/2"; Galvanized; Fits 6-5/8" OD pipe; 3-3/4" of threads; 1/2" x 9-1/2" x 6-3/4"       EA         4499-8G-KIT       U-Bolt Kit 1/2"; Galvanized; Fits 6-5/8" OD pipe; Includes: (1) U-Bolt, (2) flat washers, (2) lock washers, & (2) nuts       EA         4485G       U-Bolt 5/8"; Galvanized; Fits 2" OD pipe; 2-1/2" of threads; 5/8" x 4" x 2-1/16"       EA         4485-1G       U-Bolt 5/8"; Galvanized; Fits 2-3/8" OD pipe; 2" of threads; 5/8" x 4 1/2" x 2 5/8"       EA         4485-3G       U-Bolt 5/8"; Galvanized; Fits 2-7/8" OD pipe; 2-1/2" of threads; 5/8" x 4-1/2" x 3"       EA         4485-312G       U-Bolt 5/8"; Galvanized; Fits 3-1/2" OD pipe; 3" of threads; 5/8" x 5-13/16" x 3-9/16"       EA         4485-312G       U-Bolt 5/8"; Galvanized; Fits 3-1/2" OD pipe; 3" of threads; 5/8" x 5-13/16" x 3-9/16"       EA         4485-312G       U-Bolt 5/8"; Galvanized; Fits 3-1/2" OD pipe; 3" of threads; 5/8" x 5-13/16" x 3-9/16"       EA	4499-5G-50		EA	1.00
4499-8G       U-Bolt 1/2"; Galvanized; Fits 6-5/8" OD pipe; 3-3/4" of threads; 1/2" x 9-1/2" x 6-3/4"       EA         4499-8G-KIT       U-Bolt Kit 1/2"; Galvanized; Fits 6-5/8" OD pipe; Includes: (1) U-Bolt, (2) flat washers, (2) lock washers, & (2) nuts       EA         4485G       U-Bolt 5/8"; Galvanized; Fits 2" OD pipe; 2-1/2" of threads; 5/8" x 4" x 2-1/16"       EA         4485-1G       U-Bolt 5/8"; Galvanized; Fits 2-3/8" OD pipe; 2" of threads; 5/8" x 4 1/2" x 2 5/8"       EA         4485-3G       U-Bolt 5/8"; Galvanized; Fits 2-7/8" OD pipe; 2-1/2" of threads; 5/8" x 4-1/2" x 3"       EA         4485-312G       U-Bolt 5/8"; Galvanized; Fits 3-1/2" OD pipe; 3" of threads; 5/8" x 5-13/16" x 3-9/16"       EA         4485-312G-A307       U-Bolt 5/8"; Galvanized; Grade A; Fits 3-1/2" OD pipe; 3" of threads; 5/8" x 5-13/16" x 5-13/16"       EA	4499-5G-KIT		EA	1.00
4499-8G-KIT       U-Bolt Kit 1/2"; Galvanized; Fits 6-5/8" OD pipe; Includes: (1) U-Bolt, (2) flat washers, (2) lock washers, & (2) nuts       EA         4485G       U-Bolt 5/8"; Galvanized; Fits 2" OD pipe; 2-1/2" of threads; 5/8" x 4" x 2-1/16"       EA         4485-1G       U-Bolt 5/8"; Galvanized; Fits 2-3/8" OD pipe; 2" of threads; 5/8" x 4 1/2" x 2 5/8"       EA         4485-3G       U-Bolt 5/8"; Galvanized; Fits 2-7/8" OD pipe; 2-1/2" of threads; 5/8" x 4-1/2" x 3"       EA         4485-312G       U-Bolt 5/8"; Galvanized; Fits 3-1/2" OD pipe; 3" of threads; 5/8" x 5-13/16" x 3-9/16"       EA         4485-312G-A307       U-Bolt 5/8"; A307 galvanized; Grade A; Fits 3-1/2" OD pipe; 3" of threads; 5/8" x 5-13/16"       EA	4499-7G	U-Bolt 1/2"; Galvanized; Fits 5-9/16" OD pipe; 3" of threads; 1/2" x 7-13/16" x 5-5/8"	EA	1.17
(2) lock washers, & (2) nuts         4485G       U-Bolt 5/8"; Galvanized; Fits 2" OD pipe; 2-1/2" of threads; 5/8" x 4" x 2-1/16"       EA         4485-1G       U-Bolt 5/8"; Galvanized; Fits 2-3/8" OD pipe; 2" of threads; 5/8" x 4 1/2" x 2 5/8"       EA         4485-3G       U-Bolt 5/8"; Galvanized; Fits 2-7/8" OD pipe; 2-1/2" of threads; 5/8" x 4 -1/2" x 3"       EA         4485-312G       U-Bolt 5/8"; Galvanized; Fits 3-1/2" OD pipe; 3" of threads; 5/8" x 5-13/16" x 3-9/16"       EA         4485-312G-A307       U-Bolt 5/8"; Galvanized; Grade A; Fits 3-1/2" OD pipe; 3" of threads; 5/8" x 5-13/16" EA       C		U-Bolt 1/2"; Galvanized; Fits 6-5/8" OD pipe; 3-3/4" of threads; 1/2" x 9-1/2" x 6-3/4"	EA	1.09
4485-1G         U-Bolt 5/8"; Galvanized; Fits 2-3/8" OD pipe; 2" of threads; 5/8" x 4 1/2" x 2 5/8"         EA           4485-3G         U-Bolt 5/8"; Galvanized; Fits 2-7/8" OD pipe; 2-1/2" of threads; 5/8" x 4-1/2" x 3"         EA           4485-312G         U-Bolt 5/8"; Galvanized; Fits 3-1/2" OD pipe; 3" of threads; 5/8" x 5-13/16" x 3-9/16"         EA           4485-312G-A307         U-Bolt 5/8"; A307 galvanized; Grade A; Fits 3-1/2" OD pipe; 3" of threads; 5/8" x 5-13/16" x 5-13/16"         EA	4499-8G-KIT		EA	1.31
4485-3G         U-Bolt 5/8"; Galvanized; Fits 2-7/8" OD pipe; 2-1/2" of threads; 5/8" x 4-1/2" x 3"         EA           4485-312G         U-Bolt 5/8"; Galvanized; Fits 3-1/2" OD pipe; 3" of threads; 5/8" x 5-13/16" x 3-9/16"         EA         (4485-312G-A307)         U-Bolt 5/8"; A307 galvanized; Grade A; Fits 3-1/2" OD pipe; 3" of threads; 5/8" x 5-13/16" x 5-13/16"         EA         (4485-312G-A307)	4485G	U-Bolt 5/8"; Galvanized; Fits 2" OD pipe; 2-1/2" of threads; 5/8" x 4" x 2-1/16"	EA	0.94
4485-312G         U-Bolt 5/8"; Galvanized; Fits 3-1/2" OD pipe; 3" of threads; 5/8" x 5-13/16" x 3-9/16"         EA         C           4485-312G-A307         U-Bolt 5/8"; A307 galvanized; Grade A; Fits 3-1/2" OD pipe; 3" of threads; 5/8" x 5-13/16"         EA         C	4485-1G		EA	N/A
4485-312G-A307 U-Bolt 5/8"; A307 galvanized; Grade A; Fits 3-1/2" OD pipe; 3" of threads; 5/8" x 5-13/16" EA	4485-3G		EA	1.08
	4485-312G		EA	0.95
	4485-312G-A307		EA	0.95



Item #4477G

Typical Application

# For updated information, visit allGfab.com

P: 800.950.7960 | sales@allGfab.com

4485-	4G	U-Bolt 5/8"; Galvanized; Fits 4" OD pipe; 3-3/4" of threads (3-3/8" usable threads); 5/8" x 6-3/8" x 4-1/8"	EA	1.48
4485-	5G	U-Bolt 5/8"; Galvanized; Fits 4-1/2" OD pipe; 4-1/2" of threads; 5/8" x 7" x 4-5/8"	EA	1.62

#### U-Bolts - Square (HW-UBT-SQ)

allG offers Square U-Bolts for your jobsite needs.

Item #	Description	Unit	Wt (lb)
4499-2SG	Square U-Bolt 1/2"; Grade A36 galvanized; Fits 3" square tube; 2" of threads; 1/2" x 4-3/8" x 3-1/8"	EA	0.55
4499-2SG-KIT	Square U-Bolt Kit 1/2"; Grade A36 galvanized; Fits 3" square tube; Includes: (1) square U-Bolt, (2) flat washers, (2) lock washers, & (2) nuts	EA	0.80
4499-2.5SG	Square U-Bolt 1/2"; Grade A36 galvanized; Fits 3-1/2" square tube; 2" of threads; 1/2" x 4-7/8" x 3-5/8"	EA	0.61
4499-2.5SG-KIT	Square U-Bolt Kit 1/2"; Grade A36 galvanized; Fits 3-1/2" square tube; Includes: (1) square U-Bolt, (2) flat washers, (2) lock washers, & (2) nuts	EA	0.82
4499-3SG	Square U-Bolt 1/2"; Grade A36 galvanized; Fits 4" square tube; 1-1/2" of threads; 1/2" x 5-1/2" x 4-1/8"	EA	0.67
4499-3SG-KIT	Square U-Bolt Kit 1/2"; Grade A36 galvanized; Fits 4" square tube; Includes; (1) square U-Bolt, (2) flat washers, (2) lock washers, & (2) nuts	EA	0.95
4477-38-2SG	Square U-Bolt 3/8"; Grade A36 galvanized; Fits 3" square tube; 2" of threads; 3/8" x 4-3/8" x 3-1/8"	EA	0.30

### Nuts - Toggle Wing (HW-NUT-01)

allG offers Toggle Wing Nuts that are used as anchors in hollow walls to support heavy loads.

Item #	Description	Unit	Wt (lb)
4600-14	Toggle Wing Nut; 1/4"; 25/bag	EA	0.02
4600-14-KIT	Toggle Wing Nut Kit; Includes Toggle Wing Nut & 1/4" x 4" stainless steel hex head bolt; 20/bag	EA	0.06
4600-14-BULK	Toggle Wing Nut; 1/4"	EA	0.02
4600-38	Toggle Wing Nut; 3/8"; 10/bag	EA	0.13
4600-12	Toggle Wing Nut; 1/2"; 10/bag	EA	0.17
4600-12-BULK	Toggle Wing Nut; 1/2"	EA	0.17

#### Nuts - Hex (HW-NUT-02)

allG offers Hex Nuts for general applications and used with bolts and washers (sold seperately) of the same finish. The hex nuts are the most commonly used nut.

Item #	Description	Unit	Wt (lb)
4610	Hex Nut; Stainless steel; 1/4"-20; 100/ pack	EA	0.01
4610-316	Hex Nut; Grade 316 stainless steel; 1/4"-20	EA	N/A
4610-28	Hex Nut; 1/4"-28; Stainless steel; 50/ pack	EA	N/A
4610-NL	Hex Nut; Stainless steel; Nylon insert; 1/4"	EA	N/A
4610SB	Hex Nut; Silicon bronze; 1/4"	EA	0.01
4630	Hex Nut; Stainless steel; 5/16"-18; 100/bag	EA	0.01
4620-316	Hex Nut; Grade 316 stainless steel; 3/8"	EA	0.02
4620	Hex Nut; Stainless steel; 3/8"-16; 100/bag	EA	0.02
4620SB	Nut; Silicon bronze; 3/8"	EA	N/A
4650	Hex Nut; Stainless steel; 1/2"; 100/bag	EA	0.04
4660	Hex Nut; Stainless steel; 5/8"	EA	0.07
4670	Hex Nut; Stainless steel; 3/4"	EA	0.12
4620G	Hex Nut; Galvanized standard; 3/8"; 100/bag	EA	0.02
4620G-HD	Hex Nut; Galvanized 2H heavy ASTM A-194; 3/8"	EA	0.04
4650G	Hex Nut; Grade A-563 DH galvanized; 1/2"; 100/bag	EA	0.06
4660G	Hex Nut; 5/8"; Grade A-563 DH galvanized; 50/bag	EA	0.10
4670G	Hex Nut; 3/4"; Grade A-563 DH galvanized; 25/bag	EA	0.19
4675G	Hex Nut; Grade A-563 DH galvanized; 7/8"	EA	0.28
4680	Hex Nut; Stainless steel; 1"	EA	0.40
4680G	Hex Nut; 1"; Grade A-563 galvanized	EA	0.40
4681G	Hex Nut; 1-1/2"-6; Grade 2H galvanized	EA	1.30
4699	1/8" x 1" x 2" Flat Stainless Nut 5/16-18	EA	N/A
4631	Hex Nut; 7/16"-14; Stainless steel; 100/bag	EA	0.03



Item #4499-2.5SG



Item #4600-14





## Hardware



#### Nuts - Stainless Steel Jam (HW-NUT-03)

allG offers Jam Nuts made of stainless steel for general applications. The nuts can be used with bolts of the same finish and threading. They are generally used as a primary nut and can be tightened against the work surface with a heavy or finished hex nut (sold separately) to help prevent loosening. Use with bolts (also sold separately) of the same diameter, threading, and finish.



Iter	m #	Description	Unit	Wt (lb)	
465	51	Jam Nut; Stainless steel; 1/2"; 100/bag	EA	0.03	
466	61	Jam Nut; Stainless steel; 5/8"	EA	0.05	Item #4651

#### Galvanized Chains (HW-CHAIN-01)

allG offers Proof Coil Galvanized Chain that is made from low carbon steel and is an excellent general-purpose chain of standard commercial quality. Grade 30 is frequently used for fabricating towing chains, binding or tie down chains, and logging chains. Imported or Domestic. Do not use for overhead lifting. allG also can provide quick links and chain accessories.

Item #	Description	Unit	Wt (lb)
9028-14	Grade 30 Chain; Galvanized; 1/4"; 141 ft per canister	CASE	0.64
9028-12	Chain; Galvanized; 1/4" x 12" long	EA	0.64
9028-24	Chain; Galvanized; 1/4" x 24" long	EA	1.28
9028-36	Chain; Galvanized; 1/4" x 36" long	EA	1.92
9028-72	Chain; Galvanized; 1/4" x 72" long	EA	3.84
9028-156	Chain; Galvanized; 1/4" x 156"	EA	9.49
9029ZPS-516	Quick Link; Zinc-plated steel; 1,760 lb work load; 5/16"	EA	0.18

#### Studs - Stainless (HW-STUDS)

allG offers Solid Stainless Steel Studs (say that 3 times fast, hahaha) that are used to create a flush head assembly. They feature high torque-out and pushout resistances.

Item #	Description	Unit	Wt (lb)
4400-5	Threaded Stud; Stainless steel; 1/4"-20 x 1/2"	EA	0.01
4400-6	Threaded Stud; Stainless steel; 1/4"-20 x 3/4"	EA	0.01
4400-14-1	Threaded Stud; Allen head; Stainless steel; 1/4"-20 x 1"; 25/bag	EA	N/A
4400-516-12	Threaded Stud; Allen head; Stainless steel; 5/16"-18 x 1/2"; 25/bag	EA	0.01
4400-516-38	Threaded Stud; Stainless steel; 5/16"-18 x 3/8"	EA	0.01
4400-7	Threaded Stud; Stainless steel; 3/8"-16 x 1"	EA	0.02
4400-8	Threaded Stud; Stainless steel; 1/2"-13 x 1-1/4"	EA	0.07
4400-9	Threaded Stud; Stainless steel; 5/8" x 1-7/8"	EA	0.10

### Safety Tips (HW-STIPS)

allG offers Safety Tips to cover all exposed hardware. These tips are extremely flexible with durable protective closures which are ideal for use as thread protectors, dust and moisture seals, pipe and stud end color coding and for masking during painting or plating operations.

Item #	Description	Unit	Wt (lb)
9060-14	Vinyl Safety Tip; 1/4" deep; Black	EA	0.01
9061	Vinyl Safety Tip; 3/8" ID x 1/2" deep; Black	EA	0.01
9060	Vinyl Safety Tip; 7/16" ID x 1/2" deep; Black	EA	N/A





#### Aluminum (HW-ROD-AL)

allG offers Aluminum Thread Rods (aka all-thread, ready rod, and threaded drill rod) that are easy to use with standard nuts and washers for general purpose fastening. Threaded rods are easily cut to a custom length with a metal cutting hacksaw or power band saw.

A4320-4       Threaded Rod; aluminum; 1/2" x 4"       EA       0         A4320-12       Threaded Rod; aluminum; 1/2" x 12" (1')       EA       0         A4320-12       Threaded Rod; aluminum; 1/2" x 12" (1')       EA       0         A4320-18       Threaded Rod; Aluminum; 1/2" x 18" (1.5')       EA       0         A4320-24       Threaded Rod; aluminum; 1/2" x 24" (2')       EA       0         A4320-30       Threaded Rod; Aluminum; 1/2" x 30" (2.5')       EA       0         A4320-36       Threaded Rod; aluminum; 1/2" x 36" (3')       EA       0	Item #	Description	Unit	Wt (lb)
A4320-12         Threaded Rod; aluminum; 1/2" x 12" (1')         EA         0           A4320-18         Threaded Rod; Aluminum; 1/2" x 18" (1.5')         EA         0           A4320-24         Threaded Rod; aluminum; 1/2" x 24" (2')         EA         0           A4320-30         Threaded Rod; Aluminum; 1/2" x 30" (2.5')         EA         0           A4320-36         Threaded Rod; aluminum; 1/2" x 30" (2.5')         EA         0	A4320-212	Threaded Rod; Aluminum; 1/2" x 2-1/2"	EA	0.15
A4320-18         Threaded Rod; Aluminum; 1/2" x 18" (1.5')         EA         0           A4320-24         Threaded Rod; aluminum; 1/2" x 24" (2')         EA         0           A4320-30         Threaded Rod; Aluminum; 1/2" x 30" (2.5')         EA         0           A4320-36         Threaded Rod; aluminum; 1/2" x 36" (3')         EA         0	A4320-4	Threaded Rod; aluminum; 1/2" x 4"	EA	0.07
A4320-24         Threaded Rod; aluminum; 1/2" x 24" (2')         EA         0           A4320-30         Threaded Rod; Aluminum; 1/2" x 30" (2.5')         EA         0           A4320-36         Threaded Rod; aluminum; 1/2" x 36" (3')         EA         0	A4320-12	Threaded Rod; aluminum; 1/2" x 12" (1')	EA	0.20
A4320-30         Threaded Rod; Aluminum; 1/2" x 30" (2.5')         EA         0           A4320-36         Threaded Rod; aluminum; 1/2" x 36" (3')         EA         0	A4320-18	Threaded Rod; Aluminum; 1/2" x 18" (1.5')	EA	0.30
A4320-36 Threaded Rod; aluminum; 1/2" x 36" (3') EA 0	A4320-24	Threaded Rod; aluminum; 1/2" x 24" (2')	EA	0.40
	A4320-30	Threaded Rod; Aluminum; 1/2" x 30" (2.5')	EA	0.50
A4320-72 Threaded Rod; 6061-T6 aluminum; 1/2" x 72" (6') EA 1	A4320-36	Threaded Rod; aluminum; 1/2" x 36" (3')	EA	0.60
	A4320-72	Threaded Rod; 6061-T6 aluminum; 1/2" x 72" (6')	EA	1.08



Aluminum All Threads





Item #4400-7

ICATION P: 800.950.7960 | sales@allGfab.com

#### Brass (HW-ROD-02)

allG offers Brass Threaded Rod (also known as all-thread, ready rod, and threaded drill rod). It is easy to use with standard nuts and washers, and is used for general purpose fastening. Threaded rod can be easily cut to a custom length with a metal cutting hacksaw or power band saw.

Item #	Description	Unit	Wt (lb)
4312-6	Threaded Rod; Brass; 3/8" x 6" (0.5')	EA	0.19
4312-9	Threaded Rod; Brass; 3/8" x 9" (.75')	EA	0.29
4312-12	Threaded Rod; Brass; 3/8" x 12" (1')	EA	0.38
4312-18	Threaded Rod; Brass; 3/8" x 18" (1.5')	EA	0.57
4312-24	Threaded Rod; Brass; 3/8" x 24" (2')	EA	0.76
4312-36	Threaded Rod; Brass; 3/8" x 36" (3')	EA	1.14
4312	Threaded Rod; C360 brass; 3/8" x 72" (6')	EA	2.29
4320-4	Threaded Rod; Brass; 1/2" x 4" (0.33')	EA	0.23
4320-6	Threaded Rod; Brass; 1/2" x 6" (0.5')	EA	0.34
4320-9	Threaded Rod; Brass; 1/2" x 9" (0.75')	EA	0.51
4320-12	Threaded Rod; Brass; 1/2" x 12" (1')	EA	0.68
4320-18	Threaded Rod; Brass; 1/2" x 18" (1.5')	EA	1.02
4320-24	Threaded Rod; Brass; 1/2" x 24" (2')	EA	1.36
4320-30	Threaded Rod; Brass; 1/2" x 30" (2.5')	EA	1.70
4320-36	Threaded Rod; Brass; 1/2" x 36" (3')	EA	2.03
4320	All Thread; C360 brass; 1/2" x 72" (6')	EA	3.45



Brass Threaded Rod



# Hardware

P:800.950.7960 | sales@allGfab.com

#### Galvanized (HW-ROD-01)

allG offers galvanized Threaded Rods that are perfect for most general purpose fastening. These rods are easy to use with standard nuts and washers (sold seperately) and are available in a variety of sizes and lengths.

4310G-312 4310G-4 4310G-6	Threaded Rod; Galvanized; 3/8" x 3-1/2" Threaded Rod; Galvanized; 3/8" x 4"	EA	0.12
4310G-6	Threaded Red: Galvanized: 2/8" x 4"		0.12
	Threaded hod, Galvanized, 5/8 × 4	EA	0.14
	Threaded Rod; Galvanized; 3/8" x 6"	EA	0.14
4310G-612	Threaded Rod; Galvanized; 3/8" x 6-1/2"	EA	0.16
4310G-9	Threaded Rod; Galvanized; 3/8" x 9"	EA	0.22
4310G-10	Threaded Rod; Galvanized; 3/8" x 10"	EA	0.24
4310G-12	Threaded Rod; Galvanized; 3/8" x 12" (1')	EA	0.28
4310G-15	Threaded Rod; Galvanized; 3/8" x 15"	EA	0.36
4310G-18	Threaded Rod; Galvanized; 3/8" x 18" (1.5')	EA	0.60
4310G-24	Threaded Rod; Galvanized; 3/8" x 24" (2')	EA	0.80
4310G-36	Threaded Rod; Galvanized; 3/8" x 36" (3')	EA	0.85
4310G-120	Threaded Rod; Galvanized; 3/8" x 120" (10')	EA	4.00
4375G-6	Threaded Rod; galvanized; 1/2" x 6" (0.5)	EA	0.40
4375G-8	Threaded Rod; Galvanized; 1/2" x 8"	EA	0.50
4375G-10	Threaded Rod; Galvanized; 1/2" x 10"	EA	0.60
4375G-12	Threaded Rod; Galvanized; 1/2" x 12" (1')	EA	0.70
4375G-13	Threaded Rod; Galvanized; 1/2" x 13"	EA	0.57
4375G-15	Threaded Rod; galvanized; 1/2" x 15"	EA	0.68
4375G-18	Threaded Rod; Galvanized; 1/2" x 18" (1.5')	EA	0.79
4375G-24	Threaded Rod; galvanized; 1/2" x 24" (2')	EA	1.40
4375G-36	Threaded Rod; Galvanized; 1/2" x 36" (3')	EA	1.56
4375G	Threaded Rod; Galvanized; 1/2" x 72" (6')	EA	3.12
4325G-4	Threaded Rod; Galvanized; 5/8" x 4"	EA	0.30
4325G-6	Threaded Rod; Galvanized; 5/8" x 6"	EA	0.43
4325G-7	Threaded Rod; Galvanized; 5/8" x 7"	EA	0.48
4325G-8	Threaded Rod; Galvanized; 5/8" x 8"	EA	0.60
4325G-10	Threaded Rod; Galvanized; 5/8" x 10"	EA	0.72
4325G-14	Threaded Rod; Galvanized; 5/8" x 14"	EA	1.00
4325G-24	Threaded Rod; Galvanized; 5/8" x 24" (2')	EA	1.74
4325G-36	Threaded Rod; Galvanized; 5/8" x 36" (3')	EA	2.60
4325G-48	Threaded Rod; Galvanized; 5/8" x 48" (4')	EA	3.50
4325G	Threaded Rod; Galvanized; 5/8" x 72" (6')	EA	4.97
4380G-9	Threaded Rod; galvanized; 3/4" x 9"	EA	1.20
4380G-13	Threaded Rod; galvanized; 3/4" x 13"	EA	1.70
4380G-22	Threaded Rod; galvanized; 3/4" x 22"	EA	2.92
4380G-24	Threaded Rod; galvanized; 3/4" x 24" (2')	EA	3.20
4380G-28	Threaded Rod; galvanized; 3/4" x 28"	EA	3.70
4380G-36	Threaded Rod; galvanized; 3/4" x 36" (3')	EA	4.78
4380G-44	Threaded Rod; galvanized; 3/4" x 44"	EA	5.80
4380G-72	Threaded Rod; Galvanized; 3/4" x 72" (6')	EA	9.55
4380G	Threaded Rod; Galvanized; 3/4" x 144" (12')	EA	14.96
4381G-12	Threaded Rod; Galvanized; 1" x 12" (1')	EA	2.13
4381G-18	Threaded Rod; Galvanized; 1" x 18" (1.5')	EA	3.19
4381G-24	Threaded Rod; Galvanized; 1" x 24" (2')	EA	4.26
4381G-30	Threaded Rod; Galvanized; 1" x 30" (2.5')	EA	5.30
4381G-36	Threaded Rod; Galvanized; 1" x 36" (3')	EA	6.39
4381G-120	Threaded Rod; Galvanized; 1" x 120" (10')	EA	2.13
4382G-12	Threaded Rod; Galvanized (ASTM F1554 gr55); 1-1/2" x 12'	EA	N/A



Galvanized Threaded Rods

### Hardware

#### Nylon (HW-ROD-04)

allG offers Nylon Threaded Rod that allow for fast assembly and disassembly. Nylon is suitable when non-conductivity, corrosion resistance, and cost are important considerations. Coarse threads are better for brittle materials, and will assemble and disassemble more quickly than fine threads.

Item #	Description	Unit	Wt (lb)
4313	Threaded Rod; Nylon; 1/4"-20 x 48" (4')	EA	0.09
4314-4.5	Threaded Rod; Nylon; 3/8" x 4"	EA	0.02





allG offers Stainless Steel Threaded Rod (also known as all-thread, ready rod, and threaded drill rod). It is easy to use with standard nuts and washers and is used for general purpose fastening. Threaded rod can be easily cut to a custom length with a metal cutting hacksaw or power band saw.

Item #	Description	Unit	Wt (lb)
4310-1.5	Threaded Rod; Grade 304 stainless steel; 3/8" x 1-1/2"	EA	0.04
4310-1.75	Threaded Rod; Grade 304 stainless steel; 3/8" x 1-3/4"	EA	0.05
4310-3	Threaded Rod; Grade 304 stainless steel; 3/8" x 3"	EA	0.07
4310-6	Threaded Rod; Grade 304 stainless steel; 3/8" x 6"	EA	0.18
4310-7	Threaded Rod; Grade 304 stainless steel; 3/8" x 7"	EA	0.18
4310-9	Threaded Rod; Grade 304 stainless steel; 3/8" x 9"	EA	0.26
4310-10	Threaded Rod; Grade 304 stainless steel; 3/8" x 10"	EA	0.26
4310-12	Threaded Rod; Grade 304 stainless steel; 3/8" x 12" (1')	EA	0.31
4310-15	Threaded Rod; Grade 304 stainless steel; 3/8" x 15"	EA	0.44
4310-16	Threaded Rod; Grade 304 stainless steel; 3/8" x 16"	EA	0.47
4310-18	Threaded Rod; Grade 304 stainless steel; 3/8" x 18" (1.5')	EA	0.53
4310-24	Threaded Rod; Grade 304 stainless steel; 3/8" x 24" (2')	EA	0.71
4310-36	Threaded Rod; Grade 304 stainless steel; 3/8" x 36" (3')	EA	1.06
4310	Threaded Rod; Grade 304 stainless steel; 3/8" x 72" (6')	EA	1.80
4315-1.63	Threaded Rod; Grade 304 stainless steel; 1/2"-13 x 1-5/8"	EA	0.08
4315-3	Threaded Rod; Grade 304 stainless steel; 1/2"-13 x 3"	EA	0.16
4315-4	Threaded Rod; Grade 304 stainless steel; 1/2"-13 x 4"	EA	0.21
4315-4.5	Threaded Rod; Grade 304 stainless steel; 1/2"-13 x 4-1/2"	EA	0.24
4315-5	Threaded Rod; Grade 304 stainless steel; 1/2"-13 x 5"	EA	0.26
4315-6	Threaded Rod; Grade 304 stainless steel; 1/2"-13 x 6"	EA	0.31
4315-9	Threaded Rod; Grade 304 stainless steel; 1/2"-13 x 9"	EA	0.47
4315-12	Threaded Rod; Grade 304 stainless steel; 1/2"-13 x 12" (1')	EA	0.63
4315-15	Threaded Rod; Grade 304 stainless steel; 1/2"-13 x 15"	EA	0.84
4315-18	Threaded Rod; Grade 304 stainless steel; 1/2"-13 x 18" (1.5')	EA	0.94
4315-24	Threaded Rod; Grade 304 stainless steel; 1/2"-13 x 24" (2')	EA	1.25
4315-30	Threaded Rod; Grade 304 stainless steel; 1/2"-13 x 30" (2.5')	EA	1.57
4315-36	Threaded Rod; Grade 304 stainless steel; 1/2"-13 x 36" (3')	EA	1.88
4315-42	Threaded Rod; Grade 304 stainless steel; 1/2"-13 x 42"	EA	2.19
4315	Threaded Rod; Grade 304 stainless steel; 1/2"-13 x 72" (6')	EA	3.19
4325-6	Threaded Rod; Grade 304 stainless steel; 5/8" x 6"	EA	0.49
4325-12	Threaded Rod; Grade 304 stainless steel; 5/8" x 12" (1')	EA	0.61
4325-18	Threaded Rod; Grade 304 stainless steel; 5/8" x 18" (1.5')	EA	1.47
4325-24	Threaded Rod; Grade 304 stainless steel; 5/8" x 24" (2')	EA	1.96
4325	Threaded Rod; Grade 304 stainless steel; 5/8" x 36" (3')	EA	2.94
4380-72	Threaded Rod; Stainless steel; 3/4" x 72" (6')	EA	N/A

Nylon Threaded Rod

Stainless Steel Threaded Rod

Hardware

necessary.

Description

Description

Item #

4510

4512

4512-2

Item #



P: 800.950.7960 | sales@allGfab.com

### Yellow Zinc (HW-ROD-YZ)

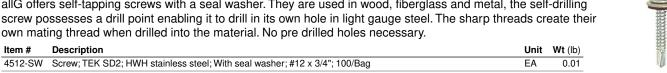
allG offers galvanized Threaded Rods that are perfect for most general purpose fastening. These rods are easy to use with standard nuts and washers (sold seperately) and are available in a variety of sizes and lengths.

Item #	Description	Unit	Wt (lb)
4315YZ	Threaded Rod; Zinc dichromate (yellow); 1/2" x 72" (6')	EA	0.54
4325YZ	Threaded Rod; Zinc dichromate (yellow); 5/8" X 72" (6')	EA	6.60

Yellow Zinc Threaded Rod



Item# 4510



Item# 4512-SW

# Stainless Steel Self-Drilling Hex (HW-SCR-03)

Stainless Steel Self-Tapping Hex (HW-SCR-01)

Screw: TEK SD2: HWH stainless steel: #12 x 2"

Tek Screw; HWH stainless steel; SD2; #10 x 1/2"; 100/bag

Screw; TEK SD2; HWH stainless steel; #12 x 3/4"; 100/bag

Stainless Steel Self-Tapping Hex with Seal Washer (HW-SCR-02)

own mating thread when drilled into the material. No pre drilled holes necessary.

4512-SW Screw; TEK SD2; HWH stainless steel; With seal washer; #12 x 3/4"; 100/Bag

allG offers self-drilling hex screws that are ideal for projects that require metal on metal fastening applications. The engineered drill-point and flute removes tapping refuse and sizes holes for threads.

allG offers self-tapping screws with a seal washer. They are used in wood, fiberglass and metal, the self-drilling

Item #	Description	Unit	Wt (lb)
4513	Screw; Structural steel drilling tap; HWH stainless steel; #4 point; #12-24 x 1-1/4"; 100/bag	EA	0.01
4514	Screw; Structural steel drilling tap; HWH stainless steel; #5 point; #12-24 x 1-1/2"; 100/bag	EA	0.01

#### Stainless Steel A-Point Hex (HW-SCR-04)

allG offers A-Point Hex Screws that are used for directly fastening into wood surfaces. A-Point screws can be used in masonry applications. The length of an A-Point screw is measured from the underhead bearing surface to the tip of the screw.

Item #	Description	Unit	Wt (lb)
4515-1	A-Point Screw; HWH 410SS Stainless Steel; #10 x 1/2"; 100/bag	EA	0.01
4515	A-Point Screw; HWH 410SS stainless steel; #10 x 3/4"; 100/bag	EA	0.01
4517	A-Point Screw; HWH 410SS Stainless Steel; #10 x 1"; 100/bag	EA	0.01
4519	A-Point Screw; HWH 410SS stainless steel; #10 x 1-1/2"; 100/bag	EA	0.01
4520	A-Point Screw; HWH 18-8 stainless steel; hex head no washer; #14 x 1-1/4"; 100/bag	EA	0.01
4522	A-Point Screw; HWH 18-8 stainless steel; Slotted; #10 x 1-1/2"; 100/bag	EA	0.01



Item# 4513



Item# 4515-1

allG offers Self-Tapping Hex Screws, also known as sheet metal screws, that are highly versatile. They are used in wood, fiberglass and metal, the self-drilling screw possesses a drill point enabling it to drill in its own hole in light gauge steel. The sharp threads create their own mating thread when drilled into the material. No pre drilled holes Unit Wt (lb) 0.01

> Unit Wt (lb) EA 0.01

0.01

0.02

EA

EA

EA

### Stainless Steel A-Point Phillips Pan (HW-SCR-05)

allG offers A-Point Phillips pan screws, also known as tapping screws. They are highly versatile - used in wood, fiberglass and metal, the sharp thread draws material together. Made from hardened steel, the threads create their own mating thread in pre- drilled holes.

Item #	Description	Unit	Wt (lb)	
4518	Phillips Pan Screw; HWH stainless steel; A-Point; #8 x 1"; 100/bag	EA	0.01	
4520-PH	Sheet Metal Pan Head Screw; Non-magnetic stainless steel; Washers sold separately; #14 x 1-1/4"; 50/bag	EA	0.01	-
				Item# 4518

## Stainless Steel A-Point Phillips Flathead (HW-SCR-06)

allG offers A-Point Phillips flathead screws. They are generally for use in wood applications. Wood screws with flat heads are chosen for their lack of head height. The flat head will drill into the surface leaving the head of the fastener flat with the material surface. This function gives a clean finished appearance also aiding to applications where a protruding head is unacceptable.

#### Drywall (HW-SCR-07)

allG offers coarse drywall screws that have a phosphate black/dark grey color plating and no sheen. Perfect for any drywall need!

Item #	Description	Unit	Wt (lb)
4500-6114	Drywall Screw; #6 x 1-1/4"; Coarse thread; Phillips head; 250/ bag (bag cannot be broken)	BAG	1.00
4500-8212	Drywall Screw; #8 x 2-1/2" long; Coarse thread; Phillips head; 1 lb box; (Sold by the box)	BOX	1.00
4500-83	Drywall Screw; #8 x 3" long; Coarse thread; Phillips head; 1 lb box (Sold by the box)	BOX	1.00

#### Washers - Flat (HW-WSH-01)

allG offers Flat Washers that are generally used in applications with nuts and bolts. The washer provides a greater bearing surface which helps prevent a nut or bolt head from tearing through the material. They are commonly used in decks and fence building.

Item #	Description	Unit	Wt (lb)
4710	Washer; Flat; Stainless steel; 1/4" x 5/8" OD; 100/bag	EA	0.01
4730	Flat Washer; Stainless steel; 5/16" x 3/4" OD; 100/bag	EA	0.01
4722	Flat Washer; Stainless steel; 3/8" x 0.6370" OD; 100/bag	EA	0.01
4720	Flat Washer; Stainless steel; 3/8" x 7/8" OD; 100/bag	EA	0.01
A4720	Flat Washer; Aluminum; 3/8" x 1" OD	EA	0.01
4750	Flat Washer; Stainless steel; 1/2" x 1-1/4" OD; 100/bag	EA	0.02
4760	Flat Washer; Stainless steel; 5/8" x 1-1/2" OD	EA	0.03
4770	Flat Washer; Stainless steel; 3/4" x 1-3/4" OD	EA	0.06
4720G	Flat Washer; USS galvanized steel; 3/8" x 1" OD; 100/bag	EA	0.01
4750G	Flat Washer; F-436 galvanized steel; 1/2" x 1-1/16" OD; 100/bag	EA	N/A
4760G	Flat Washer; F-436 galvanized steel; 5/8" x 1-5/16" OD; 25/bag	EA	0.04
4761G	5/8" x 1-3/4" F-844 Galvanized Flat Washer - I.D. 11/16"	EA	0.07
4770G	Flat Washer; F-436 galvanized steel; 3/4" x 1-1/2" OD	EA	0.04
4720-316	Flat Washer; Grade 316 stainless steel; 3/8" x 7/8" OD	EA	0.01
4720BR	Flat Washer; Brass; 3/8" x 7/8" OD	EA	0.01
4780G	Flat Washer; F-436 galvanized steel; 1" x 2" OD	EA	N/A



Item# 4524

Item #4500-6114





221

# Hardware



#### Washers - Specialty Sealing (HW-WSH-02)

allG offers Specialty Washers used in applications with nuts and bolts or screws. The neoprene flat washer provides a bearier to seal out liquids and gas. Nylon washers are combined with bolts (sold separately) to help distribute tension and load. The silicon bronze washer provides a non-corrosive assembly; typically used for marine construction and in applications for liquid handling and sewage disposal equipment.





ltem #4728

ltem #4717

Description	Unit	Wt (lb)
Flat Washer; Neoprene; 3/8" x 1-1/2" OD	EA	0.02
Flat Washer; Silicon bronze; 3/8"	EA	N/A
Lock Washer; Silicone bronze; 3/8"	EA	0.01
Flat Washer; Neoprene; 1/2" x 2" OD; 100/bag	EA	0.02
Flat Washer; Silicon bronze; 1/4"	EA	0.01
Lock Washer; Silicone bronze; 1/4"	EA	0.01
Bonded Sealing Washer; Stainless steel/neoprene; #12 x 9/16"; Fits ALT part #4512-1; 500/bag	EA	0.01
	Description         Flat Washer; Neoprene; 3/8" x 1-1/2" OD         Flat Washer; Silicon bronze; 3/8"         Lock Washer; Silicone bronze; 3/8"         Flat Washer; Neoprene; 1/2" x 2" OD; 100/bag         Flat Washer; Silicon bronze; 1/4"         Lock Washer; Silicone bronze; 1/4"         Bonded Sealing Washer; Stainless steel/neoprene; #12 x 9/16"; Fits ALT part #4512-1;	DescriptionUnitFlat Washer; Neoprene; 3/8" x 1-1/2" ODEAFlat Washer; Silicon bronze; 3/8"EALock Washer; Silicone bronze; 3/8"EAFlat Washer; Neoprene; 1/2" x 2" OD; 100/bagEAFlat Washer; Silicon bronze; 1/4"EALock Washer; Silicone bronze; 1/4"EABonded Sealing Washer; Stainless steel/neoprene; #12 x 9/16"; Fits ALT part #4512-1;EA

#### Washers - Fender (HW-WSH-04)

allG offers Fender Washers which are useful in sheet metal, plumbing, electrical, and other applications; compatible with 1/2" inner diameter stainless steel nuts and bolts (sold seperately).

Item #	Description	Unit	Wt (lb)
4711	Fender Washer; Stainless steel; 1/4" x 1" OD; 100/bag	EA	0.01
4711-112	Fender Washer; 18/8 stainless steel; 1/4" x 1-1/2" OD; 100/bag	EA	N/A
4721-114	Fender Washer; Stainless steel; 3/8" x 1-1/4" OD; 100/bag	EA	0.01
4721	Washer; fender; stainless steel; 3/8" x 1-1/2" OD; 100/bag	EA	0.01
4731	Fender Washer; Stainless steel; 5/16" x 1-1/2" OD	EA	0.02
4751	Washer; fender; stainless steel; 1/2" x 2" OD; 100/bag	EA	0.05
4751-3	Washer; fender; stainless steel; 1/2" x 3" OD; 0.06 thick	EA	0.12
4751-4	Fender Washer; Stainless steel; 1/2" x 4" OD; 0.06 thick	EA	0.14
4781	Washer; fender; stainless steel; 1" x 3" OD	EA	0.10
4720FG	Fender Washer; Galvanized; 3/8" x 1-5/8" OD x 1/16" thick; 50/bag	EA	0.03
4751G	Washer; fender; galvanized; 1/2" x 2" OD; 11 ga thick; 50/bag	EA	0.07

#### Washers - Lock (HW-WSH-05)

allG offers Lock Washers designed for even load distribution and grip material surface to help prevent loosening.

Item #	Description	Unit	Wt (lb)
4714	Lock Washer; Stainless steel; 1/4"; 100/bag	EA	0.01
4724	Lock Washer; Stainless steel; 3/8"; 100/bag	EA	0.01
4734	Lock Washer; Stainless steel; 5/16"; 100/bag	EA	0.01
4754	Lock Washer; Stainless steel; 1/2"; 100/bag	EA	0.01
4764	Lock Washer; Stainless steel; 5/8"	EA	0.02
4774	Lock Washer; Stainless steel; 3/4"	EA	0.04
4724G	Lock Washer; F-844 galvanized; 3/8"; 100/bag	EA	0.01
4754G	Lock Washer; F-844 galvanized; 1/2"; 100/bag	EA	0.02
4764G	Lock Washer; F-844 galvanized; 5/8"; 25/bag	EA	0.03
4774G	Lock Washer; F-844 galvanized; 3/4"	EA	0.04
4784G	Washer; lock; F-844 galvanized; 7/8"	EA	N/A
4785G	1" Galvanized Split Lockwasher	EA	0.09



Item #4711

Item #4714

#### Washers - Star Lockwasher with External Teeth (HW-WSH-07)

allG offers Star Lockwashers used in applications with nuts and bolts (sold separately). The splits in the lock washer provide a more uniform load distribution and grips the material surface to prevent loosening during vibration.

Item #	Description	Unit	Wt (lb)
4709PB	Star Lock Washer; 3/16"; Phosphorous bronze	EA	N/A
4715	Star Lock Washer; Stainless steel; External teeth; 1/4"; 100/bag	EA	0.01
4715PB	Star Lockwasher; 1/4; Phosphorous bronze; External teeth	EA	N/A
4732	Star Lockwasher; 5/16"; Stainless steel; External teeth	EA	0.01
4725	Star Lockwasher; 3/8"; Stainless steel; External teeth; 100/bag	EA	0.01
4755	Star Lock Washer; 1/2"; Stainless steel; External teeth	EA	0.01



Item #4715

#### Washers - Stainless Steel Belleville (HW-WSH-08)

allG offers Belleville Washers typically used as springs, or to apply a pre-load or flexible quality to a bolted joint or bearing.

Description	Unit	Wt (lb)
Belleville Washer; Stainless steel; 1/4" x 1/2" OD; 0.022 thick	EA	0.01
Belleville Washer; Stainless steel; 3/8" x 3/4" OD; 0.028 thick; 100/bag	EA	0.01
Belleville Washer; Stainless steel; 1/2" x 1-1/4" OD; 0.125 thick	EA	0.03
	Belleville Washer; Stainless steel; 1/4" x 1/2" OD; 0.022 thick Belleville Washer; Stainless steel; 3/8" x 3/4" OD; 0.028 thick; 100/bag	Belleville Washer; Stainless steel; 1/4" x 1/2" OD; 0.022 thick       EA         Belleville Washer; Stainless steel; 3/8" x 3/4" OD; 0.028 thick; 100/bag       EA

#### Washers - Stainless Steel Fender Angled (HW-WSH-09)

allG offers Stainless Steel Fender Angled Washers that are useful for sheet metal-, plumbing-, electrical- and other applications; compatible stainless-steel nuts and bolts (not included).

Item #	Description	Unit	Wt (lb)	
4751-30	Washer; fender; stainless steel; 1/2" x 2" OD; 0.062 thick; bent 30 degrees	EA	0.05	
4751-60	Fender Washer; Stainless steel; 1/2" x 2" OD; 0.062 thick; Bent 60 degrees	EA	0.05	Item# 4751-30
4751-90	Washer; fender; stainless steel; 1/2" x 2" OD; 0.062 thick; bent 90 degrees	EA	0.05	

#### Washers - Stainless Steel Dragon Tooth (HW-WSH-10)

allG offers Dragon Tooth Washers made of stainless steel. The 'teeth' penetrate aluminum and copper surfaces, enabling copper-to-aluminum connections to be made in a bolted joint without the use of inhibiting compounds. These washers also accommodate the difference in dissimilar metals between copper and aluminum and enhance the efficiency of bolted grounding connections. (1" OD)

Item #	Description	Unit	Wt (lb)
4753-14	Dragon Tooth Washer; Stainless steel; 1/4"	EA	0.01
4753-516	Dragon Tooth Washer; Stainless steel; 5/16"	EA	0.01
4753-38	Dragon Tooth Washer; Stainless steel; 3/8"	EA	0.01
4753-12	Dragon Tooth Washer; Stainless steel; 1/2"	EA	0.01

#### Washers- Square (HW-WSH1)

allG offers Square Washers designed to limit stress on contacting parts. These washers are useful for reducing noise, vibration, and electrical current.

Item #	Description	Unit	Wt (lb)
2194-38	Square Washer; Galvanized; 7/16" hole; 1/4" thick x 1-5/8" x 1-5/8"; Fits up to 3/8" bolts	EA	0.20
2194-12	Square Washer; Galvanized; 9/16" hole; 1/4" thick x 1-5/8" x 1-5/8"; Fits up to 1/2" bolts	EA	0.20
2194-SWB-12	Square Washer; Bare steel; 1/2" hole; 1/4" thick x 1-1/2" x 1-1/2"	EA	0.14

#### Washers - Lead (HW-WSH5)

allG offers Lead Washers for your jobsite needs.

Item #	Description	Unit	Wt (lb)
4759	Washer; lead; 1/2" x 1-3/4" OD	EA	0.06
4759-38	Washer; Lead; 3/8" x 1-3/4" OD	EA	0.06

Item #4759



Item #2194-38



Item #4753-14







229

# Hardware



#### Anchors - Drop-in (HW-ANCR-03)

allG offers Drop-in Anchors for heavy-duty and overhead applications in concrete and stone (requires setting tool sold separately).

Item #	Description	Unit	Wt (lb)
4819	Drop-In Anchor; zinc plated; requires 3/8" dia hole; includes setting tool; 1/4" x 1"; 100/box	EA	0.03
4820	Drop-In Anchor; Zinc plated; Requires 1/2" dia hole; Includes setting tool; 3/8" x 1-9/16"; 100/box	EA	0.06
4820HD	Drop-In Anchor; Heavy duty Carbon steel; Requires 1/2" dia hole; Includes setting tool; 3/8" x 1-9/16"; 50/box	EA	0.01
4830	Drop-In Anchor; Zinc plated; Requires 5/8" dia hole; Includes setting tool; 1/2" x 2"; 50/box	EA	0.12
4830HD	Drop-In Anchor; 1/2" x 2"; Carbon steel; Heavy duty; Requires 5/8" diameter hole; Includes setting tool; 50/box	EA	0.02
4832	Drop-In Anchor; Zinc plated; Requires 3/4" dia hole; Includes setting tool; 5/8" x 2-1/2"; 25/box	EA	0.35
4819-1	Drop-In Anchor Setting Tool; 1/4"	EA	0.02
4821	Drop-In Anchor Setting Tool; 3/8"	EA	0.02
4831	Drop-In Anchor Setting Tool; 1/2"	EA	0.01
4830-KIT	Drop-in Anchor Kit; 1/2"; kit of (4) includes: 1/2" drop-in anchors, 1/2" x 1-1/2" stainless bolts, & 1/2" stainless lock washers	EA	1.00
4832-1	Drop-In Anchor Setting Tool; 5/8"	EA	N/A



Item# 4819



ltem# 4831

#### Anchors - Masonry (HW-ANCR-06)

allG offers a Stainless Steel Hammer Drive Anchors with a relatively tamperproof mushroom head anchor for use in concrete, brick, stone, etc.

Item #	Description	Unit	Wt (lb)
4851	Masonry Anchor; Stainless steel; Hammer drive; Nail in; 1/4" x 1"; 100/box	EA	0.02
4857	Masonry Anchor; Stainless steel; Hammer drive; Nail in; 1/4" x 2"; 100/box	EA	0.03
4806	Masonry Anchor; Zinc plated; Hammer drive; Nail in; 3/16" x 7/8"; 100/box	EA	0.01
4850-6	Nail-In Anchor Setting Tool; 6"; For use with a hammer drill	EA	N/A

#### Anchors - Zap-In (HW-ANCR-07)

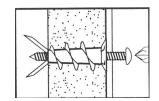
allG offers zap-In anchors that use #8 screws at least 3/4" long, and wall board 3/8" - 1" thick. Made in the USA.

Item #	Description	Unit	Wt (lb)
4840	Zap-In Anchor; Zinc; Uses #8 screw; 1-5/16 OAL"; 100/box	EA	0.01





ltem# 4851



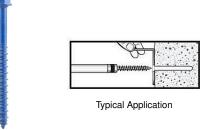
Typical Application

Item# 4840

#### Anchors - Concrete Anchor (HW-ANCR-08)

allG offers Tapcon Concrete Anchors which feature fast installation; drill a hole and drive an anchor. They also replace small-diameter expansion anchors, plugs, and screws in light to medium duty applications; are reversible and removable; and no inserts are required. These concrete anchors can be installed close to the edge of concrete, and have a thread design resulting in increased pullout values and lower installation torques.

Item #	Description	Unit	Wt (lb)
4805	Masonry Screw Anchor; Carbon steel with blue stalgard coating; Hex washer head; 1/4" x 2-3/4"; 100/pack	PK	2.60



Item #4805

#### Anchors - Sleeve (HW-ANCR-09)

allG offers stainless steel, hex, Sleeve Anchors constructed of high quality stainless steel parts. Each part is assembled into a complete ready-to-use anchor. The anchor consists of a threaded stud with an outwardly flared cone-shaped end. A tubular expander sleeve is assembled over the stud and butted against the small diameter of the cone. A washer and hex nut are then assembled on the stud to complete the anchor.

Item #	Description	Unit	Wt (lb)
4819-138	Sleeve Anchor; hex nut; stainless steel; 1/4" x 1-3/8"	EA	0.05
4822	Sleeve Anchor; Hex nut; Stainless steel; 3/8" x 1-7/8"	EA	0.06

#### Anchors - Plastic (HW-ANCR-10)

allG offers Plastic Anchors that are a light-duty, low-cost fastener which work in a wide variety of base materials including poured concrete, block, brick, stone, sheet rock, stucco, and mortar. They are great for a variety of applications including conduit straps and lightweight hardware.

Item #	Description	Unit	Wt (lb)
4810-68-34	Plastic Anchor; Conical; Blue; #6 - 8 x 3/4"; 100/box	EA	0.05
4810-810-78	Plastic Anchor; Conical; #8-10 x 7/8"; 100/box	EA	0.10
4810-1012-1	Plastic Anchor; Conical; Blue; #10-12 x 1"; 100/box	EA	0.10
4810-1	Plastic Anchor; Conical; Blue; #14-16 x 1-3/8"; 100/box	BOX	0.01

#### Anchors - Lead (HW-ANCR-11)

allG offers Lead Anchors that are designed for use in concrete, brick, or block. Lead screw anchors are designed for light duty fastening and are easy to install using the corresponding sheet metal screw to expand the lead screw anchor in the base material. The lead screw anchor/shield is made from a rust resistant zamac material.

Item #	Description	Unit	Wt (lb)
4812	Lead Anchor; Wood screw; 5/16" drill; #10-14 x 1"	EA	0.02

#### Anchors - Wedge (HW-ANCR-12)

allG offers stainless steel Wedge Anchors that are used for heavy-duty fastening applications where high pullout values are required. The anchor and the hole diameter are the same, simplifying anchor installation. The advanced design of the collar, with three protruding prongs to grip the interior of the hole, reduces the liklihood of the anchor "spinning" during installation. In addition, the hole depth is not critical, as the wedge is non-bottom bearing, although the hole must be at least as deep as its minimum embedment depth.

Item #	Description	Unit	Wt (lb)
4822-334	Wedge Anchor; Grade 304 stainless steel; 3/8" x 3-3/4"	EA	0.14
4822-12512 Wedge Anchor; Grade 304 stainless steel; 1/2" x 5-1/2"; 25/box		EA	0.30
4822-12512-KIT Wedge Anchor Kit; Grade 304 stainless steel; Includes (4) 1/2" x 5-1/2", nuts, & washers		KIT	1.35
4822-34512CS	Wedge Anchor; Carbon steel; 3/4" x 5-1/2"; 20/pack	PK	8.10
4832HD-WA-6	Hilti Wedge Anchor; 5/8" x 6"	BOX	0.40
4837	Wedge Anchor; Carbon steel; 3/8" x 3-3/4"; 50/box	EA	6.00
4838	Wedge Anchor; Zinc-plated steel; 1/2" x 5-1/2"; 25/box	BOX	0.31

#### Nails (HW-NAIL)

allG offers all-around general purpose structural nails. They are the recommended first choice for construction of permanent wood foundations by the American Plywood Association.

Item #	Description	Unit	Wt (lb)
4910	Nail; Grade 304 stainless steel; 4D; 1-1/2" x #12; 250/box/bag (1 lb)	LB	1.00

Item #4810-1012-1



Item# 4812







Item #4822

1. The second second

Item #4910

Hardware

Hardware

# For updated information, visit allGfab.com



P: 800.950.7960 | sales@allGfab.com

#### Hardware Kits (HW-KITS)

allG offers Hardware Kits that are perfect to have on hand at any jobsite!

Item #	Description	Unit	Wt (lb)
4427-KIT	Compression Lug Hardware Kit; For 3/8" holes; Bucket of (250) of each: 3/8" x 1-1/4" stainless bolts, 3/8" stainless nuts, 3/8" stainless lock washers, 3/8" stainless flat washers	BOET	18.30
4403-KIT	Compression Lug Hardware Kit; For 1/4" holes; Bucket of 250 each of: 1/4" x 1" stainless bolts, 1/4" stainless nuts, 1/4" stainless lock washers, 1/4" stainless flat washers	BOET	7.43



Item #4427-KIT

#### Shackles (LP-OVHD-SHACKLE)

Thimbles (LP-OVHD-THIMBLE)

applications. Made in the USA.

Description

Item #

4894-38G

4894-12G

4894-58G

4894-34G

allG offers Screw & Bolt Pin Anchor Shackles that are heat-treated and have loads based on a safety factor of 6-to-1. The size, working load limit, and trademark are permanently marked on all shackles.

Item #	Description	Unit	Wt (lb)
4891-12G-BP	Crosby Shackle; 1/2" galvanized; Screw pin type; 2-ton work load limit	EA	0.77
4891-58G-BP	Crosby Shackle; Galvanized; 5/8"; Screw pin; 3.25 ton work load limit	EA	1.51
4891-34G-BP	Crosby Shackle; Galvanized; 3/4"; Screw pin; 4.75 ton work load limit	EA	2.46
4891-38G-SPIM	Screw Pin Safety Anchor Shackle; Galvanized; 3/8"; 1 ton work load limit	EA	0.30





Bolt Pin Shackles

Unit Wt (lb)

0.09

0.17

0.30

0.40

EA

EA

FA

EA

Screw Pin Shackles



Item #4894-34G



Item #4893-12G

# Eye Nuts (LP-OVHD-EYENUT)

allG offers Drop Forged Eye Nuts with loads based on a safety factor of 5-to-1. They are drilled and tapped standard. Made in the USA.

allG offers Wire Rope Thimbles that have a galvanized finish and are recommended for light duty

Wire Rope Thimble; 3/8"; Galvanized; Standard duty open pattern; MADE in USA

Wire Rope Thimble; 1/2"; Galvanized; Standard duty closed; MADE in USA

Wire Rope Thimble; 5/8"; Galvanized; Standard duty closed; MADE in USA

Wire Rope Thimble; 3/4"; Galvanized; Standard duty closed; MADE in USA

Item #	Description	Unit	Wt (lb)
4893-12G	Eye Nut; Hot dip galvanized; 1/2 - 13; 2200 lb capacity rating; MADE in USA	EA	0.30
4893-58G	Eye Nut; Hot dip galvanized; 3600 lb capacity rating; MADE in USA; 5/8"-11	EA	0.62
4893-34G	3/4 - 10 Hot Dip Galvanized Eye Nut - MADE in USA Capacity Rating: 5200 lbs	EA	1.03

#### Rope Clips (LP-OVHD-RPCLIP)

allG offers Wire Rope Clips that feature the "Chicago" trademark embossed on all forged steel clip bases. This identification symbolizes rope clips manufactured to rigid specifications. Component parts are galvanized. Made in the USA.

For updated information, visit allGfab.com

Item #	Description	Unit	Wt (lb)
4892-38G	Wire Rope Clip; 3/8"; Galvanized malleable iron; Fits up to (2) 7/16" (0.4375) diameter wires; MADE in USA	EA	0.19
4892-12G	Wire Rope Clip; 1/2"; Galvanized malleable iron; Fits up to (2) 1/2" (0.500) diameter wires; MADE in USA	EA	0.33
4892-58G	Wire Rope Clip; 5/8"; Galvanized malleable iron; Fits up to (2) 5/8" (0.625) diameter wires; MADE in USA	EA	0.56
4892-34G	Wire Rope Clip; 3/4"; Galvanized malleable iron; Fits up to (2) 3/4" (0.75) diameter wires; MADE in USA	EA	0.81
4892-78G	Wire Rope U-Bolt Clip; 7/8"; Galvanized malleable iron; Fits up to (2) 7/8" (0.875) diameter wires; MADE in USA	EA	1.40
4892-1G	Wire Rope Clip; 1"; Galvanized malleable iron; Fits up to (2) 1" diameter wires; MADE in USA	EA	N/A

# Item #4892-12G

#### Eye Bolts (LP-OVHD-EYEBOLT)

allG offers Machine Thread Eye Bolts that feature regular, shoulder, and screw thread. They are drop forged, heat-treated steel eye bolts supplied as standard with a hot galvanized finish. Loads are based on a safety factor of 5-to-1. Made in the USA.

tem # Description		Unit	Wt (lb)
4889-126G	Eye Bolt; Galvanized; 1/2"-13 x 6"; 3" of threads; Fits 3" OD thru 5-9/16" OD pole; 2200 lb rating capacity; Includes (1) galvanized nut; MADE in USA	EA	0.60
4889-128G	Eye Bolt; Galvanized; 1/2"-13 x 8"; 4" of threads; Fits 4" OD thru 7-9/16" OD pole; 2200 lb rating capacity; Includes (1) galvanized nut; MADE in USA	EA	0.71
4889-1210G	Eye Bolt; Galvanized; 1/2"-13 x 10"; 4" of threads; Fits 6" OD thru 9-9/16" OD pole; 2200 lb rating capacity; Includes (1) galvanized nut; MADE in USA	EA	0.83
4889-1212G	Eye Bolt; Galvanized; 1/2"-13 x 12"; 4" of threads; Fits 8" OD thru 11-9/16" OD pole; 2200 lb rated capacity; Includes (1) galvanized nut; MADE in USA	EA	0.96
4889-586G	Eye Bolt; Galvanized; 5/8"-11 x 6"; 3" of threads; Fits 3"OD thru 5"OD pole; 3500 lb rating capacity; Includes (1) galvanized nut; MADE in USA	EA	0.96
4889-588G	Eye Bolt; Galvanized; 5/8"-11 x 8"; 4" of threads; Fits 4" OD thru 7" OD pole; 3500 lb rating capacity; Includes (1) galvanized nut; MADE in USA	EA	1.28
4889-5812G	Eye Bolt; Galvanized; 5/8"-11 x 12"; 4" of threads; Fits 8" OD thru 11" OD pole; 3500 lb rating capacity; Includes (1) galvanized nut; MADE in USA	EA	1.46
4889-5815G	5815G Eye Bolt; Galvanized; 5/8"-11 x 15"; 6" of threads; Fits 9" OD thru 14" OD pole; 3500 lb rating capacity; Includes (1) galvanized nut; MADE in USA		1.68
4889-5818G	-5818G Eye Bolt; Galvanized; 5/8"-11 x 18"; 6" of threads; Fits 12" OD thru 17" OD pole; 3500 lb rating capacity; Includes (1) galvanized nut; MADE in USA		1.95
4889-346G	Eye Bolt; Galvanized; 3/4"-10 x 6"; 3" of threads; Fits 3" OD thru 5" OD pole; 5200 lb rating capacity; Includes (1) galvanized nut; MADE in USA		1.60
4889-348G	Eye Bolt; Galvanized; 3/4"-10 x 8"; 4" of threads; Fits 4" OD thru 7" OD pole; 5200 lb rating capacity; Includes (1) galvanized nut; MADE in USA	EA	1.80
4889-3410G	Eye Bolt; Galvanized; 3/4"-10 x 10"; 4" of threads; Fits 6" OD thru 9" OD pole; 5200 lb rating capacity; Includes (1) galvanized nut; MADE in USA		2.00
4889-3412G	Eye Bolt; Galvanized; 3/4"-10 x 12"; 4" of threads; Fits 8" OD thru 11"OD pole; 5200 lb rating capacity; Includes (1) galvanized nut; MADE in USA	EA	2.33
4889-3415G	Eye Bolt; Galvanized; 3/4"-10 x 15"; 6" of threads; Fits 9" OD thru 14" OD pole; 5200 lb rating capacity; Includes (1) galvanized nut; MADE in USA	EA	2.54
4889-3418G	Eye Bolt; Galvanized; 3/4"-10 x 18"; 6" of threads; Fits 12" OD thru 17" OD pole; 5200 lb rating capacity; Includes (1) galvanized nut; MADE in USA	EA	2.90
4889-3424G	Eye Bolt; Galvanized; 3/4"-10 x 24"; 6" of threads; Fits 18" OD thru 23" OD pole; 5200 lb rating capacity; Includes (1) galvanized nut; MADE in USA	EA	3.69
4888-12-112HDG	Machine Eye Bolt; 1/2" x 1-1/2"; Hot-dipped galvanized; Fully threaded; With shoulder	EA	0.38
9028-1	1/4" x 4" Galvanized Eyebolt with 2-1/2" of Threads includes 1/4" Stainless Hex Nut	EA	N/A



O A

Item #4889-128G

Hardware



#### P:800.950.7960 | sales@allGfab.com

#### Turnbuckles (LP-OVHD-TBUCKLE)

allG offers Drop Forged Turnbuckles with maximum load ratings based on a straight vertical lift in a gradually increasing manner. These turnbuckles meet the performance requirements of ASTM Specification F1145-92 Type 1 Grade1. Made in the USA.

Description	Unit	
	Unit	Wt (lb)
Jaw & Eye Turnbuckle; Galvanized; 1/2" threads x 9" body; 6" of adjustemt; 2200 lb max load limit; MADE in USA	EA	1.99
Jaw & Eye Turnbuckle; Galvanized; 1/2" threads x 12" body; 9" of adjustemt; 2200 lb max load limit; MADE in USA	EA	2.25
Jaw & Eye Turnbuckle; Galvanized; 5/8" threads x 9" body; 6" of adjustemt; 3500 lb max load limit; MADE in USA	EA	3.28
Jaw & Eye Turnbuckle; Galvanized; 5/8" threads x 12" body; 9" of adjustemt; 3500 lb max load limit; MADE in USA	EA	4.02
Jaw & Eye Turnbuckle; Galvanized; 3/4" threads x 9" body; 6" of adjustemt; 5200 lb max load limit; MADE in USA	EA	5.23
Jaw & Eye Turnbuckle; Galvanized; 3/4" threads x 12" body; 9" of adjustment; 5200 lb max load limit; MADE in USA	EA	6.03
	Ioad limit; MADE in USAJaw & Eye Turnbuckle; Galvanized; 1/2" threads x 12" body; 9" of adjustemt; 2200 lb maxIoad limit; MADE in USAJaw & Eye Turnbuckle; Galvanized; 5/8" threads x 9" body; 6" of adjustemt; 3500 lb maxIoad limit; MADE in USAJaw & Eye Turnbuckle; Galvanized; 5/8" threads x 12" body; 9" of adjustemt; 3500 lb maxIoad limit; MADE in USAJaw & Eye Turnbuckle; Galvanized; 5/8" threads x 12" body; 9" of adjustemt; 3500 lb maxIoad limit; MADE in USAJaw & Eye Turnbuckle; Galvanized; 3/4" threads x 9" body; 6" of adjustemt; 5200 lb maxIoad limit; MADE in USAJaw & Eye Turnbuckle; Galvanized; 3/4" threads x 9" body; 6" of adjustemt; 5200 lb maxIoad limit; MADE in USAJaw & Eye Turnbuckle; Galvanized; 3/4" threads x 12" body; 9" of adjustment; 5200 lb max	Ioad limit; MADE in USAEAJaw & Eye Turnbuckle; Galvanized; 1/2" threads x 12" body; 9" of adjustemt; 2200 lb maxEAIoad limit; MADE in USAJaw & Eye Turnbuckle; Galvanized; 5/8" threads x 9" body; 6" of adjustemt; 3500 lb maxEAJaw & Eye Turnbuckle; Galvanized; 5/8" threads x 12" body; 9" of adjustemt; 3500 lb maxEAJaw & Eye Turnbuckle; Galvanized; 5/8" threads x 12" body; 9" of adjustemt; 3500 lb maxEAJaw & Eye Turnbuckle; Galvanized; 5/8" threads x 12" body; 9" of adjustemt; 5200 lb maxEAJaw & Eye Turnbuckle; Galvanized; 3/4" threads x 9" body; 6" of adjustemt; 5200 lb maxEAJaw & Eye Turnbuckle; Galvanized; 3/4" threads x 12" body; 9" of adjustment; 5200 lb maxEAJaw & Eye Turnbuckle; Galvanized; 3/4" threads x 12" body; 9" of adjustment; 5200 lb maxEA



Item #4890-1212G

# Contractor Supplies

#### Adhesives - PL400 (HW-ADH-01)

allG offers heavy-duty structural and construction adhesives. They can be used in bonding items such as wood, steel, ceramic, masonry, concrete, aluminum, copper, etc. and are suitable for interior and exterior applications.

Item #	Description	Unit	Wt (lb)
5010	PL400 Construction Adhesive; Heavy duty; 10.2 oz tube; 12/case	EA	0.90
5009	PL400 Construction Adhesive; 28 oz tube	EA	2.30

#### Adhesives - Dryvit (HW-ADH-01a)

Asphalt Crack Fillers (CONTRAC2)

hot or cold asphalt filler

Description

Item #

5050-CF

complete with legs and speeds up your asphallG repairs.

allG offers Dryvit; a one-part urethane-based adhesive that provides superior results and lasts as long as the surfaces joined together. It is safe to use and may be applied inside or outside.

Item #	Description	Unit	Wt (lb)
5003	Drvvit AP Adhesive: 29 oz tube	FA	2.38

allG offers AsphallG Crack Fillers that feature a non-drip valve and cone-shaped design. It comes

Asphalt Crack Filler Bucket with Legs; 2-1/2 Gal capacity; Adjustable pouring nozzle; For applying EA



Item# 5003



Unit Wt (lb)

9.90

Item# 5050-CF

#### Antifreeze (HW-14.1f)

allG offers Antifreeze which provides unsurpassed cooling system protection, improved component durability and extraordinary extended life cooling capabilities for up to 5 years or 150,000 miles. Virtually all automobile and light-duty truck cooling systems can benefit from the increased cooling system protection of Havoline Extended Life.

Item #	Description	Unit	Wt (lb)
9446	Havoline Extended Life Anti-Freeze; 1 gallon	EA	4.00



Item #9446





# **Contractor Supplies**

P:800.950.7960 | sales@allGfab.com

#### Armor All (AUTO1)

allG offers Armor All that cleans, shines and protects any rubber, vinyl, and plastic. Its special formula protects against UV damage and oxidation, slowing the aging process. Grab a few bottles, who says it's only for your vehicle?

Item #	Description	Unit	Wt (lb)
9449	Armor All Original Protectant Spray; 32 oz	EA	2.00



allG offers Automatic Transmission Fluid that is formulated with premium, severely hydroprocessed base stocks and additives that helps provide oxidation and thermal stability, friction control, load-carrying ability, corrosion and wear protection. It helps protect against the formation of deposits, sludge, varnish, and foam.

Item #	Description	Unit	Wt (lb)
9443	Automatic Transmission Fluid; Dexron III/Mercon; Quart	EA	1.90



Item #9443



allG offers Brake Fluid that is a DOT 3-motor vehicle brake fluid for disks and drum brakes. It meets Federal Motor Vehicle Safety Standard Number 116, SAE-J-1703 and W-B-680a. This brake fluid is a specially compounded preparation designed soley for use in motor vehicle braking systems.

Item #	Description	Unit	Wt (lb)
9452	Brake Fluid; DOT 3; Quart	EA	2.00



Item #9452

#### Car Wash Soap (HW-14.1g)

allG offer a high foaming Car Wash Soap formulated to polish and shine as it cleans. The non-abrasive formula decreases drying time without spotting or streaking.

Item #	Description	Unit	Wt (lb)
9447	Car Wash Soap; Liquid; Concentrate; 64 oz	EA	1.50



Item #9447

# Contractor Supplies

#### Degreasers/Carburetor Cleaners (HW-AS-DG)

allG offers Degreasers/Carburetor Cleaners as part of our auto supply line. This cleaner is designed for use on all types of materials to remove grease residue. It also removes varnish, sludge, and other deposits from carburetor, linkage, PVC valves, automatic choke, and air intake.

Item #	Description	Unit	Wt (lb)
DEGREASER	Degreaser/Carburetor Cleaner; Heavy duty; 14 oz	EA	1.00

Item #DEGREASER

#### Funnels (HW14-1-FUNNELS)

allG offers Funnels for all of your liquid transferring needs. Grab a few!

Item #	Description	Unit	Wt (lb)
9260	Plastic Funnel; 1 Pint; 5.25" L x 5.50 W x 5.50 H; Red	EA	0.80



#### Fuse Packs (HW14-11)

allG offers Fuse Packs that are standard for vehicle circuit protection throughout the world. They allow more circuits to be protected while utilizing less space and can handle high temperatures in adverse environments.

Item #	Description	Unit	Wt (lb)
9487-ATC	Littlefuse Assorted "ATC" Fuse Pack; 42 Pack; Includes of 7 each: 5, 10, 15, 20, 25 & 30 amp fuses and FT-3 fuse tester/puller	PK	0.65
9487-ATM	Littlefuse Assorted "ATM" Fuse Pack; 8 Pack; Includes 2, 5, 7.5, 10, 15, 20, 25 and 30 amp fuses	PK	0.16



Item #9487-ATM

#### Gasket Maker (HW14-1-GM)

allG offers Permatex Gasket Maker for sealing cut gaskets and stamped parts. Slow drying, non-hardening sealant makes disassembly easy if required. This sealant resists common shop fluids and fuels and should be used when sealing is more important than adhesion.

Item #	Description	Unit	Wt (lb)
9487-GM-BLK	Permatex Silicone Gasket Maker; RTV Hi-Temp; 3.35 oz tube; Ultra black	EA	0.20



Item #9487-GM-BLK



# **Contractor Supplies**

#### Grease & Accessories (HW-GREASE)

allG offers all you need for your greasing jobs! For easy and quick work, pick up our heavy duty, 3-way loading grease gun. Make sure to grab a few of the 1/8" NPT male fitted hoses to ensure you are always ready to grease up your equipment. Remember, a well-greased machine makes work easier! We even carry a degreaser in case you are really messy!

Item #	Description	Unit	Wt (lb)
GREASEGUN	Grease Gun; For standard 14" tube; Heavy duty; Devolops over 10,000psi; 3-way loading	EA	2.90
GREASEGUN-HOSE	Greasegun Flex Hose; 18"	EA	0.20
GREASE-RED	Grease; 14 oz cartridge; Multi-purpose; Hi-temp; Red	EA	0.95
GREASE-WHITE	White Lithium Grease; 14 oz cartridge; For use on Plasma	EA	1.00
DEGREASER	Degreaser/Carburetor Cleaner; Heavy duty; 14 oz	EA	1.00
9480	Grease & Oil Absorber; 25 lb bag	EA	40.00



P: 800.950.7960 | sales@allGfab.com

NT WE IN COL DOL! CAUSE

Item #GREASE-WHITE

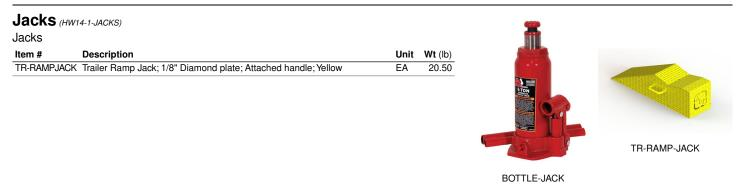
#### Hooks & Brackets (AUTO2)

allG offers Hooks and Brackets that are perfect for hanging hoses, spreaders, lawn mowers, and even tires. They are rust resistant for indoor and outdoor use with plastic safety end caps.

Item #	Description	Unit	Wt (lb)
VAN-HOOK	Hang All; V-Shaped; Black	EA	0.70



Item #VAN-HOOK



#### Jumper/Booster Cables (HW-14.1b)

allG offers Jumper/Booster Cables to help when your equipment does not engage. These cables are designed for tangle-free operations and the dual cable construction offers durability time after time.

Item #	Description	Unit	Wt (lb)
9459	Jumper/Booster Cables; 6 Gauge; 16 Foot; Orange & black	EA	4.36



Item# 9459

For updated information, visit allGfab.com

#### Diesel Motor Products (HW-14.1e)

allG offers Delo(R) 400 monograde oils that are mixed-fleet motor oils recommended for older 4-stroke gasoline and diesel engines. Delo 400 monograde heavy duty motor oils are premium quality engine oils. They are formulated utilizing advanced additive technology which helps provide outstanding engine protection for 4-stroke diesel engines requiring a monograde engine oil. allG also offers Diesel Exhaust Fluid for 2010 or newer diesel engine vehicles. allG's Diesel Exhaust Fluid is a nontoxic solution of 67.5% purified water and 32.5% ultra pure automotive grade urea and is not a fuel or fuel additive. It is stable, colorless, and odorless and meets ISO Standards 22241 for purity and composition and is an American Petroleum Institute (API) certified diesel exhaust fluid. These are the highest quality and safety standards in place to ensure optimum SCR performance.

Item #	Description	Unit	Wt (lb)
9445	Diesel Engine Oil; 1 Gal	EA	4.00
9445-1	Diesel Exhaust Fluid; 2.5 gallon	EA	19.60
9445-55	Diesel Exhaust Fluid; 55 Gal	EA	N/A
9445-55	Diesei Exilaust i luiu, 35 Gai	LA	

# Motor Fuel & Oil (HW14-1a)

allG offers Valvoline Premium conventional motor oil. It resists breakdown in the most severe engine environments, flows easily at low temperatures, and reduces wear at start-up. It also fights formation of sludge and varnish deposits that reduce engine life, and contains anti-wear additives that dramatically reduce engine wear and meets European and Japanese wear requirements. Valvoline Premium improves fuel economy in new and old vehicles and provides excellent protection to critical turbo components.

Item #	Description	Unit	Wt (lb)
9442	Motor Oil; SAE 5W-30; 1 quart	EA	2.00
OIL-2CYCLE	Engine Oil; 2-cycle; 1:1 mix; 2.6 oz	EA	0.20
OIL-2CYCLE-TRU	TRUFUEL 2-Cycle Fuel; 32 fl oz; Pre-blended 50:1 engineered fuel & oil mix; No ethanol; 2 year shelf life	EA	1.80

## Power Steering Fluid (HW-14.1d)

allG offers Power Steering Fluid which helps maintain efficiency, performance, and the condition of power steering units. It is designed to prevent leakage and squealing under severe conditions, will not clog or foam, and helps prevent corrosion, oxidation and wear.

Item #	Description	Unit	Wt (lb)
9444	Power Steering Fluid; Quart	EA	2.00

## Tail Lamp Light Bulb (HW-14.1k)

allG offers Tail Lamp Bulbs that are designed for crystal clear bright white light and able to withstand road shock and vibration. They are constructed with a robust filament and proprietary gas mixture, designed for maximum durability and performance, while enabling lower maintenance and provide greater safety.

Item #	Description	Unit	Wt (lb)
9460	Tail Lamp Replacement Bulb; Sylvania #3157	EA	0.10

Bottom of item #9460



Item #9445







Item #9444



239

Contractor Supplies



# **Contractor Supplies**

P: 800.950.7960 | sales@allGfab.com

#### Tar & Grease Remover (HW-14.1h)

allG offers Tar & Grease Remover formulated to cling to vertical surfaces for better cleaning performance. This cleaner removes bugs, tar, and tree sap and requires no rubbing; just spray on & wipe off. It also leaves a protective barrier to make future cleaning easier and is safe for all finishes.

Item #	Description	Unit	Wt (lb)
9448	Tar & Grease Remover; 16 oz	EA	1.15

#### Tire Spray (HW14-1k)

allG offers Tire Spray in an easy, one-step application for deep, black, wet looking tires. Wet 'n Black tire spray leaves a rich, satin finish and a protective barrier that prevents surface cracking and discoloration while helping to repel dirt, dust and moisture.

Item #	Description	Unit	Wt (lb)
9451	Black Magic Tire Wet; Tire care shine spray; Cherry scent; 23 oz	EA	0.60



ltem #9448



Item #9451



allG offers Wheel Cleaner that is formulated specifically to remove and dissolve brake dust, dirt, oil and grime on contact. This cleaner is designed for use on ABS plastic, anodized, chrome and clear coated factory-treated wheels and hubcaps.

Item #	Description	Unit	Wt (lb)
9450	Wheel Cleaner; 32 oz spray bottle	EA	2.00



Item #9450



allG offers Windshield Cleaner that leaves a streak-free finish and protects against freezing up to 22 F temperatures.

Item #	Description	Unit	Wt (lb)
9455	Windsheild Cleaner; 1 gallon	EA	8.75



Item #9455

Gear Bag; 24" W x 12" H x 18" L; Canvas; Black

# **Contractor Supplies**

#### Bags (GL-TOOLS9)

Item #

5303-CTB-21

5702-GB-BL

allG offers Bags to help you stay organized. These bags are a convenient storage option for tools or other equipment. Tools can get lost easily in a large toolbox, but these options will help you take control of the organization in your workspace by providing you with a separate space for your tools of choice. Strong and durable, these bags are made to last.

Makita Contractor Tool Bag; 21"; Reinforced handles; Shoulder strap

	- Part
Traktta	

Wt (lb)

1.00

3.00

Unit

EA

EA

Item #5702-GB-BL

#### Batteries (HW14-3)

Description

included

allG offers Batteries made of alkaline, silver oxide, and lithium. These batteries provide long-lasting power and better performance than the competition. Alkaline batteries are good for a wide variety of devices like toys, remote controls, and flashlights; lithium batteries are great for equipment such as handheld power tools, wireless handheld devices, etc.; and silver oxide batteries are great for use in small electronic devices, such as watches and calculators. Whatever your battery needs, allG has your solution!

Item #	Description	Unit	Wt (lb)
BATTERY-AAAA	AAAA Battery; Alkaline; 2/pack	PK	0.10
BATTERY-AAA	AAA Battery; Alkaline; 4/pk	PK	0.10
BATTERY-AA	AA Battery; Alkaline; 4/pack	PK	0.20
BATTERY-C	C Battery; Alkaline; 2/pack	PK	0.30
BATTERY-D	D Battery; Alkaline; 2/pack	PK	1.32
BATTERY-9V	9-Volt Battery; Alkaline; 1/pack	PK	0.10
BATTERY-357	357 Button Battery; Silver oxide; 1/pack	EA	0.01
BATTERY-389	389 Button Battery; Silver oxide; For use in calculators; 1/pack	EA	0.01
BATTERY-CR2032	CR2032 Battery; Lithium; 1/pack	EA	0.02
BATTERY-CR2430	CR2430 Battery; Lithium; 1/pack	EA	0.01



Item #BATTERY-C



Item #BATTERY-CR2032



# **Contractor Supplies**

P:800.950.7960 | sales@allGfab.com



#### Bins & Accessories (CS-BINS)

allG offers Plastic Bins and Accessories that are ideal for storage and organization. The clear label holders (BIN-BUDDIES) are specially designed for plastic bins and feature a clear, barcode-compatible window that protect labels from dirt and moisture. Organization is a breeze with these products!

Item #	Description	Unit	Wt (lb)
BIN-YEL-SM	Shelf Bin; Plastic; 4" x 4-1/8" x 11-5/8"; Yellow	EA	0.35
BIN-YEL-MED-12	Shelf Bin; Plastic; 4" x 8-1/2" x 12" Outside Dimensions; Yellow	EA	0.40
BIN-YEL-MED	Shelf Bin; Plastic; 4" x 7" x 24" Outside Dimensions; Yellow	EA	0.95
BIN-YEL-LG	Shelf Bin; Plastic; 4" x 11" x 24" Outside Dimensions; Yellow	EA	1.40
BIN-BLUE-SM	Shelf Bin; Plastic; 4" x 4-1/8" x 11-5/8"; Blue	EA	0.25
BIN-BLUE-MED	Shelf Bin; Plastic; 4" x 7" x 24"; Blue	EA	0.20
BIN-BLUE-LG	Shelf Bin; Plastic; 4" x 11-1/8" x 23-5/8"; Blue	EA	0.50
BIN-BLUE-ST	Shelf Bin; Plastic; Stackable; 5" x 5-1/2" x 11"; Blue	EA	0.60
BIN-BLUE-ST-1	Shelf Bin; Plastic; Stackable; 5" x 11" x 11"; Blue	EA	1.00
BIN-BUDDIES	Plastic Bin Label Holder; Self-adhesive back; 2" x 4"; Clear	EA	0.02



Yellow Plastic Bin



Item #BIN-BUDDIES (bin not included)

#### Tool Carriers & Accessories (GL-TOOLS9b)

allG offers convenient Belts & Pouches to help you stay organized. They are a convenient storage option for tools or other equipment. Tools can get lost easily in a large toolbox, but these options will help you organize your workspace by providing a separate space for your tools of choice. The tool belt is the perfect companion to any tool pouch.

Item #	Description	Unit	Wt (lb)
5351-8	Electrician's Tool Pouch; Leather; 8-pocket	EA	1.20
5351-10	Tool Pouch; Heavy Duty; 10-Pocket; Leather; Hammer loop; Web belt; Fits belts up to 2-3/4" wide	EA	1.25
5351-EB	Klein Electrode Bag; 12" to 15-1/2" D x 2-1/2" dia; Canvas with hard-leather bottom; Heat-resistant; Web loop that slides over belt	EA	0.25
5320-CDH	Cordless Drill Holster; With pockets; Holds most brands of T-handle drills; Black	EA	0.43
5351-WB	***CLOSEOUT SALE*** Tool Pouch Work Belt; Heavy duty poly web material; 2" wide; Fits 29" thru 46" waist size	EA	0.25
9670-S2P	String Apron; 2-Pocket; Off-white canvas	EA	0.22
5351-CTP	Canvas Tool Pouch; Zip top; 1-pocket; 12.5" x 8"	EA	0.20
5351-LTB	Leather Tool Belt; 2" Wide; Fits 29" to 46" waist	EA	0.68



Item #5351 (tools not included)



Item #5330-9858-11

# For updated information, visit allGfab.com

N P: 800.950.7960 | sales@allGfab.com

#### Buckets - Plastic (HW-TOOLS-14a)

allG offers Buckets that safely store your items and feature high-density polyethylene construction that withstands temperatures up to 180-degrees. Stackable, but easily separated due to tapered design, and manufactured using FDA compliant resins, these buckets are sure to protect your items. Don't forget your lids!

Item #	Description	Unit	Wt (lb)
TOOL-BUCKET-1	Plastic Bucket; 1 galon; Red; No lid	EA	0.39
allG-BUCKET	Bucket; 5 gallon; Plastic; Red with white allG logo; no lid	EA	2.20
allG-HW-BUCKET	Bucket; 1 gallon; Plastic; Red with white allG logo; no lid (lid sold seperately)	EA	0.40
TOOL-BUCKET	Plastic Bucket; 5 gallon; Red; No lid	EA	2.20
TOOL-BUCKET-LID-1	Plastic Bucket Lid; 1 gal; Red	EA	0.11
TOOL-BUCKET-LID	Plastic Bucket Lid; 5 gal; Red	EA	0.65

#### Cargo Carriers & Hitch Pins (HW-CARGO-01)

allG offers Cargo Carriers which conveniently installs on the hitch of a vehicle and can support up to 500 lbs. of cargo. These carriers have pre-punched holes for tie-down straps, durable black paint finish, and fit a standard 2" receiver hitch. allG also offers Hitch Pins for your convenience.

Item #	Description	Unit	Wt (lb)
178963	Receiver Hitch Cargo Carrier; 24" x 60"; 500 lb capacity; Fits 2" receiver hitch	EA	34.00
HP-58-5	Hitch Pin; 5/8"; Includes cotter pin	EA	0.55
4870	Cotter Pin; 3/32" x 1-1/2"	EA	0.01

#### Discontinued Tool Carriers & Accessories (GL-TOOLS9a)

Item #	Description	Unit	Wt (lb)
5330-258-13	***CLOSEOUT SALE*** Tool Pouch; Heavy Duty; 5-Pocket; Leather; Fits belts up to 3" wide	EA	1.20



Item #ALT-BUCKET



Item #TOOL-BUCKET-1

**Contractor Supplies** 

Typical Application





Item #5352

Item #5320-CDH (Drill Sold Separately)

#### Caster Wheels (HW-CASTERS)

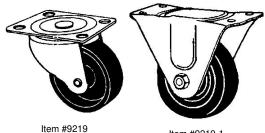
allG offers Caster Wheels that are made of polyolefin for long wear and low cost. They are impervious to water, have good chemical resistance, and have lightweight, non-marking wheels. Both the ridge and swivel are made for hard, smooth surfaces.

normarking wheels. Doin the huge and switch are made for hard, smooth sundces			
Item #	Description	Unit	Wt (lb)
9219	Caster; Swivel with brake; 4" Soft rubber wheel; For use on hard, smooth surfaces	EA	2.70
9219-1	Caster; Rigid-plate; 4" Soft rubber wheel; For use on hard, smooth surfaces	EA	0.35
9219-WO	Caster Wheel; Wheel only; 4" diameter; 1-1/4" width; Fits 3/8" axle diameter; 300 lb load rating; Includes spanner bushing; Resistant to most chemicals, acids, oils, & water; Black	EA	0.40

#### Chalk & Crayon - Marking (EC-MISC-12e)

allG offers Marking Chalk and Crayons for high-visibility communications. The chalk is ideal for use on various surfaces including wood and drywall, and leaves sharp, dark lines. The crayon is perfect for use on lumber, concrete, ceramics and metal; and can be used on oily, slick, wet, cold, or dry surfaces. The crayon is waterproof and non-toxic. Just remember to stay in the lines!

Item #	Description	Unit	Wt (lb)
5779-8B	Marking Chalk; 8 oz; Blue	EA	0.05
5779-25B	Marking Chalk; 5 lb; Blue	EA	5.50
5779-RMC	Marking Crayon; Non-toxic; Waterproof; Red	EA	0.05
5779-TTM-RED	Dykem Tamperproof Torque Marker; 1 oz tube; Visually detects loose nuts & bolts; Red	EA	0.08



Item #9219-1



Item #5779-25B





# **Contractor Supplies**

#### Chalk Reels (EC-MISC-12f)

allG offers Chalk Reels that are compact and portable. The 100' reel features durable aluminum-alloy construction with a self-locking handle, a self-sealing grommet for spill-free refills, and can double as a plumb bob. The 150' reel features a large capacity reservoir for minimum downtime, a steel crank for durability, and handle locks to prevent line tangles. This reel also offers a Nylon/Polyester braided line for 2X increased durability and a 2:1 gear ratio which makes rewinding 2X faster!

Item #	Description	Unit	Wt (lb)
5779-100	Chalk Line Reel; 100 Ft; Aluminum-alloy construction; Self-locking handle; Hold-Tite plated anchor ring; Can be used as plumb bob	EA	0.20
5779-150	Chalk Line Reel; Locking handle; Steel crank; Nylon/polyester braided line; Large capacity; 150 ft	EA	1.85

## Concrete Patch & Mix (HW13)

allG offers Quikrete Concrete Patch & Road Rescue AsphallG Patch that are ideal for making smooth repairs on all of your concrete and asphallG surfaces.

Description	Unit	Wt (lb)
Quikrete Concrete Patch; 10 lb tub	EA	10.65
Quikrete Concrete Mix; Ready to use powder; 60 lb bag	EA	60.00
Asphalt Patch; Covers 7 sq ft; Road ready; Black; 50 lb bag	EA	50.00
	Quikrete Concrete Patch; 10 lb tub Quikrete Concrete Mix; Ready to use powder; 60 lb bag	Quikrete Concrete Patch; 10 lb tub       EA         Quikrete Concrete Mix; Ready to use powder; 60 lb bag       EA



Item #5708

Item #9277

#### Coolers & Ice Chests (BR-COOLER)

allG offers all types of Portable Coolers & Ice Chests! Whatever your cooling needs, allG has your solutions!

Item #	Description	Unit	Wt (lb)
5719-3	Water Cooler; 3 gallons; Spout; Safety yellow with red lid	EA	5.15
9683-allG	Flex Cooler; Camo; 11" x 13-1/2" x 7"; Made of 600-denier polyester with webbing handles; Heat-sealed PEVA liner; Holds 15 cans plus ice; White embroidered allG logo	EA	1.63
9683-IC-45B	RTIC Ice Chest Cooler; 45 quart; Ocean blue; Bonded Logo	EA	25.00
9683-IC-45T	RTIC Ice Chest Cooler; 45 guart; Mojave tan; ALT Logo	EA	25.00

#### Digital Mulimeter (HW-DMM)

allG offers Digital Multimeters equipped with an easy-to-read 3.5" digital display and three testing functions. This tester is AC Voltage to 500V, DC Voltage to 600V and Resistance to 2 meg Ohms. The 11 position manual ranging smooth rotary style achieves precise readings and the low battery indicator ensures an accurate read-out. Durable housing is drop resistand to 3 feet and crush rated to 150 lbs. Tester is rated CAT III 600V and conforms to UL61010-1 standards and certified to CAN/CSA C22.2. Unit comes pre-packed with secure-fitting 26" test leads and operating instructions. This tester requires 9V battery, sold separately.

Item #	Description	Unit	Wt (lb)
5301	Digital Multimeter; 3 function; 11 range; Tests AC/DC voltage & resistance;	EA	1.20
	Manual ranging; 3.5 inch display; Conforms to UL 61010-1 standards		

#### Ear Plugs (HW14-4)

allG offers corded or uncorded Earplugs that are extremely comfortable, especially for long-term wear. They feature smooth, soil-resistant, closed-cell foam skin that prevents dirt build-up, and a contoured bell-shape that is easy to insert and resists the tendency to back-out of the ear canal. Each pair is individually wrapped for easy distribution on jobsites. Remember, Safety First!

Item #	Description	Unit	Wt (lb)
5769	Ear Plugs; Foam; Corded; Non-allergenic; Individually wrapped; Bright orange; ANSI S3.19. NRR 32dB; 200 pair/box	PR	0.02
5769-1	3M Ear Plugs; Foam; Tapered; Uncorded; Hypo-allergenic; NPR 28 dB; Bright orange for visibility; 200 pair/box	BOX	1.25




Item #9683-IC-45T

Item #9683-ALT



Item #5301

Typical Application



# **Contractor Supplies**

#### Flagging Tape (EC-MISC-12a)

allG offers high-visibility, durable outdoor Flagging Tape in a variety of colors. Flagging tape can easily be tied to any object for increased visibility.

Item #	Description	Unit	Wt (lb)
FLAG-TAPE-GREEN	Flagging Tape; 4 mil thickness; 1-3/16" x 150"; Lime Green	ROLL	0.43
FLAG-TAPE-PINK	Flagging Tape; 4 mil thickness; 1-3/16" x 150'; Fluorescent Pink	ROLL	0.43
FLAG-TAPE-RED	Flagging Tape; 4 mil thickness; 1-3/16" x 150'; Red	ROLL	0.43
FLAG-TAPE-YELLOW	Flagging Tape; 2 mil thickness; 1-3/16" x 300'; Yellow	ROLL	0.43





Item# FLAG-TAPE-PINK

Item# FLAG-TAPE-YELLOW

#### Flags - Marking (EC-MISC-12b)

allG offers Marking Flags featuring fluorescent orange PVC for high visibility. Each flag measures 2-1/2" x 3-1/2" and is securely fastened to a 21" long metal stake.

Item #	Description	Unit	Wt (lb)
MARK-FLAG-ORANGE	Marking Flags; Flag measures 2-1/2" x 3-1/2"; Stake measures 21"; Fluorescent orange; 100/bundle	EA	0.03



#### Lock Ease (HW14-LE)

allG offers Lock Ease which is a graphite based fluid that works to loosen rusty locks. Perfect for those jobsite locks that are hard to get into.

Item #	Description	Unit	Wt (lb)
9227	Graphited Lock Fluid; 3.4 fl oz	EA	0.35



Item #9227

#### Lubricants - Wire Pulling (HW-TOOLS-36)

allG offers Wire Pulling Lubricant that is polymer based and offers lower friction for easier pulling. This lubricant is compatible with all cable insulation types, cleans up quickly, is non-staining, and offers a higher lubricity than competitive products. It will not cement itself to the pipe and can be applied by hand or pump. This product will not break down or separate after exposure to heat or cold and it is environmentally safe/non-hazardous.

Item #	Description	Unit	Wt (lb)
5778-QT	Wire Pulling Lubricant; Squeeze bottle; 1 Quart	EA	2.20
5778-GAL	Greenlee Wire Pulling Lubricant; 1 Gallon	EA	8.80
5777	Wire Pulling Line; 2500' bucket	EA	11.50



Item #5778-QT & 5778-GAL

For updated information, visit allGfab.com



# **Contractor Supplies**

#### Lubricants - NO-OX-ID A SPECIAL (HW-TOOL-36b)

allG offers NO-OX-ID A SPECIAL Rust Preventative which is the electrical contact grease of choice for new electrical installations and maintenance because of its excellent performance in keeping metals free from corrosion. It features a rust preventative that has been used for over 50 years to prevent corrosion in electrical connectors from low micro-power electronics to high voltage switchgear. It also prevents the formation of oxides, sulfides, and other corrosion deposits on copper and aluminum surfaces and conductors.

Item #	Description	Unit	Wt (lb)
5707	NO-OX-ID A SPECIAL Rust Preventative; 8 oz tube	EA	0.50

#### Mounting Tape (CS-MTAPE)

allG offers Mounting Tape featuring double-sided adhesion. This tape is intended for permanent use on most surfaces and works in temperatures from -20 to 200 degrees F. It resists weather, oil, gas, and detergents. Recommended usage is four (4) sq. inches of tape for each pound of weight to be mounted.

Item #	Description	Unit	Wt (lb)
9415-MT	Mounting Tape; 1/2" x 75"; Heavy-duty; Double-sided; Holds up to 2 lbs	EA	0.05

#### Paint - Marking (EC-MISC-12)

allG offers Aervoe Survey Marking Paint which is a superior upside down marking paint that is designed for survey marking. It provides the best quality paint in terms of color visibility and retention, durability, and a lasting mark of up to 6 months. The colors are formulated to meet standards set by OSHA and APWA/One Call Systems.

Item #	Description	Unit	Wt (lb)
9041-M-ORNG	Marking Paint; 20 oz can; Inverted; Fluorescent orange	EA	1.50
9041-M-PINK	Krylon Marking Paint; 20 oz can; Inverted; Hot pink	EA	1.20
9041-M-WHITE	Marking Paint; 15 oz; Inverted; White	EA	1.50

#### Paint - Pens (HW-PP)

allG offers water-based Paint Pens for all of your marking needs. These pens are easy-to-use and make steady, precise detail and line work possible with no visible brush strokes. They contain vibrant opaque paint that stands out and is water and fade-resistant. Pick up a few today!

Item #	Description	Unit	Wt (lb)
9042-BLUE	Paint Pen; Medium line tip; Water resistant; Blue	EA	0.05
9042-GREEN	Paint Pen; Medium line tip; Water resistant; Green	EA	0.10
9042-ORANGE	Paint Pen; Medium line tip; Water resistant; Orange	EA	0.05
9042-RED	Paint Pen; Medium line tip; Water resistant; Red	EA	0.05
9042-1-WHITE	Paint Pen; Medium line tip; Water soluble; White	EA	0.10
9042-WHITE	Paint Pen; Medium line tip; Water resistant; White	EA	0.05
9042-YELLOW	Paint Pen; Medium line tip; Water resistant; Yellow	EA	0.05

Item #9042-RED

P: 800.950.7960 | sales@allGfab.com

R-3266 LT NO-OX-ID\* A SPECIAL

Item #5707



Back view of item #5707

Item #9415-MT

Mounting



tem #9041-M-ORNG

Storing William March Ma

#### Paint - Spray (HW14-2)

allG offers Dupli-Color(R) Self-Etching Primer that etches and primes bare metal in one step, making it ideal to use as the first step in all automotive priming projects and for use on spot repairs. A high-quality formulation allows for maximum adhesion under all types of automotive finishes on plastics, fiberglass, bare steel, aluminum and stainless steel surfaces. allG offers Rustoleum Spray Paint that is quick-drying, economical, and provides a durable finish on most interior and exterior surfaces. It can be applied to wood, metal, aluminum, wrought iron, hard plastic, and drywall. allG offers an aerosol can Spray Adapter that transforms aerosol cans into spray guns to minimize finger fatigue. It is easy to clean and reusable. Accidental discharge is prevented with the trigger lock. Fits standard aerosol cans. Made in the USA.

Item #	Description	Unit	Wt (lb)
9041-PRIMER	Multipurpose Primer; 12 oz can; Can be used on wood, metal, rigid plastic, machinery, furniture, auto parts, etc; Red oxide	EA	0.95
9041-PRIMER-ETCH	Self-Etching Primer; 12 oz can; For use on metal, aluminum, & fiberglass; Gray	EA	1.17
9041-BLACK	Spray Paint; 10 oz; Gloss black	EA	1.01
9041-BLUE	Rustoleum 2X Spray Paint; 12 oz can; Deep blue	EA	1.00
9041-GREEN	Rustoleum 2X Spray Paint; 12 oz; Meadow green	EA	0.90
9041-ORANGE	Rustoleum 2X Spray Paint; 12 oz can; Real orange	EA	1.00
9041-RED	Rustoleum 2X Spray Paint; 12 oz can; Colonial red	EA	1.00
9041-WHITE	Rustoleum 2X Spray Paint; 12 oz can; Gloss white	EA	1.00
9041-YELLOW	Rustoleum 2X Spray Paint; 12 oz can; Sun yellow	EA	0.95
9041-61	Spray Paint; 12 oz can; ANSI 61 rated; Light gray gloss	EA	1.17
9040-242	***CLOSEOUT SALE*** Aerosol Can Spray Adapter; Converts aerosol can into spray gun	EA	0.17
PAINT-STRAINER	Nylon Mesh Paint Strainer; conical shape for solvent & water-based paints; 190 microns; 250 economy size pack	PK	4.00

**Contractor Supplies** 



Item# 9041-PRIMER



Item# 9040-242

#### Paint - Striping (HW-14-2a)

allG offers Aervoe Solvent-Based Striping Paint is designed to adhere to a variety of surfaces, especially asphallG and concrete. Fast drying durable, long-lasting, high-visibility colors, VOC compliant, and lead-free Non-clogging spray tip. Aervo spray paint has excellent resistance to traffic, oil, and gasoline.

Item #	Description	Unit	Wt (lb)
9041-ST-YEL	Striping Paint; 18 Oz; Fast drying (5 minutes to the touch, 30 minutes to handle); Yellow	EA	1.58



Item #9041-ST-YEL



# **Contractor Supplies**

P: 800.950.7960 | sales@allGfab.com

#### Paint Supplies (HW-PAINTSUP)

allG offers Paint Supplies to help with every paint project you undertake! From trays & liners to applicators & roller covers, allG has your painting solutions covered.

Item #	Description	Unit	Wt (lb)
9040-B2	Paint Brush; 2" supreme blend; Polyester bristle; (1) coat results	EA	0.15
9040-B4	Paint Brush; 4" supreme blend; Polyester bristle; (1) coat results	EA	0.40
9040-C4	Paint Roller Cover; 4" x 3/8" nap; 2/pack	PK	0.10
9040-C9	Paint Roller Cover; 9"; Nap size: 3/8"	EA	0.15
9040-H4	Paint Roller Handle; 4" frame	EA	0.30
9040-H9	Paint Roller Handle; 9" frame	EA	0.58
9040-M	Painter's Mitt	EA	0.50
9040-PB6	DISCONTINUED Paint Brush; 6"; Pole mounted; General purpose; Synthetic angled bristle	EA	0.65
9040-HH	Hand Held Paint Applicator	EA	2.00
9040-745	Rolling Spray Paint Applicator; Approximately 36" long	EA	8.00
9040-HIHEAT-BLACK	High Heat Protective Paint; Stain black; Withstands tempatures up to 1200 degrees F (538 Degrees C); 12 oz	EA	1.17
9040-HIHEAT-BL-GAL	Rust-Oleum High Heat Paint; Black; Matte finish; Oil-based resists heat up to 1200 degrees F & helps prevent rust, corrosion, and chipping; 1 gallon	EA	11.98
9040S-BLUE	Safety Paint; Blue; Gloss; Protective enamel; 1 gal can	EA	8.90
9040S-ORANGE	Safety Paint; Orange; Gloss; Protective enamel; 1 gal can	EA	8.45
9040S-RED	Safety Paint; Red; Gloss; Protective enamel; 1 gal can	EA	8.70
9040S-YELLOW	Safety Paint; Yellow; Gloss; Protective enamel; 1 gal can	EA	8.35
9040-HPEW	Rustoleum Professional High Performance Enamel; 1 gallon; Ideal for metal surfaces in heavy-duty commerical environment; Gloss white	EA	9.70
9040-AEAP-WH	Starfire Acrylic Urethane Paint; 1 gallon; Ideal for automotive market; Fast drying; Arctic white	EA	9.70
9040-TRAY	Paint Roller Tray; Metal; 9"; Includes 9" roller frame & 9" roller cover	EA	0.75
5716	Odorless Mineral Spirits; 1 gallon can	EA	7.07
9040-TL	Paint Tray Liner; Plastic; 9" roller capacity; Ribbed tray for even loading	PK	0.10
9040-CAN-1QT	Leaklite Paint Mix Canister; Solvent resistent; 1 quart; Lid not included	EA	0.05
9040-CANLID-1QT	Leaklite Paint Mix Canister Lid; Solvent resistent; 1 quart; Canister not included	EA	0.05





Item #9040-H4

#### Pallet Jacks & Dollies (HW-TOOLS-14c)

allG offers Pallet Jacks & Dollies for moving and organizing large items. These pallet jacks have a load capacity of 5,500 lbs, have 3 position hand control, 7" polyurethane steering wheels with 3" polyurethane fork wheels. Provide a 210 degree steering arc, providing perfect placement of heavy items. The Dollies provide for 600 lbs of load capacity and feature 10" solid tires. Whatever you are moving, allG has your helping hands!

Item #	Description	Unit	Wt (lb)
9182-PTJ	Standard Fork Pallet Truck (Pallet Jack) 48" x 27" 5500lbs Load Capacity	EA	153.00
5786	Hand Truck/Dollie; P-handle style; 10" pneumatic tires; 600 lbs load capacity	EA	32.00





Item #9182-PTJ

Item #5786

#### Pressure Washer & Accessories (HW14-PW)

allG offers Pressure Washers that feature easy access hose, onboard detergent tank, ergonomic spray gun, quick-click nozzle tips, 10" wheels, unique foot rest, user-friendly controls, and a 25' PVC hose. This washer is perfect for all types of cleaning projects. Also, pick up an extra hose!

Item #	Description	Unit	Wt (lb)
5313	Pressure Washer; 2800psi; 2.3 gpm; Includes onboard detergent tank, spray gun, nozzle tips, & 25 ft PVC hose	EA	75.00
5313-HOSE	Pressure Washer Replacement Hose; 1/4" x 25'; 2600 PSi max pressure; complete with M22 screw type fittings; steel wire & fabric reinforced	EA	3.00





Item #5313-HOSE

Item #5313

#5313



# **Contractor Supplies**

#### Propane Burners (CONTRAC1)

allG offers Propane Burners that feature a baffle that is designed for cooking large quantities of food quickly in large boiling pots. Simply rotate the baffle over the flame to spread the heat. Holds up to a 120-qt. boiling pot. CSA certified.

Item #	Description	Unit	Wt (lb)
5050-105KK	Propane Burner; 12" tripod jet burner; heavy duty constructed flat bar legs; 105,000 BTU	EA	10.40

Item# 5050-105KK

#### Rain Gear (HW-RG)

allG offers Rain Gear to shield you from those rainy days. From a trench coat that features a detachable hood, double fly snap, and is constructed of heavyweight PVC to a 16' x 20' poly tarp, allG is committed to keeping you dry!

Item #	Description	Unit	Wt (lb)
5761-XL-Y	Trench Coat; .35 mm; X-Large	EA	2.70
TARP-BL	Polyethylene-Coated Tarp; 16' x 20' light weight; Grommets at 36" apart; Blue	EA	5.00

#### Item #5761-XL-Y

#### Sealants -Concrete (HW-ADH-CS)

allG offers Concrete Sealant with Kwik Dry Technology. This sealant provides a permanent waterproof seal and features all-weather application, superior adhesion, won't crack or shrink, and is paintable.

Item #	Description	Unit	Wt (lb)
5075	Quickcrete Self-Leveling Sealant; Polyurethane; 10.1 oz tube	EA	1.10





#### Sealants - Fire Barrier (HW-ADH1-FB)

allG offers Fire Barrier sealant with a 4 hour fire rating that delivers great performance with tensile strength of 85 psi. Maximum operating temperature is +180 degrees Fahrenheit.

Item #	Description	Unit	Wt (lb)
5095-10.1	3M Fire Barrier Sealant; 10.1 oz; Red	EA	1.11



Item #5095-10.1

# **Contractor Supplies**

#### Sealants - Leak Seal (HW-ADH-LS)

allG offers Spray Sealant designed to fill and seal leaks and cracks. This spray provides a water-tight, flexible seal, preventing moisture penetration, rust, and corrosion. It dries to a semi-smooth, firm finish that will not sag or drip and can be top coated with latex or oil based paints.

Item #	Description	Unit	Wt (lb)
5041-12B	Rust-oleum Leak Seal; 12 oz can; Flexible rubber coating designed to fill & seal leaks & cracks; Water-tight; Can be top-coated with latex or oil-based paints; Black	EA	1.00

#### Sealants - M1 Structural (HW-ADH-05)

allG offers sealant which is solvent free, 100% solid, and will not shrink. It features a non-slump and applies vertically and overhead. It will skin over in 20 minutes and will not pick up dirt. It is paintable within 24 hours and is gun grade with no special tools or mixing required.

Item #	Description	Unit	Wt (lb)
5055-Black	M-1 Structural Adhesive/Sealant; 10.3 oz tube; Black; 24/case	EA	1.04
5055-Gray	M-1 Structural Adhesive/Sealant; 10.3 oz tube; Gray; 24/case	EA	1.27
5055-White	M-1 Structural Adhesive/Sealant; 10.3 oz tube; White; 24/case	EA	1.27
5056-PRIMER	ChemLink TPO Sealant Primer; Low VOC; Pint	EA	1.25
5056-PRIMER-GAL	Carlisle Sure-Weld TPO Sealant Primer; Clear polymer based primer for TPO membranes; Gallon	EA	7.17

#### Sealants - DuraLink (HW-ADH-DURA)

allG offers more sealant solutions with DuraLink Super Adhesion Sealant by CHEM LINK. DuraLink is an extremely elastic moisture curing sealant designed for use in residential siding, metal architecture, curtain wall construction and joints subject to movement. DuraLink's adhesion to difficult surfaces permits its use on anodized metal and coatings such as Kynar 500 (R) PVDF.

Item #	Description	Unit	Wt (lb)
5054-ALMOND	Duralink Sealant; 10.1 oz tube; Elastic; Moisture-curing; Bonds to Kynar PVDF coated metals; Almond; 24/ case	EA	1.04
5054-BLACK	Duralink Sealant; 10.1 oz tube; Elastic; Moisture-curing; Bonds to Kynar PVDF coated metals; Black; 24/case	EA	1.04
5054-BRONZE	eq:Duralink Sealant; 10.1 oz tube; Elastic; Moisture-curing; Bonds to Kynar PVDF coated metals; Medium bronze; 24/case	EA	1.04
5054-GRAY	Duralink Sealant; 10.1 oz tube; Elastic; Moisture-curing; Bonds to Kynar PVDF coated metals; Gray; 24/case	EA	1.04
5054-WHITE	$\label{eq:bound} Duralink Sealant; 10.1 \ oz \ tube; Elastic; Moisture-curing; Bonds \ to \ Kynar \ PVDF \ coated \ metals; \\ White; 24/case$	EA	1.04

### Sealants - Lubricant (HW-ADH-LUB)

allG offers Dow Corning 4 Electrical Insulating Compound as a moisture-proof seal for various metal-on-plastic & metal-on-rubber combinations.

Item #	Description	Unit	Wt (lb)
5053	Dow Corning 4 Electrical Insulating Compound; 5.3 oz tube; Moisture proof seal; Used on various metal-on-plastic or metal-on-rubber combinations	EA	0.33













#### P: 800.950.7960 | sales@allGfab.com

# **Contractor Supplies**

#### Sealants - Miscellaneous (HW-ADH-02)

allG offers high performance, commercial grade, paintable polyurethane sealants for many applications. Door, window and siding sealants are available in white, black, redwood tan, special bronze, hunter green and limestone. Black roof and flashing sealant creates a durable, flexible seal. Sealants are in 10.2 oz tubes.

Item #	Description	Unit	Wt (lb)
5056-PRIMER-UP	Firestone TPO Sealant; 10.3 oz tube; Ultraply; General purpose; White	EA	0.65
5057-AP-WHITE	Firestone AP Sealant; 10 oz tube; Polyurethane; Moisture-curing; Non-sag; White	EA	0.63
5057-WB-S-20	Firestone Water Block Sealant; S-20; 10 oz tube; For use with compression to make watertight seals; Do NOT use as an exposed caulk	EA	1.00
5059-USP	Carlisle Universal Sealant; 10.1 oz tube; Single-ply; One-part polyether sealant for weather tight seal on building substrates; VOC free	EA	1.04
5060	BASF MasterSeal NP 125 All Purpose Sealant and Adhesive; 10.1 oz cartridge; Clear; 24/case	EA	0.90
5060-GRAY	Metal Link Silicone Sealant; 10.1 oz cartridge; Slate gray; 12/case	CASE	1.09
5065-TAN	Spectrem 1 Joint Sealant; Ultra low-modulus silicone; 20 oz tube; Adobe tan; 30/case	EA	1.17
5065-BRONZE	Spectrem 1 Joint Sealant; Ultra low-modulus silicone; 20 oz tube; Special bronze; 30/case	EA	1.17
5072-BLACK	NP1 Polyurethane Sealant; 10.2 oz tube; Black	EA	0.90
5072-BRONZE	NP1 Polyurethane Sealant; 10.2 oz tube; Special bronze & medium bronze	EA	0.90
5072-GRAY	NP1 Polyurethane Sealant; 10.2 oz tube; Limestone gray	EA	0.90
5072-REDWOOD	NP1 Polyurethane Sealant; 10.2 oz tube; Redwood tan	EA	0.90
5072-STONE	NP1 Polyurethane Sealant; 10.2 oz tube; Stone	EA	0.90
5072-TAN	NP1 Polyurethane Sealant; 10.2 oz tube; Tan	EA	0.90
5072-WHITE	NP1 Polyurethane Sealant; 10.2 oz tube; White	EA	0.90
5073-GRAY	Sikaflex 1a Construction Sealant; Polyurethane; 10.1 oz tube; Limestone gray	EA	0.68
5073-WHITE	Sikaflex 1a Construction Sealant; Polyurethane; 10.1 oz tube; White	EA	0.68
5073-11FC-WHITE	Sikaflex 11FC Construction Sealant; 10.1 oz tube; White	EA	N/A
5073-1CSL-GRAY	Sikaflex 1c Self-Leveling Sealant; 10.1 oz tube; Limestone (gray)	EA	N/A
5074-BLACK	Geocel 3300 Roofing Sealant; Polyurethane; 10.1 oz tube; Black	EA	0.95



Item #5060

#### Sealants - Rubber Roofs (HW-ADH-03)

allG offers sealant and cleaner made for keeping roofs dry and leak free.

Item #	Description	Unit	Wt (lb)
5020	Carlisle Pourable Sealer Pouch; 2 liter; 2 pouches per carton	EA	8.35
5021	Carlisle Lap Sealant; Tube, Black	EA	0.63
5023	Carlisle Weathered Membrane Cleaner; Used to clean EPDM & TPO membranes; 5 gallon can	EA	35.00
5030-S10	Firestone Pourable Sealer; S10; Gallon; Includes small can of additive for mixing	EA	11.50
5031	Firestone Splice Adhesive SA1065; Gallon	EA	8.00




Item# 5030



Item# 5020

#### Stretch Wrap (HW-STRETCHWRAP)

Item #	Description	Unit	Wt (lb)
9129	Stretch Mini-Wrap; 5" x 1000' roll; Heavy Duty; 80 gauge; Includes plastic dispenser; Clear	ROLL	1.83
9129-B	Stretch Mini-Wrap; 5" x 1000' roll; Heavy duty; 80 gauge; Includes plastic dispenser; Black	ROLL	1.83
9129-1	Strech Wrap; 18" x 1500' roll; 120 gauge; Clear	ROLL	3.00
9129-18-RED	Stretch Wrap; 18" x 1500' roll; 80 ga; Red	EA	3.00





## **Contractor Supplies**

P: 800.950.7960 | sales@allGfab.com

#### Tap-Paste (HW9a)

allG offers Tap-Paste, a patented new thread tapping composition developed for machinists. Tap-Paste will increase tap life from 10% to 100% while reducing power consumption by approximately 10%. Tap-Paste is also effective as a lubricant when drilling small holes (under 1.25 "), and also works well for reaming.

Item #	Description	Unit	Wt (lb)
TAP-PASTE	Tap Paste; 16 oz bottle	EA	1.00



allG offers Tar & Accessories designed for all types of asphalt/tarring. The tar is formulated with premium grade asphalts, and provides outstanding performance. This product has excellent adhesion and waterproofing properties, and delivers consistent and dependable results. The buckets and dippers are designed for durability and ease of use.

Item #	Description	Unit	Wt (lb)
5050	Asphalt Tar Keg; Type III D312	EA	125.25
5050-QD3	Dipper; Galvanized steel; 8" handle; 3 quarts	EA	3.00
5050-TB8	Bucket; Metal; Handle; 8 Gal capacity	EA	12.00





Item# TAP-PASTE

Item #5050

#### Tie-Downs (HW-TOOLS-29a)

allG offers a heavy duty ratchet tie down straps that meet Department of Transportation guidelines for fleet cargo transportation, and has double J-hooks that secure to most anchor points. allG also offers rubber straps that resist weather and abrasion. They have rust resistant zinc coated hooks, and can be used for light-to-medium duty application.

Item #	Description	Unit	Wt (lb)
5396-1	Ratchet Tie Down Strap; 2" x 27'; Heavy duty; With flat hooks, 10,000 lb break load; 3,333 lb working load	EA	5.60
5396-2	Tie Down Strap; EPDM rubber; Steel hooks; 35"	EA	0.50
5396-3	Ratchet Tie Down Strap; 1" x 15'; 1200 lb break load; 400 lb working load	EA	0.90
5396-6PK	Ratchet Tie Down Strap; 1" x 12'; 1200 lb break load; 6 straps/ pack (pack cannot be broken)	PK	N/A
5396-CP	Tie Down Strap Corner Protector; Plastic; 3" wide	EA	0.20
5396-WINDER	Ratchet Strap Winder; Steel; Compact storage; Winds 2" to 4" wide tie down straps	EA	3.00






Item #5396-3

Item #5396-2 & #5396-CP

#### Tie Wire (CONTRAC5)

allG offers Tie Wire made of black annealed carbon steel that is strong enough to bundle rods, pipe, and lumber. Offered in rolls or individual ties (see chart below).

Item #	Description	Unit	Wt (lb)
TIEWIRE	Rebar Tie Wire; 16 ga; 3.5 lb roll; Approximately 340 ft/roll	ROLL	3.50
REBAR-TIE	Rebar Ties; 16 ga; 6"; 1000/pack	PK	0.01



Item #TIEWIRE



#### Totes (HW14-6)

allG offers Totes for varioius jobsite/office needs.

Item #	Description	Unit	Wt (lb)
9195-S	Small Collapsible Black Bulk Container - 32" x 30" x 25"	EA	66.00
9195-S-1	Small Collapsible Bulk Container Lid - 32" x 30"	EA	10.00
9195	Large Collapsible Black Bulk Container - 48" x 45" x 34"	EA	140.00
9195-1	Large Collapsible Bulk Container Lid - 48" x 45"	EA	27.00
9195-10717	20" x 17" x 13" Blue Stack and Nest Container Does not come with Lid	EA	7.00
9195-9744	Stackable Tote; 19.8" x 13.8" x 11.8" Round Trip; Attached lid; Blue	EA	7.00
9195-37G	37 Gallon Heavy Duty Hi-Top Tote with Lid	EA	N/A
DISC9195-27G	DISCONTINUED Storage Tote; 27 gallon; 19-1/2" x 28-1/2" x 15"; Durable plastic; Includes snap-on lid; Black	EA	N/A
9195-19G-CL	Sterilite Stacker Tote; 64 quart; Durable latches; Clear with blue latches	EA	N/A

#### Tow Straps (HW-TOOLS-29b)

allG offers Tow Straps with hooks that are designed for working loads over 12,000 lbs., feature environmentally friendly metal plating, and are made from recycled polypropylene. The Recovery Straps are designed for working loads over 22,500 lbs.

Item #	Description	Unit	Wt (lb)
5396-TS-15	Tow Strap; 2" x 15'; 12,000lb break load, 4,000lb weight load; Includes quick release hooks; Yellow	EA	2.50
5396-RS-20	Recovery Strap; 3" x 20'; 22,500lb break load, 7500lb weight load; Sewed loops; Yellow	EA	3.50

#### Utility Carts (HW-TOOLS-14)

allG offers Utility Carts that are lightweight, quiet, easy to maneuver in tight spots, and made from sturdy structural foam. These carts also feature rounded edges to prevent wall damage, 2-5/8" deep trays that are 19" apart, and non-marking 5" polypropylene casters: 2 rigid, 2 swivel.

Item #	Description	Unit	Wt (lb)
9175	Utility Cart; 2 shelves; 500 lb (250/shelf) load capacity; 45" x 25" x 33"	EA	43.00

#### Velcro (CS-VELCRO)

allG offers Velcro for strapping, bundling, carrying, adhearing, and anything else you can think of. Velcro is the new duct tape!

Item #	Description	Unit	Wt (lb)
5396-VELCRO	Velcro; 3/4" x 12'; One-wrap, multi-use strap; Two-sided; Black	EA	0.10
5396-VELCRO-75	Velcro; 3/4" x 75'; One-wrap, Multi-use strap; Two-side; Black	EA	1.00



Items #5396-VELCRO-75 & # 5396-VELCRO w/o package



Item #5396-VELCRO (as packaged)



Item #9195-37G



Item# 5396-TS-15



Item# 5396-RS-20

# For updated information, visit allGfab.com



P:800.950.7960 | sales@allGfab.com

#### Anchors (SE-ANCHORS)

Safety Equipment

allG offers Anchors that provide portable, durable, and safe fastening for horizontal, vertical, and overhead surfaces.

Item #	Description	Unit	Wt (lb)
5702-BAP-31214	Beam Anchor; 3-1/2" to 14"; I-Beam slider; Portable; Reusable; (2) side adjustment	EA	4.00
5702-CA-34	Concrete Anchor; 3/4" OD; Injectable; Portable; Reusable; 400 lb. Man-rated; 5000 lb. Fall arrest rated; ANSI Z359.1	EA	0.40
5702-RRA	Roof Anchor; 14-16" x 3"; Reusable; Hinged at D-ring; 5000 lb rated; ANSI Z359.1-2007 CSA Z259.12	EA	2.40
5702-PA	Guardian Parapet Wall Anchor System; For use on walls from 4"-20" thick; Single point tie-off; Rated for 5000 lbs; 28" length; 5-1/2" overall height	EA	31.00
5702-DWJA	Door/Window Jamb Anchor; Fits 21-1/2" to 51-1/2" openings; Integrated D-ring tie-off point; Non-penetrating	EA	16.20





Item #5702-CA-34

#### Back Supports (SE-BACKSUPPORT)

allG offers Back Supports in a variety of sizes. The Allegronomics back support features a comfortable neoprene pad that fits the center of back the over spine, breathable spandex, vented V-pulls, and front padded cushions that allow added comfort. The (4) polyethylene plastic stays provide a better fit. The Extra Wide back supports (med-2XL) feature an extra wide panel, an adjustable closure hook and loop material, and rubberized webbing grippers that prevent support from slipping or moving. The full-length power net material provides maximum breathability.

Item #	Description	Unit	Wt (lb)
5797	Back Support; Allegronomics Flexback; Black; One size fits most	EA	0.70





#### Barricade Items (SE-BARRICADE)

allG offers all you need to build safety barricades! From fencing to our tags, be sure to pick up all items needed to safely keep individuals from entering an unsafe area.

Item #	Description	Unit	Wt (lb)
9490-BARRICADE	Jobsite Tag; Reads: "DANGER-BARRICADE TAG"; Cardboard; Dual sided; Traditional OSHA design; 5/pk	PK	0.45
9458-FENCE	Safety Barrier Fence; Orange; 4' H x 100' L	EA	7.00
7900	Silt Fence; 2' x 100'; Includes 1-1/2" x 1-1/2" x 3' hardwood stakes on 10' spacing; Preassembled	EA	36.00



Item #5797

Item #9490-BARRICADE

#### Bolt Bags (SE-BOLTBAG)

allG offers Bolt Bags made of canvas and feature belt tunnels, drawstring closures, and tool loops.

Item #	Description	Unit	Wt (lb)
5702-BB-DS-allG	allG Bolt Bag; Heavy duty; Extra deep with belt tunnel; 2-side tool slots; With drawstring; 10" x 14" deep; White bag with red logo	EA	0.60
5702-BB	Elk River Bolt Bag with Belt Tunnel; Heavy duty; 2-side tool slots; 10" x 9" deep; Red	EA	0.60







Item #9458-FENCE

#### Carabiners & Rope Grabs (HW-TOOLS-23)

allG offers Carabiners & Rope Grabs for your safety equipment. The Carabiners feature auto lock and 3600 lbs gate strength. These carabiners are for use with harnesses or lanyards and includes triact-lock locking system. They are also handy for everyday securing jobs. allG's Carabiners meet ANSI & CSA Standards. allG's Rope Grabs feature a 2" ring with dual size trailing. They are strong and dependable.

Item #	Description	Unit	Wt (lb)
5702-CAR-12	Carabiner; 3/8" x 3-1/4" x 1-1/8" x 1/2" Gate opening; 3600 lb (16kN) gate strength; Auto twist-lock; With pin; Fall rated; 6744 lb (30kN) breaking load	EA	0.60
5702-CAR-34	Carabiner; 1/2" x 3-1/2" x 1-1/2" x 3/4" Gate opening; Auto twist-lock; With pin; Fall rated; 3600 lb (16kN) Gate	EA	0.70
5702-CARA-78	Carabiner; Aluminum; 1/2" x 4" x 2" x 7/8" Gate opening; Auto twist-lock; With pin; Fall rated; 3600 lb> (16kN) Gate	EA	0.80
5702-CAR-1	Carabiner; 1/2" x 4" x 2-1/24" x 1-1/16" gate opening; Auto twist-lock; With pin; Fall rated; 3600 lb> (16kN) Gate	EA	0.70
5702-CARS-1	Steel Carabiner; 1" x 4-7/8" x 3-1/8" x 1" gate opening; Fall rated; 3600 lb (16kN) Gate	EA	0.80
5702-CAR-214	Carabiner; 1/2" x 7-1/2" x 4-1/2" x 2-1/4" Gate opening; Auto twist-lock; With pin; Fall rated; 3600 lb> (16kN) Gate	EA	1.70
5702-WRG-38	***CLOSEOUT SALE*** Wire Rope Grab; 3/8"; Requires ALT item # 5702-CAR-12	EA	1.00
5702-RG-58114	Rope Grab; 5/8" trail; 1-1/4" ring	EA	1.30
5702-SH-34	Separator Snaphook; 9-3/4" x 2-1/4" x 3/4" gate opening; Fall rated; 3600 lb (3.6M) gate	EA	1.50



Item #5702-CARS-1



Item #5702-RG-58114

#### Climbing Safety Helmet (SE-HELMET)

allG now offers the Petzl Vertex Vented Helmet. With a six-point mesh headband, centerfit adjustment, and two sizes of headband foam to choose from, this climbing helmet is not only comfortable but also includes a shock absorbent outer shell & strong chin strap for optimal protection.

Item #	Description	Unit	Wt (lb)
5702-HELMET	Petzl Vertex Safety Helmet; Model A010CA01; Vented holes with sliding shutters; Strong chipstrap; Six-point mesh headband; Centerfit adjustment; 2 sizes of headband foam; Fit 20.5"-24.5" (53-63cm) head circumference; Yellow	EA	N/A

#### Cooling Aids (SAF-BANDANA)

allG offers Cooling Collars that allow you to stay cool while working outdoors or in hot environments. The cooling bead technology has proven to keep your skin up to 20 degrees cooler. Simply wet the entire collar in cool water and apply. One size fits all.

Item #	Description	Unit	Wt (lb)
5758	Cooling Collar; Blue	EA	0.02





Typical Application

255

For updated information, visit allGfab.com

# Safety Equipment

P:800.950.7960 | sales@allGfab.com

1.60



#### Cross Arm Straps (HW-TOOLS-24)

allG offers Cross Arm Straps that provide a portable anchorage point when placed around I-beams, pipes, or other horizontal structures. These straps are able to support up to 5000 lbs. Item # Description Unit Wt (lb)

5702-CROSSARMSTRAP Cross Arm Strap; 1-3/4" x 6'; Polyester/nylon; Web eye & D-ring EA



Item #5702-CROSSARMSTRAP

#### **Dust Masks & Respirators \*TEMPORARILY UNAVAILABLE\***

#### (HW-TOOLS-53)

\*\*\*Due to COVID-19, this item is temporarily unavailable. We are sorry for any inconvenience this might cause, and appreciate your patience and understanding during this time. - The allG Team offers Respirators which are ideal for sanding, working with fiberglass insulation, and drywall sanding. They are ideal for hot, dusty work settings that require long periods of wear.



Item #5795

Item #5792

#### Ear Plugs (HW14-4)

allG offers corded or uncorded Earplugs that are extremely comfortable, especially for long-term wear. They feature smooth, soil-resistant, closed-cell foam skin that prevents dirt build-up, and a contoured bell-shape that is easy to insert and resists the tendency to back-out of the ear canal. Each pair is individually wrapped for easy distribution on jobsites. Remember, Safety First!

Item #	Description	Unit	Wt (lb)
5769	Ear Plugs; Foam; Corded; Non-allergenic; Individually wrapped; Bright orange; ANSI S3.19. NRR 32dB; 200 pair/box	PR	0.02
5769-1	3M Ear Plugs; Foam; Tapered; Uncorded; Hypo-allergenic; NPR 28 dB; Bright orange for visibility; 200 pair/box	BOX	1.25



# Safety Equipment

#### Fall Protection Harnesses (HW-TOOLS-25)

allG offers full body Harnesses designed to meet the durability, all-day comfort, and safety requirements while working at heights on any jobsite. allG also offers Harness Accessories to complete your outfit!

Item #	Description	Unit	Wt (lb)
5702-RASP-S	02-RASP-S Peregrine RAS Platinum Series Full Body Harness; Polyester & nylon; Quick-connect buckles; Breathable padding; Pull down adjusters; Lanyard parks; Fall indicators; Removeable tool belt; Adjustable/detachable seat; Small		8.60
5702-RASP-M	Peregrine RAS Platinum Series Full Body Harness; Polyester & nylon; Quick-connect buckles; Breathable padding; Pull down adjusters; Lanyard parks; Fall indicators; Removeable tool belt; Adjustable/detachable seat; Medium	EA	8.70
5702-RASP-L	Peregrine RAS Platinum Series Full Body Harness; Polyester & nylon; Quick-connect buckles; Breathable padding; Pull down adjusters; Lanyard parks; Fall indicators; Removeable tool belt; Adjustable/detachable seat; Large	EA	8.80
5702-RASP-XL	Peregrine RAS Platinum Series Full Body Harness; Polyester & nylon; Quick-connect buckles; Breathable padding; Pull down adjusters; Lanyard parks; Fall indicators; Removeable tool belt; Adjustable/detachable seat; X-large	EA	8.90
5702-RASP-2XL	Peregrine RAS Platinum Series Full Body Harness; Polyester & nylon; Quick-connect buckles; Breathable padding; Pull down adjusters; Lanyard parks; Fall indicators; Removeable tool belt; Adjustable/detachable seat; 2XL	EA	9.00
5702-FBH-SM	SafeWave PRO+ Flex Universal Harness; Fits 5' to 5'8" tall &/or 110 to 190 lbs (5'8" tall cannot exceed 170 lbs); Second skin shoulder pads; Lanyard keepers; Quick connect chest buckle & tongue buckle leg straps; Fall arrest indicator; Meets or exceeds all OSHA standards for fall protection	EA	N/A
5702-FBH	SafeWave PRO+ Flex Universal Harness; Fits 5'10" to 6'6" tall &/or 110 to 330 lbs (5'8" tall weight limit is 190-330 lbs, 6'4"+ cannot exceed 250 lbs); Second skin shoulder pads; Lanyard keepers; Quick connect chest buckle & tongue buckle leg straps; Fall arrest indicator; Meets or exceeds all OSHA standards for fall protection	EA	N/A
5702-FBH-XXL	Full Body Harness; XX-Large; 420 lb rated	EA	5.00
5702-STINGER	AES Raptor Stinger Mobile Fall Protection Unit; Compact & transportable making it easy to load in the back of truck, fit into elevators, & through doors; Removable weights to make for easy transport upstairs; Ideal for use in installation/ maintenance of: HVAC, Christmas light, lightning protection, short wave radio antenna, bird & rodent diversion, exterior camera, & wireless network antenna; Can also be used in: roof repair, gutter cleaning, window washing support, etc.; Single worker (310 lb) fall arrest & restraint capacity	EA	N/A



Item #5702-RASP-M



Item #5702-FBH

#### Fire Extinguishers & Accessories (HW-TOOLS-50)

allG offers Fire Extinguishers that use a specially fluidized and siliconized mono ammonium phosphate dry chemical that insulates Class A fires by melting at approximately 350-degrees F and coating the surface it is applied to. This product features the chemical that smothers and breaks the chain reaction of Class B fires, and will not conduct electricity back to the operator. It has a dependable drawn steel cylinders and all metal valve construction, which is easy and economical to maintain and service. Don't forget your brackets & signs!

Item #	Description	Unit	Wt (lb)
5600-2	Dry Chemical Fire Extinguisher; 2.5 lb; Type1A 10 BC	EA	3.90
5600	Dry Chemical Fire Extinguisher; 5 lb; Type ABC	EA	8.00
5600-20	Dry Chemical Fire Extinguisher; 20 lb; Type ABC	EA	N/A
5600-BRACKET	Fire Extinguisher Bracket; For ALT Part #5600	EA	1.10
5600-SIGN	Fire Extinguisher Notice Sign; Aluminum; 24" H x 4" W	EA	1.00



Item #5600



Item #5600-BRACKET

#### First Aid Kits (SE-FAKITS)

allG offers First Aid Kits that are perfect for any jobsite, equipment, vehicles, etc. Never be caught without a First Aid Kit!

Item #	Description	Unit	Wt (lb)
5700	First Aid Kit; ANSI; 10 person	EA	0.58



For updated information, visit allGfab.com



## Safety Equipment

#### Foot Guards/Shoe Covers (HW-TOOLS-31)

allG offers Foot Guards made to be worn over shoes for maximum protection to the entire foot against falling, rolling, flying objects, or accidental tool blows. Designed to withstand an impact of 75 lbs and the foot guards fit any shoe (no rights or lefts), with 5" (average) and 5'/2" (large) widths. Made of metal, but light enough to be worn comfortably all day. A rubber toe clip, crossbar, and a one-piece rubber strap with a tension buckle to keep the guard properly positioned, these foot guards are a great solution to your jobsite needs! Also, allG offers Shoe Covers to protect jobsite flooring materials.



Item #5702-FG-RT

Item #5760-CK-'

P: 800.950.7960 | sales@allGfab.com

Typical Application

Item #DescriptionUnitWt (lb)5702-FG-RTFoot Guard with Rubber Toe Stop; AluminumPR2.005796-XLShoe Covers; Polypropylene; Non-skid blue; X-large; 50 pair/bagBAG0.75

#### Gloves - Cotton (HW-TOOLS-19a)

allG offers Knit Gloves that protects hands from sliding rope, splinters, and sharp objects. These gloves can also be used as inside liners for other, more durable gloves.

Item #	Description	Unit	Wt (lb)
5760-CK-LG	String Knit Gloves; Hemmed; Large	PR	0.11
5760-CK-MED	String Knit Gloves; Hemmed; Medium	PR	0.10
5760-CW-BR	Work Gloves; Brown jersey; Red fleece lined; One size fits most	PR	0.20



Item #5760-CW-BR

#### Gloves - Cowhide (HW-TOOLS-19)

allG offers Cowhide Gloves that protects hands from sliding rope, splinters, and sharp objects. These gloves are cream colored and perfect for general work tasks. allG also offers cotton knit gloves (allG Part #5760-2, see link below) that fit snugly into the cowhide gloves for extra comfort and protection.

Item #	Description	Unit	Wt (lb)
5760-CH-SM	Leather Driver Gloves; Keystone Thumb; Small	PR	0.40
5760-CH-MED	Leather Driver Gloves; Keystone Thumb; Medium	PR	0.40
5760-CH-LG	Leather Driver Gloves; Keystone Thumb; Large	PR	0.50
5760-CH-XL	Leather Driver Gloves; Keystone Thumb; Large	PR	0.50

# Gloves - Cut Resistant (HW-TOOLS-CRGIV)

allG keeps your safety priority with these Great White 3GX Cut Resistant Work Gloves, ANSI Cut Level 3. Made with Dyneema(r) fiber, the lightweight Dyneema(r)/Lycra shell provides dexterity and tactile sensitivity with abrasion and puncture resistivity. The polyurethane coated palm and fingertips allow for exceptional wet/dry grip. allG offers a variety of sizes.

Item #	Description	Unit	Wt (lb)
5760-GW3GX-SM	Safety Cut Pro Work Gloves; 13 gauge; Diamond technology; Polyurethane palm coating; Small	PR	0.33
5760-GW3GX-MED	Safety Cut Pro Work Gloves; 13 gauge; Diamond technology; Polyurethane palm coating; Medium	PR	0.33
5760-GW3GX-LG	Safety Cut Pro Work Gloves; 13 gauge; Diamond technology; Polyurethane palm coating; Large	PR	0.33
5760-GW3GX-XL	Safety Cut Pro Work Gloves; 13 gauge; Diamond technology; Polyurethane palm coating; X-Large	PR	0.33



ALT item #5760-GW3GX-\*



Item #5760-CH-LG



# Safety Equipment

#### Disposable Gloves \*TEMPORARILY UNAVAILABLE\* (HW-TOOLS-19h)

\*\*\*Due to COVID-19, this item is temporarily unavailable. We are sorry for any inconvenience this might cause, and appreciate your patience and understanding during this time. - The allG Team offers disposible Gloves that are ambidextrous & lightly powdered with a smooth finish. They are comfortable and durable and offer protection for two of your most valuable tools: your hands!

#### Gloves - Firm Grip (HW-TOOLS-19c)

allG offers Firm Grip Work Gloves that are all you need to get the job done. They feature nitrile-coated polyester for the combination of firm grip and high flexibility. The nitrile coating provides protection for hands and the knit wrist keeps debris out of gloves. One size fits most.

Item #	Description	Unit	Wt (lb)
5760-FG	Firm Grip Work Gloves; 13 gauge; White nylon with gray nitrile coated palm & fingers; Large	PR	0.15

#### Gloves - Latex (HW-TOOLS-19g)

allG offers Latex Gloves featuring a non-slip grip and cotton-flocked lining. These gloves are comfortable enough to wear through all of your general cleaning projects.

Item #	Description	Unit	Wt (lb)
5760-CG-XL	Cleaning Gloves; 15 mil latex; Flock-lined; 12" length; Yellow; X-Large	PR	0.20

#### Gloves - Welding (HW-TOOLS-19b)

allG offers Welding Gloves which are constructed of standard grade, shoulder split cowhide. These insulated welders feature welted fingers, Kevlar stitching and reinforced wing thumbs for extra protection in the high wear areas. Choose from the pair or the left hand only (see chart below).

Item #	Description	Unit	Wt (lb)
5760-WLD-LG	Welder Gloves; Leather; Shoulder split; Full sock; Jersey lined; Blue	PR	0.78
5760-WLD-LEFT	Welders Glove; Leather; Shoulder split; Full sock; Jersey lined; Blue; Left hand only	EA	0.95



Item #5760-D-LG



Item #5760-FG



Item #5760-CG-XL



Item #5760-WLD-LG

# For updated information, visit allGfab.com



P: 800.950.7960 | sales@allGfab.com

## Safety Equipment

#### Gloves - Work (HW-TOOLS-19d)

allG offers a variety of Work Gloves that are ideal for assembly work, clean up, and general use and construction. Either of these 3 options will protect your most valuable tools - your hands - on any project!

Item #	Description	Unit	Wt (lb)
5760-358-13L	Flex Tuff Work Gloves; HPPE lined; Synthetic leather palm; Red silicone tire tread grip; Black 2-way spandex back; Adjustable wrist; Large	PR	0.20
5760-358-13XL	Flex Tuff Work Gloves; HPPE lined; Synthetic leather palm; Red silicone tire tread grip; Black 2-way spandex back; Adjustable wrist; X-Large	PR	0.23
5760-358-14L	Hi-Visibility Safety Work Gloves; Silicone-fused; Multi-task; Black synthetic leather; Orange spandex back; Hook/loop closure; Large	PR	0.30
5760-358-14XL	Hi-Visibility Safety Work Gloves; Silicone-fused; Multi-task; Black synthetic leather; Orange spandex back; Hook/loop closure; X-Large	PR	0.35
5760-358-15L	Multi-Task Work Gloves; Synthetic leather palm with G foam patch palm padding; Spandex back; Large	PR	0.25
5760-358-15XL	Multi-Task Work Gloves; Synthetic leather palm with G foam patch palm padding; Spandex back; X-Large	PR	0.26



Item #5760-358-13\*



Item #5760-358-15\*

#### Glove Accessories (HW-TOOLS-GLVACC)

Item #	Description	Unit	Wt (lb)
5760-CLIP	Multi-Use Glove Safety Clip; Plastic with metal carabiner; Black; 3/pack	PK	0.11

#### Hard Hats (HW-TOOLS-21a)

allG offers the Hard Hats from MSA Safety Works made of polyethylene. These hard hats have ratchet suspension and a high degree of protection. They are durable and lightweight; designed to sit comfortably for all day wear without fatigue or discomfort. The allG Item #5765 has a brim extending over the neck and ears to block harmful UV rays. Ask for your free allG hard hat sticker!

•	•		
Item #	Description	Unit	Wt (lb)
5765	Hard Hat; Full brim; Ratchet suspension; Made in USA; Meets ANSI Z89.1-2009 Type 1 Class C, E, & G requirements; White	EA	0.88
5765-HHV	Hard Hat; Vented; Ratchet suspension; White	EA	0.60
5765-1	Hard Hat Replacement Suspension; For use in ALT Part #5765 Hard Hat	EA	0.50
5764	Hard Hat Face Sheild Frame; Nylon; Full brim; Accepts ALT part #5764-1 face sheild	EA	N/A
5764-1	Standard Hard Hat Face Shield; Fits ALT part #5764; Clear	EA	N/A

#### Hard Hat - Sweat Bands (HW-TOOLS-21b)

allG offers Sweat Bands that are ideal for absorbing moisture to protect your eyes and keep you cool. These bands fit perfectly under hard hats.

Item #	Description	Unit	Wt (lb)
5765-SB	Sweat Band; Terry cloth; Snap on; Navy blue	EA	0.10



Item #5765-HHV

 $\otimes$ 

Item #5765-1

Item #5765-SB

Typical Application

#### Hard Hat - Brow Pads (HW-TOOLS-21e)

allG offers Hard Hat Brow Pads that are ideal for absorbing moisture. They are removable, washable, and replaceable.

Item #	Description	Unit	Wt (lb)
5765-BP	Brow Pad; Cushioned pad absorbs moisture; Removeable, washable, & replaceable; Blue	EA	0.02



Item #5765-BP (hard hat sold separately)

#### Hard Hat - Winter Liners (HW-TOOLS-21c)

allG offers Hard Hat Winter Liners that feature a quilted nylon tricot outer shell, flame resistant finish, adjustable chin strap, and safety helmet attachment straps.

Item #	Description	Unit	Wt (lb)
5766	Quilted Hard Hat Liner; One size fits most	EA	0.14

#### Hard Hat - Pullover Liners (HW-TOOLS-21)

allG offers Hard Hat Pullover Liners that are flame-resistant, durable, and perfect for cold weather.

Item #	Description	Unit	Wt (lb)
5766-K	Liner; Pull over; Knitted spandex	EA	0.10

#### Hard Hat - Doo Rags (HW-TOOLS-21g)

Hard Hat - Chin Straps (HW-TOOLS-21f)

adjustment.

Description

Item #

5765-CS

allG offers Doo Rags that are ideal for use under hard hats. The are 100% cotton, have a 6-panel headwrap, and have been treated for softness. One size fits most.

Item #	Description	Unit	Wt (lb)
5765-DRB	***CLOSEOUT SALE*** Doo Rag; 100% cotton; 6-panel headwrap; Treated	EA	0.10
	for softness; One size fits most; Black		

allG offers Hard Hat Chin Straps that feature a comfortable elastic strap with slider size

Chinstrap; Adjustable elastic strap; Fits all styles of hard hats

Wt (lb)

0.02

Unit

FA

Item# 5765-DRB

Item# 5765-DRC

Item #5765-CS

Typical Application



Item #5766-K (hard hat sold separatel)





Safety Equipment





## Safety Equipment

P: 800.950.7960 | sales@allGfab.com

#### Hard Hat - Neck Shields (HW-TOOLS-21h)

allG offers Hard Hat Neck Shields that feature a convenient loop-around helmet suspension with metal grommets. They hang freely to protect you from sun and heat and are made in the USA.

Item #	Description	Unit	Wt (lb)
5765-NS	Neck Shield; 100% polyester mesh; Connects to hard hat brim; Protects from sun & heat; Hi-vize	EA	0.05
	lime		

#### Hard Hat - Pencil Clips (HW-TOOLS-211)

allG offers Pencil Clips that is a multi-purpose adhesive pencil clip ideal for use with hard hats. It keeps pens or pencils handy when on the jobsite.

Item #	Description	Unit	Wt (lb)
5765-PCB	***CLOSEOUT SALE*** Pen/Pecil Hard Hat Clip; Adhesive back to adhere to hard hat; Blue	EA	0.02



Item #5765-PCB



Item #5765-NS (hard hat sold separately)

Typical Application (hh & pencil sold separately)





allG offers Hard Hat Head Lamps that feature a impact-resistant ABS case, an unbreakable polycarbonate lens, and 1 super high flux LED, 100,000 hour life. The run times are low beam (25%) up to 24 hours, and high beam (100%) up to 6 hours at regulated intensity.

Item #	Description	Unit	Wt (lb)
HEADLAMP	Industrial Hard Hat Headlamp; 50/10 lumens; Uses (2) AAA batteries	EA	0.25

#### Impalement Protection (HW-TOOLS-58)

allG offers Impalement Protection devices to prevent injuries from protruding rebars. These devices feature curved steel plates and are capable of withstanding, at a minimum, the impact of a 250 pound weight dropped from a height of 10' without penetration or cracking.

Item #	Description	Unit	Wt (lb)
2393	Impalement Protection Device; Steel plated; For round objects 3/8" - 7/8" diameter	EA	0.20

## Knee Pads (HW-TOOLS-26)

allG offers Knee Pads to protect your knees while working on a variety of jobs. These knee pads feature buckle style closures, heavy plastic front caps for easy knee swiveling, thick foam padding for all-day comfort, and adjustable elastic straps. One size fits all.

Item # Description		Unit	Wt (lb)
5702-KP Knee Pads; Er	gonomic protection; Hard cap; Elastic, adjustable buckle; One size fits most	PR	0.75



ltem #2393



Steel plate on underside



Item# HEADLAMP

Item #5702-KP

## Safety Equipment

#### Lifelines (HW-TOOLS-22)

allG offers Lifelines to handle a variety of jobsite needs. The 100' Rope Sayfline Horizontal Lifeline System is lightweight, easy to install, and portable. Just disassemble and take to the next job (meets ANSI & OSHA standards). The 50' Self- Retractable Lifeline has a galvanized aircraft cable lifeline, carabiner & tagline included, swivel Zsnaphook 3.6M Gate with fall indicator, and is man-rated at 310 pounds (meets or exceeds ANSI Z359.1-2007 & Current OSHA Regulations). The 50' and 100' Rope Lifelines include a z-snaphook and thimble eye.

Item #	Description	Unit	Wt (lb)
5702-50LIFELINE	Lifeline; Rope; 5/8" x 50'	EA	4.00
5702-100LIFELINE	Rope Lifeline; 5/8" x 100'	EA	8.00
5702-20RELIFELINE	Self-Retractable Lifeline; 20'	EA	12.00
5702-50RELIFELINE	Lifeline; Self-retractable; 50'	EA	14.30
5702-HL-100	Lifeline; Sayfline System (model #7600510); 100'; Horizontal	EA	24.00
5702-33RELIFELINE	Protecta Self-Retractable Lifeline; High-stregnth & lightweight; Stackable housing design; Internal & external energy absorption systems; Swiveling self-locking snap hook & anchorage point; Built-in carrying handle; 3M Model Number: 3590543; 33'	EA	19.00





Item #5702-50RELIFELINE

#### OSHA Construction Safety Manuals (SE-OSHA)

allG offers OSHA Construction Safety Manuals to help employees recognize hazards and avoid accidents. Each book features an easy-to-read format, full-color graphics, and chapter quizzes. The compact size makes it a convenient reference for employees and provides immediate access to key OSHA regulations, info on jobsite hazards, and practical safety tips. Available in English and Spanish.

Item #	Description	Unit	Wt (lb)
9490-OSHA	OSHA Keller's Construction Safety Book; 6th Edition; English version	EA	0.65
9490-OSHA-SP	OSHA Keller's Safety Book; 5th Edition; Spanish version	EA	0.75



#### Item #9490-OSHA

#### Rain Gear (HW-RG)

allG offers Rain Gear to shield you from those rainy days. From a trench coat that features a detachable hood, double fly snap, and is constructed of heavyweight PVC to a 16' x 20' poly tarp, allG is committed to keeping you dry!

Item #	Description	Unit	Wt (lb)
5761-XL-Y	Trench Coat; .35 mm; X-Large	EA	2.70
TARP-BL	Polyethylene-Coated Tarp; 16' x 20' light weight; Grommets at 36" apart; Blue	EA	5.00



Item #5761-XL-Y

#### Safety Glasses (SE-GLASSES)

allG offers Safety Glasses that feature durable, lightweight polycarbonate lenses with a scratch-resistant coating. The smoke glasses feature a 9-base curve that offers great wrap-around protection, hard-coated polycarbonate lens with 99% UV protection, anti-fog lens, and rubber temples for ultra hold and flexibility. allG also offers Safety Glasses with Readers (+1.50 power) and Side Shields. See chart below.

Item #	Description	Unit	Wt (lb)
9203-15-CLEAR	Safety Glasses; Clear	EA	0.05
9203-15-CLEAR-1.5	Safety Glasses; 1.5 magnifier; Clear	EA	0.04
9203-15-HY-CL	Hybrid Safety Glasses; With foam insert; Clear	EA	0.50
9203-15-SMOKE	Safety Glasses; Smoke	EA	0.05
9203-15-HY-GRY	Hybrid Safety Glasses; With foam insert; Gray	EA	0.50
9203-15-SIDE	Safety Glasses; Over-the-glass (to be worn with glasses); Clear; 1 EA=1 PR	EA	0.64



R

Item #9203-15-CLEAR

Item #9203-15-SMOKE



#### Safety Equipment

#### Safety Vests (HW-TOOLS-21)

allG offers Safety Vests designed with you in mind; order your size instead of a "one-size-fits-all" version. To keep you cool and safe, these vests offer breathable, Hi-Viz Yellow Polyester, and are certified as ANSI/ISEA 107-2004 Class 2. They have a 360 degree reflective stripe and two horizontal stripes so you can be seen both day and night.

Item #	Description	Unit	Wt (lb)
SAFETY-VEST-MED	Safety Vest; Medium; PVC coated; Velcro closure; (1) 360 degree reflective stripe; (2) horizontal reflective stripes; ANSI Class 2; Yellow	EA	0.50
SAFETY-VEST-L	Safety Vest; Large; PVC coated; Velcro closure; (1) 360 degree reflective stripe; (2) horizontal reflective stripes; ANSI Class 2; Yellow	EA	0.50
SAFETY-VEST-XL	Safety Vest; X-Large; PVC coated; Velcro closure; (1) 360 degree reflective stripe; (2) horizontal reflective stripes; ANSI Class 2; Yellow	EA	0.50
SAFETY-VEST-2XL	Safety Vest; 2XL; PVC coated; Velcro closure; (1) 360 degree reflective stripe; (2) horizontal reflective stripes; ANSI Class 2; Yellow	EA	0.50
SAFETY-VEST-3XL	Safety Vest; 3XL; PVC coated; Velcro closure; (1) 360 degree reflective stripe; (2) horizontal reflective stripes; ANSI Class 2; Yellow	EA	0.50
SAFETY-VESTWP-M	Safety Vest; Medium; Polyester mesh; Pockets include: front radio, front divided, back clipboard, and large interior; Zipper closure; (2) 360 degree reflective stripe; (2) horizontal reflective stripes; ANSI 107 Type R, Class 2; Hi-Viz lime	EA	N/A
SAFETY-VESTWP-L	Safety Vest; Large; Polyester mesh; Pockets include: front radio, front divided, back clipboard, and large interior; Zipper closure; (2) 360 degree reflective stripe; (2) horizontal reflective stripes; ANSI 107 Type R, Class 2; Hi-Viz lime	EA	N/A
SAFETY-VESTWP-XL	Safety Vest; X-Large; Polyester mesh; Pockets include: front radio, front divided, back clipboard, and large interior; Zipper closure; (2) 360 degree reflective stripe; (2) horizontal reflective stripes; ANSI 107 Type R, Class 2; Hi-Viz lime	EA	N/A
SAFETY-VESTWP-2X	Safety Vest; 2XL; Polyester mesh; Pockets include: front radio, front divided, back clipboard, and large interior; Zipper closure; (2) 360 degree reflective stripe; (2) horizontal reflective stripes; ANSI 107 Type R, Class 2; Hi-Viz lime	EA	N/A
SAFETY-VESTWP-3X	Safety Vest; 3XL; Polyester mesh; Pockets include: front radio, front divided, back clipboard, and large interior; Zipper closure; (2) 360 degree reflective stripe; (2) horizontal reflective stripes; ANSI 107 Type R, Class 2; Hi-Viz lime	EA	N/A



Item #SAFETY-VEST-\*

#### Seam Roof Clamps (HW-TOOLS-28)

allG offers Seam Roof Clamps that install on flat or sloped metal standing seam roofs as a temporary anchor point for use with a fall protection system. The unique, reversible design allows a clamp to be quickly and easily attached to seams up to 1" wide and used on MR-24 (or equivalent) as well as VSR (or equivalent) profile roof panels.

Item #	Description	Unit	Wt (lb)
5702-SC-2W	2-Way Standing Seam Roof Clamp	EA	8.00
5702-SSRA-1	Standing Seam Roof Anchor; 1"; Solid 6061-T6 aluminum body with (12) stainless steel set screws; Non-penetrating; Includes 5000 lb certified D-ring for single man attachment	EA	N/A
5702-SSRA-SS	Standing Seam Roof Anchor Set Screw; Nylon tip; To be used with ALT part #5702-SSRA-1	PK	N/A
5702-SSRA-TW	Standing Seam Roof Anchor Torque Wrench; 1/4" with 3/16" socket bit; Click-type; Adjustable in IN/LBS; To be used with ALT part #5702-SSRA-1	EA	N/A



Item #5702-SC-2W

#### Soft Seat Belts (HW-TOOLS-30)

allG offers Soft Seat Belts with 1-3/4' nylon webbing, a friction buckle, and adjustable leg straps.

Item #	Description	Unit	Wt (lb)
5702-SOFTSEAT	Soft Seat Belt	EA	1.50



Item #5702-SOFTSEAT

## Safety Equipment

#### Tape - Safety (EC-TAPE-02)

allG offers Safety Tapes, detectable and non-detectable, available in 3" & 6" widths.

Item #	Description	Unit	Wt (lb)
5750-11	Caution Tape; "Caution"; Non-detectable; 3" x 1000'; Yellow with black lettering	EA	5.50
5750-BT	Caution Tape; "Caution Electric Line Buried Below"; Non-detectable; 6" x 1000'; Red	EA	9.90
5750-BDT-3	Caution Tape; "Caution Electric Line Buried Below"; Detectable; 3" x 1000'; Red	EA	7.50
5750-BDT-6	Caution Tape; "Caution Electric Line Buried Below"; Detectable; 6" x 1000'; Red	EA	15.00
5750-BDT-TELE	Caution Tape; "Caution Telephone Cable Buried Below"; Detectable; 6" x 1000'; Orange	EA	14.60
5750-BARRICADE	Barricade Tape; Red with black lettering; Reads: "DANGER"; 2 mil thick; 3" x 1000' roll	EA	1.88
5750-SFTYYEL	Safety Tape; Industrial vinyl floor tape; 3" x 36 yards; 6 mil vinyl; Unlaminated; General purpose; Yellow	EA	1.20
5750-STA-1-4	Safety Tape Applicator; For 1" to 4" wide tape	EA	19.00



Item #5750-11



Item #5750-BDT-6

#### Tie-Offs (HW-TOOLS-29)

allG offers an array of Tie-Offs, all of which meet ANSI Z359 Standards.

5702-LAN-126ADJ       Lanyard; Adjustable; Captive eye carabiner; 3.6M gate; 1/2" x 6'       E         5702-LAN-6SH       Lanyard; Nylon web positioning with 1" snaphooks; Adjustable length; 1" x 6'       E         5702-LAN-6CE       Flex-NoPac Lanyard; Energy absorbing web with captive eye aluminum carabiner; Nylon and Polyester web; Stretches 4.5 ft-6 ft; 1-1/2" x 6'	EA EA EA EA	4.00 2.80 2.60
5702-LAN-6SH       Lanyard; Nylon web positioning with 1" snaphooks; Adjustable length; 1" x 6'       E         5702-LAN-6CE       Flex-NoPac Lanyard; Energy absorbing web with captive eye aluminum carabiner; Nylon and Polyester web; Stretches 4.5 ft-6 ft; 1-1/2" x 6'       E         5702-LAN-6ZSR       FLEX-NoPac Lanyad; Energy absorbing with Zsnaphook and Zrebar hook; Twin leg; 1-1/2" x       E	EA	
5702-LAN-6CE       Flex-NoPac Lanyard; Energy absorbing web with captive eye aluminum carabiner; Nylon and Polyester web; Stretches 4.5 ft-6 ft; 1-1/2" x 6'         5702-LAN-6ZSR       FLEX-NoPac Lanyad; Energy absorbing with Zsnaphook and Zrebar hook; Twin leg; 1-1/2" x		2.60
Polyester web; Stretches 4.5 ft-6 ft; 1-1/2" x 6' 5702-LAN-6ZSR FLEX-NoPac Lanyad; Energy absorbing with Zsnaphook and Zrebar hook; Twin leg; 1-1/2" x E	FΔ	
	L/1	3.50
	EA	5.80
5702-LAN-3 Zorber Lanyard; Energy absorbing; Nylon web; Snaphooks on each end; 1" x 3' E	EA	2.30
5702-LAN-TB9 MSA Workman Mini Lanyard; Tie-back; Energy absorbing; Twin leg with D-ring & swivel eye E connection; Self-retracting; 9'	EA	22.98
5702-CBLSL-6 Cable Sling; 1/4" x 6'; Vinyl coated GAC anchorage connector; 2" and 3" Rings; Man-rated E 310 lbs	EA	2.00
5702-SL-3 EZE-Man Sling; Includes triangle & D-ring; 1-3/4" x 3' E	EA	1.40
5702-SL-6 EZE-Man Sling with Triangle and D-ring; 1-3/4" x 6' E	EA	1.60
5702-TOSL-3 Eagle Tie-Off Sling; 1" x 3'; Full length wear pad with 4" half loop; Web eye on both ends E	EA	0.60
5702-SHINGLETIE Shingle Tie-Off Anchor E	EA	1.00
5702-TH-35 Tool Holding Lanyard; Stretchable; 35" Length; 42" Extended length with locking carabiner E (sold seperately)	EA	1.20



Item #5702-LAN



Item #5702-SHINGLETIE



## Safety Equipment

P: 800.950.7960 | sales@allGfab.com

#### Trauma Relief Strap (SE-TRAUMARELIEF)

Committed to our customer's safety needs, allG supplies Elk River Trauma Relief Straps, used to prevent trauma to the legs after a fall occurs. Trauma Relief Straps are sold in pairs (one for each leg), allow for adjustable loop length, and are compact & lightweight. Julane Bentley, allG Safety Coordinator, urges you to "be safety smart from the start".

#### Triangles, Cones, & Fencing (HW-TOOLS-27a)

allG offers Safety Triangles, Cones, & Fencing for an array of uses. Most commonly, the triangles & cones are used to safely divert drivers to avoid disabled vehicles and roadside emergencies. The triangles feature snap-together assembly for quick and easy set up, a weighted base for extra stability, and durable fluorescent orange plastic with red reflectors. The cones are orange with reflective collars. The fencing is highly visible orange and able to bend around to any shape needed.

Item #	Description	Unit	Wt (lb)
9458	Safety Triangle Kit; Meets or exceeds all DOT FMVSS125 requirements; Kit includes (3) orange/red warning triangles & storage box	PK	11.00
9458-TCC-OW	Traffic Channelizer Cone; 49.25" H x 7.6" W; Orange & white alternating pattern	EA	3.00
9458-TCCRB-30	Traffic Channelizer Cone Rubber Base; 7.75" opening; 30 lb	EA	30.00
9458-CONE	Safety Cone; 28"; Orange	EA	4.60
9458-PFM-RY	Perimeter Flag Markers; (42) 12" x 18" flags; 105 ft strand; Exceeds 500 lb break strength; OSHA approved; Red & yellow	EA	N/A
9458-FENCE	Safety Barrier Fence; Orange; 4' H x 100' L	EA	7.00
7900	Silt Fence; 2' x 100'; Includes 1-1/2" x 1-1/2" x 3' hardwood stakes on 10' spacing; Preassembled	EA	36.00
7900G-WW14-48	Welded Wire Fencing; 14 ga galvanized; 2" x 4" spacing; 48" tall x 50' roll	ROLL	27.87
FENPIPE-BS-114-40	Schedule 40 Steel Pipe; Bare; No grade; 1-1/4"; 21' lengths	FT	2.72
FENPIPE-114-45	Schedule 40 Steel Pipe Elbow; Bare; 1-1/4"; 45 degree	EA	N/A
FENPIPE-114-90	Schedule 40 Steel Pipe Elbow; Bare; 1-1/4"; 90 degree	EA	N/A
FENPIPE-114-T	Schedule 40 Steel Pipe Elbow; Bare; 1-1/4"; T-fitting	EA	N/A
FENPIPE-BS-2-10	Schedule 10 (.109 wall) Steel Pipe; Bare; No grade; 2" (2-3/8" OD); 21' lengths	FT	2.64
FENPIPE-BS-2-40	Schedule 40 (.154 wall) Steel Pipe; Bare; No grade; 2" (2-3/8" OD); 42' lengths	FT	3.65
FENPIPE-BS-212-40	Schedule 40 Steel Pipe; Bare; No grade; 2-1/2" (2-7/8" OD); 42' lengths	FT	5.83

#### Wasp & Hornet Spray (HW-TOOLS-57)

allG offers a fast-acting, powerful aerosol Wasp and Hornet Spray to saturate nests instantly and eliminate hornets, wasps, and yellow jackets from areas where nests are built. Lasting residual deposit prevents re-infestation for weeks. This product features a fast-acting formula which sprays up to 20 feet. Also effective on mid-air, in flight targets. Safe for use indoors and outdoors; refer to label and technical data for correct application indoors. Does not contain ozone depleting substances.

Item #	Description	Unit	Wt (lb)
9045	Wasp & Hornet Spray; 27' spray; 20 oz	EA	1.16



#5702-TRS-34

ltem #9458



Item #9458-CONE





#### Drills & Kits (HW12-1)

allG offers Drills and Drill Kits which include tools, batteries, and chargers to meet your specific need. The drills and kits feature dual speed range for versatility and control, lightweight and compact design for tight spaces, and Lithium-Ion batteries (when applicable) for long-lasting charging performance.

For updated information, visit allGfab.com

Item #	Description	Unit	Wt (lb)
5320-CD	Makita Drill; 1/2"; Cordless; 18-volt; 480 lbs of torque; Battery & charger sold separately	EA	3.70
5320-CDHD	Makita 18V LXT® Lithium-Ion Cordless Hammer Driver-Drill (Tool Only); 1/2"; Heavy duty; 750 lbs of torque Old Model: BHP454Z Replaced by: LXPHO3Z	EA	N/A
5320-ID	Makita Impact Driver; Battery & charger sold separately	EA	2.90
5320-18V-6PC	Makita Tool Combo Kit; cordless; 18-volt; (6) pieces: drill, impact driver, circular saw, recipro saw, flashlight, grinder, (2) batteries, charger, & canvas bag	EA	42.40
5325	Makita Drill; 1/2"; Variable speed; Reversible; Includes side handle, drill chuck, & chuck key	EA	6.50
5320-18V-KIT	Makita Drill Kit; 1/2"; Commercial grade; Cordless; 18-volt; Includes drill, impact drill, (2) 3.0 lithium-ion batteries, charger, & case	EA	14.20
5311	CS Unitec Compact Portable Magnetic Drill; Heavy duty; Drill up to 1-1/2" diameter; 13" High; 9.25 AMP double-insulated motor	EA	24.00
5371	***CLOSEOUT SALE*** Bosch 24v Battery Pack	EA	2.76
5373	Bosch 24v Battery Pack - New Style	EA	3.00
5374	Bosch 24v Battery Charger; new style	EA	2.56
5375	Makita 1" Rotary Hammer; 3-mode operation: hammer only, hammer with rotation, & rotation only; Variable speed reversible (VSR); Ergonomic D-shaped handle; Accepts SDS-PLUS bits; Includes (1) tool case, (1) side handle, & (1) depth gauge	EA	11.90
5376-AIW-38B	Ironton Butterfly Air Impact Wrench; 3/8"; 3 CFM air consumption; 75 ft-lbs maximum torqu; Variable speed; Compact aluminum body with rubber scuff guard	EA	N/A



Tools



Item #5316-KIT

#### Staple & Nail Guns (HW-12-4)

allG offers the Arrow Fastener Staple and Nail Gun which has forward action design that eliminates squeezing. This fastener shoots (6) types of T50 staples and drives 9/16" brad nails. It utilizes (7) types of PowerShot staples with a 9/16" drive. The visual refill window makes checking staple levels convenient. The chamber mechanism allows for easy loading and a contour design offers a comfortable grip. It is a great tool for upholstery, screening, roofing, wiring, and most any other fastener tasks.

Item #	Description	Unit	Wt (lb)
5317	T50 Professional Staple Gun; Heavy duty; 18-gauge; Chrome finish	EA	2.00
STAPLE-T50	504IP T50 Staples; Style T50; 1/4" tack; 5000/pack	PK	1.05





ltem #5317

Item #STAPLE-T50

#### Grinders (PTG)

allG offers Grinders to suit most cutting and grinding operations. The grinders feature a rear handle that rotates with just the push of a button with positive stops every 90 degrees.

Item #	Description	Unit	Wt (lb)
5322	Makita Angle Grinder; Paddle switch; Corded; 4-1/2"; Net weight 4.5 lbs.; 7.5 amp	EA	6.50
5328	***CLOSEOUT SALE*** Ryobi 18 Volt 4.5 Inch Angle Grinder	EA	5.30
DISC-5320-AG	***CLOSEOUT SALE*** Makita Angle Grinder; 4-1/2"; 18 volt; Cordless; Battery & charger sold separately; Makita has discontinued, see 5320-AG	EA	4.00





Tools



P: 800.950.7960 | sales@allGfab.com

#### - -

**Power Saws** (*PTS*) allG offers Power Saws which, cut after cut, deliver power, performance, and capacity with less weight and more ease-of-use features. Makita has a full range of corded and cordless saws with blades for cutting wood, metal, and masonry.

Item #	Description	Unit	Wt (lb)
5318	Makita Portable Band Saw	EA	18.00
5318-TABLE	Makita Portable Band Saw Table	EA	20.00
5320-BS	Makita Band Saw; Cordless; 18 volt; Battery & charger sold separately	EA	13.80
5320-CS	Makita Circular Saw; 18 volt; battery & charger sold separately	EA	5.50
5320-RS	Makita Recipro Saw; Cordless; 18 volt; Includes (1) saw blade; Battery & charger sold separately	EA	7.40
5323	Makita Concrete Saw; 14 "; 73cc	EA	22.00
5324	Makita Hypoid Saw; 7-1/4" Blade; 5/8" Arbor; 15 AMP; Large cutting capacity: 2-3/8" at 90 degrees; 1-3/4" at 45 degrees, & 1-9/16" at 50 degrees; Includes wrench and framing blade	EA	18.00
5326	Makita Chop Saw; 14"	EA	41.80



Item #5320-RS



Item #5320-CS

#### Hammer Drills (PTARH)

allG offers Rotary Hammers to handle a variety of jobsite needs. The Makita Demolition Hammer with AVT offers over 18 foot-pounds of breaking force to help break through the toughest materials. Using standard SDS-MAX chisels, it will quickly break through anything in your way. Features: Rubberized, ergonomic soft grip provides more comfort and control & 12 bit-angle settings allow user to reposition for their application. The Makita Spline Hammer Drill is a burly hammer with a powerful 11 amp motor and spline drive system to power through the toughest jobs. It switches from rotary hammer to hammer-only mode. Air cushion design enables hard-hitting, fast drilling.

Item #	Description	Unit	Wt (lb)
5343	Makita Hammer Drill; spline rotary; 1-9/16"; (2) mode operation: hammering only/hammering with rotation; includes tool case	EA	28.60
5360	Makita Hammer/Ground Rod Driver; 27 lb; Variable speed; Demolition; Accepts SDS-Max bits; Include side handle, bull point bit, grease, & tool case with wheels	EA	46.00
5320-RH	Makita Rotary Hammer Drill (Tool Only); Cordless; 7/8"; 18 Volt LXT lithium-ion; Accepts SDS-PLUS bits; Battery & charger sold separately	EA	7.20
5320-RH-KIT	Makita Rotary Hammer Drill Kit; Cordless; 7/8"; 18 Volt LXT lithium-ion; Accepts SDS-PLUS bits; Kit includes (2) batteries, (1) charger, (1) contractor bag, (1) side handle, & (1) depth gauge	EA	15.00
5320-AVTRH-DE	Makita Rotary Hammer Drill with HEPA Dust Extractor; 1"; 13.1' cord; Anti-vibration technology (AVT) counterbalances for less vibration; Built-in HEPA dust extractor; Accepts SDS-PLUS bits; Includes: (1) HEPA filter, (1) side handle, (1) depth rod, & (1) tool case	EA	9.70
5320-AVTRH-FILT	Replacement HEPA Filter for ALT part #5320-AVTRH-DE	EA	0.23
5320-LXT1RH-DE	Makita Rotary Hammer Drill with HEPA Dust Extractor; 1"; Cordless; 18-volt LXT Lithium-Ion battery; Brushless; Accepts SDS-PLUS bits; Includes HEPA dust extractor attachment (battery & charger not included)	EA	15.00



Item #5360

For updated information, visit allGfab.com

P: 800.950.7960 | sales@allGfab.com

#### Generators (HW12-2)

allG offers a variety of Generators which produce less than 59 decibels of sound and has a recoil starter systems for easy, reliable starts. They also have a built-in oil sensor that will shut off ignition at low oil levels.

	<b>9</b> · · · · · · · · · · · · · · · · · · ·		
Item #	Description	Unit	Wt (lb)
5365-H-1000W	Honda Generator; 1000 Watt; lightweight, super quiet, hand carry; weighs only 29 lbs; model #EU1000IAN	EA	29.00
5365-1100W	Makita Generator; 1100 Watt; 2.5 HP, 85 cc., Overhead Valve (OHV) engine; 4.2 hrs runtime from 1.1 gal fuel tank; lightweight, super quiet, model #G1100	EA	55.00
5365-H-2000W	Honda Generator; 2000 Watt; lightweight, super quiet, model #EU20001	EA	46.30

#### Power Tool Accessories (PT-ACC)

allG offers Power Tool Accessories to handle all of your jobsite needs!

Item #	Description	Unit	Wt (lb)
5349	Universal Replacement Starter Handle Kit; Fits wide variety of small engine applications; Includes: (1) T-shaped starter handle & (1) 80" nylon rope	EA	0.15

#### Ladders (HW-TOOLS-17)

allG offers Ladders made of fiberglass in an array of extension capacities. The Little Giant is versatile with many different applications and can be coupled with the accessories that allG offers. The extension ladders can lift you as high as you need to go! allG also offers Step Ladders for those hard-to-reach places.

Item #	Description	Unit	Wt (lb)
A5780	Little Giant Ladder (15422-001 Model 22 Type 1A); Aluminum; Adjustable height; Multi-purpose; 22 foot	EA	44.00
5780-FG	Extension Ladder; Little Giant 15145; Model 22; Type 1A; Fiberglass; 22'; Adjustable height; Multi-purpose	EA	59.00
5780-OF	Outer Replacement Feet Kit; For Little Giant model 22 - 15145 fiberglass ladder; Each pack contains (4) replacement feet	PK	1.79
5780-WP	Work Platform; Fits any Little Giant ladder rung; Rated to support up to 300 lbs	EA	4.20
5780-PT	Project Tray; Attaches to any Little Giant ladder	EA	3.50
5780-LK	Replacement Label Kit for Little Giant Ladder Model 15145	EA	1.01
5780-OUT-NW	Outers Replacement Kit; No wheels; For Little Giant model 22 - 15145 fiberglass ladder; Each pack contains (1) replacement outer	PK	16.00
5782-6	Step Ladder; Fiberglass; 6'; 250lb capacity; Type I ANSI rating	EA	20.74
5782-8	Step Ladder; Fiberglass: Type 1A; 300 lb capacity; 8' with 3" extruded aluminum steps	EA	27.22
5782-12	Step Ladder; Fiberglass; 12'; Industrial rated 300lb type IA	EA	45.56
5781-16	Extension Ladder; Fiberglass; 16'; Type 1A; 300 lb load rating	EA	33.60
5781-20	Extension Ladder; Fiberglass; 20'; Type 1A; 300 Lb load rating	EA	N/A
5781-32	Extension Ladder; Fiberglass; 32'; Type 1A; 300 Lb load rating	EA	74.00
5781-40	Extension Ladder; Fiberglass; 40 foot; 300 lb load rating	EA	93.00
5781-SAFETY-EXT	Ladder Safety Extension; Provides (2) offsetting handrails; Extends 3+ feet; OSHA standard 1926.1053(b) compliant	EA	N/A

Item #5780-FG



Item #5782-6

#### Battery Chargers (HW12-3a)

allG offers Chargers with unique charging technology that uses (3) active controls (current, voltage, and terminal) to maximize the life of the battery. They offer a 30-minute fast charge, built-in advanced CPU which collects data from the battery's memory chip to determine the optimum charging method, and an on-board forced air cooling system cools the battery to maximize the life during charging. The Ryobi ONE+ delivers value and performance. It charges all 18 volt, ONE+ batteries in 1 hour or less. The charger has RYOBI patented IntelliPort Technology, which protects battery cells, maximizes battery life, and conserves energy so well it earned an ENERGY STAR logo. The diagnostic read-out provides charging status and even lets you know if the battery is too hot or cold to charge.

Item #	Description	Unit	Wt (lb)
5320-CHARGER	Makita Battery Charger; 18 volt	EA	1.00
5312	***CLOSEOUT SALE*** Ryobi Battery Charger; 18 volt	EA	2.00



Item #5320-CHARGER



Item #5312







# For updated information, visit allGfab.com

P:800.950.7960 | sales@allGfab.com



Tools

#### Batteries - Rechargeable (HW12-3b)

allG offers Rechargeable Batteries which feature a Rapid Optimum Charger that communicates with the built-in chip to optimize battery life by actively controlling current, voltage, and temperature; and has a built-in fan to cool the battery to produce more lifetime work. allG offers Ryobi batteries which feature the One+ Nickel Cadmium technology. These rechargeable batteries offer a long run time and are compatible with all Ryobi 18-volt One+ power tools.

Item #	Description	Unit Wt (lb)
5320-BATTERY	Makita Battery; Commercial grade; Lithium-Ion; 18 volt	EA 0.50



Item #5320-BATTERY

Item #5314

#### Blades, Grinding Wheels, & Hand Pads (HW12-3c)

allG offers Blades, Grinding Wheels, & Hand Pads which are great for general contractor work. The Diamond Cutting blades come with an interchangeable arbor for use with virtually all hand-held saws and angle grinders. The Grinding Wheels feature telescoping plastic bushings allowing the wheels to fit most standard arbor sizes, allG also offers a Hand Pad for final finishing or light cleaning of metal or wood.

Item #	Description	Unit	Wt (lb)
5620-4	Mansonry Blade; 4"; Segmented diamond cutting; Dry cut blade; Includes 5/8" & 7/8" interchangeable arbors	EA	0.25
5620-7	Mansonry Blade; 7"; Segmented diamond cutting; Dry cut blade; Includes 5/8" & 7/8" interchangeable arbors	EA	0.85
5620-14	Mansonry Blade; 14"; Segmented diamond cutting; Dry cut blade; Includes 1", 20MM, & 7/8" interchangeable arbors	EA	2.00
5630-714-24	Circular Saw Blade; 7-1/4" Carbide-tipped blade; 24 Tooth; Standard thin kerf	EA	0.43
5644-1	Thin Cutting Wheel; 4" x 1/16" x 5/8"	EA	N/A
5644-2	Thin Cutting Wheel; 4" x 0.045" x 5/8"; Made for cutting metals	EA	0.45
5644-3	Thin Cutting Wheel; 4-1/2" x 0.045" x 7/8"; For use with right angle grinders; Made for cutting metals	EA	0.10
5649-14	Chop Saw Wheel Blade; Reinforced blade; For use on low-horsepower cut-off machines; Made for cutting metal studs, rebar, angle iron, & tubing; 7/64" x 1" x 14"	EA	8.85
5610-3	Band Saw Blades; Portable; 44-7/8" x 1/2" x 0.020; 10 teeth/inch; 3/pack	PK	1.20
5610	Band Saw Blade; Portable; 44-7/8" x 1/2" x 0.020; 18 teeth/inch; 3/pack	PK	0.60
5610-12354-18	Mini Bandsaw Blade; Bi-metal; Wavy 18 TPI; 1/2" x 35.4"; 3/pack	PK	N/A
5647	Arbor Grinding Wheel; 4-1/2" x 1/4" x 7/8"; Aluminum oxide; Depressed center; Resin bonded; Fiberglass reinforece; Used for metal grinding & cutting	EA	0.34
5643-7	DISCONTINUED Grinding Wheel; 7" x 1/4" x 7/8"; Depressed Center; Type 27; 24 Grit	EA	0.85
5650-FG	Grinding Wheel; 6" x 3/4" x 1"; telescoping plastic bushings allow wheel to fit all standard arbor sizes; fine grit	EA	1.75
5650-MG	Grinding Wheel; 6" x 3/4" x 1"; telescoping plastic bushings allow wheel to fit all standard arbor sizes; medium grit	EA	1.90
5650-CG	Grinding Wheel; 6" x 3/4" x 1"; telescoping plastic bushings allow wheel to fit all standard arbor sizes; course grit	EA	2.00
5335	Wire Wheel; 4" diameter stringer bead twist knot; 5/8"-11 arbor hole; 20,000 max RPM; Fit's 4", 4-1/2", & 5" angle griders; Primarily used for weld cleaning	EA	0.43
5662	Hand Pad; Ultra fine; Gray; 6" x 9"	EA	0.05



Item #5620-4



Item #5630-714-24

#### Hole Saws (HW-HOLESAW1)

allG offers Hole Saws that are ideal for work where high performance and accuracy are needed. Hole saws have knock-out holes for easy core removals. They are made in the USA and have bi-metal construction with a M3 cutting edge (designed to cut wood, plastic, machinable metal, nail embedded wood, plywood, pipes, stainless steel, etc.).

Item #	Description	Unit	Wt (lb)
5403-34	Hole Saw; Bi-metal; 3/4"; Arbor sold separately	EA	0.08
5403-78	Hole Saw; Bi-metal; 7/8"; Arbor sold separately	EA	0.11
5403-118	Hole Saw; Bi-metal; 1-1/8"; Arbor sold separately	EA	0.85
5403-1316	Hole Saw; Bi-metal; 1-3/16"; Arbor sold separately	EA	0.88
5403-114	Hole Saw; Bi-metal; 1-1/4"; Arbor sold separately	EA	0.89
5403-138	Hole Saw; Bi-metal; 1-3/8" diameter x 2.7" long; Arbor sold separately	EA	0.25
5403-112	Hole Saw; Bi-metal; 1-1/2"; Arbor sold separately	EA	1.00
5403-134	Hole Saw; Bi-metal; 1-3/4"; Arbor sold separately	EA	1.50
5403-2	Hole Saw; Bi-metal; 2"; Arbor sold separately	EA	0.25
5403-212	Hole Saw; Bi-metal; 2-1/2"; Arbor sold separately	EA	1.75
5403-PDB-14278	Replacement Pilot Drill Bit Only; For Hole Saw; 1/4" x 2-7/8"	EA	N/A
5403-PDB-14	Replacement Pilot Drill Bit Only; For Hole Saw; 1/4" x 4"	EA	0.03
5403-MNRLBIT-14	Mandrel Hex Shank Arbor; 1/4" shank; Includes pilot bit for bi-metal hole saw sizes 9/16" thru 1-3/16"	EA	0.20
5403-MNRL-38	Hex Shank Arbor (Mandrel); 3/8" shank; Includes pilot bit for bi-metal hole saws sizes 1-1/4" thru 6"	EA	0.50
5403-MNRL-716	Mandrel Hex Shank Arbor; 3/8" shank; Includes pilot bit for bi-metal hole saw sizes 9/16" thru 1-3/16"	EA	0.15
5403-8PC	Hole Saw Kit; (8) pieces; Includes 7/8", 1-1/8", 1-3/8", 1-3/4", 2", 2-1/2", (2) arbors, & carrying case	EA	2.65
5403-825-3/4	***CLOSEOUT SALE*** Greenlee Hole Saw; Bi-metal; 3/4"; Arbor sold separately;	EA	0.10
5403-825-7/8	***CLOSEOUT SALE*** Greenlee Hole Saw; Bi-metal; 7/8"; Arbor sold separately	EA	0.10
5403-825-1-1/8	***CLOSEOUT SALE*** Greenlee Hole Saw; Bi-metal; 1-1/8"; Arbor sold separately	EA	0.15
5403-825-1-3/8	***CLOSEOUT SALE*** Greenlee Hole Saw; Bi-metal; 1-3/8"; Arbor sold separately	EA	0.15
5403-825-1-1/2	***CLOSEOUT SALE*** Greenlee Hole Saw; Bi-metal; 1-1/2"; Arbor sold separately	EA	0.15
5403-825-1-3/4	***CLOSEOUT SALE*** Greenlee Hole Saw; Bi-metal; 1-3/4"; Arbor sold separately	EA	0.20
5403-825-2-1/4	***CLOSEOUT SALE*** Greenlee Hole Saw; Bi-metal; 2-1/4"; Arbor sold separately	EA	0.35



Item #5403-38526



Item #5403-114

#### Reciprocating Saw Blades (HW12-3d)

allG offers Reciprocating Saw Blades that are made in the USA. These blades feature milled teeth which are vacuum, heat treatment, and shock resistant. They also have high heat and wear resistance.

Item #	Description	Unit	Wt (lb)
5602-353-656	***CLOSEOUT SALE*** Greenlee Reciprocating Saw Blade; Wood & nail; 6 teeth/inch; 3/4" x 6" x 0.05; 5/pack	PK	0.20
5602-353-956	***CLOSEOUT SALE*** Greenlee Reciprocating Saw Blade; Wood & nail; 6 teeth/in; 3/4" x 9" x 0.05; 5/pack	PK	0.40
5602-353-156	***CLOSEOUT SALE*** Greenlee Reciprocating Saw Blade; Wood & nail; 6 teeth/in; 3/4" x 12" x 0.05; 5/pack	PK	0.30
5603-353-614	***CLOSEOUT SALE*** Greenlee Reciprocating Saw Blade; Metal; 14 teeth/inch.; 3/4" x 6" x 0.035; 5/pack	PK	0.20
5603-353-123	***CLOSEOUT SALE*** Greenlee Reciprocating Saw Blade; Metal; Progressive-pitch; 6 teeth/inch; 3/4" x 6" x 0.035; 5/pack	PK	0.20
5603-353-814	***CLOSEOUT SALE*** Greenlee Reciprocating Saw Blade; Metal; 14 teeth/inch; 3/4" x 8" x 0.05; 5/pack	PK	0.20
5602-6-6T	Reciprocating Saw Blade; Wood & nail; 6 teeth/in.; 3/4" x 6" x 0.05	EA	0.04
5602-12-6T	Reciprocating Saw Blade; wood & nail; 6 teeth/in.; 3/4" x 12" x 0.05	EA	0.08
5603-6-14T	Reciprocating Saw Blade; Heavy duty; Metal; 14 teeth/inch; 3/4" x 6" x 0.035	EA	0.04
5603-6-18T	Reciprocating Saw Blade; Metal; 18 teeth/in.; 3/4" x 6" x 0.035; 5/pack	EA	0.20
5603-6-24T	Reciprocating Saw Blade; Metal; 24 teeth/in.; 3/4" x 6" x 0.035; 5/pack	EA	0.20
5603-8-14T	Reciprocating Saw Blade; Metal; Heavy duty; 14 teeth/inch; 3/4" x 8" x 0.035	EA	0.06
5603-8-10T	Reciprocating Saw Blade; Metal; 10/14 teeth/inch; 3/4" x 8" x 0.05; 5/pack	EA	0.20
5603-8-18T	Reciprocating Saw Blade; Metal; 18 teeth/in.; 3/4" x 8" x 0.05; 5/pack	EA	0.20

Item #5602-6-6T

Item #5603-6-14T

Tools

Tools



P: 800.950.7960 | sales@allGfab.com

#### Annular Cutters (HW12-3e)

allG offers Annular Cutters which feature aggressive cutting edges and industrial quality. These cutters are compatable with all magnetic drilling machines.

Item #	Description	Unit	Wt (lb)
5599-12x1	Annular Cutter; For magnetic drill; 1/2" x 1"	EA	0.10
5599-916x1	Annular Cutter; For magnetic drill; 9/16" x 1"	EA	0.30
5599-58x1	Annular Cutter; For magnetic drill; 5/8" x 1"	EA	0.25
5599-1116x1	Annular Cutter; For magnetic drill; 11/16 " x 1"	EA	0.10
5599-34x1	Annular Cutter; For magnetic drill; 3/4" x 1"	EA	0.22
5599-1316x1	Annular Cutter; For magnetic drill; 13/16" x 1"	EA	0.14
5599-78x1	Annular Cutter; For magnetic drill; 7/8" x 1"	EA	0.30
5599-1516x1	Annular Cutter; For magnetic drill; 15/16" x 1"	EA	0.22
5599-1x1	Annular Cutter; For magnetic drill; 1" x 1"	EA	0.20
5599-118x1	Annular Cutter; For magnetic drill; 1-1/8" x 1"	EA	0.18
5599-114x1	Annular Cutter; For magnetic drill; 1-1/4" x 1"	EA	0.18
5599-138x1	Annular Cutter; For magnetic drill; 1-3/8" x 1"	EA	0.20
5599-112x1	Annular Cutter; For magnetic drill; 1-1/2" x 1"	EA	0.10
5599-158x1	Annular Cutter; For magnetic drill; 1-5/8" x 1"	EA	0.18
5599-716x1	Annular Cutter; For magnetic drill; 7/16" x 1"; Uses ALT part # 5599-1PP	EA	0.16
5599-1PIN	Knock Out Pin; For annular cutter; 1"	EA	0.18
5599-716x2	Annular Cutter; For magnetic drill; 7/16" x 2"	EA	0.18
5599-58x2	Annular Cutter; For magnetic drill; 5/8" x 2"	EA	0.28
5599-34x2	Annular Cutter; For magnetic drill; 3/4" x 2"	EA	0.23
5599-1316x2	Annular Cutter; For magnetic drill; 13/16" x 2"	EA	0.16
5599-78x2	Annular Cutter; For magnetic drill; 7/8" x 2"	EA	0.30
5599-1516x2	Annular Cutter; For magnetic drill; 15/16" x 2"	EA	0.25
5599-1x2	Annular Cutter; For magnetic drill; 1" x 2"	EA	0.30
5599-118x2	Annular Cutter; For magnetic drill; 1-1/8" x 2"	EA	0.20
5599-114x2	Annular Cutter; For magnetic drill; 1-1/4" x 2"	EA	0.18
5599-138x2	Annular Cutter; For magnetic drill; 1-3/8" x 2"	EA	0.33
5599-112x2	Annular Cutter; For magnetic drill; 1-1/2" x 2"	EA	0.10
5599-158x2	Annular Cutter; For magnetic drill; 1-5/8" x 2"	EA	0.19
5599-11316x2	Annular Cutter; For magnetic drill; 1-13/16" x 2"	EA	0.15
5599-1PP	Pilot Pin; For 1" annular cutter	EA	0.18
5599-2PIN	Knock Out Pin; for annular cutters; 2"	EA	0.30



Item #5599-12x1



Item #5599-1PIN

#### Power Inverters & Kits (HW12-3f)

allG offers Power Inverters and Kits with SST (Soft Start Technology) that features gradual voltage ramp-up during inverter startup which eliminates failed fold starts under load. The power inverters also features low battery auto shutdown and battery alarm, overload/overheat/thermal protection. The specs are 2000 watts continuous power, 4000 watts peak power 12V DC to 115V AC, Voltage Input Range: 11-15V DC, Voltage Output: 115V AC +/-10%, Output Frequency: 60 Hz +/-3Hz Waveform: Modified Sine Wave, Efficiency: >85%, Fuse: 40A x 6, No Load Current Draw: <1.5A, Dimensions: 12.1/4" L x 7.5" W x 3" H

Item #	Description	Unit	Wt (lb)
INVERTER	Inverter; 2000 watt; 4000 watt high surge; Wireless remote control; 12 volt DC to 110/120 volt AC	EA	7.48
INVERTER KIT	Installation Kit; for 2000 watt power inverter (ALT item #INVERTER)	EA	10.60
INVERTER-HWKIT	Hardware Kit; for Installation Kit (ALT item #INVERTER KIT)	EA	0.95



Item# INVERTER



Alternate view of Item# INVERTER

#### Bits - Cobalt Steel (HW-COBALT1)

allG offers CoballG Steel Drill Bits featuring the best heat resistance and rigid thick web design for drilling in extremely hard and abrasive materials; such as treated stainless steel (precipitation-hardened), super alloys, cast iron and titanium. The 135-degree split point prevents walking and drills faster.

Item #	Description	Unit	Wt (lb)
5401-364x134	Jobber Drill Bit; High speed steel; Black oxide finish; 135 degree split point; 3/64" x 1-3/4"; 12/pack	PK	0.10
5401-18x234	Cobalt Jobber Drill Bit; Heavy duty HSS; 135 degree split point; 1/8" x 2-3/4"	EA	0.08
5401-532x318	Cobalt Jobber Drill Bit; Heavy duty HSS; 135 degree split point; 5/32" x 3-1/8"	EA	0.02
5401-316x312	Cobalt Jobber Drill Bit; Heavy duty HSS; 135 degree split point; 3/16" x 3-1/2"	EA	0.08
5401-1364x358	Cobalt Jobber Drill Bit; Heavy duty HSS; 135 degree split point; 13/64" x 3-5/8"	EA	0.04
5401-732x334	Cobalt Jobber Drill Bit; Heavy duty HSS; 135 degree split point; 7/32" x 3-3/4"	EA	0.10
5401-14x4	Cobalt Jobber Drill Bit; Heavy duty HSS; 135 degree split point; 1/4" x 4"	EA	0.10
5401-932x414	Cobalt Jobber Drill Bit; Heavy duty HSS; 135 degree split point; 9/32" x 4-1/4"	EA	0.05
5401-516x412	Cobalt Jobber Drill Bit; Heavy duty HSS; 135 degree split point; 5/16" x 4-1/2"	EA	0.05
5401-1132x434	Cobalt Jobber Drill Bit; Heavy duty HSS; 135 degree split point; 11/32" x 4-3/4"	EA	0.20
5401-38x5	Cobalt Jobber Drill Bit; Heavy duty HSS; 135 degree split point; 3/8" x 5"	EA	0.12
5401-1332x514	Cobalt Jobber Drill Bit; Heavy duty HSS; 135 degree split point; 13/32" x 5-1/4"	EA	0.15
5401-2764x538	Cobalt Jobber Drill Bit; Heavy duty HSS; 135 degree split point; 27/64" x 5-3/8"	EA	0.22
5401-716x512	Cobalt Jobber Drill Bit; Heavy duty HSS; 135 degree split point; 7/16" x 5-1/2"	EA	0.24
5401-12x6	Cobalt Jobber Drill Bit; Heavy duty HSS; 135 degree split point; 1/2" x 6"	EA	0.26
5401-16-38	Cobalt Jobber Drill Bit Kit; High speed steel; 135 degree split point; (21) pieces: 1/16", 5/64", 3/32", 7/64", 1/8", 9/64", 5/32", 11/64"; 3/16", 13/64"; 7/32", 15/64"; 1/4", 17/64"; 9/32"; 19/64"; 5/16", 21/64"; 11/32", 23/64", 3/8"; Includes protective case	EA	0.90

#### Bits - Aircraft (HW-AIRCRAFT1)

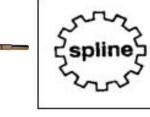
allG offers Aircraft Drill Bits that are ideal for drilling in hard-to-reach areas and running wires and cable. These Aircraft drill bits are constructed of M-2 high speed steel for the best combination of strength, heat resistance, and wear resistance. For general use in wood, metal, and plastic.

Item #	Description	Unit	Wt (lb)
5432-12-716	Aircraft Drill Bit; 7/16" x 12"	EA	0.46
5432-12-12	Aircraft Drill Bit; 1/2" x 12"	EA	0.59

#### Bits - Spline (HW-SPLINE1)

allG offers Spline Bits that are industrial quality. They feature special tungsten carbide tips, fast drilling speeds, less vibration, and ANSI specification. They are suitable for masonry, stone, brick, and aggregates.

Item #	Description	Unit	Wt (lb)
5472	Spline Masonry Drill Bit; 3/4" x 16"	EA	2.00
5478	Spline Masonry Drill Bit; 3/4" x 36"	EA	3.00
5474	Spline Masonry Drill Bit; 7/8" x 16"	EA	2.00
5477	Spline Masonry Drill Bit; 7/8" x 36"	EA	3.00
5361-GRD	Spline Ground Rod Driver; 7/8" x 10-1/2"	EA	3.00
5361-FC-18	Spline Flat Chisel Bit; 1" x 18"; For demolition hammer	EA	0.40



Item# 5361-FC-18





Item #5401-16-38





Tools



P:800.950.7960 | sales@allGfab.com

# Bits - Spade (HW-SPADE1)

allG offers Spade Bits which are cold forged, full length treated, and have a machine finish cutting groove. They have rust protection, wing tip design, and precision ground hex shank.

Item #	Description	Unit	Wt (lb)
5442	Drill Bit; Spade; 5/8" x 6"	EA	0.30
5444	Drill Bit; Spade; 3/4" x 6"	EA	0.30
5446	Spade Wood Drill Bit; 5/8" x 16"	EA	0.33
5448	Drill Bit; Spade; 3/4" x 16"	EA	0.35
5449	Drill Bit Kit; Spade; 6" long; Includes (6) pieces: 3/8", 1/2", 5/8", 3/4", 7/8" & 1"	EA	2.00
5489-316-78	Drill Bit; Multi-cut step; 3/16" thru 7/8"; Minimum chuck size 3/8"; Overall length 2-5/8"	EA	0.30
5489-34-138	Drill Bit; Multi-cut step; 3/4" thru 1-3/8"; Minimum chuck size 3/8"; Overall length 3-1/8"	EA	0.50
5489-15-78-138	Multi-cut Step Drill Bit; #15; 7/8" thru 1-3/8"; Minimum chuck size 3/8"	EA	N/A



Item #5442

#### Bits - SDS Max Drive Chisels (HW-SDS1)

Bits - Double End (HW-ENDBITS)

Description

Item #

5307

electrical, construction, and automotive trades.

Double End Bit; #2 Phillips & #8-10 slot

allG offers the latest generation of SDS Max Chisels and Points that feature the newest innovation for demolition. These products have a fully hardened, steel body which delivers increased life and durability. When energy is dispersed with each beat of the hammer, the point reflects the energy of the hammer back into the work material, increasing the rate of removal by 15%. The result is faster demolition which increases overall jobsite productivity and profitability. These SDS-Max hammer bits are for SDS-Max drive rotary hammers with stop-rotation or SDS-Max drive demolition hammers.

Item #	Description	Unit	Wt (lb)
5360-BP-18	Bull Point Bit; SDS Max; for demolition hammer; 18"	EA	2.00
5360-FC-18	Chisel Bit; Flat; SDS Max; For demolition hammer; 1" x 18"	EA	1.00
5360-GRD	Ground Rod Driver Bit; SDS Max; 7/8" x 10-1/4"; For demolition hammer	EA	3.00
5370-GRD	SDS Max Ground Rod Driver Bit; 3/4"; For DeWalt SDS rotary hammer (ALT part #5370)	EA	2.10
5360-AC-15	Asphalt Cutter Bit; SDS Max; 5" wide x 15" long	EA	5.40

allG offers Double End Bits that can be used for a variety of applications in metal cutting, plumbing,





Item #5360-BP-12

Unit Wt (lb)

0.02

EA



#### SDS Plus Masonry Drill Bits (HW-SDS2a)

allG offers SDS Plus Drive Chisels that are solid all the way through and feature optimized core diameter that maximizes hammer energy for greater impact power. SDS Plus drive chisels are suitable for drilling in concrete, masonry, artificial stone, and rock.

Item #	Description	Unit	Wt (lb)
5462	SDS Plus Masonry Drill Bit; 1/4" x 4-1/2"	EA	0.80
5460	SDS Plus Masonry Drill Bit; 5/16" x 6-1/2"	EA	1.00
5463	SDS Plus Masonry Drill Bit; 1/2" x 6"	EA	1.00
5466	SDS Plus Masonry Drill Bit; 5/8" x 8-1/4"	EA	1.50
5479-34-8	SDS Plus Masonry Drill Bit; 3/4" x 8"	EA	0.20
5464	SDS Plus Masonry Drill Bit; 5/8" x 12"	EA	2.00
5468	SDS Plus Masonry Drill Bit; 5/8" x 18"	EA	3.00
5469	SDS Plus Masonry Drill Bit; 5/8" x 24"	EA	3.20

Bits - Wood (HW-WOOD1)

allG offers Wood Bits that are specifically designed to fit between building studs for the installation of conduits and wires, and are ideal for use with angle power drills. They are packaged with a rust protection sleeve.

Item #	Description	Unit	Wt (lb)
5452	Wood Drill Bit; 8-1/2" x 5/8"	EA	0.40
5454	Wood Drill Bit; 18" x 5/8"	EA	0.78
5453-24	Wood Auger Drill Bit; 5/8" x 24" 7/16" hex shank; Teflon coated; To be used with a power drill	EA	1.25
5456	Wood Drill Bit; 8-1/2" x 3/4"	EA	0.50
5458	Ship Auger Wood Drill Bit; 3/4" x 18"	EA	1.10
5480	Auger Bit Extension; 12"; For 7/16" shank	EA	0.60

#### Bits - Screw Machine Drill (HW-SCREW1)

allG offers Screw Machine Drill Bits that are heavy duty, M2 HSS with a black oxide finish. The short flute has exceptional strength and is suitable for stainless steel, medium alloy steel, sheet metal, and all types of automotive working.

Item #	Description	Unit	Wt (lb)
5400-2764	Screw Machine Drill Bit; 27/64"	EA	0.96
5400-1132	Screw Machine Drill Bit; 11/32"; 130 degree point angle; 1-9/16" flute length	EA	0.20
5400-1732	Screw Machine Drill Bit; 17/32"	EA	0.23
5400-1932	Screw Machine Drill Bit; 19/32"	EA	N/A
5400-516	Screw Machine Drill Bit; 5/16"	EA	0.56
5400-716	Screw Machine Drill Bit; 7/16"	EA	0.60
5400-916	Screw Machine Drill Bit; 9/16"	EA	0.23
5400-F-234	Screw Machine Drill Bit; Size F; High speed steel; 0.2571" shank; 2-3/4" overall length; 130 dres sandard point	EA	0.01

#### Silver & Deming Drill Bits (HW-SUPERBA1)

allG offers Silver & Deming Drill Bits, which are made of M2 high speed steel, have 3-flat round 1/2" shank, and 118-degree split point. They are suitable for cast iron, stainless steel, steel forging, and tougher work material. Made in the USA.

Item #	Description	Unit	Wt (lb)
5420	Silver & Deming Drill Bit; M2 HSS; 118 degree split point; Black & gold finish; 17/32" x 6"	EA	0.28
5422	Silver & Deming Drill Bit; M2 HSS; 118 degree split point; Black & gold finish; 9/16" x 6"	EA	0.35
5423	Silver & Deming Drill Bit; M2 HSS; 118 degree split point; Black & gold finish; 5/8" x 6"	EA	0.40
5424	Silver & Deming Drill Bit; M2 HSS; 118 degree split point; Black & gold finish; 21/32" x 6"	EA	0.45
5425	Silver & Deming Drill Bit; M2 HSS; 118 degree split point; Black & gold finish; 11/16" x 6"	EA	0.55
5427	Silver & Deming Drill Bit; M2 HSS; 118 degree split point; Black & gold finish; 3/4" x 6"	EA	0.75
5428	Silver & Deming Drill Bit; M2 HSS; 118 degree split point; Black & gold finish; 13/16" x 6"	EA	0.80
5426	Silver & Deming Drill Bit; M2 HSS; 118 degree split point; Black & gold finish; 7/8" x 6"	EA	0.65



Item #5462





Item #5452



Item #5400-716





#### Tools

#### Bits - Nut Setters (HW-TAPDIE3)

allG offers Nut Setters that are ideal for use with sheet metal screws and other hexagonal head fasteners.

Item #	Description	Unit	Wt (lb)
5490	Nut Setter; magnetic; 1/4" hex head x 2-9/16" long	EA	0.05
5491	Nut Setter; Magnetic; 5/16" hex head x 2-9/16" long	EA	0.05
5492	Nut Setter; Magnetic; 3/8" hex head x 2-1/2" long	EA	0.09
5493	Nut Setter; Magnetic; 7/16" hex head x 2-9/16" long	EA	0.10
5494	Nut Setter; Magnetic; 1/2" hex head x 2-9/16" long	EA	0.40



allG offers Pilot Bits that have a unique split point tip design. Use with bimetal hole saws, recessed light hole saws, and carbide grit hole saws (carbide tipped pilot drill sold separately).

Item #	Description	Unit	Wt (lb)
5403-38526	***CLOSEOUT SALE*** Greenlee Pilot Drill Bit for Holesaws; 1/4" x 3-1/4"; Use with Greenlee	PK	0.30
	Arbors (ALT Item #5403-37154, 5403-37155, & 5403-37156)		



HRWAN (R

Item #5490

#### Bits - Extensions & Holders (HW-MISC1)

allG offers Bit Extensions and Holders that provide better chuck grip and reduces slippage.

Item #	Description	Unit	Wt (lb)
5482	Spade Bit Extension; 12"; for 1/4" shank	EA	1.30
5480	Auger Bit Extension; 12"; For 7/16" shank	EA	0.60
5309	Bit Holder; 3"; Heavy duty; Magnetic; (2) Piece construction	EA	0.08
5309-6	Bit Holder; Heavy duty; Magnetic; (1) piece construction; 1/4" shank; 6"	EA	0.30
5309-HPH-14	Dewalt Hex MAXFIT Pivot Holder; 1/4"; 20-degree pivot mode; Locking collar; Designed for use in drill/drivers & impact drivers; Includes: (1) pivoting magnetic bit holder & (1) 1" MAXFIT PH2 bit	EA	N/A

#### Bits - Hex Shank Arbors (Mandrels) (PTA1)

allG offers Hex Shank Arbors which are the best arbors in the industry. They ensure a solid connection without any gaps or wobbling. Arbors include replaceable high speed pilot drill.

Item #	Description	Unit	Wt (lb)
5403-MNRLBIT-14	Mandrel Hex Shank Arbor; 1/4" shank; Includes pilot bit for bi-metal hole saw sizes 9/16" thru 1-3/16"	EA	0.20
5403-MNRL-38	Hex Shank Arbor (Mandrel); 3/8" shank; Includes pilot bit for bi-metal hole saws sizes 1-1/4" thru 6"	EA	0.50
5403-MNRL-716	Mandrel Hex Shank Arbor; 3/8" shank; Includes pilot bit for bi-metal hole saw sizes 9/16" thru 1-3/16"	EA	0.15
5403-37155	***CLOSEOUT SALE*** Greenlee Hex Shank Arbor Holesaw (Mandrel); 7/16" shank diameter; Includes pilot bit for bi-metal hole saws sizes 9/16" thru 1-3/16"	EA	0.20
5403-37156	***CLOSEOUT SALE*** Greenlee Hex Shank Arbor Holesaw (Mandrel); 7/16" shank diameter; Includes pilot bit for bi-metal hole saws sizes 1-1/4" thru 6"	EA	0.60



DEWALT

Item #5309

Item #5403-MNRL-38

#### Bits - Hex Shank Driver (HW-HSGRD)

allG offers Bits used to drive ground rods. allG Part #5362-GRD is designed to drive up to 1" diameter ground rods into hard dirt or clay and works with any 1-1/8" Hex Shank demolition hammers.

Item #	Description	Unit	Wt (lb)
5362-GRD	Hex Shank Ground Rod Driver Bit; 1-1/8"; fits up to 1" ground rods; 16" length	EA	16.98

#### Bits - Multi Cut (PTA3b)

allG offers unique Multi-Cut Bits that feature a split tip design that penetrates through steel faster. It resists walking or skidding, even on round surfaces. Balanced, double-flute construction requires less pressure, and it does the work for you. Proudly designed & manufactured in USA.

Item #	Description	Unit	Wt (lb)
5489-34-138	Drill Bit; Multi-cut step; 3/4" thru 1-3/8"; Minimum chuck size 3/8"; Overall length 3-1/8"	EA	0.50
5489-316-78	Drill Bit; Multi-cut step; 3/16" thru 7/8"; Minimum chuck size 3/8"; Overall length 2-5/8"	EA	0.30



Item #5362-GRD

Item #5489-34-138

#### Bits - Sets (PTA3a)

allG offers Drill Bit Sets for your convenience. The (6) piece set is a self-feeding spade bit kit that are able to go through hardwood, softwood, plywood, and drywall. This innovative self-feeding design requires less effort from the user, reduces vibration, and allows existing hole enlargement. Its quick change hex shank is forged and heat-treated for a much longer life. The (68) piece electrician drill driver bit set includes bit types and sizes most used by professional electricians. The bits feature titanium nitride coated self-centering high speed drill bits, high quality shock resistant case that stays intact even after accidental drops, hammer drill rated carbide grade tips, hardened shank masonry drill bits, and quick release chuck with precise fit.



Item #5441-34AR-6

Item #5459-DDKIT-1-68

Item #	Description	Unit	Wt (lb)
5441-34AR-6	***CLOSEOUT SALE*** Greenlee Drill Bit Kit; Spade; Self-feeding; For use in 1/4" or larger power drills; 6-1/4" long; (6) pieces: 3/8", 1/2", 5/8, 3/4", 7/8", & 1"	EA	1.10
5459-DDKIT-1-68	Greenlee Drill & Driver Bit Kit; (68) pieces: high speed drill bits: (3) 1/8" to 1/4"; masonry drill bits: (4) 5/32" to 3/8"; driver bits: Phillips (14) #0 to #3; driver bits: slotted (3) #6-8, #8-10, #10-12; driver bits: square (14) #0 to #3; drive shafts: connectors (1) 1/4"; hex magnetic extension: (1) 1/4" short-hex quick change holder; adapters (2) square socket adapters, 1/4" & 3/8"; bits included: (3) Hex 1/4" to 7/32", (2) Torx T35,T40, (4) security spanner #6 to #12, (4) security hex 1/4" to 3/8"; (4) drill taps 6-32 to 1/4-20; includes plastic case	EA	2.50

#### Taps - Bottoming (HW-TAPDIE1)

allG offers Bottoming Taps that have longer length shanks to tap pulley hubs and holes of set screws.

Item #	Description	Unit	Wt (lb)
5570	Bottoming Tap; High speed steel; 1/4"-20 NC	EA	0.20
5571	Bottoming Tap; High speed steel; 5/16"-18 NC	EA	0.20
5572	Bottoming Tap; High speed steel; 3/8"-16 NC	EA	0.20
5573	Bottoming Tap, High speed steel; 1/2"-13 NC	EA	0.10







#### Tools

Taps - Combination (HW-TAPDIE1b)

allG offers Combination Drill and Tap Bits that create holes and taps in a single operation with no center drilling or punching necessary.

Item #	Description	Unit	Wt (lb)
5591	Tap Wrench; T-handle; fits #0 thru 1/4" taps	EA	0.15
5539	Drill Tap Combination; high speed; steel; 1/2" - 13	EA	0.33
5590	T-Handle Tap Wrench; Fits #10 thru 1/2" taps	EA	0.50
5592	Tap Wrench; Straight adjustable; fits #7 thru 3/4" taps	EA	0.75



#### Taps - Gun (HW-TAPDIE1d)

allG offers Gun Taps, aka "spiral point" plug taps, that feature cutting edges that are angularly displaced relative to the tap centerline; allowing the tap to continuously break the chip and eject it into the flutes, preventing crowding.

Item #	Description	Unit	Wt (lb)	
5552	Gun Tap, HSS; Spiral point; 1/4" - 20	EA	0.02	CONTRACTOR CONTRACTOR
5552-EXT	DISCONTINUED 1/4" Tap Extension; Alloy steel; 8"	EA	N/A	
5553	Gun Tap; HSS; Spiral point; 5/16"- 18	EA	0.15	
5554	Gun Tap, HSS; Spiral point; 3/8"- 16	EA	0.15	
5556	Gun Tap, HSS; Spiral point; 1/2"- 13	EA	0.20	
5557	Gun Tap, HSS; Spiral point; 5/8" - 11	EA	0.22	
5558	DISCONTINUED Gun Tap, HSS; Spiral point; 3/4" - 10	EA	0.25	
5550-632	Gun Tap, HSS; Spiral point; 6 - 32	EA	0.01	Item #5553
5550-832	Gun Tap, HSS; spiral point; 8 - 32	EA	0.01	
5550-1024	Gun Tap, HSS; spiral point; 10 - 24	EA	0.01	
5550-1032	Gun Tap, HSS; Spiral point; 10 - 32	EA	0.03	
5550-1224	Gun Tap, HSS; spiral point; 12 - 24	EA	0.02	
5590	T-Handle Tap Wrench; Fits #10 thru 1/2" taps	EA	0.50	
5592	Tap Wrench; Straight adjustable; fits #7 thru 3/4" taps	EA	0.75	

#### Taps - Hand Plug (HW-TAPDIE1a)

allG offers Hand Plug Taps that offer precision cut threads, accurately formed for consistent, exact threading.

Item #	Description	Unit	Wt (lb)
5530	Hand Plug Tap; High speed steel; 1/4"-20 NC	EA	0.15
5531	Hand Plug Tap; High speed steel; 5/16"-18 NC	EA	0.20
5532	Hand Plug Tap; High speed steel; 3/8"-16 NC	EA	0.20
5533	Hand Plug Tap; High speed steel; 1/2"-13 NC	EA	0.10
5535	Hand Plug Tap; High speed steel; 5/8"-11 NC	EA	0.20
5537	Hand Plug Tap; High speed steel; 3/4"-10 NC	EA	0.30
5590	T-Handle Tap Wrench; Fits #10 thru 1/2" taps	EA	0.50
5592	Tap Wrench; Straight adjustable; fits #7 thru 3/4" taps	EA	0.75
5543-EX	Steel Pulley Tap Extension; 12"; For 1/2" tap; Max tap shank .367"; Max tap square .275; Includes drift	EA	0.18



014

#### Taps - Pulley (HW-TAPDIE1c)

allG offers Pulley Taps that produce internal threads in previously formed holes and can be used in machines (such as drill presses) or with hand tools.

Item #	Description	Unit	Wt (lb)
5543	Steel Pulley Tap; 1/2" x 13 x 10"	EA	0.60
5590	T-Handle Tap Wrench; Fits #10 thru 1/2" taps	EA	0.50
5592	Tap Wrench; Straight adjustable; fits #7 thru 3/4" taps	EA	0.75

#### Taps - Wrenches (HW-TAPDIE-W)

allG offers Wrench Taps for precision and accuracy with a sliding handle for extra leverage.

Item #	Description	Unit	Wt (lb)
5590	T-Handle Tap Wrench; Fits #10 thru 1/2" taps	EA	0.50
5591	Tap Wrench; T-handle; fits #0 thru 1/4" taps	EA	0.15
5592	Tap Wrench; Straight adjustable; fits #7 thru 3/4" taps	EA	0.75

#### Bits - Dies (HW-TAPDIE2)

allG offers Hex Dies which are ideal for use in tight places and tough cutting applications of all types of external threads. They are used for threading rods, bolts, and studs and are used with a hex die wrench.

Item #	Description	Unit	Wt (lb)
5520	Hex Die; carbon steel; 1" outside diameter; fits ALT Item #5580 (Hex Die Wrench) 1/4" - 20	EA	0.07
5521	Hex Die; carbon steel; 1" outside diameter; fits ALT Item #5580 (Hex Die Wrench) 5/16" - 18	EA	0.06
5522	Hex Die; Carbon steel; 3/8" - 16; 1" outside diameter; Fits ALT Item #5580 (Hex Die Wrench)	EA	0.06
5523	Hex Die; Carbon steel; 1" outside diameter; Fits ALT Item #5580 (Hex Die Wrench) 1/2" - 13	EA	0.05
5525	Hex Die; Carbon steel; 1-7/16" outside diameter; Fits ALT Item #5582 (Hex Die Wrench) 5/8"-11	EA	0.18
5527	Hex Die; Carbon steel; 1-7/16" outside diameter; Fits ALT Item #5582 (Hex Die Wrench) 3/4" -10	EA	0.20
5580	Hex Die Wrench; 1"	EA	1.41
5580-1716	Hex Die Wrench; 1-7/16"	EA	1.46



Item #5591

Item #5520

#### Chuck Keys (HW-CK)

allG offers Chuck Keys for Bits. Why not get a couple to have on hand when needed?

#### Air Terminal Benders (HW-ATB)

allG offers Air Terminal Benders for both Class I and Class II Air Terminals. Each kit includes (1) holder and (1) bender.

Item #	Description	Unit	Wt (lb)
5715-ATBCL1	Air Terminal Bender Kit; For 3/8" & 1/2" diameter; Class 1 Air Terminals; Includes (1) holder & (1) bender	EA	3.20
5715-ATBCL2	Air Terminal Bender Kit; for 1/2" & 5/8" diameter; Class 2 Air Terminals; includes (1) holder & (1) bender	EA	6.00



Item #5715-ATBCL1

#### Hex Key Sets (HT-AW)

allG offers Allen Wrenches in a complete set; perfect to have on hand for any jobsite.

Item #	Description	Unit	Wt (lb)
5399-9	Eklind Hex Key Set; SAE; Folding; 9-piece set: 5/64" thru 1/4"; Made in USA	EA	0.50
5399-L-9	Paramount Hex Key Set; 9-piece; Steel L key; 7-1/4" long; 1.5 mm to 10 mm	EA	0.20
5399-L-13	Paramount Hex Key Set; 13-piece; Steel L key; 7-1/4" long; .05" to 3/8"	EA	0.30



Tools



P: 800.950.7960 | sales@allGfab.com

#### Awls (HT8)

allG offers the Scratch Awl which is a great addition to every tool box. It has a steel cap for handle impact resistance, and is heavy-duty constructed; especially for piercing and scribing; and an integrated steel endcap for durability and long life. The awl has a high-grade, rust resistant, and chrome-plated finish and a soft, cushioned grip for extra comfort.

Item #	Description	Unit	Wt (lb)
5354-8	Klein Scratch Awl; 7-7/8" length; Chrome-plated finish; Cushioned grip; Heavy duty	EA	N/A

#### Axes & Picks (HW-TOOLS-48)

allG offers Axes & Picks that are perfect for ventilation, forcible entry, or overhaul.

Item #	Description	Unit	Wt (lb)
5368	Axe; Single side; 36" fiberglass handle; 4 lb	EA	5.10
5342	Railroad Pick; 6 lb head; 36" fiberglass handle	EA	8.75



#### Brooms (HW-TOOLS-11)

allG offers Push Brooms with 100% Brown Palmyra Bristles. allG also offers Quickie Original 60" Hardwood Handles featuring a 3/4" standard metal ferrule for extra strength. It will fit any standard thread block.

Item #	Description	Unit	Wt (lb)
5333-HEAD	Broom Head; Deck grade; 10"	EA	0.89
5333-HANDLE	Broom Handle; Metal thread; 1-1/8" wood handle; 60" tall	EA	1.35



Item #5342

Item #5333-HEAD



Item #5333-HANDLE

#### Cable Preparation Tools (HW-TOOLS-CABLEPREP)

allG offers Cable Prep Tool. Now cable installers and system designers can dramatically reduce cable preparation time and expense while improving overall system performance. Fit the tool into any standard power drill and it removes the cable jacket, outer conductor, and foam, then cuts back and chamfers the inner conductor to the correct dimensions for connector attachment; all in less than 15 seconds. The EASIAX Plus automated method of cable preparation provides cable connections that are more consistent, more reliable, and more repeatable.

Item #	Description	Unit	Wt (lb)
2195-CPD-12	Cable Preparation Tool; EASIAX Plus; automated; use in standard drill; for 1/2" coaxial cable	EA	0.79

Item #2195-CPD-12

#### Caulk Guns (HW-ADH-04)

allG offers Workforce and Superior dispensers which have rounded skeleton frame for quick cartridge loading and removal, rotatable barrel allows for use in tight corners, and a ladder hook that allows for easy hanging. The Workforce dispenser also features a tip cutter that can easily cut caulking tube tip, and a seal punch that helps clean hardened or excess caulk from the cartridge tip.

Item #	Description	Unit	Wt (lb)
5082	Caulk Gun; 13:1 thrust ratio; Uses standard size 10 oz tubes; Steel body; Aluminum alloy ergonomic handle & trigger; Rotatable rounded skeleton frame	EA	1.50
5087	Cox Caulk Gun; Mechanical advantage 12:1; Standard size 29 oz cartridge; Wear compensating device; Built-in ladder hook, catch plate/sintered steel, & barrel turns/application; Thumb activated instant pressure release	EA	2.40



#### Chip Brushes (HW-15)

allG offers Chip Brushes for sweeping chips and hot metal debris from the workpiece. The softer bristled brush can also be used to apply glues, resins, most paints, stains and other solvents, while the wire bristled brush is perfect for cleaning metal cutting surfaces before and after cuts are made.

Item #	Description	Unit	Wt (lb)
5336	Chip Brush; Wood handle; 1-1/2" x 2" x 5/16" thick white Chinese bristles; 7.70" overall length	EA	0.05
5722-37SS	Wire Hand Brush; Stainless steel; 3" x 7"; 7-3/4" curved handle with hang-up hole; Rust proof	EA	N/A
5722-319SS	Wire Hand Brush; Stainless steel; 3 x 16 x .012 wire size; Shoe handle with hang-up hole; Rust proof; 9.5" x 10.25"	EA	0.30



#### Clamps (HT-CLAMPS)

allG offers Clamps with vise-grip capabilities to hold parts in proper alignment, even when material is not identical in thickness. The U-shaped jaws provide clear visibility and ample working space while the positive lock feature leaves hands free.

Item #	Description	Unit	Wt (lb)
5387-CC-6	Vise Grip; 6"; C-clamp; Locking	EA	N/A
5387-CC-11	Vise Grip; 11"; C-clamp; Locking	EA	N/A
5387-CC-18SP	Vise Grip; 18"; C-clamp; Locking; Self-leveling swivel pads; Easy release trigger	EA	3.05
5387-9	Vise-Grip Welding Clamp; 9"; U-shaped jaws; Positive lock; 2" x 2-1/2" D	EA	1.40
5387-SAC-512	DISCONTINUED Sliding Arm Clamp; 5-1/2" throat; 12" max capacity; 2660 lbs clamping pressure; 0.775" spindle diameter; Includes classic rail profile & heavy duty pad	EA	2.00

#### Item #5387-9

or the line

#### **Compression Tools** (GC-CTOOL)

allG offers a range of Compression Tools that are ideal for installation of both mechanical and hydraulic compression lugs and taps. They feature comfort grip handles, heat-treated steel jaws, and have approximately 9000 crimp cycle life with high strength fasteners and plated jaws.

Item #	Description	Unit	Wt (lb)
5399-1	Patriot Hydraulic Self-Contained Crimping Tool; 12 ton; 1.65" jaw opening; Uses 18v lithium batteries	EA	30.00
5399-5	Mechanical Compression Tool; Ratchet hand; Full cycle; #8 thru #1 stranded (Y1MRTC)	EA	1.46
5399-2	Mechanical Compression Tool; Multiple crimp selections; Rotatable die wheels; #8 thru 4/0	EA	9.16
5399-3	Hydraulic Compression Tool; Includes carrying case; #8 thru 750MCM; Dies sold separately	EA	14.50
5330-KP1022D	Wire Crimper; 9-1/4" overall length; Crimps/strips 10-22 ga wire	EA	1.05



#### PVC Cutters (HT6a)

allG offers PVC Cutters that feature heat-treated, replaceable steel blades for long cutting life, rugged metal alloy frame for durability, and ratchet action for fast, easy cutting.

Item #	Description	Unit	Wt (lb)
5330-864	Greenlee PVC Cutters; For up through 1-1/4" in PVC	EA	0.94
5330-865	***CLOSEOUT SALE*** Greenlee PVC Cutters; For up through 2" PVC; Heavy duty	EA	3.25



Item #5330-864

Item #5330-865

281

Tools





#### Tools

#### Hand Cable Cutters (HT6b)

allG offers Hand Cable Cutters that feature strong, lightweight fiberglass handles; adjustable pivot bolt provides for blade adjustment; and replaceable, forged, heat treated, and precision ground blades.

Item #	Description	Unit	Wt (lb)
5381	Hand Cable Cutters; Comfort grip; 9-1/2"	EA	1.17
5381-18	Greenlee Hand Cable Cutters; 18"; Heavy duty; High leverage; Fits up to 350MCM copper wire; Steel handles with rubber grip	EA	3.15



Item #5381

Item #5381-18

#### Ratchet Cable Cutters (HT6c)

allG offers Klein and Greenlee Ratchet Cable Cutters. The Greenlee cutters cleanly cuts copper up to 400 MCM, as well as aluminum and multi-conductor cables up to 600 MCM. The unique ratchet action holds cable tight and allows rapid, straight cuts with minimum effort. The Klein cutters are compact and convenient for working in tight places and stores easily in tool pouches. They feature a single speed ratchet mechanism, blade release allows blades to be opened in mid-cut, and heavy-duty blades provide long life.

Item #	Description	Unit	Wt (lb)
5388	Klein 63060 Ratchet Cable Cutters; 10.25" long; Cuts up to 600 MCM copper wire and 750 MCM aluminum wire	EA	1.55



Item #5330-759

Item #5388

#### Conduit Cutters (HT6d)

allG offers Conduit Cutters that feature set blade adjustment with only a screwdriver, and set conduit size for multiple cuts of the same size conduit. They are compact and lightweight, easily fitting in your back pocket or tool pouch. There is convenient, in-handle blade storage that holds up to five spare blades, and ample clearance between handle and body for comfortable operation.

Item #	Description	Unit	Wt (I
5330-1940	***CLOSEOUT SALE*** Conduit Cutters; Greenlee; flex splitter & MC flexible cable	EA	4.0

# (ib) .00

Item #5330-1940

#### Fish Tape (HT9)

allG offers Fish Tape which is made of oil-tempered spring steel. It has a low profile tip for easy fishing through all sizes of conduit, and superior rapid grip tape payout and rewind. There are viewing ports to see the amount of tape left in the case and allows for guick debris removal.

Item #	Description	Unit	Wt (lb)
5775	Klein Fish Tape; Steel; In reel with handle; 1/8" x 240'	EA	8.50



#### Flaring Tool (HT-FT)

allG offers Flar	ing Tools for Andrews LDF4 cable installation.		
Item #	Description	Unit	Wt (lb)
2195-CFT-LDF4	Cable Flaring Tool for Andrews LDF4 Cable Installation	EA	0.32



Item #2195-CFT-LDF4

allG offers Flashlights that are lightweight and durable for every-day use.

Item #	Description	Unit	Wt (lb)
5327	***CLOSEOUT SALE*** Flashlight; Ryobi; 18 volt; Cordless; Battery & charger sold separately	EA	0.88
5330-FL2AAF	***CLOSEOUT SALE*** Greenlee LED Flashlight; 16" flexible PVC coated cable will bend & hold position; Anodized aluminum housing; Push-button on/off; Batteries included	EA	0.53
5320-FL	Makita Flashlight; 18 volt; Cordless; (4) position head; 11-1/8"; Battery & charger sold separately	EA	1.00

# ORENNES

Item #5327

Item #5330-FL2AAF

#### Gas/Diesel Cans (HW-TOOLS-12)

allG offer Gas Cans which meet OSHA requirements and most are either Factory Mutual (FM) approved or listed by Underwriters Laboratories, Inc. (UL), and Underwriters Laboratories Canada (ULC). They are manufactured to exacting standards, reflecting sophisticated technology and superior workmanship.

Item #	Description	Unit	Wt (lb)
5334	Eagle Gasoline Safety Can; Galvanized steel; Type 1; Trigger grip handle; Pour spout flame arrestor; 8" x 9"; FM, UL, & ULC certified; Red; 1 gallon	EA	3.52
5334-D	Eagle Diesel Safety Can; Type 1; FM, UL, & ULC certified; Galvanized steel; Trigger grip handle; Pour spout flame arrestor; 13-1/2" x 12-1/2"; Yellow; 5 gallon	EA	7.00
5334-G	Eagle Gasoline Safety Can; 5 gallon; Type 1; FM, UL, & ULC certified; Galvanized steel; Flame arrestor; 13-1/2" x 12-1/2"; Red	EA	7.00
5334-FUNNEL	Fuel Safety Can Funnel; Polyethylene; For use with Type 1 safety cans; 1-1/8" OD x 9"; Yellow	EA	N/A
5334-GCM	Lockable Gas Can Mount; Steel painted black; Fits both 3 gallon & 5 gallon round tanks	EA	8.40





Item #5334

Item #5334-GCM

#### Hammers & Mallets (HT1)

allG offers various Hammers for tough construction and demolition projects around job sites. Permabond construction between head and handle for strength. They are made with a polished head, bell, striking face, back and sides, and fiberglass handle. Factory balanced for striking efficiency and power.

Item #	Description	Unit	Wt (lb)
5358	Rip Claw Hammer; 16 oz; Fiberglass handle; Neon grip	EA	1.78
5367	Sledge Hammer; 36" fiberglass handle; 8 lb	EA	9.55
5367-RM	Rubber Mallet; 16 oz; 13" wood handle x 2.25" face diameter	EA	N/A



#### Hand Ground Rod Drivers (HW-TOOLS-07)

allG offers Ground Rod Drivers made from durable steel and allows the user to easily drive ground rods by hand. The two piece tool (allG Part #5715-TLP218) steel driving block radiused for driving tie-down grounds without deforming the eye loop portion. Made in two separable sections to eliminate any possible jamming during driving.

		-	-
Item #	Description	Unit	Wt (lb)
5715-DRIVER	Ground Rod Driver; Hand operated	EA	14.30
5715-TLP218	Thompson 218 Ground Rod Driver; 2-part tool to drive tie down ground rods	EA	5.00



Tools



#### Tools

#### Hand Held Saws (HT11)

allG offers Hand Held Saws that make any cutting tasks easier; with ergonomic handles, non-slip grips, and hardened steel blades with clog-free teeth. Whatever your project calls for, allG offers it! The Hacksaw frames easily adjust to accept a 10" or 12" blade and has a 3-1/2" depth cut. The frame is made with heavy-duty solid steel and is plated with nickel for durability. The high-impact cushioned, ergononmically designed, rubber grip handle offers comfort and control. This saw conveniently adjusts to 4 cutting positions to allow for many uses and is plated to resist rust.

Item #	Description	Unit	Wt (lb)
5614-FHD	Hacksaw; 12"; Heavy duty; Includes (1) 12" x 24 TPI bi-metal blade	EA	2.15
5614-F	Hack Saw Frame; Fits 10" & 12" blades; Includes (1) 12" blade with 24 TPI	EA	1.45
5330-322-13	Greenlee PVC Saw; 13" blade length; V tooth design; Re-sharpenable blade; Pointed blade nose; Ergonomic handle	EA	0.72
5614-12-18	Hack Saw Blades; 12"; 18 teeth/inch; Bi-metaloy that lasts 2x as long as high speed steel and 10x longer than carbon steel	EA	0.02
5330-322-18	Greenlee PVC Saw; 18" blade length; V tooth design; Re-sharpenable blade; Pointed blade nose; Ergonomic handle	EA	0.40
5614-301A	***CLOSEOUT SALE*** Greenlee Keyhole Saw; Heavy duty; 6"	EA	0.27



Item #5614-FHD

Item #5330-322-13

#### Hand Tool Kits (HW-TOOLS-14b)

allG offers Hand Tool Kits which include (20) items including clear safety glasses, smoke safety glasses, Rachet wrench 3/8" - 7/16", Rachet wrench 1/2" - 9/16", Rachet wrench 5/8 - 3/4", 4" slotted screwdriver, 4" Phillips screwdricer, full body harness, tie off double lanyard, hard hat, 10-pocket pouch bag, 25' tape measure, channel lock pliers, 9" hand cable cutters, magnetic torpedo level, pair of corded ear plugs, cotton knit gloves - large, and a 5-gallon BLP bucket.

Item #	Description	Unit	Wt (lb)
BLP-NH-TOOLKI	BLP New Hire Tool Kit	KIT	18.00



Item# BLP-NH-TOOLKIT

#### Knives (HT4)

allG offers all kinds of Knives with stainless steel blades for extra durability and corrosion resistance.

Item #	Description	Unit	Wt (lb)
652-11	Self-Retracting Utility Knife; Heavy duty; No slip handle; Blade storage; Uses standard utility blades	EA	0.44
652-22	Folding Utility Knife; Heavy duty; Stainless steel handle; Uses standard utility blades; Includes belt clip & (1) additional blades	EA	0.20
652-23	***CLOSEOUT SALE*** Greenlee Utility Knife; Folding; Heavy duty; Aluminum handle; Blade storage; Uses standard utility blades; Includes storage pouch & (5) additional blades	EA	0.20
652-24	***CLOSEOUT SALE*** Greenlee Drop Point Knife; Folding; Wood handle; 440C Stainless steel blade; Belt clip	EA	0.10
652-25	Drop Point Folding Knife; 440A stainless steel blade; Spring-loaded dual opening mechanism; Low carry pocket clip	EA	0.10
652-26	***CLOSEOUT SALE*** Greenlee Coping Knife; Folding; 440C stainless steel blade; Rosewood handle; Swivel ring	EA	0.05
652-28	Hawkbill Folding Pocket Knife; Stainless steel blade; Wood handle; Swivel ring	EA	0.25
652-29	***CLOSEOUT SALE*** Greenlee Hawkbill Knife; Fixed; Rosewood handle; 440C stainless steel blade; Nylon belt loop sheath	EA	0.25
5340	Retractable Utility Knife; 6"	EA	0.25
5340-1	Utility Knife Replacement Blades; 20/pack	PK	0.10



Item #652-23



Item #652-25

Tools

N P: 800.950.7960 | sales@allGfab.com

#### Levels (HW-TOOLS-54)

allG offers Magnetic Torpedo Levels which are great for accurately measuring both at home and on the job. The level includes (3) vials, including an open top-read vial for easy readability which is accurate to a fraction of an inch and is housed in a heavy-duty aluminum frame. It is shock and water resistant for durabilityand has rubber end caps tht will not mar finished surfaces. Heavy-duty magnetic strip allows for hands-free use on metal surfaces.

Item #	Description	Unit	Wt (lb)
5398	Torpedo Level; 9"; 3-vials read plumb, level, & 45 degrees; Non-conductive & non-corrosive; Magnetic edge to hold to ferrous metal surfaces; V-grove edge fits on pipe & conduit; Orange	EA	0.15

#### Mortar Hoes (HW-TOOLS-56)

allG offers Hoes that are used to mix mortar and concrete. Holes in the blade allow the mortar to pass through, so there is less weight to pull. It features a large 10" perforated blade, extra long, Northern Ash handle for extended reach, tempered steel for maximum strength, and a strong head-to-handle connection.

Item #	Description	Unit	Wt (lb)
5331	Hoe; 10" forged blade; 66" wood handle	EA	4.50





#### Item #5331

#### Nut Drivers (HT2)

allG offers Nut Drivers with rugged, hollow shaft for screw clearance and heavy-duty construction for longer life. The nut drivers feature handles which are marked for easy identification of nut driver size. Precision heads for an accurate fastener fit and made with a high-grade, rust resistant, satin chrome-plated finish, soft, cushioned grip for extra comfort and torque, these nut drivers exceed ASME/ANSI specifications.

Item #	Description	Unit	Wt (lb)
5390	Nut Driver; SAE; Magnetic tip; 5/16" x 3"	EA	0.25
5391	Nut Driver; SAE; Magnetic tip; 7/16" x 3"	EA	0.28
5392	Nut Driver; SAE; Magnetic tip; 1/2" x 3"	EA	0.35
5330-253-1C	7-Piece Nut Driver Set; SAE; 3" hollow shafts; Hex drive; Set includes: 1/4", 5/16", 11/32", 3/8", 7/16", 1/2", & 9/16"	EA	2.00

Item #5330-253-1C



Tools



P: 800.950.7960 | sales@allGfab.com

#### Pliers (HT5)

allG offers Pliers which feature a slip-proof, ergonomic, molded grip for increased control and reduced user fatigue.

Item #	Description	Unit	Wt (lb)
5330-351-6D	***CLOSEOUT SALE*** Greenlee Long Needle Nose Pliers; 6"; Heavy duty; Dipped handle	EA	0.45
5330-351-6M	***CLOSEOUT SALE*** Greenlee Long Needle Nose; Pliers; 6"; Heavy duty; Molded handle	EA	0.47
5341-NN-65	Long Needle Nose Pliers; 6.5"	EA	0.45
5330-351-8M	Long Needle Nose Pliers; 15/16" jaw width; 2-7/16" jaw length; 8" overall length	EA	0.70
5341-L-9	Linesman Pliers; 9-1/2"; Side cutting	EA	1.20
DISC5330-151-9D	DISCONTINUED Greenlee Linesman Pliers; 9"; Heavy duty; High leverage; Side cutting; Dipped handle	EA	1.18
5330-451-10D	Pump Pliers; 10"; Heavy duty; Dipped handle	EA	1.07
5330-451-10M	***CLOSEOUT SALE*** Greenlee Pump Pliers; 10"; Heavy duty; Molded handle	EA	1.16
5341-TG-10	Channellock Tongue & Grove Pliers; 2" capacity; 10"	EA	0.95
5341-LJ-10	Vice-Grip Curved Jaw Locking Pliers; 1-7/8" jaw capacity; 10"	EA	1.25



Item #5330-151-9D



Item #5330-351-6D

#### Ropes (HW-TOOLS-47)

allG offers Ropes which are flexible and lightweight, rot proof, resists oil, water, gasoline and most chemicals. SAFETY TIPS : Knots reduce the strength of the rope up to 50%, splicing is preferable. Do not use this product for overhead lifting, support of human weight or athletic equipment, or other situations where personal safety or valuable property can be endangered. The working loads shown should never be exceeded. Shock (stress, jerk) conditions can reduce working loads by as much as 33%. Never stand in line with rope under tension as it may recoil (snap back). Never use this product to secure large flat surfaces or objects. All ropes should be replaced if signs of wear, such as broken fibers are apparent.

Item #	Description	Unit	Wt (lb)
5721	Pull Rope; Diamond-braid; Poly; Working load limit of 600 lbs; 3/8" x 100'	EA	3.00



### Screwdrivers (HT3)

allG offers Screwdrivers to handle a variety of jobsite needs. The square shank allows use of wrench or pliers for added torque. The handles are marked for easy identification of screwdriver size, type, and length. They also feature precision-machined tips for accurate fastener contact. The soft, cushioned grip allows for extra comfort and torque.

Item #	Description	Unit	Wt (lb)
5330-153-21C	153-21C Greenlee Flat Cabinet Tip Screwdriver; 3/16" x 4"; Heavy duty; Cushioned grip		0.20
5330-153-22C	***CLOSEOUT SALE*** Green Flat Cabinet Tip Screwdriver; 3/16" x 6"; Heavy duty; Cushioned grip	EA	0.19
5330-153-15C	***CLOSEOUT SALE*** Greenlee Flat Keystone Tip Screwdriver; 5/16" x 6"; Heavy duty; Cushioned grip	EA	0.42
5330-153-51C	***CLOSEOUT SALE*** Screwdriver; Greenlee; heavy duty; cabinet tip; flat blade; crank action; 3/16" x 6"	EA	0.16
5330-153-53C	***CLOSEOUT SALE*** Greenlee Speed Phillips Tip Screwdriver; #1 x 6"; Crank action; Heavy duty; Cushioned grip	EA	0.17
5330-153-31C	***CLOSEOUT SALE*** Greenlees Phillips Tip Screwdriver; #1 x 3"; Heavy duty; Cushioned grip	EA	0.17
5356-2-4	Phillips Screwdriver; #2 x 4"; 7-13/16" overall length	EA	0.25
5330-153-35C	***CLOSEOUT SALE*** Greenlee Phillips Tip Screwdriver; #3 x 6"; Heavy duty; Cushioned grip	EA	0.40
5330-9753-11C	***CLOSEOUT SALE*** Greenlee Reamer Driver; Fits 1/2", 3/4", & 1" EMT conduit; Heavy duty; Cushioned handle; Includes replacement blade	EA	0.52
5355	Slotted Screwdriver; 1/4" x 4"	EA	0.20
5355-6	6-Piece Assorted Screwdriver Set; Includes: Phillips #1 x 3", #2 x 4", #2 x 6" & Slotted 3/16" x 6", 1/4" x 4", 1/8" x 4"	EA	1.40
5330-153-2C	***CLOSEOUT SALE*** Greenlee Keystone Tip Screwdriver Set; Heavy duty; Cushioned grip; Set includes: (5) Slotted head screwdrivers & (2) Phillips head screwdrivers	EA	1.80

# ourse ourse

Item #5330-153-15C



Item #5330-9753-11C

### Shovels (HW-TOOLS-08)

allG offers many types of Shovels to handle a variety of jobsite needs. These shovels are designed for strength and durability, and have heavy gauge, tempered steel blades for maximum strength.

Item #	Description	Unit	Wt (lb)
5337	Digging Shovel; Round point; 59" fiberglass handle	EA	4.40
5338	Drain Spade/ Sharp Shooter Shovel; Straight handle; 47" long fiberglass handle	EA	4.60
5339	Trenching Shovel; For digging and clearing ditches; 4" wide x 12" high blade; 48" long fiberglass handle	EA	4.10



#### Item #5337

### Snips (HT10)

allG offers Snips which are drop-forged with chrome-moly steel blades with serrated edges that cut up to 18 gauge steel or 24 gauge stainless. They have a compound leverage design which reduces effort required by user and an auto-release latch for one-handed operation. These snips also meet ANSI/ASTM standards.

Item #	Description	Unit	Wt (lb)
5380-1	Journeyman Snips; Straight; Heavy duty; Molded grip; 10"	EA	0.90



Item #5380-1

Example of Item #5380-1 in Use

Tools

**Tools** 



P: 800.950.7960 | sales@allGfab.com

### Socket Wrenches (HW-TOOLS-43a)

allG offers Socket Wrenches with interchangeable heads that attach to a fitting on the wrench, allowing it to turn different sized bolts and other fasteners. These wrenches are convenient for use in cramped spaces.

Item #	Description	Unit	Wt (lb)
5396	Klein Socket Wrench; 3/8"	EA	0.74
5397	Klein Socket Wrench Set; 3/8" drive; (8) pieces; Includes: 3/8", 7/16", 1/2", 9/16", 5/8", 11/16", 3/4", & 13/16"; With metal case	EA	2.60
5397-E2	Socket Adapter; 2"; 3/8" male square; 1/4" hex shank size	EA	0.50
5393	Ratcheting Offset Box Wrench; 3/8" - 7/16"	EA	0.20
5394	Ratcheting Offset Box Wrench; 1/2" - 9/16"	EA	0.30
5395	Ratcheting Offset Box Wrench; 5/8" - 3/4"	EA	0.44



Item #5396

Item #5397

#### Squares (HW-SQ)

allG offers construction Squares featuring a stamped, steel blade with protective anti-rust coating in 1/8ths, 1/16th, & 1/32nds. This square also has a high-impact plastic head with an acrylic yellow barrel vial and is made in the USA.

Item #	Description	Unit	Wt (lb)
5300	Construction Square; 12"; High impact plastic head; Steel blade	EA	0.45



allG offers Stanley and Greenlee tape measures that are strong and durable. The Stanley 300 ft. Tape Measure features two-sided blade graphics that have easy-to-read fractional in. and decimal ft. scales, and a folding Tru-Zero end hook provides accurate inside and outside measurements. The rubber grip handle is slip resistant and contoured for comfortable use on the job.

Item #	Description	Unit	Wt (lb)
5773	***CLOSEOUT SALE*** Measuring Tape; Rubber grip; 1" x 25'	EA	0.97
5773-155-25A	***CLOSEOUT SALE*** Greenlee Measuring Tape; Heavy duty; Double sided; Power return; 1" x 25'	EA	0.89
5773-ECO	***CLOSEOUT SALE*** Measuring Tape; Economy; Molded grip; 1" x 25'	EA	0.50
5770-25	Stanley Max Measuring Tape; 1" x 25'	EA	1.00
5770-200	Measuring Tape Reel; Fiberglass; 1/2" x 200'	EA	2.34
5770-300	Measuring Tape Reel; Double sided; 300'	EA	3.55
5770-RM	Measuring Wheel; Wheel calibrated to counter; Retractable handle adjusts for comfortable measurements	EA	2.75
5315	Digital Micrometer; Stainless steel; Provides measurements from 0 to 6"; Large & clear LCD readout; Measures both inches & metric with a flip of a switch; Includes (2) 1.5V button batteries	EA	0.70



Item #5300

Item# 5770



Item# 5770-155-25A

TION P: 800.950.7960 | sales@allGfab.com

### Thread Files (HW-TOOLS-39)

allG offers thread files which are ideal for cleaning out acute angles, corners, and slots.

Item #	Description	Unit	Wt (lb)
5359	Thread File; 6" long triangle; Edges set & cut for filing gullets between saw teeth; Slightly tapered	EA	0.08

### Floats & Trowels (HW-TOOLS-38)

allG offers Trowels featuring a ground polished, tempered steel blade. The hardwood handle is securely attached with steel ferrule.

Item #	Description	Unit	Wt (lb)
5366	Pointing Trowel; Steel blade; 5-1/2" x 3"	EA	0.10
5366-12x4	Cement Hand Trowel; 12" x 4"; Spring steel blade; Lightweight	EA	1.09
5366-MAG-16	Magnesium Hand Float; 16"; Lightweight	EA	1.15



### Twine - Waxed (HS-TWINE)

allG offers Waxed Twine that is ideal for wrapping cables and is made to AT&T specifications. Item # Description Unit Wt (lb)

5757-9	Twine/Lacing Cord; Waxed; #9; 195 yards/roll	EA	1.80
	······································		




Item #5366



## Utility Probes (HW-TOOLS-18)

allG offers Utility Probes that are designed for heavy-duty commercial use. These probes are used to locate buried utility lines, pipes, and rocks below the surface, and for detecting the moisture content of the soil. They feature a T-grip handle for dual hand placement and a 48" non-conductive fiberglass shaft. The steel tip can also be used to aerate soil.

Item #	Description	Unit	Wt (lb)
5369	Utility Probe; Fiberglass; 48" (4')	EA	1.20





P: 800.950.7960 | sales@allGfab.com

## Tools

### Wrenches (HT7)

allG offers Wrenches constructed to handle any size job and are precision-machined to tight tolerances for professional feel and smooth operation. The wrenches have a wide-capacity jaw design that provides extra versatility and a measuring scale on the head for easy sizing. They are made with a corrosion-resistant finish and exceed ASME/ANSI specifications. These wrenches are available in various handle options, see chart below.

Item #	Description	Unit	Wt (lb)
5382-6	Adjustable Wrench; 6"; Metric & SAE; 3/4" jaw capacity	EA	4.20
5382-8	Adjustable Wrench; 8"; Metric & SAE; 1-3/16" jaw capacity	EA	0.80
5382-10	Adjustable Wrench; 10"; Metric & SAE; Cushion grip; 1-1/4" jaw capacity	EA	1.17
5382-10D	***CLOSEOUT SALE*** Greenlee Adjustable Wrench; 10"; Molded or dipped handle; NOTE: handles will be either molded or dipped, whichever is available	EA	1.24
5382-CSW-16	Construction (Spud) Wrench; 16"; Tension spring stabilized jaw; Tapered end for aligning; Black phosphate	EA	2.80



Item #5382-CSW-16

Item #5382-8

#### Heavy Duty Cable Dollys (HW-TOOLS-05-01) allG offers versatile heavy duty Cable Spoolers at

allG offers versatile, heavy duty Cable Spoolers and 2-Wheel Dolly in one tool. Constructed from heavy gauge steel, the cable dolly is capable of transporting 500' of 4/0 wire. Features include: pneumatic tires, retractable handle for easy storage, and a removable spooling shaft (cable and spool sold separately). Max spool size is 18" wide x 15-1/2" high.

Item #	Description	Unit	Wt (lb)
5715-DOLLY	Dolly; cable spooler; retractable handle; spool lock; max spool size: 18" x 15-1/2"	EA	32.21



Item #5715-Dolly (cable & spool sold separately)

### Cable Stands (HW-TOOLS-05-02)

allG offers Cable Stands that are perfect for every jobsite need! Built strong for dependability, each option will last for years to come. Please note two (2) units may be required.

Item #	Description	Unit	Wt (lb)
5715-STAND	Cable Stand; collapsible; adjustable leg height; max spool size: 16" x 14-3/4"	EA	19.50
5330-39661	Greenlee Single Reel Roller Ramp; Requires (2) to function; 2000 lb capacity; Adjustable to various widths with 42" max reel width; Heavy-duty welded steel construction	EA	45.00
5330-15372	Screw-Type Wire Reel Stand; 2,500 lb Capacity; Welded steel with 5/8" holes; 54" Max height; 24" x 23" Base; Requires (2) to function	EA	65.00



Item #5715-STAND (Cable & Spool Sold Separately)

### Wire Dispensers (HW-TOOLS-05a)

allG offers RACK-A-TIERS wire dispensers. They feature interlocking capabilities, versatility, are waterproof, rustproof, tough, durable, compact, will float, and require no moving parts. They are easy to set up and have thousands of uses.

Item #	Description	Unit	Wt (lb)
5715-RT	Rack-A-Tier Cable Stand; Molded plastic; Heavy duty; Light weight	EA	8.30



Item #5715-RT (cable & spools sold separately)

P: 800.950.7960 | sales@allGfab.com

### Cable Pullers (HW-TOOLS-TUGGER)

allG offers Cable Pullers for all types of wire pulling needs. The electrical pulling device is mounted on (2) 8" solid wheels for easy transportation. There are no loose components and the cable capacity is 4 to 1000kcmil. With 2,000 lbs. of pulling force, 50/60 Hz motor, 120 voltage, & 12 amps, this cable puller is sure to get the job done!

#### Item # Description

Unit Wt (lb) Greenlee G3 Tugger Cable Puller; Pulls 4/0 to 1000 MCM cable; 97 Ft/min high speed; 41 Ft/min 5330-G3 ΕA 131.00 low speed

## Extension Cords & Accessories (HW11)

allG offers a contractor-grade Extension Cords & Reels that can be used indoors or outdoors to deliver electrical power where you need it for jobsite and home projects. The reel can hold up to 150' of 16/3 extension cord. To meet any extension cord need, allG also offers replacement plugs which are commercial grade, straight blade plugs and connectors that are rugged performers. They are moisture, chemical, and abuse resistant. Dimpled body design provides a secure grip, and speed-thread assembly screws tighten with just a few quick turns.

Item #	Description	Unit	Wt (lb)
5704	3-Way Tap Cord; 12 ga; With GFCIS; 2'	EA	1.33
5321	Extension Cord; 16/3 SJTW; Orange; 25'	EA	1.90
5703-25	Contractor Extension Cord; 12/3; 300 volt; Meets OSHA standards for outdoor use; UL Listed; 25'	EA	3.45
5703-50	Contractor Extension Cord; 12/3; 300 volt; Meets OSHA standards for outdoor use; UL Listed; 50'	EA	6.65
5703-100	Contractor Extension Cord; 12/3; 125 volt; Meets OSHA standards for outdoor use; UL Listed; 100'	EA	13.00
5712	8' Light Duty Tool Replacement Cord	EA	0.50
5713	Extension Cord Reel; Pro Series 100' Maximum Cord Storage Wheel; Holds up to 150' of 16/3 or 125' of 14/3 extension cord	EA	1.00
5321-MRP	Extension Cord Replacement Plug; Leviton 515PR; 15 amp; male	EA	0.15
5321-FRP	Extension Cord Replacement Plug; Leviton 515CR; 15 amp; Female	EA	0.15
5711	Plug Strip; (6) outlets with circuit breaker switch & surge protection	EA	0.60
5713-CP	Cord Protector; 2-3/4" x 1/2" x 10'; For light weight traffic areas; Yellow	EA	4.00

### Utility Carts (HW-TOOLS-14)

allG offers Utility Carts that are lightweight, quiet, easy to maneuver in tight spots, and made from sturdy structural foam. These carts also feature rounded edges to prevent wall damage, 2-5/8" deep trays that are 19" apart, and non-marking 5" polypropylene casters: 2 rigid, 2 swivel.

Item #	Description	Unit	Wt (lb)
9175	Utility Cart; 2 shelves; 500 lb (250/shelf) load capacity; 45" x 25" x 33"	EA	43.00

### Buckets - Plastic (HW-TOOLS-14a)

allG offers Buckets that safely store your items and feature high-density polyethylene construction that withstands temperatures up to 180-degrees. Stackable, but easily separated due to tapered design, and manufactured using FDA compliant resins, these buckets are sure to protect your items. Don't forget your lids!

Item #	Description	Unit	Wt (lb)
TOOL-BUCKET-1	Plastic Bucket; 1 galon; Red; No lid	EA	0.39
allG-BUCKET	Bucket; 5 gallon; Plastic; Red with white allG logo; no lid	EA	2.20
allG-HW-BUCKET	Bucket; 1 gallon; Plastic; Red with white allG logo; no lid (lid sold seperately)	EA	0.40
TOOL-BUCKET	Plastic Bucket; 5 gallon; Red; No lid	EA	2.20
TOOL-BUCKET-LID-1	Plastic Bucket Lid; 1 gal; Red	EA	0.11
TOOL-BUCKET-LID	Plastic Bucket Lid; 5 gal; Red	EA	0.65



Item #5703-100



Item #5321-MRP

291



Item #5330-G3



Tools

### Grease & Accessories (HW-GREASE)

allG offers all you need for your greasing jobs! For easy and quick work, pick up our heavy duty, 3-way loading grease gun. Make sure to grab a few of the 1/8" NPT male fitted hoses to ensure you are always ready to grease up your equipment. Remember, a well-greased machine makes work easier! We even carry a degreaser in case you are really messy!

Item #	Description	Unit	Wt (lb)
GREASEGUN	Grease Gun; For standard 14" tube; Heavy duty; Devolops over 10,000psi; 3-way loading	EA	2.90
GREASEGUN-HOSE	Greasegun Flex Hose; 18"	EA	0.20
GREASE-RED	Grease; 14 oz cartridge; Multi-purpose; Hi-temp; Red	EA	0.95
GREASE-WHITE	White Lithium Grease; 14 oz cartridge; For use on Plasma	EA	1.00
DEGREASER	Degreaser/Carburetor Cleaner; Heavy duty; 14 oz	EA	1.00
9480	Grease & Oil Absorber; 25 lb bag	EA	40.00



P:800.950.7960 | sales@allGfab.com

Item #GREASE-WHITE

P: 800.950.7960 | sales@allGfab.com

## **Description Index**

## **Description Index**

1	
1/4" x 2" Galvanized Ground Bars	114
1/4" x 4" Galvanized Ground Bars	
1/4" x 4" Galvanized Ground Bars	
1/4" x 6" Galvanized Ground Bars	115
2	
2" Copper Bars- HALO Style	106
3	
<u>3 Way Adaptor</u>	25
4	
4" Decorative Bases	85
6	
<u>6" Decorative Bases</u>	85
9	
90 Degree Bend	128

#### Α

Add On Accessories	43
Adhesive Mount Bases	56
Adhesives - Dryvit	235
Adhesives - PL400	235
Adjustable (Malleable) Bases	
AGE - 8' Horizontal	
AGE - 8' Vertical	
AGE - Ground Enhancement Material	145
AGE Recharge Material	145
AGE Starter Kit.	145
Air Terminal Adapters	53
Air Terminal Adapters for 5/8" British T	53
Air Terminal Benders	279
Air Terminal Braces	51
Air Terminal Masts	
Air Terminals - Aluminum Blunt Tip	
Air Terminals - Aluminum Taper Tip	48
Air Terminals - Solid Copper Blunt Tip	46
Air Terminals - Solid Copper Taper Tip	47
Air Terminals - Solid Full Nickel Blunt	
Air Terminals - Solid Tinned Copper Blun	
Air Terminals - Solid Tinned Copper Tape	48
Air Terminals - Stainless Steel Taper T	49
Air Terminals - Stainless Steel Blunt Ti	49
Aircraft Tie Down - Copper Clad	152
Aluminum	
Anchors	254
Anchors - Concrete Anchor	
Anchors - Drop-in	230
Anchors - Lead	
Anchors - Masonry	230
Anchors - Plastic	
Anchors - Sleeve	231
Anchors - Wedge	231
Anchors - Zap-In	230
Angle Adapters	25
Angle Leg Taper Bracket	8
Annular Cutters	
Antenna Arm Bracket	
Antifreeze	235
Antioxident Compounds	216
Armor All	
Asphalt Crack Fillers	235
Automatic Transmission Fluid	236
Awls	
Axes & Picks	280
В	
_	
Back Supports	
Bags	241

Banding & Accessories.....

Barricade Items.....

Batteries	
Batteries - Rechargeable	270
Battery Chargers	269
Beam Clamps - Malleable Iron	142
Beam Clamps with Conductor Support	143
Bent Arrestor Bars 1/4" x 6"	107
Bent Arrestor Bars 1/4" x 6"	112
Bent Arrestor Bars 1/4" x 6-1/2" Bent Arrestor Bars 1/4" x 7-1/2" - D-Hol	108
Bent Arrestor Bars 1/4" x 7-1/2" - D-Hol	112
Bent Arrestor Bars 1/4" x 7-1/2" - Round	112
Bentonite Clay	145
Bins & Accessories	242
Bits - Aircraft	273
Bits - Cobalt Steel	273
Bits - Dies	279
Bits - Double End	274
Bits - Extensions & Holders	276
Bits - Hex Shank Arbors (Mandrels)	
Bits - Hex Shank Driver	277
Bits - Multi Cut	277
Bits - Nut Setters	
Bits - Pilot	
Bits - Screw Machine Drill	
Bits - SDS Max Drive Chisels	
Bits - Sets	
Bits - Spade	
Bits - Spline	273
Bits - Wood	
Blades, Grinding Wheels, & Hand Pads	
Bolt Bags	
Bolts - Galvanized Hex Cap	
Bolts - Stainless Steel Hex Cap	
Bonding Conductor - Flexible Strap	136
Bonding Conductor - Strap	136
Bonding Lugs - Crimp.	
Bonding Plates	
Bonding Plates - Crimp.	
Bonding Plates - Eight Square Inch Conta	72
Bonding Plates - Heavy Duty	7/
Bonding Plates - Heavy Duty Steel Flange	
Bonding Plates - Malleable	
Bonding Plates - One Bolt Steel Flange	
Brake Fluid	006
Brass	200
Brooms	
Buckets - Plastic	
Buckets - Plastic	
Buckets - Plastic. Buss Bar - Various Sizes	
Buss Bar - various Sizes Buss Bar Splice Kit - 90 Degree Copper	
Buss Bar Splice Kit - Flat 90 Degree Cop	119
Buss Bar Splice Kit - Straight Copper	119
Butterfly Clamps	

#### С

......42

.....254

Cable Guards - PVC & Copper	
Cable Hanger Clips	214
Cable Preparation Tools	
Cable Pullers	
Cable Rack Ceiling Hanger Bracket Kit	35
Cable Rack Corner Clamp Kit - "T" or 90	
Cable Rack Hanger Bracket Kit	35
Cable Rack Splice Kit	
Cable Rack Wall Angle Kit	35
Cable Rack with 1-1/2" Tubular Stringers	34
Cable Stands	
Cable Ties - Nylon	214
Cable Tray - Diamond Plate Covers	
Cable Tray - Light Duty Aluminum - 12' S	35
Cable Tray - Light Duty Aluminum Non-Ven	
Cable Tray Fittings - Light Duty Aluminu	
Cable Tray Fittings - Light Duty Aluminu	
Cable Tray Hold Down Clamps	
Cable Tray Roof Top Ramp	41
Cadweld Exothermic Shots	181
Cadweld Molds - Type GL	
Cadweld Molds - Type GM	162
Cadweld Molds - Type GP	162
Cadweld Molds - Type GR	163
Cadweld Molds - Type GS	163
Cadweld Molds - Type GT	164
Cadweld Molds - Type GY	

Cadweld Molds - Type HA
Operative Information Trans 110
Cadweld Molds - Type HC167
Cadweld Molds - Type HS167
Cadweld Molds - Type HT168
Cadweld Molds - Type LE
Cadweld Molds - Type LE
Cadweld Molds - Type NC168
Cadweld Molds - Type ND 169
Cadweld Molds - Type ND
Cadweld Molds - Type PG169
Cadweld Molds - Type PH
Cadweld Molds - Type PT
Cadweld Molds - Type PD
Cadweld Molds - Type RD
Cadweid Molds - Type RJ
Cadweld Molds - Type RR
Cadweld Molds - Type RT172
Cadweld Molds - Type SS173
Cadweld Molds - Type ST173
Cadweld Molds - Type SV173
Cadweld Molds - Type TA174
Cadweld Molds - Type TC175
Cadweld Molds - Type VB176
Cadweld Molds - Type VF176
Cadweld Molds - Type VG177
Cadweld Molds - Type VN177
Cadweld Molds - Type VS178
Cadweld Molds - Type VT 179
Cadweld Molds - Type VV
Cadweld Molds - Type XA179
Cadweld Molds - Type XB180
Cadweld Plus Control Unit
Cadweld Plus Shots
Car Wash Soap236
Carabiners & Rope Grabs255
Carbo 60 - Coke Breeze146
Cargo Carriers & Hitch Pins243
Caster Wheels
Caulk Guns
C-Clamp Steel Bonding Plates
Center Cable Ridge Mount Bases
Center Mount
Chalk & Crayon - Marking243
Chalk Reels
Channel Strut
Channel Strut - Conduit Straps
Channel Strut - Conduit Straps204
Channel Strut - Conduit Straps
Channel Strut - Conduit Straps
Channel Strut - Conduit Straps       204         Channel Strut Accessories       203         Channel Strut Galvanized Square Washer       205         Channel Strut Plastic End Caps       205
Channel Strut - Conduit Straps       204         Channel Strut Accessories       203         Channel Strut Galvanized Square Washer       205         Channel Strut Plastic End Caps       205         Channel Strut Saddle Nuts       204
Channel Strut - Conduit Straps       204         Channel Strut Accessories       203         Channel Strut Galvanized Square Washer       205         Channel Strut Plastic End Caps       205         Channel Strut Plastic End Caps       204         Channel Strut Spring Nuts       204
Channel Strut - Conduit Straps       204         Channel Strut Accessories       203         Channel Strut Galvanized Square Washer       205         Channel Strut Plastic End Caps       205         Channel Strut Saddle Nuts       204         Channel Strut Spring Nuts       204         Channel Strut Spring Nuts       204         Channel Strut Spring Nuts       204
Channel Strut - Conduit Straps       204         Channel Strut Accessories       203         Channel Strut Galvanized Square Washer       205         Channel Strut Plastic End Caps       205         Channel Strut Saddle Nuts       204         Channel Strut Spring Nuts       204         Chinney Flue Air Terminal Mounts       52         Chimney Flue Bases       57
Channel Strut - Conduit Straps.       204         Channel Strut Accessories.       203         Channel Strut Galvanized Square Washer.       205         Channel Strut Plastic End Caps.       205         Channel Strut Saddle Nuts.       204         Channel Strut Spring Nuts.       204         Chinney Flue Air Terminal Mounts.       52         Chinney Flue Bases.       57         Chip Brushes.       281
Channel Strut - Conduit Straps.       204         Channel Strut Accessories.       203         Channel Strut Galvanized Square Washer.       205         Channel Strut Plastic End Caps.       205         Channel Strut Saddle Nuts.       204         Channel Strut Spring Nuts.       204         Chimney Flue Air Terminal Mounts.       52         Chimper Flue Bases.       57         Chip Brushes.       281         Chuck Keys.       279
Channel Strut - Conduit Straps.       204         Channel Strut Accessories.       203         Channel Strut Galvanized Square Washer.       205         Channel Strut Plastic End Caps.       205         Channel Strut Saddle Nuts.       204         Channel Strut Spring Nuts.       204         Chimney Flue Air Terminal Mounts.       52         Chimpey Flue Bases.       57         Chip Brushes.       281         Chuck Keys.       279         Circuit Breakers.       208
Channel Strut - Conduit Straps.       204         Channel Strut Accessories.       203         Channel Strut Galvanized Square Washer.       205         Channel Strut Plastic End Caps.       205         Channel Strut Saddle Nuts.       204         Channel Strut Spring Nuts.       204         Chimney Flue Air Terminal Mounts.       52         Chimney Flue Bases.       57         Chip Brushes.       281         Chuck Keys.       279         Circuit Breakers.       281
Channel Strut - Conduit Straps.       204         Channel Strut Accessories.       203         Channel Strut Galvanized Square Washer.       205         Channel Strut Plastic End Caps.       205         Channel Strut Saddle Nuts.       204         Chinnel Strut Spring Nuts.       204         Chinney Flue Air Terminal Mounts.       52         Chip Brushes.       281         Chuck Keys.       279         Circuit Breakers.       208         Clamps.       281
Channel Strut - Conduit Straps.       204         Channel Strut Accessories.       203         Channel Strut Galvanized Square Washer.       205         Channel Strut Plastic End Caps.       205         Channel Strut Saddle Nuts.       204         Channel Strut Spring Nuts.       204         Chinney Flue Air Terminal Mounts.       52         Chip Brushes.       281         Chuck Keys.       279         Circuit Breakers.       208         Clamps - 1/2" Rod       71         Clamps - Concealed Base.       71
Channel Strut - Conduit Straps.       204         Channel Strut Accessories.       203         Channel Strut Galvanized Square Washer.       205         Channel Strut Plastic End Caps.       205         Channel Strut Saddle Nuts.       204         Channel Strut Spring Nuts.       204         Chinney Flue Air Terminal Mounts.       52         Chimney Flue Bases.       57         Chip Brushes.       281         Chuck Keys.       279         Circuit Breakers.       208         Clamps - 1/2" Rod.       71         Class I Conductors.       44
Channel Strut - Conduit Straps.       204         Channel Strut Accessories.       203         Channel Strut Galvanized Square Washer.       205         Channel Strut Plastic End Caps.       205         Channel Strut Saddle Nuts.       204         Channel Strut Spring Nuts.       204         Chimney Flue Air Terminal Mounts.       52         Chimney Flue Bases.       57         Chip Brushes.       281         Clamps.       71         Class I Conductors.       44         Class I Conductors.       45
Channel Strut - Conduit Straps.       204         Channel Strut Accessories.       203         Channel Strut Galvanized Square Washer.       205         Channel Strut Plastic End Caps.       206         Channel Strut Plastic End Caps.       204         Channel Strut Spring Nuts.       204         Channel Strut Spring Nuts.       204         Chimney Flue Air Terminal Mounts.       52         Chimney Flue Bases.       57         Chip Brushes.       281         Chuck Keys.       279         Circuit Breakers.       208         Clamps - 1/2" Rod.       71         Class I Conductors.       44         Class I Conductors.       45
Channel Strut - Conduit Straps.       204         Channel Strut Accessories.       203         Channel Strut Galvanized Square Washer.       205         Channel Strut Plastic End Caps.       205         Channel Strut Spring Nuts.       204         Chimney Flue Air Terminal Mounts.       52         Chimney Flue Bases.       57         Chip Brushes.       281         Chuck Keys.       279         Circuit Breakers.       281         Clamps.       281         Clamps.       281         Class I Conductors.       44         Class II Conductors.       45         Class II Conductors.       45
Channel Strut - Conduit Straps.       204         Channel Strut Accessories.       203         Channel Strut Galvanized Square Washer.       205         Channel Strut Plastic End Caps.       205         Channel Strut Saddle Nuts.       204         Channel Strut Spring Nuts.       204         Chimney Flue Air Terminal Mounts.       52         Chip Brushes.       281         Chuck Keys.       279         Circuit Breakers.       208         Clamps - 1/2" Rod       71         Clamps - Concealed Base       71         Class I Conductors - Tinned.       45         Class II Conductors - Tinned.       45         Class II Conductors - Tinned.       45         Class II Conductors - Tinned.       45
Channel Strut - Conduit Straps.       204         Channel Strut Accessories.       203         Channel Strut Galvanized Square Washer.       205         Channel Strut Plastic End Caps.       205         Channel Strut Spring Nuts.       204         Chinney Flue Air Terminal Mounts.       52         Chinney Flue Bases.       57         Chip Brushes.       208         Clamps       212         Circuit Breakers.       208         Clamps       212         Class I Conductors.       44         Class II Conductors.       45         Class II Conductors.       45         Class II Conductors.       45         Clack-On Coax Cable Clamps.       24         Click-On Hardware Kit for Three Stack.       24
Channel Strut - Conduit Straps.       204         Channel Strut Accessories.       203         Channel Strut Galvanized Square Washer.       205         Channel Strut Plastic End Caps.       204         Channel Strut Saddle Nuts.       204         Channel Strut Saddle Nuts.       204         Channel Strut Spring Nuts.       204         Chimney Flue Air Terminal Mounts.       52         Chimpey Flue Bases.       57         Chip Brushes.       281         Clamps       281         Clamps - 1/2" Rod.       71         Class I Conductors.       44         Class I Conductors.       45         Class II Conductors.       24         Click-On Coax Cable Clamps.       24         Click-On Hardware Kit for Three Stack.
Channel Strut - Conduit Straps.       204         Channel Strut Accessories.       203         Channel Strut Galvanized Square Washer.       205         Channel Strut Plastic End Caps.       204         Channel Strut Plastic End Caps.       205         Channel Strut Spring Nuts.       204         Chinney Flue Air Terminal Mounts.       52         Chimney Flue Bases.       57         Chip Brushes.       281         Chuck Keys.       279         Circuit Breakers.       208         Clamps.       281         Clamps.       281         Class I Conductors.       44         Class II Conductors.       45         Class II Conductors.       45         Clack-On Coax Cable Clamps.       24         Click-On Hardware Kit for Three Stack.       24         Climbing Safety Helmet.       255         Coax Bundle Support - 8 Run.       19
Channel Strut - Conduit Straps.       204         Channel Strut Accessories.       203         Channel Strut Galvanized Square Washer.       205         Channel Strut Plastic End Caps.       206         Channel Strut Spring Nuts.       204         Chinnel Strut Spring Nuts.       204         Chinney Flue Air Terminal Mounts.       52         Chinney Flue Bases.       57         Chip Brushes.       281         Chuck Keys.       279         Circuit Breakers.       281         Clamps.       281         Clamps.       281         Clamps.       281         Clamps.       281         Class I Conductors.       44         Class I Conductors.       44         Class I Conductors.       45         Class II Conductors.       45         Click-On Coax Cable Clamps.       24         Click-On Coax Cable Clamps.       24         Click-On Hardware Kit for Three Stack.       24         Cimbing Safety Helmet.       255         Coax Bundle Support - 8 Run.       19         Coax Connectors.       18
Channel Strut - Conduit Straps.       204         Channel Strut Accessories.       203         Channel Strut Galvanized Square Washer.       205         Channel Strut Plastic End Caps.       205         Channel Strut Spring Nuts.       204         Chinnel Strut Spring Nuts.       204         Chinnel Strut Spring Nuts.       204         Chinney Flue Air Terminal Mounts.       52         Ching Brushes.       281         Chuck Keys.       279         Circuit Breakers.       208         Clamps - 1/2" Rod.       71         Clamps - Concealed Base.       71         Class I Conductors - Tinned.       45         Class II Conductors - Tinned.       45         Click-On Coax Cable Clamps.       24         Click-On Coax Cable Clamps.       24         Click-On Hardware Kit for Three Stack.       24         Climbing Safety Helmet.       255         Coax Support Kits       18         Coax Support Kits       18
Channel Strut - Conduit Straps.       204         Channel Strut Accessories.       203         Channel Strut Galvanized Square Washer.       205         Channel Strut Plastic End Caps.       205         Channel Strut Saddle Nuts.       204         Channel Strut Spring Nuts.       204         Chinney Flue Air Terminal Mounts.       52         Chinney Flue Bases.       57         Chip Brushes.       281         Clamps.       281         Class I Conductors.       44         Class I Conductors.       44         Class I Conductors.       45         Click-On Coax Cable Clamps.       24         Click-On Coax Cable Clamps.       24         Climbing Safety Helmet.       255         Coax Support Kits.       18         Coax Support Kits.       <
Channel Strut - Conduit Straps.       204         Channel Strut Accessories.       203         Channel Strut Galvanized Square Washer.       205         Channel Strut Plastic End Caps.       204         Channel Strut Saddle Nuts.       204         Channel Strut Saddle Nuts.       204         Channel Strut Spring Nuts.       204         Chimney Flue Air Terminal Mounts.       52         Chimpey Flue Bases.       57         Chip Brushes.       281         Chuck Keys.       281         Clamps.       281         Class I Conductors.       44         Class I Conductors.       44         Class I Conductors.       45         Class II Conductors.       45         Class II Conductors.       45         Class II Conductors.       45         Class II Conductors.       24         Click-On Hardware Kit fo
Channel Strut - Conduit Straps.       204         Channel Strut Accessories.       203         Channel Strut Galvanized Square Washer.       205         Channel Strut Plastic End Caps.       204         Channel Strut Plastic End Caps.       205         Channel Strut Spring Nuts.       204         Chinnel Strut Spring Nuts.       204         Chinney Flue Air Terminal Mounts.       52         Chimey Flue Bases.       57         Chip Brushes.       281         Chuck Keys.       279         Circuit Breakers.       208         Clamps.       281         Class I Conductors.       44         Class I Conductors.       45         Class II Conductors.       45         Click-On Coax Cable Clamps.       24         Click-On Hardware Kit for Three Stack.       24         Climbing Safety Helmet.       255         Coax Support Kits.       18         Coax Support Kits.       18
Channel Strut - Conduit Straps.       204         Channel Strut Accessories.       203         Channel Strut Galvanized Square Washer.       205         Channel Strut Plastic End Caps.       206         Channel Strut Spring Nuts.       204         Chinnel Strut Spring Nuts.       204         Chinnel Strut Spring Nuts.       204         Chinney Flue Air Terminal Mounts.       52         Chinney Flue Bases.       57         Chip Brushes.       281         Chuck Keys.       279         Circuit Breakers.       208         Clamps.       281         Class I Conductors.       44         Class I Conductors.       45         Class II Conductors.       45         Click-On Coax Cable Clamps.       24         Click-On Hardware Kit for Three Stack.       24         Climbing Safety Helmet.       255         Coax Bundle Support - 8 Run       18         Coax Support Kits.       18 </td
Channel Strut - Conduit Straps.       204         Channel Strut Accessories.       203         Channel Strut Galvanized Square Washer.       205         Channel Strut Plastic End Caps.       206         Channel Strut Spring Nuts.       204         Chinnel Strut Spring Nuts.       204         Chinnel Strut Spring Nuts.       204         Chinney Flue Air Terminal Mounts.       52         Chinney Flue Bases.       57         Chip Brushes.       281         Chuck Keys.       279         Circuit Breakers.       281         Clamps.       281         Clamps.       281         Clamps.       281         Class I Conductors.       281         Class I Conductors.       44         Class I Conductors.       44         Class I Conductors.       45         Click-On Coax Cable Clamps.       24         Click-On Coax Cable Clamps.       24         Click-On Coax Cable Clamps.       24         Click-On Hardware Kit for Three Stack.       24         Climbing Safety Helmet.       255         Coax Bundle Support - 8 Run.       19         Coax Support Kits.       18         Coax Support T-Bundle - 12 Run.
Channel Strut - Conduit Straps.       204         Channel Strut Accessories.       203         Channel Strut Galvanized Square Washer.       205         Channel Strut Plastic End Caps.       204         Channel Strut Saddle Nuts.       204         Channel Strut Spring Nuts.       204         Chinney Flue Air Terminal Mounts.       52         Chinney Flue Bases.       57         Chip Brushes.       281         Chuck Keys.       279         Circuit Breakers.       208         Clamps.       281         Class I Conductors.       44         Class I Conductors.       44         Class II Conductors.       45         Class II Conductors.       45         Class II Conductors.       45         Class II Conductors.       18         Coax Support Kits.       18
Channel Strut - Conduit Straps.       204         Channel Strut Accessories.       203         Channel Strut Balvait Plastic End Caps.       205         Channel Strut Plastic End Caps.       204         Channel Strut Saddle Nuts.       204         Channel Strut Saddle Nuts.       204         Channel Strut Spring Nuts.       204         Chimney Flue Air Terminal Mounts.       52         Chimey Flue Bases.       57         Chip Brushes.       281         Chuck Keys.       279         Circuit Breakers.       208         Clamps - 1/2" Rod.       71         Clamps - Concealed Base.       71         Class I Conductors - Tinned.       45         Class I Conductors - Tinned.       45         Class II Conductors - Tinned.       45         Class U Conductors - Tinned.       45         Class U Conductors - Tinned.       45         Click-On Hardware Kit for
Channel Strut - Conduit Straps.       204         Channel Strut Accessories.       203         Channel Strut Galvanized Square Washer.       205         Channel Strut Plastic End Caps.       204         Channel Strut Saddle Nuts.       204         Channel Strut Spring Nuts.       204         Channel Strut Spring Nuts.       204         Chimney Flue Air Terminal Mounts.       52         Chimpey Flue Bases.       57         Chip Brushes.       281         Chaups.       208         Clamps.       281         Class I Conductors.       44         Class I Conductors.       44         Class II Conductors.       45         Class II Conductors.       45         Class II Conductors.       24         Click-On Coax Cable Clamps.       24         Click-On Hardware Kit for Three Stack.       24         Click-On Hardware Kit for Three Stack.       24         Clasx Support T-Bundle - 12 Run.       18         Coax Supp
Channel Strut - Conduit Straps.       204         Channel Strut Accessories.       203         Channel Strut Galvanized Square Washer.       205         Channel Strut Plastic End Caps.       204         Channel Strut Plastic End Caps.       205         Channel Strut Spring Nuts.       204         Channel Strut Spring Nuts.       204         Chinney Flue Air Terminal Mounts.       52         Chimey Flue Bases.       57         Chip Brushes.       281         Chuck Keys.       279         Circuit Breakers.       208         Clamps.       281         Clamps.       281         Clamps.       279         Circuit Breakers.       208         Clamps.       281         Clamps.       281         Clamps.       204         Class I Conductors.       44         Class I Conductors.       45         Class II Conductors.       45         Class II Conductors.       45         Class II Conductors.       24         Click-On Coax Cable Clamps       24         Click-On Hardware Kit for Three Stack.       24         Click-On Hardware Kit for Three Stack.       24         Coax S
Channel Strut - Conduit Straps.       204         Channel Strut Accessories.       203         Channel Strut Galvanized Square Washer.       205         Channel Strut Plastic End Caps.       204         Channel Strut Spring Nuts.       204         Chinnel Strut Spring Nuts.       204         Chinney Flue Air Terminal Mounts.       52         Chinney Flue Bases.       57         Chip Brushes.       281         Chuck Keys.       279         Circuit Breakers.       208         Clamps.       281         Clamps.       206         Class I Conductors.       44         Class I Conductors.       45         Class II Conductors.       45         Clack-On Coax Cable Clamps       24         Click-On Hardware Kit for Three Stack.       24         Climbing Safety Helmet.       255         Coax Support Kit
Channel Strut - Conduit Straps.       204         Channel Strut Accessories.       203         Channel Strut Galvanized Square Washer.       205         Channel Strut Plastic End Caps.       206         Channel Strut Spring Nuts.       204         Chinnel Strut Spring Nuts.       204         Chinnel Strut Spring Nuts.       204         Chinney Flue Air Terminal Mounts.       52         Chinney Flue Bases.       57         Chip Brushes.       281         Chuck Keys.       279         Circuit Breakers.       208         Clamps.       281         Clamps.       281         Clamps.       281         Clamps.       281         Class I Conductors.       281         Class I Conductors.       44         Class I Conductors.       44         Class I Conductors.       45         Class II Conductors.       45         Class II Conductors.       45         Class II Conductors.       19         Coax Support Kits.       18         Coax Support FBundle - 12 Run.       18         Coax Support FBundle - 12 Run.       18         Coax Support FBundle - 12 Run.       18 <td< td=""></td<>
Channel Strut - Conduit Straps.       204         Channel Strut Accessories.       203         Channel Strut Galvanized Square Washer.       205         Channel Strut Plastic End Caps.       204         Channel Strut Spring Nuts.       204         Chinnel Strut Spring Nuts.       204         Chinney Flue Air Terminal Mounts.       52         Chinney Flue Bases.       57         Chip Brushes.       281         Chuck Keys.       279         Circuit Breakers.       208         Clamps.       281         Clamps.       206         Class I Conductors.       44         Class I Conductors.       45         Class II Conductors.       45         Clack-On Coax Cable Clamps       24         Click-On Hardware Kit for Three Stack.       24         Climbing Safety Helmet.       255         Coax Support Kit

P: 800.950.7960 | sales@allGfab.com



Conductor Supports - Adhesive Stand-Offs......78 Conduit Cover.....197 Cone/Dome Mount Base.....61 Connector - Bolt Thru with Extension......69 Connector - Crimps - Standard to Seconda......72 Connectors - Bimetal Parallel.....71 Connectors - Crimp Bimetal Tee.....72 Connectors - Crimp Parallel......72 Connectors - Crimp Sill Cock Bonding......73 Connectors - Crimp Tee.....71 Connectors - Cross-Run......68 Connectors - Flat Metal......70 Connectors - Heavy Duty Tee.....69 Connectors - One Bolt Parallel with Coun......67 Connectors - Parallel......67 Connectors - Parallel - Without Hardware......67 Connectors - Parallel Secondary Clamp......71 Connectors - Secondary......70 Connectors - Secondary Lugs.....69 Cooling Aids..... Crimp Adhesive Mount Bases.....62 Crimp Ridge Mount Bases......62 Cross Arm Straps......256 Crossover Plates & Kits.....17 <u>C-Taps - Crimpit - #12 Solid thru 4/0 St</u>......137 C-Taps - Hytap #8 sol - 500 kcmil......137 

#### D

I		
	Degreasers/Carburetor Cleaners	237
	Depression Mold	.152
	Diesel Motor Products	239
	Digital Mulimeter	244
	Disconnect & Fuse - NEMA Fused	.207
	Disconnect Hub - Weatherproof	.208
	Discontinued Tool Carriers & Accessories	243
	Disposable Gloves *TEMPORARILY UNAVAILAB.	.259
	Distribution Block - Three Pole	.210
	Double Antenna Mount Pipe Kit	17
	Drills & Kits	
	Drop Pipe Assembly	8
	Drywall.	.227
	Dual Antenna Mount	7
	Dual Side/Top Mount Bases	55
	Dust Masks & Respirators *TEMPORARILY UN	.256

Ear Plugs.         256           Ear Plugs.         256           Economy.         80           EMT Conduit.         199           EMT Conduit.         200           EMT Conduit Couplings.         200	E	
Ear Plugs         256           Economy         80           EMT Conduit         199           EMT Conduit - Elbows         200	Ear Plugs	
EMT Conduit		
EMT Conduit - Elbows	Economy	80
	EMT Conduit	199
EMT Conduit Couplings	EMT Conduit - Elbows	200
	EMT Conduit Couplings	200

EMT Conduit Couplings - Concrete Tight	200
Entry Boots & Accessories - 4" Cable	23
Entry Ports with 4" Openings	24
Equipment Panel/Dedicated Circuit Surge	82
Equipment Platforms with Jack-Up Legs	206
Equipment Platforms with Jack-Up Legs	206
Equipment Rack - 2 Pole	
Equipment Rack - 2 Pole (8 Run)	31
Equipment Rack - Bolt On	32
Equipment Racks - 3 Pole	32
Exothermic Adapter Sleeves	183
Exothermic Ceramic Fiber Rebar Packing	184
Exothermic Copper Wrap Sleeves	184
Exothermic Flint Gun	183
Exothermic Handles & Handle Accessories	181
Exothermic Lugs	141
Exothermic Mold Cleaning Brushes	183
Exothermic Mold Sealer	184
Exothermic Single Shot Kits-GR	180
Exothermic Single Shot Kits-GT	180
Exothermic Single Shot Kits-NX	181
Exothermic Slag Removal Spade	
Exothermic Tinned Copper Sleeves for Spe	184
Exothermic Welding Disks	182
Extended Side Mount Bases	
Extension Cords & Accessories	291
Extension/Swivel Adapter Kits	54
Eye Bolts	233
Eye Bolts	233
Eye Nuts	232
Eye Nuts	232

#### F

Fall Protection Harnesses	257
Female Extended Point Mount Bases	
Fence Ground Clamps	142
Fiber Hanging Grommets	
Fiberglass Enclosures	
Finials - Flat Sided Solid Dectorative	85
Finials - Round Solid Decorative	85
Finials - Rounded Hollow Decorative	
Fire Extinguishers & Accessories	257
First Aid Kits	257
Fish Tape	
Flagging Tape	
Flags - Marking	245
Flags - Marking	
Flaring Tool	282
Flashlights	283
Flexible, Steel Conduit	
Floats & Trowels	289
Flush Mount Air Terminals	51
Foot Guards/Shoe Covers	
Funnels	
Fuse Packs	237

#### G

Galvanized	224
Galvanized Angle	
Galvanized Chains	222
Galvanized Mount Pipe Kit for 2122S Seri	15
Galvanized Mount Pipe Kit for 2123LD-12	15
Galvanized Mount Pipe Kit for 2123LD-12H	16
Galvanized Pipe/Antenna Mounting Pipe	15
Galvanized Pipe/Antenna Mounting Pipe	14
Galvanized Steel Post Cap	41
Gas Pipe Ground Clamps	143
Gas/Diesel Cans	283
Gasket Maker	237
Gate Grounding Assembly Kit	186
Gate Grounding Assembly Kit with Compres	186
Gate Grounding Jumper for Exothermic Wel	186
Generators	269
Glass Globes	83
Glove Accessories	
Gloves - Cotton	258
Gloves - Cowhide	258
Gloves - Cut Resistant	258
Gloves - Firm Grip	
Gloves - Latex	259

#### GPS Antenna Mounts......13 GPS Mount.....14 Grating Fastener......41 Grip Strut......27 Ground Bar - 1/2" x 4" 3/4" thru 1" Univ......105 Ground Bar - 1/4" x 1" One Row of Lug Ho......94 Ground Bar - 1/4" x 2"; Accepts 3/4" - .....95 Ground Bar - 1/4" x 6" with 1-3/4" Lug H......103 Ground Bar - 3/8" x 4" Universal Pattern......104 Ground Bar Covers - Plexiglass......92 Ground Bar Mounting Brackets: Double Hol......118 Ground Bar Mounting Brackets: Single Hol......117 Ground Bar Mounting Brackets: Universal......117 Ground Bar Stand-off Kits......116 Ground Bars - 12" Long......111 Ground Bars - 24" Long.....111 Ground Bars - 1/2" x 6" 3/4" 1" & 1-3/4"......105 Ground Bars - 1/2" x 6" 3/4" thru 1" Uni......105 Ground Bars - 1/4" x 2" Copper Mount Ho......97 Ground Bars - 1/4" x 2" One Row of Lug H......97 Ground Bars - 1/4" x 3" Copper......98 Ground Bars - 1/4" x 4" One Row of Lug h.....102 Ground Bars - 1/4" x 4" x 10".....102 Ground Bars - 1/4" x 4" X 18"......110 Ground Bars - 1/4" x 6" Universal Patter......104 Ground Bars - FAA - 1/4" x 4" x 12" Copp......90 Ground Bars - FAA - 1/4" x 4" x 6" Coppe 89 Ground Bars - FAA - 1/4" x 6" x 12" Copp 91 Ground Bars - FAA - 1/4" x 6" x 8" Coppe......90 Ground Bars - FAA - 3/8" x 6" x 12" Copp......91 Ground Bars - Theft Resistant 1/4" x 4" ......113 Ground Bars -Theft Resistant 1/4" x 4" w.....114 Ground Bars-1/4" x 2" with 11/16" Dia Po......106 Ground Kits for Coax.....22 Ground Plates - Flush Floor.....152 Ground Plates with Exothermic Connection......155 Ground Plates with Exothermic Connection......154 Ground Plates with Heavy Duty Bronze Con......153 Ground Plates with Serrated Edges......155 Ground Plates with Standard Bronze Conne......153 Ground Plates without Connectors......154 Ground Receptacle Studs......152 Ground Receptacles - Exothermic......152 Ground Receptacles with Clamp......151 Ground Receptacles without Clamp......151 Ground Rod Clamps - Standard Duty......151 Ground Rod Clamps - Superior Multi-Purpo......151 Ground Rod Clamps - U-Bolt......149 Ground Rod Clamps - U-Bolt Flat Back......150 Ground Rod Clamps - U-Bolt Parallel......149

P: 800.950.7960 | sales@allGfab.com

Ground Rod Couplers	148
Ground Rod Drive Studs	
Ground Rod Driving Sleeve	
Ground Rods - Copper Clad Sectional	146
Ground Rods - Copper Clad Standard	
Ground Rods - Galvanized Steel Standard	
Ground Rods - Solid Copper	
Ground Rods - Stainless Steel Sectional	
Ground Rods - Stainless Steel Standard	
Ground Rods - Stainless Steel Threaded	
Ground Stabilizer Fabric	
Ground Terminal Strip.	
Grounding Jumper - Flexible	
Grounding Mats	
Grounding Mats - Special Application	
Grounding Straps - Flexible	185
Gutter - NEMA 3R	
Guy Wire Ground Clamps - Parallel	
Guy Wire Ground Clamps - Tinned Bronze	
Guy Wire Ground Clamps - Tinned Bronze T	
Guy Wire Ground Clamps - Timed Biolize T	
aug wire around oramps - 0-Doit Farallei	

#### Η

Hammer Drills	
Hammers & Mallets	
Hand Cable Cutters	
Hand Ground Rod Drivers	
Hand Held Saws	
Hand Tool Kits	
Hard Hat - Brow Pads	
Hard Hat - Chin Straps	
Hard Hat - Doo Rags	
Hard Hat - Head Lamps	
Hard Hat - Neck Shields	
Hard Hat - Pencil Clips	
Hard Hat - Pullover Liners	
Hard Hat - Sweat Bands	
Hard Hat - Winter Liners	
Hard Hats	
Hardware Kits	232
Heat Shrink Tubing Rolls & Sticks	215
Heavy Duty Cable Dollys	290
Heavy Duty One Bolt	80
Heavy Duty Two Bolt	80
Hex Key Sets	279
HMWPE Insulated Bare - 1/0 through 750 M.	135
Hoist Grip for Coax	22
Hole Saws	
Hooks & Brackets	
Horizontal Angle Rail Antenna Mount Brac	17
Horizontal Pipe Bases	59
Horizontal Pipe Point Mount Bases	63
Hose Clamps - Stainless Steel	41
H-Taps	138

Ice Bridge Cantilever Supports	
Ice Bridge Cantilever Supports for 12" G	28
Ice Bridge Covers	27
Ice Bridge Splice Kits	28
Ice Bridge Splice Plate Kits	28
Ice Bridges - Equipment Rack	
Ice Bridges - Four Pole	
Ice Canopies	
Ice Shields	
Ice Shields for Dish Antennas	
Ice Shields for Radio Equipment	
Impalement Protection	
Impalement Protection	
Inner Duct	
Insulators - Halo Stand-off	
Insulators - Poly Thermoset	
<u></u>	

J	
Jacks	238
J-Bolts.	218
Jumper/Booster Cables	238
Junction Boxes - NEMA 3R	202
Junction Boxes - NEMA 3R PVC	203

IX	
Knee Pads	
Knives	284
1	
L	
L Brackets	118
Ladders	269
Lag Bots	218
Levels	
Lifelines	
Lightning Masts	
Liquid Tight, Metallic, Flexible Conduit	
Loadcenter - 120/240V Main Lug	207
Lock Boxes	202
Lock Ease	
Loops - 1/4" Holes	
Loops - Conductor Nail	
Loops - Copper 3/4" OD	
Loops - Heavy Duty Conductor Nail	79
Loops - Heavy Duty Large	
Loops - Heavy Duty with 1/4" Holes	
Loops - Rubber Insulated	
Loops - Secondary Conductor	
Loops - Superior Conductor	
Lubricants - NO-OX-ID A SPECIAL	
Lubricants - Wire Pulling	
Lug Spacers	129
Lugs - Copper Single Hole Solderless	140
Lugs - Copper Two Hole Grounding	141
Lugs - Crimp Secondary Bonding	73
Lugs - Heavy Duty Mechanical Bonding wit	
Lugs - Mechanical Bonding	140
Lugs - Secondary Mechanical Bonding	140

#### Μ

Masonry Air Terminal/Base Assembly	50
Mast Support Clamps	
Meter Can - Overhead Ringless	
Meter Center Accessories.	209
Meter Center Hub	208
Meter Centers	209
Microwave Antenna Sway Bar Kit	8
Monopole Chain Mount Assembly	10
Monopole Platform - 8', 10', & 12'	9
Monopole Saddle Bracket - 3G Assembly	
Monopole Saddle Bracket - Universal	11
Monopole Straight Arm Mount	10
Monopole T-Arm Antenna Mount	10
Mortar Hoes	
Motor Fuel & Oil	239
Mounting Cable Ties - Nylon	214
Mounting Tape	
Mule Tape	
Multi-Port Connector - Insulated	
	-

Nails.	
Nut Drivers	
Nuts - Hex	221
Nuts - Stainless Steel Jam	
Nuts - Toggle Wing	221
Nylon	225

#### 0

One Hole Long Barrel Compression	121
One Hole Long Barrel Compression with In	122
One Hole Standard Barrel Compression wit	120
Ornamental Support Rings	84
Ornamental Vanes	84
OSHA Construction Safety Manuals	263

Р	
Paint - Marking	
Paint - Marking	
Paint - Pens	246
Paint - Spray	247
Paint - Striping	247
Paint Supplies	248

Pallet Jacks & Dollies	248
Parallel Standing Seam Mount Bases	
Parapet Cap Prep Plate	
Pedestal Ground Clamps - Cast Heavy Duty	
Pedestal Ground Clamps - Clip Connector	
Pedestal Ground Clamps - Economy	
Pedestal Ground Clamps - Heavy Duty Conn	
Pedestal Ground Clamps - Square Pedestal	
Pedestal Ground Clamps - Square Pedestal	
Pedestal Ground Clamps - Square Pedestal	
Pedestal Ground Clamps - Square Pedestal	
Pedestal Ground Clamps - Standard Connec	
Pedestal Ground Clamps - Two Clip Connec	161
Pipe Clamp Kit	
Pipe Clamp Kit - Heavy Duty	
Pipe Clamps - Brass Heavy Duty	
Pliers	
Plug Strips - Outlet Surge Protectors.	83
Post Clamps	136
Power Inverters & Kits	
Power Saws	
Power Steering Fluid	
Power Tool Accessories	
Pressure Washer & Accessories	
Propane Burners	
Propane Torches & Heaters	
PVC 45 Degree Elbow with Plain End	
PVC 90 Degree Elbow with Plain End	
PVC Cement & Cleaner	
PVC Conduit	
PVC Conduit Body	
PVC Couplings	
PVC Cutters	
PVC End Caps	
PVC Female Adapters	
PVC Male Adapters	
PVC Reducer Coupling	

### R

Rain Gear	263
Rain Gear	
Ratchet Cable Cutters	
Rebar Bonding Ground Assembly	149
Rebar Bonding Ground Assembly	149
Reciprocating Saw Blades	
Reducer Plates & Kits	
Remote Radiohead Mounts & Pedestals	
Residential Main Electrical Service Surg	
RFI Shielding Copper	
Rigid Metal - Weather Heads	
Rigid Metal Conduit - Plastic Bushings	
Rigid Metal Grounding Insulated Bushings.	
Rigid Metal Lock Rings	
Roof Flashing	
Roof Sled - Single Pole Non-Penetrating	
Roof Sled Antenna Mount Assembly	
Rope Clips	
Rope Clips	
Ropes	
Round Member Adaptors	
Rubber Mat	

### S

Safety Chain Air Terminals	51
Safety Glasses	
Safety Tips	
Safety Tips	222
Safety Vests	
Scotchkote	216
Screwdrivers	287
SDS Plus Masonry Drill Bits	275
Sealants - DuraLink	
Sealants - Fire Barrier	249
Sealants - Leak Seal.	250
Sealants - Lubricant	250
Sealants - M1 Structural	250
Sealants - Miscellaneous	251
Sealants - Rubber Roofs	251
Sealants -Concrete	249
Seam Roof Clamps	

**Description Index** 



## **Description Index**

Secondary Bonding Conductors - Solid	44
Secondary Bonding Conductors - Stranded	44
Sector Frame - Knock Down Universal	
Sector Frame - Universal	6
Security Boxes	119
Security Camera Air Terminals	51
Shackles	
Shackles	
Shovels	
Side Mount Bases	
Signal Reference Grids	
Silver & Deming Drill Bits	275
Sleepers - Roof Top Coax Support	20
Snap Clips	86
Snap-In Hangers - Stackable	21
Snips	287
Socket Wrenches	288
Soft Seat Belts	264
Solid Bare - Soft Drawn Copper	131
Solid Tinned - Soft Drawn Copper	
Splice Kits	37
Splicer - Hex Standard Straight	68
Splices - Tinned Copper Long Barrel Comp	
Split Bolt Connectors	
Spring Air Terminal Adapter	
Squares	288
Stainless Steel	
Stainless Steel A-Point Hex	226
Stainless Steel A-Point Phillips Flathea	227
Stainless Steel A-Point Phillips Pan	227
Stainless Steel Self-Drilling Hex	
Stainless Steel Self-Tapping Hex	226
Stainless Steel Self-Tapping Hex with Se	
Standing Seam Mount Bases	
Standoff Assemblies - 1 Sway Bar	7
Standoff Assemblies - 2 Sway Bars	7
Standoff Frame	
Staple & Nail Guns	
Static Discharge Plate	
Static Discharge Reels	
Stranded Bare - Soft Drawn Copper	
Stranded Tinned - Soft Drawn Copper	131
Strap - Ground	75
Strap - Heavy Duty Pipe	
Straps - Secondary Bonding	
Stretch Wrap	251
Studs - Stainless	
Swivel Air Terminal Adapter for 5/8" Bri	
Swivel Air Terminal Adapters - Female	54
Swivel Air Terminal Adapters - Male	55

#### Т

<u>Tags</u>	215
Tail Lamp Light Bulb	239
Tape - Butyl	213
Tape - Electrical	211
Tape - Fish Tape	212
Tape - Pipe Wrap	213
Tape - Safety	265
Tape - Safety	265
Tape - Splicing	213
Tape Measures	288
Tap-Paste	252
Taps - Bottoming	277
Taps - Combination	
Taps - Gun	
Taps - Hand Plug	
Taps - Pulley	
Taps - Wrenches	279
Tar & Accessories	
Tar & Grease Remover	240
Telco & Lock Box Accessories	
Telco Box Backboards	201
Telco Boxes	
Terminal Lugs - 1-Wire	208
Terminal Lugs - 2-Wire	
Test Wells - Cast Iron Lid	
Test Wells - Concrete Test Well Extensio	
Test Wells - Corrugated Economy with Cas	
Test Wells - Corrugated Economy with Gal	
Test Wells - Galvanized Steel Lid	

Test Wells - Heavy Duty	
Test Wells - Heavy Duty High Traffic Are	
Test Wells - High Traffic Area	189
Test Wells - Light Duty	188
Test Wells - Rectangular Concrete	192
Test Wells - Rectangular Structural Plas	
Testing Equipment - Continuity Testers	192
Testing Equipment - Ground Resistance Te	
THHN/THWN-2 Insulated Bare - #12 through	
THHN/THWN-2 Insulated Bare - 1/0 through	134
THHN/THWN-2 Insulated Bare with Colored	135
Thimbles	232
Thimbles	
Thread Files	
Three Level Copper Arrestor Trapeze	106
Thru Roof Assembly with Vertical Connect	65
Thru Roof Assembly-Masonry Top Deck Moun	65
Thru Roof Assembly-Thru the Deck Mounts	64
Thru Roof Connector - Vertical	66
Thru Roof Point Bases with Horizontal Co	65
Thru Roof Point Bases with Vertical Conn	65
Thru Roof Protectors	66
Thru Roof Ridge Mount	66
Thru Wall Assembly	64
THW Insulated Bare with Colored Tracer	
THW Insulated Tinned Copper - #6 through	133
Tie Wire	252
Tie-Downs	
Tie-Offs	
Tire Spray	
Tool Carriers & Accessories	
Top Mount Bases	
Totes	
Tow Straps	
Tower Air Terminals	
Trapeze Kit - Angle Bracket/All Thread	
Trapeze Kit - Easy Access	
Trapeze Kit - Vertical	
Trapeze Kit - Z Bracket	
Trauma Relief Strap	266
Triangles, Cones, & Fencing	266
Turnbuckles	
Turnbuckles	
Twine - Waxed	
Twirl (Cone) Nuts.	
Two Hole Long Barrel Compression	
Two Hole Long Barrel Compression with In	126
Two Hole Long Barrel Slotted Compression	127
Two Hole Standard Barrel	122
Two Hole Standard Barrel Compression wit	123
Two Pole Ice Bridge with Angle Bracket T	
Two Pole Ice Bridge with Easy Access Tra	
Two Pole Ice Bridge with Vertical Trapez	
Two Pole Ice Bridge with Z Bracket	26

### U

U. Osmanatar Disa	100
U Connector Dies.	
U-Bolt Ground Clamps - Twin Connectors	
U-Bolt Ground Clamps for 1/2" through 1	156
U-Bolt Ground Clamps with Heavy Duty Con	158
U-Bolt Ground Clamps with One Connector	157
U-Bolt Ground Clamps with Secondary Conn	159
U-Bolt Grounds Clamp for Fence Post	160
U-Bolt Grounds Clamp with Insulator	160
U-Bolts - Galvanized	220
U-Bolts - Square	221
U-Bolts - Stainless Steel	
Universal	81
Universal Pipe Rail Mount Bases	60
Universal Ridge Mount Bases	56
Utility Carts	
Utility Carts	
Utility Probes	
<u> </u>	
V	
Vehicle Grounding	153

Vehicle Grounding	153
Velcro	253
Vertical Mount Bases	58
Vertical Round Base - Aluminum	61
Vertical Round Base - Bronze & Tinned	61

W	
Wall Mount - Corner Bracket	13
Wall Mount - Heavy Duty	13
Wall Mount - Standard & Light Duty	12
Washers - Fender	
Washers - Flat	227
Washers - Lead	229
Washers - Lock	228
Washers - Specialty Sealing	228
Washers - Stainless Steel Belleville	229
Washers - Stainless Steel Dragon Tooth	229
Washers - Stainless Steel Fender Angled	229
Washers - Star Lockwasher with External	228
Washers- Square	229
Wasp & Hornet Spray	
Water Pipe Ground Clamps	143
Water Tank Mount	13
Waveguide Bracket - Band Mount for Tank	19
Waveguide Hanger Clamp for Round Braces	19
Waveguide Ladder Clamp for Mounting to R	21
Waveguide Ladder Support Clamp	
Waveguide Ladders - Welded	21
Weatherproof Kit	212
Weatherproof Kit	
Weatherproofing Coax Tape	213
Weathervanes	84
Wheel Cleaner	240
Windshield Cleaner	240
Wire - Guy	
Wire Dispensers	
Wire Markers	
Work Platforms	
Wrenches	290
X	
XHHW Insulated Bare - #6 through #2	133
XHHW Insulated Bare - 1/0 through 750 MC	
A new modulou buro ne mough 700 mo	

P:800.950.7960 | sales@allGfab.com

N

Υ	
Yellow Zinc	
Z	
Z-Brackets	21



## For updated information, visit allGfab.com

P: 800.950.7960 | sales@allGfab.com

## **Part Index**

Part Index	<u>1231-1H38-6</u>		<u>1380-114-2</u>		<u>1425-12</u>		1575-2HLBIW-1458	
Part Index	<u>1231-20T-38</u>		<u>1380-212-334</u>		1425-38		1575-2HLBIW-381	
	<u>1231-2H12-20T</u> <u>1231-2H12-25T</u>		<u>1380-2-212</u> <u>1380-312-434</u>		<u>1425-58</u> 1455-12		<u>1575-2HSBIW-1458</u> 1575F-2HLBIW-1458-BUR	
1	1231-2012-201		<u>1380-34-114</u>		1455-38		1575F-2HLBIW-381-BUR	
10	1232		1380-412-634				1575F-2HSBIW-381-BUR	
	<u>1232T</u>		<u>1380SS-114-2</u>		15		<u>1576-1HLB-12</u>	
<u>1003</u>			<u>1380SS-212-334</u>		<u>1505</u>		<u>1576-1HLB-38</u>	
<u>1003-316</u> 73 1003T73	<u></u>		<u>1380SS-2-212</u>		<u>1505T</u>		<u>1576-1HLBIW-12</u>	
<u>10051</u>	<u>1234</u> 1234-1		<u>1380SS-312-434</u> 1380SS-34-114		<u>150PLUSF20</u> 1510		<u>1576-1HLBIW-38</u> 1576-2HLB-12134	
<u>1005-316</u> 74			1380SS-412-634		<u>1510</u>		1576-2HLB-1434	
<u>1005BM</u> 74	1235-1		1390-1034-1234		<u>1515</u>		1576-2HLB-381	.124
<u>1005BM-316</u> 74	<u>1200 2 000</u>		<u>1390-1034-1234-316</u>		<u>1515T</u>		1576-2HLB-3834	
<u>1008</u> 74 1008-31674	<u>1200 270 270 00</u>		<u>1390-114-2</u>		<u>1520</u>		<u>1576-2HLBIW-12134</u>	
<u>1008-318</u>			<u>1390-114-2-316</u> 1390-212-334		<u>1525</u> 1535		<u>1576-2HLBIW-1434</u> 1576-2HLBIW-381	
1010			<u>1390-212-334</u> 1390-212-334-316		<u>1535</u> 1535T		1576-2HLBIW-3834	
<u>1010T</u> 74	1236-12-381		1390-2-212		<u>1545</u>		1576F-1HSBIW-38-BUR	
<u>1020</u> 74			<u>1390-2-212-316</u>	158	<u>1547</u>	73	1576F-2HLBIW-12134-BUR	
<u>1020-316</u>			<u>1390-312-434</u>		<u>1550</u>		<u>1577-1HLB-12</u>	
<u>1020T</u> 74 102175	1200 00 1404		<u>1390-312-434-316</u>		<u>1560</u>		<u>1577-1HLB-38</u>	
<u>1021</u>			<u>1390-34-114</u> 1390-34-114-316		<u>1565-YGL29C29</u> <u>1565-YGLR29C34</u>		<u>1577-1HLB-38-90</u> 1577-1HLBIW-12	
	1238		1390-412-634		1570-1/0		1577-1HLBIW-38	
11	1239		1390-412-634-316		<u>1570-2</u>		1577-2HLB-12134	
<u>1110</u> 140	<u>1240</u>		<u>1390-712-834</u>	158	<u>1570-2/0</u>	128	1577-2HLB-1434	.124
<u>1110-1</u> 140	<u></u>		<u>1390-712-834-316</u>		<u>1570-250</u>		<u>1577-2HLB-381</u>	
<u>1112</u> 141 114069	<u>1248</u>		<u>1390-834-1034</u>		<u>1570-3</u>		<u>1577-2HLBIW-12134</u>	
<u>1140</u>	<u>1250</u> 1260		<u>1390-834-1034-316</u> 1390BM-1034-1234		<u>1570-3/0</u> 1570-4		<u>1577-2HLBIW-1434</u> 1577-2HLBIW-381	
1140BM69	<u>1200</u>		1390BM-114-2		<u>1570-4</u> /0	-	1578-1HLB-12	
<u>1140BM-316</u> 69	<u>1270T</u>		1390BM-212-334		<u>1570-5</u>		<u>1578-1HLB-38</u>	
<u>1140T</u> 69			1390BM-2-212	158	<u>1570-6</u>	128	1578-1HLBIW-12	
<u>1150-1H-2-40</u>	<u></u>		<u>1390BM-312-434</u>		<u>1570-8</u>	-	<u>1578-1HLBIW-38</u>	
<u>1150-1H-40-500</u> 140 <u>1150-1H-6-10</u> 140	<u>1279</u> 1279T		<u>1390BM-34-114</u>		<u>1571</u>	-	<u>1578-1HSBIW-38</u>	
<u>1150-1H-8-2</u> 140			<u>1390BM-412-634</u> 1390BM-712-834		<u>1571-1</u> 1571-10	-	<u>1578-2HLB-12134</u> 1578-2HLB-1434	
115PLUSF20	<u></u>		1390BM-834-1034		<u>1571-11</u>	-	1578-2HLB-1458	
<u>1163</u> 141	129-500		1390T-1034-1234		1571-12		<u>1578-2HLB-381</u>	
<u>1164</u> 141	<u>129T</u>	-	<u>1390T-114-2</u>		<u>1571-13</u>	-	<u>1578-2HLB-3834</u>	
<u>1165</u>	<u>129T-500</u>	45	<u>1390T-212-334</u>		<u>1571-14</u>	-	<u>1578-2HLBIW-12134</u>	
<u>1170-2</u> 208 <u>1170-20</u>			<u>1390T-2-212</u> 1390T-312-434		<u>1571-15</u> 1571-16		<u>1578-2HLBIW-1434</u> <u>1578-2HLBIW-381</u>	
1170-500		143	<u>1390T-34-114</u>		<u>1571-16</u> 1571-17		1578-2HLBIW-3834	
<u>1170-6</u>	1305-2		1390T-412-634		1571-18	-	1578F-2HSBIW-381-BUR	
<u>1170-600</u> 208	<u>1305-4</u>	143	<u>1390T-712-834</u>	158	<u>1571-19</u>	137	<u>1579-1HLB-14</u>	
<u>1171-1/0</u> 209	<u>1306-1</u>		<u>1390T-834-1034</u>		<u>1571-2</u>		<u>1579-1HLB-38</u>	
<u>1171-250</u>	<u>1306-2</u>		<u>1391-114-2</u> 1391-212-334		<u>1571-20</u>		<u>1579-1HLB-516</u>	
	<u>1306-4</u> 1310		<u>1391-212-334</u> 1391-2-212		<u>1571-3</u> 1571-300-500		<u>1579-1HLBIW-14</u> 1579-1HLBIW-14-90	
12	1311		1391-312-434		<u>1571-4</u>		<u>1579-1HLBIW-38</u>	
<u>1200</u> 75	<u>132</u>		<u>1391-34-114</u>	159	<u>1571-42</u>		1579-1HLBIW-516	
<u>1200T</u> 75	<u></u>		<u>1391-412-634</u>		<u>1571-5</u>		<u>1579-1HSBIW-14</u>	
<u>1201</u>	<u>132T-500</u>		<u>1392-114-2</u>		<u>1571-6</u>		<u>1579-1HSBIW-38</u>	
<u>1201T</u> 75 120208-3			<u>1392-212-334</u> 1392-2-212		<u>1571-7</u>		<u>1579-1HSBIW-516</u> 1579-2HLB-12134	
120208-5	<u></u>		1392-312-434		<u>1571-8</u> <u>1571-9</u>		<u>1579-2HLB-12134</u>	
<u>120240-3D</u>			<u>1392-34-114</u>		<u>1571-CFDFR</u>		<u>1579-2HLB-1434</u>	
<u>1209</u> 75	<u>1332</u>	61	<u>1392-412-634</u>	160	1571-CFNFR	138	1579-2HLB-1458	
<u>1209T</u>			<u>1393-34-114</u>		1571-CFOFR		<u>1579-2HLB-1458-90</u>	
<u>1220</u> 185 1220T185	<u>1333</u>		<u>1397</u> 1397-1		<u>1572-1-350</u>		<u>1579-2HLB-381</u>	
<u>12201</u> 185			<u>1397-1</u> <u>1397-1-2</u>		<u>1572-1-4/0</u> 1572-2-1/0		<u>1579-2HLB-3834</u> 1579-2HLB-5161	
<u>1220T-1H14-6</u>			<u>1397-2</u>		<u>1572-2-30</u>		<u>1579-2HLB-51634</u>	
<u>1220T-1H14-8</u> 185	<u>1360-U</u>		<u>1397-3</u>		<u>1573-2</u>		1579-2HLB-51634-90	
<u>1224T-1212</u>	<u>1361</u>		<u>1397-3-3/0</u>		1573-CCFNFR		1579-2HLB-716SLOT	
<u>1224T-1412</u> 185	<u>1363</u>		<u>1397-4</u>		<u>1573-YH2929</u>		<u>1579-2HLBIW-12134</u>	
<u>1224T-1414</u> 185 1225185	<u>1363-U</u> <u>1364</u>		<u>1397-5</u>	100	<u>1573-YH292CWCC</u> <u>1573-YH3939</u>	138	<u>1579-2HLBIW-141</u> <u>1579-2HLBIW-141-90</u>	
<u>1225T</u>	<u>1364</u> -112		14		<u>1574-6</u>		<u>1579-2HLBIW-1434</u>	
<u>1230</u> 185	<u>1366</u>		<u>14-100</u>	44	<u>1575-1HLB-12</u>		<u>1579-2HLBIW-1458</u>	
<u>1230T</u> 185	<u>1367</u>	161	<u>1410-12</u>	62	1575-1HLB-38		1579-2HLBIW-1458-90	.128
<u>1231</u>	<u>1372</u>		<u>1410-38</u>			122	1579-2HLBIW-381	
<u>1231-18T</u> 185 <u>1231-18T-14</u> 185	<u>1372T</u>		<u>1410-58</u>			122	<u>1579-2HLBIW-381-90</u>	
1231-19T185	<u>1373</u> 1373T		<u>1415-12</u> 1415-38			124 124	<u>1579-2HLBIW-3834</u> 1579-2HLBIW-5161	
<u>1231-1H12-38</u>			<u>1415-58</u>		<u>1575-2HLB-1454</u>		<u>1579-2HLBIW-51634</u>	
<u>1231-1H12-6</u> 185	<u>1374T</u>		<u>1420-12</u>			124	1579-2HLBIW-716SLOT	.127
<u>1231-1H38-10</u>			<u>1420-38</u>		1575-2HLBIW-12134		<u>1579-2HSBIW-141</u>	
<u>1231-1H38-20</u> 185	<u>1376T</u>	156	<u>1420-58</u>	62	<u>1575-2HLBIW-1434</u>	126	<u>1579-2HSBIW-1412</u>	.123

Wireless Site Components | Lightning Protection | Grounding Materials | Electrical Components | Safety Equipment | Contractor Supplies | Tools | Hardware

1



## **Part Index**

P:800.950.7960 | sales@allGfab.com

<u>1579-2HSBIW-1434</u>	.123	1586-2HLBIW-381	126	<u>1702</u>	53
<u>1579-2HSBIW-1458</u>	.123	<u>1587-1HLB-38</u>	121	<u>1702T</u>	53
1579-2HSBIW-381	.123	1587-1HLBIW-38	122	<u>1704</u>	53
1580-1HLB-12	.121	1587-2HLB-381	124	1704T	53
1580-1HLB-14	.121	1587-2HLB-3834	124	<u>1705</u>	53
1580-1HLB-38		1587-2HLB-716SLOT		1705-1	
1580-1HLB-38-90		1587-2HLBIW-381		1705T	
1580-1HLB-516		1587-2HLBIW-3834		<u>1709</u>	
				<u>1709</u>	
<u>1580-1HLBIW-14</u>		1587-2HLBIW-716SLOT	12/		
<u>1580-1HLBIW-38</u>		1589-2HLB-12134		<u>1710</u>	
<u>1580-1HLBIW-38-90</u>		<u>1590-1HLB-14</u>		<u>1710-1</u>	
<u>1580-1HLBIW-516</u>		<u>1590-1HLBIW-14</u>		<u>1710T</u>	
<u>1580-1HSBIW-12</u>		<u>1590-1HLBIW-14-90</u>	128	<u>1715</u>	
<u>1580-1HSBIW-14</u>		1590-1HSBIW-14	120	<u>1715-1</u>	53
<u>1580-1HSBIW-38</u>	.120	1590-1HSBIW-14-BUR	120	1715T	53
1580-1HSBIW-516		1590-1HSBIW-38		1730	
1580-2HLB-12134		1590-2HLB-141		1750	
1580-2HLB-141		1590-2HLB-1434		1750-1	
1580-2HLB-1434		1590-2HLB-1458		1751	
<u>1580-2HLB-1458</u>		<u>1590-2HLBIW-141</u>		<u>1751</u> -1	
1580-2HLB-1458-90		<u>1590-2HLBIW-1434</u>		<u>1775</u>	
<u>1580-2HLB-381</u>		<u>1590-2HLBIW-1458</u>		<u>178963</u>	243
<u>1580-2HLB-3834</u>		<u>1590-2HSB-141</u>		18	
<u>1580-2HLB-5161</u>		<u>1590-2HSB-1458</u>			
<u>1580-2HLB-51634</u>	.124	<u>1590-2HSBIW-141</u>	123	<u>1805</u>	53
<u>1580-2HLB-716SLOT</u>	.127	1590-2HSBIW-1458		<u>1810-12</u>	
<u>1580-2HLBIW-12134</u>	.126	1590-2HSBIW-1458-90	128	<u>1810-38</u>	54
1580-2HLBIW-141	.126	<u>1591-1HLB-14</u>		1815	-
1580-2HLBIW-1434	.126	1591-1HLBIW-14		1820	
1580-2HLBIW-1458		<u>1591-1HSB-38</u>	121	1830	
1580-2HLBIW-1458-90		1591-2HLB-141		1840	
1580-2HLBIW-381		1591-2HLB-1434		1840BM	-
1580-2HLBIW-381-90		1591-2HLB-1458		<u>1850</u>	
	-			<u>1650</u>	
1580-2HLBIW-3834		<u>1591-2HLBIW-141</u>		19	
1580-2HLBIW-5161		1591-2HLBIW-1458			
<u>1580-2HLBIW-51634</u>		<u>1591-2HSB-1058</u>		<u>1920</u>	
1580-2HLBIW-716SLOT		<u>1591-2HSB-1458</u>		<u>1930-12-12</u>	54
<u>1580-2HSB-1458</u>		<u>1591-2HSBIW-1058</u>		<u>1930-12-38</u>	54
<u>1580-2HSBIW-1458</u>		<u>1591-2HSBIW-1458</u>	123	<u>1930-12-58</u>	54
<u>1581-2HLB-12134</u>	.124	1592-2HLB-381	124	1930-38-38	54
1581-2HLBIW-12134	.126	1592-2HLBIW-12134	126	1930-38-58	54
1581-2HLBIW-381	.126	<u>1598G-121</u>	129	1930-58-12	
1582-1HLB-38		1598-L-112		1930-58-58	
1582-1HLB-516		1598SS-7161		1950-12-12	
1582-1HLBIW-38		15PLUSF20		1950-12-38	
1582-1HLBIW-516			102	<u>1950-38-38</u>	
1582-2HLB-1434		16		<u>1950-38-38</u> 1950-58-58	
1582-2HLB-1458		1600-12	<u></u>		
				<u>1950T-12-12</u>	
<u>1582-2HLB-381</u>		<u>1600-38</u>		<u>1950T-38-38</u>	
1582-2HLB-3834		<u>1600-58</u>		<u>1950T-58-58</u>	55
<u>1582-2HLB-716SLOT</u>		<u>1620-12</u>		•	
<u>1582-2HLBIW-12134</u>		<u>1620-38</u>		2	
<u>1582-2HLBIW-1434</u>		<u>1625-12</u>			
<u>1582-2HLBIW-1458</u>		<u>1625-38</u>		20	
<u>1582-2HLBIW-381</u>		<u>1630-12</u>	63	2000-4SPRC	37
<u>1582-2HLBIW-3834</u>		<u>1630-38</u>	63	2000-4VASK	
<u>1582-2HLBIW-716SLOT</u>	.127	<u>1630-58</u>	63	2000-ARP-12	
1583-1HLB-12		1640-1034-1234		2000-ARP-6	
1583-1HLB-38		1640-114-2		2000-ARP-6	
1583-1HLBIW-12		1640-212-334		2000-RAMP-96	
1583-1HLBIW-38		1640-2-212			
1583-2HLB-12134		1640-312-434		2006AF-VI9024C	
1583-2HLB-381		<u>1640-34-114</u>		2006AF-VO9024C	
1583-2HLBIW-12134		<u>1640-34-114</u> 1640-412-634		2006ALD-4912	
1583-2HLBIW-381				2006ALD-4H9024	
		<u>1640-712-834</u>		2006ALD-4HT24	
<u>1584-2HLB-12134</u>		<u>1640-834-1034</u>		2006ALD-4VI9024	
<u>1584-2HLB-381</u>		<u>1640T-1034-1234</u>		2006ALD-4VO9024	
1585-1HSBIW-38		<u>1640T-114-2</u>		2006ALDC-12	
<u>1585-2HLB-12134</u>		<u>1640T-212-334</u>		2006ALDCL-12	
<u>1585-2HLB-381</u>		<u>1640T-2-212</u>		2006ALD-H9024C	
<u>1585-2HLBIW-12134</u>		<u>1640T-312-434</u>	60	2006ALD-HT24C	
<u>1585-2HSBIW-12134</u>	.123	<u>1640T-34-114</u>	60	2009ADPC-12	
<u>1585-2HSBIW-381</u>	.123	1640T-412-634	60	2009ALD-4912	
1586-1HLB-14		<u>1640T-712-834</u>		<u>2009ALD-4912</u> <u>2009ALDC-12</u>	
1586-1HLBIW-14		<u>1640T-834-1034</u>			
1586-1HLBIW-38		1670-12		2009ALDCL-12	
1586-2HLB-1434		<u>168-400</u>		200PLUSF20	
<u>1586-2HLB-1458</u>		<u>168</u> T		2012ADP-4H9024C	
<u>1586-2HLB-381</u>		<u>1681</u> 168T-400		2012ADPC-12	
1500-211LD-301	100	<u>1001-400</u>	40	2012ADPC-4	
1586-2HLBIW-1434	120	17		2012ADPC-6	
<u>1586-2HLBIW-1458</u>	.126	<u>M</u> '		2012ADPC-8	

2012ADPC-SP		<u>2101-12W</u>	
2012ADP-H4524C		<u>2101-15W</u>	
2012AF-VI9024C		<u>2101-4W</u>	
2012ALD-4912 2012ALD-4H4524		<u>2101-6W</u> 2101-9W	
2012ALD-4H4524		<u>2101-9W-3</u>	
2012ALD-4HT24		2101-RM-10	
2012ALD-4VI4524		<u>2101-RM-20</u>	
2012ALD-4VI9024	36	2102	
2012ALD-4VO9024	36	<u>2103-1-12B</u>	19
2012ALD-6912		<u>2103-1-6B</u>	
2012ALD-6VI9024		<u>2103-1-9B</u>	
2012ALD-6VO9024		<u>2104</u>	
2012ALDC-12		<u>2105-2</u>	-
2012ALDCL-12 2012ALD-H4524C		<u>2105-28</u> <u>2105-2-BULK</u>	
<u>2012ALD-H4524C</u>		2105-8	
2012ALD-HT24C		<u>2106-12</u>	
2012ALD-VI4524C	39	2106-3	
2012ANF-VI9024C		2106-6	
2012ANF-VO9024C	39	<u>2106-9</u>	
2018ADP-4H9024C		<u>2106-NH-16</u>	
2018ADPC-12		<u>2106-NH-18</u>	
<u>2018ADPC-4</u>		<u>2106-NH-20</u>	
2018ADPC-6		<u>2106-NH-22</u>	
2018ADPC-8 2018ADPC-SP		<u>2106-NH-24</u> 2106-NH-27	
2018ADP-HT24C		2106-NH-27	
2018ADP-VI9024C		2106-NH-36	
2018ALD-4912		2106-NH-96	
2018ALD-4H4524		<u>2107-114158-KIT</u>	
2018ALD-4H9024	36	2107-1278-KIT	
2018ALD-4HT24	36	<u>2107-15</u>	21
2018ALD-4VI9024		<u>2107-23</u>	
2018ALD-4VO9024		<u>2107-3G-114</u>	
2018ALD-6912		<u>2107-3G-12</u>	
2018ALDC-12		<u>2107-3G-158</u>	
2018ALDCL-12 2018ALD-H4524C		<u>2107-3G-78</u> 2107-7	
2018ALD-H9024C		<u>2108-10X18</u>	
2018ALD-HT24C		2108-12X12	
2018ANF-VI9024C		2108-12X30	
2018ANF-VO9024C	39	<u>2108-12X36</u>	
2024ADPC-12	38	<u>2108-12X48</u>	20
<u>2024ADPC-4</u>		<u>2108-18x36</u>	
<u>2024ADPC-6</u>		<u>2108-18X48</u>	
2024ADPC-8		<u>2108-18x72</u>	
2024ADPC-SP 2024ALD-4912		<u>2108-20X20</u> 2108-20X28	
2024ALD-4H4524		2108-24X24	
2024ALD-4H9024		<u>2108-24X48</u>	
2024ALD-4HT24		2108-24x72	
2024ALD-4HX24	36	2108-30x60	20
2024ALD-4VI9024	36	<u>2108-36X60</u>	
2024ALD-4VO9024		<u>2108-36X72</u>	
2024ALD-6912		<u>2108-48x120</u>	
2024ALD-6VI9024		<u>2108-48X48</u>	
2024ALD-6VO9024 2024ALDC-12		<u>2108-48x72</u>	
2024ALDC-12		<u>2108-48x96</u> <u>2108-4X120</u>	
2024ALD-H4524C		<u>2108-5X15</u>	
2024ALD-H9024C		2108-6x18	
2024ALD-HT24C		2108-6X22	
2024ANF-VI9024C	39	2108-6X24	
2024ANF-VO9024C		<u>2108-6x26</u>	20
2036ALD-4912		<u>2108-6X30</u>	
2036ALD-4VI9024		<u>2108-6x34</u>	
2036ALD-4VO9024		<u>2108-6x42</u>	
2036ALD-6912		<u>2108-6X48</u>	
2036ALD-6VI9024 2036ALD-6VO9024		<u>2109</u> <u>2109-1</u>	
208Y/120-3		<u>2109-1</u>	
		<u>2109-3</u>	
21		<u>2109-312-106F</u>	
<u>2100-12W</u>	21	<u>2109-3-U</u>	
<u>2100-12W-3</u>	21	<u>2109-4</u>	
<u>2100-15W</u>		<u>2109-6-106</u>	
<u>2100-4W</u>		<u>2109-6-712</u>	
<u>2100-6W</u>		<u>2109U-3060</u>	
<u>2100-9W</u> 2100-9W-3		<u>2110-44-3</u> 2110J-1010	
<u>~ + 00-0 ¥¥-0</u>	4 1	<u></u>	.200

P: 800.950.7960 | sales@allGfab.com

2110J-1012	206	2116R-10HD	c	2123LD-72-MTKIT	15	2132-GSC-120	40	2166-36F-D	
2110J-1015		2116R-12		<u>2123LD-72-WITKIT</u> 2123LD-8		2135-12-G		2166-36LT	
<u>2110J-2SK</u>		<u>2116R-12HD</u>		<u>2123LD-8-2447</u>		<u>2135-12-YZ</u>		<u>2166-448</u>	
<u>2110J-410</u>		2116R-14HD		2123LD-84-HRMTKIT		<u>2135-18-G</u>		<u>2167-1224</u>	
<u>2110J-414</u>		<u>2116R-7</u>		2123LD-84-MTKIT		<u>2135-24-G</u>		<u>2167-60120</u>	
<u>2110J-44</u> 2110J-48		<u>2116S-10</u> 2116S-10-4-96		2123LD-8HR 2123LD-8HR-1130-1296		<u>2135-6-G</u> 2135-EC	-	<u>2167-60120-LSK</u> 2167-6048	
<u>2110J-610</u>		2116S-12		2123LD-8HR-2447		2135-SPLICE		2167-6048-LSK	
2110J-68HD		2116S-12-4-96		2123LD-8HR-2447-1296		<u>2135-T-90</u>		2167-6072	
2110J-68HDEXT-2		<u>2116S-7</u>		2123LD-8HR-4460-1296		2136-12		2167-6072-LSK	30
2110J-68HDEXT-4		<u>2116S-7-4-96</u>		2123LD-8HRKIT		<u>2136-58</u>		<u>2167-6096</u>	
2110J-68HD-HRKIT		<u>2117</u> 2117-1		2123LD-8HRKIT-2447		2136-ANGLE-1524		2167-6096-LSK	
<u>2110J-810</u> 2110J-814		2117-1 2117-CNR		2123LD-96-HRMTKIT 2123LD-96-MTKIT		2136-ANGLE-612 2136-CH-12		<u>2167-IS-33</u> <u>2170</u>	
2110J-88		2117LD.	-	2124-1422		2136-CH-38.		2170-EC.	
2110J-88EXT-2		<u>2118</u>		<u>2124-1422-10</u>	.41	2136-CH-38-15	35	2171	203
2110J-88EXT-2HRKIT		2118BMFT-7		<u>2124-14312</u>		2136-CH-58		<u>2171-EC</u>	
2110J-88EXT-4		2118GPS-12		<u>2124-1433</u>		2136G-ANGLE-12		<u>2174</u>	
2110J-88EXT-4HRKIT 2110J-88HD		2118GPS-24 2118GPSFT		<u>2124-1433-10</u> 2124-1433-5		2136G-ANGLE-24 2136G-ANGLE-HWKIT		<u>2175</u> 2176	
2110J-88HDEXT-2		2118-MWD		<u>2124-1433-5</u> 2124-1444		2136-SMB	35	<u>2176</u> 2176-2	
2110J-88HDEXT-4		2119-1-2		2124-1444-10		2160-12-31012HDG	27	2176-20	
2110J-88HRKIT		<u>2119-158-858</u>		2124-18112		2160-12-31012HDG-KIT		<u>2176-5</u>	
<u>2110JC-1015</u>		<u>2119-2</u>		<u>2124-1822</u>		<u>2160-24-2</u>		<u>2176-8</u>	
<u>2110JC-68</u>		2119-34-238 2119HD-158-458		<u>2124-316212</u>		2160-24-31012HDG		<u>2176-PB</u>	
2110JC-68EXT-2 2110JC-68EXT-4		2119HD-158-458		<u>2124-31622</u> 2124-31633		2160-24-31012HDG-KIT 2160-24-5HDG		<u>2176-PB-WH</u> 2189-1	
2110JC-88		2120-20HD		2124-3822		2160-24-ALT		2189-112	
2110JC-88EXT-2		<u>2120-21</u>		<u>2124-51633</u>		2162-12		<u>2189-112-SS</u>	
2110JC-88EXT-4		2120-278-238		2125-1-252		2162C-312		<u>2189-114</u>	
2110JC-88-LIER		2120-278-238HD		<u>2125-126</u>		<u>2162C-3-312</u>		<u>2189-114-SS</u>	
2110JWIC-1010-LWU 2110JWIC-1015		2120-278-4SQ 2120-312-278HD		<u>2125-144</u> <u>2125-150</u>		<u>2162C-3-4</u> 2162C-4		<u>2189-12</u> <u>2189-12-SS</u>	
2110JWIC-1015		2120-312-278HD		<u>2125-150</u> 2125-174		<u>2162C-4</u> 2162C-4-312		2189-12-55	
2110JWIC-68HDHRKIT		2120-4-5HD		2125-180		2162C-4-4	-	2189-2	
2110JWIC-88	206	2120-5	17	2125-252		2162-SP		<u>2189-212</u>	204
2110JWIC-88HD		<u>2120-5-6HD</u>		<u>2125-288</u>		2162-SPLT		<u>2189-212-SS</u>	
2110JWIC-88HRKIT		<u>2120-5HD</u>		<u>2125-360</u>		2162-SPLT-12		<u>2189-2-SS</u>	
2110JWIC-88-LIER 2110JWIC-88-LWU	206	<u>2120-6</u> 2120-6HD		<u>2125-48</u> 2125-60		<u>2164-12NT</u> 2164-12NT-3L		<u>2189-3</u> 2189-312	
2110JWIC-88-LWU-EXT.		2120-AA-2		<u>2125-72</u>		2164-12VT	20	2189-312-SS	
2110JWIC-88-LWU-HRKI		2120-ASLB	-	<u>2125-84</u>	.14	2164-12VT-106F		<u>2189-34</u>	
2110-RRU-BASE		2120HD-UNIV		<u>2125-96</u>		<u>2164-12VT-30</u>		<u>2189-34-SS</u>	
2110-RRU-CAB		2120-SBKM		<u>2125-96-9</u>		<u>2164-12VT-EXT</u>	26	<u>2189-3-SS</u>	
2110-RRU-SAM 2110-RRU-UDM		<u>2121LD-1130</u> 2121LD-2447		<u>2126-120</u> 2126-168		2164-2-312106F 2164-2-31214		<u>2189-4</u> <u>2189-4-SS</u>	
2111-U		2121LD-4460		2126-174		2164-2-38		2190-38	
2112-2	7	2121LT-1130	11	<u>2126-186</u>	.14	2164-2-38SS		<u>2191-12</u>	204
<u>2112-23</u>		<u>2121LT-2447</u>		<u>2126-252</u>		<u>2164-24VT</u>		<u>2191-14</u>	204
<u>2112-34</u>		<u>2122S-10</u>		<u>2126-288</u>		<u>2164-24Z1</u>		<u>2191-38</u>	
2113-2 2113-2-1SB		2122S-10-WP 2122S-12		<u>2126-72</u> 2126-96		2164-36VT 2164-36VT-106F		<u>2191-38SS</u> 2193-12-114	
2113-3		2122S-12-1130-1296		<u>2127-126</u>		<u>2164-48IC</u>		<u>2193-1316-134</u>	
<u>2113-3-1SB</u>		2122S-3-WP		<u>2127-144</u>		2164-48IC-EXT		<u>2193-178-5</u>	
<u>2113-4</u>		<u>2122S-4</u>		<u>2127-152</u>		<u>2164-5VT</u>		<u>2193-1916-212</u>	
<u>2113-4-1SB</u>		2122S-48-MTKIT		<u>2127-180</u>		<u>2164-BP-KIT</u>		<u>2193-21316-334</u>	
<u>2113-5</u> 2113-5-1SB		<u>2122S-5</u> 2122S-5-1130-996		<u>2127-252</u> 2127-288		<u>2164FT-238</u> 2164FT-278		<u>2193-3916-412</u> 2193-412-712	
<u>2113-6</u>		<u>2122S-60-MTKIT</u>		<u>2127-200</u>		<u>2164FT-312</u>		2193-BI-12	
<u>2113-6-1SB</u>		2122S-72-MTKIT		2127-72		<u>2164FT-4</u>		2193-BI-EL	
2113-CONV-KIT		<u>2122S-8</u>		<u>2127-84</u>		2164NT-312106		2193-BI-SEAL	
<u>2114-1</u>		2122S-84-MTKIT		<u>2127-96</u>		<u>2164NT-31214F</u>		2193-BI-TOOL	
<u>2114-3</u> 2114-31284		2122S-96-MTKIT	15 9	<u>2128-126</u>		2164-NT-3L		<u>2193-BI-VC</u> 219-40-250	
<u>2114-51264</u>		2123-10HR-1130-1296 2123-12HR-1130-1296		<u>2128-168</u> 2128-180		2164NT-OS 2164NT-OS-21		<u>2194-12</u>	
2115.		2123-8HR-1130-1296		2128-252		2164NT-OS-EXT		<u>2194-38</u>	
<u>2115-1</u>		2123HD-12HR-1130-96		<u>2128-288</u>	.15	2164NT-OSF		<u>2194-58</u>	205
<u>2115-10</u>			9	<u>2128-360</u>		<u>2164VT</u>			229
<u>2115-12</u>		2123HD-KSK		<u>2128-48</u>		2165-1024-DB-G		2195-114-STACK	
<u>2115-2</u> 2115-8		2123HD-KSK-3 2123HD-RMK		<u>2128-60</u> 2128-84		2165-1215-PM-G 2165-48ICF		2195-12-STACK 2195-158-STACK	
<u>2115-SR</u>		<u>2123LD-12</u>		<u>2129-126</u>		<u>2165-60ICDF</u>		<u>2195-3WAY</u>	
2115WT-12			9	<u>2129-144</u>	.15	<u>2165-6NT</u>		2195-78-STACK	
<u>2115WT-3</u>		2123LD-12-1130-72		<u>2129-168</u>		<u>2165-812-PM-G</u>		<u>2195-BFH-114</u>	
2116KD-10		2123LD-12HR		<u>2129-252</u>		2165-820-PM-G		2195-BFH-12	
2116KD-10HD 2116KD-12		2123LD-12HRKIT 2123LD-48-HRMTKIT		<u>2129-288</u> 2129-48		2165-88DB 2166		2195-BFH-158 2195-BFH-214	
<u>2116KD-12HD</u>		2123LD-48-MTKIT		<u>2129-63</u>		<u>2166-1224</u>			
2116KD-12HD-2RM	6	2123LD-60-HRMTKIT	16	<u>2129-72</u>	.15	<u>2166-1224F</u>	27	2195-CFT-LDF4	282
2116-MSK		2123LD-60-MTKIT		<u>2129-84</u>	-	<u>2166-36</u>		2195-CPD-12	
<u>2116R-10</u>	6	2123LD-72-HRMTKIT	16	<u>2129-96</u>	.15	<u>2166-36F</u>	27	2195-CUSH-114-1	23



P: 800.950.7960 | sales@allGfab.com

	~~		- 4	0.450			400		400
2195-CUSH-12-1	23 23	<u>2230-24</u>		<u>2453</u> 2453T		<u>2801-THHN-GI-1000</u> 2801-THHN-GI-500		<u>2835-THHN-BI-500</u> 2835-THHN-BLI	
	23 23	<u>2230-36</u> 2230-48		<u>24531</u> 2460		2801-THHN-GI-500	-		132
	23 23	<u>2230-48</u> 2230-60		<u>2460</u> 2460T		2801-THHN-WI-500		<u>2835-ТННМ-БЦ-500</u> 2835-ТННМ-GI	132
	23	<u>2230-72</u>		2465		2802		2835-THHN-GI-125	
	23	2235-18		2472-12		2802-500		2835-THHN-GI-250	
	23	2235-24	-	2472-516		2803		2835-THHN-GI-50	.132
2195-CUSH-78-1	23	2235-36	51	2474	80	2803-500	130		.132
2195-CUSH-78-2	23	<u>2235-48</u>	51	<u>2474-2S</u>	80	2803-THHN-BI	132	2835-THHN-GI-O	135
	23	<u>2235-60</u>		<u>2475</u>		2803-THHN-BI-500	132	2835-THHN-GI-R	135
	23	<u>2235-72</u>		<u>2480-SC2C</u>		<u>2803-THHN-GI</u>		<u>2835-THHN-GI-Y</u>	
<u>2195-EBT-114-1</u>		<u>228-200</u>		<u>2480-SC4D</u>		2803-THHN-GI-500			132
<u>2195-EBT-12-1</u>		<u>228-250</u>		<u>2494-42</u>		<u>2803-THHN-RI-500</u>			132
2195-EBT-12-2	-	<u>228T-250</u>	45	<u>2494-42WP</u>		<u>2803-THHN-WI-500</u>		2835-THHN-WI-500	
	23 23	23		<u>2495</u> 2497-100-11SS		<u>2805</u>		2835-THW-GI	
<u>2195-EBT-12-4</u> 2195-EBT-158-1	-	<u>2300</u>	64	2497-100-1155 2497-120-12WP		<u>2806</u> 2806-315	-	<u>2835-THW-GI-250</u> 2835-THW-GI-500	.133
2195-EBT-214-1	-	<u>2300</u> 2301		2497-120-12WP		<u>2806-315</u> 2807		2835-XHHW-2-GI	
	23	<u>2310</u>		2497-120-8WP	214	2807-250		2836	
	23	2310BM-HWKIT		2497-175-21WP		<u>2807-500</u>		2836-125	
2195-EBT-78-2		2310-HWKIT		2497-18-4WP		2807T		2836-250	
2195-EBT-78-3		2310-SUPPORT		2497-18-4WP-1000		2807T-250		2836-500	
2195-EBT-78-4		2311		2497-30-6WP		2807T-500		2841	
2195-EP-1	24	2311BM-24-3		2497-3M-50-11	214	2808	131	2850	131
2195-EP-12	24	2312BM-212-2	64	<u>2497-75-11WP</u>	214	<u>2808-250</u>	131	<u>2851</u>	130
2195-EP-16	24	2313-PC-18		<u>2497-75-14WP</u>	214	<u>2808-500</u>	131	<u>2851-250</u>	130
2195-EP-18		2313-PIP-18		2497-75-8WP		2809-THHN-BI		<u>2851-500</u>	
<u>2195-EP-24</u>		2315BM-HWKIT	64	<u>2497-CTT</u>	214	2809-THHN-BI-125		<u>2851-7</u>	
<u>2195-EP-3</u>		<u>2315-HWKIT</u>		25		2809-THHN-BI-250		<u>2851-7-500</u>	
	24	2320	65			2809-THHN-BI-50		<u>2851T-500</u>	-
<u>2195-EP-4-CAP</u>		2320BM-HWKIT	65	250PLUSF20		2809-THHN-BI-500		<u>2855-THHN-BI</u>	
<u>2195-EP-6</u>		2320-HWKIT		<u>2510</u>		<u>2809-THHN-GI</u>		2855-THHN-BLI	
<u>2195-EP-8</u>		<u>2321</u>		<u>2510T</u>	-	2809-THHN-GI-125			134
<u>2195-G-138158</u>		<u>2350</u>		<u>2515</u>		2809-THHN-GI-250		<u>2855-THHN-GI</u>	134
<u>2195-G-27114</u>		<u>2351</u>		<u>2515-9</u>		2809-THHN-GI-50		2855-THHN-GI-250	.134
<u>2195-G-3812</u>		<u>2380-12</u>		<u>2520</u>		2809-THHN-GI-500		2855-THHN-GI-500	
<u>2195-G-414-438-158</u>		<u>2380-38</u>		<u>2520T</u>		<u>2809-THHN-GI-O</u>			134
<u>2195-G-7-10-114</u>		<u>2380BM-12</u>		2525-PB-BASE		2809-THHN-GI-R 2809-THHN-GI-Y	135	<u>2855-THHN-RI-500</u>	-
<u>2195-G-78114</u>		<u>2380BM-58</u>		<u>2525-PB-LC</u>				<u>2862</u>	
<u>2195-GK-114</u>		2385-12	65	<u>2553</u>		2809-THHN-RI-125		<u>2862-125</u>	
<u>2195-GK-12</u> 2195-GK-158		<u>2385-38</u>		<u>2565</u>		<u>2809-THHN-RI-50</u> 2809-THHN-RI-500		<u>2862-250</u> 2862-500	
2195-GK-38		<u>2386</u> 2393		<u>2590</u> 2591		<u>2809-THHN-RI-500</u> 2809-THHN-WI-500	-	<u>2862-500</u> 2862-7	
2195-GK-78		<u>2393</u> 2395		<u>2591</u> 2592		2809-XHHW-2-BI		<u>2862-7</u>	
<u>2195-GK-U</u>		<u>2395</u> 2398-168-4		<u>2592</u> 2592G		2809-XHHW-2-GI		2863	
2195-G-SSHA-38		<u>2398-166-4</u> 2398-228-4		<u>2592G</u>		2809-XHHW-2-RI		2863-125	-
2195-GU-158		2398-4/0-4		<u>2593</u> G	-	2814		2863-250	
2195-GU-78		2399-1/0-4		2593-U		2824		2863-500	
2195-G-UN158		2399-168-20		2593UG		2824-500		2865-MTW-BI	
2195-HG-114LU		2399-168-4		2595		<u>2825</u>		2865-THHN-BI	
2195-HG-114PL		2399-168T-4		2595-1		2825-250		2865-THHN-BI-500	
2195-HG-12LU		2399-2/0-10		<u>2595-2</u>	-	2825-500		2865-THHN-GI	
2195-HG-12PL	22	2399-2/0-4		25PLUSF20		<u>2825T</u>		2865-THHN-GI-125	
2195-HG-158LU		2399-228-10			-	2825T-250	131		.134
2195-HG-158PL	22	2399-228-4		26		<u>2825T-500</u>	131	2865-THHN-GI-50	.134
2195-HG-38PL	22	<u>2399-228T-4</u>		<u>2631</u>	81	<u>2826-THHN-BI</u>	132	2865-THHN-GI-500	.134
<u>2195-HG-78LU</u>		2399-2STR-10	149	2632		2826-THHN-BI-250		2865-THHN-GI-O	
<u>2195-HG-78PL</u>		2399-2STR-4		<u>2633</u>		2826-THHN-BI-500		2865-THHN-GI-R	
2195-INSERT		2399-2STRT-4		<u>2634</u>		<u>2826-THHN-GI</u>		<u>2865-THHN-GI-Y</u>	
<u>2195-PLG-114</u>		<u>2399-3/0-15</u>		<u>2635</u>	-	2826-THHN-GI-250		2865-XHHW-2-GI	
2195-PLG-12		<u>2399-3/0-20</u>		<u>2635-112</u>		2826-THHN-GI-500		<u>2869</u>	
<u>2195-PLG-158</u>		<u>2399-3/0-4</u>		<u>2650-1</u>		<u>2826-THHN-GI-O</u>		<u>2869-125</u>	
<u>2195-PLG-78</u>		<u>2399-3/0-8</u>		<u>2650-12</u>		2826-THHN-GI-R		<u>2869-250</u>	
2195-RM38		<u>2399-3/0T-4</u>		<u>2650-34</u>		<u>2826-THHN-GI-Y</u>		<u>2869-500</u>	
2195-RMSI		<u>2399-350-4</u>		<u>268-250</u>	-	<u>2826-THHN-RI-500</u>		<u>2869T</u> 2869T-125	
2195-SLC-716		<u>2399-4/0-10</u>		<u>268T-250</u>	45	<u>2832</u> 2832-250		<u>2869T-250</u>	
2195-TSK-BF		<u>2399-4/0-15</u>		27		<u>2832-250</u>	-	<u>2869T-500</u>	
2195-TSK-SI 2195-UPB-4310		<u>2399-4/0-4</u> 2399-4/0T-10			67	<u>2832-500</u> <u>2833</u>		<u>28691-500</u> <u>2870-HMWPE</u>	130
<u>2195-UPB-716</u>		<u>2399-4/01-10</u> 2399-4/0T-4		<u>2750</u>		<u>2833-19-125</u>		<u>2870-THHN-BI</u>	
<u>2196-38</u>		<u>2399-4/01-4</u> 2399-500-4		<u>277480-3</u>	82	<u>2833-19-500</u>		<u>2870-THHN-BI-500</u>	
2199				28		2833-250		2870-THHN-GI	
2199-1		24			132	2833-500		2870-THHN-GI-125	
219T-20-500		2405	118	2800-THHN-BI-125		<u>2834</u>		2870-THHN-GI-250	
		2410		<u>2800-THHN-BLI-500</u>		<u>2834-125</u>		2870-THHN-GI-500	
22		2410HD		2800-THHN-GI-500		<u>2834-250</u>		2870-USE-2-GI	
2205-14-20	52	2410T		2801		<u>2834-50</u>		2872	
<u>2205-19-25</u>		2425.		2801-19STD		2834-500		2873	
2205-24-30		<u>2425T</u>		2801-CC-30.		2835-THHN-BI	132	<u>2873-125</u>	131
2205-9-15		<u>2450</u>		<u>2801-THHN-BI-500</u>		2835-THHN-BI-250		<u>2873-250</u>	
<u>2230-18</u>	51	<u>2450T</u>		2801-THHN-GI		2835-THHN-BI-50	132	<u>2873-500</u>	131
					-				

6 FABRICATION

For updated information, visit allGfab.com

**Part Index** 

301

P: 800.950.7960 | sales@allGfab.com

<u>2874</u>		<u>2903SS-5</u>		<u>3122-1</u>	
<u>2874-125</u>		<u>2903SS-5S</u>		<u>312B</u>	
<u>2874-250</u>		<u>2903SS-5T</u>		<u>312BFN</u>	
<u>2874-37</u>		<u>2903SS-8</u>		<u>312BT</u>	
<u>2874-500</u>		<u>2903SS-8S</u>		<u>3130</u>	
<u>2874-7</u>		<u>2903SS-8T</u>		<u>3130-1</u>	
<u>2874-7T</u>		<u>2904-10</u>		<u>3131</u>	
<u>2875-MTW-BI</u>		<u>2904CC-10</u>		<u>3131-1</u>	
<u>2875-THHN-BI</u>		<u>2904CC-10S</u>		<u>3132</u>	
<u>2875-THHN-GI</u>		<u>2904SS-10</u>		<u>3132-1</u>	
<u>2875-THHN-GI-125</u>		<u>2904SS-10S</u>		<u>3140</u>	
2875-THHN-GI-250		<u>2904SS-10T</u>		<u>3140-1</u>	
<u>2875-THHN-GI-50</u>		<u>2913CC-10</u>	.146	<u>3141</u>	
<u>2875-THHN-GI-500</u>		2		<u>3141-1</u>	
<u>2875-THHN-GI-O</u>		3		<u>3142</u>	
<u>2875-THHN-GI-R</u>		20		<u>3142-1</u>	
<u>2875-THHN-GI-Y</u>		30		<u>3145</u>	
<u>288-250</u>		<u>3005</u>	.150	<u>3150</u>	
<u>2885</u>		<u>3006</u>	.150	<u>3150-1</u>	
<u>2885-250</u>		<u>3007</u>	.150	<u>3151</u>	
<u>2887-THHN-BI</u>		<u>3008</u>	.150	<u>3151-1</u>	
<u>2887-THHN-GI</u>		<u>3009</u>	.150	<u>3152</u>	
<u>2887-THHN-GI-500</u>		<u>300-FH</u>	52	<u>3152-1</u>	
<u>2887-THW-2-GI-O</u>		300PLUSF20	.182	<u>3155</u>	
<u>288T-250</u>		<u>3010</u>	.150	<u>3155-1</u>	
<u>2890</u>		<u>3012</u>	.150	<u>3157</u>	
<u>2890-THHN-BI</u>		<u>3014</u>		<u>3157-1</u>	
<u>2890-THHN-GI</u>		<u>3014U</u>	.151	<u>3160</u>	
<u>2892</u>		<u>3020</u>	.150	<u>3160-1</u>	
<u>2895</u>		<u>3020-1</u>	.150	<u>3161</u>	
<u>2895-250</u>		3021	.149	<u>3161-1</u>	
<u>2895-500</u>		3030	.151	<u>3162</u>	
<u>2895T</u>		3030-1	.151	<u>3162-1</u>	
<u>2896</u>		<u>3040-1</u>	.148	<u>3165</u>	
<u>2896-THHN-GI</u>		3040-12	.148	<u>3170</u>	
<u>2898-THHN-BI</u>		3040-34	.148	<u>3170-1</u>	
<u>2898-THHN-GI</u>		3040-34CC	.148	<u>3171</u>	
2898-THHN-GI-250		3040-58		<u>3171-1</u>	189
2898-THHN-GI-500		3040-58CC		<u>3172</u>	
<u>2899</u>	130	3050-1		<u>3172-1</u>	188
<u>2899-THHN-BI</u>		3050-12		<u>3175</u>	
<u>2899-THHN-GI-200</u>	134	3050-34		<u>3175-1</u>	188
50		3050-58		<u>3179</u>	187
29		3060-1		<u>318</u>	
<u>2901-10</u>		3060-12		<u>3180-12</u>	
<u>2901-8</u>	146	3060-34	.148	<u>3180-12-1</u>	
<u>2901CC-10</u>		<u>3060-58</u>	.148	<u>3180-18</u>	
<u>2901CC-8</u>		<u>3070-34</u>	.148	<u>3180-18-1</u>	
<u>2901SS-10</u>		<u>3070-58</u>	.148	<u>3180-24</u>	
<u>2901SS-10S</u>		01		<u>3180-24-1</u>	
<u>2901SS-10T</u>		31		<u>3180-30</u>	
<u>2902-10</u>		<u>310</u>	47	<u>3180-30-1</u>	
<u>2902-8</u>		3100	107	<u>3180-36</u>	191
<u>2902CC-10</u>	146		.187		
		<u>3100-1</u>	-	<u>3180-36-1</u>	191
<u>2902CC-10S</u>		<u>3100-1</u> <u>3100-48</u>	.187	<u>3180-48</u>	191 191
<u>2902CC-8</u>	.146		.187 .187	<u>3180-48</u> <u>3180-48-1</u>	191 191 191
<u>2902CC-8</u> <u>2902G-8</u>	146 147	<u>3100-48</u>	.187 .187 .189	<u>3180-48</u> <u>3180-48-1</u> <u>3181</u>	191 191 191 189
2902CC-8 2902G-8 2902SS-10	146 147 147	3100-48 3101 3101-1 3102	.187 .187 .189 .189 .189	3180-48 3180-48-1 3181 3184	191 191 191 189 189
2902CC-8 2902G-8 2902SS-10 2902SS-10S	146 147 147 147	<u>3100-48</u> <u>3101</u> <u>3101-1</u>	.187 .187 .189 .189 .189	3180-48. 3180-48-1. 3181. 3184. 3188.	191 191 191 189 189 46
2902CC-8 2902G-8 2902SS-10 2902SS-10S 2902SS-10T	146 147 147 147 147	3100-48 3101 3101-1 3102	.187 .187 .189 .189 .189 .187 .187	3180-48	191 191 191 189 189 46 46
2902CC-8. 2902G-8. 2902SS-10. 2902SS-10S. 2902SS-10T. 2902SS-10T.	146 147 147 147 147 147	3100-48 3101 3101-1 3102 3102-1	.187 .187 .189 .189 .189 .187 .187 46	3180-48 3180-48-1 3181 3184 318B 318BFN	191 191 191 189 189 46 46 46
2902CC-8. 2902G-8. 2902SS-10. 2902SS-10S. 2902SS-10T. 2902SS-12. 2902SS-12S.	146 147 147 147 147 147 147	3100-48 3101 3101-1 3102 3102-1 310B	.187 .187 .189 .189 .187 .187 .187 46 46	3180-48           3180-48-1           3181           3184           3188           3188           3188FN           318BT           3190-12	191 191 189 189 46 46 47 190
2902CC-8	146 147 147 147 147 147 147 147	3100-48. 3101. 3101-1. 3102. 3102-1. 310B. 310BFN.	.187 .187 .189 .189 .187 .187 46 46 47	3180-48	191 191 189 189 46 46 47 190 190
2902CC-8	146 147 147 147 147 147 147 147 147	3100-48	.187 .187 .189 .189 .187 .187 187 46 46 47 .188	3180-48	191 191 191 189 46 46 46 47 190 190 190
2902CC-8	146 147 147 147 147 147 147 147 147 147	3100-48. 3101. 3101-1. 3102. 3102-1. 310B. 310B. 310BFN. 310BT. 3110.	.187 .187 .189 .189 .187 .187 46 46 46 47 .188 .188	3180-48         3180-48-1         3181         3184         3184         3188EN         318BFN         318BT         3190-12         3190-24         3190-30	191 191 191 189 46 46 46 47 190 190 190 190
2902CC-8 2902G-8 2902SS-10 2902SS-10S 2902SS-10T 2902SS-12 2902SS-12S 2902SS-12T 2902SS-12T 2902SS-8 2902SS-8 2902SS-8 2902SS-8 2903-10	146 147 147 147 147 147 147 147 147 147 146	3100-48 3101- 3102-1 3102-1 310B 310BFN 310BFN 310BT 3110-1	.187 .187 .189 .189 .187 .187 46 46 46 47 .188 .188 .189	3180-48         3180-48-1         3181         3184         3188         318BFN         318BFN         318BT         3190-12         3190-24         3190-24-1         3190-36	191 191 191 189 189 46 46 47 190 190 190 190 190
2902CC-8. 2902G-8. 2902SS-10. 2902SS-10. 2902SS-10T. 2902SS-12. 2902SS-12. 2902SS-12T. 2902SS-8. 2902SS-8. 2902SS-8. 2902SS-8. 2903-10.	146 147 147 147 147 147 147 147 147 147 146 146	3100-48 3101 3101-1 3102 3102-1 310B 310BFN 310BFN 310BT 3110-1 3111	.187 .187 .189 .189 .187 .187 46 46 47 .188 .188 .188 .189 .189	3180-48         3180-48-1         3181         3184         3188         3188         3188         3188         3189-12         3190-24         3190-24-1         3190-30         3191-12	191 191 191 189 46 46 46 46 47 190 190 190 191
2902CC-8. 2902G-8. 2902SS-10. 2902SS-10S. 2902SS-10T. 2902SS-12. 2902SS-12S. 2902SS-12T. 2902SS-8. 2902SS-8. 2902SS-8. 2902SS-8. 2903-10. 2903-10S. 2903-8.	146 147 147 147 147 147 147 147 147 147 146 146 146	3100-48.           3101.           31011.           3102.           3102.1.           3102.1.           310B.           310BFN.           310BT.           3110.1.           3111.1.           3111.1.	.187 .187 .189 .189 .187 .187 46 46 46 47 .188 .188 .189 .189 .189	3180-48         3180-48-1         3181         3184         318B         318BFN         318BT         3190-12         3190-24         3190-24-1         3190-36         3191-12         3191-24	191 191 191 191 189 46 46 47 190 190 190 190 190 190 191
2902CC-8. 2902G-8. 2902SS-10. 2902SS-105. 2902SS-10T. 2902SS-12. 2902SS-12. 2902SS-12. 2902SS-8. 2902SS-8. 2902SS-8. 2903S-10. 2903-10. 2903-8. 2903-8. 2903CC-10.	146 147 147 147 147 147 147 147 147 147 146 146 146 146	3100-48.         3101.         3101.1         3102.         3102-1         3108.         310BFN.         310BT.         3110.         3110.1         3111.1         3111.1         3111.2	.187 .187 .189 .189 .187 .187 46 46 46 47 .188 .188 .189 .189 .188 .188	3180-48         3180-48-1         3181         3184         318B         318BFN         318BT         3190-12         3190-24         3190-24-1         3190-36         3191-12         3191-24         3191-24         3191-30	191 191 191 191 189 46 46 47 190 190 190 190 190 190 190 190 191 191
2902CC-8. 2902G-8. 2902SS-10. 2902SS-10S. 2902SS-10T. 2902SS-12. 2902SS-12S. 2902SS-12T. 2902SS-8. 2902SS-8. 2902SS-8. 2903-10. 2903-10S. 2903-10S. 2903-8. 2903CC-10. 2903CC-10S.	146 147 147 147 147 147 147 147 146 146 146 146 146	3100-48.         3101.         3101.1.         3102.         3102-1.         3108.         310BFN.         310BT.         3110.         3111.         3111.         3111.         3111.         3111.         3111.         3111.         3111.         3111.         3111.         3111.         3111.1.         3112.1.	.187 .187 .189 .189 .187 .187 46 47 .188 .188 .188 .189 .189 .188 .188 .188	3180-48         3180-48-1         3181         3184         3188         3188         3188FN         318BFN         3190-12         3190-24         3190-30         3190-36         3191-12         3191-24         3191-30         3191-36	191 191 191 189 189 
2902CC-8 2902G-8 2902SS-10 2902SS-10 2902SS-10 2902SS-12 2902SS-12 2902SS-12T 2902SS-8 2902SS-8 2902SS-8 2903-10 2903-10 2903-10 2903-10 2903-10 2903CC-10 2903CC-10 2903CC-8	146 147 147 147 147 147 147 147 146 146 146 146 146 146	3100-48.         3101.         3101.1         3102.         3102-1         3108.         310BFN.         310BT.         3110.         3110.1         3111.         3111.1         3111.1         3111.1         3111.1         3111.1         3111.1         3111.1         3111.1         3111.1         3111.1         3111.1         3111.1         3111.1         3111.1         3111.1         3111.1         3111.1         3111.1         3111.1         3112.1         3114.1	.187 .187 .189 .189 .187 .187 46 47 .188 .188 .188 .189 .189 .188 .188 .188	3180-48         3180-48-1         3181         3184         3188         3188         3188         3188         3190-12         3190-24         3190-24-1         3190-36         3191-12         3191-36         3191-36         3194	191 191 189 
2902CC-8 2902G-8 2902SS-10 2902SS-10 2902SS-10 2902SS-12 2902SS-12 2902SS-12 2902SS-8 2902SS-8 2902SS-8 2903-10 2903-10 2903-10 2903-8 2903CC-10 2903CC-10 2903CC-8 2903CC-8 2903CC-8	146 147 147 147 147 147 147 147 147 147 146 146 146 146 146 146	3100-48         3101         3101-1         3102         3102         3102-1         310B         310BFN         310BT         310BT         3110-1         3111         3111-1         3111-1         3112         3112-1         3114-1	.187 .187 .189 .189 .189 .187 46 46 47 .188 .188 .188 .189 .188 .188 .188 .188	3180-48         3180-48-1         3181         3184         3188         3188         3188         3188         3189         3189         3190-12         3190-24         3190-24-1         3190-30         3191-36         3191-36         3194-30	191 191 189 
2902CC-8. 2902G-8. 2902SS-10. 2902SS-10. 2902SS-10. 2902SS-12. 2902SS-12. 2902SS-8. 2902SS-8. 2902SS-8. 2903-10. 2903-10. 2903-10. 2903-8. 2903CC-10. 2903CC-8. 2903CC-8. 2903CC-8. 2903CC-10.	146 147 147 147 147 147 147 147 147 147 146 146 146 146 146 146 147	3100-48.         3101.         3101.         3102.         3102.         3102.         3102.         3102.         3102.         3102.         3102.         3102.         3102.         3102.         3108.         3108.         3108.         3108.         31008.         3110.         3110.         3111.         3111.         31112.         3114.         3114.1.         3114.1.         3114.1.         3114.1.	.187 .187 .189 .189 .189 .187 .187 .187 .187 .187 .187 .187 .188 .188	3180-48         3180-48-1         3181         3184         318BFN         318BFN         318BT         3190-12         3190-24         3190-24-1         3190-30         3191-12         3191-12         3191-36         3191-30         3191-31         3195-52	
2902CC-8. 2902G-8. 2902S-10. 2902SS-10. 2902SS-10T. 2902SS-12. 2902SS-12. 2902SS-12. 2902SS-8. 2902SS-8. 2903SS-10. 2903-10. 2903-10. 2903-8. 2903CC-10. 2903CC-10. 2903CC-8. 2903CC-8. 2903CC-8. 2903CC-10. 2903CC-8.	146 147 147 147 147 147 147 147 147 146 146 146 146 146 146 147 147	3100-48.         3101.         31011         3102	.187 .187 .189 .189 .189 .187 .187 .187 46 46 47 .188 .188 .188 .188 .188 .188 .188 .18	3180-48         3180-48-1         3181         3184         318B         318BFN         318BT         3190-12         3190-24         3190-24         3190-36         3191-12         3191-36         3194         3194-30         3194-30         3195-E	
2902CC-8. 2902G-8. 2902S-10. 2902SS-10. 2902SS-10T. 2902SS-12. 2902SS-12. 2902SS-12. 2902SS-8. 2902SS-8. 2903-10. 2903-10. 2903-10. 2903-8. 2903CC-10. 2903CC-10. 2903CC-8. 2903CC-8. 2903CC-8. 2903CC-8. 2903CC-8. 2903CC-8. 2903CC-10. 2903CC-8. 2903CC-8. 2903CC-10. 2903SS-10. 2903SS-10.	.146 147 147 147 147 147 147 147 147 147 147 146 146 146 146 146 146 147 147 147	3100-48.         3101.         3101	.187 .187 .189 .189 .189 .187 .187 .187 .187 .187 .187 .187 .188 .188	3180-48         3180-48-1         3181         3184         3184         3188         3188         3188         3188         3188         3188         3190-12         3190-24         3190-24         3190-36         3191-12         3191-24         3191-36         3191-36         3194         3195-CL         3195-E         3195-EH20	
2902CC-8 2902G-8 2902SS-10 2902SS-10 2902SS-10 2902SS-12 2902SS-12 2902SS-12 2902SS-8 2902SS-8 2902SS-8 2903-10 2903-10 2903-10 2903-10 2903CC-10 2903CC-10 2903CC-8 2903CC-8 2903CC-8 2903CC-8 2903CC-8 2903CC-8 2903CC-8 2903SS-10 2903SS-10 2903SS-10 2903SS-10	.146 .147 .147 .147 .147 .147 .147 .147 .147	3100-48.         3101.         3101.1         3102.         3102-1         3108-N         310BFN.         310BT.         310BT.         3110.1         3111.1         3111.1         3111.1         3111.1         3112.1         3114.1         3114.1         3114.1         3114USA.1         3118.1	.187 .187 .189 .189 .189 .187 .187 .187 .187 .187 .187 .187 .188 .188	3180-48         3180-48-1         3181         3184         3184         318BFN         318BFN         318BT         3190-12         3190-24         3190-24-1         3190-36         3191-12         3191-36         3191-36         3194         3194-30         3195-CL         3195-EH20         3195-H20	191 191 191 189 189 
2902CC-8 2902G-8 2902SS-10 2902SS-10 2902SS-10 2902SS-12 2902SS-12 2902SS-12 2902SS-8 2902SS-8 2903-10 2903-10 2903-10 2903-10 2903CC-10 2903CC-10 2903CC-8 2903CC-8 2903CC-8 2903CC-8 2903CC-8 2903CC-8 2903CC-8 2903CC-8 2903CC-10 2903SS-10 2903SS-10 2903SS-10 2903SS-10	.146 .147 .147 .147 .147 .147 .147 .147 .147	3100-48         3101         3101-1         3102         3102         3102-1         310B         310BFN         310BT         310BT         310BT         3110-1         3111         3111-1         3112         3112-1         3112-1         3114-1         3114-1         3114USA         3118-1         3118-1         3118-EXT	.187 .187 .189 .189 .187 .187 .187 .187 .187 .187 .187 .187	3180-48         3180-48-1         3181         3184         3184         318BFN         318BFN         318BFN         3190-12         3190-24         3190-24         3190-24-1         3190-36         3191-12         3191-24         3191-36         3194-30         3195-CL         3195-EH20         3195-H20         3195-IL	
2902CC-8 2902G-8 2902SS-10 2902SS-10 2902SS-10 2902SS-12 2902SS-12 2902SS-12 2902SS-8 2902SS-8 2902S-8 2903-10 2903-10 2903-10 2903-10 2903-2 2903CC-10 2903CC-10 2903CC-8 290	.146 .147 .147 .147 .147 .147 .147 .147 .147	3100-48.         3101.         3101.         3102.         3102.         3102.         3102.         3102.         3102.         3108.         3108.         3108.         3108.         3108.         3108.         3110.         3110.         3110.         3110.         3110.         3110.         3110.         3110.         3110.         3110.         3111.         3112.         3114.         3114.         3118.         3118.1.         3118.1.         3118.2.XT.         312.	.187 .187 .189 .189 .187 .187 .187 .187 .187 .188 .188 .188	3180-48         3180-48-1         3181         3184         3188         3188         3188         3188         3188         3189         3189         3190-12         3190-24         3190-24-1         3190-36         3191-12         3191-36         3191-36         3191-36         3194-30         3195-CL         3195-EL         3195-EL20         3195-36	
2902CC-8 2902G-8 2902S-10 2902SS-10 2902SS-10 2902SS-12 2902SS-12 2902SS-12 2902SS-8 2902SS-8 2902SS-8 2902SS-8 2903-10 2903-10 2903-10 2903-10 2903-10 2903CC-10 2903CC-10 2903CC-8 2903CC-8 2903CC-8 2903CC-8 2903CC-8 2903CC-8 2903CC-8 2903CC-8 2903CC-8 2903SS-10 2903SS-10 2903SS-10 2903SS-12 290	.146 .147 .147 .147 .147 .147 .147 .147 .147	3100-48.         3101.         31011.         3102	.187 .187 .189 .189 .189 .187 .187 .187 .187 .188 .188 .188 .188	3180-48         3180-48-1         3181         3184         3188         3188         3188         3188         3188         3189         3189         3190-12         3190-24         3190-24-1         3190-24-1         3190-30         3191-24         3191-36         3191-30         3191-34         3191-30         3191-30         3191-31         3194         3195-6L         3195-6L         3195-7L         3195-86         3195-12         3195-12	
2902CC-8 2902S-10 2902SS-10 2902SS-10 2902SS-10 2902SS-12 2902SS-12 2902SS-12 2902SS-8 2902SS-8 2902SS-8 2903-10 2903-10 2903-10 2903-10 2903CC-10 2903CC-10 2903CC-10 2903CC-8 2	.146 .147 .147 .147 .147 .147 .147 .147 .147	3100-48.         3101.         3101	.187 .187 .189 .189 .189 .187 46 46 47 .188 .188 .188 .188 .188 .188 .188 .18	3180-48         3180-48-1         3181         3184         3184         3188EN         318BFN         318BET         3190-12         3190-24         3190-24         3190-36         3191-32         3191-34         3191-36         3194         3195-CL         3195-E         3195-EL20         3195-H20         3195-H20         3195-12         3197-12         3197-12-HICKS	
2902CC-8 2902G-8 2902S-10 2902SS-10 2902SS-10 2902SS-12 2902SS-12 2902SS-12 2902SS-8 2902SS-8 2902SS-8 2902SS-8 2903-10 2903-10 2903-10 2903-10 2903-10 2903CC-10 2903CC-10 2903CC-8 2903CC-8 2903CC-8 2903CC-8 2903CC-8 2903CC-8 2903CC-8 2903CC-8 2903CC-8 2903SS-10 2903SS-10 2903SS-10 2903SS-12 290	.146 .147 .147 .147 .147 .147 .147 .147 .147	3100-48.         3101.         3101	.187 .187 .189 .189 .187 .187 .187 .187 .188 .188 .188 .188	3180-48         3180-48-1         3181         3184         3188         3188         3188         3188         3188         3189         3189         3190-12         3190-24         3190-24-1         3190-24-1         3190-30         3191-24         3191-36         3191-30         3191-34         3191-30         3191-30         3191-31         3194         3195-6L         3195-6L         3195-7L         3195-86         3195-12         3195-12	

			i ai t inde
187	<u>3197-18</u> 1		<u>3279-2424-4/0-10</u> 155
.46	<u>3197-24</u> 1		<u>3279-3030</u> 154
.46	<u>3197-30</u> 1		<u>3279-3048</u> 154
.47	<u>3197-36</u> 1		<u>3279-3664</u> 154
188	<u>3197-48</u> 1		<u>3280</u>
188	<u>3198-12</u> 1		<u>3280-3S</u>
189	<u>3198-18</u> 1		<u>3280-40</u>
189	<u>3198-24</u> 1 3198-301		<u>32PLUSF20</u> 182
188			33
188 187	<u>3198-36</u> 1 3198-481		<b>3 3 3 3 3 3 3 3 3 3</b>
187	<u>3199-40</u> 1		<u>3302-1050L</u>
189	<u>3199-12</u> 1		<u>3302-6SOL</u>
189	<u>3199-18</u> 1		<u>3303-10SOL</u>
187	<u>3199-24</u> 1		<u>3304-10SOL</u>
187		190	<u>3304-6CC</u>
187	32		<u>3304-6SOL</u>
188	<u>3212</u> 1	152	3304-8SOL
188	<u>3212PO</u> 1		3306-10SOL
189	32191		3306-2SOL193
189	32201		3306-2SOLT193
188	32211		3306-4SOL193
188	32221		<u>3306-4X6-1/0</u> 193
189	3223-6SOL-121		3306-6CC193
189	3223PO1		3306-6SOL193
189	3224PO1		<u>3306-6SOLT</u> 193
189	32291		3306-8SOL193
187	3229-2/0T-101		3308-2SOL193
187	3229-2STR-101		3308-6CC193
189	3229-2TSOL-101		3308-6SOL193
189	3229-4/0T-101		3308-6SOL-4X6-40193
187	<u>3229-4STR-10</u> 1	155	3308-8SOL193
187	3229PO1		<u>3312-10SOL</u> 193
188	32301	153	<u>3312-2SOL</u>
188	<u>3231</u> 1	153	<u>3312-4SOL</u> 193
188	<u>3232</u> 1	153	<u>3312-6CC</u> 193
189	<u>3233PO</u> 1	154	<u>3312-6CC-4X6</u> 193
189	<u>3234</u> 1	153	<u>3312-6SOL</u> 193
188	<u>3234-2/0-10</u> 1	155	<u>3312-8SOL</u> 193
188	<u>3234-2TSOL-10</u> 1		<u>3324-2SOL</u> 193
188	<u>3234-6SOL-10</u> 1		<u>3324-4STR</u> 193
188	<u>3234PO</u> 1		<u>3324-6CC</u> 193
187	<u>3235</u> 1		<u>3324-6SOL</u> 193
.47	<u>3235PO</u> 1		<u>3324CC-4X4-1/0</u> 193
191	<u>3239</u> 1		<u>3325-5</u> 193
191	<u>3239PO</u> 1		<u>3325-6</u> 193
191	324		<u>3325-6-2SOLTIN</u> 193
191	<u>3240</u> 1		<u>3325-7</u>
191	<u>3241</u> 1		<u>3325-8</u>
191 191	<u>3242</u> 1		<u>3325-9</u>
191	<u>3245PO</u> 1 <u>3249</u> 1		<u>3328-6CC</u> 193 <u>3348-2TSOL</u> 193
191	<u>3249</u>		<u>3350-1</u> 193
191	324BFN		<u>3350-2</u>
191	<u>324BT</u>		<u>3351-24</u>
191	32501		<u>3351-48</u> 194
189	32511		<u>336</u>
189	32521		336B46
.46	32541		336BT
.46	32601		<u>3390</u> 153
.47	32621		3397-100156
190	32651		3397-50156
190	32661		3397-SDP156
190	32671		3397Y156
190	32701		
190	3270-2STR-101	154	34
191	<u>3270-6SOL-10</u> 1	154	<u>3450</u> 144
191	<u>3272</u> 1		<u>3450-02G</u> 144
191	<u>3275</u> 1	154	<u>3450-02ST</u> 144
191	<u>3276</u> 1	154	<u>3450-168</u> 144
192	<u>3276-3/0</u> 1		3450-20
192	<u>3277</u> 1		<u>3450-228</u> 144
192	<u>3279-1212</u> 1		<u>3450-250</u> 144
192	<u>3279-1224</u> 1		<u>3450-30</u> 144
192	<u>3279-1224-4/0-10</u> 1		<u>3450-40G</u> 144
192	<u>3279-1224-4STR-10</u> 1		<u>3450-40T</u> 144
192	<u>3279-1224-6SOL-10</u> 1		<u>3450-500</u> 144
191	<u>3279-1818</u> 1		<u>3459</u> 144
191	<u>3279-1848</u> 1		<u>3459-02G</u> 144
191	3279-2424	154	3459-02ST

<u>3279-2424</u>.....154

<u>3279-2424-3/0-10</u>.....155

	<u>3279-2424-4/0-10</u>	
	<u>3279-3030</u>	
	<u>3279-3048</u>	154
	<u>3279-3664</u>	154
	<u>3280</u>	155
	3280-35	155
	3280-40.	155
	32PLUSF20	
1		
	33	
	<u>3302-10SOL</u>	
	<u>3302-6SOL</u>	
	<u>3303-10SOL</u>	
	<u>3304-10SOL</u>	
	<u>3304-4SOL</u>	193
Ľ.	<u>3304-6CC</u>	193
	<u>3304-6SOL</u>	193
	<u>3304-8SOL</u>	193
	<u>3306-10SOL</u>	193
	<u>3306-2SOL</u>	193
	3306-2SOLT	193
	<u>3306-4SOL</u>	193
	<u>3306-4X6-1/0</u>	193
	<u>3306-6CC</u>	193
	3306-6SOL	193
	3306-6SOLT	193
	3306-8SOL	193
	3308-2SOL	
	3308-6CC	193
	3308-6SOL	
	3308-6SOL-4X6-40	
	3308-8SOL	
	3312-10SOL	
	3312-2SOL	193
	3312-4SOL	
	3312-6CC	
	3312-6CC-4X6	
	3312-6SOL	
	3312-8SOL	
	3324-2SOL	
	3324-4STR	
	3324-6CC	
	3324-6SOL	
	<u>3324CC-4X4-1/0</u>	
	3325-5	
	3325-6	
	3325-6-2SOLTIN	
	3325-7	
	3325-8	
	<u>3325-9</u>	
		193
		193 193
	<u>3328-6CC</u>	193 193
	<u>3328-6CC</u> <u>3348-2TSOL</u>	193 193 193 193
	<u>3328-6CC</u> <u>3348-2TSOL</u> <u>3350-1</u>	193 193 193 193 193 194
	<u>3328-6CC</u> <u>3348-2TSOL</u>	193 193 193 193 193 194 194
	3328-6CC 3348-2TSOL 3350-1 3350-2 3351-24	193 193 193 193 193 194 194
	3328-6CC 3348-2TSOL 3350-1 3350-2	193 193 193 193 194 194 194 194
	3328-6CC. 3348-2TSOL 3350-1	193 193 193 193 194 194 194 194 194
	3328-6CC	193 193 193 193 194 194 194 194 194 .47 .46
	3328-6CC	193 193 193 193 194 194 194 194 194 47 46 47
	3328-6CC	193 193 193 193 194 194 194 194 47 46 47 153
	3328-6CC 3348-2TSOL 3350-1 3350-2 3351-24 3351-48 336 336B 336B 336BT 3390- 3397-100	193 193 193 193 194 194 194 194 .47 .46 47 153 156
	3328-6CC	193 193 193 193 194 194 194 194 .47 .46 47 153 156 156
	3328-6CC	193 193 193 193 194 194 194 194 .47 .46 47 153 156 156 156
	3328-6CC	193 193 193 193 194 194 194 194 .47 .46 47 153 156 156 156
	3328-6CC	193 193 193 193 194 194 194 194 194 194 .47 .46 .47 153 156 156 156
ļ	3328-6CC. 3348-2TSOL 3350-1. 3350-2. 3351-24. 3351-48. 336. 336B. 336B. 336B. 336B. 3397. 3397.100. 3397-50. 3397.SDP. 3397. 3397. 3397. 34 3450.	193 193 193 193 193 194 194 194 194 194 .47 153 156 156 156 156
	3328-6CC. 3348-2TSOL 3350-1. 3350-2. 3351-24. 3351-24. 336. 336B. 336B. 336B. 336B. 3397. 337.	193 193 193 193 193 194 194 194 194 194 194 .47 153 156 156 156 156
ļ	3328-6CC	193         193         193         193         193         193         193         193         193         193         193         193         193         193         193         193         194         194         194         194         194         .47         .46         .47         153         156         156         144         144         144
ļ	3328-6CC	193         193         193         193         193         194          195          196          197          198          198
ļ	3328-6CC 3348-2TSOL 3350-1 3350-2 3351-24 3351-24 3351-48 336 336B 336B 336B 336B 3397 3397-100 3397-50 3397-50 3397-SDP 3450-SDP	193         193         193         193         193         194         1
ļ	3328-6CC 3348-2TSOL 3350-1 3350-2 3350-2 3351-24 3351-48 336 336B 336B 336B 336B 3397-100 3397-100 3397-50 3397-50 3397-50 3397-50 3397-20 3450-02G 3450-02G 3450-02G 3450-02ST 3450-168 3450-20 3450-228	193         193         193         193         193         193         193         193         194         1
<u> </u>	3328-6CC. 3348-2TSOL 3350-1. 3350-2. 3351-24. 3351-24. 336. 336B. 336B. 336B. 336B. 3390. 3397. 3450.	193         193         193         193         193         193         193         193         194         194         194         194         194         194         194         194         194         194         194         194         194         194         194         194         194         194         144         144         144         144         144         144         144
	3328-6CC         3348-2TSOL         3350-1         3350-2         3351-24         336         336         336         336         336         336         336         3390         3397-100         3397-50         3397-50         3397-50         3397Y         3450         3450-02G         3450-02ST         3450-20         3450-228         3450-30	193         193         193         193         193         193         194         194         194         194         194         194         194         194         194         194         194         194         .47         .46         .47         156         156         144         144         144         144         144         144         144         144         144         144         144
	3328-6CC         3348-2TSOL         3350-1         3350-2         3351-24         3351-24         336         336B         336B         3390         3397-100         3397-50         3397-50         3397-50         3397-Y         3450         3450-02G         3450-02G         3450-168         3450-20         3450-30         3450-40G	193         193         193         193         193         193         194         194         194         194         194         194         194         194         194         194         194         194         194         194         144         144         144         144         144         144         144         144         144         144         144         144         144         144
	3328-6CC         3348-2TSOL         3350-1         3350-2         3351-24         336         336         336         336         336         336         336         3390         3397-100         3397-50         3397-50         3397-50         3397Y         3450         3450-02G         3450-02ST         3450-20         3450-228         3450-30	193         193         193         193         193         193         193         193         194         194         194         194         194         194         194         194         194         194         194         194         194         194         194         194         194         144         144         144         144         144         144         144         144         144         144         144         144         144         144         144

<u>3459-02ST</u>.....144

<u>3459-168</u>.....144

Wireless Site Components | Lightning Protection | Grounding Materials | Electrical Components | Safety Equipment | Contractor Supplies | Tools | Hardware



P:800.950.7960 | sales@allGfab.com

<u>3459-18N-02ST</u>		<u>3812-33-10-6</u>		<u>3822-3-23T</u>		<u>3832-1-48</u>		<u>3856-18</u>	
<u>3459-18N-40</u>		<u>3812-33-12</u>		<u>3822-33-12</u>		<u>3832-5-10</u>		<u>3857</u>	
<u>3459-20</u> 3459-228		<u>3812-33-12-6</u> 3812-33-12TR		<u>3822-33-12-6</u> 3822-33-12T		<u>3832-5-12</u> 3832-51-24		<u>3857-18</u> 3868	
<u>3459-220</u>		<u>3812-33-14</u>		3822-33-12T-6		<u>3832-51-24</u>		<u>3869</u>	
3459-250		3812-33-14-6		3822-33-12TR		3832-51-48		3870	
3459-30		3812-33-16	95	<u>3822-33-12TRC</u>		3832-5-20		3872	
<u>3459-40G</u>		<u>3812-33-18</u>		<u>3822-33-12TRS</u>		<u>3832-5-20MPG</u>		<u>3872-114</u>	
<u>3459-40T</u>		<u>3812-33-20</u>		<u>3822-33-18</u>		<u>3832-5-24</u>		<u>3873</u>	
<u>3459-500</u>		<u>3812-33-20TR</u>	-	<u>3822-33-18T</u>		<u>3832-5-48</u>		<u>3875</u>	
<u>348</u>		<u>3812-33-24</u>		<u>3822-33-20</u>		<u>3832-5-60</u>		<u>3875-1</u>	
<u>348B</u> 348BT		<u>3812-33-24TR</u> 3812-33-36		<u>3822-33-20-6</u> <u>3822-33-20</u> T		3832-8-12EMPG 3832-8-12MAIN		<u>3875-10HD</u> <u>3875-12</u>	
<u>3490-10</u>		3812-33-48		3822-33-20TR		3832-8-12SPG		<u>3875-12</u>	
3490-12	-	3812-46-66TBO		<u>3822-33-20TRA</u>		3832-8-12SUPGP	91	3875-13	
3490-14		3812-5-10		3822-33-20TRC		3832-8-12TRANS	91	<u>3875-1-3</u>	
<u>3490-16</u>		<u>3812-5-10T</u>		<u>3822-33-20TRV</u>		<u>3832-8516-12EMPG</u>		<u>3875-2</u>	
<u>3490-20</u>	-	<u>3812-5-12</u>		<u>3822-33-24</u>		<u>3832-MHO-12SPG</u>		<u>3875-3</u>	
<u>3490-8</u>	145	<u>3812-5-12T</u>		<u>3822-33-24-6</u>		<u>3832-PF-10</u>		<u>3875-38</u>	
35		<u>3812-5-13</u> 3812-5-24		<u>3822-33-24T</u> 3822-33-24TR		<u>3832-PF-10T</u> 3832-PF-11		<u>3875-3847</u> 3875-3880HD-134	
<u>3510</u>	1/6	<u>3812-5-24</u> 3812-5-24T		3822-33-24TRA		3832-PF-12		3875-3888	
<u>3520</u>		3812-5-6		<u>3822-33-24TRC</u>		3832-PF-13		3875-3888-4	
<u>3530</u>		<u>3812-5-6T</u>		3822-33-24TRS		3832-PF-14		<u>3875-4</u>	
<u>3541</u>		<u>3812-5-8</u>		<u>3822-33-24TRV</u>		<u>3832-PF-15</u>		<u>3875-5</u>	
36		<u>3812-5-8T</u>		<u>3822-33-36</u>		<u>3832-PF-16</u>		<u>3875-6</u>	
		<u>3812-BB212-144</u>		<u>3822-33-36T</u>		<u>3832-PF-16-1.75</u>		<u>3875-6581</u>	
<u>360</u>	47	<u>3812-BLANK-144</u> 3812G-5-10	-	<u>3822-33-48</u> 3822-33-48T		<u>3832-PF-17</u> 3832-PF-18		<u>3875-7</u> 3875-9	
<u>3602-12</u> 3602-34		<u>3812G-5-10</u> 3812G-5-12		<u>3822-33-481</u> 3822-33-6		<u>3832-PF-18</u> 3832-PF-19		<u>3875-9</u> <u>3875-BHCP</u>	
<u>3602-34</u>		<u>3812G-5-6</u>		3822-33-6T		3832-PF-20.		3875HD	
<u>3603-34</u>		3812-MHO-10		3822-33-8		3832-PF-4		3875HD-5	
3604-12		<u>3812-MHO-12</u>	97	<u>3822-3-9</u>	102	<u>3832-PF-4T</u>		<u>3875-MA</u>	116
<u>3604-34</u>		<u>3812-MHO-20</u>		<u>3822-3-9T</u>	111	<u>3832-PF-5</u>		<u>3875-PGC-338</u>	
<u>3604-58</u>		<u>3812-MHO-24</u>		<u>3822-4-18T</u>		<u>3832-PF-6</u>		<u>3875-PGC-38NYLON</u>	
<u>3604HD-34</u>		<u>3812-MHO-36</u>		<u>3822-4-24T</u>		<u>3832-PF-7</u>		<u>3875-SUPP</u>	
<u>3604HD-58</u>		<u>3812-MHO-4</u> 3812-MHO-6		<u>3822-4-24T-3</u> 3822-5-10		<u>3832-PF-8</u> 3832-PF-8T		<u>3875-TRKIT</u> 3880	
<u>3605-12</u> 3605-34		3812-MHO-66		3822-51-12		3832-PF-9		<u>3880-2</u>	
<u>3605-54</u>		3812-MHO-72		3822-51-12MGP		3835-3BARASSY		3880-2HD	
3605HD-34		<u>3812-MHO-8</u>		<u>3822-51-12MPG</u>	89	3835-5-12		<u>3880-3</u>	
<u>3605HD-58</u>		<u>3812-PF-26</u>		<u>3822-51-12SPG</u>		<u>3835-5-24</u>		<u>3880HD</u>	
<u>360B</u>	46	<u>3820-1-20</u>			89	<u>3835-MHO-12</u>		<u>3880HD-134</u>	
<u>3699-12-T</u>		<u>3822-10</u>		<u>3822-51-18</u>		<u>3835-MHO-30</u>		<u>3880HD-3</u>	
<u>3699-58-1234</u>	152	<u>3822-10-12T-CEGB-BO</u> <u>3822-10-12T-OIGB-BO</u>		<u>3822-5-12</u>		<u>3836-5-24</u> 3836-5-48		<u>3885-BHCP-1</u> <u>3885-BHCP-2</u>	
37		<u>3822-11-121-01GB-B0</u>		<u>3822-51-20</u> 3822-51-24		<u>3838</u>		3885-BHCP-3	
<u>372</u>	47	3822-1-12		3822-51-24MGP		<u>3838-1</u>		3885-L-294	
372B		3822-1-12T		3822-51-26		<u>3838-2</u>	90	3885-L-44	
<u>3757</u>		<u>3822-1-18</u>	101	<u>3822-51-36</u>	99	<u>3838-3</u>		<u>3886-1116</u>	118
<u>3799</u>		<u>3822-1-18T</u>		<u>3822-51-48</u>		<u>3838-4</u>		<u>3886-516</u>	-
50		<u>3822-1-20</u>		<u>3822-5-16</u>		<u>3839</u>		<u>3886-716</u>	
38		<u>3822-1-20T</u>		<u>3822-51-60</u>		<u>38-4152-00</u>		<u>3888-2.5</u>	
	118	<u>3822-12-24T</u> <u>3822-12-24T-CIGBE</u>	111	<u>3822-51-72</u> 3822-5-18		<u>38-4155-00</u> 38-4167-00		<u>3888-4</u> 3888-6	
<u>3802-BLANK-144</u> 3804-1-12		3822-12-24T-MIGB		<u>3822-5-20</u>		<u>3842</u>		<u>3890</u>	
<u>3804-3-2114TBO</u>		<u>3822-1-24</u>		<u>3822-5-24</u>		<u>38-4200-00</u>		<u>3890-1</u>	
<u>3804-3-KIT</u>		<u>3822-1-24T</u>		<u>3822-5-26</u>		<u>38-4202-00</u>		<u>3890-2</u>	
<u>3804-BLANK-10</u>	93	<u>3822-1-36</u>		<u>3822-5-30</u>		<u>3844</u>		<u>3899</u>	202
<u>3804-BLANK-12</u>		<u>3822-1-36T</u>		<u>3822-5-36</u>		<u>3844-3</u>		39	
<u>3804-BLANK-120</u>	93	<u>3822-1-48</u> 3822-1-48T		<u>3822-5-48</u> 3822-5-60		<u>3846</u> 3847-10-32		<u>396B</u>	40
<u>3804-BLANK-144</u>	93	<u>3822-151-18</u>		3822-5-72		<u>3847-10-55</u>		<u>390B</u>	40
<u>3804-BLANK-18</u> 3804-BLANK-24	93 93	<u>3822-151-18T</u>		<u>3822-BLANK-144</u>		<u>3847-10-82</u>		4	
	93	<u>3822-15-12T</u>		<u>3822G-33-20</u>	115	<u>3847-CU3L</u>			
3804-BLANK-32	93	<u>3822-15-18T</u>		<u>3822G-33-20-02ST-210</u>		<u>3849</u>		40	
3804-BLANK-36	93	<u>3822-15-20T</u>		<u>3822G-51-12</u>		<u>3849-18</u>		<u>400-BT</u>	52
<u>3804-BLANK-4</u>		<u>3822-15-24T</u>		<u>3822G-51-12-VZW</u>		<u>384B</u>		<u>400-FH</u>	-
<u>3804-BLANK-48</u>	93	<u>3822-15-24T-3</u> 3822-15-36T		<u>3822G-51-18</u> <u>3822G-51-18-VZW</u>	115	<u>3850</u> 3850-18		400PLUSF20	
<u>3804-BLANK-6</u> 3804-BLANK-66	93 93	<u>3822-15-361</u> <u>3822-15-48T</u>		<u>3822G-51-20</u>		<u>3851</u>		<u>400-SB</u>	52
<u>3804-BLANK-66</u> 3804-BLANK-72	93	<u>3822-1-6</u>		<u>3822G-51-20-VZW</u>		<u>3851-18</u>		41	
3804-BLANK-96		<u>3822-1-60</u>	101	<u>3822G-51-24</u>	115	3852	106	<u>410</u>	47
<u>3804-MHO-30</u>	93	<u>3822-1-60T</u>		<u>3822G-51-24-VZW</u>		<u>3852-18</u>		410B	47
<u>3804-MHO-36</u>	93	<u>3822-1R-24</u>		<u>3822-MHO-12</u>		<u>3853</u>		410BT	
<u>3804-MHO-48</u>		<u>3822-30-10</u>		<u>3822-MHO-24</u>		<u>3853-18</u>		<u>412</u>	47
	96	<u>3822-3-15</u> <u>3822-3-15T</u>		<u>3832-1-12</u> <u>3832-1-12T</u>		<u>3854</u> <u>3854-18</u>		<u>412B</u>	
<u>3812-1-24</u>		<u>3822-3-19</u>		<u>3832-1-121</u>		<u>3855</u>		<u>412BT</u>	
<u>3812-1-36</u> 3812-1R-12		<u>3822-3-19T</u>		<u>3832-1-24</u>		<u>3855-18</u>		<u>412T</u>	-
<u>3812-33-10</u>		<u>3822-3-23</u>		<u>3832-1-36</u>		<u>3856</u>		<u>418</u> 418B	



P: 800.950.7960 | sales@allGfab.com

303

418BFN		4325G		4421	217	4480G		4600-14	
418BSS	••••••			4422		4480G-3812		4600-14-BULK	
<u>418BT</u>	47	<u>4325G-14</u>		<u>4423</u>		<u>4482</u>		<u>4600-14-KIT</u>	
<u>418SS</u>	49	<u>4325G-24</u>		<u>4423G</u>		<u>448-2WH</u>		<u>4600-38</u>	
42		<u>4325G-36</u> 4325G-4		4424		<u>4485-1</u>		<u>460B</u>	
<u>424</u>		<u>4325G-4</u>		<u>4424-316</u> 4424-5		<u>4485-1G</u> 4485-312G		<u>4610</u> 4610-28	
424B		4325G-6		4424G		4485-312G-A307		<u>4610-316</u>	
424BFN		4325G-7		4424G-14-112		4485-3G		4610-NL	
424BSS		4325G-8		4424G-14-3	218	<u>4485-4G</u>	220	4610SB	221
<u>424BT</u>		<u>4325YZ</u>		4424G-38-112		<u>4485-5G</u>		<u>4620</u>	
<u>424SS</u>	49	<u>436</u>		4424G-38-3	-	<u>4485G</u>		<u>4620-316</u>	
43		<u>436B</u> 436BSS		<u>4425</u> 4425G		<u>448B</u> 448BCC		<u>4620G</u> 4620G-HD	
4305-3		436BT		4425G-2		448BSS		4620SB	
<u>4310</u>	-	436SS		4425G-3		448BT		4630	
4310-1.5		<u>4375G</u>		4425G-312	218	448SS	49	<u>4631</u>	221
<u>4310-1.75</u>		<u>4375G-10</u>		<u>4425G-4</u>		<u>4490</u>		<u>4650</u>	
<u>4310-10</u>				4425SB		<u>4490-134</u>		<u>4650G</u>	
<u>4310-12</u>		<u>4375G-13</u> <u>4375G-15</u>		<u>4426</u> 4426-316		<u>4491</u> 4492		<u>4651</u> 4660	
<u>4310-15</u> 4310-16		4375G-18		4427		<u>4492</u>		4660G	
<u>4310-18</u>		4375G-24		4427-KIT		4494		4661	
4310-24		4375G-36	224	4427SB	217	<u>4495</u>	219	<u>4670</u>	221
<u>4310-3</u>		<u>4375G-6</u>		<u>4451</u>		<u>4496</u>		<u>4670G</u>	
<u>4310-36</u>	225	<u>4375G-8</u>		4453		<u>4497</u>		<u>4675G</u>	
<u>4310-6</u>		<u>4380-72</u> 4380G		<u>4453G-A325</u> 4454		<u>4498</u> 4499		<u>4680</u> 4680G	
<u>4310-7</u> 4310-9		<u>4380G-13</u>		<u>4454-3</u>		<u>4499</u> 4499-2		<u>4681G</u>	
4310G-10		4380G-22		4454G		4499-2.5SG		4699	
<u>4310G-12</u>		4380G-24		4454G-6	218	4499-2.5SG-KIT		47	
<u>4310G-120</u>	224	<u>4380G-28</u>		<u>4455</u>		<u>4499-2G</u>			
<u>4310G-15</u>		<u>4380G-36</u>		<u>4455G</u>	-	<u>4499-2G-50</u>		<u>4709PB</u>	
<u>4310G-18</u>		<u>4380G-44</u> 4380G-72		<u>4456</u>	217	<u>4499-2G-KIT</u> 4499-2SG		<u>4710</u>	
<u>4310G-24</u> <u>4310G-312</u>		4380G-9		<u>4456G</u>		4499-2SG-KIT		<u>4710SB</u> 4711	
<u>4310G-36</u>	224 224	<u>4381G-12</u>		4458G		4499-3G		4711-112	
4310G-4			224	4459-412	217	4499-3G-50	220	<u>4714</u>	-
4310G-6	224	<u>4381G-18</u>		<u>4459G</u>	-	<u>4499-3G-KIT</u>		4714SB	
<u>4310G-612</u>		<u>4381G-24</u>		<u>4466</u>		<u>4499-3SG</u>		<u>4715</u>	
<u>4310G-9</u>		<u>4381G-30</u> 4381G-36		<u>4466G-11-5</u>		<u>4499-3SG-KIT</u> 4499-4		<u>4715PB</u>	
<u>4312</u> 4312-12		<u>4382G-12</u>		4467G-112		<u>4499-4</u> G		<u>4718</u> 4719-12-916	
4312-12				4467G-2		<u>4499-4G-50</u>		472	
4312-24		44		4467G-212		4499-4G-KIT		<u>4720</u>	
<u>4312-36</u>	223	<u>4400</u>		4467G-214		<u>4499-5G</u>		<u>4720-316</u>	
<u>4312-6</u>		<u>4400-14-1</u>		4467G-234	-	<u>4499-5G-50</u>		<u>4720BR</u>	
<u>4312-9</u>		<u>4400-2</u>		<u>4467G-4</u>	218 218	<u>4499-5G-KIT</u> 4499-7G		<u>4720FG</u> 4720G	-
<u>4313</u> 4314		<u>4400-5</u> 4400-516-12		4469-34x1	-	<u>4499-8G</u>		4720G	
<u>4314-4.5</u>	-	4400-516-38		4470G		4499-8G-KIT		4721	
<u>4315</u>		<u>4400-6</u>		4471G	218	4499G	220	<u>4721-114</u>	
<u>4315-1.63</u>		<u>4400-7</u>		<u>4472G</u>		<u>4499G-1</u>		<u>4722</u>	
<u>4315-12</u>		<u>4400-8</u>		<u>4472G-434</u>		<u>4499G-50</u>		<u>4724</u>	
<u>4315-15</u>		<u>4400-9</u> 4401		<u>4473G-1X234</u> <u>4473G-1X3</u>		<u>4499G-KIT</u>		<u>4724G</u> 4724SB	
<u>4315-18</u> 4315-24		<u>4401</u>		4473G-1X314		4 5		4725	
4315-3		<u>4402G</u>		4473G-78X3		4500-6114		<u>4727</u>	
<u>4315-30</u>	225	4403	217	4473G-78x312	218	<u>4500-8212</u>	227	<u>4728</u>	228
<u>4315-36</u>		<u>4403-1</u>		4474G-114X334		<u>4500-83</u>		<u>472B</u>	
<u>4315-4</u>		<u>4403-1-28</u>		<u>4477</u> 4477-1034		<u>4510</u>		<u>472B-3WH</u>	
<u>4315-4.5</u> 4315-42		<u>4403-KIT</u> <u>4404</u>		<u>4477-1034</u>		<u>4512</u> 4512-2		<u>4730</u> <u>4731</u>	
<u>4315-5</u>		<u>4404SB</u>		4477-1G		4512-SW		<u>4732</u>	
<u>4315-6</u>		4405		4477-1G-50		<u>4513</u>		<u>4734</u>	
<u>4315-9</u>		<u>4406</u>	217	4477-1G-KIT		<u>4514</u>		<u>4750</u>	
<u>4315YZ</u>		4406-3-BULK		<u>4477-2.5G</u>		<u>4515</u>		<u>4750G</u>	
<u>4320</u>		<u>4406-4-BULK</u>		<u>4477-2.5G-50</u> <u>4477-2.5G-KIT</u>		<u>4515-1</u>		<u>4751</u>	
<u>4320-12</u> 4320-18		<u>4407</u> <u>4410</u>		<u>4477-2.5G-KIT</u> <u>4477-2G</u>		<u>4517</u> <u>4518</u>		<u>4751-3</u> <u>4751-30</u>	
<u>4320-18</u>		<u>4410</u>				<u>4518</u>		<u>4751-30</u>	
<u>4320-30</u>		<u>4412</u>		4477-2G-KIT		<u>4520</u>		<u>4751-60</u>	
<u>4320-36</u>	223	<u>4412-1</u>	217		221	<u>4520-PH</u>	227	<u>4751-90</u>	229
<u>4320-4</u>		4412-1-316		<u>4477-3G</u>		<u>4522</u>		<u>4751G</u>	
<u>4320-6</u>		<u>4413</u>		<u>4477-3G-50</u> <u>4477-3G-KIT</u>		<u>4524</u> 45PLUSF20		<u>4753-12</u> 4753-14	
<u>4320-9</u> 4325		<u>4414-BULK</u> <u>4415-BULK</u>		<u>4477-3G-KIT</u>			182	<u>4753-14</u> <u>4753-38</u>	
4325-12		4416-BULK		<u>4477G</u>		46		<u>4753-516</u>	
<u>4325-18</u>		<u>4417</u>		4477G-50		<u>460</u>	47	<u>4754</u>	
4325-24	225	4418-BULK		<u>4477G-KIT</u>		<u>4600-12</u>	221	<u>4754G</u>	
<u>4325-6</u>	225	<u>4420</u>	217	<u>448</u>	47	4600-12-BULK	221	<u>4755</u>	228



P:800.950.7960 | sales@allGfab.com

4757		4890-1212G		5055-Grav		5210-112		5220-2-36	
4758		4890-129G	-	5055-White		5210-114		5220-3	
4759		4890-3412G		5056-PRIMER		<u>5210-12</u>		<u>5220-34</u>	
4759-38		4890-349G		5056-PRIMER-GAL		<u>5210-2</u>		<u>5220-4</u>	
4760		<u>4890-5812G</u>		5056-PRIMER-UP		<u>5210-212</u>		<u>5220-4</u>	
<u>4760G</u>		4890-589G		5057-AP-WHITE	-	<u>5210-3</u>		<u>5220-8</u>	
4761G									
				5057-WB-S-20		<u>5210-34</u>		<u>5221-1</u>	
<u>4764</u>		<u>4891-34G-BP</u>		<u>5059-USP</u>		<u>5210-4</u>		<u>5221-112</u>	
<u>4764G</u>		4891-38G-SPIM		<u>5060</u>		<u>5211-1</u>		<u>5221-114</u>	
<u>4770</u>		<u>4891-58G-BP</u>		5060-GRAY		<u>5211-112</u>		<u>5221-12</u>	
<u>4770G</u>		<u>4892-12G</u>		5065-BRONZE	251	<u>5211-114</u>		<u>5221-2</u>	
<u>4774</u>		<u>4892-1G</u>	233	<u>5065-TAN</u>	251	<u>5211-12</u>	195	<u>5221-3</u>	195
<u>4774G</u>	228	<u>4892-34G</u>		5072-BLACK	251	<u>5211-2</u>	195	<u>5221-34</u>	195
<u>4780G</u>	227	4892-38G	233	5072-BRONZE	251	5211-212	195	5221-4	195
4781	228	4892-58G		5072-GRAY	251	5211-3	195	5223-CPL-1	200
4784G		4892-78G		5072-REDWOOD		5211-34		5223-CPL-12	
<u>4785G</u>		<u>4893-12G</u>		5072-STONE		5211-4.		5223-CPL-34	
_		4893-34G		5072-TAN		<u>5213-1</u>		5223-CTCPL-112	
48		4893-58G		5072-WHITE		<u>5213-112</u>		5223-CTCPL-114	
<u>480-3D</u>	00	4894-12G	-	5073-11FC-WHITE		<u>5213-114</u>		<u>5223-CTCPL-2</u>	
480-3D-SPDee		4894-34G		5073-1CSL-GRAY		<u>5213-14</u>		5223-CTCPL-212	
<u>4805</u>		<u>4894-38G</u>		5073-GRAY	251	<u>5213-2</u>		5223-CTCPL-3	
<u>4806</u>		<u>4894-58G</u>		5073-WHITE		<u>5213-3</u>		5223-CTCPL-312	
<u>4810-1</u>		49		5074-BLACK		<u>5213-34</u>		<u>5223-CTCPL-4</u>	
<u>4810-1012-1</u>				<u>5075</u>		<u>5213-4</u>		<u>5223-EMT-1</u>	
<u>4810-68-34</u>		<u>490-105-228</u>		<u>5082</u>		<u>5214-1</u>		<u>5223-EMT-112</u>	
<u>4810-810-78</u>		<u>490-115-228</u>		<u>5087</u>		<u>5214-112</u>		<u>5223-EMT-114</u>	
<u>4812</u>	231	<u>490-20-168</u>	50	<u>5095-10.1</u>	249	<u>5214-114</u>		<u>5223-EMT-12</u>	
<u>4819</u>	230	<u>490-20-228</u>		51		<u>5214-12</u>	196	<u>5223-EMT-2</u>	
<u>4819-1</u>	230	<u>490-30-168</u>				<u>5214-2</u>	196	5223-EMT-212	199
4819-138	231	490-30-228	50	<u>510B</u>	46	<u>5214-2-N</u>	196	5223-EMT-2-90	200
4820	230	490-40-168	50	<u>5110-112B</u>		5214-3		5223-EMT-3	199
4820HD		490-40-228		<u>5110-112C</u>		5214-34		5223-EMT-312	
4821		490-4-228.		5110-112G		5214-4		5223-EMT-34	
<u>4822</u>		490-50-168		<u>5110-12B</u>		<u>5215-1</u>		5223-EMT-3-45	
4822-12512		490-50-228		<u>5110-12B-4</u>		<u>5215-112</u>		5223-EMT-3-90	
<u>4822-12512-KIT</u>		490-60-168		<u>5110-12C</u>	015	<u>5215-114</u>		5223-EMT-4	
						<u>5215-12</u>		5223-EMT-4-90	
<u>4822-334</u>		<u>490-60-228</u>		<u>5110-12C-4</u>		<u>5215-12</u>			
4822-34512CS		<u>490-65-228</u>		<u>5110-12G</u>	215			<u>5225-C-112</u>	
<u>4830</u>		<u>490-75-228</u>		<u>5110-14C</u>		<u>5215-3</u>		<u>5225-LB-1</u>	
<u>4830HD</u>		<u>490-85-228</u>		<u>5110-14C-4</u>		<u>5215-34</u>		<u>5225-LB-112</u>	
<u>4830-KIT</u>		<u>490-9</u>		<u>5110-1B</u>		<u>5215-4</u>		<u>5225-LB-114</u>	
<u>4831</u>		<u>490-91</u>		<u>5110-1B-4</u>		<u>5216-1</u>		<u>5225-LB-2</u>	
<u>4832</u>	230	<u>490-92</u>		<u>5110-1C</u>		<u>5216-112</u>		<u>5225-LB-3</u>	197
<u>4832-1</u>	230	<u>490-95-228</u>	50	<u>5110-1G</u>	215	<u>5216-114</u>	196	<u>5225-LB-4</u>	197
4832HD-WA-6	231	490-MO	50	<u>5110-34B</u>	215	<u>5216-114-80</u>	196	<u>5225-LL-1</u>	197
4837		4910		<u>5110-34B-4</u>		5216-12		5226M-34-100	200
4838		491-60-228		<u>5110-34C</u>		5216-1-80		<u>5227-12</u>	
4840		492-25-168		5110-34C-4		5216-2		5227-12-90	
484B		<u>492-25-228</u>	50	<u>5110-34G</u>	215	<u>5216-212</u>		<u>5227-12-SC</u>	
<u>4850-6</u>		496B		<u>5110-38B</u>	215	<u>5216-2-24</u>		<u>5227-38-100</u>	
<u>4851</u>	230	<u>+50D</u>	+0	5110-38B-4		<u>5216-2-36</u>	196	5228-112-O-500	
<u>4857</u>		5			-	<u>5216-2-36-80</u>		5228-112-O-750	
		5		<u>5110-38C</u>					
<u>4870</u>		50		<u>5110-38C-4</u>		<u>5216-2-80</u> 5216-3		<u>5228-112-W-500</u>	
<u>4885-14G</u>				<u>5110-38G</u>				<u>5228-114-0</u>	
<u>4885-20GT</u>		<u>5003</u>		<u>5110-38G-4</u>		<u>5216-3-24</u>		<u>5228-114-O-50</u>	
<u>4885-21G</u>		<u>5009</u>		<u>5112</u>		<u>5216-3-36</u>		<u>5228-34-O</u>	
<u>4885-50GT</u>		<u>500-FH</u>		<u>5116</u>		<u>5216-3-36-80</u>		<u>524</u>	
<u>4885HM-28</u>		500PLUSF20	182	<u>512</u>		<u>5216-34</u>		<u>524B</u>	
<u>4886-12G</u>		<u>500-SB</u>	52	<u>5120</u>		<u>5216-3-80</u>		<u>524BSS</u>	
<u>4886-38G</u>		<u>5010</u>		<u>5120B</u>		<u>5216-4</u>		<u>5255-12X12X6</u>	
<u>4886-58G</u>		<u>5011</u>		5120CC-18R		<u>5216-4-24</u>		<u>5255-12X12X8</u>	
<u>4886-716G</u>	86	5020	251	5120CC-30R	51	<u>5216-4-36</u>	196	<u>5255-6X6X6</u>	203
<u>4886-78G</u>	86	5021		5120CC-45B	51	<u>5216-4-36-80</u>	196	5255-MNT-KIT	203
4888-12-112HDG	233	5022		<u>512B</u>	46	<u>5216-6</u>	196	<u>5270-112-LR</u>	198
4889-1210G		<u>5022</u>		<u>518</u>		<u>5217-112</u>		<u>5270-112-PB</u>	
4889-1212G	233	<u>5030-S10</u>		518B		5217-112114	197	5270-112-SS-1HS	198
<u>4889-126G</u>				518BSS		<u>5217-1141</u>		5270-114-LR	
<u>4889-128G</u>		<u>5031</u>				<u>5217-134</u>		<u>5270-114-PB</u>	
<u>4889-3410G</u>		<u>5041-12B</u>		52		5217-32		<u>5270-12-2HS</u>	
4889-3412G		<u>5050</u>		5202-1.5	41	<u>5217-52</u>		<u>5270-1-2HS</u>	
4889-3415G		<u>5050-105KK</u>				<u>5217-45</u>		5270-12-LR	
		<u>5050-CF</u>		<u>5202-2</u>					
<u>4889-3418G</u>		<u>5050-QD3</u>		<u>5202-2.5</u>		<u>5220-112</u>		<u>5270-12-PB</u>	
<u>4889-3424G</u>		<u>5050-TB8</u>		<u>5202-3</u>		<u>5220-1-12</u>		5270-12-SS-1HS	
<u>4889-346G</u>	233	<u>5053</u>		<u>5202-3.5</u>		<u>5220-114</u>		<u>5270-12-SS-2HS</u>	
<u>4889-348G</u>		5054-ALMOND		<u>5202-4</u>		<u>5220-12</u>		<u>5270-1-GB</u>	
<u>4889-5812G</u>		5054-BLACK	250	<u>5202-4S</u>		<u>5220-2</u>		<u>5270-1-LR</u>	
<u>4889-5815G</u>			250	<u>5202-BALL-2.5</u>		<u>5220-2-12</u>		<u>5270-1-PB</u>	
<u>4889-5818G</u>		5054-GRAY	250	<u>5208</u>		<u>5220-2-18</u>		<u>5270-1-SS-1HS</u>	
<u>4889-586G</u>	233	5054-WHITE		<u>5209</u>		<u>5220-2-24</u>		<u>5270-212-LR</u>	
<u>4889-588G</u>	233	5055-Black		<u>5210-1</u>	197	<u>5220-2-28</u>	195	<u>5270-212-PB</u>	199

P: 800.950.7960 | sales@allGfab.com

5270-2-1HS	100	5330-322-18	204	5382-10		5403-825-1-1/8	071	5543	070
<u>5270-2-2HS</u>		5330-351-6D		5382-10 5382-10D			271	<u>5543</u> -EX	
5270-2-GB		5330-351-6M		<u>5382-6</u>		<u>5403-825-1-3/8</u>		<u>5550-1024</u>	
5270-2-LR		5330-351-8M		5382-8		5403-825-2-1/4		5550-1032	-
5270-2-PB		5330-39661		5382-CSW-16		5403-825-3/4		5550-1224	
<u>5270-2-WH</u>	199	<u>5330-451-10D</u>		<u>5387-9</u>	281	<u>5403-825-7/8</u>	271	<u>5550-632</u>	278
<u>5270-3-1HS</u>	198	<u>5330-451-10M</u>		5387-CC-11	281	<u>5403-8PC</u>	271	<u>5550-832</u>	278
<u>5270-3-2HS</u>		<u>5330-864</u>		5387-CC-18SP	281	5403-MNRL-38		<u>5552</u>	
<u>5270-34-1HS</u>		<u>5330-865</u>		<u>5387-CC-6</u>		<u>5403-MNRL-716</u>		<u>5552-EXT</u>	
<u>5270-34-2HS</u>		<u>5330-9753-11C</u>		5387-SAC-512		5403-MNRLBIT-14		<u>5553</u>	-
<u>5270-34-LR</u>		5330-FL2AAF		<u>5388</u>		<u>5403-PDB-14</u>		<u>5554</u>	
<u>5270-34-PB</u>		<u>5330-G3</u>		<u>5390</u>		<u>5403-PDB-14278</u>		<u>5556</u>	-
<u>5270-34-SS-1HS</u> 5270-34-SS-2HS		<u>5330-KP1022D</u>	-	<u>5391</u>		<u>5420</u> 5422	-	<u>5557</u>	
5270-34-55-2H5 5270-3-GB		<u>5331</u> 5333-HANDLE		<u>5392</u> 5393		<u>5422</u> 5423		<u>5558</u> 5570	-
5270-3-LR		5333-HEAD		<u>5394</u>		<u>5425</u>		<u>5570</u>	
5270-3-PB		5334		<u>5395</u>		<u>5424</u> 5425		<u>5572</u>	
5270-3-WH		<u>5334-D</u>		5396		<u>5426</u>		<u>5572</u>	
5270-4-GB		5334-FUNNEL		5396-1		<u>5427</u>		<u>5580</u>	
5270-4-LR		5334-G		5396-2		5428		5580-1716	
5270-4-PB				5396-3	-	5432-12-12		5590	
5270-4-WH		5335	270	5396-6PK		5432-12-716		5591	278
5270-6-LR.	198	<u>5336</u>		5396-CP	252	5441-34AR-6	277	<u>5592</u>	278
5270-6-PB	199	<u>5337</u>		5396-RS-20	253	<u>5442</u>	274	<u>5599-1116x1</u>	272
E		<u>5338</u>		<u>5396-TS-15</u>	253	<u>5444</u>	274	<u>5599-112x1</u>	272
5 <b>3</b>		<u>5339</u>		5396-VELCRO	253	<u>5446</u>		<u>5599-112x2</u>	
<u>5300</u>		<u>5340</u>		5396-VELCRO-75		<u>5448</u>	·····	<u>5599-11316x2</u>	
<u>5301</u>		<u>5340-1</u>	-	5396-WINDER		<u>5449</u>		<u>5599-114x1</u>	
5303-CTB-21		<u>5341-L-9</u>		<u>5397</u>		<u>5452</u>		<u>5599-114x2</u>	
<u>5307</u>		<u>5341-LJ-10</u>		<u>5397-E2</u>		<u>5453-24</u>		<u>5599-118x1</u>	
<u>5309</u>		<u>5341-NN-65</u>		<u>5398</u>		<u>5454</u>		<u>5599-118x2</u>	
<u>5309-6</u>		<u>5341-TG-10</u>		<u>5399-1</u>		<u>5456</u>		<u>5599-12x1</u>	
<u>5309-HPH-14</u>		<u>5342</u>		<u>5399-2</u>	-	<u>5458</u>		<u>5599-1316x1</u>	
<u>5311</u>		<u>5343</u>		<u>5399-3</u>	-	<u>5459-DDKIT-1-68</u> 5460		<u>5599-1316x2</u> 5599-138x1	
<u>5312</u> 5313		<u>5345</u> 5346-LG		<u>5399-4</u> 5399-5		<u>5460</u> 5462		<u>5599-138x1</u>	
<u>5313</u> <u>5313-HOSE</u>		<u>5346-LG</u> 5346-SM		<u>5399-5</u>		<u>5462</u>		5599-150x2	
5315		<u>5349</u>		<u>5399-L</u> -13		<u>5464</u>		5599-1516x2	
<u>5315</u>		<u>5351-10</u>		5399-L-9.		<u>5466</u>	-	5599-158x1	
<u>5318</u>		<u>5351-8</u>				<u>5468</u>	-	5599-158x2	
5318-TABLE		<u>5351-CTP</u>		54		5469		<u>5599-1PIN</u>	
5320-18V-6PC		<u>5351-EB</u>		5400-1116	275	<u>5470</u>	273	5599-1PP	
5320-18V-KIT	267	<u>5351-LTB</u>	242	5400-1132	275	<u>5471</u>	273	<u>5599-1x1</u>	272
5320-AVTRH-DE		<u>5351-WB</u>	242	<u>5400-12</u>		<u>5472</u>		<u>5599-1x2</u>	
5320-AVTRH-FILT	268	<u>5354-8</u>		<u>5400-1732</u>	275	<u>5473</u>		<u>5599-2PIN</u>	
5320-BATTERY		<u>5355</u>		<u>5400-1932</u>	-	<u>5474</u>		<u>5599-34x1</u>	
<u>5320-BS</u>		<u>5355-6</u>	-	<u>5400-2764</u>		<u>5475</u>		<u>5599-34x2</u>	
<u>5320-CD</u>		<u>5356-2-4</u>	-	<u>5400-516</u>		<u>5477</u>	-	<u>5599-58x1</u>	
5320-CDH		<u>5358</u>		<u>5400-716</u>		<u>5478</u>		<u>5599-58x2</u>	
5320-CDHD		<u>5359</u>		<u>5400-916</u>		<u>5479-34-8</u>	-	<u>5599-716x1</u>	
5320-CHARGER		<u>536</u> <u>5360</u>		<u>5400-F-234</u> <u>5401-1132x434</u>		<u>548</u> <u>5480</u>		<u>5599-716x2</u> 5599-78x1	
<u>5320-CS</u>		<u>5360-AC-15</u>		<u>5401-1132x434</u>		<u>5482</u>		<u>5599-78x2</u>	
<u>5320-FL</u> 5320-ID		<u>5360-BP-18</u>		5401-1332x514		<u>5489-15-78-138</u>		5599-916x1	
<u>5320-LXT1RH-DE</u>		<u>5360-FC-18</u>		<u>5401-1364x358</u>		<u>5489-316-78</u>			
<u>5320-RH</u>		<u>5360-GRD</u>		5401-14x4		5489-34-138		56	
5320-RH-KIT		5361-FC-18		5401-16-38		548B		<u>560</u>	
5320-RS		<u>5361-GRD</u>		5401-18x234		<u>548B-3</u>		<u>5600</u>	
<u>5321</u>		5362-GRD		5401-2764x538		548B-3WH	49	5600-2	
<u>5321-FRP</u>		<u>5363</u>		<u>5401-316x312</u>		<u>548BSS</u>		<u>5600-20</u>	
<u>5321-MRP</u>	291	<u>5365-1100W</u>	269	5401-364x134		<u>548BT</u>	46	5600-BRACKET	
<u>5322</u>		<u>5365-H-1000W</u>		<u>5401-38x5</u>		<u>5490</u>	276	<u>5600-SIGN</u>	257
<u>5323</u>		<u>5365-H-2000W</u>	269	<u>5401-516x412</u>	273	<u>5491</u>	276	<u>5602-12-6T</u>	271
<u>5324</u>		<u>5366</u>		<u>5401-532x318</u>		<u>5492</u>		<u>5602-353-156</u>	
<u>5325</u>		<u>5366-12x4</u>		<u>5401-716x512</u>		<u>5493</u>		<u>5602-353-656</u>	
<u>5326</u>		<u>5366-MAG-16</u>		<u>5401-732x334</u>		<u>5494</u>	276	<u>5602-353-956</u>	
<u>5327</u>		<u>5367</u>		<u>5401-932x414</u>		55		<u>5602-6-6T</u>	
<u>5328</u>		<u>5367-RM</u>		<u>5403-112</u>			070	<u>5603-353-123</u>	
<u>5330-153-15C</u>		<u>5368</u>		<u>5403-114</u>		<u>5520</u>		<u>5603-353-614</u>	
<u>5330-153-21C</u> 5330-153-22C		<u>5369</u> <u>536B</u>		<u>5403-118</u>		<u>5521</u>		<u>5603-353-814</u> 5603-6-14T	
<u>5330-153-220</u> 5330-153-2C		536BSS		<u>5403-1316</u> 5403-134	271	<u>5522</u> 5523		<u>5603-6-141</u> 5603-6-18T	
<u>5330-153-20</u>		<u>5370-GRD</u>		<u>5403-134</u>		<u>5523</u>		<u>5603-6-24T</u>	
<u>5330-153-35C</u>		<u>5370-GRD</u>		<u>5403-138</u>		<u>5525</u>		<u>5603-8-241</u> 5603-8-10T	
<u>5330-153-55C</u>		<u>5373</u>		<u>5403-2</u>		<u>5527</u>		<u>5603-8-101</u>	
<u>5330-153-53C</u>		<u>5374</u>		<u>5403-34</u>		<u>5531</u>		<u>5603-8-18T</u>	
5330-15372		5375		<u>5403-37155</u>		<u>5532</u>		560B	
<u>5330-1940</u>		5376-AIW-38B		5403-37156		<u>5533</u>		<u>5610</u>	
<u>5330-253-1C</u>		<u>5380-1</u>		<u>5403-38526</u>		<u>5535</u>		<u>5610-12354-18</u>	
<u>5330-258-13</u>		<u>5381</u>		<u>5403-78</u>	271	<u>5537</u>		<u>5610-3</u>	
<u>5330-322-13</u>	284	<u>5381-18</u>		<u>5403-825-1-1/2</u>	271	<u>5539</u>	278	<u>5614-12-18</u>	284



## **Part Index**

P:800.950.7960 | sales@allGfab.com

5614-301A	004	5703-25	201	5750-ORANGE	011	5779-25B	040	5050 101010	001
<u>5614-501A</u>								<u>5950-181818</u>	
		<u>5703-50</u>		<u>5750-RED</u>		<u>5779-8B</u>		<u>5950-181818-THWBB</u>	
<u>5614-FHD</u>		<u>5704</u>		<u>5750-RED100</u>		<u>5779-RMC</u>	-	<u>5950-1818-WBB</u>	
<u>561CC</u>		<u>5705</u>		<u>5750-RWT-112</u>		<u>5779-TTM-RED</u>		<u>5950-212512-LB</u>	
<u>5620-14</u>		<u>5705-1</u>		<u>5750-SF-2</u>	213	<u>5780-FG</u>	269	<u>5950-242412</u>	
<u>5620-4</u>		<u>5706-1</u>		<u>5750-SF-34</u>	213	<u>5780-LK</u>	269	5950-242412-THWBB	201
<u>5620-7</u>	270	<u>5707</u>	246	5750-SFTYYEL	265	<u>5780-OF</u>	269	<u>5950-24248</u>	201
<u>5630-714-24</u>	270	5708	244	5750-STA-1-4	265	5780-OUT-NW	269	5950-24248-THWBB	201
5643-7		5708-AP50		5750-TEFLON		5780-PT		5950-2424-WBB	
5644-1		5709		5750-TT		5780-WP		5950-303012	
5644-2		<u>5710</u>		<u>5750-VIO100</u>		5781-16.		5950-303012-THWBB	
<u>5644-3</u>		<u>5711</u>		5750-VIOLET		<u>5781-20</u>		5950-3030-WBB	
<u>5647</u>		<u>5711</u>				<u>5781-20</u>			
				<u>5750-WH100</u>				<u>5950-303612</u>	
<u>5649-14</u>		<u>5713</u>		<u>5750-WHITE</u>		<u>5781-40</u>		<u>5950-303612-THWBB</u>	
<u>5650-CG</u>		<u>5713-CP</u>		<u>5750-WHITE-2</u>		5781-SAFETY-EXT		5950-303618-THWBB	
<u>5650-FG</u>		5715-ATBCL1		<u>5750-YEL100</u>		<u>5782-12</u>		<u>5950-3036-WBB</u>	
<u>5650-MG</u>		<u>5715-ATBCL2</u>		<u>5750-YELLOW</u>		<u>5782-6</u>		<u>5950-307-SB</u>	
<u>5662</u>	270	<u>5715-DOLLY</u>	290	<u>5751</u>	211	<u>5782-8</u>	269	<u>5950-363612</u>	201
<b>D-</b>		5715-DRIVER	283	<u>5751-1814</u>	211	<u>5786</u>	248	5950-363612-THWBB	201
5 7		5715-RT	290	5751-316112	211	5791-12	192	5950-363618-THWBB	201
5700	257	5715-STAND		5751-38316		5796-XL		5950-3636-WBB	
5702-100LIFELINE		5715-TLP218		5752-20-40		5797		5950-364812	
5702-20RELIFELINE	263	5716		5753		5799		5950-364812-THWBB	
5702-33RELIFELINE	200	<u>5719-3</u>		<u>5757-9</u>				5950-3648-WBB	
5702-50LIFELINE		<u>572</u>		<u>5758</u>		58		<u>5950-484812</u>	
		<u>572</u> 5721				5800-WM-2412		<u>5950-484812-THWBB</u>	
	263			<u>5759-2</u>					
<u>5702-BAP-31214</u>		<u>5722-319SS</u>		5759-BLANK		5805-COBALT		<u>5950-484816</u>	
<u>5702-BB</u>	254	<u>5722-37SS</u>		<u>5759-FIBER</u>		5805-EMERALD		<u>5950-484816-THWBB</u>	
5702-BB-DS-allG		<u>572B</u>		<u>5760-358-13L</u>		<u>5805-RUBY</u>		<u>5950-4848-WBB</u>	
<u>5702-CA-34</u>	254	<u>5746</u>	216	<u>5760-358-13XL</u>	260	<u>5805-WHITE</u>	83	<u>5950-CAN-125</u>	209
5702-CAR-1	255	<u>5750-11</u>	265	<u>5760-358-14L</u>	260	5815-262	84	<u>5950-CAN-200</u>	209
5702-CAR-12	255	5750-2-PW	213	5760-358-14XL	260	5815-263	84	5950-CAN-200-LBP	209
5702-CAR-2		5750-2-ST	213	5760-358-15L	260	584B	46	5950-CORD	202
5702-CAR-214	255	5750-34-ST		5760-358-15XL		5850-12		5950-FAN	
<u>5702-CAR-34</u>		5750-3M-BLACK		5760-CG-XL		<u>5850-38</u>		5950-GUARD	
5702-CARA-78		5750-3M-BLACK100		<u>5760-CH-LG</u>		<u>5850-58</u>		5950-HUB-2	
		5750-3M-BLUE		5760-CH-MED				5950-PLH	
5702-CARS-1						<u>5860-16-12</u>			
5702-CBLSL-6		5750-3M-BLUE100		<u>5760-CH-SM</u>		<u>5860-16-12T</u>		<u>5950-TH</u>	
5702-CROSSARMSTRAP.		5750-3M-BROWN		<u>5760-CH-XL</u>		<u>5860-25-PC</u>		<u>5950-VENT</u>	
<u>5702-DWJA</u>		5750-3M-BROWN100		<u>5760-CK-LG</u>		<u>5860-27</u>		<u>5955-12x12x6</u>	
<u>5702-ETLE-L</u>		<u>5750-3M-GRAY</u>		5760-CK-MED		<u>5860-27T</u>		<u>5955-12x12x8</u>	
<u>5702-ETLE-M</u>	257	<u>5750-3M-GRAY100</u>	211	<u>5760-CLIP</u>	260	<u>5860-38-PC</u>	85	<u>5955-18x18x8</u>	202
5702-ETLE-S	257	5750-3M-GREEN	211	5760-CW-BR	258	<u>5860-48</u>	85	<u>5955-24x24x12</u>	202
5702-ETLE-XL		5750-3M-GREEN100	211	5760-FG	259	5860-48T	85	5956-12x12x120	210
5702-FBH		5750-3M-ORANGE		5760-GW3GX-LG		5860-50-PC		5956-12X12X48	
5702-FBH-SM		5750-3M-ORANGE100		5760-GW3GX-MED	258	5860-BASE-4		<u>5956-12x12x72</u>	
5702-FBH-XXL		5750-3M-RED		5760-GW3GX-SM		5860-BASE-6		5956-12x12x96	
<u>5702-FG-RT</u>	207	5750-3M-RED100		5760-GW3GX-XL		5863-30.		5956-SUPPORT	
								<u>5956-50FF0H1</u>	
5702-GB-BL		5750-3M-VIOLET		5760-WLD-LEFT		<u>5863-30T</u>			
<u>5702-HELMET</u>		5750-3M-VIOLET100		<u>5760-WLD-LG</u>		<u>5890-00069</u>		<u>596B</u>	
<u>5702-HL-100</u>		5750-3M-WHITE		<u>5761-XL-Y</u>		<u>5890-00074</u>		596BCC-3WH	
<u>5702-KP</u>	262	<u>5750-3M-WHITE100</u>	211	<u>5764</u>	260	<u>5890-304P</u>	83	<u>596CC-12R</u>	51
<u>5702-LAN</u>		5750-3M-YELLOW		<u>5764-1</u>		<u>5890-45114</u>	84	596CC-20R	
5702-LAN-126ADJ	265	5750-3M-YELLOW100		<u>5765</u>		<u>5890-501P</u>	84	<u>596CC-45B</u>	
5702-LAN-3		5750-BARRICADE		<u>5765-1</u>		<u>5890-501V1</u>	84	<u>5970-100CB</u>	
5702-LAN-6CE		5750-BDT-3	265	<u>5765-BP</u>	260	5890-515P.		<u>5970-200CB</u>	208
5702-LAN-6SH		5750-BDT-6		5765-CS		5890-548P		5970-3R	
5702-LAN-6ZSR		5750-BDT-TELE		5765-DRB		5890-560PA		<u>5970-4</u>	
5702-LAN-TB9		5750-BLACK		5765-HHV		5890-580PA	-	5970-4R	
5702-PA		5750-BLACK-2		5765-NS		5890-611SP		<u>5970-4RLB</u>	
5702-RASP-2XL		<u>5750-BLACK-75</u>		<u>5765-PCB</u>		5890-616P		<u>5970-5</u>	
5702-RASP-L	-	5750-BLK100		5765-SB		5890-667P		<u>5970-5</u> R	
		<u>5750-BLU100</u>						<u>5970-6</u>	
5702-RASP-M		<u>5750-BLUE</u>		<u>5766</u> 5766-K		<u>5890-715</u>		<u>5970-6</u> 5970-60CB	
5702-RASP-S						<u>5890-742</u>	84		
5702-RASP-XL		<u>5750-BRO100</u>		<u>5769</u>		<u>5890-743</u>		<u>5970-6R</u>	
<u>5702-RG-58114</u>		<u>5750-BROWN</u>		<u>5769-1</u>		<u>5890-9509VI</u>		<u>5970-6R-HB</u>	
<u>5702-RRA</u>	254	<u>5750-BT</u>		<u>5770-200</u>		<u>5890-9557PA</u>		<u>5970-C</u>	
<u>5702-SC-2W</u>	264	<u>5750-BUTYL</u>		<u>5770-25</u>		<u>5890-955P</u>		<u>5970-SR</u>	
5702-SH-34		<u>5750-BUTYL-50</u>	213	<u>5770-300</u>	288	<u>5890-955V1</u>	84	<u>5978-100-612ML</u>	
5702-SHINGLETIE	265	<u>5750-CS-1278</u>	212	<u>5770-RM</u>	288	<u>5890-956P</u>	84	<u>5978-100CB-2</u>	208
5702-SL-3		5750-CWP		<u>5773</u>		5890-9605P		5978-100-MCB-2	
<u>5702-SL-6</u>		5750-CWP-3M		5773-155-25A		5890-9605V1		5978-125-1224ML	207
<u>5702-SOFTSEAT</u>		<u>5750-FISH</u>		<u>5773-ECO</u>		5890-9642P		<u>5978-125-12ML</u>	
5702-SSRA-1		<u>5750-FISH-ADH</u>		<u>5775</u>		5890-968P		5978-125-24ML	
<u>5702-SSRA-1</u> <u>5702-SSRA-SS</u>		<u>5750-FISH-ADH-412</u>		<u>5776</u>		5890-9699PA		5978-125-MCB-2	
		<u>5750-GRAY</u>		<u>5776-3000</u>			04	<u>5978-125-MCB-2</u> <u>5978-15CB-1</u>	
5702-SSRA-TW						59			
5702-STINGER		<u>5750-GRAY100</u>		<u>5777</u>				<u>5978-200-12ML</u>	
<u>5702-TH-35</u>		<u>5750-GRE100</u>		<u>5778-GAL</u>		<u>5906-242410</u>		5978-200-30ML	207
5702-TOSL-3		5750-GREEN		<u>5778-QT</u>		<u>5906-242410-WBB</u>	203	5978-200-MCB-2	208
5702-WRG-38		<u>5750-MC140</u>		<u>5779-100</u>		<u>5906-363616</u>		<u>5978-20CB-1</u>	
<u>5703-100</u>	291	<u>5750-OR100</u>	211	<u>5779-150</u>	244	<u>5935</u>	210	<u>5978-20CB-2</u>	208

# For updated information, visit allGfab.com

P: 800.950.7960 | sales@all<u>Gfab.com</u>

<u>5978-20TCB</u>	208	68		7000-3812-MHO-48	97	7000-3822-5-18	99	<u>7000-3837-33-36</u>	105
<u>5978-30CB-1</u>			47	7000-3812-MHO-6		7000-3822-51-84		<u>7000-3837-5-36</u>	
<u>5978-30CB-2</u>		<u>684</u> 684B		7000-3812-MHO-66		<u>7000-3822-5-20</u>		<u>7000-3838</u>	
<u>5978-40CB-2</u>			40	7000-3812-MHO-72		7000-3822-5-24		<u>7000-3840-5-24</u>	
<u>5978-50CB-2</u> 5978-60CB-2		69		7000-3812-MHO-8 7000-3812-MHO-96		<u>7000-3822-5-26</u> 7000-3822-5-30		<u>7000-3842</u> 7000-3844	
5978-GTS-15		<u>696</u>	47	7000-3812-PF-26		7000-3822-5-36		7000-3847-10	
5978-GTS-7		<u>696B</u>	46	7000-3820-1-12		7000-3822-5-48		7000-3847-10-55	
5979-100-FD-3R		696BCC-3WH	49	7000-3820-1-20		7000-3822-5-60		7000-3847-10-82	
<u>5979-200-FD-3R</u>		7		7000-3820-NMH-1032-33		<u>7000-3822-5-72</u>		<u>7000-3852</u>	
<u>5979-DH-114</u>		1		<u>7000-3822-10-12T</u>		<u>7000-3822G-33-20</u>		<u>7000-3852-12</u>	
<u>5979-DH-2</u>		70		<u>7000-3822-1-12</u>		7000-3822G-33-20-210		<u>7000-3852-18</u>	
<u>5979-F-100-250V</u> 5979-F-200-250V		7000-2000-ARP-12	37	<u>7000-3822-1-12T</u> 7000-3822-1-18		7000-3822G-51-12 7000-3822G-51-12S		<u>7000-3853</u> 7000-3853-12	
5981-LO-112DIT		7000-2000-ARP-6		7000-3822-1-18T		7000-3822G-51-18		7000-3853-18	
		7000-2113-2		7000-3822-1-20		7000-3822G-51-20		7000-3854	
6		7000-2113-3	7	7000-3822-1-20T	109	7000-3822G-51-20S	.115	<u>7000-3854-18</u>	106
		<u>7000-2113-4</u>		<u>7000-3822-12-24T</u>		7000-3822G-51-24		<u>7000-3890</u>	106
60		<u>7000-2113-5</u>		<u>7000-3822-1-24</u>		<u>7000-3822G-51-24S</u>		74	
<u>60-105</u>	44	<u>7000-2113-6</u>		<u>7000-3822-1-24T</u>		7000-3822-MHO-12			
61		<u>7000-2120-4-5916</u> 7000-2120-6HD		<u>7000-3822-1-36</u> 7000-3822-1-36T		7000-3822-MHO-24 7000-3831-PF-26		<u>748</u>	51
		7000-2120-6HD-6HD		7000-3822-1-361		7000-3832-1-12		77	
6100-3460-ACCESSORY		7000-2164-5-10		7000-3822-1-48T		7000-3832-1-12T		771	
<u>6100-3640-150</u> <u>6100-3640-MANUAL</u>		7000-2164-7-10		7000-3822-151-18		7000-3832-1-18		772	
6100-3640-MANUAL		7000-2164-7-14		<u>7000-3822-151-18T</u>		<u>7000-3832-1-24</u>			
6100-4620-500		7000-2164-8-21	43	7000-3822-15-12T	110	7000-3832-1-36	.103	79	
6100-6416	192	7000-2164FT-38		7000-3822-15-18T		7000-3832-1-48		<u>7900</u>	254
<u>6100-6417</u>	192	<u>7000-2395-TAG</u>		<u>7000-3822-15-20T</u>		<u>7000-3832-5-10</u>		7900G-WW14-48	266
<u>6100-675</u>	192	7000-3804-1-12		<u>7000-3822-15-24T</u>		7000-3832-5-12		•	
6100-PROBE		7000-3804-19		7000-3822-15-36T		<u>7000-3832-51-24</u>		8	
6120CC-45B	51	<u>7000-3804-19-2MH</u> 7000-3804-1R-6		<u>7000-3822-15-48T</u> 7000-3822-1-6		<u>7000-3832-51-36</u> 7000-3832-51-48		81	
62		7000-3804-2MH-1032-40		7000-3822-1-60		7000-3832-5-20			
<u>624</u>	47	7000-3804-MHO-30		7000-3822-1-60T		7000-3832-5-24		<u>817-12</u>	
<u>624</u> <u>624B</u>	47	7000-3804-MHO-36		7000-3822-1R-24		7000-3832-5-48		<u>817-12-316</u> 817-12T	
	40	7000-3804-MHO-48	94	7000-3822-30-10	102	7000-3832-5-60	.104	<u>817-121</u> 817-38	
63		<u>7000-3812-1-12</u>		<u>7000-3822-3-15</u>		7000-3832G-5916-20		817-38-316	
<u>636</u>		7000-3812-1-20		<u>7000-3822-3-15T</u>		7000-3832-PF-10		817-38T	
<u>636B</u>	46	<u>7000-3812-1-24</u>		<u>7000-3822-3-19</u>		7000-3832-PF-10T		<u>817-58</u>	
		<u>7000-3812-1-36</u>		<u>7000-3822-3-19T</u>		7000-3832-PF-11		817-58T	55
64		<u>7000-3812-1R-12</u> 7000-3812-1R-30		<u>7000-3822-3-23</u> 7000-3822-3-23T		7000-3832-PF-12 7000-3832-PF-12T		<u>817-EXT</u>	55
<u>648</u>	47	7000-3812-1R-6		7000-3822-33-12		7000-3832-PF-13		83	
<u>648B</u>	46	7000-3812-33-10		7000-3822-33-12T		7000-3832-PF-14			
65		7000-3812-33-12		7000-3822-33-12TR	113	7000-3832-PF-15		<u>83</u>	
<u>6500-12</u>	10	7000-3812-33-12TR		7000-3822-33-12TRC		7000-3832-PF-16		832-12-316	
6501-DFC-158		<u>7000-3812-33-14</u>		<u>7000-3822-33-18</u>		7000-3832-PF-16-1.75		<u>832-12T</u>	
<u>6501-DFC-158A</u>		<u>7000-3812-33-16</u>		<u>7000-3822-33-18T</u>		7000-3832-PF-17		832-38	
6501-DFC-78		<u>7000-3812-33-18</u> 7000-3812-33-20		<u>7000-3822-33-20</u>		7000-3832-PF-18 7000-3832-PF-19		832-38-316	
6501-DFC-78A	18	<u>7000-3812-33-20</u> 7000-3812-33-20TR	95	<u>7000-3822-33-20T</u> 7000-3822-33-20TR	113	<u>7000-3832-PF-19</u> 7000-3832-PF-20	107	<u>832-38T</u>	56
6501-DMC-12	18	<u>7000-3812-33-201R</u> <u>7000-3812-33-24</u>		<u>7000-3822-33-20TR</u>	-	7000-3832-PF-20		<u>832-58</u>	
6501-DMC-716		<u>7000-3812-33-24TR</u>		7000-3822-33-24		7000-3832-PF-4T		<u>832-58T</u>	
6501-DMRA-12		7000-3812-33-36		7000-3822-33-24T		7000-3832-PF-5		<u>839-12</u>	
6501-DMS-12		7000-3812-33-48		7000-3822-33-24TR		7000-3832-PF-6		<u>839-12-316</u>	
6501-NFC-12 6501-NFSFC-12		7000-3812-5-10		7000-3822-33-24TRC	114	7000-3832-PF-6T		<u>839-12T</u> 839-38	
<u>6501-NMC-12</u>		<u>7000-3812-5-10T</u>		7000-3822-33-30		7000-3832-PF-7		839-38-316	
6501-NMC-LMR400		<u>7000-3812-5-12</u>		<u>7000-3822-33-36</u>		7000-3832-PF-8		839-38T	
6501-NMSFC-12		<u>7000-3812-5-12T</u> 7000-3812-5-13		<u>7000-3822-33-36T</u> 7000-3822-33-48		7000-3832-PF-8T 7000-3832-PF-9		<u>839-58</u>	
<u>652-11</u>	284	7000-3812-5-13		<u>7000-3822-33-48</u> 7000-3822-33-48T		7000-3832-PF-9T		<u>839-58T</u>	56
<u>652-22</u>		7000-3812-5-24T		<u>7000-3822-33-6</u>		<u>7000-3833-PF-10T</u>		84	
<u>652-23</u>		7000-3812-5-36		7000-3822-33-6T		7000-3833-PF-12T			
<u>652-24</u>		7000-3812-5-6		7000-3822-33-8		7000-3833-PF-14T		<u>840-12</u>	
<u>652-25</u> <u>652-26</u>		7000-3812-5-6T	108	<u>7000-3822-3-9</u>	102	7000-3833-PF-16T	.112	<u>840-12T</u> 840-38	
652-28		<u>7000-3812-5-8</u>		<u>7000-3822-3-9T</u>		7000-3833-PF-20T		<u>840-38</u> T	
<u>652-29</u>		<u>7000-3812-5-8T</u>		<u>7000-3822-4-18T</u>		7000-3833-PF-8T		<u>840-58</u>	
65PLUSF20		7000-3812-BB212-144		<u>7000-3822-4-24T</u>		7000-3833-PFD-10T		<u>840-58T</u>	56
6		<u>7000-3812-BB-MHO-144</u> 7000-3812G-5-10		<u>7000-3822-5-10</u> 7000-3822-51-12		7000-3833-PFD-14T 7000-3833-PFD-8T		840-ARB-12	
66		7000-3812G-5-10		7000-3822-51-12		7000-3835-47-12		840-ARB-38	
<u>660</u>		7000-3812G-5-6		<u>7000-3822-5-12</u>		<u>7000-3835-5-12</u>		840-ARB-58	57
<u>660B</u>		7000-3812-MHO-10		7000-3822-51-20		<u>7000-3835-5-24</u>		840BM-12	56
<u>661CC</u>		7000-3812-MHO-12	97	7000-3822-51-24	99	7000-3835-5-30		840BM-ARB-12 843-12	
67		7000-3812-MHO-120		<u>7000-3822-51-26</u>		<u>7000-3835-5-60</u>		<u>843-12</u> 843-38	
<u>672</u>	17	7000-3812-MHO-144		<u>7000-3822-51-36</u>		7000-3835-MHO-12		<u>843-58</u>	
<u>672</u>		7000-3812-MHO-20		7000-3822-51-48		7000-3835-MHO-30		<u>845-12</u>	
672BSS		7000-3812-MHO-24		<u>7000-3822-5-16</u>		<u>7000-3836-33-12</u>		<u>845-38</u>	
		<u>7000-3812-MHO-36</u> 7000-3812-MHO-4		<u>7000-3822-51-60</u> 7000-3822-51-72		<u>7000-3836-5-24</u> 7000-3836-5-48		<u>845-58</u>	58
		<u>/000-3012-101⊓U-4</u>	97	<u>1000-3022-31-72</u>	99	<u>/000-3630-3-46</u>	.105		



## **Part Index**

P:800.950.7960 | sales@allGfab.com

<u>849-12</u>		9040-HIHEAT-BL-GAL		<u>9203-15-SMOKE</u>		<u>961-10</u>		<u>A1391-114-2</u>	
<u>849-121</u> <u>849-12-SS</u>		<u>9040-HPEW</u> 9040-M		<u>9219</u> 9219-1	-	<u>961-2</u> 961-2/0		<u>A1391-212-334</u> A1391-2-212	
849-12T		<u>9040-M</u> 9040-PB6		<u>9219-1</u> 9219-WO		<u>961-2/0</u> 961-250		A1391-312-434	
<u>849-38.</u>		9040S-BLUE		922	-	<u>961-3/0</u>		A1391-34-114	
849-38T		9040S-ORANGE		9227		<u>961-500</u>		<u>A1391-412-634</u>	
849-58		9040S-BED		922T	-	961-6		A1393-34-114	
<u>849-581</u>		9040S-YELLOW		925		961-750		A14-100	
849BM-12		<u>9040-TL</u>	248	<u>925-316</u>		<u>9670-S2P</u>	242	A1410-12	
849BM-12-SS	66	9040-TRAY	248	<u>9260</u>	237	9683-allG	244	A1410-58	62
85		<u>9041-61</u>		<u>927</u>		<u>9683-IC-45B</u>		<u>A1415-12</u>	
		<u>9041-BLACK</u>		<u>927-316</u>		<u>9683-IC-45T</u>	244	<u>A1415-58</u>	
<u>85</u>		<u>9041-BLUE</u>		<u>9277</u>		99		<u>A1420-12</u>	
<u>850-12</u>		<u>9041-GALV-B</u>		<u>929-1</u>				<u>A1420-58</u>	
<u>850-38</u>		<u>9041-GALV-C</u>		<u>929-1-316</u>		<u>990</u>	141	<u>A1425-12</u>	
<u>850-58</u>		<u>9041-GALV-C-GAL</u>		<u>929-5</u>		Δ		<u>A1425-58</u>	
<u>852-12</u>		<u>9041-GREEN</u> 9041-M-ORNG		<u>929-5-316</u> 929-5LH-12		Α		<u>A1455-12</u> A1505	
<u>852-2S-12</u>		9041-M-PINK			/ 1	A1		A1505	
<u>852-2S-38</u> 852-38		9041-M-WHITE		93				A1515	
<u>852-58</u>		9041-ORANGE		9309	215	<u>A1003</u>		<u>A1520</u>	
854-12T		9041-PRIMER		<u>932</u>		<u>A1003-316</u>		A1525	
854-38T		9041-PRIMER-ETCH		<u>933</u>		<u>A1005</u>		A1535	
854-58T		9041-RED.		<u>935</u>		<u>A1005-316</u> A1008		<u>A1545</u>	
855-12T		9041-ST-YEL		<u>935</u> 935T		<u>A1008</u> A1008-316		A1547	73
<u>855-38T</u>		9041-WHITE		936		<u>A1008-316</u> A1010		<u>A1600-12</u>	63
855-58T		9041-YELLOW		936-316		A1010 A1020		<u>A1600-58</u>	
<u>858-12-114-2</u>		<u>9042-1-WHITE</u>		<u>938</u>		A1020-316		A1620-12	63
<u>858-12-2-212</u>		9042-BLUE	246		-	A1020-310		A1620-58	63
<u>858-38-114-2</u>	59	<u>9042-GREEN</u>	246	94		A1030		<u>A1625-12</u>	63
<u>858-38-2-212</u>	59	<u>9042-ORANGE</u>		<u>940</u>	70	A1110	-	A1625-58	
87		<u>9042-RED</u>		<u>940-316</u>		A1110-1		<u>A1630-12</u>	
		<u>9042-WHITE</u>		<u>940-5</u>		A1112		<u>A1630-58</u>	63
<u>87</u>	136	<u>9042-YELLOW</u>		<u>940T</u>		A1140	69	<u>A1640-1034-1234</u>	
88		<u>9045</u>		<u>9415-MT</u>		<u>A1140-316</u>	69	<u>A1640-114-2</u>	
		<u>905</u>		<u>94-2</u>		<u>A119-500</u>	44	<u>A1640-212-334</u>	
<u>88</u>	185	<u>905-2</u>		<u>944</u>		<u>A1200</u>		<u>A1640-2-212</u>	
<u>888-12</u>		<u>905-316</u>		<u>9442</u>		<u>A1201</u>	-	<u>A1640-312-434</u>	
<u>888-38</u>		<u>905T</u> 9060		9443		<u>A1209</u>		<u>A1640-34-114</u>	
<u>888-58</u>	61	<u>9060</u> 9060-14		<u>9444</u>		<u>A1240</u>		<u>A1640-412-634</u> <u>A1640-712-834</u>	
89		<u>9061</u>		<u>9445</u> 9445-1		<u>A124-500</u>		<u>A1640-834-1034</u>	
	100	<u>9090</u>		<u>9445-1</u> 9445-55		<u>A1246</u>		A1670-12	
<u>89</u>	136	9090-RX1200		<u>9445-55</u> 9446		<u>A1248</u>		<u>A1670-58</u>	
9		<u>90PLUSF20</u>		<u>9440</u> 9447		<u>A1250</u>		A1704	
9				<u>9448</u>		<u>A1260</u> A1270		<u>A1705</u>	
90		91		9449		A1270		A1709	
	67	910	68	9450		A1279		A1710	
<u>900</u> 900-1		<u>91-12</u>	136	9451		A128-500		<u>A1710-1</u>	
<u>900-2</u>		<u>91-2</u>		<u>9452</u>		A1310		<u>A1715</u>	
<u>900-2</u> T	07	<u>91-2-20GA</u>		<u>9455</u>	240	A1330		<u>A1715-1</u>	
900T	67	<u>9129</u>		<u>9458</u>		A1331	61	<u>A1730</u>	
<u>901</u>		<u>9129-1</u>		<u>9458-CONE</u>		<u>A1332</u>	61	<u>A1751-1</u>	
<u>901G</u>		<u>9129-18-RED</u>		<u>9458-FENCE</u>	-	<u>A1334</u>		<u>A1752-1</u>	
<u>901GT</u>		<u>9129-B</u>		<u>9458-PFM-RY</u>		<u>A1372</u>		<u>A1775</u>	
<u>901T</u>	142	<u>91-3</u>		<u>9458-TCC-OW</u>		<u>A1373</u>		<u>A1815</u>	
<u>902</u>		<u>91-3-20GA</u>		<u>9458-TCCRB-30</u>		<u>A1374</u>		<u>A1840</u> <u>A1850</u>	
<u>902-316</u>		<u>91-4</u> 91-4-20GA		<u>9459</u> 9460		<u>A1380-114-2</u>		<u>A1850</u> <u>A1920</u>	
<u>9028-1</u>		<u>91-4-20GA</u> 91-6		<u>9460</u> 9480		<u>A1380-212-334</u>		<u>A1930-12-12</u>	
<u>9028-12</u>		91-6-24GA		<u>9487-ATC</u>		<u>A1380-2-212</u>		<u>A1930-12-58</u>	
<u>9028-14</u>		<u>917</u>		<u>9487-ATC</u> 9487-ATM		<u>A1380-312-434</u> A1380-34-114		A1930-58-58	
<u>9028-156</u>		<u>917-1</u>		9487-GM-BLK		<u>A1380-34-114</u> <u>A1380-412-634</u>		A1950-12-12	
<u>9028-24</u>		917-316		<u> </u>		A1390-1034-1234		A1950-12-58	
<u>9028-36</u>		9175		9490-OSHA		<u>A1390-1034-1234-316</u>	150	A1950-58-12	
<u>9028-72</u> 9029ZPS-516		9182-PTJ	248	9490-OSHA-SP		A1390-114-2		<u>A1950-58-58</u>	55
<u>90292F3-516</u> 902T		<u>9195</u>	253			A1390-114-2-316			
<u>9021</u> 9040-242		<u>9195-1</u>		95		<u>A1390-212-334</u>		A2	
9040-745		<u>9195-10717</u>		<u>951</u>	143	A1390-212-334-316		<u>A219-400</u>	
<u>9040-AEAP-WH</u>		<u>9195-19G-CL</u>		<u>951-2</u>		A1390-2-212		<u>A2300</u>	
9040-B2		<u>9195-37G</u>		<u>951-25</u>		A1390-2-212-316		<u>A2310</u>	64
9040-B4		<u>9195-9744</u>		<u>951-3</u>		A1390-312-434		A2310-HWKIT	
<u>9040-C4</u>		<u>9195-S</u>		<u>951-35</u>		A1390-312-434-316		<u>A2320</u>	
<u>9040-C9</u>		<u>9195-S-1</u>	253	<u>951-4</u>		<u>A1390-34-114</u>		<u>A2350</u>	
9040-CAN-1QT	248	92		<u>951-5</u>		<u>A1390-34-114-316</u>		<u>A237-400</u>	
9040-CANLID-1QT	248		000	<u>951-6</u>	-		158	<u>A2380-12</u>	
<u>9040-H4</u>		<u>9203-15-CLEAR</u>		<u>951-7</u>		<u>A1390-412-634-316</u>		<u>A2380-58</u> <u>A2385-12</u>	
<u>9040-H9</u>		<u>9203-15-CLEAR-1.5</u> 9203-15-HY-CL		<u>951-8</u>	143		158	A2385-12	
<u>9040-HH</u>		<u>9203-15-HY-CL</u> 9203-15-HY-GRY		96		<u>A1390-712-834-316</u>		A2410	
9040-HIHEAT-BLACK	248	9203-15-SIDE		960	71	<u>A1390-834-1034</u> A1390-834-1034-316		A2410HD	
			200	<u></u>	/ 1	<u></u>	158		

BRICATION

## For updated information, visit allGfab.com

**Part Index** 

309

P: 800.950.7960 | sales@allGfab.com

<u>A2425</u> 79	<u>A5780</u> 269
<u>A2450</u> 79	<u>A5805-COBALT</u> 83
<u>A2453</u> 79	A5805-EMERALD83
<u>A2460</u> 79	<u>A5805-RUBY</u> 83
<u>A2472-12</u> 80	A5805-WHITE83
<u>A2472-316</u> 80	<u>A584B</u> 48
<u>A2472-S5E</u> 80	<u>A5850-12</u> 84
<u>A2472-S5N-M</u> 80	<u>A5850-58</u> 84
<u>A2472-S5U-M</u> 80	<u>A5860-16-12</u> 85
<u>A2473-118</u> 81	<u>A5860-27</u> 85
<u>A2473-2S-118</u> 81	<u>A5860-48</u> 85
<u>A2473-2S-58</u> 81	<u>A5860-BASE-4</u> 85
<u>A2473-58</u> 81	<u>A5860-BASE-6</u> 85
<u>A2474</u> 80	<u>A5863-30</u> 85
<u>A2475</u> 80	<u>A596B</u> 48
<u>A2510</u> 78	A7
<u>A2515</u> 78	
<u>A2515-9</u> 78	<u>A772</u> 50
<u>A2515-BR-2</u> 78	
<u>A2520</u> 78	A 8
<u>A2553</u> 142	<u>A817-12</u> 55
<u>A2710</u> 67	A817-12-31655
<u>A288-500</u> 45	A817-12-3W55
	A817-12-U
A 4	A817-58
A400-BT52	A817-58-U55
A400-BT-FH52	A832-12
A400-FH52	A832-58
A400-SB	A839-12
A40-100	A839-12-316
A410	A839-58
A410B48	A840-12
A410B-S9	<u>A840-58</u>
A412	A840-ARB-12
A412B	A840-ARB-58
A412B-S951	A840-ARB-C158
A418	<u>A843-12</u>
A418B	<u>A843-12-316</u>
A418B-S9	A843-58
A424	A845-12
A424B	<u>A845-12</u>
A424B-S9	A849-12
A4320-12	<u>A849-12</u> 66
A4320-18222	<u>A849-12-SS</u> 66
A4320-18222 A4320-212222	<u>A849-12-SS</u>
A4320-18         222           A4320-212         222           A4320-224         222	A849-12-SS         66           A849-58         66           A849-581         66
A4320-18         222           A4320-212         222           A4320-24         222           A4320-24         222           A4320-30         222	A849-12-SS         66           A849-58         66           A849-581         66           A850-12         58
A4320-18         222           A4320-212         222           A4320-24         222           A4320-24         222           A4320-30         222           A4320-36         222	A849-12-SS
A4320-18         222           A4320-212         222           A4320-24         222           A4320-30         222           A4320-30         222           A4320-36         222           A4320-4         222	A849-12-SS
A4320-18         222           A4320-212         222           A4320-24         222           A4320-30         222           A4320-36         222           A4320-4         222           A4320-72         222	A849-12-SS
A4320-18         222           A4320-212         222           A4320-24         222           A4320-30         222           A4320-36         222           A4320-4         222           A4320-72         222           A4320-74         222	A849-12-SS
A4320-18         222           A4320-212         222           A4320-24         222           A4320-30         222           A4320-36         222           A4320-4         222           A4320-72         222           A4320-74         222           A4320-74         222           A4320-74         242           A436         48           A436B         48	A849-12-SS
A4320-18         222           A4320-212         222           A4320-24         222           A4320-30         222           A4320-36         222           A4320-4         222           A436         48           A436B         48           A440         48	A849-12-SS
A4320-18         222           A4320-212         222           A4320-24         222           A4320-30         222           A4320-36         222           A4320-4         222           A4320-4         222           A4320-4         222           A4320-4         222           A4320-4         222           A4320-4         222           A4320-7         222           A436         48           A436B         48           A440         48           A448         48	A849-12-SS
A4320-18       222         A4320-212       222         A4320-24       222         A4320-30       222         A4320-36       222         A4320-4       222         A4320-72       222         A436B       48         A446       48         A448       48	A849-12-SS
A4320-18       222         A4320-212       222         A4320-212       222         A4320-30       222         A4320-30       222         A4320-36       222         A4320-4       222         A4320-72       222         A436B       48         A440       48         A448       48         A448       48         A448       48         A448       48         A4460       48	A849-12-SS
A4320-18       222         A4320-212       222         A4320-24       222         A4320-30       222         A4320-36       222         A4320-72       222         A4320-72       222         A436B       48         A448B       48         A460       48         A460       48         A460       48	A849-12-SS
A4320-18       222         A4320-212       222         A4320-212       222         A4320-30       222         A4320-36       222         A4320-72       222         A4320-72       222         A436B       48         A4436B       48         A448       48         A440       48         A448       48         A448       48         A460       48         A460       48         A460       48         A472       48	A849-12-SS
A4320-18       222         A4320-212       222         A4320-212       222         A4320-30       222         A4320-36       222         A4320-4       222         A4320-72       222         A436       48         A436       48         A4436       48         A4460       48         A448       48         A440       48         A448       48         A448       48         A460       48         A460       48         A472       48         A472       227	A849-12-SS
A4320-18.       222         A4320-212.       222         A4320-24.       222         A4320-30.       222         A4320-36.       222         A4320-4.       222         A4320-72.       222         A436B.       48         A440.       48         A448.       48         A448.       48         A448.       48         A440.       48         A448.       48         A440.       48         A440.       48         A442.       48         A442.       48         A440.       48         A448.       48         A440.       48         A448.       48         A440.       48         A440.       48         A440.       48         A440.       48         A440.       48         A448.       48         A460.       48         A440.       48         A460.       48         A470.       227         A4720.       227         A472B.       48	A849-12-SS
A4320-18.       222         A4320-212.       222         A4320-212.       222         A4320-30.       222         A4320-30.       222         A4320-4       222         A4320-72.       222         A436B.       48         A436B.       48         A448B.       48         A448B.       48         A448B.       48         A440.       48         A448B.       48         A448B.       48         A4460.       48         A460.       48         A472.       48         A472.       48         A472.       48         A472.       48         A484B.       48	A849-12-SS
A4320-18.       222         A4320-212.       222         A4320-24.       222         A4320-30.       222         A4320-36.       222         A4320-4.       222         A4320-72.       222         A436B.       48         A440.       48         A448.       48         A448.       48         A448.       48         A440.       48         A448.       48         A440.       48         A440.       48         A442.       48         A442.       48         A440.       48         A448.       48         A440.       48         A448.       48         A440.       48         A440.       48         A440.       48         A440.       48         A440.       48         A448.       48         A460.       48         A440.       48         A460.       48         A470.       227         A4720.       227         A472B.       48	A849-12-SS
A4320-18.       222         A4320-212.       222         A4320-212.       222         A4320-30.       222         A4320-36.       222         A4320-72.       222         A4320-72.       222         A436B.       48         A448B.       48         A460B.       48         A472       48         A440.       227         A460B.       48         A472       48         A460B.       48         A472       48         A446B.       48         A484B.       48	A849-12-SS
A4320-18.       222         A4320-212.       222         A4320-24.       222         A4320-30.       222         A4320-36.       222         A4320-4.       222         A4320-72.       222         A436B.       48         A4460.       48         A448B.       48         A448B.       48         A448B.       48         A448B.       48         A448B.       48         A440.       48         A448.       48         A448.       48         A448.       48         A448.       48         A448.       48         A448.       48         A440.       48         A448.       48         A448.       48         A448.       48         A472.       48         A4720.       227         A472B.       48         A484B.       48         A496B.       48         A496B.       48	A849-12-SS
A4320-18.       222         A4320-212.       222         A4320-212.       222         A4320-30.       222         A4320-36.       222         A4320-4.       222         A4320-72.       222         A436B.       48         A4460.       48         A448.       48         A472.       48         A472.       48         A472.       48         A484.       48         A496.       48         A496.       48         A496.       48         A496.       52	A849-12-SS
A4320-18.       222         A4320-212.       222         A4320-212.       222         A4320-30.       222         A4320-30.       222         A4320-30.       222         A4320-4       222         A4320-72.       222         A436B.       48         A440.       48         A440.       48         A440.       48         A440.       48         A448.       48         A440.       48         A448.       48         A448.       48         A448.       48         A448.       48         A448.       48         A460.       48         A448.       48         A460.       48         A460.       48         A472.       48         A448.       48         A448.       48         A448.       48         A448.       48         A496B.       48         A496B.       48         A496B.       48         A500-FH.       52         A500-SB.       52   <	A849-12-SS
A4320-18.       222         A4320-212.       222         A4320-212.       222         A4320-30.       222         A4320-30.       222         A4320-30.       222         A4320-4       222         A4320-72.       222         A4320-72.       222         A4320-72.       222         A436B.       48         A448B.       48         A448B.       48         A448B.       48         A4460.       48         A4460.       48         A448B.       48         A4460.       48         A448B.       48         A460B.       48         A4720.       227         A472B.       48         A484B.       48         A496B.       48         A496B.       48         A496B.       48         A496B.       52         A500-FH.       52         A500-SB.       52         A510.       48	A849-12-SS
A4320-18.       222         A4320-212.       222         A4320-212.       222         A4320-30.       222         A4320-36.       222         A4320-72.       222         A4320-72.       222         A4320-72.       222         A436B.       48         A448B.       48         A4460.       48         A472.       48         A448B.       48         A448B.       48         A448B.       48         A436B.       48         A472.       48         A448B.       48         A436B.       48         A4400.       48         A4400.       48         A472.       48         A484B.       48 <td>A849-12-SS      </td>	A849-12-SS
A4320-18.       222         A4320-212.       222         A4320-212.       222         A4320-30.       222         A4320-36.       222         A4320-72.       222         A4320-72.       222         A4320-72.       222         A4320-72.       222         A436B.       48         A448B.       48         A448B.       48         A448B.       48         A440.       48         A448B.       48         A448B.       48         A448B.       48         A448B.       48         A460.       48         A460.       227         A4720.       227         A472B.       48         A484B.       48         A484B.       48         A486B.       48         A496B.       48         A496B.       48         A496B.       48         A510.       48         A510.       48         A510.       48	A849-12-SS
A4320-18.       222         A4320-212.       222         A4320-24.       222         A4320-30.       222         A4320-36.       222         A4320-4.       222         A4320-72.       222         A436B.       48         A440.       48         A448B.       48         A448B.       48         A448B.       48         A440.       48         A448B.       48         A448B.       48         A448B.       48         A4460.       48         A448B.       48         A448B.       48         A440.       48         A448B.       48         A448B.       48         A440.       48         A448B.       48         A4720.       227         A472B.       48         A484B.       48         A496B.       48         A496B.       52         A500-SB.       52         A510B.       48         A510B.       48         A512.       48	A849-12-SS
A4320-18.       222         A4320-212.       222         A4320-212.       222         A4320-30.       222         A4320-30.       222         A4320-4       222         A4320-4       222         A4320-72.       222         A4320-72.       222         A436B.       48         A440.       48         A440.       48         A448B.       48         A448B.       48         A4460.       48         A448B.       48         A448B.       48         A4460.       48         A448B.       48         A460B.       48         A4460B.       48         A448B.       48         A460B.       48         A448B.       48         A440.       227         A472.       227         A472.       227         A472.       48         A484B.       48         A496B.       48         A496B.       48         A496B.       48         A510.       48         A512.       48 <td>A849-12-SS      </td>	A849-12-SS
A4320-18.       222         A4320-212.       222         A4320-212.       222         A4320-30.       222         A4320-30.       222         A4320-36.       222         A4320-72.       222         A4320-72.       222         A4320-72.       222         A436B.       48         A440.       48         A448.       48         A440.       48         A448.       48         A440.       48         A448.       48         A448.       48         A448.       48         A448.       48         A460.       48         A472.       48         A448.       48         A472.       48         A448.       48         A496.       48         A510.       48         A512.       48	A849-12-SS
A4320-18.       222         A4320-212.       222         A4320-212.       222         A4320-30.       222         A4320-30.       222         A4320-30.       222         A4320-4       222         A4320-72.       222         A4320-72.       222         A4320-72.       222         A436B.       48         A4436B.       48         A448B.       48         A448B.       48         A448B.       48         A440.       48         A448B.       48         A448B.       48         A448B.       48         A460.       48         A472.       48         A440.       227         A448B.       48         A460.       48         A472.       48         A440.       48         A448.       48         A440.       48         A460.       48         A472.       48         A448.       48         A496.       48         A496.       48         A4318.       48	A849-12-SS
A4320-18.       222         A4320-212.       222         A4320-212.       222         A4320-30.       222         A4320-30.       222         A4320-36.       222         A4320-72.       222         A4320-72.       222         A4320-72.       222         A436B.       48         A440.       48         A440.       48         A440.       48         A448.       48         A440.       48         A448.       48         A448.       48         A448.       48         A448.       48         A460.       48         A472.       48         A448.       48         A472.       48         A448.       48         A496.       48         A510.       48         A512.       48	A849-12-SS
A4320-18.       222         A4320-212.       222         A4320-212.       222         A4320-30.       222         A4320-30.       222         A4320-30.       222         A4320-4       222         A4320-72.       222         A4320-72.       222         A4320-72.       222         A436B.       48         A4436B.       48         A448B.       48         A448B.       48         A448B.       48         A440.       48         A448B.       48         A448B.       48         A448B.       48         A460.       48         A472.       48         A440.       227         A448B.       48         A460.       48         A472.       48         A440.       48         A448.       48         A440.       48         A460.       48         A472.       48         A448.       48         A496.       48         A496.       48         A4318.       48	A849-12-SS
A4320-18.       222         A4320-212.       222         A4320-212.       222         A4320-30.       222         A4320-36.       222         A4320-72.       222         A4320-72.       222         A4320-72.       222         A436B.       48         A448B.       48         A4460.       48         A472.       48         A472.       48         A472.       48         A448B.       48         A4306B.       48         A472.       48         A472.       48         A472.       48         A448B.       48         A496B.       48         A496B.       48         A510.       48	A849-12-SS
A4320-18.       222         A4320-212.       222         A4320-212.       222         A4320-30.       222         A4320-36.       222         A4320-4.       222         A4320-72.       222         A4320-72.       222         A436B.       48         A440.       48         A440.       48         A440.       48         A448B.       48         A440.       48         A448.       48         A448.       48         A448.       48         A472.       48         A4720.       227         A4728.       48         A4848.       48         A4968.       48         A4968.       48         A510.       48         A510.       48         A512.       48	A849-12-SS
A4320-18.       222         A4320-212.       222         A4320-212.       222         A4320-30.       222         A4320-30.       222         A4320-30.       222         A4320-4       222         A4320-72.       222         A4320-72.       222         A4320-72.       222         A436B.       48         A440.       48         A440.       48         A440.       48         A440.       48         A448.       48         A440.       48         A448.       48         A448.       48         A440.       48         A448.       48         A448.       48         A448.       48         A460.       48         A448.       48         A472.       48         A472.       227         A472.       48         A484.       48         A496.       48         A496.       48         A496.       48         A510.       48         A512.       48	A849-12-SS
A4320-18.       222         A4320-212.       222         A4320-212.       222         A4320-30.       222         A4320-30.       222         A4320-36.       222         A4320-72.       222         A4320-72.       222         A4320-72.       222         A4320-72.       222         A4320-72.       222         A436B.       48         A440.       48         A440.       48         A440.       48         A448.       48         A448.       48         A440.       48         A448.       48         A448.       48         A448.       48         A440.       48         A448.       48         A448.       48         A460.       48         A472.       48         A472.       227         A472.       48         A484B.       48         A496B.       48         A496B.       48         A496B.       48         A4510.       48         A510.       48 <td><math display="block">\begin{array}{rrrrrrrrrrrrrrrrrrrrrrrrrrrrrrrrrrrr</math></td>	$\begin{array}{rrrrrrrrrrrrrrrrrrrrrrrrrrrrrrrrrrrr$
A4320-18.       222         A4320-212.       222         A4320-212.       222         A4320-30.       222         A4320-30.       222         A4320-30.       222         A4320-4       222         A4320-72.       222         A4320-72.       222         A4320-72.       222         A4320-72.       222         A436B.       48         A448B.       48         A448B.       48         A448B.       48         A448B.       48         A460B.       48         A472.       48         A484B.       48         A496B.       48         A510B.       48	$\begin{array}{r} \hline A849-12-SS. & .66\\ \hline A849-58. & .66\\ \hline A849-58. & .66\\ \hline A849-58. & .66\\ \hline A850-12. & .58\\ \hline A850-58. & .58\\ \hline A852-2S-12. & .58\\ \hline A852-2S-12. & .58\\ \hline A852-2S-12. & .58\\ \hline A852-2S-58. & .58\\ \hline A852-2S. & .58\\ \hline A852-58. & .57\\ \hline A854-12. & .57\\ \hline A854-58. & .57\\ \hline A854-58. & .57\\ \hline A854-58. & .57\\ \hline A858-12-114-2. & .59\\ \hline A858-12-114-2. & .59\\ \hline A858-12-2-212. & .59\\ \hline A858-12-2-212. & .59\\ \hline A858-58. & .114-2. & .59\\ \hline A858-58. & .51\\ \hline A99\\ \hline A900. & .67\\ \hline A900. & .67\\ \hline A902-316. & .68\\ \hline A917. & .68\\ \hline A917. & .68\\ \hline A922. & .69\\ \hline A925. & .68\\ \hline A925. & .68\\ \hline A925. & .16\\ \hline A929-1. & .71\\ \hline A929-1.316. & .71\\ \hline \end{array}$
A4320-18.       222         A4320-212.       222         A4320-212.       222         A4320-30.       222         A4320-30.       222         A4320-4       222         A4320-72.       222         A4320-72.       222         A4320-72.       222         A436B.       48         A448B.       48         A448B.       48         A448B.       48         A448B.       48         A448B.       48         A440.       48         A448B.       48         A448B.       48         A440.       48         A448.       48         A448.       48         A448.       48         A472.       48         A448.       48         A430.       227         A432.       48         A448.       48         A448.       48         A448.       48         A442.       48         A444.       48         A444.       48         A444.       48         A444.       48	A849-12-SS

<u>A936</u> 70	BIN-YEL-MED
<u>A936-316</u> 70	BIN-YEL-MED-12
<u>A938</u> 70	BIN-YEL-SM
<u>A940</u> 70	
A940-31670	BL
A944	BLP-NH-TOOLKIT
<u></u> /1	<u>BLF-INI-TOOLKIT</u>
AG	BO
<u>AGXZ+15FTF-A</u> 82	BOTTLE-JACK
_	
AI	С
	Ŭ
allG-BUCKET291	<b>C</b> -
allG-HW-BUCKET	
MD	<u>C-120J</u>
AP	
APG-BNFNM-09082	<b>C</b> 2
D	<u>C2515</u>
В	
-	<b>C</b> 8
В-	<u>C852-12</u>
<u>B-112</u> 183	C852-38
<u>B-112</u> 103	<u>6852-38</u>
B1	CC
<u>B117A</u> 182	CC-14GAG-3612
B117B182	CCSW-1
B117C182	
<u>182</u> 182	<u>CCSW-1/0</u>
В-	<u>CCSW-2</u>
	<u>CCSW-250</u>
<u>B-133-168</u> 183	
<u>B-133-1H</u>	CS
B-133-1L	CSH-14GAG-416.5
<u>B-133-1V</u> 183	CSH-14GAG-417
<u>B-133-2C</u> 183	CSH-14GAG-421
<u>B-133-2Q</u> 183	CSP-18GAG-44-1
B-136A183	CSP-18GAG-44-114
B-136B183	CSP-18GAG-475-114
B-140-A	CSP-18GAG-66-112
<u>B-143-A</u> 184	CSP-18GAG-66-2
<u>B-143-B</u> 184	CSP-18GAG-88-112
<u>B-144-A</u> 184	_
B-144-C184	D
B-158	-
	DE
<u>B-160-V</u> 181	
B1	DEGREASER
B161-2Q152	DI
<u>D101-20</u> 1J2	
B161-2QT152	DISC-5320-AG
B161-2QT152 B162-2Q152	DISC5330-151-9D
B161-2QT         152           B162-2Q         152           B164-2Q         152	DISC5330-151-9D DISC9195-27G
B161-2QT         152           B162-2Q         152           B164-2Q         152           B165         152	DISC5330-151-9D
B161-2QT         152           B162-2Q         152           B164-2Q         152	DISC5330-151-9D DISC9195-27G DISCPTC-1G2G
B161-2QT         152           B162-2Q         152           B164-2Q         152           B165         152           B166         152	DISC5330-151-9D DISC9195-27G
B161-2QT         152           B162-2Q         152           B164-2Q         152           B165         152	DISC5330-151-9D DISC9195-27G DISCPTC-1G2G
B161-2QT       152         B162-2Q       152         B164-2Q       152         B165       152         B166       152         B166       152	DISC5330-151-9D DISC9195-27G DISCPTC-1G2G
B161-2QT       152         B162-2Q       152         B164-2Q       152         B165       152         B166       152         B166       152         B132       153	DISC5330-151-9D DISC9195-27G DISCPTC-1G2G DT DTK-120HW
B161-2QT       152         B162-2Q       152         B164-2Q       152         B165       152         B166       152         B166       152         B132       153	DISC5330-151-9D DISC9195-27G DISCPTC-1G2G
B161-2QT       152         B162-2Q       152         B164-2Q       152         B165       152         B166       152         B3       B321-30         B-       183	DISC5330-151-9D DISC9195-27G DISCPTC-1G2G DT DTK-120HW F
B161-2QT       152         B162-2Q       152         B164-2Q       152         B165       152         B166       152         B3       183         B-       396         B3       181	DISC5330-151-9D DISC9195-27G DISCPTC-1G2G DT DTK-120HW
B161-2QT       152         B162-2Q       152         B164-2Q       152         B165       152         B166       152         B3       B321-30         B-       183	DISC5330-151-9D DISC9195-27G DISCPTC-1G2G DT DTK-120HW F F E
B161-2QT       152         B162-2Q       152         B164-2Q       152         B165       152         B166       152         B3       183         B-       396         B3       181	DISC5330-151-9D DISC9195-27G DISCPTC-1G2G DT DTK-120HW F FE FENPIPE-114-45
B161-2QT       152         B162-2Q       152         B164-2Q       152         B165       152         B166       152         B3       B321-30         B-396       181         B-399-A       181         B-399-ES       181	DISC5330-151-9D DISC9195-27G. DISCPTC-1G2G DT DTK-120HW F F F E FENPIPE-114-45 FENPIPE-114-90
B161-2QT       152         B162-2Q       152         B164-2Q       152         B165       152         B166       152         B321-30       183         B-       -         B-396       181         B-399-A       181	DISC5330-151-9D DISC9195-27G. DISCPTC-1G2G DT DTK-120HW F F ENPIPE-114-45 FENPIPE-114-90 FENPIPE-114-T
B161-2QT       152         B162-2Q       152         B164-2Q       152         B165       152         B166       152         B3       B321-30         B-396       181         B-399-A       181         B-399-ES       181	DISC5330-151-9D DISC9195-27G. DISCPTC-1G2G DT DTK-120HW. F F F F E NPIPE-114-45 F ENPIPE-114-90 F ENPIPE-114-7 F ENPIPE-114-40
B161-2QT       152         B162-2Q       152         B164-2Q       152         B165       152         B166       152         B3       B321-30         B-396       181         B-399-A       181         B-399-ES       181         BA       BATTERY-357	DISC5330-151-9D DISC9195-27G DISCPTC-1G2G DT DTK-120HW F F F F E NPIPE-114-45 F ENPIPE-114-90 F ENPIPE-114-7 F ENPIPE-BS-114-40 F ENPIPE-BS-2-10
B161-2QT       152         B162-2Q       152         B164-2Q       152         B165       152         B166       152         B3       152         B4       152         B3       183         B-399-A       181         B-399-A       181         B-399-ES       181         B4       11         BATTERY-357       241         BATTERY-389       241	DISC5330-151-9D DISC9195-27G DISCPTC-1G2G DT DTK-120HW F F F F E NPIPE-114-45 F ENPIPE-114-90 F ENPIPE-114-7 F ENPIPE-BS-114-40 F ENPIPE-BS-2-10
B161-2QT       152         B162-2Q       152         B164-2Q       152         B165       152         B166       152         B3       39         B39-A       181         B-399-A       181         B-399-ES       181         BATTERY-357       241         BATTERY-389       241	DISC5330-151-9D DISC9195-27G DISCPTC-1G2G DT DTK-120HW F F F E E NPIPE-114-45 F ENPIPE-114-90 F ENPIPE-114-7 F ENPIPE-BS-212-40
B161-2QT       152         B162-2Q       152         B164-2Q       152         B165       152         B166       152         B3       152         B4       152         B3       183         B-399-A       181         B-399-A       181         B-399-ES       181         B4       11         BATTERY-357       241         BATTERY-389       241	DISC5330-151-9D DISC9195-27G. DISCPTC-1G2G. DT DTK-120HW. F F F F ENPIPE-114-45 F ENPIPE-114-90 F ENPIPE-114-7. F ENPIPE-BS-114-40 F ENPIPE-BS-2-10 F ENPIPE-BS-212-40
B161-2QT       152         B162-2Q       152         B165       152         B166       152         B3       152         B3       152         B-396       181         B-399-A       181         B-399-ES       181         BATTERY-357       241         BATTERY-389       241         BATTERY-AA       241	DISC5330-151-9D DISC9195-27G. DISCPTC-1G2G. DT DTK-120HW. F F F F ENPIPE-114-45 F ENPIPE-114-90 F ENPIPE-114-7. F ENPIPE-BS-114-40 F ENPIPE-BS-2-10 F ENPIPE-BS-212-40
B161-2QT       152         B162-2Q       152         B165       152         B166       152         B166       152         B3       152         B39       181         B399-A       181         B399-ES       181         B4       241         BATTERY-389       241         BATTERY-AA       241         BATTERY-AA       241	DISC5330-151-9D DISC9195-27G. DISCPTC-1G2G DT DTK-120HW F F F F ENPIPE-114-45 F ENPIPE-114-90 F ENPIPE-114-7 F ENPIPE-BS-210 F ENPIPE-BS-212-40 F ENPIPE-BS-2-40 F L
B161-2QT       152         B162-2Q       152         B165       152         B166       152         B3       152         B3       152         B3       152         B3       153         B-396       181         B-399-A       181         B399-S       181         BATTERY-357       241         BATTERY-357       241         BATTERY-34A       241         BATTERY-AAA       241	DISC5330-151-9D DISC9195-27G. DISCPTC-1G2G DT DTK-120HW. F F F F F ENPIPE-114-45 F ENPIPE-114-90 F ENPIPE-114-90 F ENPIPE-114-90 F ENPIPE-BS-210 F ENPIPE-BS-212-40 F ENPIPE-BS-2-40 F ENPIPE-BS-2-40 F ENPIPE-BS-2-40
B161-2QT       152         B162-2Q       152         B164-2Q       152         B165       152         B166       152         B3       39         B321-30       183         B-       396         B399-A       181         B-399-A       181         B-399-A       181         B-399-ES       181         BATTERY-357       241         BATTERY-389       241         BATTERY-AAA       241         BATTERY-AAA       241         BATTERY-AAA       241         BATTERY-AAA       241         BATTERY-AAA       241         BATTERY-AAA       241	DISC5330-151-9D DISC9195-27G DISCPTC-1G2G DT DTK-120HW F F F F F E NPIPE-114-45 F ENPIPE-114-45 F ENPIPE-114-40 F ENPIPE-BS-210 F ENPIPE-BS-210 F ENPIPE-BS-210 F ENPIPE-BS-210 F ENPIPE-BS-2-40 F ENPIPE-BS-2-40 F ENPIPE-BS-2-40 F ENPIPE-BS-2-40 F ENPIPE-BS-2-40 F ENPIPE-BS-2-40 F ENPIPE-BS-2-40 F ENPIPE-BS-2-40 F ENPIPE-BS-2-40 F ENPIPE-BS-2-40 F ENPIPE-BS-2-40 F ENPIPE-BS-2-40 F ENPIPE-BS-2-40 F ENPIPE-BS-2-40 F ENPIPE-BS-2-40 F ENPIPE-BS-2-40 F ENPIPE-BS-2-40 F ENPIPE-BS-2-10 F ENPIPE-BS-2-10 F ENPIPE-BS-212-40 F ENPIPE-BS-214-0 F ENPIPE-
B161-2QT       152         B162-2Q       152         B164-2Q       152         B165       152         B166       152         B166       152         B3       153         B-       158         B39-A       181         B-399-A       181         B-399-A       181         B-399-ES       181         BATTERY-357       241         BATTERY-389       241         BATTERY-AA       241	DISC5330-151-9D DISC9195-27G DISCPTC-1G2G DT DTK-120HW F F F F F E NPIPE-114-45 F ENPIPE-114-45 F ENPIPE-114-40 F ENPIPE-BS-210 F ENPIPE-BS-210 F ENPIPE-BS-210 F ENPIPE-BS-210 F ENPIPE-BS-2-40 F ENPIPE-BS-2-40 F ENPIPE-BS-2-40 F ENPIPE-BS-2-40 F ENPIPE-BS-2-40 F ENPIPE-BS-2-40 F ENPIPE-BS-2-40 F ENPIPE-BS-2-40 F ENPIPE-BS-2-40 F ENPIPE-BS-2-40 F ENPIPE-BS-2-40 F ENPIPE-BS-2-40 F ENPIPE-BS-2-40 F ENPIPE-BS-2-40 F ENPIPE-BS-2-40 F ENPIPE-BS-2-40 F ENPIPE-BS-2-40 F ENPIPE-BS-2-10 F ENPIPE-BS-2-10 F ENPIPE-BS-212-40 F ENPIPE-BS-214-0 F ENPIPE-
B161-2QT       152         B162-2Q       152         B164-2Q       152         B165       152         B166       152         B166       152         B3       39         B321-30       183         B-       399         B399-A       181         B399-ES       181         BATTERY-357       241         BATTERY-389       241         BATTERY-AA       241         BATTERY-AA       241         BATTERY-AA       241         BATTERY-C       241         BATTERY-AA       241         BATTERY-AA       241         BATTERY-C       241         BATTERY-C       241         BATTERY-AA       241         BATTERY-C       241	DISC5330-151-9D DISC9195-27G. DISCPTC-1G2G DT DTK-120HW F F F F F F ENPIPE-114-45 F ENPIPE-114-90 F ENPIPE-114-90 F ENPIPE-114-90 F ENPIPE-114-90 F ENPIPE-114-40 F ENPIPE-BS-210 F ENPIPE-BS-210 F ENPIPE-BS-210 F ENPIPE-BS-210 F ENPIPE-BS-210 F ENPIPE-BS-210 F ENPIPE-BS-240 F ELAG-TAPE-GREEN F LAG-TAPE-RED
B161-2QT       152         B162-2Q       152         B164-2Q       152         B165       152         B166       152         B166       152         B3       153         B-       158         B39-A       181         B-399-A       181         B-399-A       181         B-399-ES       181         BATTERY-357       241         BATTERY-389       241         BATTERY-AA       241	DISC5330-151-9D DISC9195-27G DISCPTC-1G2G DT DTK-120HW F F F F F E NPIPE-114-45 F ENPIPE-114-45 F ENPIPE-114-40 F ENPIPE-BS-210 F ENPIPE-BS-210 F ENPIPE-BS-210 F ENPIPE-BS-210 F ENPIPE-BS-2-40 F ENPIPE-BS-2-40 F ENPIPE-BS-2-40 F ENPIPE-BS-2-40 F ENPIPE-BS-2-40 F ENPIPE-BS-2-40 F ENPIPE-BS-2-40 F ENPIPE-BS-2-40 F ENPIPE-BS-2-40 F ENPIPE-BS-2-40 F ENPIPE-BS-2-40 F ENPIPE-BS-2-40 F ENPIPE-BS-2-40 F ENPIPE-BS-2-40 F ENPIPE-BS-2-40 F ENPIPE-BS-2-40 F ENPIPE-BS-2-40 F ENPIPE-BS-2-10 F ENPIPE-BS-2-10 F ENPIPE-BS-212-40 F ENPIPE-BS-214-0 F ENPIPE-
B161-2QT       152         B162-2Q       152         B164-2Q       152         B165       152         B166       152         B166       152         B165       152         B166       152         B30       183         B-       183         B-       183         B-       181         B-399-A       181         B-399-ES       181         BATTERY-357       241         BATTERY-4AA       241         BATTERY-AA       241         BATTERY-AAA       241         BATTERY-AAA       241         BATTERY-C       241         BATTERY-C       241         BATTERY-C       241         BATTERY-C       241         BATTERY-C       241         BATTERY-C       241         BATTERY-CR2032       241         BATTERY-CR2032       241         BATTERY-CR2032       241	DISC5330-151-9D DISC9195-27G. DISCPTC-1G2G DT DTK-120HW F F F ENPIPE-114-45 FENPIPE-114-90 FENPIPE-114-90 FENPIPE-114-90 FENPIPE-BS-210 FENPIPE-BS-210 FENPIPE-BS-210 FENPIPE-BS-2-40 FENPIPE-BS-2-40 FLAG-TAPE-GREEN FLAG-TAPE-GREEN FLAG-TAPE-RED FLAG-TAPE-RED FLAG-TAPE-RED FLAG-TAPE-RED FLAG-TAPE-YELLOW.
B161-2QT       152         B162-2Q       152         B164-2Q       152         B165       152         B166       152         B166       152         B3       39         B321-30       183         B-       399         B399-A       181         B399-ES       181         BATTERY-357       241         BATTERY-389       241         BATTERY-AA       241         BATTERY-AA       241         BATTERY-AA       241         BATTERY-C       241         BATTERY-AA       241         BATTERY-AA       241         BATTERY-C       241         BATTERY-C       241         BATTERY-AA       241         BATTERY-C       241	DISC5330-151-9D DISC9195-27G. DISCPTC-1G2G DT DTK-120HW F F F F F F ENPIPE-114-45 F ENPIPE-114-90 F ENPIPE-114-90 F ENPIPE-114-90 F ENPIPE-114-90 F ENPIPE-114-40 F ENPIPE-BS-210 F ENPIPE-BS-210 F ENPIPE-BS-210 F ENPIPE-BS-210 F ENPIPE-BS-210 F ENPIPE-BS-210 F ENPIPE-BS-240 F ELAG-TAPE-GREEN F LAG-TAPE-RED
B161-2QT       152         B162-2Q       152         B164-2Q       152         B165       152         B166       152         B166       152         B3       153         B-       158         B39-A       181         B-399-A       181         B-399-ES       181         BATTERY-357       241         BATTERY-389       241         BATTERY-AA       241         BATTERY-AA       241         BATTERY-AAA       241         BATTERY-AAA       241         BATTERY-AAA       241         BATTERY-C       241	DISC5330-151-9D DISC9195-27G. DISCPTC-1G2G DT DTK-120HW F F F F F F F F F F F F F F F F F F
B161-2QT       152         B162-2Q       152         B164-2Q       152         B165       152         B166       152         B166       152         B3       153         B-       153         B399-A       181         B-399-A       181         B-399-A       181         B-399-ES       181         BATTERY-357       241         BATTERY-4AA       241         BATTERY-AA       241         BATTERY-AAA       241         BATTERY-AAA       241         BATTERY-C       241         BATTERY-AA       241         BATTERY-C       241         BATTERY-C       241         BATTERY-C       241         BATTERY-CR2032       241         BATTERY-CR2430       241         BATTERY-D       241         BATTERY-D       241         BATTERY-D       241	DISC5330-151-9D DISC9195-27G. DISCPTC-1G2G DT DTK-120HW F F F ENPIPE-114-45 FENPIPE-114-90 FENPIPE-114-90 FENPIPE-114-90 FENPIPE-BS-210 FENPIPE-BS-210 FENPIPE-BS-210 FENPIPE-BS-2-40 FENPIPE-BS-2-40 FLAG-TAPE-GREEN FLAG-TAPE-GREEN FLAG-TAPE-RED FLAG-TAPE-RED FLAG-TAPE-RED FLAG-TAPE-RED FLAG-TAPE-YELLOW.
B161-2QT       152         B162-2Q       152         B164-2Q       152         B165       152         B166       152         B166       152         B3       152         B4       152 </td <td>DISC5330-151-9D DISC9195-27G. DISCPTC-1G2G DISCPTC-1G2G DT DTK-120HW. F F F F F F F F E NPIPE-114-45 F ENPIPE-114-40 F ENPIPE-114-7 F ENPIPE-114-40 F ENPIPE-BS-210 F ENPIPE-BS-210 F ENPIPE-BS-210 F ENPIPE-BS-2-40 F ENPIPE-BS-2-40 F ENPIPE-BS-2-40 F ENPIPE-BS-2-40 F ENPIPE-BS-2-40 F E NPIPE-BS-2-40 F E AG-TAPE-G R E AG-TAPE-RED F LAG-TAPE-RED F LAG-TAPE-RED F LAG-TAPE-YELLOW. G G L</td>	DISC5330-151-9D DISC9195-27G. DISCPTC-1G2G DISCPTC-1G2G DT DTK-120HW. F F F F F F F F E NPIPE-114-45 F ENPIPE-114-40 F ENPIPE-114-7 F ENPIPE-114-40 F ENPIPE-BS-210 F ENPIPE-BS-210 F ENPIPE-BS-210 F ENPIPE-BS-2-40 F ENPIPE-BS-2-40 F ENPIPE-BS-2-40 F ENPIPE-BS-2-40 F ENPIPE-BS-2-40 F E NPIPE-BS-2-40 F E AG-TAPE-G R E AG-TAPE-RED F LAG-TAPE-RED F LAG-TAPE-RED F LAG-TAPE-YELLOW. G G L
B161-2QT       152         B162-2Q       152         B165       152         B166       152         B166       152         B3       33         B-       399         B399-A       181         B399-A       181         BATTERY-357       241         BATTERY-389       241         BATTERY-AA       241         BATTERY-AAA       241         BATTERY-AAA       241         BATTERY-C       241         BATTERY-AAA       241         BATTERY-C       241         BATTERY-D       241         BATTERY-D       241         BATTERY-D       242         BIN-BLUE-LG       242         BIN-BLUE-SM       242	DISC5330-151-9D DISC9195-27G. DISC9195-27G. DISCPTC-1G2G DT DTK-120HW. F F F F F F F F F F F F F F F F F F F
B161-2QT       152         B162-2Q       152         B164-2Q       152         B165       152         B166       152         B166       152         B3       152         B4       152 </td <td>DISC5330-151-9D DISC9195-27G. DISCPTC-1G2G DT DTK-120HW F F F F F F F F F F PIPE-114-45. F F NPIPE-114-45. F F NPIPE-114-40. F F NPIPE-114-40. F NPIPE-114-40. F NPIPE-8S-210. F NPIPE-8S-210. F E N E N E N E N E S C C E S C C E I G C C E I S C C E I S</td>	DISC5330-151-9D DISC9195-27G. DISCPTC-1G2G DT DTK-120HW F F F F F F F F F F PIPE-114-45. F F NPIPE-114-45. F F NPIPE-114-40. F F NPIPE-114-40. F NPIPE-114-40. F NPIPE-8S-210. F NPIPE-8S-210. F E N E N E N E N E S C C E S C C E I G C C E I S C C E I S
B161-2QT       152         B162-2Q       152         B165       152         B166       152         B166       152         B3       33         B-       399         B399-A       181         B399-A       181         BATTERY-357       241         BATTERY-389       241         BATTERY-AA       241         BATTERY-AAA       241         BATTERY-AAA       241         BATTERY-C       241         BATTERY-AAA       241         BATTERY-C       241         BATTERY-D       241         BATTERY-D       241         BATTERY-D       242         BIN-BLUE-LG       242         BIN-BLUE-SM       242	DISC5330-151-9D DISC9195-27G. DISCPTC-1G2G DTK-120HW F F F F F F F ENPIPE-114-45. F ENPIPE-114-45. F ENPIPE-114-40. F ENPIPE-114-40. F ENPIPE-BS-210. F ENPIPE-BS-210. F ENPIPE-BS-212-40 F ENPIPE-BS-2-40 F
B161-2QT       152         B162-2Q       152         B164-2Q       152         B165       152         B166       152         B3       33         B-       396         B399-A       181         B-399-A       181         B-399-A       181         B-399-S       181         BATTERY-357       241         BATTERY-389       241         BATTERY-AAA       241         BATTERY-AAA       241         BATTERY-CR2032       241         BATTERY-CR2032       241         BATTERY-CR2430       242         BIN-BLUE-LG </td <td>DISC5330-151-9D DISC9195-27G. DISCPTC-1G2G DT DTK-120HW F F F F F F F F ENPIPE-114-45 F ENPIPE-114-7 F ENPIPE-114-90 F ENPIPE-114-90 F ENPIPE-114-90 F ENPIPE-114-90 F ENPIPE-8S-210 F ENPIPE-8S-210 F ENPIPE-8S-210 F ENPIPE-8S-210 F ENPIPE-8S-210 F ENPIPE-8S-210 F ENAG-TAPE-GREEN F LAG-TAPE-PINK F LAG-TAPE-PINK F LAG-TAPE-YELLOW. G G C C C C C C C C C C C C C C C C C</td>	DISC5330-151-9D DISC9195-27G. DISCPTC-1G2G DT DTK-120HW F F F F F F F F ENPIPE-114-45 F ENPIPE-114-7 F ENPIPE-114-90 F ENPIPE-114-90 F ENPIPE-114-90 F ENPIPE-114-90 F ENPIPE-8S-210 F ENPIPE-8S-210 F ENPIPE-8S-210 F ENPIPE-8S-210 F ENPIPE-8S-210 F ENPIPE-8S-210 F ENAG-TAPE-GREEN F LAG-TAPE-PINK F LAG-TAPE-PINK F LAG-TAPE-YELLOW. G G C C C C C C C C C C C C C C C C C
B161-2QT       152         B162-2Q       152         B164-2Q       152         B165       152         B166       152         B166       152         B166       152         B165       152         B166       152         B3       B321-30         B39       183         B-       B4         B399-A       181         B-399-A       181         B-399-A       181         B-399-ES       181         BATTERY-357       241         BATTERY-4AA       241         BATTERY-AA       241         BATTERY-AAA       241         BATTERY-CR2032       241         BATTERY-CR2032       241         BATTERY-CR2032       241         BATTERY-CR2430       242	DISC5330-151-9D DISC9195-27G. DISCPTC-1G2G DTK-120HW F F F F F F F ENPIPE-114-45. F ENPIPE-114-45. F ENPIPE-114-40. F ENPIPE-114-40. F ENPIPE-BS-210. F ENPIPE-BS-210. F ENPIPE-BS-212-40 F ENPIPE-BS-2-40 F
B161-2QT       152         B162-2Q       152         B164-2Q       152         B165       152         B166       152         B3       33         B-       396         B399-A       181         B-399-A       181         B-399-A       181         B-399-S       181         BATTERY-357       241         BATTERY-389       241         BATTERY-AAA       241         BATTERY-AAA       241         BATTERY-CR2032       241         BATTERY-CR2032       241         BATTERY-CR2430       242         BIN-BLUE-LG </td <td>DISC5330-151-9D DISC9195-27G. DISCPTC-1G2G DT DTK-120HW F F F F F F ENPIPE-114-45 F ENPIPE-114-30 F ENPIPE-114-30 F ENPIPE-114-30 F ENPIPE-BS-212-40 F ENPIPE-BS-212-40 F ENPIPE-BS-2-40 F ENPIPE-BS-2-40 F ENPIPE-BS-2-40 F ENPIPE-BS-2-40 F ENPIPE-BS-2-40 F EAG-TAPE-GREEN F LAG-TAPE-GREEN F LAG-TAPE-RED F LAG-TAPE-RED F LAG-TAPE-RED F LAG-TAPE-RED F LAG-TAPE-RED F LAG-TAPE-YELLOW. G G C C C C C C C C C C C C C C C C C</td>	DISC5330-151-9D DISC9195-27G. DISCPTC-1G2G DT DTK-120HW F F F F F F ENPIPE-114-45 F ENPIPE-114-30 F ENPIPE-114-30 F ENPIPE-114-30 F ENPIPE-BS-212-40 F ENPIPE-BS-212-40 F ENPIPE-BS-2-40 F ENPIPE-BS-2-40 F ENPIPE-BS-2-40 F ENPIPE-BS-2-40 F ENPIPE-BS-2-40 F EAG-TAPE-GREEN F LAG-TAPE-GREEN F LAG-TAPE-RED F LAG-TAPE-RED F LAG-TAPE-RED F LAG-TAPE-RED F LAG-TAPE-RED F LAG-TAPE-YELLOW. G G C C C C C C C C C C C C C C C C C

242	GM
<u>-12</u> 242	
	<u>GMR-181T</u> 162
	<u>GMR-181V</u> 162
	<u>GMR-182C</u> 162
KIT284	<u>GMR-182Q</u> 162
<u></u>	
	GP
	<u>GPR-182C</u> 162
200	<u>GPR-182Q</u> 162
	<u>GPR-331V</u> 162
	<u>GPR-332Q</u> 162
	GR
181	GR1-141L180
	GR1-161G180
	GR1-161V
78	<u>GR1-162C</u>
	GR1-162Q
	GR1-181L
	GR1-181V180
	GR1-182C180
	<u>GR1-182Q</u>
<u>12</u> 197	<u>GRC-161T</u> 163
<u>12</u>	<u>GRC-162C</u>
	<u>GRC-162G</u>
	<u>GRC-1620</u>
	<u>GRC-168C</u>
	<u>GRC-169C</u> 163
	<u>GRC-181H</u> 163
10.5 100	<u>GRC-181L</u> 163
<u>16.5</u> 198	<u>GRC-181T</u> 163
<u>17</u> 198	<u>GRC-181V</u> 163
<u>21</u> 198	<u>GRC-182Q</u> 163
<u>4-1</u> 198	<u>GRC-188C</u> 163
<u>4-114</u> 198	GREASEGUN292
<u>75-114</u> 198	GREASEGUN-HOSE292
<u>6-112</u> 198	<u>GREASE-RED</u> 292
<u>6-2</u> 198	GREASE-WHITE292
<u>8-112</u> 198	<u>GRT-161G</u> 163
	<u>GRT-161H</u> 163
	<u>GRT-181G</u> 163
	<u>GRT-181H</u> 163
207	Gs
237	GS
237	<u>GSC-162G</u> 163
	<u>GSC-162G</u> 163 <u>GSC-2Q003</u> 163
	<u>GSC-162G</u> 163
	GSC-162G         163           GSC-2Q003         163           GSC-8C001         163
	GSC-162G.         163           GSC-2Q003.         163           GSC-8C001.         163           GT         163
	GSC-162G.         163           GSC-2Q003.         163           GSC-8C001.         163           GT         163           GT1-161L.         180
	GSC-162G.         163           GSC-2Q003.         163           GSC-8C001.         163           GT         163           GT1-161L.         180           GT1-161V.         180
267 _9D286 à253 G170	GSC-162G.         163           GSC-2Q003.         163           GSC-8C001.         163           GT         163           GT1-161L.         180           GT1-161V.         180           GT1-162C.         180
	GSC-162G.         163           GSC-2Q003.         163           GSC-8C001.         163           GT         163           GT1-161L.         180           GT1-161V.         180           GT1-162C.         180           GT1-162G.         180
267 _9D286 à253 G170	GSC-162G.         163           GSC-2Q003.         163           GSC-8C001.         163           GT         163           GT1-161L.         180           GT1-161V.         180           GT1-162C.         180           GT1-162G.         180           GT1-181G.         180
267 _9D286 à253 G170	GSC-162G         163           GSC-2Q003         163           GSC-8C001         163           GT         163           GT1-161L         180           GT1-161V         180           GT1-162C         180           GT1-181G         180           GT1-181G         180
267 _9D286 253 G170	GSC-162G         163           GSC-2Q003         163           GSC-8C001         163           GT         163           GT1-161L         180           GT1-162C         180           GT1-162G         180           GT1-181G         180           GT1-181L         180
267 286 253 G170 82	GSC-162G         163           GSC-2Q003         163           GSC-8C001         163           GT         163           GT1-161L         180           GT1-162C         180           GT1-162C         180           GT1-181G         180           GT1-181C         180           GT1-181L         180           GT1-181V         180           GT1-181V         180           GT1-181V         180           GT1-181V         180
267 286 253 G170 82 82 82 82	GSC-162G         163           GSC-2Q003         163           GSC-8C001         163           GT         163           GT1-161L         180           GT1-162C         180           GT1-162C         180           GT1-181G         180           GT1-181G         180           GT1-181L         180           GT1-181V         180           GT1-181V         180           GT1-182C         180           GT1-182C         180
267 286 253 G170 82	GSC-162G.         163           GSC-2Q003.         163           GSC-8C001.         163           GT         163           GT1-161L.         180           GT1-161V.         180           GT1-162C.         180           GT1-162G.         180           GT1-181G.         180           GT1-181L.         180           GT1-181L.         180           GT1-181L.         180           GT1-182C.         180           GT0-141T.         164
-9D	GSC-162G.         163           GSC-2Q003.         163           GSC-8C001.         163           GT         163           GT1-161L.         180           GT1-161V.         180           GT1-162C.         180           GT1-181G.         180           GT1-181G.         180           GT1-181V.         180           GT1-181V.         180           GT1-182G.         180           GT1-182C.         180           GT1-182C.         180           GT1-182G.         180           GT1-182G.         180           GT1-182C.         180           GT1-182C.         180           GTC-141T.         164
267 -9D	GSC-162G.         163           GSC-2Q003.         163           GSC-8C001.         163           GT         163           GT1-161L.         180           GT1-161V.         180           GT1-162C.         180           GT1-181G.         180           GT1-181L.         180           GT1-181L.         180           GT1-182G.         180           GT1-182C.         180           GT2-141T.         164           GTC-142C.         164
267 -9D	GSC-162G         163           GSC-2Q003         163           GSC-8C001         163           GT1-161L         180           GT1-161V         180           GT1-162C         180           GT1-162C         180           GT1-181E         180           GT1-181E         180           GT1-181E         180           GT1-181E         180           GT1-182C         164           GTC-142C         164           GTC-142C         164           GTC-142C         164
-9D	GSC-162G         163           GSC-2Q003         163           GSC-8C001         163           GT         163           GT1-161L         180           GT1-161V         180           GT1-162C         180           GT1-162C         180           GT1-162G         180           GT1-181G         180           GT1-181Q         180           GT1-181V         180           GT1-181V         180           GT1-182C         180           GT1-182C         180           GT1-182C         180           GT2-142C         164           GTC-142C         164           GTC-142C         164           GTC-151T         164
267 -9D	GSC-162G         163           GSC-2Q003         163           GSC-8C001         163           GT         163           GT1-161L         180           GT1-162C         180           GT1-162C         180           GT1-162C         180           GT1-181G         180           GT1-181G         180           GT1-181C         180           GTC-141T         164           GTC-142C         164           GTC-142C         164           GTC-142C         164           GTC-143C         164           GTC-151T         164           GTC-161G         164
267 -9D	GSC-162G.         163           GSC-2Q003.         163           GSC-8C001.         163           GT         163           GT1-161L.         180           GT1-161V.         180           GT1-162C.         180           GT1-162C.         180           GT1-162C.         180           GT1-181G.         180           GT1-181G.         180           GT1-181C.         180           GT1-182C.         180           GT1-182C.         180           GT1-182C.         180           GTC-141T.         164           GTC-142C.         164           GTC-142C.         164           GTC-142C.         164           GTC-151T.         164           GTC-151T.         164           GTC-151T.         164           GTC-161G.         164
267 -9D	GSC-162G.         163           GSC-2Q003.         163           GSC-8C001.         163           GT         163           GT-161L.         180           GT1-161V.         180           GT1-162C.         180           GT1-182G.         180           GT1-181G.         180           GT1-181G.         180           GT1-182G.         180           GT1-182C.         180           GTC-141T.         164           GTC-142C.         164           GTC-142C.         164           GTC-151T.         164           GTC-161H.         164           GTC-161H.         164
267 -9D	GSC-162G         163           GSC-2Q003         163           GSC-8C001         163           GT         163           GT1-161L         180           GT1-161V         180           GT1-162C         180           GT1-162C         180           GT1-181E         180           GT1-181E         180           GT1-181E         180           GT1-182C         180           GT1-182C         180           GT1-182C         180           GT1-182C         180           GT1-182C         164           GTC-141T         164           GTC-142C         164           GTC-142C         164           GTC-161G         164           GTC-161G         164           GTC-161H         164           GTC-161H         164
267 -9D	GSC-162G         163           GSC-2Q003         163           GSC-8C001         163           GT         163           GT1-161L         180           GT1-161V         180           GT1-162C         180           GT1-162G         180           GT1-181G         180           GT1-181G         180           GT1-181G         180           GT1-181C         180           GT1-181C         180           GT1-181C         180           GT1-181C         180           GT1-181G         180           GT1-181G         180           GT1-181G         180           GT1-181C         180           GT1-181C         180           GT1-181C         180           GT1-181C         180           GT1-182C         180           GTC-142G         164           GTC-142G         164           GTC-142G         164           GTC-161G         164           GTC-161G         164           GTC-161H         164           GTC-161L         164           GTC-161T         164
267 -9D	GSC-162G         163           GSC-2Q003         163           GSC-8C001         163           GT         163           GT1-161L         180           GT1-161V         180           GT1-162C         180           GT1-162C         180           GT1-162C         180           GT1-162C         180           GT1-181G         180           GT1-181G         180           GT1-181Q         180           GT1-181Q         180           GT1-181Q         180           GT1-181Q         180           GT1-181Q         180           GT1-181Q         180           GT1-182C         180           GTC-141T         164           GTC-142C         164           GTC-142C         164           GTC-142C         164           GTC-161T         164           GTC-161G         164           GTC-161H         164           GTC-161H         164           GTC-161T         164           GTC-161V         164           GTC-161V         164
267 -9D	GSC-162G         163           GSC-2Q003         163           GSC-8C001         163           GT         163           GT1-161L         180           GT1-161Z         180           GT1-162C         180           GT1-162C         180           GT1-162C         180           GT1-181G         180           GT1-181G         180           GT1-181C         180           GT1-182C         180           GTC-141T         164           GTC-142C         164           GTC-142C         164           GTC-151T         164           GTC-161G         164           GTC-161H         164           GTC-161H         164           GTC-161V         164           GTC-161V         164           GTC-161V         164           GTC-161V         164 </th
267 -9D	GSC-162G.         163           GSC-2Q003.         163           GSC-8C001.         163           GT         163           GT1-161L.         180           GT1-161V.         180           GT1-162C.         180           GT1-162C.         180           GT1-181G.         180           GT1-181G.         180           GT1-181C.         180           GT1-181C.         180           GT1-182C.         180           GT1-182C.         180           GTC-141T.         164           GTC-142C.         164           GTC-142C.         164           GTC-142C.         164           GTC-142C.         164           GTC-142C.         164           GTC-151T.         164           GTC-161G.         164           GTC-161H.         164           GTC-161L.         164           GTC-161L.         164           GTC-161L.         164           GTC-161L.         164           GTC-161L.         164           GTC-161L.         164           GTC-162C.         164           GTC-162C.
267 -9D	GSC-162G         163           GSC-2Q003         163           GSC-8C001         163           GT         163           GT1-161L         180           GT1-161V         180           GT1-162C         180           GT1-162C         180           GT1-162C         180           GT1-181E         180           GT1-181Q         180           GT1-182Q         180           GT1-182Q         180           GT1-182Q         164           GTC-142G         164           GTC-142G         164           GTC-161G         164           GTC-161H         164           GTC-161L         164           GTC-161L         164           GTC-161L         164           GTC-161V         164           GTC-162Q         164           GTC-162Q         164
267 -9D	GSC-162G         163           GSC-2Q003         163           GSC-8C001         163           GT         163           GT1-161L         180           GT1-161V         180           GT1-162C         180           GT1-162C         180           GT1-181G         180           GT1-181G         180           GT1-181G         180           GT1-181Q         180           GT1-182G         180           GT1-182C         180           GT2-142C         164           GTC-142C         164           GTC-142C         164           GTC-161T         164           GTC-161H         164           GTC-161H         164           GTC-161V         164           GTC-161V         164           GTC-162C         164           GTC-162C         164
267 -9D	GSC-162G         163           GSC-2Q003         163           GSC-8C001         163           GT         163           GT         163           GT1-161L         180           GT1-162C         180           GT1-162C         180           GT1-162C         180           GT1-162C         180           GT1-162C         180           GT1-181G         180           GT1-181G         180           GT1-181Q         180           GT1-181Q         180           GT1-181Q         180           GT1-181Q         180           GT1-181Q         180           GT1-182C         180           GT1-182C         180           GT1-182C         180           GT2-142C         164           GTC-142C         164           GTC-142C         164           GTC-161E         164           GTC-161E         164           GTC-161E         164           GTC-161L         164           GTC-161L         164           GTC-162C         164           GTC-162C         164
267 -9D	$\begin{array}{c} \underline{GSC-162G} & 163\\ \underline{GSC-2Q003} & 163\\ \underline{GSC-8C001} & 163\\ \underline{GSC-8C001} & 163\\ \hline \\ \underline{GT} & \\ \hline \\ \underline{GT1-161L} & 180\\ \underline{GT1-162C} & 180\\ \underline{GT1-162C} & 180\\ \underline{GT1-162G} & 180\\ \underline{GT1-162G} & 180\\ \underline{GT1-181G} & 180\\ \underline{GT1-181G} & 180\\ \underline{GT1-181Q} & 164\\ \underline{GTC-142C} & 164\\ \underline{GTC-142C} & 164\\ \underline{GTC-161Q} & 164\\ \underline{GTC-161Q} & 164\\ \underline{GTC-161V} & 164\\ \underline{GTC-162Q} & 164\\ \underline{GTC-162Q} & 164\\ \underline{GTC-162Q} & 164\\ \underline{GTC-163Q} & 164\\ \underline{GTC-163Q} & 164\\ \underline{GTC-168C} & 164\\ \underline{GTC-163Q} & 164\\ \underline{GTC-163Q} & 164\\ \underline{GTC-163Q} & 164\\ \underline{GTC-163Q} & 164\\ \underline{GTC-168C} & 164\\ \underline{GTC-163Q} & 164\\ \underline{GTC-168C} & 164\\ \underline{GTC-168C} & 164\\ \underline{GTC-168C} & 164\\ \underline{GTC-168C} & 164\\ \underline{GTC-163Q} & 164\\ \underline{GTC-168C} & 164\\ GT$
267 -9D	GSC-162G.         163           GSC-2Q003.         163           GSC-8C001.         163           GT         163           GT1-161L.         180           GT1-162C.         180           GT1-162C.         180           GT1-162C.         180           GT1-162C.         180           GT1-182C.         180           GT1-181L.         180           GT1-181C.         180           GT1-181C.         180           GT1-181C.         180           GT1-182C.         180           GT1-182C.         180           GTC-141T.         164           GTC-142C.         164           GTC-142C.         164           GTC-142C.         164           GTC-151T.         164           GTC-161L.         164           GTC-161L.         164           GTC-161V.         164           GTC-161V.         164           GTC-162C.         164           GTC-162C.         164           GTC-162C.         164           GTC-162C.         164           GTC-162C.         164           GTC-162C.
267 -9D	GSC-162G         163           GSC-2Q003         163           GSC-8C001         163           GT         163           GT1-161L         180           GT1-162C         180           GT1-162C         180           GT1-162C         180           GT1-162C         180           GT1-181E         180           GT1-181E         180           GT1-181C         180           GT1-182C         180           GT1-182C         180           GT1-182C         180           GT1-182C         180           GT1-182C         180           GT1-182C         164           GTC-142C         164           GTC-142C         164           GTC-161E         164           GTC-161L         164           GTC-161L         164           GTC-162C         164           GTC-162C         164
267 -9D	GSC-162G         163           GSC-2Q003         163           GSC-8C001         163           GT         163           GT1-161L         180           GT1-161V         180           GT1-162C         180           GT1-162C         180           GT1-181G         180           GT1-182G         180           GT1-182C         180           GT1-182C         180           GT1-182C         164           GTC-142C         164           GTC-142C         164           GTC-161T         164           GTC-161H         164           GTC-161H         164           GTC-162C         164
267 -9D	GSC-162G         163           GSC-2Q003         163           GSC-8C001         163           GT         163           GT1-161L         180           GT1-162C         180           GT1-162C         180           GT1-162C         180           GT1-162C         180           GT1-181E         180           GT1-181E         180           GT1-181C         180           GT1-182C         180           GT1-182C         180           GT1-182C         180           GT1-182C         180           GT1-182C         180           GT1-182C         164           GTC-142C         164           GTC-142C         164           GTC-161E         164           GTC-161L         164           GTC-161L         164           GTC-162C         164           GTC-162C         164
267 -9D	GSC-162G         163           GSC-2Q003         163           GSC-8C001         163           GT         163           GT1-161L         180           GT1-161V         180           GT1-162C         180           GT1-162C         180           GT1-181G         180           GT1-182G         180           GT1-182C         180           GT1-182C         180           GT1-182C         164           GTC-142C         164           GTC-142C         164           GTC-161T         164           GTC-161H         164           GTC-161H         164           GTC-162C         164

Wireless Site Components | Lightning Protection | Grounding Materials | Electrical Components | Safety Equipment | Contractor Supplies | Tools | Hardware



## **Part Index**

P:800.950.7960 | sales@allGfab.com

<u>GTC-181H</u>		ПС		<u>M8-EX</u>	83	PGC-14C614-MGP		PTC-2Q8C	
<u>GTC-181L</u>		HCA-1T16	7	MA		PGC-14C725-GBB		PTC-2Q8D	
<u>GTC-181T</u>	.164	HCA-1V16				PGC-14C814-4MH316		PTC-2Q8K	
<u>GTC-181V</u> GTC-181Y			<i>'</i>	MARK-FLAG-ORANGE	245	PGC-14C814-EMPG PGC-14C814-MGP		PTC-2Q9F PTC-2Q9G	
<u>GTC-182C</u>		HE		MD		PGC-14C814-MGP		PTC-209G	
<u>GTC-182G</u>		HEADLAMP26	2	MDS+24-F-F	82	PGC-14C814-SUPGP		PTC-2V2G	
GTC-182L		ΗP	Ξ.		02	PGC-14C814-TRANS		PTC-2V2Q	
GTC-182LW				Ν		PGC-14C822-MGP		PTC-2V2V	
<u>GTC-182Q</u>		<u>HP-58-5</u> 24				PGC-14G814-EMPG		PTC-3D3D	
<u>GTC-182QW</u>		HS		NC		PGC-14G814-MGP		PTC-3Q2G	
<u>GTC-182V</u> GTC-183Q		HSC-2C16	7	NCR-161T		PGC-14G814-MPG PGC-14G814-MPGP		PTC-3Q2L PTC-3Q2Q	
<u>GTC-183X</u>		HSC-2G16		NCR-182C		PGC-14G814-SPG		PTC-3Q8D	
GTC-188C		HSC-2L		NCR-182Q		PGC-14G814-SPGP		PTC-8C1V	
GTC-188D		HSC-2LW16	7	<u>NCR-182V</u>		PGC-NEXCOM-MGP	93	PTC-8C8C	
<u>GTC-188N</u>		<u>HSC-2Q</u> 16		ND		PGC-NEXCOM-MPGP		PTC-8D8C	
<u>GTC-222Q</u>		<u>HSC-2V</u> 16		NDF-182L		PGC-NEXCOM-SPGP		PTC-8D8D	
<u>GTC-228D</u>		<u>HSC-8C</u> 16	1	<u>NDR-161T</u>		PGC-NEXCOM-SUPGP		PTC-8F8F	
<u>GTC-331H</u> <u>GTC-331V</u>		HТ		NDR-181T	169	PGT-1D1D PGT-1G1G		PTC-8K8K PTC-9F9F	
GTC-332C		HTC-2Q168	8	NX		PGT-1H1H		PTD-3Q3Q	
GTC-332G		HTC-8D168			101			PTD-3X3Q	
GTC-332L				NX1-141G	-	PH		PTD-4L3Q	
<u>GTC-332Q</u>				<u>NX1-141L</u> NX1-161G		PHJ-2Q2Q	169		
<u>GTC-332V</u>		[]N		NX1-161L		<u>PHJ-8K8K</u>		R	
<u>GTC-333Q</u>			_	NX1-181G		PHR-1T1T		RD	
<u>GTD-184L</u> GTP-181G		INVERTER		NX1-181L	181	PHR-1V1V			
GTP-181H		INVERTER KIT		<u>NX1-181V</u>	181	PHR-2C2C PHR-2L2L		RDC-531H	
<u>GTP-181K</u>		INVERTER-HWKIT27	2 	0			109	RDH-542Q RDM-522L	
GTP-331G		<b>I</b> S		0		PL		RDM-522Q	
<u>GTP-331H</u>	.164	<u>IS-75F-C1</u> 82	2	01		PLUSCU2L6	182	RDM-532Q	
<u>GTT-14A1G</u>		<u>IS-B50LN-C0</u> 8		OIL-2CYCLE	000	PLUSCU2RLD6	182		
<u>GTT-161G</u>	.164	ПУ		OIL-2CYCLE-TRU	239	PLUSCULDQC		RE	
GY		X			205	PLUSCU-USED	182	REBAR-TIE	252
GYE-161T	166	<u>IX-1T</u> 82 IX-2T82		Ρ		PP		RJ	
GYE-161V		<u>IX-21</u> 84				PP122RFA	52	RJC-531T	170
<u>GYE-162C</u>		L		PA		PP382RFC		RJC-532Q	
<u>GYE-162G</u>		_	-	PAINT-STRAINER	247	DT	-	RJC-541L	
<u>GYE-162Q</u>		L-		РВ		PT		RJC-542Q	
<u>GYE-168C</u>		L-159	1	PB13ST-2L-LH	170	PTC-1D1D	170	<u>RJE-572Q</u>	
<u>GYE-168D</u> <u>GYE-181K</u>		<u>L-160</u> 18	1	PB13ST-2L-LH PB13ST-2L-RH		PTC-1E1E	170	<u>RJE-592G</u>	
<u>GYE-181L</u>		0E		PB13ST-2Q-LH		PTC-1G1G PTC-1H1H		<u>RJE-592Q</u>	172
<u>GYE-181T</u>			_	PB13ST-2Q-RH		<u>PTC-1L1L</u>	170	RR	
<u>GYE-182C</u>		LEC-2Q009160 LEC-8C002160			-	PTC-1T1G		RRA-521T	172
<u>GYE-182G</u>		LEC-8D00216	-	PC		PTC-1T1H		RRA-531H	
<u>GYE-182GW</u>			0	PCC-1H1H			170	RRA-561T	
<u>GYE-182L</u>		J		PCC-1T1T		<u> </u>		RRC-532Q	172
<u>GYE-182Q</u> GYE-182QW		LJC-2V001168	8	PCC-1V1H	169				
GYE-188N	.100			DCC 2C1T		PTC-1T1V		<u>RRH-542Q</u>	
	166	LJC-CE1T168		PCC-2G1T	169	PTC-1V1H	170	<u>RRH-542Q</u> <u>RRH-562Q</u>	
		LJC-CE2C16	8 8	PCC-2G2G	169 169	PTC-1V1H PTC-1V1V	170 170	<u>RRH-562Q</u>	
<u>GYE-332C</u> <u>GYE-332G</u>	166	LJC-CE2C166 LJC-EG1G168	8 8 8		169 169 169	PTC-1V1H PTC-1V1V PTC-1Y1T	170 170 170	RRH-562Q.	172
GYE-332C GYE-332G GYE-332Q	.166 .166 .166	LJC-CE2C	8 8 8	PCC-2G2G PCC-2Q1G PCC-2Q1V PCC-2Q2Q	169 169 169 169 169	PTC-1V1H PTC-1V1V	170 170 170 170	RRH-562Q RT RTH-552G	172
GYE-332C GYE-332G GYE-332Q GYE-332Q	.166 .166 .166 .166	LJC-CE2C         16i           LJC-EG1G         16i           LJC-EG1T         16i           LJC-EG1T         16i           LJC-EG1V         16i	8 8 8 8	PCC-2G2G PCC-2Q1G PCC-2Q1V	169 169 169 169 169	PTC-1V1H PTC-1V1V PTC-1Y1T PTC-2C1T PTC-2C1V PTC-2C2C	170 170 170 170 170 170	RRH-562Q RT RTH-552Q RTH-552Q	172 172 172
GYE-332C GYE-332G GYE-332Q GYE-332Q GYE-372Q GYJ-183Q	.166 .166 .166 .166 .166	LJC-CE2C         16i           LJC-EG1G         16i           LJC-EG1T         16i           LJC-EG1T         16i           LJC-EG1V         16i           LJC-EG2C         16i	8 8 8 8 8 8	PCC-2G2G PCC-2Q1G PCC-2Q1V PCC-2Q2Q PCC-3Q3Q	169 169 169 169 169	PTC-1V1H. PTC-1V1V. PTC-1Y1T. PTC-2C1T. PTC-2C1V. PTC-2C2C. PTC-2C2C. PTC-2C2H.	170 170 170 170 170 170 170 170	RRH-562Q RT RTH-552G	172 172 172 172 172
GYE-332C.           GYE-332G.           GYE-332Q.           GYE-372Q.           GYJ-183Q.           GYP-16005M.	.166 .166 .166 .166 .166 .166	LJC-CE2C         16i           LJC-EG1G         16i           LJC-EG1T         16i           LJC-EG1T         16i           LJC-EG1V         16i	8 8 8 8 8 8 8	PCC-2G2G PCC-2Q1G PCC-2Q1V PCC-2Q2V PCC-2Q2Q PCC-3Q3Q PD	169 169 169 169 169 169	PTC-1V1H. PTC-1V1V. PTC-1Y1T. PTC-2C1T. PTC-2C1V. PTC-2C2C. PTC-2C3C. PTC-2C3T.	170 170 170 170 170 170 170 170	RRH-562Q RT RTH-552Q RTH-552Q RTH-562G RTH-572Q	172 172 172 172 172
GYE-332C           GYE-332Q           GYE-332Q           GYE-372Q           GYJ-183Q           GYP-16005M           GYP-16006M	.166 .166 .166 .166 .166 .166	LJC-CE2C.         16i           LJC-EG1G.         16i           LJC-EG1T.         16i           LJC-EG1V.         16i           LJC-EG2C.         16i           LJC-EG2G.         16i	8 8 8 8 8 8 8 8 8 8	PCC-2G2G PCC-2Q1G PCC-2Q1V PCC-2Q2Q PCC-2Q2Q PCC-3Q3Q PD PDIE-K-R	169 169 169 169 169 169	PTC-1V1H. PTC-1V1V. PTC-1Y1T. PTC-2C1T. PTC-2C1V. PTC-2C2C. PTC-2C3H. PTC-2G1T. PTC-2G1V.	170 170 170 170 170 170 170 170 170	RRH-562Q RT RTH-552G. RTH-552Q. RTH-562G.	172 172 172 172 172
GYE-332C           GYE-332Q           GYE-332Q           GYE-372Q           GYJ-183Q           GYP-16005M           GYP-16006M           GYP-18009M	.166 .166 .166 .166 .166 .166 .166	LJC-CE2C.         16i           LJC-EG1G.         16i           LJC-EG1T.         16i           LJC-EG1V.         16i           LJC-EG2C.         16i           LJC-EG2C.         16i           LJC-EG2C.         16i           LJC-EG2C.         16i           LJC-EG2C.         16i	8 8 8 8 8 8 8 8 8 8 8 8 8 8 8	PCC-2G2G PCC-2Q1G PCC-2Q1V PCC-2Q2V PCC-2Q2Q PCC-3Q3Q PD	169 169 169 169 169 169	PTC-1V1H PTC-1V1V PTC-2V1T PTC-2C1T PTC-2C2C PTC-2C3C PTC-2G1H PTC-2G1V PTC-2G1V PTC-2G2G	170 170 170 170 170 170 170 170 170 170	RRH-562Q.           RT           RTH-552G.           RTH-552Q.           RTH-562G.           RTH-562Q.           RTH-572Q.           S	172 172 172 172 172
GYE-332C           GYE-332G           GYE-332Q           GYE-372Q           GYJ-183Q           GYP-16005M           GYP-16006M           GYP-18009M           GYP-181H	.166 .166 .166 .166 .166 .166 .166	LJC-CE2C.         16i           LJC-EG1G.         16i           LJC-EG1T.         16i           LJC-EG1V.         16i           LJC-EG2C.         16i           LJC-EG2G.         16i           LJC-EG2G.         16i           LJC-EG2Q.         16i           LJC-EG2Q.         16i           LJC-EG2Q.         16i           LJC-EG2V.         16i	8 8 8 8 8 8 8 8 8 8 8 8 8 8 8	PCC-2G2G PCC-2Q1G PCC-2Q1V PCC-2Q2Q PCC-3Q3Q PD PDIE-K-R PG	169 169 169 169 169 169 169	PTC-1V1H PTC-1V1V PTC-1Y1T PTC-2C1T PTC-2C1V PTC-2C2C PTC-2G1H PTC-2G1T PTC-2G1V PTC-2G2G PTC-2G2C	170 170 170 170 170 170 170 170 170 170 170	RRH-562Q RT RTH-552Q. RTH-552Q. RTH-562G. RTH-572Q. S S 0	172 172 172 172 172
GYE-332C           GYE-332Q           GYE-332Q           GYE-372Q           GYJ-183Q           GYP-16005M           GYP-16006M           GYP-18009M	.166 .166 .166 .166 .166 .166 .166	UC-CE2C.         16i           UC-EG1G.         16i           UC-EG1T.         16i           UC-EG1V.         16i           UC-EG2C.         16i           UC-EG2C.         16i           UC-EG2C.         16i           UC-EG2C.         16i           UC-EG2C.         16i           UC-EG2C.         16i           UC-EG2Q.         16i           UC-EG2V.         16i           UC-EG2V.         16i	8 8 8 8 8 8 8 8 8 8 8 8	PCC-2G2G PCC-2Q1G PCC-2Q1V PCC-2Q2Q PCC-3Q3Q PD PDIE-K-R PG	169 169 169 169 169 169 139	PTC-1V1H PTC-1V1V PTC-2V1T PTC-2C1T PTC-2C2C PTC-2C3C PTC-2G1H PTC-2G1V PTC-2G1V PTC-2G2G	170 170 170 170 170 170 170 170 170 170 170 170	RRH-562Q.           RT           RTH-552G.           RTH-552Q.           RTH-562G.           RTH-562Q.           RTH-572Q.           S	172 172 172 172 172
GYE-332C.         GYE-332Q.         GYE-332Q.         GYE-372Q.         GYP-16005M.         GYP-16006M.         GYP-18009M.         GYR-181H.	.166 .166 .166 .166 .166 .166 .166	LJC-CE2C.         16i           LJC-EG1G.         16i           LJC-EG1T.         16i           LJC-EG1V.         16i           LJC-EG2C.         16i           LJC-EG2G.         16i           LJC-EG2G.         16i           LJC-EG2Q.         16i           LJC-EG2Q.         16i           LJC-EG2Q.         16i           LJC-EG2V.         16i	8 8 8 8 8 8 8 8 8 8 8 8	PCC-2G2G PCC-2Q1G PCC-2Q1V PCC-2Q2Q PCC-3Q3Q PD PDIE-K-R PG PGC-14C41212-MPG PGC-14C412-MPG PGC-14C412-MPG	169 169 169 169 169 169 139 92 92	PTC-1V1H. PTC-1V1V. PTC-1Y1T. PTC-2C1T. PTC-2C1V. PTC-2C2C. PTC-2G1H. PTC-2G1T. PTC-2G1V. PTC-2G2G. PTC-2G8C. PTC-2G8D. PTC-2L1G. PTC-2L1V.	170 170 170 170 170 170 170 170 170 170 170 170 170 170 170	RRH-562Q RT RTH-552Q. RTH-552Q. RTH-562G. RTH-572Q. S S 0	172 172 172 172 172
GYE-332C.         GYE-332Q.         GYE-332Q.         GYE-372Q.         GYJ-183Q.         GYP-16005M.         GYP-16006M.         GYP-18009M.         GYR-181H.	.166 .166 .166 .166 .166 .166 .166 .166	LJC-CE2C.         16i           LJC-EG1G.         16i           LJC-EG1T.         16i           LJC-EG1V.         16i           LJC-EG2C.         16i           LJC-EG2C.         16i           LJC-EG2C.         16i           LJC-EG2C.         16i           LJC-EG2C.         16i           LJC-EG2Q.         16i           LJC-EG2Q.         16i           LJC-EG2V.         16i           LJC-EG2V.         16i           LJC-EG2V.         16i           LJC-EG2Y.         16i           LJC-HWKIT-3812.         12i	8 8 8 8 8 8 8 8 8 8 8 8	PCC-2G2G PCC-2Q1G PCC-2Q1V PCC-2Q2Q PCC-3Q3Q PD PDIE-K-R PG PGC-14C41212-MPG PGC-14C412-MPG PGC-14C412-MPG PGC-14C412-SPG	169 169 169 169 169 169 139 92 92 92	PTC-1V1H. PTC-1V1V. PTC-1Y1T. PTC-2C1T. PTC-2C1V. PTC-2C2C. PTC-2G1H. PTC-2G1V. PTC-2G2G. PTC-2G2G. PTC-2G8C. PTC-2G8D. PTC-2L1G. PTC-2L1V. PTC-2L1V.	170 170 170 170 170 170 170 170 170 170 170 170 170 170 170 170	RRH-562Q           RT           RTH-552Q           RTH-552Q           RTH-552Q           RTH-562G           RTH-562G           RTH-572Q           S           S0           S09F           S4	172 172 172 172 172 184
GYE-332C.         GYE-332Q.         GYE-332Q.         GYE-372Q.         GYJ-183Q.         GYP-16005M.         GYP-16006M.         GYP-18009M.         GYR-181H.         H         HAA-1G.	.166 .166 .166 .166 .166 .166 .166 .166	LJC-CE2C.         16i           LJC-EG1G.         16i           LJC-EG1V.         16i           LJC-EG1V.         16i           LJC-EG2C.         16i           LJC-EG2C.         16i           LJC-EG2C.         16i           LJC-EG2Q.         16i           LJC-EG2Q.         16i           LJC-EG2Q.         16i           LJC-EG2Q.         16i           LJC-EG2V.         16i           LJC-HOLDER         12i           M         M	8 8 8 8 8 8 8 8 8 8 8 8	PCC-2G2G PCC-2Q1G PCC-2Q1Q PCC-2Q2Q PCC-3Q3Q PD PD PDIE-K-R PGC-14C41212-MPG PGC-14C412-MPG PGC-14C412-MPG PGC-14C412-SPG PGC-14C412-SPG	169 169 169 169 169 169 139 92 92 92 92 92	PTC-1V1H. PTC-1V1V. PTC-1Y1T. PTC-2C1T. PTC-2C1V. PTC-2C2C. PTC-2G1H. PTC-2G1T. PTC-2G1V. PTC-2G2C. PTC-2G2C. PTC-2G2C. PTC-2G2C. PTC-2G2C. PTC-2G2C. PTC-2G2C. PTC-2G2C. PTC-2G2C. PTC-2G2C. PTC-2G2C. PTC-2G2C. PTC-2G2C. PTC-2C3C. PTC-2C3C.	170 170 170 170 170 170 170 170 170 170 170 170 170 170 170 170	RRH-562Q           RT           RTH-552G           RTH-552Q           RTH-562Q           RTH-562G           RTH-572Q           S           S09F	172 172 172 172 172 184
GYE-332C.         GYE-332Q.         GYE-332Q.         GYE-372Q.         GYP-16005M.         GYP-16006M.         GYP-18009M.         GYR-181H.         H         HAA-1G.         HAA-1H.	.166 .166 .166 .166 .166 .166 .166 .166	LJC-CE2C.         16i           LJC-EG1G.         16i           LJC-EG1T.         16i           LJC-EG1V.         16i           LJC-EG2C.         16i           LJC-EG2C.         16i           LJC-EG2C.         16i           LJC-EG2C.         16i           LJC-EG2C.         16i           LJC-EG2Q.         16i           LJC-EG2Q.         16i           LJC-EG2V.         16i           LJC-EG2V.         16i           LJC-EG2V.         16i           LJC-EG2Y.         16i           LJC-HWKIT-3812.         12i	8 8 8 8 8 8 8 8 8 8 8 8	PCC-2G2G PCC-2Q1G PCC-2Q1V PCC-2Q2Q PCC-3Q3Q PD PDIE-K-R PG PGC-14C41212-MPG PGC-14C412-MPG PGC-14C412-MPG PGC-14C412-SPG PGC-14C412-SPG PGC-14C412-SUPGP PGC-14C41834-MPG	169 169 169 169 169 169 139 92 92 92 92 92	PTC-1V1H. PTC-1V1V. PTC-1Y1T. PTC-2C1T. PTC-2C1V. PTC-2C2C. PTC-2C2C. PTC-2G1H. PTC-2G1V. PTC-2G2G. PTC-2G2G. PTC-2G8C. PTC-2G8D. PTC-2L1G. PTC-2L1V. PTC-2L2L. PTC-2L2L. PTC-2L2L. PTC-2L8D.	170 170 170 170 170 170 170 170 170 170 170 170 170 170 170 170	RRH-562Q         RT         RTH-552G         RTH-552Q         RTH-552Q         RTH-562G         RTH-572Q         S         S0         S09F         S429F2E16	172 172 172 172 172 184 184
GYE-332C.         GYE-332Q.         GYE-332Q.         GYE-372Q.         GYP-16005M.         GYP-16006M.         GYP-18009M.         GYR-181H.         H         HAA-16.         HAA-11H.         HAA-11H.	.166 .166 .166 .166 .166 .166 .166 .166	LJC-CE2C.         16i           LJC-EG1G.         16i           LJC-EG1V.         16i           LJC-EG1V.         16i           LJC-EG2C.         16i           LJC-EG2C.         16i           LJC-EG2C.         16i           LJC-EG2Q.         16i           LJC-EG2Q.         16i           LJC-EG2Q.         16i           LJC-EG2Q.         16i           LJC-EG2V.         16i           LJC-HOLDER         12i           M         M	8 8 8 8 8 8 8 8 8 8 8 8 8 8 8 9	PCC-2G2G PCC-2Q1G PCC-2Q1V PCC-2Q2Q PCC-3Q3Q PD PDIE-K-R PGC-14C41212-MPG PGC-14C412-MPG PGC-14C412-MPG PGC-14C412-SPG PGC-14C412-SUPGP PGC-14C412-SUPGP PGC-14C41834-MPG PGC-14C41834-MPG	169 169 169 169 169 169 139 92 92 92 92 92 92	PTC-1V1H. PTC-1V1V. PTC-1V1T. PTC-2C1T. PTC-2C1V. PTC-2C2C. PTC-2C2C. PTC-2G1H. PTC-2G1T. PTC-2G1V. PTC-2G2G. PTC-2G8C. PTC-2C38D. PTC-2L1G. PTC-2L1G. PTC-2L2L. PTC-2L2L. PTC-2L2L. PTC-2L2L. PTC-2L2L. PTC-2L3D. PTC-2Q1G.	170 170 170 170 170 170 170 170 170 170 170 170 170 170 170 170 170	RRH-562Q         RT         RTH-552Q         RTH-552Q         RTH-562G         RTH-562G         RTH-572Q         S         S0         S09F         S429F2E16         S429F2E16         S429F2S16	172 172 172 172 172 184 184
GYE-332C.         GYE-332Q.         GYE-332Q.         GYE-372Q.         GYP-16005M.         GYP-16006M.         GYP-18009M.         GYR-181H.         H         HAA-1G.         HAA-1H.	166 166 166 166 166 166 166 166 166 166	LJC-CE2C.         16i           LJC-EG1G.         16i           LJC-EG1V.         16i           LJC-EG1V.         16i           LJC-EG2C.         16i           LJC-EG2C.         16i           LJC-EG2C.         16i           LJC-EG2Q.         16i           LJC-EG2Q.         16i           LJC-EG2Q.         16i           LJC-EG2Q.         16i           LJC-EG2V.         16i           LJC-HWKIT-3812.         12i           M         12i           M2.         8i           M2.2.         8i	8 8 8 8 8 8 8 8 8 8 8 8 8 8 8 8 8 8 8	PCC-2G2G PCC-2Q1G PCC-2Q1V PCC-2Q2Q PCC-3Q3Q PD PDIE-K-R PG PGC-14C41212-MPG PGC-14C412-MPG PGC-14C412-MPG PGC-14C412-SPG PGC-14C412-SPG PGC-14C412-SUPGP PGC-14C41834-MPG	169 169 169 169 169 139 139 92 92 92 92 92 92 92 92 92	PTC-1V1H. PTC-1V1V. PTC-1Y1T. PTC-2C1T. PTC-2C1V. PTC-2C2C. PTC-2C2C. PTC-2G1H. PTC-2G1V. PTC-2G2G. PTC-2G2G. PTC-2G8C. PTC-2G8D. PTC-2L1G. PTC-2L1V. PTC-2L2L. PTC-2L2L. PTC-2L2L. PTC-2L8D.	170 170 170 170 170 170 170 170 170 170 170 170 170 170 170 170 170 170 170	RRH-562Q.         RT         RTH-552Q.         RTH-552Q.         RTH-552Q.         RTH-552Q.         RTH-572Q.         S         S0         S09E.         S4         S429F2E16.         S429F2S16.         S429F2S16.	172 172 172 172 172 184 184 184 184
GYE-332C.           GYE-332Q.           GYE-332Q.           GYE-372Q.           GYP-16005M.           GYP-16006M.           GYP-18009M.           GYR-181H.           H           HAA-1G.           HAA-1H.           HAA-1L.	166 166 166 166 166 166 166 166 166 166	LJC-CE2C.         16i           LJC-EG1G.         16i           LJC-EG1T.         16i           LJC-EG1T.         16i           LJC-EG2C.         16i           LJC-EG2C.         16i           LJC-EG2C.         16i           LJC-EG2Q.         16i           LJC-EG2Q.         16i           LJC-EG2Q.         16i           LJC-EG2Q.         16i           LJC-EG2Q.         16i           LJC-EG2V.         16i           LJC-HWKIT-3812.         12i           M         12           M2         8i           M2C         8i	8 8 8 8 8 8 8 8 8 8 8 8 8 8 8 8 8 8 8	PCC-2G2G PCC-2Q1G PCC-2Q1Q PCC-2Q2Q PCC-3Q3Q PD PDIE-K-R PG PGC-14C41212-MPG PGC-14C412-MPG PGC-14C412-MPG PGC-14C412-SPG PGC-14C412-SPG PGC-14C412-SUPGP PGC-14C412-SUPGP PGC-14C412-SUPGP PGC-14C513-MGP PGC-14C513-MGP	169 169 169 169 169 139 92 92 92 92 92 92 92 92 92 92 92 92 92	PTC-1V1H. PTC-1V1V. PTC-1V1V. PTC-2C1T. PTC-2C1T. PTC-2C1V. PTC-2C2C. PTC-2G1H. PTC-2G1V. PTC-2G2C. PTC-2G3V. PTC-2G3V. PTC-2G3V. PTC-2G3V. PTC-2G3V. PTC-2G3V. PTC-2G3V. PTC-2G3V. PTC-2G3V. PTC-2G3V. PTC-2C3V.	170	RRH-562Q.         RT         RTH-552Q.         RTH-552Q.         RTH-552Q.         RTH-562G.         RTH-572Q.         S         S0         S09F.         S4         S429F2E16.         S429F2S16.         SAFETY-VEST-2XL.	172 172 172 172 172 184 184 184 184 184 184
GYE-332C.         GYE-332Q.         GYE-332Q.         GYE-372Q.         GYJ-183Q.         GYP-16005M.         GYP-16006M.         GYP-18009M.         GYR-181H.         H         HAA-1G.         HAA-1H.         HAA-1H.         HAA-11.         HAA-11.         HAA-11.         HAA-11.	166 166 166 166 166 166 166 166 166 166	LJC-CE2C.         16i           LJC-EG1G.         16i           LJC-EG1V.         16i           LJC-EG1V.         16i           LJC-EG2C.         16i           LJC-EG2C.         16i           LJC-EG2C.         16i           LJC-EG2Q.         16i           LJC-EG2Q.         16i           LJC-EG2Q.         16i           LJC-EG2Q.         16i           LJC-EG2V.         16i           LJC-HWKIT-3812.         12i           M         12i           M2.         8i           M2.2.         8i	8 8 8 8 8 8 8 8 8 8 8 8 8 8 8 8 8 8 8	PCC-2G2G PCC-2Q1G PCC-2Q1Q PCC-2Q2Q PCC-3Q3Q PD PD PD PD PD PGC-14C41212-MPG PGC-14C412-MPG PGC-14C412-MPG PGC-14C412-SPG PGC-14C412-SPG PGC-14C412-SUPGP PGC-14C412-SUPGP PGC-14C412-SUPGP PGC-14C513-MPG PGC-14C513-MPG PGC-14C519-MPGP	169 169 169 169 169 169 169 139 	PTC-1V1H. PTC-1V1V. PTC-1Y1T. PTC-2C1T. PTC-2C1V. PTC-2C2C. PTC-2C2C. PTC-2G2R. PTC-2G3R. PTC-2G3R. PTC-2G3R. PTC-2G3R. PTC-2G3R. PTC-2G3R. PTC-2G3R. PTC-2L1V. PTC-2L2L. PTC-2L2L. PTC-2L2L. PTC-2L2L. PTC-2L2L. PTC-2L2L. PTC-2Q1R. PTC-2Q1L. PTC-2Q1T.	170	RRH-562Q           RT           RTH-552G           RTH-552Q           RTH-552Q           RTH-552Q           S           S           S0           S09F           S429F2E16           S429F2E16           S429F2S16           SAFETY-VEST-2XL           SAFETY-VEST-3XL	172 172 172 172 172 184 184 184 184 184 184 184 184 184 184
GYE-332C.         GYE-332Q.         GYE-332Q.         GYE-372Q.         GYP-16005M.         GYP-16006M.         GYP-18009M.         GYP-18009M.         GYR-181H.         H         HAA-1G.         HAA-1H.         HAA-1H.         HAA-1T.         HAA-1T.         HAA-1T.         HAA-1T.         HAA-1V.	166 166 166 166 166 166 166 166 166 167 167	LJC-CE2C.         16i           LJC-EG1G.         16i           LJC-EG1T.         16i           LJC-EG1T.         16i           LJC-EG2C.         16i           LJC-EG2C.         16i           LJC-EG2C.         16i           LJC-EG2Q.         16i           LJC-EG2Q.         16i           LJC-EG2Q.         16i           LJC-EG2Q.         16i           LJC-EG2Q.         16i           LJC-EG2V.         16i           LJC-HWKIT-3812.         12i           M         12           M2         8i           M2C         8i	8 8 8 8 8 8 8 8 8 8 8 8 8 8 8 8 8 8 8	PCC-2G2G PCC-2Q1G PCC-2Q1V PCC-2Q2Q PCC-3Q3Q PD PDIE-K-R PGC-14C41212-MPG PGC-14C412-MPG PGC-14C412-MPG PGC-14C412-SPG PGC-14C412-SPG PGC-14C412-SPG PGC-14C412-SPG PGC-14C513-MPG PGC-14C513-MPG PGC-14C519-MPG PGC-14C519-MPG PGC-14C519-SPG	169 169 169 169 169 169 139 	PTC-1V1H PTC-1V1V PTC-1V1V PTC-2C1T PTC-2C1T PTC-2C1V PTC-2C2C PTC-2G1H PTC-2G1T PTC-2G1V PTC-2G2G PTC-2G8C PTC-2G8C PTC-2G8D PTC-2L1C PTC-2L1C PTC-2L2L PTC-2L2L PTC-2L2L PTC-2L2L PTC-2L2L PTC-2Q1G PTC-2Q1L PTC-2Q1L PTC-2Q1V	170	RRH-562Q           RT           RTH-552G           RTH-552Q           RTH-552Q           RTH-552Q           RTH-552Q           S           S           S0           S09F           S429F2E16           S429F2E16           S429F2S16           SAFETY-VEST-2XL           SAFETY-VEST-3XL           SAFETY-VEST-L	172 172 172 172 172 184 184 184 184 184 184 184 184 184 184 184 184 184 
GYE-332C.         GYE-332Q.         GYE-332Q.         GYE-372Q.         GYP-16005M.         GYP-16006M.         GYP-18009M.         GYP-18009M.         GYR-181H.         HAA-1G.         HAA-1H.         HAA-1H.         HAA-11.         HAA-11.	166 166 166 166 166 166 166 166 166 167 167	UC-CE2C.       16i         UC-EG1G.       16i         UC-EG1V.       16i         UC-EG2C.       16i         UC-EG2C.       16i         UC-EG2C.       16i         UC-EG2C.       16i         UC-EG2C.       16i         UC-EG2C.       16i         UC-EG2Q.       16i         UC-EG2V.       16i         UC-EG2V.       16i         UC-EG2V.       16i         M       12         M       12         M2       8i         M2C.       8i         M2T.       8i         M4       14	8 8 8 8 8 8 8 8 8 8 8 8 8 8 8 8 8 8 8	PCC-2G2G PCC-2Q1G PCC-2Q1V PCC-2Q2Q PCC-3Q3Q PD PDIE-K-R PGC-14C41212-MPG PGC-14C412-MPG PGC-14C412-MPG PGC-14C412-SPG PGC-14C412-SPG PGC-14C412-SUPGP PGC-14C412-SUPGP PGC-14C513-MGP PGC-14C513-MGP PGC-14C519-MPG PGC-14C519-MPG PGC-14C519-SPG PGC-14C519-SPG PGC-14C519-SUPGP	169 169 169 169 169 169 139 92 	PTC-1V1H. PTC-1V1V. PTC-1V1V. PTC-2C1T. PTC-2C1V. PTC-2C2C. PTC-2C2C. PTC-2G1H. PTC-2G1V. PTC-2G2G. PTC-2G3C. PTC-2G8C. PTC-2G8C. PTC-2C38D. PTC-2C3	170	RRH-562Q           RT           RTH-552G           RTH-552Q           RTH-552Q           RTH-552Q           S           S           S0           S09F           S429F2E16           S429F2E16           S429F2S16           SAFETY-VEST-2XL           SAFETY-VEST-3XL	172 172 172 172 172 184 184 184 184 184 184 184 184 184 184 184 
GYE-332C.         GYE-332Q.         GYE-332Q.         GYE-372Q.         GYP-16005M.         GYP-16006M.         GYP-18009M.         GYP-18009M.         GYR-181H.         HA         HAA-1G.         HAA-1H.         HAA-11L.         HAA-11T.         HAA-11V.         HAA-1V-162C.         HAA-1Y.	166 166 166 166 166 166 166 166 166 166	LJC-CE2C.       16i         LJC-EG1G.       16i         LJC-EG1T.       16i         LJC-EG2C.       16i         LJC-EG2C.       16i         LJC-EG2C.       16i         LJC-EG2Q.       16i         LUC-HWKIT-3812.       12i         M       12i         M2       8i         M2C.       8i         M2C.       8i         M2T.       8i         M4-EX.       8i	8 8 8 8 8 8 8 8 8 8 8 8 8 8 8 8 8 8 8	PCC-2G2G PCC-2Q1G PCC-2Q1V PCC-2Q2Q PCC-3Q3Q PD PDIE-K-R PGC PGC-14C41212-MPG PGC-14C412-MPG PGC-14C412-MPG PGC-14C412-SPG PGC-14C412-SPG PGC-14C412-SPG PGC-14C412-SPG PGC-14C412-SPG PGC-14C513-MPG PGC-14C513-MPG PGC-14C513-MPG PGC-14C519-MPGP PGC-14C519-MPGP PGC-14C519-SPG PGC-14C519-SPG PGC-14C519-SPG PGC-14C519-SPG PGC-14C519-TRANS	169 169 169 169 169 169 169 139 	PTC-1V1H. PTC-1V1V. PTC-1V1V. PTC-2C1T. PTC-2C1V. PTC-2C2C. PTC-2C2Q. PTC-2G1H. PTC-2G1V. PTC-2G3V. PTC-2G3C. PTC-2G8C. PTC-2G8C. PTC-2G8C. PTC-2C38D. PTC-2C38D. PTC-2C38D. PTC-2L1V. PTC-2L2L. PTC-2L2L. PTC-2L2L. PTC-2L2L. PTC-2L2L. PTC-2Q1G. PTC-2Q1K. PTC-2Q1V. PTC-2Q1V. PTC-2Q1V. PTC-2Q1V. PTC-2Q2C.	170	RRH-562Q.           RT           RTH-552G.           RTH-552Q.           RTH-552Q.           RTH-552Q.           RTH-552Q.           RTH-572Q.           S           S09F.           S4           S429F2E16.           S429F2S16.           SAFETY-VEST-2XL.           SAFETY-VEST-3XL.           SAFETY-VEST-L.           SAFETY-VEST-MED.	172 172 172 172 172 172 184 184 184 184 184 184 184 264 264 264 264
GYE-332C.         GYE-332Q.         GYE-332Q.         GYE-372Q.         GYJ-16005M.         GYP-16005M.         GYP-16006M.         GYP-18009M.         GYR-181H.         H         HAA-1G.         HAA-1H.         HAA-1H.         HAA-1L.         HAA-1T.         HAA-1T.         HAA-1V-162C.         HAA-1V-7C.         HAA-1Y.	166 166 166 166 166 166 166 166 166 166	UC-CE2C.       16i         UC-EG1G.       16i         UC-EG1V.       16i         UC-EG2C.       16i         UC-EG2C.       16i         UC-EG2C.       16i         UC-EG2C.       16i         UC-EG2C.       16i         UC-EG2C.       16i         UC-EG2Q.       16i         UC-EG2V.       16i         UC-EG2V.       16i         UC-EG2V.       16i         M       12         M       12         M2       8i         M2C.       8i         M2T.       8i         M4       14	8 8 8 8 8 8 8 8 8 8 8 8 8 8 8 8 8 8 8	PCC-2G2G PCC-2Q1G PCC-2Q1Q PCC-2Q2Q PCC-3Q3Q PD PDIE-K-R PG PGC-14C41212-MPG PGC-14C412-MPG PGC-14C412-MPG PGC-14C412-SPG PGC-14C412-SPG PGC-14C412-SPG PGC-14C412-SPG PGC-14C412-SPG PGC-14C513-MPG PGC-14C513-MPG PGC-14C519-MGP PGC-14C519-MGP PGC-14C519-SPG PGC-14C519-SPC PGC PGC-14C519-SPC PGC PGC PGC PGC PGC PGC PGC	169 169 169 169 169 139 	PTC-1V1H. PTC-1V1V. PTC-1V1V. PTC-2C1T. PTC-2C1T. PTC-2C1V. PTC-2C2C. PTC-2G1H. PTC-2G1V. PTC-2G2C. PTC-2G8C. PTC-2G8C. PTC-2G8C. PTC-2G8C. PTC-2G8C. PTC-2G8C. PTC-2C1C. PTC-2L1V. PTC-2L1V. PTC-2L2L. PTC-2L2L. PTC-2L2L. PTC-2L2L. PTC-2L2L. PTC-2Q1G. PTC-2Q1H. PTC-2Q1L. PTC-2Q1L. PTC-2Q1V. PTC-2Q1V. PTC-2Q2C. PTC-2Q2C. PTC-2Q2G.	170	RRH-562Q           RT           RTH-552Q           RTH-552Q           RTH-552Q           RTH-552Q           RTH-552Q           RTH-552Q           RTH-552Q           S           S           S09F           S429F2E16           S429F2E16           S429F2S16           SAFETY-VEST-8XL           SAFETY-VEST-3XL           SAFETY-VEST-L           SAFETY-VEST-WP-2X           SAFETY-VESTWP-2X           SAFETY-VESTWP-2X           SAFETY-VESTWP-2X           SAFETY-VESTWP-2X	172 172 172 172 172 172 184 184 184 184 184 184 184 264 264 264 264 264 264 264
GYE-332C.         GYE-332Q.         GYE-332Q.         GYE-372Q.         GYP-16005M.         GYP-16006M.         GYP-18009M.         GYP-18009M.         GYR-181H.         HA         HAA-1G.         HAA-1H.         HAA-11L.         HAA-11T.         HAA-11V.         HAA-1V-162C.         HAA-1Y.	166 166 166 166 166 166 166 166 166 166	LJC-CE2C.       16i         LJC-EG1G.       16i         LJC-EG1T.       16i         LJC-EG2C.       16i         LJC-EG2C.       16i         LJC-EG2C.       16i         LJC-EG2Q.       16i         LUC-HWKIT-3812.       12i         M       12i         M2       8i         M2C.       8i         M2C.       8i         M2T.       8i         M4-EX.       8i	8 8 8 8 8 8 8 8 8 8 8 8 8 8 8 8 8 8 8	PCC-2G2G PCC-2Q1G PCC-2Q1V PCC-2Q2Q PCC-3Q3Q PD PDIE-K-R PGC PGC-14C41212-MPG PGC-14C412-MPG PGC-14C412-MPG PGC-14C412-SPG PGC-14C412-SPG PGC-14C412-SPG PGC-14C412-SPG PGC-14C412-SPG PGC-14C513-MPG PGC-14C513-MPG PGC-14C513-MPG PGC-14C519-MPGP PGC-14C519-MPGP PGC-14C519-SPG PGC-14C519-SPG PGC-14C519-SPG PGC-14C519-SPG PGC-14C519-TRANS	169 169 169 169 169 139 92 	PTC-1V1H. PTC-1V1V. PTC-1V1V. PTC-2C1T. PTC-2C1V. PTC-2C2C. PTC-2C2Q. PTC-2G1H. PTC-2G1V. PTC-2G3V. PTC-2G3C. PTC-2G8C. PTC-2G8C. PTC-2G8C. PTC-2C38D. PTC-2C38D. PTC-2C38D. PTC-2L1V. PTC-2L2L. PTC-2L2L. PTC-2L2L. PTC-2L2L. PTC-2L2L. PTC-2Q1G. PTC-2Q1K. PTC-2Q1V. PTC-2Q1V. PTC-2Q1V. PTC-2Q1V. PTC-2Q2C.	170	RRH-562Q           RT           RTH-552Q           RTH-552Q           RTH-552Q           RTH-552Q           RTH-552Q           RTH-552Q           RTH-552Q           S           S0           S09F           S4           S429F2E16           S429F2S16           SAFETY-VEST-2XL           SAFETY-VEST-3XL           SAFETY-VEST-MED           SAFETY-VEST-MED           SAFETY-VESTWP-2X           SAFETY-VESTWP-3X	172 172 172 172 172 184 184 184 184 184 184 184 184 264 264 264 264 264 264 264 264

<u>PGC-14C549-MPG</u>......92 <u>PTC-2Q2QW</u>......170

<u>HAH-2Q8C</u>.....167

P: 800.950.7960 | sales@allGfab.com

BRICATION

SAFETY-VEST-XL	264	TAC-3Q2Q	174	VBC-2Q003	176	14/	
		TAC-3Q2QW		<u>VBC-2QV2</u>		W	
SH		<u>TAC-3Q3Q</u>		<u>VBC-2Q-V3C</u>		WM	
SHOPHEATER	183	TAC-8C8C		VBC-2QW VBC-8C		WM-115	181
SS		TAC-8D8D TAC-8D8N			.170	<u>WM-15</u>	
SSC-1H	173	<u>TAC-8K8K</u>		VF		<u>WM-150</u>	
<u>SSC-1V</u>		TAC-8N8N		<u>VFC-1H</u>		<u>WM-200</u> WM-25	
<u>SSC-2C</u>		TAC-9C9C TAC-9F9F		<u>VFC-1H-V3C</u> VFC-1T		WM-250	
<u>SSC-2G</u> SSC-2G1T		TAP-PASTE		<u>VFC-1T</u> VFC-1T-V3C		<u>WM-32</u>	
<u>SSC-2L</u>		TARP-BL	-	VFC-1V-V3C		<u>WM-45</u>	
SSC-2LW		TC		<u>VFC-2C</u>		<u>WM-500</u> WM-65	
<u>SSC-2Q</u>			175	<u>VFC-2G</u>		<u>WM-90</u>	-
<u>SSC-2Q8K</u> <u>SSC-2QW</u>		<u>TCR-2Q2Q</u>	175	VFC-2G-V3C VFC-8C			
SSC-2V		ТН		<u>VFF-3Q</u>		Х	
<u>SSC-3H</u>		THOR-120/240-IU		<u>VFR-2Q</u>		XA	
<u>SSC-3Q</u>		THOR-120/240-WTU		<u>VFR-2Q-V21C</u> VFR-2Q-V3C		XAC-1T1T	170
<u>SSC-8D</u> SSC-8F		THOR-FMP	81		.176	XAC-1V1V	
SSC-8K		TI		VG		XAC-2G2G	
<u>SST-1K</u>		TIEWIRE	252	<u>VGT-1H004M</u>	.177	XAC-2Q2Q	
<u>SST-1T</u>		ПО		VN		XAC-2V2V	179
<u>SST-1V</u>	1/3		201	VNC-1T-LH-1.5	177	ХВ	
ST		TOOL-BUCKET		VNC-1T-RH-1.5		XBC-1T1T	180
STAPLE-T50	267	TOOL-BUCKET-LID				XBM-2Q2Q	
SV		TOOL-BUCKET-LID-1	291	VS		XBQ-2C2C	
	170	TR		<u>VSC-1E</u>		XBQ-2L2L XBQ-2Q2Q	
<u>SVR-2Q8D</u>	1/3	TR-RAMPJACK	238	<u>VSC-1G-V1.25</u> VSC-1H		XBQ-9F9F	
Т			200	<u>VSC-1H-V3C</u>			
		TW		<u>VSC-1L</u>		XL	
T-		<u>TW-HWKIT</u>	64	VSC-1L-V3C		<u>XL-115</u>	
<u>T-313</u>		U		<u>VSC-1T</u> VSC-1T-V150		<u>XL-150</u> XL-200	
<u>T-314</u> T-320				VSC-1T-V3C		<u>XL-25</u>	
<u>T-320A</u>		UD		VSC-1T-V5C		<u>XL-32</u>	
<u>T-320-CAD</u>		<u>UDIE-1/0</u>	139	<u>VSC-1T-V8C</u>		<u>XL-45</u>	
<u>T-394</u>		<u>UDIE-2</u>		<u>VSC-1V</u> VSC-1V-V3C		<u>XL-90</u> XLHAC-1H013	
<u>T-403</u>	184	<u>UDIE-2/0</u>		VSC-2B		<u>XLHAC-1V012</u>	
TA		UDIE-250		<u>VSC-2C</u>		XLTAC-2Q2Q	174
TAC-1D1D	174	UDIE-3/0		<u>VSC-2C-V21C</u>			
<u>TAC-1G1G</u>		UDIE-350		<u>VSC-2C-V3C</u> VSC-2C-V8C			
<u>TAC-1L1L</u> TAC-1T1T		<u>UDIE-4</u>		<u>VSC-2G</u>			
TAC-1T1V		<u>UDIE-4/0</u> UDIE-500		VSC-2G-V3C	-		
<u>TAC-1T9F</u>		UDIE-6	139	<u>VSC-2G-V5C</u>			
<u>TAC-1V1V</u>		<u>UDIE-750</u>		<u>VSC-2G-V8C</u> <u>VSC-2L</u>			
<u>TAC-2C1V</u>		UDIE-8		VSC-2L-V21C			
<u>TAC-2C2C</u> <u>TAC-2G1H</u>		UDIE-C-PU998 UDIE-C-U1011		<u>VSC-2L-V3C</u>	.178		
<u>TAC-2G1V</u>		UDIE-C-U1104		<u>VSC-2Q</u>			
TAC-2G2G		UDIE-C-U997	139	<u>VSC-2Q-V150</u> VSC-2Q-V3C			
<u>TAC-2G8D</u>		UDIE-C-UC25		<u>VSC-2Q-V5C</u>			
TAC-2G8N TAC-2L2L		UDIE-C-UC25		VSC-2Q-V8C	.178		
TAC-2L2LW		UDIE-C-UO		<u>VSC-2QW</u>			
TAC-2L8C	174	UDIE-KIT-CU	139	<u>VSC-2V</u> VSC-3D			
<u>TAC-2Q1T</u>		<u>UDIE-PT29291</u>	139	<u>VSC-3Q-V10</u>			
<u>TAC-2Q1V</u> TAC-2Q1VW		V		<u>VSC-3X</u>			
TAC-2Q2C			_	<u>VSC-8C</u>			
TAC-2Q2G		VA		<u>VSC-8D</u>			
TAC-2Q2L		VAN-HOOK	238	<u>VSC-8D-V21C</u> <u>VSC-8D-V3C</u>			
<u>TAC-2Q2LW</u> TAC-2Q2Q		VB		<u>VSC-8N</u>			
<u>TAC-2Q2Q</u>		VBC-1E	176	VSC-9F-V3C			
TAC-2Q8C	174	<u>VBC-1T</u>		VT			
TAC-2Q8D		<u>VBC-1T-V3C</u>	176	VTC-8D	179		
<u>TAC-2Q8N</u> TAC-2V1V		<u>VBC-1V</u>	176				
<u>TAC-2V2C</u>		VBC-1Y		VV			
TAC-2V2G	174	<u>VBC-2C</u> <u>VBC-2G</u>		<u>VVC-1T</u>			
TAC-2V2V		<u>VBC-2G009</u>		<u>VVC-2Q-V125</u> <u>VVR-2G-V3C</u>			
<u>TAC-3D3D</u> TAC-3H3H		<u>VBC-2L</u>	176	<u>VVR-2G-V3C</u> <u>VVR-2L</u>			
<u>TAC-3Q2C</u>		VBC-2LW		<u>VVR-2Q</u>			
	-	<u>VBC-2Q</u>	0 / 1	<u>VVR-8D</u>	.179		

## **Terms and Conditions**

P: 800.950.7960 sales@allGfab.com

**AGREEMENT:** This quotation or order contains the complete agreement between Buyer and Advanced Lightning Technology, LTD, "ALT", a Texas limited liability partnership. No terms and conditions other than the terms and conditions contained herein shall be binding upon ALT unless accepted by it in a writing signed by an ALT officer. All terms and conditions contained in any prior oral or written communication, including, without limitation, cases where the Buyer's Purchase Order containing Terms and Conditions is the latest document exchanged between Buyer and ALT, which are different from or in addition to the terms and conditions herein are hereby rejected and shall not be binding on ALT. All prior proposals, negotiations and representations, if any, are merged herein.

TERMS: Terms of payment are Net thirty (30) calendar days from invoice date. In the event Buyer fails to make any payment to ALT when due, Buyer's entire account(s) with ALT shall become immediately due and payable without notice or demand. Buyer does hereby grant ALT a purchase money security interest in the products until such time as ALT is fully paid. No products furnished by ALT shall become a fixture by reason of being attached to real estate.

**REMEDIES OF ALT:** Buyer agrees that any of the following shall constitute an event of default which shall enable ALT, at its option, to cancel any unshipped portion of this order or to exercise any right or remedy which it may have by law: (a) the failure of Buyer to perform any term or condition contained herein; (b) any failure of Buyer to give required notice; (c) the insolvency of Buyer or its failure to pay debts as they mature, an assignment by Buyer for benefit of its creditors, the appointment of receiver for Buyer or for the materials covered by this order or the filing of any petition to adjudicate Buyer bankrupt; (d) the death, incompetence, dissolution or termination of existence of Buyer; (e) a failure by Buyer to provide adequate assurance of performance within ten (10) days after a justified demand by ALT or (f) if ALT, in good faith, believes that Buyer's prospect of performance under this Agreement is impaired. All rights and remedies of ALT herein are in addition to, and shall not exclude, any rights or remedies that ALT may have by law.

FINANCE AND COLLECTION CHARGE: Buyer agrees to pay a finance charge, at a monthly rate of 2.0% or the highest rate permitted by law, whichever is less, on past due invoices. Buyer agrees to pay ALT all costs of collection including but not limited to reasonable attorney's fees, collection fees, and court costs incurred by ALT to collect payments due.

**CREDIT LIMITS:** Credit limits shall be determined and may be modified at the sole discretion of ALT.

**GOVERNING LAW:** This transaction shall be governed in all respects by the laws of the State of Texas (excluding choice of law provisions). All actions, regardless of form, arising out of or related to this transaction or the products sold hereunder must be brought against ALT within the applicable statutory period, but in no event more than ONE (1) YEAR after the date of invoice.

JURISDICTION: Any and all obligations, payments or legal actions shall be in Denton County, Texas. Venue for all lawsuits, causes of action, arbitration proceedings or other disputes shall be Denton County, Texas.

WARRANTY: ALL PRODUCTS MANUFACTURED BY ALT ARE WARRANTED AGAINST MANUFACTURING DEFECTS IN MATERIAL AND WORKMANSHIP FOR ONE YEAR AFTER THE DATE OF RECEIPT BY BUYER. BUYER AGREES THAT ALT'S OBLIGATION UNDER THIS WARRANTY IS LIMITED BY ALT'S SOLE DISCRETION TO THE REPAIR OR REPLACEMENT OF ANY DEFECTIVE PRODUCT WITHIN THE AFOREMENTIONED TERM. AS TO PRODUCTS MANUFACTURED BY THIRD PARTIES, THE BUYER'S SOLE AND EXCLUSIVE WARRANTY, IF ANY, ISTHAT PROVIDED BY THE PRODUCT'S MANUFACTURER. ALT MAKES NO EXPRESSED OR IMPLIED WARRANTIES. ALT HEREBY DISCLAIMS ALL EXPRESSED OR IMPLIED WARRANTIES, WHETHER IMPLIED BY OPERATION OF LAW OR OTHERWISE, INCLUDING, WITHOUT LIMITATION, ALL IMPLIED WARRANTIES OF MERCHANTABILITY AND FITNESS OR FITNESS FOR A PARTICULAR PURPOSE. UNDER NO CIRCUMSTANCES, AND IN NO EVENT, WILL ALT BE LIABLE FOR PERSONAL INJURY OR PROPERTY DAMAGE OR ANY OTHER LOSS, DAMAGE, COST OF REPAIRS OR INCIDENTAL, PUNITIVE, SPECIAL, CONSEQUENTIAL, OR LIQUIDATED DAMAGES OF ANY KIND, WHETHER BASED UPON WARRANTY, CONTRACT, STRICT LIABILITY, NEGLIGENCE OR ANY OTHER CAUSE OF ACTION ARISING IN CONNECTION WITH THE DESIGN, MANUFACTURE, SALE, TRANSPORTATION, INSTALLATION, USE OR REPAIR OF THE PRODUCTS SOLD BY ALT. BUYER HEREBY ACKNOWLEDGES AND AGREES THAT UNDER NO CIRCUMSTANCES, AND IN NO EVENT, SHALL ALT'S LIABILITY, IF ANY, EXCEED THE NET SALES PRICE OF THE DEFECTIVE PRODUCT(S); NO ADDITIONAL ALLOWANCE SHALL BE MADE FOR THE LABOR OR EXPENSE OF REPAIRING OR REPLACING DEFECTIVE PRODUCTS OR WORKMANSHIP OR DAMAGE RESULTING FROM THE SAME

FORCE MAJEURE: ALT assumes no responsibility or liability and will accept no backcharge for loss or damage due to delay or inability to deliver, caused by acts of God, war, labor difficulties, accidents, inability to obtain materials, delays of carriers, contractors or suppliers or any other causes of any kind whatever beyond the control of ALT. Under no circumstances shall ALT be liable for any special, consequential, incidental, indirect, or liquidated damages, losses, or expense (whether or not based on negligence) arising directly or indirectly from delays or failure to give notice of delay. **RECOMMENDATIONS BY ALT:** Buyer acknowledges that ALT does not make and specifically negates, renounces and disclaims any recommendations, with respect to the products sold, their use, their maintenance, or the accuracy or reliability of any information, designs or documents furnished to Buyer. Failure by ALT to make recommendations or give advice to Buyer shall not impose any liability upon ALT. INDEMNIFICATION: The Buyer shall, at its own expense, apply for and obtain any permits and inspections required for the installation and/or use of the products. ALT makes no promise or representation that the products or services will conform to any federal, state or local laws ordinances, regulations, codes or standards, except as particularly specified and agreed upon in writing by an authorized representative of ALT. ALT's products are not for use in or with any nuclear facility unless specifically so stated by ALT in writing. ALT shall not be responsible for any losses or damages sustained by the Buyer or any other person as a result of improper installation or misapplication of the products. Buyer shall defend, indemnify and hold harmless ALT and its agents and employees against any loss, damage, claim, suit, liability, judgment or expense (including, without limitation, attorney's fees) arising out of or in connection with any injury, disease or death of persons (including, without limitation, Buyer's employees and agents) or damage to or loss of any property or the environment, or violation of any applicable laws or regulations resulting from or in connection with the sale, transportation, installation, use, or repair of the products by Buyer or of the information, designs, services or other work supplied to Buyer, whether caused by the concurrent and/or contributory negligence of Buyer, ALT, or any of their agents, employees or suppliers. The obligations, indemnities and covenants contained in this paragraph shall survive the consummation or termination of this transaction.

**INSPECTION AND ACCEPTANCE:** Claims for damage, shortage or errors in shipping must be reported within one (1) day following delivery to Buyer. Buyer shall have seven (7) days from the date Buyer receives any products to inspect such products and services for defects and nonconformance which are not due to damage, shortage or errors in shipping and notify ALT, in writing, of any defects, nonconformance or rejection of such products. After such seven (7) day period, Buyer shall be deemed to have irrevocably accepted the products, if not previously accepted. After such acceptance, Buyer shall have no right to reject the products for any reason or to revoke acceptance. Buyer hereby agrees that such seven (7) day period is a reasonable amount of time for such inspection and revocation.

**CANCELLATION:** Orders placed and accepted can be canceled only with ALT's written consent and upon terms which will save ALT from loss. No Product may be returned for credit or adjustment without written permission from ALT.

RETURNS: If permitted by ALT, Buyer shall return any product which ALT stocks subject to a 20% restocking charge and transportation charges if: (i) it is in new condition, suitable for resale in its undamaged original packaging and with all its original parts and (ii) it has not been used, installed, modified, rebuilt, reconditioned, repaired, altered or damaged. Buyer's surplus job returns, and those not meeting (i) and (ii) above, will be evaluated on an individual basis after Buyer has contacted ALT's authorized representative for prior written permission. Except for items ALT stocks which meet (i) and (ii), above, credit memoranda issued for authorized returns shall be subject to the following deductions: (a) cost of putting items in salable condition; (b) transportation charges, if not prepaid; and (c) handling and restocking charges. SHIPMENTS: All products are shipped F.O.B., point of shipment. Risk of loss shall transfer to the Buyer upon tender of goods to Buyer, Buyer's representative, or common carrier. The cost of any special packing or special handling caused by Buyer's requirements or requests shall be added to the amount of the order. If Buyer causes or requests a shipment delay, or if ALT ships or delivers the products erroneously as a result of inaccurate, incomplete or misleading information supplied by Buyer or its agents or employees, storage and all other additional costs and risks shall be borne solely by Buyer. Claims for products damaged or lost in transit should be made by Buyer to the carrier, as ALT's responsibility ceases upon tender of goods to Buyer, Buyer's representative or common carrier.

**TAXES:** The amount of any sales, excise or other taxes, if any, applicable to the products shall be the obligation of the Buyer and where possible, added to the purchase price and shall be paid by Buyer unless Buyer provides ALT with an exemption certificate acceptable to the taxing authorities. Buyer shall promptly pay to ALT upon demand the amount of any taxes of which ALT is advised subsequent to the delivery of the products.

SEVERABILITY: If any provision hereof is held to be illegal, invalid or unenforceable under any present or future laws, such provision shall be fully severable and the terms and conditions herein shall be construed and enforced as if such illegal, invalid or unenforceable provision had never been made a part hereof.

SET-OFF: Buyer shall not be entitled to set-off any amounts due Buyer against any amount due ALT in connection with this transaction.

**NON-WAIVER:** ALT's failure to insist upon the strict performance of any term or condition herein shall not be deemed a waiver of any of ALT's rights or remedies hereunder, nor of its right to insist upon the strict performance of the same or any other term herein in the future.

**ENTIRE AGREEMENT:** This document constitutes the entire, complete, and exclusive agreement between the parties with respect to the subject matter hereof. The terms and conditions contained herein may not be added to, modified, superseded or otherwise altered except by a written modification signed by an ALT officer.

N P: 800.950.7960 | sales@allGfab.com

## Reference

## Fraction-Decimal-Metric

Fractional Inches	<b>Decimal Inches</b>	Millimeters
1/16	0.0625	1.6
1/8	0.1250	3.2
3/16	0.1875	4.8
1/4	0.2500	6.4
5/16	0.3125	7.9
3/8	0.3750	9.5
7/16	0.4375	11.1
1/2	0.5000	12.7
9/16	0.5625	14.3
5/8	0.6250	15.9
11/16	0.6875	17.5
3/4	0.7500	19.1
13/16	0.8125	20.6
7/8	0.8750	22.2
15/16	0.9375	23.8
1	1.0000	25.4

## **Metric Conversion Factors**

From	x	Factor	=	То
inches (in)	х	2.5	=	centimeters (cm)
feet (ft)	х	30	=	centimeters (cm)
square inches (sqin)	х	6.5	=	square centimeters (sqcm)
square feet (sqft)	х	0.09	=	square meters (sqm)
pounds (lb)	х	0.45	=	kilograms (kg)

## **Steel Gage Thickness**

Gage	Inches	Millimeters
10	0.1345	3.416
11	0.1196	3.038
12	0.1046	2.657
13	0.0897	2.278
14 15	0.0747	1.897
15	0.0673	1.709
16	0.0598	1.519

## **AWG Wire Sizes**

AWG Size	Stranded OD, Inches	Stranded OD, mm	Solid OD, Inches	Solid OD, mm
4/0	0.528	13.41	0.460	11.68
2/0	0.419	10.64	0.409	10.39
1/0	0.373	9.47	0.324	8.23
#2	0.292	7.42	0.257	6.53
#4	0.232	5.88	0.204	5.18
#6	0.184	4.66	0.162	4.11
#8	0.146	3.70	0.128	3.25
#10	0.116	2.94	0.102	2.59



## **CAPACITY & CAPABILITY**

Nationwide facilities equipped with advanced and proprietary equipment make the manufacturing process, and scheduling, predictable and efficient.

- Light and heavy commercial construction components
- Lightning protection and grounding systems, and components
- Functional and aesthetic applications

Advanced 3D modeling illuminates the roughest of ideas.


## **QUALITY**

Underwriters Laboratories, Inc. (UL) Listed Manufacturer for Grounding Materials (#E169796) and Lightning Protection Components (#153482). UL Listed components meet and exceed UL96, NFPA780, and LPI175 lightning protection standards.

**3G**, **4G**, **5G** – **allG Fabrication** evolves to meet the demands of the technology and carriers pushing wireless evolution.

Our wireless site accessories remain in strict compliance with the Telecommunication Industry Association (TIA) standards.





## **SALES & SHIPPING**

allG Fabrication's sales professionals understand the demands placed on the materials and systems we manufacture and fabricate. Aggressive schedules aren't a surprise.

We don't require a part number. All we require is an understanding of your needs and schedule.

Exceptional shipping options meet your needs anywhere in the country, and anywhere in the field.

Orders are tracked using our "door to use" platform.



Our products are designed, developed and fabricated in Argyle, Texas. allG Fabrication facilities are located in Atlanta, Oklahoma City, Houston, and San Antonio.

Attached retail stores supply your everyday needs. Visit us. Save time. Save money.



allGfab.com