

# ATTACHMENTS

CORPORATE SERVICES AND FINANCE COMMITTEE MEETING

9 December 2014

5.30pm

City of Albany Council Chambers

## TABLE OF CONTENTS

ATTACHMENT	REPORT	DESCRIPTION	PG #
	NO.		
C	CSF	Corporate Services & Finance Committee	
	CSF132	<ul> <li>FINANCIAL ACTIVITY STATEMENT – OCTOBER AND NOVEMBER 2014</li> </ul>	2
	CSF133	<ul> <li>LIST OF ACCOUNTS FOR PAYMENT – NOVEMBVER 2014</li> </ul>	20
	CSF134	<ul> <li>DELEGATED AUTHORITY REPORTS – NOVEMBER 2014</li> </ul>	34
	CSF135	<ul> <li>FUTURE MANAGEMENT OF LOT 6981 ALBANY HIGHWAY, DROME</li> </ul>	39

# **City of Albany**

# MONTHLY FINANCIAL REPORT

# For the Period Ended 31st October 2014

## **TABLE OF CONTENTS**

**Compliation Report** 

- Statement of Financial Activity
- Note 1 Major Variances
- Note 2 Net Current Funding Position
- Note 3 Cash Investments
- Note 3A Cash and Investments- Graphical Representation
- Note 4 Receivables
- Note 5 Capital Acquisitions

#### City of Albany Compilation Report For the Period Ended 31st October 2014

#### **Report Purpose**

This report is prepared to meet the requirements of Local Government (Financial Management) Regulations 1996, Regulation 34.

#### Overview

Summary reports and graphical progressive graphs are provided on page 3, 4 and 5. The investment of surplus funds is not in accordance with the policy, with the reasons stated in note 4. Overall, resources, both time and financial, have been dedicated to the Anzac commerciation event. With this now complete, normal operations will resume.

This will see the focus of the staff move back to regular capital projects and operational workload.

#### Statement of Financial Activity by reporting nature or type

Is presented on page 3 and shows a surplus For the Period Ended 31st October 2014 of \$27,951,282.

Note: The Statements and accompanying notes are prepared based on all transactions recorded at the time of preparation and may vary.

#### Preparation

Prepared by: Sophie Beech Reviewed by: Duncan Olde Date prepared: 6 November 2014.

#### City of Albany STATEMENT OF FINANCIAL ACTIVITY (Nature or Type) For the Period Ended 31st October 2014

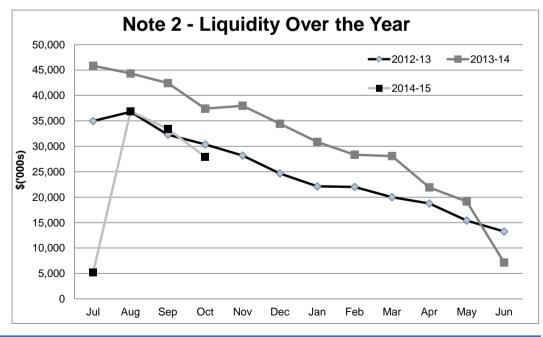
Fees and Charges Interest Emrings Other Revenue         16.639.888         9.038.971         8.972         11.324.972         11.324.972         11.324.972         11.324.972         11.349.972         11.349.972         11.349.972         11.349.972         11.349.972         11.325.976         (12.975)         0.90         0			Original	Revised	YTD	YTD			
Note         Note         Note         Note         Note         Note           Grants & Subsidies         Grants & Subsidies         5,254,683         5,507,388         1,157,027         1,476,750         (40,227)         (2,276)         (40,227)         (2,276)         (40,227)         (2,276)         (40,227)         (2,276)         (40,227)         (2,276)         (40,227)         (2,276)         (40,227)         (2,276)         (40,227)         (2,276)         (40,227)         (2,276)         (40,227)         (2,272)         (3,376)         (1,276,230)         (1,267,231)         (1,267,231)         (1,267,231)         (1,267,231)         (1,267,231)         (1,267,231)         (1,267,231)         (1,267,231)         (1,267,231)         (1,267,231)         (1,267,231)         (1,267,231)         (1,267,231)         (1,267,231)         (1,267,231)         (1,267,231)         (1,267,231)         (1,267,231)         (1,277,231)         (0,07,560)         (1,07,510)									
Operating Revenues Contributions, Donatione & Reimbursements         5         5         5         5         5         7         6           Contributions, Donatione & Reimbursements         5         5         5         7 <td></td> <td>Note</td> <td>Budget</td> <td>Budget</td> <td>(a)</td> <td>(b)</td> <td>(b)-(a)</td> <td>(b)-(a)/(b)</td> <td></td>		Note	Budget	Budget	(a)	(b)	(b)-(a)	(b)-(a)/(b)	
Grants & Subsidies         5.254.888         5.507.388         1.171.027         1.476.759         (40.207)         (2.275)           Fees and Charges         16.533.886         9.038.971         8.376.469         (5.256.8)         (10.75%)           Interest Earnings         11.832.568         (10.356.98)         (75.357.8)         (10.77%)         (10.77%)           Operating Expense         12.627.333         (7.437.790)         (7.252.68)         (10.052)         2.578.3         20.7%           Utilities Charges         (18.4002)         2.447.1032         (2.427.133)         (7.437.790)         (7.252.68)         (180.952)         2.578.3         20.7%           Utilities Charges         (18.93.907)         (19.241.810)         (6.153.228)         (6.21.906)         (7.40.908) </td <td>Operating Revenues</td> <td>Note</td> <td></td> <td>\$</td> <td>\$</td> <td>\$</td> <td>\$</td> <td>%</td> <td></td>	Operating Revenues	Note		\$	\$	\$	\$	%	
Fees and Charges         16.633.888         10.033.971         8.2772         2.24.845,727         11.471,556         11.322,568         (13.8,989)           Coparating Expense         Employee Costs         11.86,93,2891         (12.872,3311         (4.224,132)         (4.224,132)         (2.258)         (13.8,989)           Materials and Contracts         (12.672,331)         (4.224,132)         (4.224,132)         (4.224,132)         (2.255)         (7.361)         (2.255)         (10.075)           Instrance Expenses         (792,644)         (792,644)         (792,644)         (792,644)         (2.275)         (10.455)         (10.675)         (10.455)         (10.455)         (10.455)         (10.455)         (10.455)         (10.455)         (10.455)         (10.455)         (10.455)         (10.455)         (10.455)         (10.455)         (10.455)         (10.455)         (10.455)         (10.455)         (10.455)         (10.455)         (10.455)			5,254,693						
Interest Earnings         1.209.085         3.24.282         3.24.883         1.22.06         3.44.382           Other Revenue         Total (Excluding Rates)         2.2.26         3.44.382         3.24.383         1.2.206         3.44.382         3.24.383         1.2.206         3.44.382         3.24.382         3.24.383         1.2.27.483         1.2.27.483         1.2.27.483         1.2.27.2.483         1.2.27.2.483         1.2.27.2.483         1.2.27.2.483         1.2.27.2.483         1.2.27.2.483         1.2.27.2.483         1.2.27.2.483         1.2.27.2.483         1.2.27.2.483         1.2.27.2.483         1.2.27.2.483         1.2.27.2.483         1.2.27.2.483         1.2.27.2.483         1.2.27.2.483         1.2.27.381         1.4.22.41.22         1.4.24.12,12         1.2.27.5.11			,	1,100,356		396,598	(75,889)	· · · · · ·	
Other Revenue         389,000         99,799         112,5272         25,783         2,7%           Operating Expense Employee Costs         24,449,032         24,449,032         24,445,727         11,471,556         11,325,585         (18,9,989)           Materials and Contracts         (11,90,192)         22,272,333         (7,437,747)         14,471,556         11,325,585         (12,63,988)         100,052         2,5%,85         2,5%,85         2,5%,85         2,5%,85         2,5%,85         2,5%,85         2,5%,85         2,5%,85         100,052         2,5%,85         100,052         2,5%,85         2,5%,85         2,5%,85         2,5%,85         11,50,98         11,55,85         11,55,85         11,55,85         11,55,85         11,50,95         11,52,05	÷						· · · · · · · · · · · · · · · · · · ·		▼
Total (Excluding Rates)         24,446,032         24,445,727         11,471,556         11,332,568         (138,989)           Employee Costs         Materials and Contracts         (138,981)         (22,272,383)         (22,272,383)         (22,272,433,790)         (52,552,833)         (120,551)         (20,552,571)           Depreciation (Non-Current Assets)         (11,840,660)         (15,80,660)         (12,572,381)         (12,572,381)         (12,572,381)         (12,572,381)         (12,572,581)         (12,572,581)         (12,572,581)         (12,572,581)         (12,572,581)         (12,572,581)         (12,572,581)         (12,572,581)         (12,572,581)         (12,572,581)         (12,572,581)         (12,572,581)         (12,572,581)         (12,572,581)         (12,572,561)         (12,							-		
Operating Expense Employee Costs         (22.274.383)         (22.272.383)         (7.453.790)         (7.252.883)         (126.651)         (22.95)           Materials and Contracts         (18.931.907)         (19.241.810)         (6.135.226)         (6.261.856)         (126.651)         (2.95)           Insurance Expenses         (12.672.381)         (4.274.132)         (4.241.132)         (12.632)         (12.632)         (12.632)         (12.672.81)         (4.241.132)         (12.632)         (12.672.81)								20.7%	
Emptyse Costs         (22,272,383)         (22,272,38)         (22,272,38)         (22,272,38)         (22,272,38)         (22,272,38)         (22,272,38)         (22,272,38)         (22,272,38)         (22,272,38)         (22,272,38)         (22,272,38)         (22,272,38)         (22,272,38)         (22,272,38)         (22,272,38)         (22,272,38)         (22,272,38)         (22,272,38)	,		24,410,032	24,045,727	11,471,556	11,332,506	(130,900)		
Materials and Contrads         (18.931.907)         (19.241.810)         (13.9228)         (22.91.853)         (22.95)           Unlitions         (19.40.060)         (19.424.130)         (4.224.132)         (20.90)         0			(22 274 383)	(22 272 383)	(7 433 790)	(7 252 838)	180 952	2.5%	•
Utilities Charges       (1:840.000)       (1:840.000)       (1:82,123)       (422,132)       (42,132)       (42				N 1 1 1	1 1 1 1 1 1 1 1 1 1 1 1 1 1 1 1 1 1 1	1 1 1 1 1 1 1 1 1 1 1 1 1 1 1 1 1 1 1			
Depreziation (Non-Current Assets) Interest Expenses         (12.672.381)         (4.224.132)         (4.224.132)         0         0.0%           Insurance Expenses         (12.672.381)         (12.672.381)         (4.224.132)         (4.224.132)         0         0.0%           Constributions Expenses         (12.672.381)         (12.672.381)         (12.872.381)				1 1 1 1 1 1 1 1 1 1 1 1 1 1 1 1 1 1 1	1 1 1 1 1 1 1 1 1 1 1 1 1 1 1 1 1 1 1				▼
Insurance Expenses       (72,2,44)       (72,2,45)       (72,2,44)       (72,2,44)       (72,2,44)       (72,2,44)       (72,2,45)       (72,2,5)       (72,2,5)       (72,2,5)	Depreciation (Non-Current Assets)		1 1 1 1 1 1 1 1 1 1 1 1 1 1 1 1 1 1 1	1 1 1 1 1 1 1 1 1 1 1 1 1 1 1 1 1 1 1					
Loss on Asset Disposal         0	Interest Expenses		(974,068)	(974,068)	(76,596)	(29,235)	47,361	162.0%	
Other Expenditure         [10,257,506]         [10,07,55,506]         [10,07,55]			(792,644)	(792,644)	0	(2)	(2)	(100.0%)	
Less Allocated to Infrastructure         Total         917,410         922,435         307,478         400,795         93,317         (23.3%)           Contributions for the Development of Assets         (59,387,246)         (59,752,557)         (19,173,293)         (19,017,950)         155,343         (23.3%)           Contributions, Donations & Reimbursements         13,198,927         13,396,767         1,990,129         2,216,657         226,528         10.2%           Funding Balance Adjustment         Adjust (Profit)/Loss on Asset Disposal         (8,620,287)         (8,282,063)         (5,483,608)         (5,019,431)         242,882           Funding Balance Adjustment         Adjust (Profit)/Loss on Asset Disposal         (12,672,381         12,672,381         4,224,132         0         0.0%           Adjust (Profit)/Loss on Asset Disposal         Total         912,250         387,796         340,999         (46,797)         (13,7%)           Proceeds from Disposal of Assets         Total         5         (16,979,421)         (18,063,344)         (2,355,029)         (2,154,463)         200,566         9.3%         193,357           Plant and Equipment         5         (6,127,787)         (49,198,428)         (11,202,086)         (11,41,136)         (3,94,421         4.47%         193,345         5 <td< td=""><td></td><td></td><td></td><td></td><td>-</td><td>-</td><td>0</td><td></td><td></td></td<>					-	-	0		
Total         (59,387,246)         (59,752,557)         (19,173,293)         (19,017,950)         155,343           Contributions for the Development of Assets         13,198,927         13,396,767         1,990,129         2,216,657         226,528         10.2%           Contributions, Donations & Reimbursements         Net Operating Result Excluding Rates         (6,620,287)         (8,282,063)         (5,483,608)         (5,019,431)         242,882           Funding Balance Adjustment Add Back Depreciation         (12,672,381)         4,224,132         (12,672,381)         2,426,529         0         0         0           Capital Revenues         Proceeds from Disposal of Assets         12,672,381         12,672,381         4,224,132         0         0.0%           Plant and Equipment         5         (16,579,242)         (18,063,384)         (2355,029)         (21,54,463)         200,566         9.3%         (13,7%)           Infrastructure Assets - Roads         5         (61,26,682)         (61,41,199)         (12,27,06)         (79,055)         394,421         4,7%         (13,7%)           Infrastructure Assets - Sother         Total         5         (61,26,827)         (12,67,381)         (23,936,455)         394,421         4,7%         (4,75,78)         (13,98,455)         3765,573         (1	•					1 1 1 1 1 1 1 1 1 1 1 1 1 1 1 1 1 1 1			
Contributions for the Development of Assets Grants & Subsidies         13,198,927         13,396,767         1,990,129         2,216,657         226,528         10.2%         4           Net Operating Result Excluding Rates         (8,620,287)         (8,282,063)         (6,483,608)         (5,019,431)         242,882         0         0.0%           Add Back Depreciation Adjust (Profit)/Loss on Asset Disposal Funds Demanded From Operations         12,672,381         12,672,381         4,224,132         0         0.0%           Capital Revenues Proceeds from Disposal of Assets         Total         305,592         0         0         0         0         0           Funding Balance Adjustment Adjust (Profit)/Loss on Asset Disposal Funds Demanded From Operations         Total         12,672,381         12,672,381         4,224,132         0         0.0%           Capital Revenues Proceeds from Disposal of Assets         Total         14,357,686         4,695,910         (12,59,476)         (795,299)         (46,797)         (13,7%)           Land and Buildings Plant and Equipment         5         (16,979,242)         (18,063,384)         (2,255,029)         (2,154,463)         200,566         9.3%, ¥         198,3%         (46,5797)         128,365,950         184,021         1232,865         19,37,85         (4,76,577)         13,94,21         14,7%,								(23.3%)	▼
Grants & Subsidies       13,198,927       13,396,767       1,990,129       2,216,657       226,528       10.2%         Net Operating Result Excluding Rates       (6,620,287)       (6,282,063)       (5,483,608)       (5,019,431)       242,882         Funding Balance Adjustment       (6,620,287)       (6,282,063)       (5,483,608)       (5,019,431)       242,882         Adjust (Profit)/Loss on Asset Disposal       12,672,381       12,672,381       4,224,132       0       0.0%         Adjust (Profit)/Loss on Asset Disposal       12,672,381       12,672,381       4,224,132       0       0.0%         Proceeds from Disposal of Assets       04,357,686       4,695,910       (1,259,476)       (795,299)       0       0         Proceeds from Disposal of Assets       016,979,422)       18,063,384       (2,355,029)       (2,154,463)       220,056       9.3%       198,3%         Land and Buildings       5       (16,579,242)       (18,063,384)       (2,355,029)       (2,154,463)       220,566       9.3%       198,3%         Infrastructure Assets - Roads       5       (16,777,89)       (18,462,827)       (13,17,96)       (346,507)       (79,055)       184,021       222,28%       198,3%       198,3%       198,3%       198,3%       198,3%       198,3%	lotai		(59,387,246)	(59,752,557)	(19,173,293)	(19,017,950)	155,343		
Grants & Subsidies Contributions, Donations & Reimbursements       13,198,927       13,396,767       1,990,129       2,216,657       226,528       10.2%         Net Operating Result Excluding Rates       (6,620,287)       (6,282,063)       (5,483,608)       (5,019,431)       242,882         Funding Balance Adjustment Adjust (Profit)/Loss on Asset Disposal Funds Demanded From Operations       12,672,381       12,672,381       4,224,132       0       0.0%         Capital Revenues Proceeds from Disposal of Assets       012,250       912,250       917,250       387,796       340,999       (46,797)       (13,7%)         Proceeds from Disposal of Assets       012,250       912,250       912,250       387,796       340,999       (46,797)       (13,7%)         Plant and Equipment       5       (16,579,242)       (18,063,384)       (2,355,029)       (20,566)       9.3%, ¶         Infrastructure Assets - Roads       5       (16,17,789)       (18,628,07)       (19,114,109)       (12,27,055)       (184,021       222,28%       198,3%       198,3%         Infrastructure Assets - Roads       5       (14,153,577)       (15,18,357)       (126,693)       (125,113)       1,580       1.3%         Infrastructure Assets - Other       Total       (46,530,575)       (49,168,286)       (11,20,046)	Contributions for the Development of Assets								
Contributions, Donations & Reimbursements         13,150,000         13,228,000         228,000         449,295         221,295         49.3%           Net Operating Result Excluding Rates         (6,620,287)         (6,282,063)         (5,483,608)         (5,019,431)         242,882           Funding Balance Adjustment Add Back Depreciation Adjust (Profit)/Loss on Asset Disposal Funds Demanded From Operations         12,672,381         12,672,381         4,224,132         0         0.0%           Capital Revenues Proceeds from Disposal of Assets         Total         912,250         912,250         387,796         340,999         (46,797)         (13.7%)           Land and Equipment Funditure Assets - Roads Infrastructure Assets - Roads         5         (16,979,242)         (18,063,384)         (2,355,029)         (2,154,463)         200,566         9.3%         198,3%           Infrastructure Assets - Roads         5         (16,2682)         (14,149)         (12,705,688         2,191,334         55.7%         198,3%         1,3%         1,220,000         1,220,000         1,220,000         1,21,200,205         1,21,37         1,283         1,376,573         1,376           Land and Equipment Functing/Borowing Debt Redemption Loan Drawn Down         Total         5         (4,158,397)         (49,168,266)         (11,200,459)         (8,025,925)         3,			12 100 027	10 000 707	1 000 100	2 246 657	226 528	10.00/	
Net Operating Result Excluding Rates         (8,620,287)         (8,282,063)         (5,483,608)         (5,019,431)         242,882           Funding Balance Adjustment Add Back Depreciation Adjust (Profit)/Loss on Asset Disposal Funds Demanded From Operations         12,672,381         12,672,381         4,224,132         0         0.0%           Capital Revenues Proceeds from Disposal of Assets         912,250         912,250         387,796         340,999         (46,797)         (13,7%)           Proceeds from Disposal of Assets         0         912,250         912,250         387,796         340,999         (46,797)         (13,7%)           Proceeds from Disposal of Assets         0         912,250         912,250         387,796         340,999         (46,797)         (13,7%)           Proceeds from Disposal of Assets         0         912,250         912,250         387,796         340,999         (46,797)         (13,7%)           Infrastructure Assets - Noads Infrastructure Assets - Other         5         (16,979,242)         (18,063,384)         (2,355,029)         (2,154,463)         205,565         393,4421         44,7%         44,7%         44,7%         3,755,573         198,33%         25,7%         198,3577         (286,357)         (126,693)         (125,113)         1,580         1,3%							- /		
Funding Balance Adjustment         Add Back Depreciation         Adjust (Profit)/Loss on Asset Disposal         Funds Demanded From Operations         Capital Revenues         Proceeds from Disposal of Assets         Total         Acquisition of Fixed Assets         Land and Buildings         Plant and Equipment         Furniture and Equipment         Furniture and Equipment         Structure Assets - Roads         Infrastructure Assets - Noads         Infrastructure Assets - Noads         Infrastructure Assets - Other         Total         Debt Redemption         Loan Drawn Down         Total         Restricted Funding Movements         Opening Funding Surplus(Deficit)         Restricted Cash Utilised - Loan         Transfer from Reserves         Transfer from Reserves         Transfer from Reserves         Transfer from Reserves         Transfer for Reserves       30.668.026       30.668.	Contributions, Donations & Reinbursements		13,130,000	13,220,000	220,000	449,293	221,295	49.37	•
Funding Balance Adjustment         Add Back Depreciation         Adjust (Profit)/Loss on Asset Disposal         Funds Demanded From Operations         Capital Revenues         Proceeds from Disposal of Assets         Total         Acquisition of Fixed Assets         Land and Buildings         Plant and Equipment         Furniture and Equipment         Furniture and Equipment         Structure Assets - Roads         Infrastructure Assets - Noads         Infrastructure Assets - Noads         Infrastructure Assets - Other         Total         Debt Redemption         Loan Drawn Down         Total         Restricted Funding Movements         Opening Funding Surplus(Deficit)         Restricted Cash Utilised - Loan         Transfer from Reserves         Transfer from Reserves         Transfer from Reserves         Transfer from Reserves         Transfer for Reserves       30.668.026       30.668.	Net Operating Result Excluding Rates		(8,620,287)	(8,282,063)	(5,483,608)	(5,019,431)	242,882		
Add Back Depreciation       Adjust (Profit)/Loss on Asset Disposal       12,672,381       12,672,381       4,224,132       4,224,132       0       0         Capital Revenues       Funds Demanded From Operations       4,357,686       4,695,910       (1,259,476)       (795,299)       0       0         Capital Revenues       Total       912,250       387,796       340,999       (46,797)       (13,7%)         Acquisition of Fixed Assets       14,674,5498       (16,079,242)       (18,063,384)       (2,355,029)       (2,154,463)       200,566       9.3%       12,87%         Plant and Equipment       5       (16,079,242)       (18,063,384)       (2,355,029)       (2,154,463)       200,566       9.3%       12,87%         Infrastructure Assets - Roads       Infrastructure Assets - Roads       (1,77,77,89)       (18,26,271)       (16,125,789)       (3,934,455)       (3,94,455)       (3,94,455)       (4,4,77%       (1,518,357)       (12,693)       (12,5113)       (1,580)       1.3%         Debt Redemption       1,220,000       1,220,000       0 </td <td></td> <td></td> <td></td> <td>(-, - ,,</td> <td>(,,,,,,,,,,,,,,,,,,,,,,,,,,,,,,,,,,,,,,</td> <td>(110 11 11 11</td> <td></td> <td></td> <td></td>				(-, - ,,	(,,,,,,,,,,,,,,,,,,,,,,,,,,,,,,,,,,,,,,	(110 11 11 11			
Adjust (Profit)/Loss on Asset Disposal Funds Demanded From Operations       305,592       305,592       0       0       0         Capital Revenues Proceeds from Disposal of Assets       Total       912,250       387,796       340,999       (46,797)       (13.7%)         Acquisition of Fixed Assets       Total       912,250       912,250       387,796       340,999       (46,797)         Land and Buildings       5       (16,979,242)       (18.063,384)       (2,355,029)       (2,154,463)       200,566       9.3%         Furniture and Equipment       5       (4,745,398)       (5,05,988)       (1,181,136)       (395,905)       785,231       198.3%         Infrastructure Assets - Roads       5       (6,126,682)       (6,141,199)       (1,277,056)       (882,635)       394,421       44.7%         Infrastructure Assets - Other       Total       (46,530,575)       (49,168,286)       (11,202,086)       (7,446,513)       3,755,573         Debt Redemption       (1,518,357)       (1,518,357)       (126,693)       (125,113)       1,580       1.3%         Loan Drawn Down       Total       3,764,746       4,978,843       4,978,843       5,685,836       706,993       12.4%       1.3%         Opening Funding Surplus(Deficit)       3,764,746	Funding Balance Adjustment								
Funds Demanded From Operations         4,357,686         4,695,910         (1,259,476)         (795,299)         (46,797)           Capital Revenues Proceeds from Disposal of Assets         Total         912,250         387,796         340,999         (46,797)         (13.7%)           Acquisition of Fixed Assets Land and Buildings         5         (16,979,242)         (18,063,384)         (2.355,029)         (2,154,463)         200,566         9.3%         (13.7%)           Infrastructure Assets - Roads         5         (16,979,242)         (18,063,384)         (2.355,029)         (2,154,463)         200,566         9.3%         (18,079,242)           Infrastructure Assets - Noads         5         (921,464)         (10,14,464)         (263,076)         (79,655)         184,021         223,28%           Infrastructure Assets - Other         5         (17,757,789)         (18,946,271)         (6,125,789)         (3,934,455)         2,191,334         55.7%           Debt Redemption         1,518,3577         (126,693)         (125,113)         1,580         1.3%           Loan Drawn Down         Total         3,764,746         4,978,843         4,978,843         5,685,836         706,993         12.4%           Qpening Funding Surplus(Deficit) Restricted Cash Utilised - Loan         3,764,746         <	Add Back Depreciation		12,672,381	12,672,381	4,224,132	4,224,132	0	0.0%	
Capital Revenues Proceeds from Disposal of Assets         Total         912,250         387,796         340,999         (46,797)         (13.7%)           Acquisition of Fixed Assets         5         (16,979,242)         (18,063,384)         (2,355,029)         (2,154,463)         200,566         9.3%         (46,797)           Plant and Buildings         5         (16,979,242)         (18,063,384)         (2,355,029)         (2,154,463)         200,566         9.3%         (46,797)           Infrastructure and Equipment         5         (16,1979,242)         (18,063,384)         (2,355,029)         (2,154,463)         200,566         9.3%         (18,063,376)         (79,055)         184,021         232.8%         (16,127,789)         (18,946,271)         (6,127,789)         (3,934,455)         394,421         44,7%         (4,7%         (17,757,789)         (18,946,271)         (6,125,789)         (3,934,455)         2,191,334         5,57%         (46,530,575)         (49,168,286)         (11,202,086)         (7,446,513)         3,755,573         (1,518,357)         (126,693)         (125,113)         1,580         1,3%           Loan Drawn Down         Total         0         (13,059,934)         (13,059,934)         (13,059,934)         0         0         0         0         0         0<	Adjust (Profit)/Loss on Asset Disposal		305,592	305,592	0	0	0		
Proceeds from Disposal of Assets         Total         912,250         912,250         387,796         340,999         (46,797)         (13.7%)           Acquisition of Fixed Assets         912,250         912,250         387,796         340,999         (46,797)         (11,11,10)         (21,51,463)         (200,566         9.3%         (41,75,78)         (41,75,789)         (41,757,789)         (12,12,70,056)         (882,635)         394,421         44.7%         (46,530,575)         (49,168,286)         (11,202,086)         (7,446,513)         3,755,573         3,755,573         3,755,573         3,755,573         3,755,573         3,756,573         3,756,573         3,756,573         3,756,573         3,756,573         3,756,573         3,750,575         446,530,5	Funds Demanded From Operations		4,357,686	4,695,910	(1,259,476)	(795,299)			
Proceeds from Disposal of Assets         Total         912,250         912,250         387,796         340,999         (46,797)         (13.7%)           Acquisition of Fixed Assets         912,250         912,250         387,796         340,999         (46,797)         (11,11,10)         (21,51,463)         (200,566         9.3%         (41,75,78)         (41,75,789)         (41,757,789)         (12,12,70,056)         (882,635)         394,421         44.7%         (46,530,575)         (49,168,286)         (11,202,086)         (7,446,513)         3,755,573         3,755,573         3,755,573         3,755,573         3,755,573         3,756,573         3,756,573         3,756,573         3,756,573         3,756,573         3,756,573         3,750,575         446,530,5									
Total         912,250         912,250         387,796         340,999         (46,797)           Acquisition of Fixed Assets         5         (16,979,242)         (18,063,384)         (2,355,029)         (2,154,463)         200,566         9.3%           Plant and Equipment         5         (4,745,398)         (5,005,968)         (1,181,136)         (395,905)         785,231         198.3%           Infrastructure Assets - Roads         5         (6,126,682)         (6,141,199)         (1,277,056)         (882,635)         394,421         44.7%           Infrastructure Assets - Other         5         (4,530,575)         (49,168,286)         (11,202,086)         (7,446,513)         3,755,573           Financing/Borrowing         0         (1,518,357)         (126,693)         (125,113)         1,580         1.3%           Debt Redemption         (1,518,357)         (126,693)         (125,113)         1,580         1.3%           Loan Drawn Down         Total         (41,558,996)         (43,858,483)         (12,200,459)         (8,025,925)         3,710,357           Restricted Funding Movements         0         1,220,000         0         0         0         0         0         0         0         0         0         0         0	•								
Acquisition of Fixed Assets       Land and Buildings       5       (16,979,242)       (18,063,384)       (2,355,029)       (2,154,463)       200,566       9.3%         Plant and Equipment       5       (4,745,398)       (5,005,968)       (1,181,136)       (395,905)       785,231       198.3%         Furniture and Equipment       5       (921,464)       (1,011,464)       (263,076)       (79,055)       184,021       232.8%         Infrastructure Assets - Roads       5       (6,126,682)       (6,141,199)       (1,277,056)       (3,934,455)       2,914,344       55.7%         Infrastructure Assets - Other       Total       (46,530,575)       (49,168,286)       (11,202,086)       (7,446,513)       3,755,573         Pinancing/Borrowing       1,220,000       1,3%       1,3%       1,3%       1,3%       1,3%       1,3%       1,220,000       0       0       0       1,220,000       0       0       0       1,28%       3,0,	•							(13.7%)	
Land and Buildings       5       (16,979,242)       (18,063,384)       (2,355,029)       (2,154,463)       200,566       9.3%         Plant and Equipment       5       (4,745,398)       (5,005,968)       (1,181,136)       (395,905)       785,231       198.3%         Furniture and Equipment       5       (921,464)       (1,011,464)       (263,076)       (79,055)       184,021       232.8%         Infrastructure Assets - Noads       5       (6,126,682)       (6,141,199)       (1,277,056)       (882,635)       394,421       44.7%       44.7%         Infrastructure Assets - Other       Total       (46,530,575)       (49,168,286)       (11,202,086)       (7,446,513)       3,755,573         Det Redemption       (1,518,357)       (126,693)       (125,113)       1,580       1.3%         Loan Drawn Down       Total       (41,558,996)       (43,858,483)       (12,200,459)       (8,025,925)       3,710,357         Qpening Funding Surplus(Deficit)       3,764,746       4,978,843       4,978,843       5,685,836       706,993       12.4%       12.4%         Restricted Funding Movements       (13,069,934)       0       0       0       0       0       0       0       0       0       0       0       0			912,250	912,250	387,796	340,999	(46,797)		
Plant and Equipment       5       (4,745,399)       (5,005,968)       (1,181,136)       (395,905)       785,231       198.3%         Furniture and Equipment       5       (921,464)       (1,011,464)       (263,076)       (79,055)       184,021       232.8%         Infrastructure Assets - Roads       5       (6,126,682)       (6,141,199)       (1,277,056)       (882,635)       394,421       44.7%         Infrastructure Assets - Other       Total       (46,530,575)       (49,168,286)       (11,202,086)       (7,446,513)       3,755,573         Peth Redemption       (1,518,357)       (12,6,693)       (125,113)       1,580       1.3%         Loan Drawn Down       Total       (41,558,996)       (43,858,483)       (12,200,459)       (8,025,925)       3,710,357         Restricted Funding Movements       Opening Funding Surplus(Deficit)       3,764,746       4,978,843       4,978,843       5,685,836       706,993       12.4%         Restricted Cash Utilised - Loan       17,187,240       17,908,698       0 <td< td=""><td>-</td><td>-</td><td>(40.070.040)</td><td>(4.0.000.00.4)</td><td>(0.055.000)</td><td>(0.454.400)</td><td>000 500</td><td>0.00/</td><td>_</td></td<>	-	-	(40.070.040)	(4.0.000.00.4)	(0.055.000)	(0.454.400)	000 500	0.00/	_
Furniture and Equipment       5       (921,464)       (1,011,464)       (263,076)       (79,055)       184,021       232.8%         Infrastructure Assets - Roads       5       5       (6,126,682)       (6,141,199)       (1,277,056)       (882,635)       394,421       44.7%       44.7%         Infrastructure Assets - Other       Total       (17,757,789)       (18,946,271)       (6,125,789)       (3,934,455)       2,191,334       55.7%       44.7%         Financing/Borrowing       Debt Redemption       (1,518,357)       (1,518,357)       (126,693)       (125,113)       1,580       1.3%         Loan Drawn Down       Total       (41,558,996)       (43,858,483)       (12,200,459)       (8,025,925)       3,710,357         Restricted Funding Movements       (13,069,934)       (13,069,934)       (13,069,934)       0			1 1 1 1 1 1 1 1 1 1 1 1 1 1 1 1 1 1 1	1 1 1 1 1 1 1 1 1 1 1 1 1 1 1 1 1 1 1	1 1 1 1 1 1 1 1 1 1 1 1 1 1 1 1 1 1 1		,		<b>•</b>
Infrastructure Assets - Roads       5       (6,126,682)       (6,141,199)       (1,277,056)       (882,635)       394,421       44.7%         Infrastructure Assets - Other       Total       5       (6,126,682)       (6,141,199)       (1,277,056)       (882,635)       394,421       44.7%       55.7%         Financing/Borrowing       Debt Redemption       (1,518,357)       (19,168,286)       (11,202,086)       (7,446,513)       3,755,573       1.3%         Loan Drawn Down       Total       (1,518,357)       (1,518,357)       (126,693)       (125,113)       1,580       1.3%         Demand for Resources       (41,558,996)       (43,858,483)       (12,200,459)       (8,025,925)       3,710,357         Restricted Funding Movements       0       (13,069,934)       (13,069,934)       0 <td< td=""><td></td><td></td><td>1 1 1 1 1 1 1 1 1 1 1 1 1 1 1 1 1 1 1</td><td>1 1 1 1 1 1 1 1 1 1 1 1 1 1 1 1 1 1 1</td><td>1 1 1 1 1 1 1 1 1 1 1 1 1 1 1 1 1 1 1</td><td></td><td></td><td></td><td>Ť</td></td<>			1 1 1 1 1 1 1 1 1 1 1 1 1 1 1 1 1 1 1	1 1 1 1 1 1 1 1 1 1 1 1 1 1 1 1 1 1 1	1 1 1 1 1 1 1 1 1 1 1 1 1 1 1 1 1 1 1				Ť
Infrastructure Assets - Other       5       (17,757,789)       (18,946,271)       (6,125,789)       (3,934,455)       2,191,334       55.7%         Financing/Borrowing       Debt Redemption       (15,18,357)       (15,18,357)       (126,693)       (125,113)       1,580       1.3%         Loan Drawn Down       Total       (1,518,357)       (126,693)       (125,113)       1,580       1.3%         Demand for Resources       (41,558,996)       (43,858,483)       (12,20,0459)       (8,025,925)       3,710,357         Restricted Funding Movements       0       (13,069,934)       (13,069,934)       0       0       0         Transfer to Reserves       17,187,240       17,908,698       0	• •		· · · · · · · · · · · · · · · · · · ·		1 1 1 1 1 1 1 1 1 1 1 1 1 1 1 1 1 1 1		,		Ť
Total         Total         (46,530,575)         (49,168,286)         (11,202,086)         (7,446,513)         3,755,573           Debt Redemption Loan Drawn Down         Total         (1,518,357)         (1,518,357)         (126,693)         (125,113)         1,580         1.3%           Demand for Resources         (41,558,996)         (43,858,483)         (12,200,459)         (8,025,925)         3,710,357           Restricted Funding Movements         (41,558,996)         (43,858,483)         (12,200,459)         (8,025,925)         3,710,357           Restricted Cash Utilised - Loan         3,008,924         3,510,182         0         0         0         0         0           Transfer from Reserves         17,187,240         17,908,698         0			1 1 1 1 1 1 1 1 1 1 1 1 1 1 1 1 1 1 1	1 1 1 1 1 1 1 1 1 1 1 1 1 1 1 1 1 1 1			/		Ť
Debt Redemption       (1,518,357)       (126,693)       (125,113)       1,580       1.3%         Loan Drawn Down       Total       (298,357)       (298,357)       (126,693)       (125,113)       1,580       0         Demand for Resources       (41,558,996)       (43,858,483)       (12,200,459)       (8,025,925)       3,710,357         Restricted Funding Movements       (41,558,996)       (43,858,483)       (12,200,459)       (8,025,925)       3,710,357         Opening Funding Surplus(Deficit)       3,764,746       4,978,843       4,978,843       5,685,836       706,993       12.4%       12.4%         Transfer to Reserves       (13,069,934)       (13,069,934)       0		-							
Loan Drawn Down       Total       1,220,000       1,220,000       0	Financing/Borrowing								
Total       (298,357)       (298,357)       (126,693)       (125,113)       1,580         Demand for Resources       (41,558,996)       (43,858,483)       (12,200,459)       (8,025,925)       3,710,357         Restricted Funding Movements       (41,558,996)       (43,858,483)       (12,200,459)       (8,025,925)       3,710,357         Opening Funding Surplus(Deficit)       3,764,746       4,978,843       4,978,843       5,685,836       706,993       12.4%       12.4%         Transfer to Reserves       (13,069,934)       (13,069,934)       0       0       0       0         Transfer from Reserves       17,187,240       17,908,698       0	Debt Redemption		(1,518,357)	(1,518,357)	(126,693)	(125,113)	1,580	1.3%	
Demand for Resources         (41,558,996)         (43,858,483)         (12,200,459)         (8,025,925)         3,710,357           Restricted Funding Movements         (41,558,996)         (43,858,483)         (12,200,459)         (8,025,925)         3,710,357           Opening Funding Surplus(Deficit)         3,764,746         4,978,843         4,978,843         5,685,836         706,993         12.4%         12.4%           Transfer to Reserves         (13,069,934)         0         0         0         0         0           Transfer from Reserves         17,187,240         17,908,698         0			1,220,000	1,220,000	0	0	0		
Restricted Funding Movements       3,764,746       4,978,843       4,978,843       5,685,836       706,993       12.4%         Qpening Funding Surplus(Deficit)       3,764,746       4,978,843       4,978,843       5,685,836       706,993       12.4%         Restricted Cash Utilised - Loan       3,008,924       3,510,182       0       0       0         Transfer to Reserves       (13,069,934)       (13,069,934)       0       0       0         Transfer from Reserves       17,187,240       17,908,698       0       0       0         Rate Revenue       30,668,026       30,668,026       30,560,916       30,291,371       (269,545)       (0.9%)	Total		(298,357)	(298,357)	(126,693)	(125,113)	1,580		
Restricted Funding Movements       3,764,746       4,978,843       4,978,843       5,685,836       706,993       12.4%         Qpening Funding Surplus(Deficit)       3,764,746       4,978,843       4,978,843       5,685,836       706,993       12.4%         Restricted Cash Utilised - Loan       3,008,924       3,510,182       0       0       0         Transfer to Reserves       (13,069,934)       (13,069,934)       0       0       0         Transfer from Reserves       17,187,240       17,908,698       0       0       0         Rate Revenue       30,668,026       30,668,026       30,560,916       30,291,371       (269,545)       (0.9%)									
Opening Funding Surplus(Deficit)       3,764,746       4,978,843       4,978,843       5,685,836       706,993       12.4%         Restricted Cash Utilised - Loan       3,008,924       3,510,182       0       0       0       0         Transfer to Reserves       (13,069,934)       17,187,240       17,908,698       0       0       0       0       0         Rate Revenue       30,668,026       30,668,026       30,560,916       30,291,371       (269,545)       (0.9%)       4	Demand for Resources		(41,558,996)	(43,858,483)	(12,200,459)	(8,025,925)	3,710,357		
Opening Funding Surplus(Deficit) Restricted Cash Utilised - Loan         3,764,746         4,978,843         4,978,843         5,685,836         706,993         12.4%           Transfer to Reserves         (13,069,934)         (13,069,934)         0         0         0         0           Transfer from Reserves         17,187,240         17,908,698         0         0         0         0         0           Rate Revenue         30,668,026         30,668,026         30,560,916         30,291,371         (269,545)         (0.9%)         4	Destricted Funding Measurements								
Restricted Cash Utilised - Loan       3,008,924       3,510,182       0       0       0         Transfer to Reserves       (13,069,934)       0       0       0       0         Transfer from Reserves       17,187,240       17,908,698       0       0       0       0         Rate Revenue       30,668,026       30,668,026       30,560,916       30,291,371       (269,545)       (0.9%)       4	•		0 704 740	4 070 040	4 070 0 40	E 605 000	700.000	40.407	
Transfer to Reserves       (13,069,934)       (13,069,934)       0       0       0         Transfer from Reserves       17,187,240       17,908,698       0       0       0       0         Rate Revenue       30,668,026       30,668,026       30,560,916       30,291,371       (269,545)       (0.9%)       4					4,978,843			12.4%	▼
Transfer from Reserves       17,187,240       17,908,698       0       0       0         Rate Revenue       30,668,026       30,668,026       30,560,916       30,291,371       (269,545)       (0.9%)					0	-			
Rate Revenue       30,668,026       30,560,916       30,291,371       (269,545)       (0.9%)					-				
			11,101,240	11,000,000	0	Ű			
	Rate Revenue		30,668,026	30,668,026	30,560,916	30,291,371	(269,545)	(0.9%)	
Closing Funding Surplus(Deficit)         2         0         137,326         23,339,300         27,951,282         4,147,805	Closing Funding Surplus(Deficit)	2	0	137,326	23,339,300	27,951,282	4,147,805		

#### Note 1: EXPLANATION OF MATERIAL VARIANCES IN EXCESS OF \$50,000

	Var.	Var.	Timing/ Permanent	Explanation of Variance
	\$		T ermanent	
1.1 Operating Revenues				
Grants & Subsidies	(40,267)			No material variance
Contributions, Donations & Reimbursements	(75,889)	▼	Timing	Number of acquittals to be completed for Anzac related sponsorship and grants.
Profit on Asset Disposal	0			No material variance
Fees and Charges	(60,821)	▼	Timing	While the variance is above the \$50 000 threshold for reporting, as a percentage this is under 1%. Variance is spread across a number of areas and business units, none of great concern at this stage.
Interest Earnings	0			No material variance
Other Revenue	12,206			No material variance
1.2 Operating Expense				
Employee Costs	180,952	▼	Timing	As with previous months, under budget year-to-date due to 13/14 year end accruals, with one week of pay from 14/15 accrued back to 13/14 (approx \$250 000).
Materials and Contracts	(126,631)		Timing	Purchase of some software licences. Budgeted for November, large portion spent in September.
Utilities Charges	83,322	Ŧ	Timing	Primarily street lighting invoicing. Timing of receipt of invoice.
Depreciation (Non-Current Assets)	00,022			No material variance
Interest Expenses	47,361			No material variance
Insurance Expenses	(2)			No material variance
Loss on Asset Disposal	0			No material variance
Other Expenditure	(122,975)		Permanent	Expensing of carrying value of Cull Rd blocks sold year to date (\$158 000).
Less Allocated to Infrastructure	93,317	▼	Timing	
1.3 Contributions for the Development of Assets				Descript of grant for Little Crous beating facilities. Dreject completed 2012/14, grant cognitted process
Grants & Subsidies	226,528		Timing	Receipt of grant for Little Grove boating facilities. Project completed 2013/14, grant acquittal process not finished until September 2014.
Contributions, Donations & Reimbursements	221,295	▼	Timing	Receipt of developer contributions for future works, and contribution in-lieu of parking.
1.4 Funding Balance Adjustment				
Add Back Depreciation	0			No material variance
Adjust (Profit)/Loss on Asset Disposal	0			No material variance
1.5 Capital Revenues				
Proceeds from Disposal of Assets	(46,797)			No material variance
1.6 Acquisition of Fixed Assets				
Land and Buildings	200,566	▼	Timing	Minimal spent on land resumptions (for purchase of land for road widening and similar requirements), town hall toilets budgeted, not yet spent.
Plant and Equipment	785,231	▼	Timing	Minimal heavy plant purchased. Unlikley prior to the end of 2015.
Euroiture and Equipment	184,021	•	Timing	Furniture and equipment for Heritage Park - budgeted, not yet spent (\$47 000), furniture and equipment for admin budgeted \$100,000 year to date minimal apart
Furniture and Equipment		•	_	for admin budgeted \$100 000 year to date, minimal spent. Timing with some invoices for Stirling Terrance up grade, balance spread over a number of projects. As
Infrastructure Assets - Roads	394,421	▼	Timing	weather improves over summer, normal work schedule for roadworks will begin.
Infrastructure Assets - Other	2,191,334		Timing	Large part is the timing of invoices for the recently completed works all over town. As many completed in the last week of October, expect many invoices in November. Also a number of non-Anzac related
	,,	▼		projects not started due to priority given to other projects.
1.7 Einanoing/Porrowing				
1.7 Financing/Borrowing	4 500			No motorial variance
Debt Redemption Loan Drawn Down	1,580			No material variance No material variance
Loan Drawn Down	0			No material variance
1.8 Restricted Funding Movements				
Opening Funding Surplus(Deficit)	706,993	▼	Permanent	Annual accounts complete up to audit sign-off.
Restricted Cash Utilised - Loan	0			
Transfer to Reserves	0			
Transfer from Reserves	0			
Rate Revenue	(269,545)		Timing	Change in methodology as to treatment of prepaid rates income. Expect this to even out over the
	(209,545)		Titling	whole financial year.

## Note 2: NET CURRENT FUNDING POSITION

		Positive=S	urplus (Negat	ive=Deficit)
			2014-15	
	Note	This Period	Last Period	Same Period Last Year
		\$	\$	\$
Current Assets		·		
Cash Unrestricted		21,518,290	25,532,973	30,886,780
Cash Restricted		13,220,641	13,203,668	12,780,361
Receivable - Rates and Rubbish	6	12,395,333	14,398,158	10,863,606
Receivables - Other		2,533,649	2,237,121	1,405,128
Investments		232,551	232,551	0
Accrued Income		0	0	0
Prepaid Expenses		9,012	9,012	0
Investment Land		574,675	574,675	967,500
Stock on Hand		753,470	782,674	806,969
		51,237,622	56,970,832	57,710,344
Less: Current Liabilities				
Payables		(3,973,940)	(4,219,339)	(6,016,641)
Accrued Expenses		0	0	(17,923)
Income in advance		0	0	(114,899)
Provisions		(3,312,451)	(3,398,145)	(2,934,688)
Retentions		(203,442)	(182,626)	(136,415)
		(7,489,833)	(7,800,110)	(9,220,566)
Add Back: Loans		1,396,824	1,422,670	2,573,141
Less: Cash Restricted		(13,108,475)	(13,108,475)	(12,679,319)
Utilised - Loan		(3,510,182)	(3,510,182)	
Investment land		(574,675)	(574,675)	(967,500)
Not Current Funding Desition		07.054.000	22 400 000	27 440 400
Net Current Funding Position		27,951,282	33,400,060	37,416,100



**Comments - Net Current Funding Position** 

As expected, the cash on hand has declined over the past month, as payments begin to be made for many Anzac event related costs.

#### Note 3: CASH INVESTMENTS

								Am	ount Invested (Days)	Compa	rative rate		Budget v Actual	
Deposit Ref	Institution	Rating	Deposit Date	Term (Days)	Invested Interest rates	Amount Invested	Expected Interest	0 - 3 Months	3 - 6 Months 6 - 12 Months		Interest Rate at time of Report	Year to Date Budget	Year to Date Actual	
Seneral Municipal														
TD 6781	ANZ	AA	5/09/2014	180	3.64%	1,000,000	17,951	1,000,000		3.64%	3.64%			
	ANZ	AA	3/10/2014	180	3.49%	3,000,000	51,633		3,000,000	na	3.49%			
	ANZ	AA	3/10/2014	90	3.33%	2,000,000	16,422	2,000,000		na	3.33%			
FD 5025	NAB	AA	1/10/2014	180	3.57%	3,000,000	52,816		3,000,000	na	3.57%			
FD 5026	NAB	AA	1/10/2014	90	3.50%	2,000,000	17,260	2,000,000		na	3.50%			
					Subtotal	11,000,000	17,951	5,000,000	6,000,000 -			115,126	66,501	
Restricted														
At-Call	CBA	AA	8/08/2014	30	2.43%	2,500,000	4,993	2,500,000		2.35%	2.43%			
TD ING	ING	А	8/09/2014	180	3.40%	2,000,000	33,534		2,000,000	3.56%	3.56%			
FD 99656	ANZ	AA	30/09/2014	180	3.49%	3,000,000	51,633		3,000,000	na	3.49%			
TD BWR	BankWest	AA	4/09/2014	90	3.40%	2,000,000	16,767	2,000,000		3.40%	3.40%			
FD 3749	NAB	AA	29/08/2014	180	3.63%	2,500,000	44,753		2,500,000	3.63%	3.63%			
					Subtotal	12,000,000	85,167	4,500,000	7,500,000 -			58,487	88,106	
				Total Fu	nds Invested	23,000,000	103,118	9,500,000	13,500,000 -			173,613	154,608	—

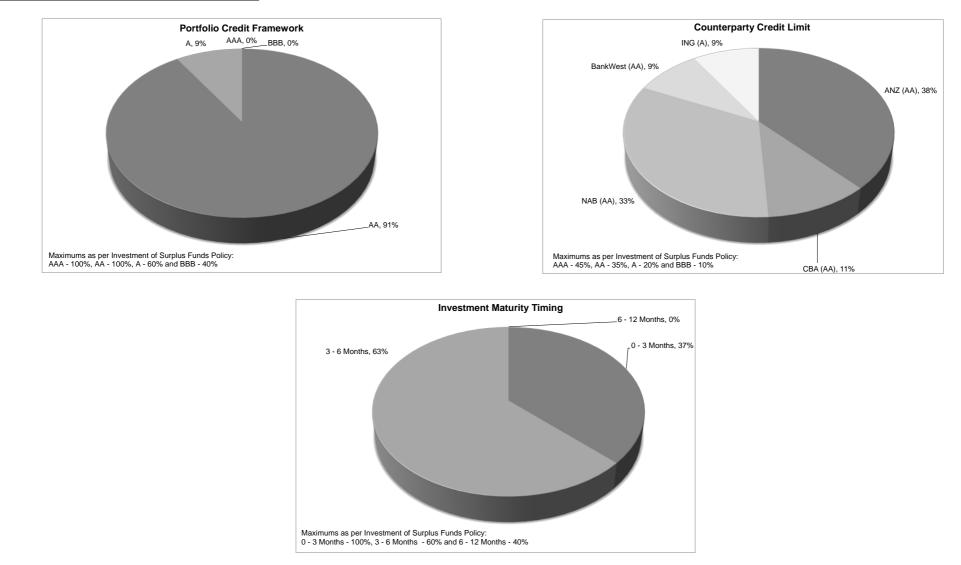
#### Comments/Notes - Cash Investments

As at the 31st October 2014, the investment portfolio was not in accordance with the policy. The counter party limit for ANZ was too high (38%, limit is 35%), and portfolio investment maturity timing was not in accordance with the policy, with the 3-6 month weighting being 63%, policy limit is 60%.

The reason for this is the above average retention of cash in the transactional account, to allow for expected cash outflow to pay for events and projects. During the first week of November, more surplus funds have been invested in term deposits, which has ensured that the overall protfolio weightings are now within the policy terms.

City of Albany Monthly Investment Report For the Period Ended 31st October 2014

#### Note 3A: GRAPHICAL REPRESENTATION - CASH INVESTMENTS



Receivables - Rates and Refuse	Current	Previous	Total	Receivables - General	Current	30 Days	60 Days	90 Days
	2014-15	2013-14			\$	\$	\$	\$
	\$	\$	\$		585,991	147,150	316,164	98,436
pening Arrears Previous Years		1,061,056	1,061,056	Total Outstanding				1,147,741
ates Levied this year	30,291,371		30,291,371				-	
efuse Levied	5,347,670		5,347,670	Amounts shown above i	nclude GST	(where appli	icable)	
SL Levied	2,310,527		2,310,527					
Other Charges Levied	282,234		282,234					
ess Collections to date	(26,527,737)	1 1 1 1 1 1 1 1 1 1 1 1 1 1 1 1 1 1 1	(26,897,525)					
quals Current Outstanding	11,704,065	691,268	12,395,333					
otal Rates & Charges Collectable			12,395,333					
6 Collected			68.45%					
100							•	n-rates)
100       90       80       70       60       50       40       30       20								Current 30 Days 60 Days 90 Days

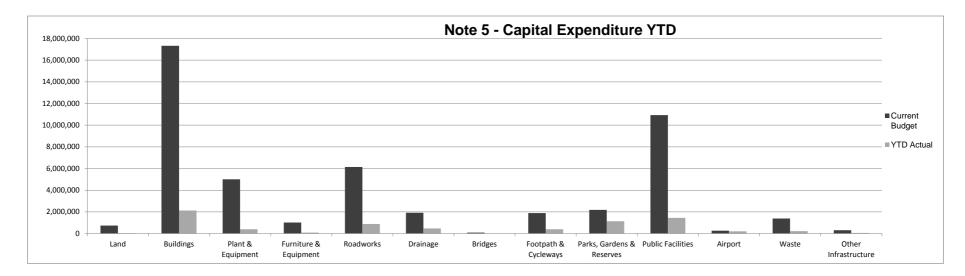
Comments/Notes - Receivables Rates and Rubbish

Comments/Notes - Receivables General

#### Note 5: CAPITAL ACQUISITIONS

	Contr	ibutions Info	rmation								
Grants	Reserves	Borrowing	Restricted	Total	Summary Acquisitions	Original Budget	Current Budget	YTD Budget	Actual	Variance	
\$	\$	\$		\$		\$			\$	\$	
					Property, Plant & Equipment						
0	0	0	0	0	Land	398,952	733,486	77,000	30,659	(46,341)	▼
11,981,357	964,629		515,000	13,460,986	Buildings	16,580,290	17,329,898	2,278,029	2,123,803	(154,226)	▼
0	1,454,455	520,000	0	1,974,455		4,745,398	5,005,968	1,181,136	395,905	(785,231)	▼
0	151,710	0	0	151,710	Furniture & Equipment	921,464	1,011,464	263,076	79,055	(184,021)	▼
4 000 000			100.000	4 507 000	Infrastructure	0.400.000	0.4.4.400	4 077 050	000.005		
4,229,698	208,000		100,000	4,537,698		6,126,682	6,141,199		882,635	(394,421)	
0	271,500		0	271,500		1,608,836	1,910,957	734,538	466,263	(268,275)	
0	81,000	0	0	81,000	0	81,000	81,000	81,000	0	(81,000)	
847,160	0	0	0	847,160		1,842,760	1,887,364	1,007,213	400,801	(606,412)	
556,698 8,603,790	0	0 700,000	400,000 1,993,924	956,698 11,366,572		1,845,674	2,184,697	1,627,869	1,140,937	(486,932)	
0,003,790	68,858		1,993,924	, ,		9,783,941	10,933,324	2,373,517	1,449,738	(923,779)	
0	371,846		0	371,846	•	721,846	270,000	206 652	198,113	198,113	
70,000	1,423,732		0	1,423,732		1,423,732	1,378,329	206,652	220,172	13,520	
70,000	100,000	0	0	170,000	Other Infrastructure	450,000	300,600	95,000	58,431	(36,569)	•
26,288,703	5,095,730	1,220,000	3,008,924	35,613,357	Totals	46,530,575	49,168,286	11,202,086	7,446,513	(3,755,573)	

**Comments - Capital Acquisitions** 



# **City of Albany**

# MONTHLY FINANCIAL REPORT

# For the Period Ended 30th November 2014

## **TABLE OF CONTENTS**

**Compliation Report** 

Statement of Financial Activity

- Note 1 Major Variances
- Note 2 Net Current Funding Position
- Note 3 Cash Investments
- Note 3A Cash Investments- Graphical Representation
- Note 4 Receivables
- Note 5 Capital Acquisitions

#### City of Albany Compilation Report For the Period Ended 30th November 2014

#### **Report Purpose**

This report is prepared to meet the requirements of Local Government (Financial Management) Regulations 1996, Regulation 34.

#### Overview

No matters of significance are noted.

#### Statement of Financial Activity by reporting nature or type

Is presented on page 3 and shows a surplus For the Period Ended 30th November 2014 of \$24,600,893.

Note: The Statements and accompanying notes are prepared based on all transactions recorded at the time of preparation and may vary.

#### Preparation

Prepared by: S Beech Reviewed by: D Olde Date prepared: 3/12/2014

#### City of Albany STATEMENT OF FINANCIAL ACTIVITY (Nature or Type) For the Period Ended 30th November 2014

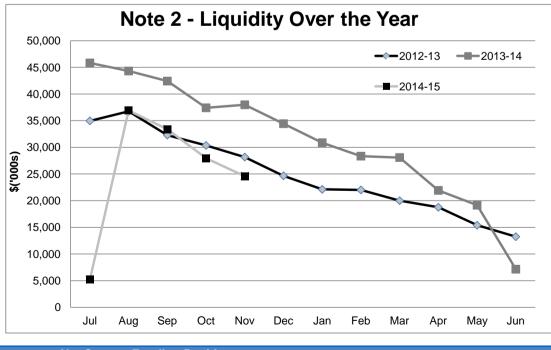
		Original	Revised	YTD	YTD			
		Annual	Annual	Budget	Actual	Var. \$	Var. %	
	Note	Budget	Budget	(a)	(b)	(b)-(a)	(b)-(a)/(b)	
Operating Revenues			\$	\$	\$	\$	%	
Grants & Subsidies		5,254,693	5,507,388	2,749,939	2,503,050	(246,889)	(9.9%)	
Contributions, Donations & Reimbursements		925,356	1,100,356	611,396		(191,970)	(45.8%)	▼
Fees and Charges		16,639,898	16,639,898	10,015,913		126,786	1.3%	
Interest Earnings Other Revenue		1,209,085	1,209,085	388,316		178,585	31.5%	
Total (Excluding Rates)		389,000 24,418,032	389,000 24,845,727	147,695 13,913,259	188,542 13,820,618	40,847 (92,641)	21.7%	
Operating Expense		24,410,002	24,040,121	10,010,200	10,020,010	(02,041)		
Employee Costs		(22,274,383)	(22,272,383)	(9,570,639)	(9,493,284)	77,355	0.8%	$\mathbf{T}$
Materials and Contracts		(18,931,907)	(19,241,810)	(8,857,778)	(7,919,565)	938,213	11.8%	$\bullet$
Utilities Charges		(1,840,608)	(1,840,608)	(722,746)	(578,322)	144,424	25.0%	▼
Depreciation (Non-Current Assets)		(12,672,381)	(12,672,381)	(5,280,165)	(5,280,165)	0	0.0%	
Interest Expenses		(974,068)	(974,068)	(77,254)	(29,235)	48,019	164.3%	
Insurance Expenses		(792,644)	(792,644)	(792,644)	(764,184)	28,460	3.7%	
Loss on Asset Disposal		(305,592)	(305,592)	0	0	0	(2.00())	
Other Expenditure Less Allocated to Infrastructure		<mark>(2,513,073)</mark> 917,410	(2,575,506) 922,435	(1,176,911) 384,348	(1,223,927) 497,000	(47,016) 112,652	(3.8%) (22.7%)	
Total		(59,387,246)	922,435 (59,752,557)	384,348 (26,093,790)	(24,791,682)	1,302,108	(22.170)	
i otai		(00,001,240)	(30,102,001)	(20,000,100)	(,, 01,002)	.,		
Contributions for the Development of Assets								
Grants & Subsidies		13,198,927	13,396,767	2,616,039	3,591,657	975,618	27.2%	
Contributions, Donations & Reimbursements		13,150,000	13,228,000	228,000		255,052	52.8%	
Net Operating Result Excluding Rates		(8,620,287)	(8,282,063)	(9,336,492)	(6,896,355)	2,185,085		
Funding Balance Adjustment								
Add Back Depreciation		12,672,381	12,672,381	5,280,165	5,280,165	0	0.0%	
Adjust (Profit)/Loss on Asset Disposal		305,592	305,592	0	0	0		
Funds Demanded From Operations		4,357,686	4,695,910	(4,056,327)	(1,616,190)			
Capital Revenues								
Proceeds from Disposal of Assets		912,250	912,250	442,245	340,999	(101,246)	(29.7%)	•
Total		912,250	912,250	442,245	340,999	(101,246)	(20.170)	•
Acquisition of Fixed Assets		0.1,200	0.12,200	,	010,000	(,,		
Land and Buildings	5	(16,979,242)	(18,063,384)	(3,530,195)	(2,665,692)	864,503	32.4%	$\bullet$
Plant and Equipment	5	(4,745,398)	(5,005,968)	(1,663,268)	(483,245)	1,180,023	244.2%	▼
Furniture and Equipment	5	(921,464)	(1,011,464)	(474,468)	(137,643)	336,825	244.7%	▼
Infrastructure Assets - Roads	5	(6,126,682)	(6,141,199)	(1,907,190)	(1,282,785)	624,405	48.7%	▼
Infrastructure Assets - Other	5	(17,757,789)	(18,946,271)	(7,449,020)	(5,443,726)	2,005,294	36.8%	▼
Total		(46,530,575)	(49,168,286)	(15,024,141)	(10,013,092)	5,011,049		
Financing/Borrowing		(4 540 257)	(4 549 257)	(4.07,000)	(405 440)	40.500	24.00/	
Debt Redemption Loan Drawn Down		(1,518,357) 1,220,000	(1,518,357) 1,220,000	(167,682)	(125,113)	42,569	34.0%	
Total		(298,357)	(298,357)	(167,682)	(125,113)	42,569		
		(200,007)	(200,007)	(101,002)	(120,110)	42,000		
Demand for Resources		(41,558,996)	(43,858,483)	(18,805,905)	(11,413,396)	4,952,373		
		( )	( - / / /	( - / / /		,		
Restricted Funding Movements								
Opening Funding Surplus(Deficit)		3,764,746	4,978,843	4,978,843	5,685,836	706,993	12.4%	
Restricted Cash Utilised - Loan		3,008,924	3,510,182	0	0	0		
Transfer to Reserves		(13,069,934)		0	0	0		
Transfer from Reserves		17,187,240	17,908,698	0	0	0		
Pata Povonuo		20 669 000	20 669 000	20 574 550	20 220 450	(246 400)	(0.00()	_
Rate Revenue		30,668,026	30,668,026	30,574,558	30,328,452	(246,106)	(0.8%)	▼
Closing Funding Surplus(Deficit)	2	0	137,326	16,747,496	24,600,893	5,413,260		
5 · · · · 5 · · · · · · · · · · · · · ·		Ū	.01,020	10,147,430	2-1,000,000	3,413,230		ш

#### Note 1: EXPLANATION OF MATERIAL VARIANCES IN EXCESS OF \$50,000

	Man	Vee	Timing/	Evolution of Malance
	Var.	Var.	Permanent	Explanation of Vaiance
	\$			
1.1 Operating Revenues				
Grants & Subsidies	(246,889)	▼	Timing	Yet to receive remaining final Anzac grants.
Contributions, Donations & Reimbursements	(191,970)	▼	Timing	Budgeted for, not yet received, contribution from Wesfarmers.
Profit on Asset Disposal	0			No material variance.
Fees and Charges	126,786		Timing	First receipt of NAC ticket sales, and commission on bookings through AVC.
Interest Earnings	178,585		Timing	Expect interest to be to budget over the whole year. Interest rates for 2015 look to be very low, and anticipate interest earnings to decrease.
Other Revenue	40,847			No material variance.
1.2 Operating Expense				
Employee Costs	77,355	▼	Timing	Under budget year-to-date due to 13/14 year end accruals, with one week of pay from 14/15 accrued
			0	back to 13/14 (approx \$250 000).
Materials and Contracts	938,213	▼	Timing	\$250 000 budget for commercial in confidence matter not yet invoiced, timing with receipt of number of
				smaller invoices for Anzac related expenses. Invoices still expected to be proceesed through most of
		_	<b>-</b>	December. Timing of waste removal contract invoices.
Utilities Charges	144,424	▼	Timing	Timing of receipt of invoices. Expect to be to budget over the whole year.
Depreciation (Non-Current Assets)	0			No material variance.
Interest Expenses	48,019			No material variance.
Insurance Expenses	28,460			No material variance.
Loss on Asset Disposal	0			No material variance.
Other Expenditure	(47,016)		<b>-</b>	No material variance.
Less Allocated to Infrastructure	112,652		Timing	Increased allocation of works to capital works.
1.3 Contributions for the Development of Assets				
Grants & Subsidies	975,618		Timing	Budget timing for receipt of airport grant. Received in November, budgeted later in the year.
Contributions, Donations & Reimbursements	255,052		Timing	Timing of receipt for gifted assets.
1.4 Funding Balance Adjustment				
Add Back Depreciation	0			
Adjust (Profit)/Loss on Asset Disposal	0			
Adjust (Fiolit)/Loss on Asset Disposal	0			
1.5 Capital Revenues				
Proceeds from Disposal of Assets	(101,246)	▼	Timing	Timing of plant replacement program. Expect to be to budget over the year.
1.6 Acquisition of Fixed Assets				
Land and Buildings	864,503	▼	Timing	
Ŭ			0	Budget timing of carried forward project - Airport Terminal. Expect to be budget over life of the project.
Plant and Equipment	1,180,023	▼	Timing	Timing of plant replacement program. Expect to be to budget over the year.
Furniture and Equipment	336,825	▼	Timing	Timing for handover of projects and invoicing for projects.
Infrastructure Assets - Roads	624,405		Timing	Expect road project activity to increase post-Anzac, and with epxected better weather.
Infrastructure Assets - Other	2,005,294		Timing	Timing of invoicing for projects.
4.7 Financing/Barrawing				
1.7 Financing/Borrowing	40 -0-			
Debt Redemption	42,569			No material variance.
Loan Drawn Down	0			No material variance.
1.8 Restricted Funding Movements				
Opening Funding Surplus(Deficit)	706,993		Permanent	Expect the carried forward surplus to reduce as final accounts are prepared for year end 30 June 2014.
Restricted Cash Utilised - Loan	0			
Transfer to Reserves	0			
Transfer from Reserves	0			
Rate Revenue	(246,106)	•	Timina	Change is methodology in accounting for propoid rates. Expect to be hydred ever the whole was
Nate Nevenue	(240,100)		rinning	Change in methodology in accounting for prepaid rates. Expect to be budget over the whole year.

## Note 2: NET CURRENT FUNDING POSITION

		Positive=S	urplus (Negat	ive=Deficit)
			2014-15	
	Note	This Period	Last Period	Same Period Last Year
		\$	\$	\$
Current Assets Cash Unrestricted Cash Restricted Receivable - Rates and Rubbish Receivables - Other Investments Accrued Income Prepaid Expenses Investment Land	4	20,179,364 13,228,220 9,870,095 2,778,796 232,551 150,228 9,012 574,675	21,518,290 13,220,641 12,395,333 2,533,649 232,551 0 9,012 574,675	12,787,232 8,797,158 1,506,665 0 0 0 890,136
Stock on Hand		719,571	453,470	827,132
		47,742,513	50,937,621	58,448,529
Less: Current Liabilities Payables Accrued Expenses Income in advance Provisions Retentions		(3,702,450) 0 (3,358,838) (283,825) (7,345,112)	(3,973,940) 0 (3,312,451) (203,442) (7,489,833)	(6,212,005) (15,854) (129,607) (2,975,081) (136,415) (9,468,962)
Add Back: Loans Less: Cash Restricted		1,396,824 (13,108,475)	1,396,824 (13,108,475)	2,573,141 (12,679,319)
Utilised - Loan		(3,510,182)	(3,510,182)	0
Investment land		(574,675)	(574,675)	(890,136)
Net Current Funding Position		24,600,893	27,651,280	37,983,253



**Comments - Net Current Funding Position** 

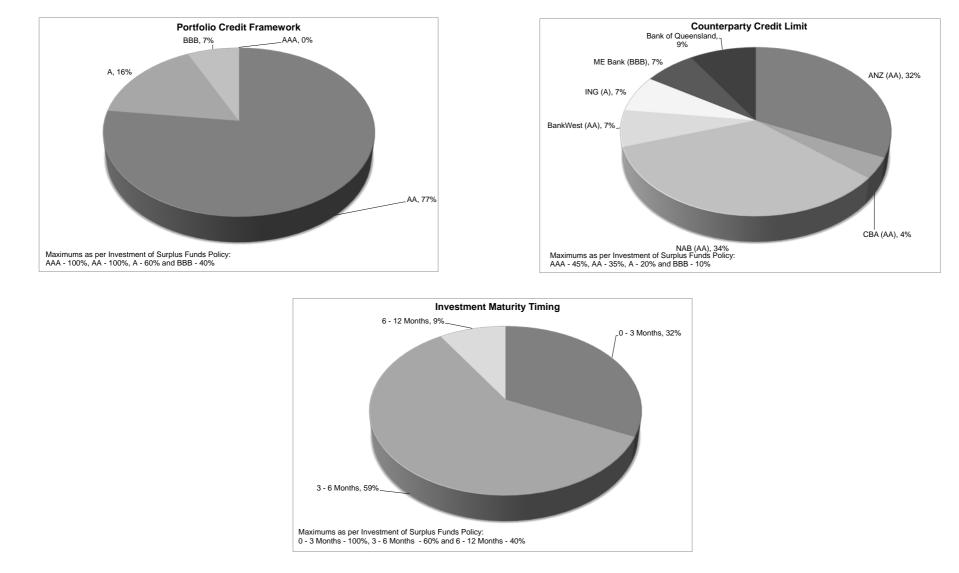
#### Note 3: CASH INVESTMENTS

								Amo	ount Invested (Day	s)	Compa	rative rate		Budget
Deposit Ref	Institution	Rating	Deposit Date	Term (Days)	Invested Interest rates	Amount Invested	Expected Interest	0 - 3 Months	3 - 6 Months	6 - 12 Months		Interest Rate at time of Report	Year to Date Budget	Year to Actu
General Municipal														
FD 6781	ANZ	AA	5/09/2014	180	3.64%	1,000,000	17,951		1,000,000		3.64%	3.64%		
FD 69827	ANZ	AA	3/10/2014	180	3.49%	3,000,000	51,633		3,000,000		3.49%	3.49%		
FD 70529	ANZ	AA	3/10/2014	60	3.10%	2,000,000	10,192	2,000,000			3.10%	3.10%		
FD 4814	NAB	AA	1/10/2014	180	3.57%	3,000,000	52,816		3,000,000		3.57%	3.57%		
FD 6000	NAB	AA	1/10/2014	90	3.50%	2,000,000	17,260	2,000,000			3.50%	3.50%		
FD 7633	NAB	AA	6/11/2014	90	3.50%	2,000,000	17,260	2,000,000			na	3.50%		
FD 0793	ME Bank	BBB	26/11/2014	90	3.50%	2,000,000	17,260	2,000,000			na	3.50%		
FD 8604	CBA	AA	6/11/2014	30	2.90%	1,000,000	2,384	1,000,000			na	2.90%		
					Subtotal	16,000,000	17,951	9,000,000	7,000,000	-			139,929	164,
Restricted														
FD 322626	Bank of Queensland	А	6/11/2014	270	3.50%	2,500,000	64,726			2,500,000	na	3.50%		
FD 128398	ING	А	8/09/2014	180	3.40%	2,000,000	33,534		2,000,000		3.56%	3.56%		
FD 69843	ANZ	AA	3/10/2014	180	3.49%	3,000,000	51,633		3,000,000		3.49%	3.49%		
FD 4271047	BankWest	AA	4/09/2014	90	3.40%	2,000,000	16,767	2,000,000			3.40%	3.40%		
TD 3749	NAB	AA	29/08/2014	180	3.63%	2,500,000	44,753		2,500,000		3.63%	3.63%		
					Subtotal	12,000,000	85,167	2,000,000	7,500,000	2,500,000			63,106	174,
				Total Fu	nds Invested	28,000,000	103,118	11,000,000	14,500,000	2,500,000			203,035	338,

Comments/Notes - Cash Investments

City of Albany Monthly Investment Report For the Period Ended 30th November 2014





Receivables - Rates and Refuse	Current	Previous	Total	Receivables - General	Current	30 Days	60 Days	90 Days
	2014-15	2013-14			\$	\$	\$	\$
	\$	\$	\$		2,136,198	55,027	102,222	87,039
Opening Arrears Previous Years		1,061,056	1,061,056	Total Outstanding			_	2,380,486
Rates Levied this year	30,328,452		30,328,452				-	
Refuse Levied	5,351,778		5,351,778	Amounts shown above	include GST	(where appl	icable)	
ESL Levied	2,310,527		2,310,527					
Other Charges Levied	312,498		312,498					
_ess Collections to date	(29,054,140)	(440,077)	(29,494,217)					
Equals Current Outstanding	9,249,116	620,979	9,870,095					
Fotal Rates & Charges Collectable			9,870,095					
% Collected			74.93%					
100								n-rates)
90 80 70 60								Current 90
90 80 70 60 50								
90 80 70 60 50 40								Current 90
90 80 70 60 50 40 30								Current 90 30 Days 2 60 Days 4
90 80 70 60 50 40 30 20 10 0								■Current 90 ■30 Days 2
90 80 70 60 50 40 30 20 10 0	Dec Jan Feb	Mar Apr M	lay Jun					Current 90 30 Days 2 60 Days 4

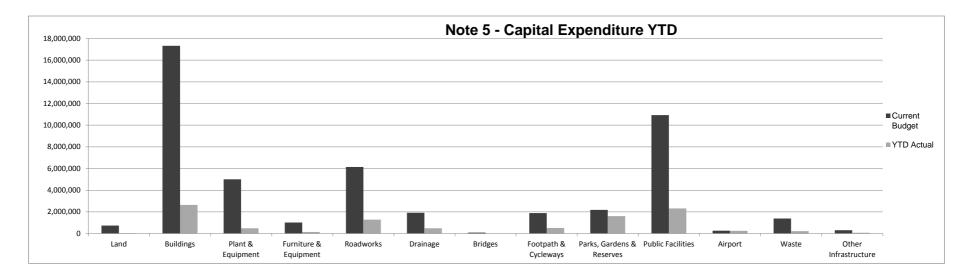
Comments/Notes - Receivables Rates and Rubbish

Comments/Notes - Receivables General

#### Note 5: CAPITAL ACQUISITIONS

	Contributions Information										
Grants	Reserves	Borrowing	Restricted	Total	Summary Acquisitions	Original Budget	Current Budget	YTD Budget	Actual	Variance	
\$	\$	\$		\$		\$			\$	\$	
					Property, Plant & Equipment						1
0	0	-	0	0	Land	398,952	733,486	527,000	31,443	(495,557)	▼
11,981,357	964,629		515,000	13,460,986	Buildings	16,580,290	17,329,898	3,003,195	2,634,250	(368,945)	▼
0	1,454,455	520,000	0	1,974,455	Plant & Equipment	4,745,398	5,005,968	1,663,268	483,245	(1,180,023)	▼
0	151,710	0	0	151,710	Furniture & Equipment	921,464	1,011,464	474,468	137,643	(336,825)	▼
					Infrastructure						
4,229,698	,		100,000	4,537,698	Roadworks	6,126,682	6,141,199	1,907,190	1,282,785		
0	271,500		0	271,500		1,608,836	1,910,957	877,968	490,475	1 1 1 1 1 1 1 1 1 1 1 1 1 1 1 1 1 1 1	
0	81,000	0	0	81,000		81,000	81,000	81,000	0	(81,000)	
847,160		0	0		Footpath & Cycleways	1,842,760	1,887,364	1,057,364	507,168	(550,196)	
556,698		0	400,000		Parks, Gardens & Reserves	1,845,674	2,184,697	1,725,965	1,600,264	(125,701)	
8,603,790	68,858		1,993,924		Public Facilities	9,783,941	10,933,324	3,274,611	2,315,964	(958,647)	
0	371,846		0	371,846	Airport	721,846	270,000	50,000	245,333	195,333	
0	1,423,732	0	0	1,423,732	Waste	1,423,732	1,378,329	237,112	221,093	(16,019)	▼
70,000	100,000	0	0	170,000	Other Infrastructure	450,000	300,600	145,000	63,429	(81,571)	▼
26,288,703	5,095,730	1,220,000	3,008,924	35,613,357	Totals	46,530,575	49,168,286	15,024,141	10,013,092	(5,011,049)	1

**Comments - Capital Acquisitions** 



#### TRUST CHEQUES AND ELECTRONICS FUNDS TRANSFER PAYMENTS

EFT/CHQ	Date	Name	
	Date	indifie	

#### Amount

Total

Description

\$-

#### MASTERCARD TRANSACTI OCTOBER 2014

Date	Payee	Description	Amount
18/10/14	JGM Hotel	Accommodation D Koster attending ABISWA Conference	764.00
25/10/14	Qantas	Airfares - D Putland attending Townsville Festival of Innovations and Creativity	925.00
30/09/14	The Peninsula	Accommodation G Adams attending ANZAC Meetings	438.00
7/10/14	Virgin	Airfares - C Hannan training in Perth	414.38
8/10/14	Portner Press	Employment Law practical handbook	659.00
14/10/14	Varidesk Australia	Varidesk pro Plus & matt	1,122.00
15/10/14	Virgin	Airfares - N Stringall training in Perth	414.38
22/10/14	Balsamiq	Mockups for Desktop Upgrade	342.90
24/10/14	City of Albany	Accommodation for singers - ANZAC Entertainment	509.25
27/09/14	Virgin	Airfare -S Stevens attending State Trails Conference	474.96
2/10/14	Hotels Com	Accommodation - P Nielson & K Higgens attending PLWA and ORWG - Regional Librarians Meeting and Exchange	340.00
2/10/14	Virgin	Airfares - P Nielson & K Higgens attending PLWA and ORWG - Regional Librarians Meeting and Exchange	867.64
5/10/14	Tourismcoun	Tourism Council Awards Gala Dinner	1,480.00
24/10/14	Eventarc Pty Ltd	Unfurl that Frame Symposium - Library Leadership Conference fee - Paul Nielson	275.00
27/09/14	Virgin	Airfares - G Foster attending ANZAC Desktop Scenario workshop	211.43
27/09/14	Workplace Training	G Foster - 2014 Australian Local Government Leadership Summit Melbourne registration fee	1,950.00
8/10/14	CPP Asia Pacific	Myers - Briggs facilitator (Bridget William-Stephen) for 10 participants	797.50
		Lunch- G Foster meeting with CEO of Denmark and Plantagenet to discuss GSDC regional blue print & economic	
8/10/14	Castelli Bar & Bistro	development	206.50
13/10/14	Futures Foundation	Membership for G Foster	220.00
27/09/14	Rays Sports Power	Long service farewell gift - B Radivojevic	420.00
27/09/14	Esplanade Fremantle	Accommodation - M Swarbrick attending conference	830.27
3/10/14	Jet Airways	Disputed transaction - M Thomson	277.68
7/10/14	Virgin	Airfares - D Lee attending Marketforce & Artform Meetings in Perth	364.02
23/10/14	Virgin	Airfares - D Lee attending NAC Client concept presentation in Perth	517.51
23/10/14	Quick Corporate Aust	NAC Desk & Mobile Pedestal	812.90
1/10/14	Pagoda Resort	Accommodation - Mayor attending Mayor and Presidents Forum	603.03
10/10/14	Bob Jane T-Marts	Replacement of tyres on motor vehicle P1A1	620.00

Various Sundry < \$ 200.00

2,134.92

18,992.27

Total

#### PAYROLL 16/10/2014-15/11/2014

Date	Description	Amount
16/10/2014	Sundry Payroll	\$ 697.56
16/10/2014	Payroll	\$ 559,511.00
16/10/2014	Sundry Payroll	\$ 653.46
21/10/2014	Sundry Payroll	\$ 16,762.20
27/10/2014	Sundry Payroll	\$ 8,650.95
30/10/2014	Payroll	\$ 568,938.70
03/11/2014	Sundry Pay	\$ 397.68
04/11/2014	Sundry Pay	\$ 6,526.84
07/11/2014	Sundry Pay	\$ 48,387.68
13/11/2014	Pay	\$ 579,742.47

20

Total

REPORT ITEM CSF133 REFERS Amount

		_		REPORT ITEM CSF133 REI	-ERS
	Chq	Date	Name	Description	Amount
3	0251	23/10/14	Andrew M Storrie	Bp140822 - Refund of CTF Levy As Building Permit Application Was	50.00
	0252	23/10/14	Daniel Tulip	Refund Parking Infringement 3504P Paid Twice	60.00
	0253	23/10/14	Harold Jensen	Reimburse Fee For Application For Grant of Planning Scheme Cons	147.00
	0254	23/10/14	Formworks Architecture	Reimburse Fee For Application For Grant Of Planning Scheme Cons	147.00
	0255	23/10/14	Katrina Twigger	Partial Refund For Child Multi Visit Pass	67.32
	0256	23/10/14	Cash	Additional ALAC Change Requirements For Anzac Commemorative	1,000.00
З	0257	23/10/14	Department of Transport	2 X Sets Of Amazing Albany Number Plates 115A & 116A	400.00
З	0258	23/10/14	Girl Guides Great Southern	Kid sport Voucher	110.00
З	0259	23/10/14	Jo-Joes Pizza And Kebab	Catering For Bush Fire Brigades	57.00
З	0260	23/10/14	Sensis Pty Ltd	Sensis Health Package Business Essentials	40.70
З	0261	23/10/14	Telstra Corporation Limited	ADSL Charges	29.95
З	80262	23/10/14	Vodafone Pty Ltd	SMS Messaging Services	48.99
З	30263	23/10/14	Water Corporation	Water Charges Various Locations	725.35
Э	80264	27/10/14	Cash	National Anzac Centre And Forts Store Floats	2,500.00
Э	80265	30/10/14	Harley Dykstra	Refund of Building Plans Search Request 21 Sanford Road Centenn	90.00
З	0266	30/10/14	Jo-Joes Pizza And Kebab	Catering	211.00
Э	0267	30/10/14	Ross McMullin	NAC/Forts Merchandise	229.95
З	0268	30/10/14	Petty Cash	Petty Cash Reimbursements -Planning And Development Services	257.90
З	0269	30/10/14	Pivotel Satellite Pty Limited	Satellite Phone Charges Spot Tracking	84.00
З	80270	30/10/14	Telstra Corporation Limited	Telephone Charges	11,240.80
З	80271	30/10/14	Water Corporation	Water Charges Various Locations	932.18
З	80272	6/11/14	Keith Mills	Refund of Full Ticket Price For Opening Weekend At National Anzac	53.89
З	80273	6/11/14	Leanne Tomlinson	Subsidy Payment For Crossover	182.11
Э	80274	6/11/14	Colin Hyde	Subsidy Payment For Crossover	182.11
Э	0281	6/11/14	Bridgestone Australia Ltd	Tyre Purchases/Maintenance /Repairs	979.97
Э	0282	6/11/14	John Dowson	NAC Centre Merchandise	718.56
Э	0283	6/11/14	Mount Lockyer Junior Soccer Club Inc.	Kid sport Vouchers	190.00
З	0284	6/11/14	National Australia Bank	Drainage Easement Lodgement; Production of Duplicate Certificate	375.00
З	0285	6/11/14	Petty Cash	Petty Cash Reimbursements - Vancouver Arts Centre	130.00
З	0286	6/11/14	Tanya Morgan	Visitors Centre Merchandise	100.00
З	0287	13/11/14	Angie Maris	Reimburse Fee For Application For Grant Of Planning Scheme Cons	209.00
З	0288	13/11/14	Julia Foster	Receipt 354031 - Refund of Building Plans Search Request Country	50.00
З	0289	13/11/14	Australian Institute of Company Directors	Directors And Business Leaders Lunch	100.00
З	0290	13/11/14	Damon Annison	Visitors Centre Merchandise	240.00
	0291	13/11/14	Bridgestone Australia Ltd	Tyre Purchases/Maintenance /Repairs	799.97
	0292	13/11/14	Department of Transport	Vehicle Registration	272.30
	0293	13/11/14	The Murray Hotel	Accommodation Staff Training	199.00
З	0294	13/11/14	Petty Cash - Albany Regional Day Care Centre	Petty Cash Reimbursement	196.95
				04	

			REPORT ITEM CSF133 REFE	RS
30295	13/11/14	Petty Cash - Albany Public Library	Petty Cash Reimbursement	278.35
30296	13/11/14	Target Australia Pty Ltd	Dolce Gusto Edg200B Piccolini Coffee Machine & Coffee Machine P	67.50
30297	13/11/14	Telstra Corporation Limited	Telephone Charges	67.47

TOTAL

A	۱m	0	u	nt

EFT	Date	Name	Description	Amount
EFT94721	23/10/14	ABA Security	Security Monitoring October To December 2014	938.16
EFT94722		Acorn Trees And Stumps	Removal of Trees	900.00
EFT94723		AD Contractors Pty Ltd	Emulsion For The Urban Road	438.90
EFT94724		Advertiser Print	Decals - Amazing Albany	1,035.00
EFT94725		Agcrete Albany	1.3 Tonne Swift Lift Clutch/Drain Opener Austrician Science Sc	99.00
EFT94727 EFT94728		Albany Security Supplies     Albany Industrial Services Pty Ltd	Aluminium Fly mesh 61 cm X 30m Roll Supply And Delivery of Gravel	330.00 3,283.50
EFT94729		Albany TV Services	July January Janua	421.80
EFT94730		Albany V-Belt And Rubber	Filters/Vehicle Parts	558.93
EFT94731		Albany Sweep Clean	Monthly Sweeping of Car parks, Pathways And Boardwalks For 2014 As Per Quotation Number C14015	2,573.50
EFT94732	23/10/14	Albany Retravision	Creche Vacuum Cleaner	109.00
EFT94733		Albany Refrigeration	Refrigeration & Air-conditioning Repairs & Maintenance	1,897.50
EFT94734		Albany Skips And Waste Services	Skip Rental And Tip Fees 4/9/ To 24/9.	990.00
EFT94735		Albany Office Products Depot - North Road	Stationery Supplies	759.81
EFT94736 EFT94737	23/10/14 23/10/14	Albany Worklink Inc Headspace Albany Health Promotion Division	Mad Hatters Tea Party Donation Gas Charges 186 Collie Street 9/9/14 - 13/10/14	500.00 325.60
EFT94738		All Events Prosound Hire	Bendige Tim Festival Wednesday 16/10/14 - Venue Manager	481.25
EFT94739		Amber Perryman	Reimbursements For Attendance To Regional Arts Conference: Arts & Edges	95.90
EFT94740		ATC Work Smart	Casual Staff/Apprentice Fees	15,550.17
EFT94741	23/10/14	Badgemate	Magnetic Name Badges	205.59
EFT94742		Barefoot Clothing Manufacturers		219.70
EFT94743		Barretts Mini Earthmoving & Chipping	Removal of Trees	4,037.00
EFT94744		Battery World	Batteries For Airport	719.00 88.00
EFT94745 EFT94746		Bennetts Batteries Albany Traffic Control	Battery Purchases Traffic Control	9,798.03
EFT94747		Jhodi May Bennett	Tragress Payment - Bethel Christian School Artist In Residence School Christmas Pageant Program	400.00
EFT94748		Best Office Systems	Photocolite Charges	446.00
EFT94749		Albany Bitumen Spraying	Supply Plant And Labour For Hotmix Repairs	18,402.00
EFT94750		Blackwoods	Pallet of Cement Grey 20Kg Bags/Protective Work wear	871.64
EFT94751		Albany Bobcat Services	Bobcat And Truck Hire For Earth Works on Roundabout Apex Drive	1,215.50
EFT94752		Body-Bike Australia	Parts And Servicing For RPM Bikes	3,198.46
EFT94753		Bonser Design	600 Copies of Albany At The Dawn of The Anzac Legend" Second & Final Claim"	7,194.00
EFT94754		Brownes Foods Operations Pty Ltd	Catering Supplies	88.92
EFT94755 EFT94756		Bunnings Group Limited     BWS Consulting	Assorted Hardware Supplies/Tools Provision of Organisational Culture And Leadership Development Services	469.40 797.00
EFT94757		C&C Machinery Centre	Vehicle Maintenance/Parts	278.04
EFT94758		Camtrans Albany Pty Ltd	Additional Pavers Procured For Stirling Terrace Transition	12,102.27
EFT94759		Camlyn Springs Water Distributors	Water Container Refills	1,008.00
EFT94760		J & S Castlehow Electrical Services	Stirling Terrace -/Town Square	7,230.41
EFT94761	23/10/14	Coates Hire Operations Pty Limited	Hire of 3 Ton Roller	488.44
EFT94762		Coles Supermarkets Australia Pty Ltd	Sunscreen Supplies	183.65
EFT94763		Country Arts WA	Annual Regional Community Organisation Membership Fee	77.00
EFT94764		Albany Signs	Stickers	187.00
EFT94765 EFT94766		COVS Parts Pty Ltd Downer Edi Works Pty Ltd	Vehicle Parts Hotmix	182.94 6,860.64
EFT94767		Holcim (Australia) Pty Ltd	Construction Materials	438.68
EFT94768		Data #3 Limited	IT Licence - 7Nq-00242 - Sqlsvrstdcore Sngl Licsapk Olp 2Lic NI Acdmc Corelic Qlfd	4,380.55
EFT94769		Davric Australia	Visitors Centre Merchandise	2,143.90
EFT94770	23/10/14	Dave's Lunchbar	Catering	215.98
EFT94771		Dekko Graphics	Design Work Do You Have An Anzac In Your Family	490.00
EFT94772		De Lage Landen Pty Limited	Master Lease Agreements	7,186.30
EFT94773		Department of Transport	Vehicle Search Fees	175.50
EFT94774 EFT94775		Department of Immigration And Border Protection     Janine Determes	Transportable Ablution Buildings X2	30,800.00
EFT94776		Dick Smith Electronics	Fitness Instruction Dick Smith Hd Digital Set Top Box With USB PVR	315.00 39.23
EFT94777		Ecotech Pty Ltd	Monthly Validated Data Reporting, Secure Client Webpage And Public Access Webpage As Per Quotation Mxb13-27265556	451.00
EFT94778		Albany Engineering Company	Vehicle Parts	89.10
EFT94779	23/10/14	Eyerite Signs	Corflute Signage For Overflow Parking	334.40
EFT94780	23/10/14	Eyeline Australia Pty Ltd	Anti Chlorine Shampoo And Conditioner	206.25
EFT94781		Farmers Centre (1978) Pty Ltd	Vehicle Parts	103.62
EFT94782		Department of Fire And Emergency Services	2014/15 ELS - Emergency Services Levy	27,567.43
EFT94783 EFT94784		The Fixuppery	Window Cleaning Albany Airport September 2014	60.01 490.00
EFT94785		I Flipzone I Tammie Flower	Kid sport Vouchers Fitness Instruction	270.00
EFT94786		Franey & Thompson	Timber Supplies	57.82
EFT94787		Fyntrim Pty Ltd	Supply of Multi Functional Poles For Town Square 3 X 9m Poles/Equal Delivery Split For Town Square & Stirling Terrace	17,901.97
EFT94788		Gallery 500	Maps For Forts	781.10
EFT94789		Carolena Grayson	Progress Payment St Josephs College & Mt Lockyer School Artist In Residence - School Christmas Pageant Program	800.00
EFT94790		Great Southern Group Training	Casual Staff Apprentices Fees	11,007.22
EFT94791		Great Southern Institute of Technology	Forklift Training - Depot Staff	2,793.65
EFT94792		Great Southern Pest & Weed Control	Pest & Weed Controls Uniforms	99.00
EFT94793 EFT94794		Great Southern Packaging Supplies Great Southern District Display Committee		4,991.57 500.00
LI 104/04	20,10,14	erea counter biomer biopay committee	2014/2015 Community Leadership Grant 23	000.00

23/10/14 Great Southern High Pressure Water Cleaning	High Pressure Cleaning	2,354.00
23/10/14 Great Southern Turf	80m <sup>2</sup> of Turf	605.00
23/10/14 Great Southern Liquid Waste	Service Wind farm Ablutions	4,110.50
23/10/14 Great Southern Services	Coat Hooks For The Men's New Court Change Rooms X 31/Wash Down Walls And Attached New Coat Hooks	877.00
23/10/14 CPG Research And Advisory Pty Ltd	Advisory Fee September 2014 Quarter	1,375.00
23/10/14 GT Bearing And Engineering Supplies	Vehicle Parts	123.80
23/10/14 Haese's Picture Framing & Gallery	Anzac Albany Poster	139.00
		165.00
23/10/14 Protector Fire Services Pty Ltd	Fire Equipment Maintenance Bush Fire Brigades Gnowellen	
23/10/14 Harewood Estate	12 Bottles 2010 Harewoord Estate Shiraz	254.16
23/10/14 Headsetera	Jabra GN1000 Lifter	225.50
23/10/14 Helen Leeder-Carlson	Art Classes With Helen	240.00
23/10/14 Ratten & Slater Machinery	Transmission Oil X 20Lt	132.00
		2,612.01
23/10/14 H And H Architects	Q14012 - Princess Royal Fortress - Design Services Architectural Food And Beverage Heritage - Professional Services	
23/10/14 SD & AW Howie & Sons	Bus Hire For Mt Many Peaks To Children's Book	121.00
23/10/14 HHG Legal Group	Professional Services	1,225.95
23/10/14 Icky Finks Warehouse Sales	Art Supplies	381.85
23/10/14 Jetblack Mc	Advertising Planning & Graphic Design - Part 1	2,596.00
23/10/14 John Kinnear And Associates	Memorial Garden Landscape Set-Out	1,610.40
23/10/14 Kandoo Windscreens	Window Fitting To Bobcat	77.00
23/10/14 Knotts Group Pty Ltd	September 2014 - Plumbing Preventative Maintenance	2,519.34
23/10/14 LA Freegard	Fire Access Track Maintenance Mt Adelaide, Mt Clarence.	5,236.00
23/10/14 Lease Choice	Monthly Lease Photocopiers Ricoh Mp CW2200Sp/E083G700134 & E083G700026	1,246.83
23/10/14 Abnote Australasia Pty Ltd	6000 Barcodes	457.60
23/10/14 Les Mills Asia Pacific	Master class With Trainer At Club On 12/10/14	250.00
23/10/14 Mario Lionetti	Groceries For Day Care	394.48
23/10/14 Liquid Pacific	Valuation - Financial Reporting + Insurance 30 June 2014	20,700.03
		716.91
23/10/14 Lower King Liquor & General Store	Assorted Local Wines Whites & Reds	
23/10/14 M & A Steel Fabrication	Memorial Garden - 3 X Sets of 3 Hot Dipped Galvanised Seat/ Legsrose Garden - 2 X Sets of 2 Hot Dipped Galvanised Seat Legs	10,036.40
23/10/14 Vicki Michelle Martin	Fitness Instruction	315.00
23/10/14 Marketing Albany	Annual Advertising With Albany Eat, Sleep, Play	550.00
23/10/14 Merrifield Real Estate	Storage Rental 23/71 Cockburn Road 23/9/14 - 22/10/14 & 23/10/14 - 22/11/14	400.00
23/10/14 Julia Mitchell	Reimbursements For Purchase of Refreshments For Library Functions	70.76
23/10/14 MTK Ventures Pty Ltd	Rates Refund For Assessment A6135	2,695.69
23/10/14 LGIS Liability	LGIS Workcare Policy No#00162 Second Instalment	558,838.65
23/10/14 NEC Australia Pty Ltd	Installation of Microwave Links Between Mt Clarence And The Forts As Per Quote COA220814-01/ACMA Costs	11,904.20
23/10/14 PN & ER Newman Quality Concrete Products	Round Manhole Cover With Concrete Insert 1200mm X 150mm	203.50
23/10/14 Albany News Delivery	Newspaper Deliveries - ALAC	112.20
23/10/14 Albany Community Pharmacy	3 Ventolin	26.85
23/10/14 Novus Autoglass Repairs & Replacements	Supply And Fit Windscreen To 2014 V6 Calais	1,360.00
23/10/14 Officeworks Superstores Pty Ltd	Insystem High Speed HDMI Nylon Cable With Ethernet 1.5 Metres/Beng MW523 WXGA Projector Black	928.76
23/10/14 Okeefe's Paints	Paint & Painting Supplies	57.50
23/10/14 Orica Australia P/L	September 2014 - 2 X 920Kg CI Gas Cylinder Hire	337.26
23/10/14 Origin Energy	Bulk Gas Supplies	10,776.55
23/10/14 Palmer Earthmoving (Australia) Pty Ltd	Tonnes Metal Dust	4,306.70
23/10/14 Rani Param	Reimbursement For Payment of Online Photo For Disability Awareness Week	60.00
23/10/14 The Perth Mint Shop	Visitors Centre Merchandise	4,213.61
23/10/14 Hanson Construction Materials Pty Ltd	Supply of Concrete 25mX14mX80m Slump (Gold) Footpath Mix	3,190.00
23/10/14 Plastics Plus	LH007 29 L Solid Crate/Plastic ware	270.60
23/10/14 Kristie Porter	Fitness Instruction	315.00
23/10/14 Project3 Pty Ltd	Tyvek Wristbands	44.95
23/10/14 Reeves And Company Butchers Pty Ltd	Catering Supplies	648.00
23/10/14 Reece Pty Ltd	DWV Threaded Access Cap	13.85
23/10/14 Conor Regan	Community Leadership Grant 2014/15	500.00
23/10/14 Rexel Australia	Electrical Supplies	710.62
23/10/14 Ricoh	Photocopier Charges	17,380.59
23/10/14 Robinson Buildtech	Stage 1 And 2 of The Construction of Ellen Cove Stairs Upgrade, As Per C14029	140,073.79
23/10/14 Rockwell Olivier (Perth) Pty Ltd	Professional Fees	238.70
23/10/14 United Tools Albany	Assorted Tools/Hardware Supplies	621.60
23/10/14 Albany Scaffold Hire	Hire, Erect, Transport And Dismantle Scaffold	824.24
23/10/14 Shani Wood Events Pty Ltd	Risk Management Consultancy - Anzac Albany	2,640.00
23/10/14 Sheilah Ryan	Gardening At The VAC	455.00
23/10/14 Skill Hire WA Pty Ltd		
	Casual Staff/Apprentice Fees	15,438.13
23/10/14 Smiths Aluminium & 4WD Centre	Aluminium Fabrication Materials & Labour	45.00
23/10/14 Smith Constructions Albany Pty Ltd	Concrete Works - Town Square Progress Claim 4	908,929.95
23/10/14 Southern Tool & Fastener Co	Hardware/Tool Supplies	108.92
23/10/14 Southway Distributors Pty Ltd	Catering Supplies	892.65
		13,999.46
23/10/14 Southcoast Security Service	Security Services For September 2014	
23/10/14 Star Sales And Service	Supply of Whipper Snipper Consumables	89.00
23/10/14 Statewide Bearings	Vehicle Parts	34.19
23/10/14 SAI Global Ltd	Internet Download	146.27
23/10/14 Stirling Print	Posters - Printing	126.00
	Supply And Installation of Paving For Stage 1 of Median Strips -	
23/10/14 Streamline Brick Paving		14,977.60
23/10/14 Suggs Timber Machining	Jarrah Supplies	1,012.00
23/10/14 Sunny Sign Company	Assorted Signage	2,077.63
23/10/14 Albany Lock Service	Lock Services/Supplies 24	3,931.85
	24	0,001.00

EFT94795

EFT94796

EFT94797

EFT94798 EFT94799

EFT94800 EFT94801

EFT94802

EFT94803

EFT94804

EFT94805

EFT94806

EFT94807

EFT94808

EFT94809

EFT94810

EFT94811

EFT94812

EFT94813

EFT94814

EFT94815

EFT94816

EFT94817

EFT94818

EFT94819

EFT94820

EFT94821

EFT94822

EFT94823

EFT94824

EFT94825

EFT94826

EFT94827

EFT94828

EFT94829

EFT94830

EFT94831

EFT94832

EFT94833

EFT94834

EFT94835

EFT94836

EFT94837

EFT94838

EFT94839

EFT94840

EFT94841

EFT94842

EFT94843

EFT94844

EFT94845

EFT94846

EFT94847

EFT94848

EFT94849

EFT94850

EFT94851

EFT94852

EFT94853

EFT94854

EFT94855

EFT94856

EFT94857

EFT94858

EFT94859

EFT94860

EFT94861

EFT94862

EFT94863

EFT94864

EFT94865

EFT94866

EFT94867

EFT94868

EFT94869

			)
EFT94870	23/10/14 T & C Supplies	Shackle Bows	21.33
EFT94871	23/10/14 The 12 Volt World	Replace Headlight Bulb In Main Airport Ute	15.00
EFT94872	23/10/14 Thinkwater Albany	Irrigation Supplies	3,473.52
EFT94873	23/10/14 Tim Waters Design	Padre White Trail Signage Artwork - Design And Supply of Final Artwork	4,653.00
EFT94874	23/10/14 Caroline Ellen Tompkin	Fitness Instruction	90.00
EFT94875	23/10/14 Torque Fitness & Wellbeing	Fitness Instruction	45.00
EFT94876	23/10/14 Tourism Council Western Australia	Registration: E - Tourism Advanced Workshop	55.00
EFT94877	23/10/14 Traffic Force	Traffic Control	8,759.91
EFT94878	23/10/14 Truck Centre WA Pty Ltd	Air Pressure Switch	82.67
EFT94879 EFT94880	23/10/14 Garry Turner	Catering Reimbursements Training Course	71.00 1,452.20
EFT94881	23/10/14 Albany Tyrepower 23/10/14 Ubiquiti Warehouse	Tyre Purchases/Maintenance IT Costs	1,452.20
EFT94882	23/10/14 Vancouver Waste Services Pty Ltd	Bulk Green Waste	26,747.32
EFT94883	23/10/14 Sarah Vallentine	Casual Hours	693.00
EFT94884	23/10/14 Vancouver Cafe And Store	Catering For ACIC Meeting	305.00
EFT94885	23/10/14 Wajon Publishing Company	Visitors Centre Merchandise	310.60
EFT94886	23/10/14 Julia Warren	Fitness Instruction	270.00
EFT94887	23/10/14 Albany & Great Southern Weekender	Books on Prescription Advertisement And Editorial	583.00
EFT94888	23/10/14 Wellstead Community Resource Centre Inc	Telephone Calls/Printing/Internet Access	12.50
EFT94889	23/10/14 Westerberg Panel Beaters	Towing Abandoned Vehicle	88.00
EFT94890	23/10/14 Westrac Equipment Pty Ltd	Vehicle Parts	393.47
EFT94891	23/10/14 Western Australian Local Government Association	Attendance WALGA Illuminate Conference 6-8 August 2014	1,586.69
EFT94892	23/10/14 Landmark Limited	Herbicides	283.71
EFT94893	23/10/14 West Australian Newspapers Limited	Advertising - North Road	5,925.19
EFT94894	23/10/14 Western Power Corporation	Detailed Design And Quotation For Relocation of Western Power Assets To Accommodate Proposed Dual Use Path Along Albany Hwy, Mount Melville.	3,200.01
EFT94895	23/10/14 West Australian Newspapers Limited	Advertising - VAC	1,310.30
EFT94896 EFT94897	23/10/14 Brendan Whitely	Rates Refund For Assessment A205147	1,390.28 1,606.22
EFT94898	23/10/14 Woolworths Limited 23/10/14 Wood And Grieve Engineers	Groceries For Day Care Amendments To Design Drawings For Princess Avenue Upgrade (Slk 0.02 - 1.00)	9,273.00
EFT94899	23/10/14 Wren Oil	Anteriorine to Design Drawings for Fincess Avenue Opgrade (Six 0.02 - 1.00) Waste Di - Bulk Litres	165.00
EFT94900	23/10/14 YWCA of Perth Inc	Community Funding And Event Sponsorship	4,500.00
EFT94901	23/10/14 Zenith Laundry	Laundry Services/Hire	23.83
EFT94902	23/10/14 Zipform	Rates Final Notices 2014/15	3,845.58
EFT94903	24/10/14 Caltex Australia Petroleum Pty Ltd	Litres Diesel Fuel	20,315.20
EFT94904	24/10/14 Pedersens Hire And Structures	City Of Albany - Stirling Terrace Mess Hall Hospitality Requirements Contract No.: 35802	28,205.47
EFT94905	24/10/14 W P Reid	Stirling Terrace - Paving Installation As Per Q14029	22,616.00
EFT94906	30/10/14 3D Catering	Catering	125.00
EFT94907	30/10/14 Acorn Trees And Stumps	Tree Removal And Stump Grinding	2,530.00
EFT94908	30/10/14 Advertiser Print	National Anzac Centre - DI Size Flyers	983.00
EFT94909	30/10/14 Airservices Australia	Albany ILS Performance inspection and maintenance April - June'14	46,051.26
EFT94910	30/10/14 Albany Farm Tree Nursery	Nursery Supplies	63.36
EFT94911	30/10/14 Albany Indoor Plant Hire	Indoor Plant Hire September 2014	1,041.92
EFT94912	30/10/14 Albany Powder Coaters	Powder Coating of One Fire Gate And Bollard.	451.00
EFT94913	30/10/14 Albany Curtain Centre	Being For New Roller Shutter For Kitchen Area	1,304.60 563.75
EFT94914 EFT94915	30/10/14 Coastal Cranes Albany 30/10/14 Albany Agricultural Society Incorporated	Anzac Interpretive Centre Crane Hire Hire of Sheep Pavilion 2 November - Layover For Showmen's Association Due To Anzac Commemoration Events	200.00
EFT94916	30/10/14 Tricoast Civil	nine of sheep Faviliant 2 November - Layover For Showmens Association Due to Arizad Commendiation Events C14001 Emu Point Drive/Golf Links Road Cycle Lanes	136,473.03
EFT94917	30/10/14 Albany Refrigeration	Airconditioner - Quarterly Maintenance At North Road Administration	1,232.00
EFT94918	30/10/14 Albany Office Products Depot	Stationery Supplies - North Road	216.00
EFT94919	30/10/14 Albany Little Athletics Club	Kidsport Vouchers	1,595.00
EFT94920	30/10/14 Albany Whale Tours	Visitors Centre Merchandise	123.20
EFT94921	30/10/14 Albany Quality Lawnmowing	Lotteries House Lawnmowing	110.00
EFT94922	30/10/14 Alinta	Gas Service Charges 52 Barker Street 9/9/14 - 13/10/14	9.70
EFT94923	30/10/14 All Events Prosound Hire	Bendigo Film Festival Wednesday 23/10/2014 Venue Manager	406.25
EFT94924	30/10/14 Amphibian Plumbing And Gas	Full Service of 4 Three Phase Hot Water Units In The C/A Toilet And Shower Units	8,028.99
EFT94925	30/10/14 ATC Work Smart	Casual Staff/Apprentice Fees	16,811.38
EFT94926	30/10/14 ATF Services Pty Ltd	After Hours Labour - Reinstate Blown Over Fence	726.00
EFT94927	30/10/14 Audiocom Albany	Iphone 5C Blue	675.00
EFT94928	30/10/14 Australian Institute of Management Western Australia	Leadership Development - Leading Self - 4 - 6 May 2015	3,520.00
EFT94929	30/10/14 Badgemate	Magnetic Name Badges	51.81
EFT94930	30/10/14 Baileys Fertilisers		6,199.60
EFT94931	30/10/14 Barefoot Clothing Manufacturers	NAC/Forts Merchandise	9,728.70
EFT94932 EFT94933	30/10/14 Bennetts Batteries 30/10/14 Albany Traffic Control	200L Drum of Fleetmaster Extreme CJ/4 15W/40 Engine Oil. Traffic Control	792.00 809.36
EFT94934	30/10/14 Bertola Hire Services Albany Pty Ltd	Hire of Chemical Toilet	249.00
EFT94935	30/10/14 Best Office Systems	The of Change and Paper Rolls For Visitors Centre/NAC/Forts	160.00
EFT94936	30/10/14 Bewitched Cleaning Services	Cleaning Services May Thompson House	500.00
EFT94937	30/10/14 Matthew Bird	Reimbursements Attending CMCD Event Port Stephens/Attending Landcorp Meeting In Perth	1,411.02
EFT94938	30/10/14 Mary Birss	Visitors Centre Merchandise	130.00
EFT94939	30/10/14 Blackwoods	Tie Down Straps	69.59
EFT94940	30/10/14 Bloomin Flowers	Floral Arrangement For Visitors Centre	60.00
EFT94941	30/10/14 Albany Bobcat Services	Bobcat Wet Hire For Nanarup Rd Foreshore Trail Works	4,628.25
EFT94942	30/10/14 BOC Gases Australia Limited	Container Service Rental	42.86
EFT94943	30/10/14 Brownes Foods Operations Pty Ltd	Catering Supplies	88.92
EFT94944	30/10/14 Cabcharge Australia Limited	Cab Charges 25	469.20

30/10/14 Caltex Australia Petroleum Pty Ltd	Diesel Fuel For Depot		29,677.44
30/10/14 Camtrans Albany Pty Ltd	Freight For Fertiliser		104.50
30/10/14 Camlyn Springs Water Distributors	Water Container Refills		14.00
30/10/14 J & S Castlehow Electrical Services	Electrical Repairs/Maintenance		6,024.71
30/10/14 Synergy Graphics	Advertising In 2015 Albany Calendar April 2015		500.00
30/10/14 Co-Operative Bulk Handling	Refund Over Paid Fees		150.00
30/10/14 Coates Hire Operations Pty Limited	Hire of 3 Ton Roller		860.29
30/10/14 Coca-Cola Amatil Pty Ltd	Soft Drink For ALAC Cafe		1,513.26
30/10/14 Colray Exhaust And Towbar	Vehicle Parts		375.00
30/10/14 Coles Supermarkets Australia Pty Ltd	Groceries		364.13
30/10/14 Courier Australia	Freight Charges		655.49
30/10/14 Albany Signs	Signage		99.00
30/10/14 Holcim (Australia) Pty Ltd	Supply 25mX14mX80m Slump (Half Rate) Footpath Mix		8,159.73
30/10/14 The Laminex Group (Cullity'S)	24/30.X 200 X 75 CCA Sleepers		810.78
· · · · · · · · · · · · · · · · · · ·			
30/10/14 D & K Engineering	Repairs To Slasher		159.50
30/10/14 Data #3 Limited	IT Equipment - Software		220,012.23
30/10/14 Davric Australia	Visitors Centre Merchandise		552.09
30/10/14 Landgate - Property & Valuations	Copyright Annual Licence Fee		170.50
30/10/14 Desert Child - (Guy Ghouse)	Gina Williams & Guy Ghouse Performance For Opening Ceremony & Centennial Concerts		1,100.00
30/10/14 Janine Determes	Fitness Instruction		180.00
30/10/14 Dick Smith Electronics	Library Camera & Memory Card		143.86
30/10/14 Doralane Pastries	Catering		48.48
30/10/14 Dylans on The Terrace	Catering		540.40
30/10/14 Easifleet Management	Motor Vehicle Lease Rental/ESP Bureau Fee/Bureau Fee Rebate		8,460.86
	Visitors Centre Merchandes		276.00
30/10/14 Eden Gate Estate			
30/10/14 WA Fire Appliances	Fit Curtains To Fire Vehicles		91,801.60
30/10/14 Tammie Flower	Fitness Instruction		360.00
30/10/14 Forrest Windscreens	Insurance Claim Number 36299 - Supply And Fit Side Glass To Compactor		462.00
30/10/14 Franks Loader Service	Fire Remediation Works Mt Adelaide (Stock Yards) Marine Dr/Fire Access Track Remediation Works Mt Clarence		11,528.00
30/10/14 Gallery 500	Anzac Medal Framing		313.15
30/10/14 Glow Candles	NAC/Forts Merchandise		841.00
30/10/14 Gordon Walmsley Pty Ltd	Asphalt For Nanarup Road Foreshore Trail		39,055.00
30/10/14 Great Southern Institute of Technology	Sharps Training For Depot Staff		2,000.00
30/10/14 Great Southern Pest & Weed Control	Pest Control Services		297.00
30/10/14 Great Southern Packaging Supplies	Cleaning Supplies		11,926.50
30/10/14 Lee Griffith	Workers Portraits/Post Production		840.00
30/10/14 Heelan & Co	Mark Vallance - Follow Up/Review of Proposed D & A Policy		1,069.82
30/10/14 Helen Leeder-Carlson	Art Classes With Helen		240.00
30/10/14 Himac Industries	Supply 66 1675mm Heavy Duty GP Bucket"		1,767.70
30/10/14 The Honey Shop	Visitors Centre Merchandise		440.50
30/10/14 Hydramet Australia	2 X V100 Chlorine Injector		1,986.60
30/10/14 Identity Creative	VIP Welcome Sign/Concept Design And Layout /Poster & Delivery		151.25
30/10/14 Statewide Racking & Storage Solutions	Assorted Display Containers/Glass Shelving Etc For NAC/Forts		2,305.35
30/10/14 A1 Insignia	NAC/Forts Merchandise		497.75
30/10/14 Itrails Down Under	NAC/Forts Merchandise		1,500.00
30/10/14 Jetblack Mc	Holiday Planner Prospectus - Design/Changes/Layout/Consultation		2,002.00
30/10/14 Jims Test And Tag	Electrical Testing And Tagging		352.00
30/10/14 JJ'S Hiab Services	Pick Up And Delivery Services		220.00
30/10/14 Jock's Commercial Mowing	Contract Mowing Round October 2014		6,545.00
30/10/14 John Kinnear And Associates	Reserves Feature Surveys And Condition Reports As Per Quote Qu14153674		3,976.50
30/10/14 Just Sew Embroidery	Uniforms		3,025.00
			1,590.00
30/10/14 Keynote Conferences	Waste & Recycle 2014 Conference - Registrations		
30/10/14 KLB Systems	IT Equipment		3,800.50
30/10/14 Kmart Albany	Assorted Items For NAC and Admin Retail Offices		168.75
30/10/14 Knotts Group Pty Ltd	Plumbing Repairs/Maintenance		556.88
30/10/14 Sophie M Kolanek	Rates Refund For Assessment A46591		1,723.42
30/10/14 The Lake House Denmark	Visitors Centre Merchandise		314.20
			67,868.72
30/10/14 Albany World of Cars	Purchase of New Vehicles Plus Registrations		
30/10/14 Landmark Products Ltd	Stirling Terrace 4 X Streetsmart 120L Recycling Bins With Pyramid Top And Adjustable Boltdown Attachment		26,532.00
30/10/14 State Library of Western Australia	Lost/Damaged Books		336.60
30/10/14 Lower King Liquor & General Store	Catering Supplies		778.49
30/10/14 Lower King Community Kindergarten	Rates Refund For Assessment A227280		896.00
30/10/14 M2 Technology Pty Ltd	M2 On Hold Service Agreement Quarterly Invoice		264.00
30/10/14 M & B Sales Pty Ltd	Treated Pine Timbers		1,094.44
30/10/14 M & L Australia Pty Ltd	NAC/Forts Merchandise		2,096.88
30/10/14 South Coast Woodworks Gallery	Turned Posts For Stirling Terrace Rotunda		220.00
30/10/14 Albany City Motors	Vehicles/Vehicle Parts/Repairs		559.55
30/10/14 Vicki Michelle Martin	Fitness Instruction		90.00
30/10/14 Metroof Albany	Corodek Supplies & Corner Moulds		646.34
30/10/14 Microelectronic Technical Services			
SUCHA MICTOPIECHODIC LECODICAL SERVICES			55.00
	5m Extension Coax For Irrigation Controller		
30/10/14 Lindas Books	Visitors Centre Merchandise		127.40
		hool	127.40 1,200.00
30/10/14 Lindas Books	Visitors Centre Merchandise	hool	
30/10/14 Lindas Books 30/10/14 Lynda Myra Moylan 30/10/14 MSS Security	Visitors Centre Merchandise Artist In Residence School Christmas Pageant Progress Payments Yakamia Primary School And Little Grove Primary Sc Casual Guard For Delayed Flights Passenger Screening 1/9/14 - 30/9/14	hool	1,200.00 409.52
30/10/14 Lindas Books 30/10/14 Lynda Myra Moylan 30/10/14 MSS Security 30/10/14 Natalie Radivojevic	Visitors Centre Merchandise Artist In Residence School Christmas Pageant Progress Payments Yakamia Primary School And Little Grove Primary Sc Casual Guard For Delayed Flights Passenger Screening 1/9/14 - 30/9/14 Assist Installing My War	hool	1,200.00 409.52 140.00
30/10/14 Lindas Books 30/10/14 Lynda Myra Moylan 30/10/14 MSS Security	Visitors Centre Merchandise Artist In Residence School Christmas Pageant Progress Payments Yakamia Primary School And Little Grove Primary Sc Casual Guard For Delayed Flights Passenger Screening 1/9/14 - 30/9/14	hool	1,200.00 409.52

EFT94945

EFT94946

EFT94947

EFT94948

EFT94949

EFT94950

EFT94951

EFT94952

EFT94953

EFT94954

EFT94955

EFT94956

EFT94957

EFT94958

EFT94959

EFT94960

EFT94961

EFT94962

EFT94963

EFT94964

EFT94965

EFT94966

EFT94967

EFT94968

EFT94969

EFT94970

EFT94971

EFT94972

EFT94973

EFT94974

EFT94975

EFT94976

EFT94977

EFT94978

EFT94979

EFT94980

EFT94981

EFT94982

EFT94983

EFT94984

EFT94985

EFT94986

EFT94987

EFT94988

EFT94989

EFT94990

EFT94991

EFT94992

EFT94993

EFT94994

EFT94995

EFT94996

EFT94997

EFT94998

EFT94999

EFT95000

EFT95001

EFT95002

EFT95003

EFT95004

EFT95005

EFT95006

EFT95007

EFT95008

EFT95009

EFT95010

EFT95011

EFT95012

EFT95013

EFT95014

EFT95015

EFT95016

EFT95017

EFT95018

EFT95019

		REPORT ITEM CSF133 REFI	ERS
EFT95020	30/10/14 PN & ER Newman Quality Concrete Products	10 X Planter Boxes	660.00
EFT95021	30/10/14 Albany News Delivery	Newspaper Deliveries 13/10/14 - 19/10/14 - ALAC	112.20
EFT95022	30/10/14 Paul Nielsen	Reimbursement For PLWA/SLWA Meetings & Exchange	67.93
EFT95023	30/10/14 Albany Community Pharmacy	Twinrix Vaccinations Supplied For Depot Staff	583.10
EFT95024	30/10/14 OCS Services Pty Ltd	Cleaning Services - Airport - October 2014	22,207.30
EFT95025	30/10/14 Officeworks Superstores Pty Ltd	Beng MW523 WXGA Projector Black	699.00
EFT95026	30/10/14 Origin Energy	Bulk Gas Supplies - ALAC	5,042.75
EFT95027	30/10/14 Palmer Earthmoving (Australia) Pty Ltd	Contract C13026 North Road Stormwater Drainage Upgrade Payment Certificate No 5 (Supplementary To Penultimate)	19,738.75
EFT95028 EFT95029	30/10/14 Lutz P Pamberger And Sally A Pamberger 30/10/14 Pauls Pet Food	EAP Counselling Services Alert Dog Food 20kg Bag	308.00 65.00
EFT95029	30/10/14 Pennant House	Australian Aboriginal Flag/ Australian National Flags	1,735.00
EFT95031	30/10/14 Penrose Professional Lawncare	Moving At VAC	264.00
EFT95032	30/10/14 Pioneer Health Albany	Consultation	131.82
EFT95033	30/10/14 Albany Police And Citizens Youth Club	Kidsport Vouchers	7,652.50
EFT95034	30/10/14 Kristie Porter	Fitness Instruction	360.00
EFT95035	30/10/14 Project3 Pty Ltd	Anzac Albany 2014 - RAC Campground Operational Delivery	163,130.14
EFT95036	30/10/14 Ramped Technology	Professional Services And Items September 2014	7,218.75
EFT95037	30/10/14 Reeves And Company Butchers Pty Ltd	Catering	378.75
EFT95038	30/10/14 Reece Pty Ltd	DWV Push on Cap	8.76
EFT95039	30/10/14 Rexel Australia	Conduit	24.30
EFT95040	30/10/14 Ricoh	Photocopier Charges Replaces Invoice 471774	2,951.45
EFT95041	30/10/14 Serena Mclauchlan	Art Classes And Materials	154.81
EFT95042 EFT95043	30/10/14 Saxxon IT 30/10/14 Home Group WA Great Southern	IT Equipment Reimburse Fee For Application For Grant of Planning Scheme Consent At 9 Atchison Link Mckail Which Has Been Withdrawn (P2140482)	51,219.65 689.00
EFT95043 EFT95044	30/10/14 G & L Sheetmetal	Galvanised Strips	33.00
EFT95045	30/10/14 Shiller Images	NAC/Forts Merchandise	789.85
EFT95046	30/10/14 Smith Constructions Albany Pty Ltd	Progress Claim9 - Stage 2 Albany Airport Terminal Upgrade Retention - Practical Completion	145,388.68
EFT95047	30/10/14 Southern Electrics	Repairs To Pool Cleaner	131.32
EFT95048	30/10/14 Southway Distributors Pty Ltd	Catering Supplies	1,419.35
EFT95049	30/10/14 Star Sales And Service	20 X 10Lt Line Marking Paint	2,803.00
EFT95050	30/10/14 Albany Volunteer State Emergency Service Unit Inc	Standard LGGS Allocation October - December 2014/July - September 2014	12,069.76
EFT95051	30/10/14 Bluescope Distribution Pty Ltd	Galvanised Angle	31.88
EFT95052	30/10/14 Stirling Print	Posters	279.50
EFT95053	30/10/14 Noel Stoney	Rates Refund For Assessment A160620	55.00
EFT95054	30/10/14 Albany Lock Service	Lock Services/Supplies	100.00
EFT95055 EFT95056	30/10/14 Synergy	Electricity Supplies	38,243.40 257.40
EFT95057	30/10/14 T & C Supplies 30/10/14 Talis Consultants Pty Ltd	Tools/Hardware Supplies Provision of Consultancy Services To Prepare Tender Documentation For The City's Waste Collection And Disposal Services And The Cleaning of Public Infrastructure	11,601.70
EFT95058	30/10/14 Tim Waters Design	Design of A Double Sided Brochure For Albany Heritage Park	3,443.00
EFT95059	30/10/14 Caroline Ellen Tompkin	Fitness Instruction	135.00
EFT95060	30/10/14 Torque Fitness & Wellbeing	Fitness Instruction	45.00
EFT95061	30/10/14 Traffic Force	Traffic Control	7,275.05
EFT95062	30/10/14 The Trophy Shop	10 X Cycle City Albany Strategy Large Medallions (70 mm)	137.00
EFT95063	30/10/14 Vancouver Waste Services Pty Ltd	10mm Cracked Red Aggregate	87.50
EFT95064	30/10/14 Visit Merchandise Pty Ltd	Visitors Centre Merchandise	930.28
EFT95065	30/10/14 Wadumbah Aboriginal Dance Group	Performance By The Wadumbah Dance Group In Albany For Anzac Event 31 October 2014	2,200.00
EFT95066	30/10/14 Julia Warren	Fitness Instruction	135.00
EFT95067 EFT95068	30/10/14 Westrac Equipment Pty Ltd 30/10/14 Western Australian Local Government Association	Plant Materials City of Albany Community Emergency Risk Assessment Project 2014	513.48 598.94
EFT95069	30/10/14 West Australian Newspapers Limited	Advertising - North Road	124.38
EFT95070	30/10/14 White Equipment And Logistics	Transport of Two Ablution Units From Perth To Albany	4,246.00
EFT95071	30/10/14 Wilson Machinery	Vehicle Parts	1,548.80
EFT95072	30/10/14 Yakamia Primary School	Donation For Graduation Awards 2014	100.00
EFT95073	30/10/14 Zenith Laundry	Laundry Services/Hire	54.42
EFT95074	31/10/14 Western Australian Treasury Corporation	Loan No. 25 repayment	49,028.95
EFT95075	6/11/14 ABA Security	Security Services	1,026.11
EFT95076	6/11/14 Activ Foundation Inc.	Cleaning Rags	90.00
EFT95077	6/11/14 Advertiser Print	Anzac In My Family Book Printing	3,062.00
EFT95078	6/11/14 Albany Advertiser Ltd	Library Sales of Anzac Expeditionary Forces Book For September 2014	52.50
EFT95079 EFT95080	6/11/14 Albany Brake And Clutch	Vehicle Maintenance Mowing of Lancaster Park	14.30 638.00
EFT95080	6/11/14 Albany City Lawns 6/11/14 Albany Printers	Posters And Invitations - Vancouver Arts Centre	85.00
EFT95082	6/11/14 Albany Soil And Concrete Testing	Soil Tests - Particle Size Distribution	3,306.60
EFT95083	6/11/14 Albany Stationers	Startonery Supplies	8.25
EFT95084	6/11/14 Albany Gateway.Com.Au	Business Directory 12 Month Gateway Advertising - ALAC	455.00
EFT95085	6/11/14 Southern Ports Authority - Port of Albany	Annual Lease - King George Sound HMAS Perth Licence No # Prp 053 Exp Date 23/11/2015	11.00
EFT95086	6/11/14 Albany Refrigeration	Refrigeration & Air-conditioning Repairs & Maintenance	727.65
EFT95087	6/11/14 Albany Office Products Depot	Stationery Supplies - North Road	972.15
EFT95088	6/11/14 Albany Junior Cricket Association	Kidsport Vouchers	1,325.00
EFT95089	6/11/14 Albany Psychological Services	EAP Counselling Services	1,045.00
EFT95090	6/11/14 Albany Milk Distributors	Milk Deliveries North Road October 2014	374.69
EFT95091	6/11/14 Albany Legal Pty Ltd	Professional Fees Gas Usage Charges 1 Parker Street Lockver 24/7/14 - 21/10/14	1,588.40
EFT95092 EFT95093	6/11/14 Alinta 6/11/14 All Events Prosound Hire	Gas Usage Charges 1 Parker Street Lockyer 24/7/14 - 21/10/14 Festoon Lighting And Room Decor For VIP Event At Royals Football Club	25.40 1,085.00
EFT95093 EFT95094	6/11/14 Amphibian Plumbing And Gas		11,110.93
2		Plumbing Repairs/Maintenance 27	. 1,110.00

		REPORT HEN COPTOS REPERS	>
EFT95095	6/11/14 Paperbark Merchants	Newspapers/Books/Magazines/Stationery	986.34
EFT95096	6/11/14 ATC Work Smart	Casual Staff/Apprentice Fees	14,232.63
EFT95097	6/11/14 Barefoot Clothing Manufacturers	Albany Heritage Park Volunteer Long Sleeve Polo shirts With Embroidery & Setting Up of Logo For Embroidery	930.00
EFT95098	6/11/14 Bennetts Batteries	GI -5 8090 60L Gear Oil	264.00
EFT95099	6/11/14 Blackwoods	Safety Equipment	357.72
EFT95100	6/11/14 Bloomin Flowers	Floral Wreath For Desert Mounted Corps Memorial Service Friday 31 October 2014	190.00
EFT95101	6/11/14 Albany Bobcat Services	Spreading Mulch On Access Road To Carlisle Cafe Mt Adelaide.	1,542.75
EFT95102	6/11/14 Brandnet Pty Ltd T/As Military Shop	Custom Pennies And Medallions	9,043.32
EFT95103	6/11/14 Brownes Foods Operations Pty Ltd	Catering Supplies	177.84
EFT95104	6/11/14 Construction Training Fund	CTF Levy For October Less Collection Commissions	29,610.62
EFT95104	6/11/14 Building Commission		14,857.45
EFT95105		BSL Levy For October Less Collection Commissions	472.18
	6/11/14 Bunnings Group Limited	Tools/Hardware Supplies	
EFT95107	6/11/14 C&C Machinery Centre	Repairs To Boom spray	360.20
EFT95108	6/11/14 Camtrans Albany Pty Ltd	Additional Pavers Procured For Stirling Terrace Transition Zones	12,843.22
EFT95109	6/11/14 Synergy Graphics	Visitors Centre Merchandise	200.00
EFT95110	6/11/14 BIS Cleanaway Limited	Rubbish Removal Contract	7,566.80
EFT95111	6/11/14 Coca-Cola Amatil Pty Ltd	Soft Drink Supplies For ALAC	990.92
EFT95112	6/11/14 Sue Codee	NAC Merchandise Supplies	578.50
EFT95113	6/11/14 Coles Supermarkets Australia Pty Ltd	Groceries	1,075.16
EFT95114	6/11/14 Courier Australia	Freight Charges	111.31
EFT95115	6/11/14 Albany Signs	Albany Signs - Amazing Albany Branding On Race Club Sign	4,908.20
EFT95116	6/11/14 Countrywide Publications	2015 Edition - Advertising	500.00
EFT95117	6/11/14 Holcim (Australia) Pty Ltd	Supply of 25mX14mX80m Slump (Half Rate) Footpath Mix	3,987.72
EFT95118	6/11/14 AI Curnow Hydraulics	Vehicle Parts/Maintenance	443.88
EFT95119	6/11/14 De Jonge Mechanical Repairs	Vehicle Servicing	1,701.00
EFT95120	6/11/14 Landgate - Property & Valuations	Land Enquiries	312.00
EFT95121	6/11/14 Department of Transport	Annual Jetty Licence Commencing 1 November 2014 Public Jetty No: 2864	37.22
EFT95122	6/11/14 Western Australian Planning Commission	Joint Development Assessment Planning fee - City Of Albany - P2130330 Lot 508 Lower King Road Bayonet Head, Albany	5,885.00
EFT95123	6/11/14 Janine Determes	Fitness Instruction	135.00
EFT95123			
	6/11/14 G & M Detergents & Hygiene Services Albany	Hygiene Contract - Various Locations	1,580.19
EFT95125	6/11/14 Dolphin Lodge	2 X 500cc Scooters For Anzac Albany Events	360.00
EFT95126	6/11/14 Doralane Pastries	Catering	70.00
EFT95127	6/11/14 Dylans on The Terrace	Catering	455.00
EFT95128	6/11/14 Ebsco Publishing	Readers Digest - Large Print For Easier Reading For Library	123.39
EFT95129	6/11/14 Elders Limited	20L Drum Roundup 450	232.00
EFT95130	6/11/14 Eyerite Signs	8 of Large York St Vertical Banners	13,569.00
EFT95131	6/11/14 Farm Fresh Wholesalers (Violet Holdings P/L)	Catering Supplies	130.92
EFT95132	6/11/14 Farmers Centre (1978) Pty Ltd	Vehicles/Vehicle Parts/Repairs	314.67
EFT95133	6/11/14 Albany Filter Clean	4 X Filters Cleaned And Changed	28.00
EFT95134	6/11/14 The Fixuppery	Window Cleaning North Road October 2014	467.98
EFT95135	6/11/14 Carolyn Flett Leadlights	Visitors Centre Merchandise	65.00
EFT95136	6/11/14 Flipzone	Kidsport Voucher	40.00
EFT95137	6/11/14 Tammie Flower	Fitness Instruction	270.00
EFT95138	6/11/14 Gentleman Guards	Mobile Welfare Patrol Service	308.00
EFT95139	6/11/14 Geofabrics Australasia Pty Ltd	Freight Charges	1,210.00
EFT95140	6/11/14 The Grange Family Trust	Blue Scope Water Tanks In Colour Bond	7,180.00
EFT95141	6/11/14 Grande Food Service	Catering Supplies	1,204.93
EFT95141	6/11/14 Great Southern Group Training	Casual Staff/Apprentice Fees	6,499.37
			726.00
EFT95143	6/11/14 Great Southern Pest & Weed Control	Pest Control Services	
EFT95144	6/11/14 Great Southern Packaging Supplies	Cleaning Supplies	958.52
EFT95145	6/11/14 Great Southern Wine Producers Association	Participation At Margaret River Gourmet Escape 2014	1,320.00
EFT95146	6/11/14 Great Southern Liquid Waste	Pump Out Ablutions Various Locations	2,225.00
EFT95147	6/11/14 Great Southern Bio Logic	Scoping Study To Determine The Requirements of An Emp For The Limestone Quarry on Reserve 48574	1,089.00
EFT95148	6/11/14 Gresley ABAS Pty Ltd	C13014 Full Service Consultant - Centennial Park Sporting Precinct	220,556.50
EFT95149	6/11/14 Lee Griffith	Amazing Albany Promo Photos For Anzac Albany Event	2,500.00
EFT95150	6/11/14 Grocott Transport	Hours Semi Tipper Hire	5,890.50
	6/11/14 Protector Fire Services Pty Ltd		3,578.85
EFT95151		10 X CO <sup>2</sup> Hose & Horn Assembly Replacements, 7 X 3.5Kg CO <sup>2</sup> Carbon Dioxide Type Fire Extinguishers 7 1 X 5.0Kg Carbon Dioxide Type Fire Extinguisher & 1 X 1.2M X 1.8M Glass Fibre Type Fire Blanket	5,570.05
EFT95152	6/11/14 Harvey Norman Electrical Albany	Dishwasher, Bosch SMS40M02AU	796.00
EFT95153	6/11/14 Headset'Era Pty Ltd	Plantronics W745 Wireless Headset, Plantronics HI10 Lifter & Freight	1,127.50
EFT95154	6/11/14 Kimberley Higgins	Travel Reimbursements Wellstead Library + Bremer Bay Library	101.00
EFT95155	6/11/14 Hudson Sewage Services	Quarterly Maintenance	247.75
EFT95156	6/11/14 Kevin James Hulkes	Rates Refund For Assessment A80466	27.30
EFT95157	6/11/14 Identity Creative	Thank You Card For The Anzac Albany Commemorative Weekend Concept, Design And Layout	178.75
EFT95158	6/11/14 Indra Geidans	Artist In Residence - School Program Progress Payment Southlands & Great Southern Grammar	880.00
EFT95159	6/11/14 Statewide Racking & Storage Solutions	Long span Shelving - 2000X1500X600	292.00
EFT95160	6/11/14 Invarion Rapidplan Pty Ltd	Licence Renewals - Rapidpian X 3	1,237.50
	6/11/14 Itrails Down Under	Visitors Centre Merchandise	33.95
EFT95161			
EFT95162	6/11/14 JJ'S Hiab Services	Pick Up And Delivery Services	88.00
EFT95163	6/11/14 John Kinnear And Associates	Reserves Feature Surveys And Condition Reports As Per Quote Qu14153674	2,728.00
EFT95164	6/11/14 Just A Call Deliveries	Internal Mail Deliveries	1,096.26
EFT95165	6/11/14 Colin John Kennedy	Rates Refund For Assessment A32681	207.49
EFT95166	6/11/14 KLB Systems	Computer Hardware Supplies	2,145.00
EFT95167	6/11/14 Cameron Langridge	Visitors Centre Merchandise	740.10
EFT95168	6/11/14 Latro Lawyers	Professional Services 28	435.05

EFT95169	6/11/14 Leading Edge Computers Albany	Rock Multipurpose Security Rock	30.00
EFT95170	6/11/14 RL & KJ Mackenzie (Glennoran Leather)	Visitors Centre Merchandise	74.80
EFT95171	6/11/14 Soraya Majidi	Refreshments For Book Launch	58.85
EFT95172	6/11/14 South Coast Woodworks Gallery	NAC Centre Merchandise	96.67
EFT95173	6/11/14 Albany City Motors	Vehicles/Vehicle Parts/Repairs	114.07
EFT95174	6/11/14 Vicki Michelle Martin	Fitness Instruction	180.00
EFT95175	6/11/14 Metco Farm	Visitors Centre Merchandise	71.50
EFT95176	6/11/14 Michelle Leong	Travel Reimbursements WA Tourism Awards	234.98
EFT95177	6/11/14 Airport Security Pty Ltd	Aviation Security Identification Card	220.00
EFT95178	6/11/14 Montgomery Hill Winery	Montgomery Hill Wines For Anzac Media Centre Drinks	594.00
EFT95179	6/11/14 Nurrunga Communications	Supply And Fit UHF Radio.	575.34
EFT95180	6/11/14 MSS Security	Guard Services For Passenger Screening 1/9/14 - 30/9/14	53,502.13
EFT95181	6/11/14 The National Trust of Australia (W.A.)	Rates Refund For Assessment A215982	522.35
EFT95182	6/11/14 Norman Disney And Young	Professional HVAC Inspections For Various Sites As Per Quote Qu14145286	3,025.00
EFT95183	6/11/14 Ian Anthony Neil	Community Leadership Grant	500.00
EFT95184	6/11/14 Albany News Delivery	Newspaper Deliveries 20/10/14 - 26/1014 - ALAC	112.20
EFT95185	6/11/14 Novus Autoglass Repairs & Replacements	Alison Collings; 1Ayy947. Drivers Side Window	367.00
EFT95186	6/11/14 OCS Services Pty Ltd	Cleaning For Month of October 2014 - AVC	1,185.12
EFT95187	6/11/14 Officeworks Superstores Pty Ltd	Stationery Supplies	495.18
EFT95188	6/11/14 Oli's Pressure Cleaning		6,352.80
		Pressure Cleaning of Paving For York Street/Pressure Cleaning of Lines on York Street Paving For York Street/Pressure Cleaning of Lines on York Street	
EFT95189	6/11/14 Opus International Consultants Ltd	Design of Millbrook Road Upgrade (Slk1.90 - 4.70)	12,437.70
EFT95190	6/11/14 Origin Energy	Bulk Gas Supplies	6,307.00
EFT95191	6/11/14 Palmer Earthmoving (Australia) Pty Ltd	Metal Dust	7,128.00
EFT95192	6/11/14 Symantha Kathryn Parr	Artist In Residence - School Program Progress Payments Flinders Park & Spencer Park Primary Schools	800.00
EFT95193	6/11/14 The Perth Mint Shop	Visitors Centre Merchandise	4,202.50
EFT95194	6/11/14 Peter Graham And Company Ltd	Verae Maintenance And Fencing	44.33
EFT95195	6/11/14 Peter Farr Consultants Australasia Pty Ltd	RFQ Consultancy Services - Telecommunications Telephone Replacement System. Purchased Through Department of Finance CUA14008 - ICT Services.	2,695.55
	6/11/14 Pioneer Health Albany		
EFT95196	······································	Consultation	70.10
EFT95197	6/11/14 Kristie Porter	Fitness Instruction	270.00
EFT95198	6/11/14 Royal Automobile Club of WA	Rates Refund For Assessment A131469	3,035.40
EFT95199	6/11/14 Reeves And Company Butchers Pty Ltd	Catering	675.00
EFT95200	6/11/14 Relationships Australia WA Inc	Community Education - Education And Skills Training	25.00
EFT95201	6/11/14 Rosmech Sales And Service Pty Ltd	Gutter Brooms To Suit Inclusive of Freight	2,464.00
EFT95202	6/11/14 Serena Mclauchlan	Art Workshop At VAC Plus Materials	432.47
EFT95203	6/11/14 Carlyles Function Centre	Venue Hire/Sundowner Function	5,420.00
EFT95204	6/11/14 Derek Henry Schapper	Rates Refund For Assessment A133972	1,041.41
EFT95205	6/11/14 Dylan Smallwood	Community Leadership Grant	500.00
EFT95206	6/11/14 Smiths Aluminium & 4WD Centre	New Hand Rails For The Emu Point Cafe Ramp	1,828.00
EFT95207	6/11/14 Southern Tool & Fastener Co	Hardware Supplies	1,179.07
EFT95208	6/11/14 Southway Distributors Pty Ltd	Catering Supplies	1,534.02
EFT95209	6/11/14 Statewide Bearings	Vehicle Parts	36.21
EFT95210	6/11/14 Stewart And Heaton Clothing Pty Ltd	Fire Brigade Uniforms	759.70
EFT95211	6/11/14 St John Ambulance Association WA Inc	First Aid Defibrillator Refresher Course	120.00
EFT95212	6/11/14 Storm Office National	Hire of Wire Binding Machine For Cycle City Strategy	40.00
EFT95213	6/11/14 Albany Lock Service	Iron guard 62 Series Safe With Digital Lock 10mm Solid Steel Door/Assorted Lock Supplies/Services	4,001.05
EFT95214	6/11/14 Synergy	Electricity Supplies For 221 York Street Albany WA 6330 From 16/9/14 - 20/10/14	4,526.00
EFT95215	6/11/14 Pracsys Management Systems	Review of The Albany Activity Centre Strategy	7,425.00
EFT95216	6/11/14 T & C Supplies	Line Marking Paint/Spot Marking Paint	689.24
EFT95217	6/11/14 T-Quip	Vehicle Parts	60.60
EFT95218	6/11/14 Tim Waters Design	Albany Sub-Branding Design, Website And Press-Kit.	5,574.25
EFT95219	6/11/14 Toll Fast	Freight Services	1,086.30
EFT95220	6/11/14 Caroline Ellen Tompkin	Fitness Instruction	90.00
EFT95221	6/11/14 Torque Fitness & Wellbeing	Fitness Instruction	45.00
EFT95222	6/11/14 Toyota Material Handling Australia Pty Ltd	Door Glass To Suit Huski Bobcat.	665.08
EFT95223	6/11/14 Trailblazers	Hat For Ranger	39.50
EFT95224	6/11/14 Carolyn Francis Trapnell	NAC Centre Merchandise	685.00
EFT95225	6/11/14 Tracc Civil Pty Ltd	Drainage Works-Shape Drain, Grass Seed Bank, Install Geocloth	26,008.40
EFT95226	6/11/14 Tropical Shade N Sails	Dismantle & Re-Erect Shade Sales At Day Care	462.00
EFT95227	6/11/14 Vancouver Waste Services Pty Ltd	10mm Red Aggregate	750.00
EFT95228	6/11/14 Vancouver Cafe And Store	Catering	537.50
EFT95229	6/11/14 Darryl Vanderschaaf	Rates Refund For Assessment A226490	179.93
EFT95230	6/11/14 Ruth Marguerite Waller	Rates Refund For Assessment A81143	441.46
EFT95231	6/11/14 Albany & Great Southern Weekender	City of Albany Art Prize	173.25
EFT95232	6/11/14 Yasmine Welsh	Reimbursements For Catering Costs	48.00
EFT95233	6/11/14 Westerberg Panel Beaters	Collection of Abandoned Vehicles	308.00
EFT95234	6/11/14 Western Australian Local Government Association	Introduction To Local Government Finance Course	495.00
EFT95235	6/11/14 Western Work Wear	Steel Blue Boots & Safety Glasses	198.00
EFT95236	6/11/14 Nicolette Williams	Councillor Attendance & Travel Allowance 1/10/2014 - 31/10/2014	1,892.50
EFT95237	6/11/14 Wild Eyed Press Pty Ltd	NAC Centre Merchandise	934.06
EFT95238	6/11/14 Margaret Young	NAC Centre Merchandise	480.00
EFT95239	6/11/14 Jan Zeck	Boxed Albany Anzac Centenary Commemorative Brooch And Cards & Pairs Boxed Lone Pine Cuff Links And Cards	10,473.00
EFT95240	6/11/14 Zenith Laundry	Laundry Services/Hire	70.89
EFT95241	6/11/14 Zipform	City of Albany Instalment Notices 2014/15	4,597.53
EFT95242	6/11/14 Albany Community Hospice	Payroll Deductions	104.00
EFT95243	6/11/14 Albany Community Foundation		50.00
	··· , ··· , ··· ···	Payroll Deductions 29	

EFT95244		Australian Taxation Office
EFT95245	6/11/14	Australian Services Union WA Branch
EFT95246		Child Support Agency
EFT95247	6/11/14	HBF of WA
EFT95248	7/11/14	Abundant Superannuation Fund
EFT95249	7/11/14	Ace Superannuation Fund
EFT95250		AJW Superannuation Fund
EFT95251		AMP Superannuation Savings (Flexible Lifetime Super Plan)
EFT95252		AMP Superannuation Savings (Signature Super)
EFT95253		AMP Superannuation Savings (Retirement Savings Account)
EFT95254		Asgard 1
EFT95255		Asgard 2
		•
EFT95256		Prime Super
EFT95257		Australian Super
EFT95258		Australian Catholic Superannuation And Retirement Fund
EFT95259		Banscott Super Fund
EFT95260		Bendigo Smartstart Super
EFT95261		BT Super For Life 3
EFT95262		BT Super For Life 4
EFT95263		BT Super For Life 6
EFT95264	7/11/14	Care Super Pty Ltd
EFT95265	7/11/14	Colonial First State Rollover & Super Fund
EFT95266	7/11/14	Colonial First State Firstchoice Personal Super 1
EFT95267	7/11/14	Colonial First State Firstchoice Personal Super 2
EFT95268		Colonial First State Firstchoice Personal Super 3
EFT95269		Culloton Superannuation Fund
EFT95270		First State Super
EFT95271		First Super
EFT95272		Wealth Personal Super And Personal Pension 1
EFT95273		Wealth Personal Super And Personal Pension 2
EFT95274		Wealth Personal Super And Personal Pension 3
EFT95275		Hesta Super Fund
EFT95276		Hostplus Pty Ltd
EFT95277		ING One Answer Personal Super
EFT95278	7/11/14	loof Investment Management Ltd
EFT95279	7/11/14	loof Employee Super
EFT95280	7/11/14	Kinetic Superannuation
EFT95281	7/11/14	Local Government Super
EFT95282	7/11/14	MLC Masterkey Business Super 1
EFT95283	7/11/14	MLC Masterkey Business Super 3
EFT95284		MLC Masterkey Superannuation Gold Star
EFT95285		National Mutual Retirement Fund (Retirement Security Plan)
EFT95286		North Personal Superannuation & Pension Fund 1
EFT95287		North Personal Superannuation & Pension Fund 2
EFT95288		North Personal Superannuation & Pension Fund 3
EFT95289		Oak Tree Superannuation Fund
EFT95290		Onepath Masterfund
EFT95291		Planet Luck Superannuation Fund
EFT95292		Plum Nominees P/L Plum Super Fund
EFT95293		Rest Superannuation
EFT95294		loof Global One (Ex Skandia Global) 7
EFT95295		Spectrum Super 1
EFT95296		Spectrum Super 2
EFT95297		Wealth Personal Super & Pension Fund (Summit Personal Super)
EFT95298		Sunsuper Superannuation
EFT95299		Superwrap Personal Super Plan
EFT95300	7/11/14	Tal Superannuation Limited
EFT95301	7/11/14	Vision Super
EFT95302		WA Local Govt Superannuation
EFT95303		Water Corporation Superannuation Plan
EFT95304		Westscheme
EFT95305		Jades @14 Peels Place
EFT95306		Active Plumbing Pty Ltd
EFT95307		AD Contractors Pty Ltd
EFT95308		Albany Toyota
		Albany Crane Hire
EFT95309		
EFT95310		Albany Industrial Services Pty Ltd
EFT95311		Opteon (Albany And Great Southern WA)
EFT95312		Albany Truck And Car Hire
EFT95313		Albany Stationers
EFT95314		Albany Refrigeration
EFT95315		Albany Screen Printers
EFT95316		Albany Landscape Supplies
EFT95317		Albany Office Products Depot
EFT95318	13/11/14	Albany Milk Distributors

Payroll Deductions Payroll Deductions Payroll Deductions Superannuation Contributions Payroll Deductions Superannuation Contributions Payroll Deductions Catering Replace Damaged CU Pipe At Dylans Restaurant on Stirling Tce Hours Hire of Low Loader And Excavator For Removal of Pontoon Vehicle Purchase Plus Registration Flip Pontoon At Mercer Road Depot - Hire of Franna Crane 1 Hr Cartage of Topsoil Valuation 2 Swarbrick St Emu Point - PRO314 & PRO345 25 Cubic Metre Truck Hire Pick Up 29/10/14 Return 3/10/14 Stationery Supplies October 2014 - Preventative Maintenance M26 Aluminium Water Bottles With NAC Logo One Bucket of Crushed Limestone Stationery Supplies - North Road Milk Deliveries - Hanrahan 30

Payroll Deductions

343,218.00 4,062.50 1,554.58 313.30 338.66 123.74 458.62 2,386.17 1,916.06 392.40 881.24 153.90 760.48 8,554.45 69.29 597.48 139.47 464.32 332.04 309.59 459.60 518.78 851.88 950.24 258.89 367.96 116.13 449.70 73.34 1,969.55 1,141.04 538.14 545.27 46.32 367.96 367.96 367.96 367.96 367.96 367.96 367.96 367.96 367.96 367.96 367.96 367.96 367.96 367.96 367.96 367.96 233.96 257.62 367.96 233.96 257.62 167.94 9.59,99 367.96 367.96 367.96 233.96 257.62 167.94 9.59,99 1,126.36 618.06 618.06 5,452.74 198.83 421.72 623.95 98.34 333.52 98.54 98.54 98.54 98.54 98.54 98.54 98.54 98.54 98.54 98.54 98.54 98.54 98.54
380.25 602.00 141,761.19 448.35 193.38 550.00 220.50
448.35 193.38 550.00 220.50 1,170.00
30,378.10 148.50 3,344.00 550.00 46.50 742.50 4,972.75 30.00 430.75 80.28

13	/11/14 Albany Records Management	Storage of Archive Boxes October 2014 - Library	132.00
	/11/14 All Events Prosound Hire	Media Centre: Albany Town Hall - Anzac Commemoration	887.50
	/11/14 Amity Painting & Decorating	Painting of The Women's Rest Centre Toilets/Mt Clarence Toilets & Ellen Cove Handrails	15,730.00
	/11/14 Ampac Debt Recovery (WA) Pty Ltd	Commissions And Costs For The Month of October 2014	1,091.03
	/11/14 Amphibian Plumbing And Gas	Plumbing Repairs/Maintenance	3,400.23
13	/11/14 Andimaps	Provision of Base Maps For Anzac Albany Community Information Process	250.00
13	/11/14 ATC Work Smart	Casual Staff/Apprentice Fees	13,575.21
	/11/14 Australia Post	Total Commission/Supply For Period Ending 31/10/14	283.02
	/11/14 Sewlex Manufacturing T/A Bagmaster	2 X Green Bag, Code Number 1-101 Lgr SI G	187.00
	/11/14 Ball Body Builders	Vehicle Parts/Maintenance	4,070.00
	/11/14 Barefoot Clothing Manufacturers	Retro Waffle Polo Womens	315.00
13	/11/14 Tanya Barnett	Rates Refund For Assessment A69933	847.45
13	/11/14 Barretts Mini Earthmoving & Chipping	Removal of Large Pine Form Pines Estate Parmelia Way, Mulch Delivered To The Forts Carlisles Entrance.	2,200.00
13	/11/14 Barkers Trenching Services	2 Hours Cabling And Pot Holing - Cliff Street Retaining Wall	330.00
	/11/14 Matthew Francis Benson-Lidholm	Rates Refund For Assessment A6092	1,520.61
		Vancouver Art Centre Accommodation Cleaning	264.00
	/11/14 Bewitched Cleaning Services	5	
	/11/14 Albany Bitumen Spraying	Lay Asphalt At Lionetti's Car park & Lay Asphalt Along New Path on Forts Rd	14,360.50
	/11/14 Blackwoods	Bags Quick Set Cement	802.34
13	/11/14 Bloomin Flowers	Flower Arrangement For Rebecca Stephens For Her Efforts With Event Functions For The Anzac Commemorative Weekend	130.00
13	/11/14 Albany Bobcat Services	Bobcat Hire - Forts	2,524.50
13	/11/14 BOC Gases Australia Limited	Container Service Rental - October 2014	159.29
	/11/14 Air BP	Refund Airport Hangar Lease	4,447.93
			595.00
	/11/14 Britel Enterprises Pty Ltd	Advertising In Lions Yearbook 2015	
	/11/14 Brownes Foods Operations Pty Ltd	Catering Supplies	177.84
	/11/14 Bunnings Group Limited	Shade Cloth 1.8m/2.4 X 3m Tarp/Tools & Hardware Supplies	1,082.93
13	/11/14 Caldwell Land Surveys Pty Ltd	Proposed Easement X 2 Cockburn Road As Per Quote To Austin Rogerson	660.00
13	/11/14 Camtrans Albany Pty Ltd	Supply And Delivery of Paving For Town Square	23,957.55
	/11/14 Donna Cameron Design	Anzac Albany - Behind The Scenes Poster And Flyer	1,170.40
	/11/14 CJD Equipment Pty Ltd	Fuel Sender To Suit L40B Loader.	467.17
	/11/14 BIS Cleanaway Limited	Rubbish Removal Contract	3,464.22
	/11/14 Clifton Perth	Supply Led Panels And Provide Technical Support For Mayors Welcome Reception - Friday 31 October 2014	4,099.15
13	/11/14 Clothilde Bullen	Payment For Judging The Albany Art Prize	500.00
13	/11/14 Coates Hire Operations Pty Limited	Hire of Ditchwitch	839.33
13	/11/14 Coca-Cola Amatil Pty Ltd	Soft Drink Supplies For ALAC	1,607.70
	/11/14 Coles Supermarkets Australia Pty Ltd	Groceries	927.95
			441.32
	/11/14 Courier Australia	Freight Fees	
	/11/14 Albany Signs	To Supply, Apply Graphics And Install 2 X Pylon Sign Repairs On Albany Highway And South Coast Highway	2,695.00
13	/11/14 COVS Parts Pty Ltd	Vehicle Parts	777.84
13	/11/14 Karel Cronje	Community Leadership Grant 2014/15	500.00
13	/11/14 Holcim (Australia) Pty Ltd	Tonnes of 5 mm Metal	9,676.45
	/11/14 The Laminex Group (Cullity's)	Sleeper Treated H4 Pine 200 X 75 X 3.0	3,083.52
	/11/14 Roger Cunnington	Visitors Centre Merchandise	720.00
	/11/14 Denmark Basketball Association	Kidsport Vouchers	85.00
	/11/14 Janine Determes	Fitness Instruction	135.00
13	/11/14 Easifleet Management	Motor Vehicle Lease Rental/Esp Bureau Fee/Bureau Fee Rebate	8,460.86
13	/11/14 Elleker General Store	Fuel Purchases	19.89
	/11/14 Eyerite Signs	Digitally Printed, Double Sided 600X450 Corflute Signs	487.30
	/11/14 Albany Camera House	Panasonic Camera Tz-40 Red	374.00
	/11/14 Faunatech Austbat Pty Ltd	Six Recovery HC600 Remote Cameras, One SM3Bat Ultrasonic Recorder, Wildlife Acoustics Song Scope Bioacoustics Software Plus Various Accessories As Per Qu14150093.	7,305.54
	/11/14 Flips Electrics	Supply An Installation of Grundphos Pumps	4,224.00
	/11/14 Foxtel Management Pty Ltd	Foxtel Business Premium Package Monthly Subscription Fee	340.00
13	/11/14 Fridge And Washer City	HRZ-241 Fridge	600.00
13	/11/14 Glass Suppliers	Reglaze Windows/Doors	389.68
13	/11/14 Great Southern Institute of Technology	OHS For Supervisors Training -Depot staff	3,922.44
	/11/14 Green Skills Inc	Spray And Cut Weeds As Discussed - Hanrahan Rd Waste Facility	6,214.79
	/11/14 Great Southern Fuel Supplies	Fuel Supplies Napier B/Brigade	1,454.32
	/11/14 Great Southern Packaging Supplies	Cleaning Supplies	1,809.82
	/11/14 Great Southern Turf	2165 m <sup>2</sup> of Turf	11,907.50
13	/11/14 Great Southern Liquid Waste	Pump Out Porta Loo At Awareness Centre, Hanrahan Land Disposal Site	132.00
13	/11/14 Lee Griffith	Photography - VIPs Function 2.5 Hrs Photography 2 Hours Post Production	560.00
	/11/14 Protector Fire Services Pty Ltd	Fire Equipment Maintenance	9,542.28
	/11/14 Harvey Norman Electrical Albany	32 GB SD Card, SD Card Reader For USB & Nikon Camera Battery	162.94
	/11/14 Harewood Estate	48 X Bottle of 2010 Shiraz And 48 X Bottle of SSB	
			1,647.84
	/11/14 Headsetera	Plantronics W745 Wireless Headset	572.00
	/11/14 Helen Leeder-Carlson	Continuation Art Classes With Helen	480.00
13	/11/14 JR And A Hersey Pty Ltd	Rigger Gloves	1,015.30
13	/11/14 Hoogen & Co	Princess Royal Fortress Parking Area Line Marking	2,068.00
	/11/14 Hot House Flowers	Floral Arrangements For ALAC	120.00
	/11/14 H And H Architects	Consultant Services - Albany Airport Terminal Security Upgrade Stage 2	6,220.00
	/11/14 Hudson Henning And Goodman	Lease Development Costs - Alignet Hangars PRO165, PRO32, PRO333	1,650.00
	/11/14 Icky Finks Warehouse Sales	Art Supplies	112.46
	/11/14 ICS Group Auto Electrical & Air Conditioning Pty Ltd	Repair Hoses, Replace Compresor And Dryer. VAC, Regas And Pressure Test	2,675.34
13	/11/14 Identity Creative	Concept, Design And Layout of Anzac Albany Maps For Traffic And Transport Community Information, Including All Revisions.	3,467.75
13	/11/14 Independent Events	Ferngrove & Willoughby Wine Supplies	401.28
	/11/14 Albany Mapping And Surveying Services	Drome Road, Mckail - Drainage Contour And Feature Sordey - GIS Drainage Survey	11,365.75
	, ,, , , , , , , , , , , , , , , , , , ,		

EFT95319

EFT95320

EFT95321

EFT95322

EFT95323

EFT95324

EFT95325

EFT95326

EFT95327

EFT95328

EFT95329

EFT95330

EFT95331

EFT95332

EFT95333

EFT95334

EFT95335

EFT95336

EFT95337

EFT95338

EFT95339

EFT95340

EFT95341

EFT95342

EFT95343

EFT95344

EFT95345

EFT95346

EFT95347

EFT95348

EFT95349

EFT95350

EFT95351

EFT95352

EFT95353

EFT95354

EFT95355

EFT95356

EFT95357

EFT95358

EFT95359

EFT95360

EFT95361

EFT95362

EFT95363

EFT95364

EFT95365

EFT95366

EFT95367

EFT95368

EFT95369

EFT95370

EFT95371

EFT95372

EFT95373

EFT95374

EFT95375

EFT95376

EFT95377

EFT95378

EFT95379

EFT95380

EFT95381

EFT95382

EFT95383

EFT95384

EFT95385

EFT95386

EFT95387

EFT95388

EFT95389

EFT95390

EFT95391

EFT95392

EFT95393

13/11/14 Jims Test And Tag	Electrical Testing And Tagging	2,246.24
13/11/14 JJ'S Hiab Services	Pick Up And Delivery Services	88.00
13/11/14 John Kinnear And Associates	Reserves Feature Surveys And Condition Reports As Per Quote Qu14153674	3,767.50
13/11/14 Just Sew Embroidery	Embroidery	55.55
13/11/14 Let's Party Hire	Entrology Margue 10MmX 6m White With Windows/Lighting/Extension Cords For Power For The Acic / DPC Thank You Function At Carlyles Function Centre And The National Anzac Centre	500.00
13/11/14 Mario Lionetti		582.82
	Groceries For Day Care Centre	
13/11/14 The Local Blend	Catering	288.00
13/11/14 Lower King Liquor & General Store	2 X Carton of Crown Larger 6 X Bags of Ice For The Civic Australian Garden Society Reception 16 October 2014	131.00
13/11/14 Albany Party Hire	Australian Garden Society Civic Welcome Reception -	35.90
13/11/14 Albany City Motors	Vehicles/Vehicle Parts/Repairs	237.35
13/11/14 Marshall Mowers	Ryan Tracaire Aerator 72	8,099.00
13/11/14 Vicki Michelle Martin	Fitness Instruction	180.00
13/11/14 Mckails General Store	Catering	1,500.00
13/11/14 Metroof Albany	Roofing Materials/Supplies	1,068.97
13/11/14 Midalia Steel Pty Ltd	Deformed Bar Supplies	12.65
13/11/14 Mira Mar Veterinary Services	Disposal of Animals	148.00
13/11/14 Moir & Co Pty Ltd	Removal of Rubbbish From Cape Riche Camp Ground For The Month of October 2014	770.00
13/11/14 Motel Le Grande	CEO Business Luncheon	710.50
13/11/14 Mount Romance Australia Pty Ltd	Visitors Centre Merchandise	397.53
13/11/14 Natalie Radivojevic	Handover of Project Great Southern Art Award To Indra Geidans	70.00
13/11/14 Albany News Delivery	Newspaper Deliveries From 6/10/14 - 2/11/14 - North Road	145.64
13/11/14 Albany News Delivery	Newspaper Delivery From 27/10/14 - 2/11/14 - ALAC	117.04
13/11/14 Albany News Delivery	Newspaper Supplies - VAC	12.40
13/11/14 Paul Nielsen	Reimbursement For Kids Culture Workshop Supplies	38.95
13/11/14 Nikana Contracting Pty Ltd	Transport To Wellstead Transfer Station To Empty Two Skip Bins And Return	717.20
13/11/14 Niokatoo Pty Ltd	Supply Chemical And Spray Weeds At Hanrahan Rd Landfill & Supply Chemical And Spray Weeds At Bakers Junction Landfill	3,791.92
13/11/14 OCS Services Pty Ltd	Cleaning Services - Albany Town Hall F/E 12/10/2014	411.40
13/11/14 Officeworks Superstores Pty Ltd	Office Supplies/IT Supplies	283.93
13/11/14 Okeefe's Paints	Paint & Painting Supplies	878.99
13/11/14 Online Story Exchange Pty Ltd	The Ride DVD (M-Rated Version) For The City Of Albany Disability Awareness Week 2014	250.00
13/11/14 Origin Energy	LP Gas - ALAC	4,914.60
13/11/14 Palmer Earthmoving (Australia) Pty Ltd	Road Base Delivered To Mercer Road Depot, Tonnes of Metal Dust Delivered To Mercer Road Depot Tonnes of Road Base Delivered To Cnr Leschenault St & Lambert St	11,660.00
13/11/14 Paul Armstrong Panelbeaters	Towing of Abandoned Vehicle	440.00
13/11/14 Australasian Performing Right Association Limited	Licence Fees 1/12/14 - 30/11/15 - Library	371.33
13/11/14 Hanson Construction Materials Pty Ltd	Supply of 25mX14mX80m Slump Footpath Mix	4,011.15
13/11/14 Plastics Plus	Access Ramp Rubber	184.80
13/11/14 Kristie Porter	Fitness Instruction	315.00
13/11/14 Precision Hearing	Baseline Hearing Tests For Required Works & Services Staff	880.00
13/11/14 Project3 Pty Ltd	Anzac Albany 2014	8,250.00
13/11/14 Emma Pyle	WALGA Training Course	193.25
13/11/14 Ramped Technology	Western Digital 4TB Nas Red Hard Drive 3.5",-289.00"	289.00
13/11/14 Redmond Sawmill	Timber Supplies	405.00
13/11/14 Reece Pty Ltd	Toilet Seats	45.06
13/11/14 Naomi Kathleen Reid	Rates Refund For Assessment A19429	404.80
13/11/14 Rexel Australia	Supply of 35W 12V Halogen Globes	166.08
13/11/14 Ruby Lentil	Delivering Tutorial For School Holiday Workshops At The Vancouver Art Centre	180.00
13/11/14 United Tools Albany	Hardware/Tool Supplies	134.71
13/11/14 Serena Mclauchlan	Homeschool Art Class Materials & Homeschool Art Class & HR Clean Up Anzac Space Program Support	184.32
13/11/14 Scott Print	Quote No 224,104 - 100 X Destination Marketing Folders	2,415.60
13/11/14 Skill Hire WA Pty Ltd	Casual Staff/Apprentice Fees	640.14
13/11/14 Southern Electrics	Box of Water Softening Salt	85.80
13/11/14 Southern Tool & Fastener Co	Monthly Orders For October 2014	1,020.16
13/11/14 Southway Distributors Pty Ltd	Catering Supplies	1,433.37
13/11/14 Southcoast Security Service	Security Services - Various Locations October 2014	14,860.98
13/11/14 Statewide Bearings	Vehicle Parts	77.53
13/11/14 Stats	Spectrum Theatre Retaining Wall Subsidence - Investigation And Detailed Design	32,943.68
13/11/14 Albany Lock Service	Lock Services/Supplies	295.90
13/11/14 Albany IGA	Groceries	27.30
13/11/14 Albany IGA 13/11/14 Synergy	Electricity Supplies For Streetlights From 25/9/14 - 24/10/14	61,733.65
13/11/14 Syrinx Environmental Pty Ltd	Variation 1404COA001 - Additional Analyses And Validation Reporting	6,399.80
13/11/14 T4 Technology	Ipad Air Covers With Keyboards	198.00
13/11/14 T & C Supplies	Monthly Orders For October 2014	1,274.24
13/11/14 Jtagz Pty Ltd	1000 Green Dog Registration Tags - 2017	341.00
13/11/14 Technical Services Group Pty Ltd	Media Centre Comms P3 HQ Comms Volunteer Centre Comms	8,470.00
13/11/14 The Toffee Factory	Visitors Centre Merchandise	660.30
13/11/14 Caroline Ellen Tompkin	Fitness Instruction	45.00
13/11/14 Tradewinds Hotel Fremantle	Accommodation For Staff Attending Injury Management Coordinator Training - 21 To 24 September 2014	675.00
13/11/14 Traffic Force	Traffic Control	11,319.16
13/11/14 Trevelen Farm - Great Southern Wine	1 Case of White Wine From Trevelen For Library Events.	168.00
13/11/14 The Trophy Shop	2 X Basketball Trophies	41.40
13/11/14 Albany Tyrepower 12/11/14 Veneruwer Weste Services Bty Ltd	Tyre Purchases/Maintenance	262.00
13/11/14 Vancouver Waste Services Pty Ltd	5 Cum 7mm Aggregate	1,238.00
13/11/14 Sarah Vallentine	Casual Hours	81.00
13/11/14 Villa Carlotta Travel Pty Ltd	Refund National Anzac Centre Entry fees	982.10
13/11/14 WA Naturally Publications	Visitors Centre Merchandise 32	789.58

EFT95394

EFT95395

EFT95396 EFT95397

EFT95398

EFT95399

EFT95400

EFT95401

EFT95402

EFT95403

EFT95404

EFT95405

EFT95406

EFT95407

EFT95408

EFT95409

EFT95410

EFT95411

EFT95412

EFT95413

EFT95414

EFT95415

EFT95416

EFT95417

EFT95418

EFT95419

EFT95420

EFT95421

EFT95422

EFT95423

EFT95424

EFT95425

EFT95426

EFT95427

EFT95428

EFT95429

EFT95430

EFT95431

EFT95432

EFT95433

EFT95434

EFT95435

EFT95436

EFT95437

EFT95438

EFT95439

EFT95440

EFT95441

EFT95442

EFT95443

EFT95444

EFT95445

EFT95446

EFT95447

EFT95448

EFT95449

EFT95450

EFT95451

EFT95452

EFT95453

EFT95454

EFT95455

EFT95456

EFT95457

EFT95458

EFT95459

EFT95460

EFT95461

EFT95462

EFT95463

EFT95464

EFT95465

EFT95466

EFT95467

EFT95468

		REPORT ITEM CSF133 REFERS	
EFT95469	13/11/14 WA Poultry Equipment & Coast To Coast Vermin Traps	Trap Marsupial Folding Martin 33X10X8 (Includes 2 X Carry Case). As Per Your Quote Number R0783 And Our Ref Qu14154866	2,000.00
EFT95470	13/11/14 Julia Warren		270.00
EFT95471	13/11/14 Watkins Contractors	Supply And Delivery of 100 Cum Garden Mulch	1,870.00
EFT95472	13/11/14 Albany & Great Southern Weekender	Advertising	2,738.45
EFT95473	13/11/14 Wellstead Automotive Services	Vehicle Maintenance/Repairs	1,988.80
EFT95474	13/11/14 Westrac Equipment Pty Ltd	Grader Cutting Edge (Blades)	2,286.67
EFT95475	13/11/14 West Australian Newspapers Limited	General News - VAC	423.00
EFT95476	13/11/14 Whitfield Estate & Picnic In The Paddock	Visitors Centre Merchandise	181.83
EFT95477	13/11/14 Wilson Machinery	Vehicle Parts - Repair Road Verge Slasher	91.92
EFT95478	13/11/14 The Window Washer Man	Window Cleaning - VAC Oct 2014	52.50
EFT95479	13/11/14 Wizid Pty Ltd	Wristbands For ALAC	667.70
EFT95480	13/11/14 Zenith Laundry	Laundry Services/Hire	150.69
DD21876.1	28/10/14 WA Local Govt Superannuation	Superannuation Contributions	2,889.88
DD21891.1	11/11/14 WA Local Govt Superannuation	Payroll Deductions	69,657.64
DD21891.2	11/11/14 ING One Answer Personal Super	Superannuation Contributions	276.72
DD21891.3	11/11/14 Colonial First State Firstchoice Personal Super 1	Superannuation Contributions	425.94
DD21891.4	11/11/14 Asgard 1	Superannuation Contributions	440.62
DD21891.5	11/11/14 BT Super For Life 6	Superannuation Contributions	155.28
DD21891.6	11/11/14 AMP Superannuation Savings (Retirement Savings Account)	Superannuation Contributions	196.21
DD21891.7	11/11/14 Tal Superannuation Limited	Superannuation Contributions	190.12
DD21891.8	11/11/14 Wealth Personal Super And Personal Pension 1	Superannuation Contributions	57.42
DD21891.9	11/11/14 Wealth Personal Super And Personal Pension 3	Superannuation Contributions	36.27
	11/11/14 North Personal Superannuation & Pension Fund 2	Superannuation Contributions	100.27
	11/11/14 BT Super For Life 3	Superannuation Contributions	232.16
	11/11/14 Prime Super	Superannuation Contributions	380.24
	11/11/14 Spectrum Super 1	Superannuation Contributions	210.86
	11/11/14 National Mutual Retirement Fund (Retirement Security Plan)	Superannuation Contributions	136.05
	11/11/14 Hostplus Pty Ltd	Payroll Deductions	564.78
	11/11/14 MLC Masterkey Business Super 1	Superannuation Contributions	232.16
	11/11/14 Banscott Super Fund	Superannuation Contributions	298.74
	11/11/14 Superwrap Personal Super Plan	Superannuation Contributions	400.97
	11/11/14 Colonial First State Firstchoice Personal Super 2	Superannuation Contributions	475.12
	11/11/14 BT Super For Life 4 11/11/14 MLC Masterkey Business Super 3	Superannuation Contributions Superannuation Contributions	166.02 205.27
	11/11/14 MLC Masterkey Business Super 3 11/11/14 loof Investment Management Ltd	Superannuation Contributions	205.27 277.86
	11/11/14 Australian Super	Payroll Deductions	4,478.30
	11/11/14 Ace Superannuation Fund	Superannuation Contributions	61.87
	11/11/14 Oak Tree Superannuation Fund	Superannuation Contributions	75.75
	11/11/14 First Super	Superannuation Contributions	183.98
	11/11/14 Care Super Pty Ltd	Superannuation Contributions	235.10
	11/11/14 Abundant Superannuation Fund	Superannuation Contributions	169.33
DD21891.29	11/11/14 First State Super	Superannuation Contributions	516.34
	11/11/14 Water Corporation Superannuation Plan	Superannuation Contributions	237.93
DD21891.31	11/11/14 Spectrum Super 2	Superannuation Contributions	273.10
DD21891.32	11/11/14 Culloton Superannuation Fund	Superannuation Contributions	59.21
DD21891.33	11/11/14 North Personal Superannuation & Pension Fund 1	Superannuation Contributions	183.98
	11/11/14 North Personal Superannuation & Pension Fund 3	Payroll Deductions	122.70
	11/11/14 AJW Superannuation Fund	Superannuation Contributions	229.31
DD21891.36	11/11/14 MLC Masterkey Superannuation Gold Star	Superannuation Contributions	103.12
	11/11/14 Plum Nominees P/L Plum Super Fund	Superannuation Contributions	309.03
	11/11/14 Vision Super	Superannuation Contributions	301.00
	11/11/14 Kinetic Superannuation	Superannuation Contributions	183.98
	11/11/14 ING Direct Living Super	Superannuation Contributions	92.76
	11/11/14 Colonial First State Firstchoice Personal Super 3	Superannuation Contributions	141.55
	11/11/14 Australian Catholic Superannuation And Retirement Fund	Superannuation Contributions	178.06
	11/11/14 Planet Luck Superannuation Fund	Superannuation Contributions	563.18
	11/11/14 Sunsuper Superannuation 11/11/14 Ioof Global One (Ex Skandia Global) 7	Superannuation Contributions Superannuation Contributions	205.27 116.87
	11/11/14 Local Government Super	Payroll Deductions	501.70
	11/11/14 loof Employee Super 11/11/14 Benjamin A & Michelle A McKenna ATF The McKenna Super Fund	Superannuation Contributions Superannuation Contributions	198.84 73.89
	11/11/14 Benjamin A & Michelle A McKenna ATF The McKenna Super Fund 11/11/14 Desmo Superannuation Fund	Superannuation Contributions Superannuation Contributions	73.89 169.33
	11/11/14 Desitio Superannuation Fund	Superannuation Contributions	133.00
	11/11/14 AMP Superannuation Savings (Signature Super)	Superannuation Contributions	951.49
	11/11/14 Hesta Super Fund	Superannuation Contributions	951.49 950.30
	11/11/14 AMP Superannuation Savings (Flexible Lifetime Super Plan)	Superannuation Contributions	1,229.56
	11/11/14 Rest Superannuation	Superannuation Contributions	2,885.04
	11/11/14 Wealth Personal Super And Personal Pension 2	Payroll Deductions	224.85
	·		

# **Executed Documents and Common Seal Register**

Document Number	Description	DATE SENT RECD - 1asc
EDR1440124	COPY OF EXECUTED DOCUMENT ITEM: N/A RE: DEMOLITION - SINGLE CUBICLE LONG DROP - TORBAY INLET PARTIES: N/A SIGNED BY THE CEO 1 COPY	
EDR1440238	COPY OF EXECUTED DOCUMENT ITEM: N/A RE: INVOICE FROM TRICOAST CIVIL PARTIES:TRICOAST CIVIL SIGNED BY THE CEO 1 COPY	23/10/2014
EDR1440498	COPY OF EXECUTED DOCUMENT ITEM: OCM 15.03.2011 ITEM 4.6 RE: APPLICATION TO DEPT OF THE ENVIRONMENT - 20 MILLION TREES PROGRAM 14/15 FOR \$42,850: EYRE PARK LAKES - HABITAT CREATION AND GREEN CORRIDOR TO LAKE SEPPINGS PARTIES: N/A SIGNED BY THE CEO 1 COPY	04/11/2014
EDR1440499	COPY OF EXECUTED DOCUMENT ITEM: OCM 15.03.2011 ITEM 4.6 RE: APPLICATION TO DEPARTMENT OF TRANSPORT FOR REGIONAL BICYCLE NETWORK (RBN) 15/16 CATEGORY 3 INNOVATIVE PROJECT FOR \$20,150: CYCLE CITY ALBANY BIKE COUNTERS PARTIES: N/A SIGNED BY THE CEO 1 COPY	04/11/2014
EDR1440569	COPY OF EXECUTED DOCUMENT ITEM: N/A RE: IDENTIFICATION OF PORTION OF ROBINSON ROAD THAT PASSES THROUGH LOT 8 ROBINSON ROAD. LANDHOLDER HAS SIGNED CONSENT FORM FOR ACQUISITION OF LAND. PARTIES: ARTHUR HUGH DAVIS SIGNED BY THE CEO 1 COPY	06/11/2014
EDR1440570	COPY OF EXECUTED DOCUMENT ITEM: N/A RE:IDENTIFICATION OF PORTION OF MARBELUP NORTH ROAD THAT PASSES THROUGH LOTS 4112 MARBELUP NORTH ROAD. LANDHOLDERS HAVE SIGNED CONSENT TO TAKING FORMS. CITY TO SUBMIT SUBDIVISION APPLICATION. PARTIES: ROSS EDMUND TEMBY AND MAXINE MAY VEITCH SIGNED BY THE CEO 1 COPY	06/11/2014
EDR1440601	COPY OF EXECUTED DOCUMENT ITEM: OCM 24.06.2014 ITEM CSF094 RE: WA GRANTS COMMISSION ROAD INFORMATION RETURN 2013/14 PARTIES: DEPARTMENT OF LOCAL GOVERNMENT AND COMMUNITIES SIGNED BY THE CEO 1 COPY	10/11/2014
EDR1440642	COPY OF EXECUTED DOCUMENT ITEM: OCM 15.03.2011 ITEM CS4.6 RE: ACCEPTANCE OF OFFER OF FUNDING FROM HEALTHWAY FOR SUMMER EVENTS 31/12/14 TO 31/12/17 TOTALLING \$105,000 PARTIES:N/A SIGNED BY THE CEO 1 COPY	11/11/2014
EDR1440699	COPY OF EXECUTED DOCUMENT ITEM: OCM 24.06.2014 ITEM CS094 RE: REGIONAL ROAD GROUP FUNDING CLAIMS PARTIES: MAIN ROADS WA SIGNED BY THE CEO 1 COPY	13/11/2014

EDR1440765	COPY OF EXECUTED DOCUMENT ITEM: OCM 24.06.2014	19/11/2014
	ITEM CS094 RE:ANNUAL ROAD ASSETS AND EXPENDITURE REPORT 2013/14 - FUNDING PARTIES: WALGA SIGNED BY THE	
	CEO 1 COPY	
EDR1440773	COPY OF EXECUTED DOCUMENT ITEM: OCM 24.06.2014	19/11/2014
	ITEM CS094 RE:REGIONAL ROAD GROUP FUNDING PARTIES:	13/11/2011
	MAIN ROADS WA SIGNED BY THE CEO 1 COPY	
EDR1440774	COPY OF EXECUTED DOCUMENT ITEM: N/A RE:ADVICE FROM	19/11/2014
	DEBT AGENT RE SALE OF PROPERTY AT 5 STANLEY STREET MT	-, , -
	MELVILLE FOR NON PAYMENT OF RATES PARTIES: N/A SIGNED	
	BY THE CEO 1 COPY	
EDR1440802	COPY OF EXECUTED DOCUMENT ITEM: OCM 15.03.2011 ITEM	20/11/2014
	4.6 RE: APPLICATION TO GREAT SOUTHERN DEVELOPMENT	
	COMMISSION - COMMUNITY CHEST FUND: ANZAC ALBANY -	
	MEDIA AND INDUSTRY HOSTING PROGRAM FOR \$12,500	
	PARTIES: N/A SIGNED BY THE CEO 2 COPIES	
EDR1440804	COPY OF EXECUTED DOCUMENT ITEM: OCM 15.03.2011 ITEM	20/11/2014
	4.6 RE:APPLICATION TO GREAT SOUTHERN DEVELOPMENT	
	COMMISSION - COMMUNITY CHEST FUND: CAMPERVAN	
	MOTORHOME CLUB OF AUSTRALIA (CMCA) SPONSORSHIP AND REGIONAL MARKETING FOR \$20K PARTIES: N/A SIGNED	
	BY THE CEO 2 COPIES	
EDR1440805	COPY OF EXECUTED DOCUMENT ITEM: OCM 15.03.2011	20/11/2014
LDN1440005	ITEM 4.6 RE:APPLICATION TO GREAT SOUTHERN	20/11/2014
	DEVELOPMENT COMMISSION - COMMUNITY CHEST FUND:	
	INDUSTRIAL ECOLOGY MAPPING AND ECONOMIC	
	DEVELOPMENT STUDY FOR \$20K PARTIES: N/A SIGNED BY THE	
	CEO 2 COPIES	
EDR1440806	COPY OF EXECUTED DOCUMENT ITEM: OCM 15.03.2011	20/11/2014
	ITEM 4.6 RE: APPLICATION TO GREAT SOUTHERN	
	DEVELOPMENT COMMISSION - COMMUNITY CHEST FUND:	
	VANCOUVER STREET FESTIVAL 2015 FOR \$10,000 PARTIES:	
	N/A SIGNED BY THE CEO 2 COPIES	
EDR1440818	COPY OF EXECUTED DOCUMENT ITEM: OCM 15.03.2011 ITEM	21/11/2014
	4.6 RE: GRANT APPLICATION TO DISABILITY SERVICES	
	COMMISSION - COMMUNITY INCLUSION AND PARTICIPATION	
	FOR \$13,000 PARTIES: N/A SIGNED BY THE CEO 2 COPIES	
EDR1440847		24/11/2014
	COPY OF EXECUTED DOCUMENT ITEM: N/A RE:LAMD2 -	,, _ 0
	RESERVING A PORTION OF LOT 3000 EMU POINT DRIVE,	
	COLLINGWOOD PARK AND LOT 3001 ON DEPOSITED PLAN	
	51548 AND A PORTION OF LOT 1523 EMU POINT DRIVE, EMU	
	POINT FOR "PARKS AND RECREATION" PARTIES: WESTERN	
	AUSTRALIAN LAND AUTHORITY SIGNED BY THE CEO 5 COPIES	
EDR1440862	COPY OF EXECUTED DOCUMENT ITEM: N/A RE: FIREWORKS	25/11/2014
	APPLICATION - GALLIPOLI CRUISE CELEBRATIONS PARTIES: N/A	
	SIGNED BY THE CEO 1 COPY	

EDR1440882	COPY OF EXECUTED DOCUMENT ITEM: OCM 24.06.2014 ITEM CSF094 RE: MAIN ROADS BRIDGE FUNDING PARTIES: MAIN ROADS WA SIGNED BY THE CEO 1 COPY	25/11/2014
EDR1440885	COPY OF EXECUTED DOCUMENT ITEM: OCM 27.07.2014	25/11/2014
	ITEM CSF094 RE: TERMINATION OF ALBANY AGRICULTURAL	20/11/2011
	SOCIETY'S LICENCE HOLDING OVER PERIOD - LICENCE	
	TERMINATES ON 25 NOVEMBER 2015. PARTIES: N/A SIGNED	
	BY THE CEO 1 COPY	
EDR1440886	COPY OF EXECUTED DOCUMENT ITEM: OCM 15.03.2011	25/11/2014
	ITEM 4.6 RE: APPLICATION TO LOTTERYWEST (BIG IDEAS):	
	ANZAC 2015 FOR \$150,000 PARTIES: N/A SIGNED BY THE CEO	
	1 COPY	

Document Number	Description	DATE SENT RECD - 1asc
NCSR1440062	COPY OF COMMON SEAL ITEM: OCM 15.03.2011 ITEM 4.6 RE: GRANT AGREEMENT WITH DEPARTMENT OF SPORT AND RECREATION FOR \$50,000 - CLUB DEVELOPMENT OFFICER SCHEME 14/15 PARTIES:DEPARTMENT OF SPORT AND RECREATION SIGNED BY THE CEO 2 COPIES	17/10/2014
NCSR1440072	COPY OF COMMON SEAL ITEM: OCM 15.03.2011 ITEM 4.6 RE: UPDATED SCHEDULE 1 FOR AGREEMENT WITH ALBANY CITY MOTORS FOR SUPPLIER - EVENT TIME OPERATIONS VEHICHLES FOR ANZAC COMMEMORATION 2014 FOR \$12K (VIK) SIGNED BY THE CEO1 COPY	
NCSR1440256	COPY OF COMMON SEAL ITEM: OCM 15.03.2011 ITEM 4.6 RE: SPONSORSHIP AGREEMENT WITH SILVER CHAIN AS SUPPORTING PARTNER - \$8,000 FOR ANZAC COMMEMORATION IN 2014 PARTIES: SILVER CHAIN GROUP LIMITED SIGNED BY THE CEO1 COPY	27/10/2014
NCSR1440257	COPY OF COMMON SEAL ITEM: N/A RE: RESTRICTED COVENANT FOR SUBDIVISION APPROVAL WAPC 148327 LOT 106 WILLYUNG ROAD WILLYUNG - BUILDING ENVELOPE RESTRICTIONS. PARTIES: GLEN JASON BERGERSEN CAROL LORRAINE BERGERSEN SIGNED BY THE CEO 3 COPIES	27/10/2014
NCSR1440304	COPY OF COMMON SEAL ITEM: OCM 15.03.2011 ITEM 4.6 RE: SPONSORSHIP AGREEMENT WITH COATES HIRE AS SUPPLIER - \$11,000 VIK FOR ANZAC COMMEMORATION IN 2014 PARTIES: COATES HIRE OPERATIONS PTY LTD SIGNED BY THE CEO 1COPY	29/10/2014
NCSR1440305	COPY OF COMMON SEAL ITEM: OCM 15.03.2011 ITEM 4.6 RE: UPDATED SCHEDULE 1 RE SPONSORSHIP AGREEMENT WITH WESTERN POWER FOR SUPPORT OF COMMUNITY CONCERT \$50,000/GENERATORS \$69,557 (VIK) FOR ANZAC COMMEMORATION IN 2014 PARTIES: WESTERN POWER SIGNED BY THE CEO 1COPY	29/10/2014
NCSR1440500	COPY OF COMMON SEAL ITEM: OCM 15.03.2011 ITEM 4.6 RE: APPLICATION TO DEPARTMENT OF TRANSPORT FOR REGIONAL BICYCLE NETWORK (RBN) 15/16 CATEGORY 2 PATH AND ROAD PROJECTS (x4) TOTALLING \$1,035,750 - 50% FUNDING AMOUNT OF \$517,875 PARTIES: N/A SIGNED BY THE CEO 1COPY	
NCSR1440501	COPY OF COMMON SEAL ITEM: N/A RE: SECTION 70A NOTIFICATIONS FOR SUBDIVISION APPROVAL 145000 (LOT 600 PINE RISE) PARTIES: PHILLIP W LIDDIARD SARAH L LIDDIARD SIGNED BY THE CEO 6 COPIES	04/11/2014

NCSR1440573	COPY OF COMMON SEAL ITEM: N/A RE: APPLICATION FOR CLEARING PERMIT FOR MILLBROOK ROAD (SLK 1.90 - 4.70) RECONSTRUCTION AND WIDENING PARTIES: DEPARTMENT OF ENVIRONMENT REGULATION SIGNED BY THE CEO 1COPY	06/11/2014
NCSR1440575	COPY OF COMMON SEAL ITEM: N/A RE: DRAINAGE MAINTENANCE DEED REQUIRED TO DETAIL WORKS THAT CAN AND ARE REQUIRED TO BE UNDERTAKEN TO PROPERLY MANAGE THE WETLAND AREA. PARTIES: VIBE OYSTER HARBOUR PTY LTD (ACN 120 938 721 ) SIGNED BY THE CEO 3 COPIES	06/11/2014
NCSR1440576	COPY OF COMMON SEAL ITEM: OCM 24.06.2014 ITEM CSF094 RE: RENEWAL OF EXISTING COMMUNITY LEASE FOR MANYPEAKS COMMUNITY AND RECREATION ASSOCIATION (INC) UNDER DELEGATED AUTHORITY NO: 2014:039 PARTIES: MANYPEAKS COMMUNITY AND RECREATION ASSOCIATION (INC) SIGNED BY THE CEO 3 COPIES	06/11/2014
NCSR1440606	COPY OF COMMON SEAL ITEM: N/A RE: APPLICATION TO WITHDRAW CAVEAT DUE TO PROPERTY SALE - 33 COCKBURN ROAD, MIRA MAR PARTIES: N/A SIGNED BY THE CEO 1 COPY	10/11/2014
NCSR1440607	COPY OF COMMON SEAL ITEM: N/A RE: APPLICATION FOR NEW TITLE FOR PURCHASE OF ADDITIONAL LAND FOR THE EXPANSION OF THE ALBANY AIRPORT PARTIES: DOUG JOHNSTON SIGNED BY THE CEO 1 COPY	10/11/2014
NCSR1440710	COPY OF COMMON SEAL ITEM: OCM 15.03.2011 ITEM 4.6 RE: SPONSORSHIP AGREEMENT WITH TELSTRA AS MAJOR PARTNER PROVIDING EVENT HQ/MEDIA CENTRE SUPPORT OF \$100,000 (VIK) FOR ANZAC COMMEMORATION IN 2014 PARTIES: TELSTRA CORPORATION LIMITED SIGNED BY THE CEO 4 COPIES	14/11/2014
NCSR1440784	COPY OF COMMON SEAL ITEM: N/A RE: REMOVE CAVEAT ON PROPERTY AT 5 STANLEY STREET, MT MELVILLE IN PREPARATION FOR SELLING THE LOT FOR NON PAYMENT OF RATES PARTIES:N/A SIGNED BY THE CEO 1 COPY	20/11/2014
NCSR1440807	COPY OF COMMON SEAL ITEM: N/A RE: RESTRICTIVE COVENANT FOR SUBDIVISION WAPC 149658 LOT 5 RUFUS STREET, MILPARA - BUILDING ENVELOPE RESTRICTIONS AND STORM WATER RESTRICTIONS PARTIES: MARTIN MOSS ON BEHALF OF MOSS ENTERPRISES WA PTY LTD SIGNED BY THE CEO 1 COPY OF EACH RESTRICTION	20/11/2014



Attachment – Aerial Photograph of Lot 6981 Albany Highway









