Hardware connection

First of all, connect battery to DC INPUT, and turn on Main switch to start up inverter.



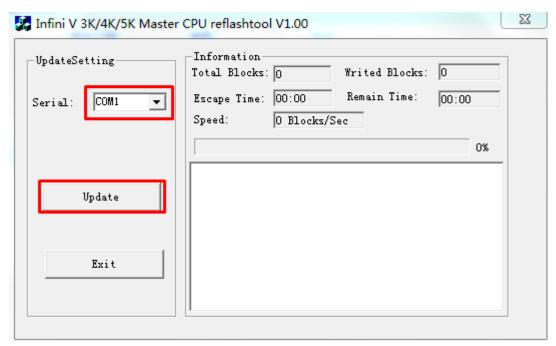
Software updates

$Open\ the\ InfiniVM aster CPU_Reflash$

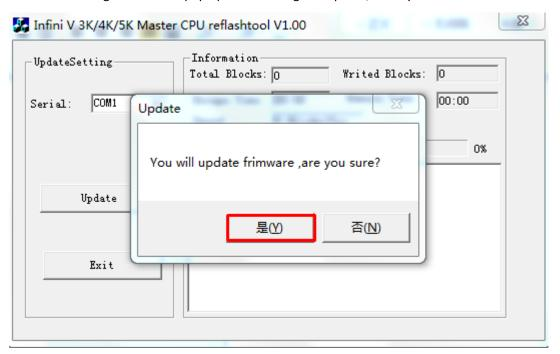


Update the software

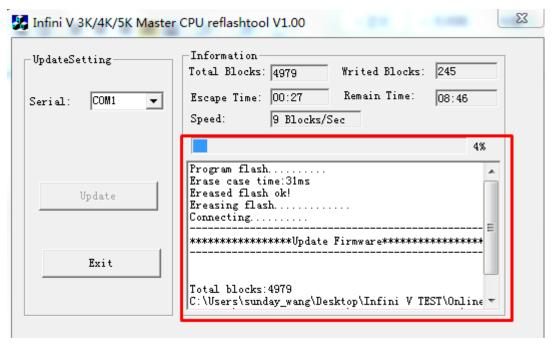
1, showed in the picture, Choose the corresponding COM, Click "update".



2. The following window will pop up after clicking the Updata, click "yes"



3. A moment later, began to update the program as shown in the figure below



4. Click "ok" below if upgrade is complete, Master CPU update is complete. If Slave CPU is also needed to upgrade, please open Slave upgrade package.

