

CONTENTS & NAVIGATION

1

Introduction

2

A complete remote solution

Rack Mounting for the HP Z2 Mini G3/G4 Workstation
Rack Mounting for the HP Z2 Tower G4,
HP Z4 G4 and HP Z6 G4 Workstations

3

Rack Mounting for the HP Z8 G4 Workstations

4

How HP Rack Kits fit "U"


Current generation HP Desktop Workstations

5

Previous generation HP Desktop Workstations

6

Environmentally friendly Conclusion



Whether it is an IT technician servicing a single rack, or a team of professionals managing multiple data centers—with HP Rack Mounting Solutions, everyday tasks are made easy. HP Rack Mounting kits are engineered with the same customercentric design philosophies that have made the Z Workstation product line a continuing success.

To maximize rack density, HP engineers have designed a low-profile fixed-rail solution that can be customized on-the-spot to fit the HP Z2 Mini G4, HP Z2 Tower G4, HP Z4 G4 or HP Z6 G4 Workstations. The system-tray features captive fasteners, allowing for quick and easy tool-free access to the Workstation.

For the HP Z8 G4 Workstation, HP continues to offer an enterprise-class rail solution that fully extends—allowing for in-rack configuration of the Workstation. Gaining access to the interior components of a rack mounted HP Z8 G4 Workstation is a tool-free operation.



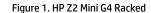




Figure 2. HP Z8 Racked



### CONTENTS & NAVIGATION

1

Introduction

2

A complete remote solution

Rack Mounting for the HP Z2 Mini G3/G4 Workstation Rack Mounting for the HP Z2 Tower G4, HP Z4 G4 and HP Z6 G4 Workstations

3

Rack Mounting for the HP Z8 G4 Workstations

4

How HP Rack Kits fit "U"

Current generation HP Desktop Workstations

5

Previous generation HP Desktop Workstations

6

Environmentally friendly

Conclusion

#### A COMPLETE REMOTE SOLUTION

Racked HP Workstations, when combined with HP Remote Graphics Software (RGS)<sup>1</sup>, HP's industry-leading remote desktop software, and HP Thin Clients provide a complete remote centralized computing solution that is an excellent alternative to virtualization. With a centralized workstation solution from HP you have faster access to centralized storage, increased security, the ability to remotely manage small offices and distributed teams, and the confidence of 24/7 operation<sup>2</sup> that HP Z Workstations are known for.

With the variety of HP Workstations that can be racked -from the entry HP Z2 Mini to the ultra-high end HP Z8- you can choose the performance that matches your unique needs. And with HP RGS, which provides a high performance remote user experience and which is included at no additional cost, a robust centralized solution is easy and inexpensive to implement.

## RACK MOUNTING FOR THE HP Z2 MINI G3/G4 WORKSTATION

The solution for racking the HP Z2 Mini G3 or HP Z2 Mini G4 uses the Z2/Z4/Z6 Depth Adjustable Rail Rack Kit (2HW42AA) along with the HP Z2 Mini Chassis and ePSU rack mount bracket kit (3RW67AA). The mounting bracket kit includes 1 bracket for the HP Z2 Mini chassis and 1 bracket for the HP Z2 Mini external power supply.

The HP Z2/Z4/Z6 Depth Adjustable Fixed Rail Rack Kit includes a set of fixed-rail support brackets that attach directly to the rack and provide a secure mounting platform for the system-tray and workstation. The fixed-rails are adjustable and can accommodate racks that are 24-30 inches deep. The HP Z2 Mini is installed in the vertical position and 7 Minis can fit in the 5U space.



Figure 3. The HP Z2 Mini installed in the HP Z2/Z4/Z6 Depth Adjustable Fixed Rail Rack Kit (2HW42AA) using the HP Mini Chassis and ePSU Rack Mount Brackets (3RW67AA)

# RACK MOUNTING FOR THE HP Z2 TOWER G4, HP Z4 G4 AND HP Z6 G4 WORKSTATIONS

The HP Z2/Z4/Z6 Depth Adjustable Fixed Rail Rack Kit (2HW42AA) includes a set of fixed-rail support brackets that attach directly to the rack and provide a secure mounting platform for the system-tray and workstation. The fixed-rails are adjustable and can accommodate racks that are 24–30 inches deep. The system-tray is engineered to provide tool-free access to the workstation, allowing the workstation to be serviced without removing it from the rack.



Figure 4. The HP Z2/Z4/Z6 Depth Adjustable Fixed Rail Rack Kit (2HW42AA) exploded view

Figure 5. The HP Z4 G4 installed in the HP Z2/Z4/Z6 Depth Adjustable Fixed Rail Rack Kit (2HW42AA)



## CONTENTS & NAVIGATION

1

Introduction

2

A complete remote solution

Rack Mounting for the HP Z2 Mini G3/G4 Workstation
Rack Mounting for the HP Z2 Tower G4,
HP Z4 G4 and HP Z6 G4 Workstations

3

Rack Mounting for the HP Z8 G4 Workstations

4

How HP Rack Kits fit "U"

Current generation HP Desktop Workstations

5

Previous generation HP Desktop Workstations

6

Environmentally friendly

Conclusion

## RACK MOUNTING FOR THE HP Z8 G4 WORKSTATIONS

The HP Z640/Z840/Z8 G4 Rail Rack Kit (**2FZ77AA**) features enterprise-class, three-section ball-bearing extension rails. These rails are fully extendable, allowing the unit to slide completely out of the rack for servicing. Whether it is adding memory, swapping hard disk drives or installing an option card, upgrading a rack mounted Workstation is a snap.

The HP Z640/Z840/Z8 G4 Rail Rack Kit rails installs into racks without using tools, making setup convenient and efficient. The inner slide and mounting flanges attach to the computer chassis using a set of screws for added strength and stability. The top mounting holes are concealed underneath the top plastic trim, which must be removed to attach the inner slide and mounting flanges.



Figure 6. A Rack Mounted HP Z8 G4 installed with an HP Z640/ Z840/Z8 G4 Rail Rack Kit (2FZ77AA) showing access to interior Workstation components

Some of our customers need to mount their workstations into racks that are only 24 inches deep (such as those commonly used in the Broadcast industry), instead of the 29-30 inch deep racks that are commonly used in the industry (including HP racks), so adjustability is an important objective. The HP Z640/Z840/Z8 G4 Rail Rack Kit is adjustable to accommodate racks 24–30 inches deep. For convenience, the adjustable rails are shipped configured to fit standard racks.

For customers looking to upgrade an existing rack mounted HP Z840, HP is offering the HP Z8 Rack Rail Upgrade Kit (2FZ76AA). The kit includes a set of inner slide rails, front flanges, and hardware necessary to perform a seamless upgrade to the new, more powerful, HP Z8 G4—all without removing rack kit hardware from the rack. Simply attach the HP Z8 Rack Rail Upgrade Kit to the HP Z8 G4, remove the HP Z840 from the rack, and replace with the configured HP Z8 G4.



Figure 7. The HP Z640/Z840/Z8 G4 Rail Rack Kit (2FZ77AA) components



Figure 8. The HP Z8 Rack Rail Upgrade Kit (2FZ76AA) components



### CONTENTS & NAVIGATION

1

Introduction

2

A complete remote solution

Rack Mounting for the HP Z2 Mini G3/G4 Workstation
Rack Mounting for the HP Z2 Tower G4,
HP Z4 G4 and HP Z6 G4 Workstations

3

Rack Mounting for the HP Z8 G4 Workstations

4

How HP Rack Kits fit "U"

Current generation HP Desktop Workstations

5

Previous generation HP Desktop Workstations

6

Environmentally friendly

Conclusion

### HOW HP RACK KITS FIT "U"

Broadcast and IT racks are typically measured in units of "U"—where each "U" is equal to 1.75" (44.45 mm). HP rack kits are designed to optimize the distribution of Workstations in a server rack—providing each unit with sufficient airflow to maintain ideal operating temperatures and adequate clearances to gain access to the Workstation. Refer to the table below to determine which rack kit is compatible with your Workstation, and how much space is required.

# CURRENT GENERATION HP DESKTOP WORKSTATIONS

HP Product Number	Description	Rack Type Supported <sup>1,2</sup>	HP Z2 Mini G4	HP Z2 Tower G4	HP Z4 G4	HP Z6 G4	HP Z8 G4
2HW42AA	HP Z2/Z4/Z6 Depth Adjustable Fixed Rail Rack Kit	IT Rack, Broadcast Rack	5U*	4U	4U	4U	
3RW67AA	HP Z2 Mini Chassis and ePSU Rack Mount Brackets	IT Rack, Broadcast Rack	5U*				
2FZ77AA	HP Z640/Z840/Z8 G4 Rail Rack Kit	IT Rack, Broadcast Rack <sup>3</sup>					5U
2FZ76AA	HP Z8 Rack Rail Upgrade Kit	IT Rack, Broadcast Rack <sup>3</sup>					5U

<sup>\*</sup> Need both Rail Rack Kits



## CONTENTS & NAVIGATION

1

Introduction

2

A complete remote solution

Rack Mounting for the HP Z2 Mini G3/G4 Workstation Rack Mounting for the HP Z2 Tower G4,

HP Z4 G4 and HP Z6 G4 Workstations

3

Rack Mounting for the HP Z8 G4 Workstations

4

How HP Rack Kits fit "U"

Current generation HP Desktop Workstations

5

Previous generation HP Desktop Workstations

6


Environmentally friendly

Conclusion

# PREVIOUS GENERATION HP DESKTOP WORKSTATIONS

HP Product Number	Description	Rack Type Supported <sup>1,2</sup>	HP Z2 Mini G3	HP Z240 Tower	HP Z440	HP Z640	HP Z840
2HW42AA	HP Z2/Z4/Z6 Depth Adjustable Fixed Rail Rack Kit	IT Rack, Broadcast Rack	5U*				
3RW67AA	HP Z2 Mini Chassis and ePSU Rack Mount Brackets	IT Rack, Broadcast Rack	5U*				
2FZ77AA	HP Z640/Z840/Z8 G4 Rail Rack Kit	IT Rack, Broadcast Rack <sup>3</sup>				4U	5U
WH340AA	HP Z2/Z4 Depth Adjustable Fixed Rail Rack Kit	IT Rack, Broadcast Rack		4U	4U		

<sup>\*</sup> Requires both kits



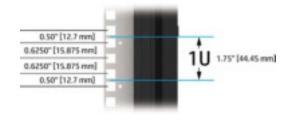


Figure 9. Layout and dimensions of a 5U rack space.

Figure 10. Rack mounting hole positioning in 1U rack space.



### **CONTENTS & NAVIGATION**

Introduction

A complete remote solution

Rack Mounting for the HP Z2 Mini G3/G4 Workstation Rack Mounting for the HP Z2 Tower G4, HP Z4 G4 and HP Z6 G4 Workstations

Rack Mounting for the HP Z8 G4 Workstations

How HP Rack Kits fit "U"

Current generation HP Desktop Workstations

Previous generation HP Desktop Workstations

Environmentally friendly

Conclusion

#### ENVIRONMENTALLY FRIENDLY

HP is committed to environmental sustainability. The HP Workstation design team has taken a proactive approach (beyond just industry regulations) to recyclability and selecting materials that reduce the risk to the environment and health.

### CONCLUSION

As a technology leader, HP continues to lead the way in innovative design solutions for Rack Mounting. HP Rack Mounting kits are engineered to improve the end user experience. HP is using its extensive experience in customer-centric designs to develop environmentally friendly, highly accessible, Rack Mounting Solutions for today, and new innovations for tomorrow's more powerful systems.

#### FOR MORE INFORMATION

#### hp.com/go/rgs

HP's industry-leading remote desktop software – a key enabler for using a workstation in a rack.

#### hp.com/go/whitepapers

White papers with more depth on the capabilities and benefits of HP Z Workstations.

#### hp.com/go/workstations

Information about HP Workstations.







<sup>&</sup>lt;sup>1</sup>IT Racks typically have 30" depth between the front and rear rails, and either round or square untapped holes with clip-on nuts.

<sup>&</sup>lt;sup>2</sup> Broadcast racks have a depth of 24" between the rails and the mounting holes are typically tapped for #10-32 threads.

<sup>&</sup>lt;sup>3</sup> Parts for installing the sliding rack mount kit in HP legacy racks are sold separately in adapter kit part number WD587AA and are compatible with the following rack models: E3660B, E3661B, E3662B, E7590A, J1450B or J1487A/B, regarding parts for legacy racks to match current gen note for kit 2FX77AA.

LET US HELP YOU CREATE AMAZING BUSINESS SOLUTIONS TODAY

LEARN MORE

© Copyright 2019 HP Development Company, L.P. The information contained herein is subject to change without notice. The only warranties for HP products and services are set forth in the express warranty statements accompanying such products and services. Nothing herein should be construed as constituting an additional warranty. HP shall not be liable for technical or editorial errors or omissions contained herein.

