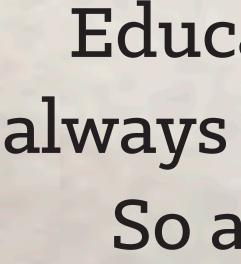


Smith System[®]

Built for Learning.

2020 | FULL LINE CATALOG



Education is always evolving. So are we.

Table of Contents

4

About Smith System

- Welcome 04
- Ages & Stages 06
- Inspired Thinking 08
- How to Purchase 10

12

Featured Products

- Theorem[®] Chair 14
- Groove[®] Chair 16
- Soft Rocker 18
- Cascade[®] Maker Table 20
- Planner[®] Studio Table and Bench 22

THE SMITH BLOG

www.smithsystem.com/smithfiles

- Planner Studio Whiteboard 23
- Elemental Next & Fold 24
- Oodle[®] 25

26

Inspiration Gallery

- Pre-K Classroom 28
- Elementary Classroom 29
- Middle School Classroom 30
- High School Classroom 31
- Makerspaces 32
- 33 Open Spaces

34

Seating Intro

- 38 Groove
- Theorem 44
- Flavors® 52
- 60 Flavors Noodle
- Plato° 62
- 68 In2it®
- Oodle[®] 72
- Soft Rocker 78

84

Desks & Tables Intro

- 88 Interchange®
- Interchange Multimedia 116
- Elemental 122
- 142 UXL°
- Silhouette® 154
- Flexline™ 166
- 168 Planner®
- 204 Meeting

222

Storage Intro

- 226 Cascade® Storage
- 230 Cases
- 234 Cabinets
- 238 Towers
- 242 Maker Table
- 244 Whiteboard
- 245 Spiral Noteboard
- 246 Tote/Shelf Units
- 247 Peg Board End Panels
- 248 Cubbies
- 250 Maker Cart
- 252 Teacher Wardrobe
- 253 Cascade Tote Trays
- 254 Teacher Desks
- 266 Library Carts
- 268 Booktrucks



The following, in word, stylized and design forms, are trademarks of Smith System Manufacturing Company: 3-2-1 Desk, Acrobat, Cascade, Chat, Elemental, Flavors, Flexine, Furniture for Inspired Learning, Groove, Huddle, In2it, Interchange, Interchange Diamond, Interchange Open Front Wing, Oodle, Planner, Plato, Sequence, Silhouette, Smith System, the Smith System "Swirl" Logo, Theorem and UXL (UXL Nest & Fold and Sit+Stand). Trespa and TopLab Plus are trademarks of Trespa International B.V.

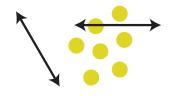
273

Index

281

Terms & Conditions






Welcome to Smith System

We design and build furniture exclusively for pK-12 learning environments. Every piece is optimized to account for how students work, learn, think and fidget across every age and stage. From the beginning, we work alongside you to create the best spaces imaginable for teaching and learning school by school, classroom by classroom.

We don't make pK-12 furniture as part of what we do. It's the only thing we do.



Early adaption.

From the first day of pre-K, furniture must adapt to the needs of shifty little learners. We design early education environments that stand up to these demands to help children thrive.

Social status.

Designed for every age, and every stage.

Formative years.

Design doesn't happen in a vacuum. Every consideration is made to provide elementary students the support and flexibility they need for success.

Middle school presents its own challenges, but durability and comfort should never be sacrificed. We create unique spaces that serve as the foundation for collaboration.

Growth spurts.

Kids grow quickly but at different paces. Our furniture is designed to grow with the student, while accounting for variations in size and shape and meeting everyone's own unique needs.

Head of the class.

By high school, it's imperative to break down the barriers to engagement. Our furniture is proven to empower the next generation of learners and leaders.

Thoughtful furniture for inspired thinking.

At Smith System, we build furniture that students, teachers, parents and school boards all can appreciate.

Quality + Value

School districts are hungry to provide the best learning environment for their students. But not every district has the budget to match the appetite.

We don't think they should have to. This simple belief has transformed us into obsessive fine-tuners who spend our days improving the way we design, manufacture, assemble and deliver our products, so that our customers can get high-quality furniture at a price every district can afford.

Service

When it comes to investing in furniture for students that will last long after graduation, service must go beyond how you answer the phone. We're on a mission to lead our industry by example.

For every type of school environment, we promise durable, purposeful furniture designed for your students' needs. And we do whatever it takes to deliver it accurately and on time.

Partnership

In more than 100 years creating solutions for schools, we've learned a few things. Most importantly, we've learned that working together with dealers, designers and school administrations results in what's best for the school, teacher and student.

Smart people working together to solve a problem leads to better outcomes. It's what makes coming to work every day fun.

Before you begin:

Explore our space, first.

SmithSystem.com is your launch pad. We've carefully assembled an online library of information to help you hone your knowledge and stimulate your imagination. It's the natural result when we have really passionate people with over a century of experience to share.

Find insights and inspiration.

Guides: modern classrooms, commons and makerspaces **BIM Files:** Revit, 2D/3D DWGs; we're also up on 20/20 and Project Matrix **Videos:** graduate movement, STEM environments and Cascade storage **Blog:** current education trends, best practices and customer case studies **Continuing Education:** AIA course and presentation outlines Social Media: photo updates and news on Pinterest, Instagram and Twitter

We love to chat.

You've got questions and guess what? We have answers. Our online chatters are standing by to quickly answer what's on your mind and steer you in the right direction.

Or better yet, give us a call, and together we'll explore what your school needs and pick from our full array of options for fun, functional furniture. Two minds are always better than one, right?

We do not sell direct to schools, but we do have a trusted network of authorized local, regional, national and online dealers. Your dealer will help in making final choices, placing orders and installing your shiny new furniture.

Call us at 800.328.1061 or use our online chat system for immediate answers.

TO

What we offer educators.



Innovative Design

Beautiful furniture designed to create comfortable, healthy and engaging learning environments.





On-Time Shipping

Orders made fresh to your specs and shipped without delay — even during peak season.



An impressive palette of color options for laminate tops, edges, paint and chair shells. Boost school spirit, stay subdued, or go bold.



Value



A wise investment in quality

furniture that has become the

largest school districts in the

states and abroad.

brand of choice for many of the



Durable

Seating, desks, tables and storage units that stand up to decades of wear and tear from students (and their backpacks).



Modern Thinking

Product lines that connect students to modern curricula and current research on how kids learn best.



Great Warranty

A limited 12-year warranty, with a lifetime frame warranty. Find out more at smithsystem. com/about-us/warranty.

Exceptional **Customer Care**

An attentive sales force. 24/7support, and the best customer service in the industry.

Customization

Environmental Health

Our entire product portfolio is 100 percent certified to meet indoor air quality standards for children and schools through UL GREENGUARD.

That's what our customers love most.

What's your new favorite?

We're excited to share the next generation of Smith System products that will transform your classrooms and learning spaces.



Theorem[®] Chair

See page 44

As kids grow up, so do their seating needs. Smith System's answer to this challenge is the all-new Theorem Chair. In Theorem, we're offering young adult learners a task-based chair that's nothing short of comfort and sophistication.



Behind the Design

"We were charged with taking Smith's successful Flavors chair concept further, into the pre-collegiate level. That meant designing a chair that was so comfortable, yet purposeful, that you could stay on task for a full eight-hour day.

A nylon shell is unique in the K-12 market. It costs a bit more, but it's worth it. Foremost, nylon is very strong, so even though Theorem's one-piece shell is only 4 millimeters thick, it doesn't need back ribbing or heavy hardware to be durable. That minimal depth also keeps the shell flexible and gives the chair a sleek profile and rearview, with clean, thin edges. This makes Theorem unlike anything currently on the K-12 market."

– Roger Carr Radar GB, London

New Theorem Arm Chair (left) and new Theorem Wire Rod Frame Chair and Stool (right).

14



Groove[®] Chair

See page 38

Its name may sound old school, but Smith's new Groove chair line brings modern, high-tech design to current educational environments. The result is K-12 seating that delivers impressive ergonomic and aesthetic benefits.

New 14" and 16" Groove Chairs.



Behind the Design

"It's about getting into the groove of learning faster. Groove is immediately supportive and comfortable for students. They can feel great and get to work, with less settle time. Subconsciously, we all try to find that sweet spot when we first sit down. When a chair is comfortable, we don't really think about it. But if it's uncomfortable, we squirm and shift and move continuously. It's distracting.

Groove has a larger surface with a gentle contour and slightly higher upper-back shell to spread the student's weight over a larger surface area. But we use a slim "waist" design with good lumbar support, so kids can turnaround easily and maintain good posture."


–Dorsey Cox Dorsey Cox Design



Soft Rocker and Ottoman

The Soft Rocker and Ottoman are ideal for individual study and casual group-work areas – reading nooks, your commons, libraries and media centers, or any collaboration hot spot. The generous seat back and seat pan easily accommodates older teens and adult staff. But by keeping the overall chair height to just under 26 inches, little learners can quickly settle in, too.





Behind the Design

Great ergonomics make this chair the ultimate form of comfort. The high-density foam core provides the right amount of relaxing give, while a compact, hardwood frame ensures a sturdy sit. The slight pitch in the back support and subtle curve in the base encourage safe, smooth rocking. It's irresistible, even for adults.

Accidents happen. The 100% EPU Polyurethane (vinyl) fabric is easy to clean with a 4:1 water-bleach solution. Simply mist, wipe, and relax.

We set out to demonstrate that upholstered K–12 seating can match the standard of durability we've set for all of our furniture. We used corner blocking at load bearing connections, a webbed back frame, and hearty vinyl that can stand up to any test.



Cascade[®] Maker Table

New for this year, the Cascade Maker Table provides an all-in-one workspace to create, store and create some more. The broad surface and optional lockable storage help you re-imagine the ease and efficiency of your Maker space in a simple, mobile and multi-functional unit.

See page 242

Planner[®] Studio Table and Bench

The Planner Studio Table and Bench combo is setting a new standard for modern collaboration. With single or double seating options, the Planner Bench is as versatile as it is colorful, quickly adapting to any learning environment.

See page 172



Planner[®] Studio 30" Table

The Planner Studio Table is setting a new standard for modern collaboration. With single or double seating options, the Planner Bench is as versatile as it is





Planner Studio Whiteboard

The Planner Studio Whiteboard perfectly complements our Planner Studio line of tables to create a unique and creative environment for today's learners. It provides a sophisticated-looking two-sided mobile writing surface and includes a small shelf located on both sides to hold markers and erasers.

See page 183



Behind the Design

"We were asked to design a companion piece to the Planner Studio line. The whiteboard matches the style and function of the Planner Studio series to create a bright and cohesive space.

Students need ease and movement to create, and we want to continue building that experience, to enable collaboration and the effortless flow of ideas. We tried to pack in as many features, from the marker and presentation ledges down to the lockable casters for quick startstop mobility."

– David Williams, Designer

Elemental° Nest & Fold

Elemental Nest & Fold Tables provide a stable, spacious work surface and contemporary appearance. They offer added utility when not in use through their easy mobility and compact storage. Because they're part of an integrated line of tables and desking, they allow a consistent design scheme throughout the building or facility.



\mathbf{Oodle}°

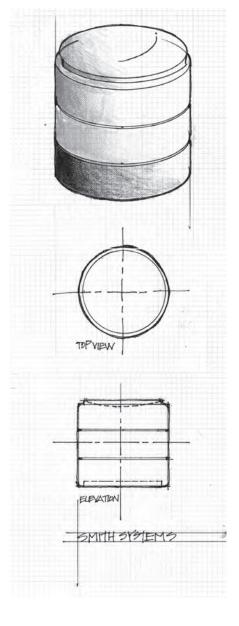
Instead of a chair, pull up an Oodle. Ideal for collaborative learning and common areas, Oodle is easy to gather into a circle, arrange around a table or stack up at a counter.

See page 72





Shown with new Theorem® Wire Rod Frame Chairs. See page 47.



Behind the Design

Award-winning designers Joe Ricchio and Charlie Patterson of Ricchio Design, developed the Oodle stool. They envisioned a bold, graphic form — simple cylinder — to bring to life Smith System's idea for movementoptional seating.

The result is something completely new. Joe says, "Oodle is more fun, straightforward and casual than other movement-friendly classroom furniture. The simplicity and multifunction capability are real benefits."

The broad dimension, mix and match stackability and innovative rocker base add up to a fun and functional space maker.



Moving at the speed of learning.

Our singular focus on pK-12 furniture allows us to stay on top of emerging trends for new and unique spaces. From classrooms to makerspaces, every room has its purpose and its opportunity for innovation. That's why we move quickly to create solutions that fill real needs, based on the demands of modern learning environments.

Collaborative Learning

Whether it's peer-to-peer or larger groups, team collaboration is now the norm. Learning is a social act, and a student-centered classroom gives kids more time to think about, talk about and process information together.

Flexible Seating

Also known as "alternative seating," a flexibleseating classroom lets students diplomatically decide where and how to park their bodies. It means providing options to sit, stand, kneel, wiggle or rock — and adjust furniture to their size.

Makerspaces

Some call it this. Some call it STEM or STEAM. Either way, it's an incubator for problem solving, creativity and collaboration. It must remain a highly versatile hotbed of engaging zoned spaces, materials and tools.



Customized/ Personalized Learning


Technology has made custom teaching to the needs of each individual student possible. It means giving them choices, which is empowering. And empowered students learn more and they learn better.

Active Seating

Sitting perfectly still is uncomfortable, if not impossible, even for adults. Active-seating chairs encourage natural movement by offering varying degrees of torque. These chairs move with, rather than against, active students, especially the fidgeters.

Re-Imagined Spaces

New challenges require new environments. Libraries are now media centers; science rooms are tech labs and computer labs; cafeterias are catchall commons. These spaces have unique furniture needs, among them versatility, durability and comfort.



A BC

Pre-K Classroom

Busy minds drive busy bodies. Create a welcoming, organized environment tailored to whirlwind tots and their teachers. Child's play? Hardly. Whether you call it Pre-K, preschool or early ed, ages 3 to 5 are are prime time for development. Students will begin to learn essential academics, social skills and selfcontrol, mostly through play. Set the stage for these little sponges.



Elemental[®] Moon Table See page 128



Elementary Classroom

Teaching styles and classroom layouts vary wildly in elementary school. At the K-4 or K-5 age, teachers want learning and communication on track, but lighter. Students are still learning through play. They need engaging, hands-on opportunities for meaningful learning. They want to experiment and be experiential in a comfortable, predictable environment.





Oodle[®] See page 72





Middle School Classroom

Classroom furniture should help kids discover their interests and hone critical thinking, within a structured environment. Students in grade 5/6 to 8 are in the middle. Physical, social and emotional growth is truly in flux. Academically, they are exploring new ways of thinking, with more intensive subject work and socializing. Teachers need tools that focus student attention without (gasp) drawing attention.



Multimedia Tables See page 116




High School Classroom

High school is time to prepare for higher education and the future workplace. The high school classroom should provide real-life settings where students focus on real-world problems. During high school, a student's future slowly starts coming into focus. Educators need to teach what employers want in the next generation: critical thinking, team collaboration, creativity and problem solving.





Interchange[®] Crescent Table See page 108





Makerspaces

Tinker, create, explore, fail. Makerspaces promote them all by providing a range of tools, from high-tech to no-tech, that encourage experimentation. The ideal makerspace furniture helps manage materials and projects, without getting in the way.



Planner[®] Studio Tables See page 172



Open Spaces

Students are more tech-savvy than ever. Technology is practically in their DNA. Likewise, tech labs and computer labs must be ready to accommodate everything from beginning coding to high-level robotic competitions. We make the lab furniture to handle that spectrum.





Seating

Seating is unique as a fingerprint. Students sit in thousands of different positions; upright, slouched, twisted and tilted. They stretch out their legs, sit on them, cross them and bounce them. They will balance on their chair or teeter on the back, tempting gravity — and common sense.

Built for Learning.







Seating

Learning has evolved. Seating has adapted.

Like all of our furniture, our seating concepts were developed for pK-12 students. From their very specific size ranges to their innovative contours these chairs and stools are ready for learning in any environment or situation.



Groove®

Immediately supportive and comfortable. Students can feel great and get to work, with less settle time. The ergonomic seatpan and subtle shell contours support movement in a working posture at a desk and sideways sitting. *See page 38*

Theorem[®]

Offers two major seating positions — vertical and slight recline — to perfectly support high school learning. The chair's seat is contoured 5.5 degrees, which is deeper than most stacking chairs. See page 44



Flavors[®]

Offers maximum movement and four seating positions. Its seatback flexes front to back and torsionally, allowing students to shift and move without chair resistance. *See page 52*



Plato°

Allows more movement, so students can face front and both sides. This Euro-spec chair provides a wide seatpan, flex and pronounced lumbar support to encourage good posture and breathing. *See page 62*



In2it[®]

Conceived to contain movement and direct attention straight ahead. It works like a bucket seat, providing back and shoulder support, while orienting the student toward the front. *See page 68*



\mathbf{Oodle}°

A revolutionary new active seating line that puts the fun in classroom functionality. Featuring a unique movement disc base that allows for 10 degrees of movement. *See page 72*

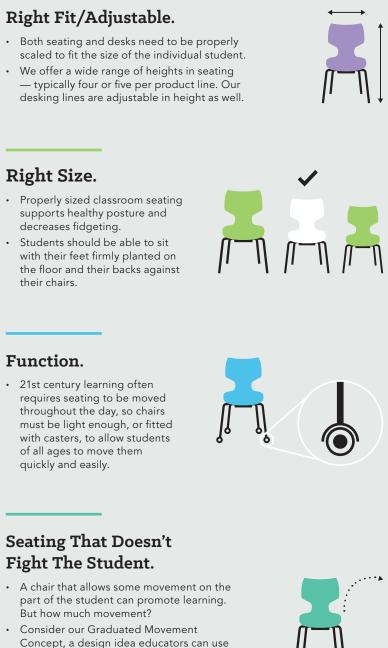


Soft Rocker

Smith System offers a new style of movement based active seating in our Soft Rocker. Children, adolescents and even adults love the rocking motion and natural engagement it provides. *See page 78*

Which ergonomics matter most?

Here are some ways administrators can get the most ergonomic bang for their buck.



to tailor the ergonomics of the classroom furniture to support the curriculum. Through subtle differences in design, our In2it line gently limits movement, Plato allows moderate movement and Flavors permits utmost movement.



Seating Groove®

Get into the Groove.





Stack Chair

Mobile Stack Chair





Cantilever Base Chair

Adjustable Chair

Flex you can feel.

Groove is designed with a "flex" seat surface. The gentle contour and slightly higher upper-back shell spread the student's weight over a larger surface area. The slim waist design and strong lumbar support, so kids can turnaround easily and maintain good posture.

Streamlined aesthetic.

High-tech injection molding not only keeps the seatback strong and flexible, but it eliminates the exposed structural "ribs" on the back of the chair's shell. We also used a smaller tube diameter for the frame. Groove doesn't look like an institutional classroom chair. It's sleek and calm, yet familiar. It's a crossover chair that quietly blends in anywhere: classrooms, cafeterias, flex studios, maker spaces and more.





Adjustable Stool

Three-position ergonomics.

Kids are creative sitters! The ergonomic seatpan and subtle shell contours support movement in a working posture at a desk and sideways sitting. A gentle flex at the top of the shell opens the contours up for a reclining position. Groove also features a generous waterfall seat front to support circulation to students' legs and feet.

Modern manufacturing.

New for Groove, we used a more modern injection molding technique for the polypropylene shell. This means the plastic is left thicker for more strength in high-stress spots, and thinner for less-stress areas. The result means more flex and less chair weight without sacrificing strength.

Seating Groove®



Model 33849 18" seat height, 'A' Shell. Shown in Persian Blue with Platinum frame.

Model 33849 18" seat height, 'A' Shell. Shown in Orange with Platinum frame.

Model 33848 16" seat height, 'B' Shell. Shown in Mint with Platinum frame

Model 33847 14" seat height, 'B' Shell. Shown in Cerulean with Platinum frame.

Groove Stack Chair

Immediately supportive and comfortable. Students can feel great and get to work, with less settle time. The ergonomic seat pan and subtle shell contours support movement in a working posture at a desk and sideways sitting. A gentle flex at the top of the shell opens the contours up for a reclining position. Generous waterfall seat front to support circulation to students' legs and feet.

- The shell rests on the frame, not rivets, to add comfort.
- High-density polypropylene with color throughout the shell.
- Durable swivel base glides with non-staining nylon bases and

chair order

- chrome-plated steel covers come standard. · Choose optional steel or felt glides.
- The legs are strong, 14-gauge welded steel.
- Choose leas with durable chrome finish
- or platinum powder coat finish.
- Stacks four chairs high.

Model	Description		D"	w"	H"	F.C.	Cube	Wt.	UPS	List Price
33847	Groove Stack Chair	B shell – 14"h		17.5		125	2.7	9	*	\$ 95.00
33848	Groove Stack Chair	B shell – 16"h	18.5	17.5	16	125	2.7	9	*	\$ 99.00
33849	Groove Stack Chair	A shell – 18″h	20.5	19.5	18	125	2.7	10	*	\$ 109.00
S	Steel glide optional	Set of 4 installed								upcharge
F	Felt glide optional	Set of 4 installed								upcharge

Glide Options:

Nylon base glides are standard. Steel and Felt base glides are optional and are quoted.

This is factory installed option not available for field installation. Glide option must be on original Platinum frame option: PL

Steel glide option: Add 'S' to follow Model No. Felt glide option: Add 'F' to follow Model No. Chrome frame option:



Model 33855 18" seat height, 'A' Shell. Shown in Charcoal with Platinum frame.

Immediately supportive and comfortable. Students can feel great and get to work, with less settle time. The ergonomic seat pan and subtle shell contours support movement in a working posture at a desk and sideways sitting. A gentle flex at the top of the shell opens the contours up for a reclining position. Generous waterfall seat front to support circulation to students' legs and feet.

- The shell rests on the frame, not rivets, to add comfort.
- High-density polypropylene with color throughout the shell.
- The legs are strong, 14-gauge

welded steel.

Model Description

Groove Mobile Stac 33854 33855 Groove Mobile Stad

Groove Cantilever Chair

Immediately supportive and comfortable. Students can feel great and get to work, with less settle time. The ergonomic seat pan and subtle shell contours support movement in a working posture at a desk and sideways sitting. A gentle flex at the top of the shell opens the contours up for a reclining position. Generous waterfall seat front to support circulation to students' legs and feet.

to add comfort.

• High-density polypropylene with color throughout the shell.

Model	Description
33879	Groove Cantilever C
F	Felt glide optional

Model 33879 Shown in Cerulean with Platinum frame.

Glide Options: Nylon base glides are standard Felt base glides are optional and are quoted

Groove Chair Shell Color Choice

Apple	Burgundy	Chocolate	
Black	Cerulean	Clementine	
Blueberry	Charcoal	Forest Green	

View all finish options on page 271

Groove Mobile Stack Chair

- Choose legs with durable chrome finish or platinum powder coat finish.
- Stacks four chairs high.

		D"	w"	H"	F.C.	Cube	Wt.	UPS	List Price
ick Chair	B shell – 16″h	19.5	18.5	16	125	2.4	9	*	\$ 129.00
ick Chair	A shell – 18″h	22	20	18	125	2.4	12	*	\$ 139.00

- The shell rests on the frame, not rivets,
- Choose optional felt glides.
- The legs are strong, 12-gauge welded steel.







Shown in Forest Green.

Groove Adjustable Chair

Immediately supportive and comfortable. Students can feel great and get to work, with less settle time. The ergonomic seat pan and subtle shell contours support movement in a working posture at a desk and sideways sitting. A gentle flex at the top of the shell opens the contours up for a reclining position. Generous waterfall seat front to support circulation to students' legs and feet.

- to add comfort.

Model Description 33840 Groove Adj 33841 Groove Ad

Groove Adjustable Stool w/glides

33843

Model 33889 Shown in Charcoal

with Platinum frame.

Model 33891 Shown in Yellow with Platinum frame.

Groove Fixed Height Stools

Immediately supportive and comfortable. Students can feel great and get to work, with less settle time. The ergonomic seat pan and subtle shell contours support movement in a working posture at a desk and sideways sitting. A gentle flex at the top of the shell opens the contours up for a reclining position. Generous waterfall seat front to support circulation to students' legs and feet.

- The shell rests on the frame, not rivets, to add comfort.
- Stacks 4-5 chairs high.
- High-density polypropylene with color throughout the shell.
- Durable swivel base glides with non-staining nylon bases and chrome-plated steel covers come standard.
- Choose optional steel or felt glides.
- The legs are strong, 14-gauge welded steel.
- Choose legs with durable chrome finish or platinum powder coat finish.
- Front and rear footrest bars (in platinum powder coat) protected against scuffing by a rugged plastic shell.

		Model	Description	D"	w"	H"	F.C.	Cube	Wt.	UPS	List Price	
Stool He	ight Guide	33889	Groove 24" Fixed Stool	A shell – 24″h	18.5	19	24	125	2.0	12		\$ 149.00
24" Stool	Use with 36" Table	33891	Groove 30" Fixed Stool	A shell – 30″h	18.5	19	30	125	2.0	13		\$ 155.00
30" Stool)" Stool Use with 40-42" Table		Steel glide optional	Set of 4 installed								\$ upcharge
		F	Felt glide optional	Set of 4 installed								\$ upcharge

Glide Options: Nylon base glides are standard. Steel and Felt base glides are optional and are quoted.

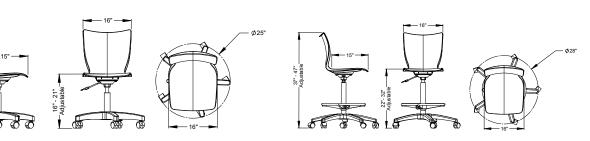
- This is factory installed option not available for field installation. Glide option must be on original chair order
- Steel glide option: Add 'S' to follow Model No. $\textbf{Felt glide option:} \ \textit{Add} \ '\textit{F'} \ to \ follow \ \textit{Model No}.$ Chrome frame option: C Platinum frame option: PLT

Groove Chair Shell Color Choice Fr												
Apple	Burgundy	Chocolate	Fuchsia	Navy	Purple	Chrome						
 Black 	Cerulean	Clementine	 Mint 	Orange	Red	Platinum						
Blueberry	Charcoal	Forest Green	Persian Blue	Yellow								

View all finish options on page 271.



Shown in Red Shell



Adjustable Chair (A-Shell)

www.smithsv	rstem.com	800.328.1061

 The shell rests on the frame, not rivets, High-density polypropylene with color throughout the shell. • Adjustable chair height from 16-21". • Available with 2" casters or glides.

1		D"	W"	H"	F.C.	Cube	Wt.	UPS	List Price	
ljustable Chair w/casters	A shell	25	25	16-21	85	2.1	26	*	\$ 253.00	
ljustable Chair w/glides	A shell	25	25	16-21	85	2.1	26	*	\$ 253.00	

Groove Adjustable Stool

Immediately supportive and comfortable. Students can feel great and get to work, with less settle time. The ergonomic seat pan and subtle shell contours support movement in a working posture at a desk and sideways sitting. A gentle flex at the top of the shell opens the contours up for a reclining position. Generous waterfall seat front to support circulation to students' legs and feet.

	shell rests on the frame, not riv dd comfort.	vets,	 High-density polypropylene with color throughout the shell. 									
• Adju	stable height from 22-32".		• Available with 2" casters or glides.						es.			
Model	Description		D"	w"	H"	F.C.	Cube	Wt.	UPS	List Price		
33842	Groove Adjustable Stool w/casters	A shell	28	28	22-32	85	2.4	34	*	\$ 309.00		

A shell 28 28 22-32 85 2.4 34 * \$309.00

Adjustable Stool (A-Shell)

Seating Theorem®

A next-level chair for students thinking about their next level of education.





Stack Chair



Mobile Stack Chair with Arms



7

Cantilever Base Chair

Adj

Grown-up thinking

Older teens straddle high school and young adulthood. Though still "kids," they don't want anything childish, including classroom furniture. Smith System offers an answer with Theorem, a new seating line for young adult learners.

One for all.

Theorem serves high schoolers across the entire spectrum of body sizes and types. Theorem is ergonomically designed to give a smaller person the right amount of shell movement and give a larger person adequate support. Chair frames give strong support for the seat, but can also withstand some heavy handling.



Mobile Stack Chair



Wire Rod Frame Chair



Adjustable Chair



Stack Chair with Arms



Wire Rod Frame Stool



Adjustable Stool

Positioned for success.

Theorem's two major seating positions — vertical and slight recline — are perfect to support high school learning. The chair's seat is contoured 5.5 degrees, which is deeper than your typical stacking chair. This helps position the sitter's weight back into the seat for a more supported upright sit. It also makes the angle between the top back and seat more shallow (about 90 degrees), so the sitter's upper back is balanced over the lower spine; the lumbar region always stays in contact with the chair.

Nothing but nylon.

Rare in the pK-12 market, Theorem offers unmatched strength with a nylon shell. So even though Theorem's one-piece shell is only 4 millimeters thick, it doesn't need back ribbing or heavy hardware to be durable. That minimal depth also keeps the shell flexible and gives the chair a sleek profile and rearview, with clean, thin edges. This makes Theorem unlike anything currently on the pK-12 market.

Seating Theorem®







Model 44891 Shown in Persian Blue with Chrome frame.

Theorem Chair Sh	ell Color Choice				Frame
Apple	Burgundy	Charcoal	Orange	Platinum	Chrome
Black	Cerulean	Navy	Persian Blue	🔴 Red	
View all finish opt	ions on page 271.				

Theorem Wire Rod Frame Chair Available Summer 2020

A new seating line designed for 9th to 12th-grade students. Two major seating positions — working and slightly reclined — are perfect to support high school learning. Unlike traditional school chairs, Theorem provides the feeling of continuous support, whether the student is sitting up for table surface work or looking up to participate in discussions. Shell available in 10 colors, frame in chrome only. **Wire rod frame in chrome finish.

to add comfort.

Model Description 44820 Theorem Ro

• The shell rests on the frame, not rivets, • Unique nylon shell offering unmatched strength. • Stacks four chairs high.

n	D"	w"	H"	F.C.	Cube	Wt.	UPS	List Price
Rod Frame Chair	20	21	18	125	2.4	16	*	\$ 229.00
•••••••••••••••••••••••••••••••••••••••								

Theorem Wire Rod Frame Stool Available Summer 2020

A new seating line designed for 9th to 12th-grade students. Two major seating positions — working and slightly reclined — are perfect to support high school learning. Unlike traditional school chairs, Theorem provides the feeling of continuous support, whether the student is sitting up for table surface work or looking up to participate in discussions. Shell available in 10 colors, frame in chrome only. **Wire rod frame in chrome finish.

 The shell rests on the frame, not rivets, to add comfort. Stacks four chairs high.		 Unique nylon shell offering unmatched strength. Supportive crossbar serves as a footrest. 									
Model	Description	D"	 w"	H"	F.C.	Cube	Wt.	UPS	List Price		
44891	Theorem Rod Frame Stool	23	22	30	125	2.4	25	*	\$ 299.00		

Seating Theorem[®]



Shown in Cerulean with Platinum frame.



Model 44855 Shown in Navy with Platinum frame.

Theorem Stack Chair

A new seating line designed for 9th to 12th-grade students. Two major seating positions — working and slightly reclined — are perfect to support high school learning. Unlike traditional school chairs, Theorem provides the feeling of continuous support, whether the student is sitting up for table surface work or looking up to participate in discussions. Shell available in 10 colors, frame in platinum only.

- The shell rests on the frame, not rivets, The legs are strong, 14-gauge to add comfort.
- Unique nylon shell offering unmatched strength
- welded steel. • Stacks four chairs high.

Model	Description		D"	w"	н"	F.C.	Cube	Wt.	UPS	List Price	
14849	Theorem Stack Chair		20.5	19.5	18	125	2.7	15	*	\$ 169.00	
-	Felt glide optional	Set of 4 installed								upcharge	

Glide Options: Nylon base glides are standard. Felt base glides are optional and are quoted.

strength

This is factory installed option not available for field installation. Glide option must be on original chair order.

Felt glide option: Add 'F' to follow Model No. Platinum frame option: PLT

Theorem Mobile Stack Chair


A new seating line designed for 9th to 12th-grade students. Two major seating positions — working and slightly reclined — are perfect to support high school learning. Unlike traditional school chairs, Theorem provides the feeling of continuous support, whether the student is sitting up for table surface work or looking up to participate in discussions. Shell available in 10 colors, frame in platinum only.

- The shell rests on the frame, not rivets, • The legs are strong, 14-gauge to add comfort. welded steel.
- Unique nylon shell offering unmatched • Stacks four chairs high.

Model	Description	D"	w"	H"	F.C.	Cube	Wt.	UPS	List Price
44855	Theorem Mobile Stack Chair	22	20	18	125	2.4	16	*	\$ 209.00



Model 44819 Shown in Apple with Platinum frame.



Model 44815 Shown in Black with Platinum frame.

Available Summer 2020

platinum only.

- The shell rests to add comfor
- Stacks four cha Model Description

44815 Theorem 1

Theorem Chair Shell Color Choice Frame										
Apple	Burgundy	Charcoal	Orange	Platinum	Platinum					
Black	Cerulean	Navy	Persian Blue	🛑 Red						
View all finish options on page 271.										

www.smithsystem.com | 800.328.1061

Theorem 18" Stack Chair with Arms

Available Summer 2020

A new seating line designed for 9th to 12th-grade students. Two major seating positions — working and slightly reclined — are perfect to support high school learning. Unlike traditional school chairs, Theorem provides the feeling of continuous support, whether the student is sitting up for table surface work or looking up to participate in discussions. Shell available in 10 colors, frame in platinum only.

• The shell rests on the frame, not rivets, to • Unique nylon shell offering unmatched strength.

Stacks four chairs high.

add comfort.

Description	D"	w"	H"	F.C.	Cube	Wt.	UPS	List Price
Theorem 18" Stack Chair with Arms	21	20	18		2.7	16	*	\$ 209.00

Theorem 18" Mobile Stack Chair with Arms

A new seating line designed for 9th to 12th-grade students. Two major seating positions — working and slightly reclined — are perfect to support high school learning. Unlike traditional school chairs, Theorem provides the feeling of continuous support, whether the student is sitting up for table surface work or looking up to participate in discussions. Shell available in 10 colors, frame in

s on the frame, not rivets, rt. airs high.	 Unique nylon shell offering unmatched strength. Available with 2" casters or glides. 									
n	D"	w"	H"	F.C.	Cube	Wt.	UPS	List Price		
18" Mobile Stack Chair with Arms	22	21	18	125	2.4	17	*	\$ 239.00		

Seating Theorem®



Model 44879 Shown in Burgundy

with Platinum frame.





Model 44841 Shown in Apple Shell.

Theorem Adjustable Chair

in black.

Theorem Cantilever Chair

A new seating line designed for 9th to 12th-grade students. Two major seating positions — working and slightly reclined — are perfect to support high school learning. Unlike traditional school chairs, Theorem provides the feeling of continuous support, whether the student is sitting up for table surface work or looking up to participate in discussions. Shell available in 10 colors, frame in platinum only.

- The shell rests on the frame, not rivets, to add comfort.
- Choose optional felt glides.
- The legs are strong, 12-gauge elliptical • Unique nylon shell offering unmatched welded steel.

	P				
Model	Description	D"	w"	H"	F.C.
Stren	igui.				

44879	Theorem Cantilever Chair		18.5	19	18	125	2.0	14	*	\$ 249.00
F	Felt glide optional	Set of 4 installed								\$ upcharge
		•••••		•••••						•••••••

Glide Options: Nylon base glides are standard. Felt base glides are optional and are quoted.

ctronath

This is factory installed option not available for field installation. Glide option must be on original chair order

Felt glide option: Add 'F' to follow Model No. Platinum frame option: PL

Wt. UPS

Cube

List Price

Theorem Chair Sh	ell Color Choice				Frame
Apple	Burgundy	Charcoal	Orange	Platinum	Platinum
Black	Cerulean	Navy	Persian Blue	🔴 Red	

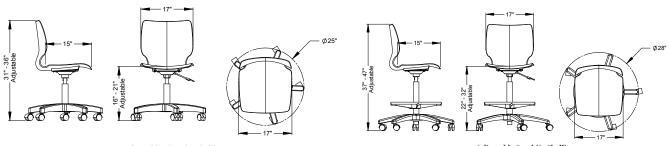
View all finish options on page 271.



in black.

 The shell rests to add comfor • Adjustable hei

Model Description 44842 Theorem A 44843 Theorem Ad



Adjustable Chair (A-Shell)



A new seating line designed for 9th to 12th-grade students. Two major seating positions — working and slightly reclined — are perfect to support high school learning. Unlike traditional school chairs, Theorem provides the feeling of continuous support, whether the student is sitting up for table surface work or looking up to participate in discussions. Shell available in 10 colors, 5-star base

 The shell rests on the frame, not rivets, to add comfort. Adjustable height from 22-32". 		st	 Unique nylon shell offering unmatched strength. Available with 2" casters or glides. 								
Model	Description	D"	w"	H"	F.C.	Cube	Wt.	UPS	List Price		
44840	Theorem Adjustable Chair w/casters	25	25	16-21	85	2.1	27	*	\$ 369.00	-	
44841	Theorem Adjustable Chair w/glides	25	25	16-21	85	2.1	27	*	\$ 369.00		

Theorem Adjustable Stool

A new seating line designed for 9th to 12th-grade students. Two major seating positions — working and slightly reclined — are perfect to support high school learning. Unlike traditional school chairs, Theorem provides the feeling of continuous support, whether the student is sitting up for table surface work or looking up to participate in discussions. Shell available in 10 colors,5-star base


s on the frame, not rivets, t. ight from 22-32".	 Unique nylon shell offering unmat strength. Available with 2" casters or glides 								
1	D"	w"	H"	F.C.	Cube	Wt.	UPS	List Price	
djustable Stool w/casters	28	28	22-32	85	2.4	35	*	\$ 579.00	
djustable Stool w/glides	28	28	22-32	85	2.4	35	*	\$ 579.00	

Adjustable Stool (A-Shell)

Seating Flavors®

A four-position chair perfect for project learning situations.









Stack Chair





Adjustable Stool

Adjustable Chair

Freedom of movement.

Flavors seating eliminates as many restrictions to student movement as possible.

• A relatively flat seatpan with a waterfall front allows the student to comfortably face front, back and either side.

Less restricting to the shoulders and spine.

To further enable the student to work with students on either side, the seatback provides torsional flex — allowing the student to gently twist to face left or right.

Move, breathe and concentrate.

A subtle front-to-back flex allows the student to move and adjust their posture, which promotes better concentration.





Cantilever Chair

Mobile Stack Chair

Fixed Height Stool





Noodle Chair

For classrooms that move and students of all sizes.

- Flavors seating is light enough for most students to move in the classroom without a problem.
- Achieve additional mobility with casters on the Adjustable Chair, Stools and Mobile Stacking Chair.
- Stacking models come in six sizes, so you can pair the appropriately sized chair with the student.

Construction. Built for the demands of a school environment.

- The durable, high-density polypropylene shell stands up to the challenges of a real-world classroom.
- Made of 18-gauge welded steel, the frame is protected with chrome plating or a rugged powder coat finish.
- For added comfort, the shell rests directly on the frame (not on the rivets).

Seating Flavors®



Model 11847 14" seat height, 'B' Shell. Shown in Apple.

Model 11848 16" seat height, 'B' Shell. Shown in Blueberry.

Model 11849 18" seat height, 'A' Shell. Shown in Black.

'C' Shell.

Model 11844 Model 11845 8" seat height, 10" seat height, 'C' Shell. Shown in Cerulean. Shown in Purple.

Model 11846 12" seat height, 'C' Shell. Shown in Navy.



Flavors Stack Chair

Four-position chair allows student to sit comfortably facing front, either side or rear. Flexing seatback provides support and allows student to turn with less restriction. Flat seatpan with waterfall front edge. Six sizes. Available in 18 colors.

- The shell rests on the frame, not rivets to add comfort.
- High-density polypropylene with color throughout the shell.
- Durable swivel-base glides, with nonstaining nylon bases and chrome-plated steel covers come standard.

Model	Description		D"	w"	H"	F.C.	Cube	Wt.	UPS	List Price
11844	Flavors Stack Chair	C shell – 8"h	13.5	15.0	8	125	1.2	5	*	\$ 90.00
11845	Flavors Stack Chair	C shell – 10"h	13.5	15.0	10	125	1.2	7	*	\$ 90.00
11846	Flavors Stack Chair	C shell – 12″h	14.5	15.0	12	125	1.2	7	*	\$ 95.00
11847	Flavors Stack Chair	B shell – 14"h	17.0	17.5	14	125	2.0	9	*	\$ 101.00
11848	Flavors Stack Chair	B shell – 16"h	18.0	17.5	16	125	2.0	9	*	\$ 105.00
11849	Flavors Stack Chair	A shell – 18″h	20.5	19.5	18	125	2.7	10	*	\$ 119.00
S	Steel glide optional	Set of 4 installed								upcharge
F	Felt glide optional	Set of 4 installed								upcharge

Glide Options:

Nylon base glides are standard. Steel and Felt base glides are optional and are quoted.

Flavors Mobile Stack Chair

Four-position chair allows student to sit comfortably facing front, either side or rear. Flexing seatback provides support and allows student to turn with less restriction. Flat seatpan with waterfall front edge. Available in 18 colors.

- The shell rests on the frame, not rivets, to add comfort.
- High-density polypropylene with color throughout the shell. • The legs are strong, 18-gauge welded steel.

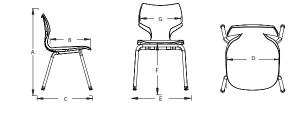
Model	Description		D"	w"	H"	F.C.	Cube	Wt.	UPS	List Price
11860	Flavors Mobile Stack Chair	B shell – 14"h	18.5	18	14	125	2.0	11	*	\$ 139.00
11854	Flavors Mobile Stack Chair	B shell – 16"h	19.5	18	16	125	2.0	11	*	\$ 139.00
11855	Flavors Mobile Stack Chair	A shell – 18″h	22	20	18	125	2.4	12	*	\$ 149.00

Flavors Chair Shell (Color Choice	
Apple	Burgundy	Chocolate
Black	Cerulean	Clementine
Blueberry	Charcoal	Forest Green

View all finish options on page 271.

Dimension Chart

_	Model	A	в	с	D	E	F	G	
	11844	17.5″	12.0″	13.5″	12.0″	15″	8″	11.00″	
	11845	20.0″	12.0″	13.5″	12.0″	15″	10″	11.00″	
	11846	22.0″	12.0″	14.5″	12.0″	15″	12″	11.00″	
	11847	26.0″	14.5″	17″	14.5″	17.5″	14″	13.75″	
	11848	28.5″	14.5″	18″	14.5″	17.5″	16″	13.75″	
	11849	31.5″	16.0″	20.5″	16.0″	19.5″	18″	15.00″	



- Choose optional steel or felt glides.
- The legs are strong, 18-gauge welded steel with a durable chrome finish.
- Chrome legs with durable chrome finish or Platinum powder coat finish.
- Stacks four chairs high.

This is factory installed option not available for field installation. Glide option must be on original chair order.

Steel glide option: Add 'S' to follow Model No. Felt glide option: Add 'F' to follow Model No. Chrome frame option: C Platinum frame option: PLT

- Chrome legs with durable chrome finish or Platinum powder coat finish.
- Mobile chairs recommended for use on carpeted flooring.

			Frame
Fuchsia	Navy	Purple	Chrome
Mint	Orange	🔴 Red	Platinum
Mocha	Persian Blue	Yellow	

Seating Flavors®



Model 11879 18" seat height, 'A' Shell. Shown in Persian Blue.

Flavors Cantilever Chair

Four-position chair allows student to sit comfortably facing front, either side or rear. Flexing seatback provides support and allows student to turn with less restriction. Flat seatpan with waterfall front edge. Available in 18 colors.

- The shell rests on the frame, not rivets, to add comfort.
- The legs are strong, 12-gauge welded steel. • Durable glides. Choose from nylon or felt.

no upcharge

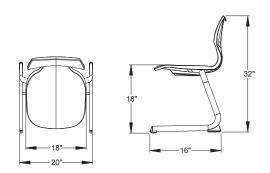
- High-density polypropylene with color throughout the shell.
 - List Price Description H" F.C. Cube Wt. UPS ש" ש \$ 179.00 Flavors Cantilever Chair A shell – 18"h 21 19 18 125 2.4 12 * Felt glide option Set of 4 installed
- **Glide Options:** Nylon base glides are standard. Optional is felt base. Use felt for vct floors and nylon for carpet floors.

Model

11879

F

Glide option must be on original chair order.



Flavors Chair Shell (Frame
Apple	Burgundy	Chocolate	Fuchsia	Navy	Purple	Chrome
Black	Cerulean	Clementine	 Mint 	Orange	Red	Platinum
Blueberry	Charcoal	Forest Green	Mocha	Persian Blue	Yellow	

View all finish options on page 271.



Seating Flavors[®]



Pair these fixed height stools with 36"h, 40"h and 42"h tables from our Interchange, Planner and Cafe table lines.

See pages 116, 168, 208



Model 11831 Shown in Orange Shell. B-shell for grades 1-4 A-shell for grades 5+

Flavors Adjustable Chair

Flexing seatback provides support and allows student to turn with less restriction. Flat seatpan with waterfall front edge. Available in 18 colors. 5-star base in Black. Specify 'A' shell for grade 5+. B Shell has a gas lift that is specifically designed for elementary use, grades 1-4, less weight is required to activate the mechanism.

- for B shell.
- to add comfort.

Model Description 11840 Flavors Adjus 11841 Flavors Adjus 11830 Flavors Adjus

11831

Model 11889 24" seat height. Shown in Purple with Platinum frame.

Model 11890

28" seat height. Shown in Apple with Platinum frame.

Stool Height Guide

Use with 36" Table

24" Stool

28" Stool

Flavors Stools

Fixed height. Four-position chair allows student to sit comfortably facing front, either side or rear. Flexing seatback provides support and allows student to turn with less restriction. Flat seatpan with waterfall front edge. Available in 18 colors.

- The shell rests on the frame, not rivets, to add comfort.
- High-density polypropylene with color throughout the shell.
- Durable swivel-base glides with nonstaining nylon bases and chrome-plated steel covers come standard.
- · Choose optional steel or felt glides.
- welded steel. • Choose legs with durable chrome finish or Platinum powder coat finish.

• The legs are strong, 18-gauge

• Front and rear Footrest Bars (in Platinum powder coat) protected against scuffing by a rugged plastic shell.

Model	Description		D"	w"	H"	F.C.	Cube	Wt.	UPS	List Price
11889	Flavors Fixed Height Stool	A shell – 24″h	18.5	19	24	125	2.0	12	*	\$ 154.00
11890	Flavors Fixed Height Stool	A shell – 28″h	18.5	19	28	125	2.0	13	*	\$ 160.00
S	Steel glide optional	Set of 4 installed								\$ upcharge
F	Felt glide optional	Set of 4 installed								\$ upcharge

Use with 40-42" Table

Glide Options: Nylon base glides are standard. Steel and Felt base glides are optional and are quoted.

This is factory installed option not available for field installation. Glide option must be on original chair order.

Steel glide option: Add 'S' to follow Model No. Felt glide option: Add 'F' to follow Model No. Chrome frame option: Ch Platinum frame option: PLT

Flavors Stool Shell Color Choice Pr											
Apple	Burgundy	Chocolate	Fuchsia	Navy	Purple	Chrome					
Black	 Cerulean 	Clementine	 Mint 	Orange	Red	Platinum					
Blueberry	Charcoal	Forest Green	Mocha	Persian Blue	Yellow						

View all finish options on page 271



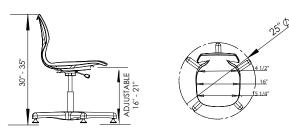
Shown in Red Shell.



Flexing seatback provides support and allows student to turn with less restriction. Flat seatpan with waterfall front edge. Available in 18 colors. 5-star base in Black. Durable chrome footrest.

- from 22-32".
- to add comfort.

Model	Description		D"	W"	H"	F.C.	Cube	Wt.	UPS	List Price
11842	Flavors Adjustable Stool w/casters	A shell			22-32				*	\$ 409.00
11843	Flavors Adjustable Stool w/glides	A shell			22-32					\$ 409.00



Adjustable Chair (A-Shell)

www.smithsystem.com | 800.328.1061

• Flavors seating adjustable chair height ranges from 16-21" for A shell; 14-16"

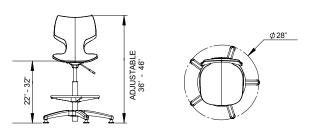
- High-density polypropylene with color throughout the shell.
- Available with 2" casters or glides.

• The shell rests on the frame, not rivets,

Description		D"	W"	H"	F.C.	Cube	Wt.	UPS	List Price
Flavors Adjustable Chair w/casters	A shell	25	25	16-21	85	2.1	26	*	\$ 263.00
Flavors Adjustable Chair w/glides	A shell	25	25	16-21	85	2.1	26	*	\$ 263.00
Flavors Adjustable Chair w/casters	B shell	22	22	14-16	85	2.1	26	*	\$ 230.00
Flavors Adjustable Chair w/glides	B shell	22	22	14-16	85	2.1	26	*	\$ 230.00

Flavors Adjustable Stool

- Flavors Adjustable stool height ranges
- High-density polypropylene with color throughout the shell.
- The shell rests on the frame, not rivets,
- Available with 2" casters or glides.



Adjustable Stool (A-Shell)

Student seating with patented movement.

Educators agree that allowing movement encourages better breathing and helps students concentrate. The Noodle Chair represents a practical solution for classrooms everywhere.



It feels like sitting on a ball that won't roll away.

See more:

smithsystem.com/noodle



Flavors Noodle Chair

The Noodle Chair is designed to help the student concentrate and be healthier. It has a patented suspension that allows it to move with — not resist — the student. It provides all the benefits of sitting on a large ball, but with the added advantages of more stability and back support. The Noodle Chair is perfectly suited to fidgety students. Available in 18 colors.

- The shell rests on a patented suspension, allowing the seatpan to tilt slightly in all directions.
- A four-position chair offering the utmost freedom of movement.
- High-density polypropylene shell with color throughout.

Model	Description		D"	w"	H"	F.C.	Cube	Wt.	UPS	List Price
11851	Flavors Noodle Chair	A shell – 18″h	20.5	19.5	18	125	2	15	*	\$ 199.00
11852	Flavors Noodle Chair	B shell – 16"h	18	18	16	125	1.2	14	*	\$ 189.00
11853	Flavors Noodle Chair	B shell – 14"h	17	17.5	14	125	1.2	14	*	\$ 189.00
S	Steel glide optional	Set of 4 installed								\$ upcharge
F	Felt glide optional	Set of 4 installed								\$ upcharge

Glide Options: Nylon base glides are standard. Steel and Felt base glides are optional and are quoted. chair order.

This is factory installed option not available for field installation. Glide option must be on original

Flavors Noodle Chair Shell Color Choice

Blueberry	Charcoal	Forest Green	•
Black	Cerulean	Clementine	
Apple	Burgundy	Chocolate	•

View all finish options on page 271.

The seatpan

tilts side to side.

The seatpan tilts front to back.

• Durable swivel-base glides with non-staining nylon bases and chrome-plated steel covers, come standard. Or choose optional felt or stainless steel glides.

• The legs are strong, 18-gauge welded steel with a durable chrome or platinum finish.

Steel glide option: Add 'S' to follow Model No. Felt glide option: Add 'F' to follow Model No. Chrome frame option: (Platinum frame option:



The seatpan tilts 7° side to side.



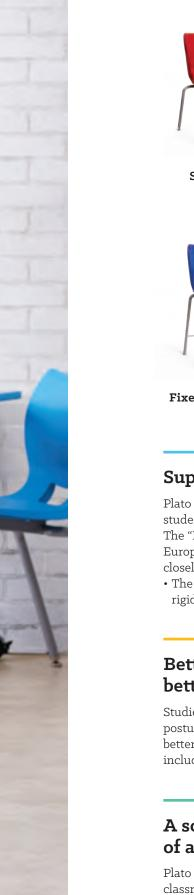
The seatpan tilts 5° front to back.



Seating Plato[®]

Its pronounced lumbar support promotes posture, breathing and attention.









Stack Chair

Mobile Stack Chair





Fixed Height Stool

Adjustable Stool

Support, with freedom.

Plato seating is a three-position chair, allowing the student to comfortably face the front and both sides. The "Euro-Spec" seatback draws on the design of European school seating where lumbar support is closely studied and mandated.

• The seatback flexes to provide relief from a fixed, rigid seating position.

Better posture and better breathing.

Studies show a link between improved student posture and a number of health benefits, including better breathing, as well as academic benefits, including better concentration.

A solid choice for classrooms of all kinds.

Plato seating is well-suited for collaborative classrooms as well as traditional classrooms. It allows students to work with others on either side, yet for individual study and lectures, it helps them stay alert and focused.



Cantilever Chair



Adjustable Chair

For classrooms of all kinds and students of all sizes.

- Plato seating is light enough for most students to move in the classroom without difficulty.
- Achieve additional mobility with casters on the Adjustable Chair, Adjustable Stools and the Mobile Stacking Chair.
- Stacking models come in three sizes so you can pair the appropriately sized chair with the student in all grade levels.

Construction. Built for the demands of a school environment.

- The durable, high-density polypropylene shell stands up to the challenges of a real-world classroom.
- Made of 18-gauge welded steel, the frame is protected with chrome plating.
- For added comfort, the shell rests directly on the frame (not on the rivets).

Seating Plato®



Plato Stack Chair

The Plato Stack Chair provides roominess for today's growing students through its oversized seatpan. Built to what's called Euro-Spec (short for European Specifications), the seatback offers some flex front-to-back and provides pronounced lumbar support, encouraging good posture and breathing. Its fresh, yet familiar shape connotes comfort to the student. 14", 16" and 18" sizes.

- The shell rests on the frame, not rivets, to add comfort.
- High-density polypropylene shell with color throughout.
- The legs are strong, 18-gauge welded steel with durable chrome or platinum* finish.
- Stacks 5-6 chairs high.

- Durable swivel-base glides with non-staining nylon bases and chrome-plated steel covers come standard. Or choose optional steel or felt glides.
- Available in 18 seat colors.

*Platinum frame available in 18" stack 00950 and 18" mobile stack 00953.

Model	Description		D"	w"	H"	F.C.	Cube	Wt.	UPS	List Price
00950	Plato Stack Chair	A shell – 18″h	21	19	18	125	4.0	11	*	\$ 119.00
00951	Plato Stack Chair	B+ shell – 16"h	18.25	17	16	125	4.0	9	*	\$ 105.00
00952	Plato Stack Chair	B shell – 14″h	16	15	14	125	4.0	8	*	\$ 101.00
F	Felt glide optional	Set of 4 installed								\$ upcharge
S	Steel glide optional	Set of 4 installed								\$ upcharge

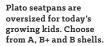
14,25

Glide Options:

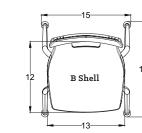
Nylon base glides are standard. Steel and Felt base glides are optional and are quoted.

This is factory installed option not avail- Steel glide option: Add 'S' to follow Model No. Felt glide option: Add 'F' to follow Model No. able for field installation. Glide option must be on original chair order

B+ Shell









Model 00953 Shown in Purple.

Plato Mobile Stack Chair

The Plato Mobile Stack Chair provides roominess for today's growing students through its oversized seatpan. Built to what's called Euro-Spec (short for European Specifications) the seatback offers some flex front-to-back and provides pronounced lumbar support, encouraging good posture and breathing. Its fresh, yet familiar shape connotes comfort to the student. Mobility makes ingress/egress easier and allows classroom configurations to change quickly throughout the day.

- The shell rests on the frame, not rivets, to add comfort.
- color throughout.

• Durable casters add mobility.

Model Description 00953 Plato Mobile Stack Cl

to add comfort.

	And a	thro	oughout the she	11.									
-		Model	Description			D"	w"	H"	F.C.	Cube	Wt.	UPS	List Price
-		00979	Plato Cantilever Ch	hair	A shell	21	19	18	125	2.4	12	*	\$ 179.00
Model 00979 Shown in Persian Blue Shell with Chrome Frame.		F Felt glide option			Set of 4 installed	ł							no upcharge
		Nylon ba Felt base	Glide Options: Nylon base glides are standard. Felt base glides are optional and are quoted.		This is factory installed option not available for field installation. Glide option must be on original chair order.			Felt glide option: Add 'F' to follow Model				lodel No.	
Plato Chair Shell Col	lor Choice											Frame	
Apple	Burgundy	•	Chocolate	Fuch	nsia	Navy		•	Purple	9		Chror	ne
Black	Cerulean	•	Clementine	Mint	t	Orange		•	Red			Platin	um*
Blueberry	Charcoal	•	Forest Green	Moc	ha	Persian	Blue	•	Yellow	/			
View all finish optio	ns on page 271.				*Platinum fran	ne available ir	18" stacl	< 00950 ,	18" mob	ile 00953	and Ca	ntilever Ba	ase only 00979 .

www.smithsystem.com | 800.328.1061

• The legs are strong, 18-gauge welded, steel with durable chrome or platinum finish.

• High-density polypropylene shell with

• Stacks 5-6 chairs high. • Available in 18 seat colors.

	D"	w"	H"	F.C.	Cube	Wt.	UPS	List Price
Chair	22	20	18	125		12	*	\$ 149.00

Plato Cantilever Chair

Plato seating allows the student to comfortably face front and the side. The seatback offers some flex front-to-back and offers pronounced lumbar support, encouraging good posture and breathing on the part of the student.

- The shell rests on the frame, not rivets,
- The legs are strong, 12-gauge welded steel.
- High-density polypropylene with color
- Use nylon glides for carpeted areas, felt for VCT and hard surfaces.

Seating Plato®





Model 00980 28" seat height. Shown in Forest Green, Platinum Frame.

Model 00981

24" seat height. Shown in Persian Blue, Platinum Frame.

Stool Height Guide							
24" Stool	Use with 36" Table						
28" Stool	Use with 40-42" Table						



Plato Fixed Height Stool

The Plato Fixed height Stool provides roominess for today's growing students through its oversized seatpan. Built to what's called Euro-Spec (short for European Specifications) the seatback offers some flex front-to-back and provides pronounced lumbar support, encouraging good posture and breathing. Its fresh, yet familiar shape connotes comfort to the student.

• The shell rests on the frame, not rivets, to add comfort. • High-density polypropylene shell with color throughout.

• Durable swivel-base glides with nonstaining nylon bases and chrome-plated steel covers come standard. Or choose optional steel or felt glides.

Model	Description		D"	w"	H"	F.C.	Cube	Wt.	UPS	List Price
00980	Plato Stool, Fixed Height	A shell – 28"h	21	19	28	125		18	*	\$ 160.00
00981	Plato Stool, Fixed Height	A shell – 24"h	21	19	24	125		16	*	\$ 154.00
S	Steel glide optional	Set of 4 installed								\$ upcharge
F	Felt glide optional	Set of 4 installed								\$ upcharge

Glide Options: Nylon base glides are sta Steel and Felt base glides and are quoted.

andard. es are optional	This is factory installed option not available for field installatior Glide option must be on origina chair order.

 $\label{eq:steel_steel} \textbf{Steel glide option:} \ \text{Add} \ 'S' \ \text{to follow Model No.}$ for field installation. Felt glide option: Add 'F' to follow Model No. must be on original Chrome frame option: Platinum frame option: PLT Add Model No.

Plato Chair Shell Col	or Choice					Frame
Apple	Burgundy	Chocolate	Fuchsia	Navy	Purple	Chrome
Black	Cerulean	Clementine	 Mint 	Orange	Red	Platinum
Blueberry	Charcoal	Forest Green	Mocha	Persian Blue	Yellow	

View all finish options on page 271.



Plato Adjustable Chair and Stool

The Plato Adjustable Chair provides roominess for today's growing students through its oversized seatpan. Built to what's called Euro-Spec (short for European Specifications), the seatback offers some flex front-to-back and provides pronounced lumbar support, encouraging good posture and breathing. Its fresh, yet familiar shape connotes comfort to the student.

- The shell rests on the frame, not rivets,
- to add comfort.
- High-density polypropylene shell with color throughout.
- 5-star base in Black.

Model	Description	D"	w"	H"	F.C.	Cube	Wt.	UPS	List Price
00960	Plato Adjustable Chair w/glides	25	25	16-21	85	2.1	26	*	\$ 263.00
00961	Plato Adjustable Chair w/casters	25	25	16-21	85	2.1	26	*	\$ 263.00
00965	Plato Adjustable Stool w/glides	28	28	22-32	85	2.4	34	*	\$ 409.00
00966	Plato Adjustable Stool w/casters	28	28	22-32	85	2.4	34	*	\$ 409.00

Plato Chair Shell Co	olor Choice	
Apple	Burgundy	Chocolate
Black	Cerulean	Clementine
Blueberry	Charcoal	Forest Green

View all finish options on page 271.



- Choose glides or casters.
- Adjusts from 16-21" high (chair) and 22-32" high (stool).
- Available in 18 seat colors.



Seating In2it®

It comfortably directs attention straight ahead.





For contemporary classrooms and students.

The In2it chair was designed to make the student feel comfortable before even sitting down through its use of familiar, graceful curves. • The chair's inviting shape gives an honest

- indication of how comfortable it is.
- The bucket design provides great back and shoulder support while offering just the right amount of flex.





Stack Chair

Mobile Chair

Built for the demands of a social environment.

- The durable, high-density polypropylene shell stands up to the challenges of a real-world classroom.
- Made of 18-gauge welded steel, the frame is protected with a rugged powder coat finish.
- For added comfort, the shell rests directly on the frame (not on the rivets).





Adjustable Chair



Adjustable Stool

Seating In2it[®]



Model 00563 14" seat height, 'B' Shell. Shown in Clementine.

Model 00562 16" seat height, 'B' Shell. Shown in Fuchsia.

Model 00509 18" seat height, 'A' Shell. Shown in Navy.

In2it Stack Chair

Its comfortable bucket seat design provides great support for the back and shoulders while comfortably orienting the student toward the front. Subtle flex in the In2it Chair's back provides some movement for the student, but movement to the sides and back is limited. Available in four sizes, 17 colors. Durable frame in Platinum.

- No sharp edges around handle.
- The light texture on the chair surface resists scratching.
- Mig-welded, 16-gauge steel frame.
- Swivel chrome plated glides come with nylon base. Or choose optional steel or felt glides.
- Stacks 5-6 chairs high.
- The shell rests on the frame, not on rivets.
- 2 shell sizes available: 'A' shell on 18" seat height and 'B' shell on 16" and 14" seat height.

Model	Description		D"	w"	H"	F.C.	Cube	Wt.	UPS	List Price
00509	In2it Stack Chair	A shell – 18″h	19.9	18.9	18	125	4	15	*	\$ 140.00
00562	In2it Stack Chair	B shell – 16″h	17.6	16.9	16	125	3.4	9	*	\$ 120.00
00563	In2it Stack Chair	B shell – 14″h	17.6	16.8	14	125	3.4	9	*	\$ 115.00
S	Steel glide optional	Set of 4 installed								\$ upcharge
F	Felt glide optional	Set of 4 installed								\$ upcharge

Glide Options:

Mode

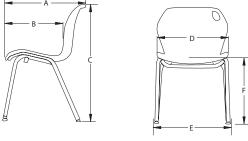
Nylon base glides are standard. Steel and Felt base glides are optional and are quoted.

This is factory installed option not available for field installation. Glide option must be on original chair order.

Steel glide option: Add 'S' to follow Model No. Felt glide option: Add 'F' to follow Model No.

Dimension Chart

_	ioaci		2	•	2	-	-
(0509	19.85″	15.63″	30.41″	17.65″	18.89″	18″
C	0562	17.64″	12.8″	26.59″	15.69″	16.91″	16″
(0563	17.64″	12.8″	25.1″	15.69″	16.84″	14″



In2it Mobile Chair

Its comfortable bucket seat design provides great support for the back and shoulders while comfortably orienting the student toward the front. Subtle flex in the In2it Chair's back provides some movement for the student. Added casters allow the student to move with ease. Available in 17 colors.

Model	Description		D"	w"	H"	F.C.	Cube
00507	In2it Mobile Chair	A shell – 18″h	19.9	18.9	18	125	4

In2it Adjustable Chair and Stool

Its comfortable bucket seat design provides great support for the back and shoulders while comfortably orienting the student toward the front. Subtle flex in the In2it Chair's back provides some movement for the student. Swivel base allows student to face 360°. Seat height Adjustable. Available in 17 colors. Durable five-star base and frame in Black. Choose casters or glides. Black base only.

Model 00537 Shown in Persian Blue.



Model 00547 Shown in Mint.

Apple	Burgundy	Chocolate	
 Black 	Cerulean	Clementine	
Blueberry	Charcoal	Forest Green	

View all finish options on page 271.

• Specift 'A' Shell for grades 5+ or adult use. • Available with 2" casters or glides.

• 'B' Shell includes specifically designed

Model	Description		D"	w"	H"	F.C.	Cube	Wt.	UPS	List Price
00536	In2it Adj. Chair w/glides	A shell	25	25	16-21	85		26	*	\$ 333.00
00537	In2it Adj. Chair w/2″ casters	A shell	25	25	16-21	85		26	*	\$ 333.00
00532	In2it Adj. Chair w/glides	B shell	22	22	14-16	85		25	*	\$ 321.00
00533	In2it Adj. Chair w/2″ casters	B shell	22	22	14-16	85		25	*	\$ 321.00
00546	In2it Adj. Stool w/glides	A shell	28	28	22-32	85		31	*	\$ 479.00
00547	In2it Adj. Stool w/2" casters	A shell	28	28	22-32	85		31	*	\$ 479.00
				•••••			••••••		••••••	



Wt UPS List Price 15 * \$ 179.00

Model 00507 Shown in Persian Blue.

- Specify 'B' Shell for grades 1-5, Elementary.
- gas lift that requires less weight to activate.



Seating Oodle®

A new revelation for classroom functionality.



Stack



Meet Oodle.

Often our pursuit of designs that inspire the minds of students takes us to places we never would have imagined even five or 10 years ago. One such result is here. Meet Oodle, the all-new active seating line that is as fun to explore as it is to say.

Switch it up.

Keep your space fresh by switching things up in a flash. You're never stuck with one height or one color. And the unique rocker base system maximizes versatility. Sit flat, or sit with movement, on the very same stool.

Moving up.

The colorful 6 1/2-inch sections stack and twist to engage a unique stool-to-stool locking system. Educators can easily assist students to make the stool taller or shorter.

Mix





Holding up.

Oodle's 17-inch diameter is perfect for all ages and sizes of student. Sturdy polypropylene material holds up to all elements.

Seating Oodle[®]

Choice of movement.




Make it move!

To add movement to Oodle, simply flip the movement disc over to the curved side, this will provide the student with a comfortable (and fun) 10 degrees of movement in all directions. Just the right amount — Oodle never feels unstable.



Make it stop!

Let's face it, active seating isn't for every student (or every situation), for those students and situations, the movement disc is easy for a teacher to flip and remove the movement from Oodle. To stack Oodle or sit flat, turn the movement disc over to the flat side and lock into place.





See more: meet-oodle.com Oodle Movement Disc Patent pending. Movement Disc is inserted and locked into base. Flip 180° for no movement.



Seating Oodle®

Oodle Stools and Elemental 6-Star Table Oodle stools shown in Apple, Charcoal and Platinum

Mix, match and stack.

To stack, rearrange your colors or use Oodle in different configurations. Restacking is a breeze, just find the circular indicator and snap Oodle into place.

Choice of height.

Because Oodle comes in three 6 1/2-inch sections sections, teachers don't have to be stuck with a single height stool in their classrooms and commons areas. And students are free to choose the height they feel most comfortable with for the activity at that moment. For example, four 19 1/2-inch Oodles can be used as six 13 1/2-inch Oodles in the morning, and twelve 7 1/2-inch Oodles in the afternoon.

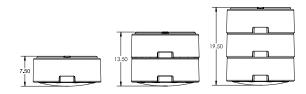


Height with Rocker Base Disengaged

Pair Oodles with matching tables from our Elemental® and Planner® Studio lines or match edge band colors from our Interchange® table line.

See pages 88, 122, 168





Height with Rocker Base Engaged



Oodle seating paired with Elemental Tables and Flavors Seating.

All students welcome.

Students come in all shapes and sizes. In the design of Oodle, we considered every body type. With 17 inches of seating surface, larger students will feel just as welcome using an Oodle.



Seat diameter measures 17" Ensuring every student feels comforatble, weight limit 250lbs.

Model	Description		D"	w"	H"	F.C.	Wt.	UPS	List Price
OODLE31	Stack of Three with One Move		17dia.		19.5″	125	19.5	*	\$ 199.00
OODLE33	Stack of Three with Three Mo	vement Discs	17dia.	6.5 –	19.5″	125	25.5	*	\$ 249.00
OODLEBASECGR	Movement Disc Only*		17dia.	1	"	125	3	*	\$29.00
OODLEFELT	Adhesive Felt Pad for Hard Fl	oor Surfaces**				*			\$15.00
Oodle Color Choice									
Apple APL	Cerulean CER	Charcoal CGR	•	Orange (ORG	•	Platinum	PLT	
Oodle ships in a single co	lor, to mix colors order multiple stools.					*Moveme	ent Disc avai	lable in Ch	arcoal only.

Comfortable motion.

Featuring a modest 10 degrees of motion, Oodle's edge is designed to catch a student before he or she is able to lose their balance. And, of course, motion is optional on Oodle.



Oodle moves only so far before the built in 'stop' engages at 10° of rocking. This prevents the user from feeling unstable.

**Specify Felt for Use on hard surface flooring

Seating Soft Rocker

Rock longer. Rock softer.

Something soft from Smith System.

For kids in need of action, we introduce our first soft-finish rocking chair. The Soft Rocker provides open, multi-position seating ideal for engagement across learning environments. To complement the Soft Rocker, we've also designed a soft finish, multi-purpose ottoman. Together, the Soft Rocker and Ottoman are the perfect complement to any classroom or commons area and provide a higher class of comfort and durability for kids at every age.

Soften your space.

Add a new element of comfort with the Soft Rocker and Ottoman. The Soft Rocker provides a functional and mobile experience that keeps kids in comfort and collaboration even longer.



Rock the day.

Just as kids are built to move, so is this rocker. Help kids get more out of their learning environment by creating space for everyone.

Built to last.

The highly durable, highly washable polyurethane fabric suits classrooms of all ages and easily wipes down at the end of the day.

Seating Soft Rocker



Model 55000 Shown in Sprout and Oriole fabric.

Soft Rocker

The Soft Rocker offers a new style of movement-based active seating. The rocking action promotes engaging interaction with others. Children, adolescents and even adults love the rocking motion of the Soft Rocker.

The Soft Rocker is constructed of durable, kiln-dried, solid hardwood with a poplar plywood frame, which is corner blocked at load-bearing connections. The back frame is webbed for structural integrity. The seating pad is made from high-density foam meeting FR CA117 standards and contains no added flame retardant chemicals.

• Polyester fabric backing.

• Easily cleanable with a 4:1 water:bleach mixture.

- Momentum Textiles 100% EPU polyurethane fabric.
- 900,000 D.R. Durability rating.
- CA117.

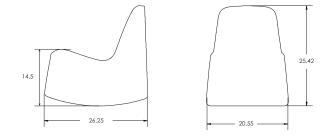
Model	Description	D"	w"	H"	F.C.	Cube	Wt.	UPS	List Price
55000	Soft Rocker Chair	26.25	20.55	25.42	70	1	18	*	\$ 699.00



Sprout Geyser	Eclipse 🔴	Oriole	Forge
---------------	-----------	--------	-------



See more: smithsystem.com/softrocker





Seating Ottoman



Create a fresh space for flexible— and rockable—learning.



Ottoman

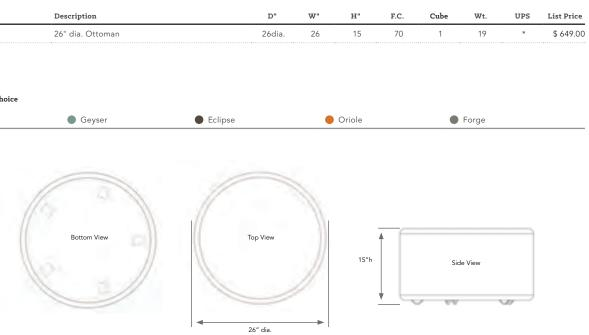
The 26" ottoman pairs well with our Soft Rocker or on its own to create comfortable work spaces for young adult learners.Collaborate with others and interact in a close-knit space. The ottoman is constructed of durable kilndried pine solid hardwood with a poplar plywood frame, which is corner blocked at load-bearing connections. The back frame is webbed for structural integrity. The seating pad is made from high-density foam meeting FR CA117 standards and contains no added flame retardant chemicals.

- Momentum Textiles 100% EPU polyurethane fabric
- 900,000 D.R. Durability rating.
- Polyester fabric backing

Model	Description
55001	26" dia. Ottoman

Ottoman Color Choice

•		Sprout		Geyser		Eclip
---	--	--------	--	--------	--	-------



- Easily cleanable with a 4:1 water:bleach mixture.
- CA117.

Desks & Tables

Today's learning environments present an unprecedented challenge to desks and tables, demanding greater versatility and durability. Our desks and tables are designed for multiple reconfigurations — pods, pairs, rows and more — and are reinforced to withstand the constant movement.

Built for Learning.





Desks & Tables



Interchange®



Elemental[®]

See page 88





UXL®

See page 142





See page 168



Silhouette®

See page 154



Meeting Tables

See page 204

Beyond design, consider how it's engineered and built.

Mobile

In collaborative learning classrooms, students have to be able to move desks and tables without help.

Reconfigurable

Today, the shape of desk and table work surfaces must allow the furniture to fit into a compact pod for small group work and work in pairs, or make them suitable for individual work.

Future Proof

Desks and tables are moved constantly. They must be built strong to withstand this use well into the future. Their shapes must add functionality with future use in mind, rather than contributing gimmicky, nonfunctional arrangements in the classroom. Learn more at smithsystem.com/collaborative-desks.

Functionality

- "Pie-shaped" desktops allow students to make compact pods for working in groups.
- Casters provide needed mobility for the desk don't make students drag them across the floor.
- The suggested minimum workspace is 27 inches.

Durability

- Structural Framing steel reinforcing beams attach to each leg, adding rigidity and preventing wobbly legs. Don't settle for Easy On Brackets on tables and desks in collaborative learning classrooms.
- The T-Mold edge band, used on Smith System Desks and Tables, is stapled every 6 inches to provide superior fastening power.

Right Size

Fitting the chair and desk or table to the student is important, as a proper fit helps academic performance while a poor fit hinders it.



Healthy Construction

Smith System desks and tables are made for healthy learning environments, and are UL GREENGUARD Gold Certified.

Suggested Desk and Chair Heights:

Table Height	~19"	~22"	~24"	~27"	~29"
Chair Height	10"	12"	14"	16"	18"
3–4 year olds	50%	50%			
Kindergarten		50%	50%		
Grade 1			100%		
Grade 2			25%	75%	
Grade 3–4				100%	
Grade 5				50%	50%
Grade 6–12					100%

Dependability

Smith System backs its tables and desks with a lifetime warranty on the frame and legs and a 12-year warranty on tabletops and desktops.

Availability

Smith System employs lean manufacturing techniques, allowing us to make tables and desks to order and Quick Ship them. Desks & Tables Interchange®

Unique surfaces to create an unlimited number of possibilities.



Wing Desks



Diamond Desks



3-2-1 Desk



Student Desks



Squiggle Table



Cookie Table



Crescent Table



Multimedia Tables

Contemporary styling, solid functionality and innovative desktop designs.

For 21st century classrooms.

Its unique combination of functionality, style and practicality gives the Interchange line its innate unity and beauty.

- Interchange Wing, Diamond and 3-2-1® Desks for collaborative learning (and traditional) classrooms.
- Interchange Student Desks for traditional classrooms.

Dependability.

Lifetime warranty on the frame and legs, 12-year warranty on table and desktops.

Healthy construction.

UL GREENGUARD Gold Certified.

Unbeatable construction.

- The T-Mold edge band, used on Interchange Desks and Tables, is stapled every 6 inches to provide superior fastening power.
- The work surfaces are high-pressure laminate that stand up to heavy use.
- Structural Framing steel reinforcing beams attached to each leg adding rigidity and preventing wobbly legs. Don't settle for Easy On Brackets for tables and desks in collaborative learning classrooms.



Interchange[®] Wing Desk



Wing Desks shown at 34"h with 24"h Flavors Fixed height Stools, Model 11889. Shown in Asian Night top with Apple edge and Platinum frame.



All Interchange Desks can be set at 34"h on a glide or 37"h on casters for use with a 24" stool or standing.



The unique shape of Interchange Wing Desks allows you to oppose desks in a compact area, or in rows for lectures, testing or individual work.



Shown in Classic Linen top with Persian Blue edge and Platinum frame. Shown with optional Flavors Stack Chair, Model 11849.

Desks Interchange[®]



Shown in Classic Linen top with Persian Blue edge and Platinum frame.

Interchange Wing Desk

This compact, contemporary desk designed for collaborative learning provides sleek looks, solid functionality and great flexibility. It can be arranged in countless ways for groups of all sizes. Its work surface provides ample space for work of all kinds. Order it in any of 14 standard laminate colors, 20 edge colors and Black or Platinum frame.

• Durable desktop available in 1 1/4" or 3/4" thickness, with a high-pressure laminate surface.

• Rugged powder coat surface on legs

· Chrome-plated lower legs of 16-gauge

resists wear.

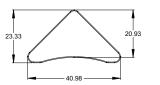
steel resist scuffing.

- Sock-style glide caps add protection. • 1" adjustable leveling glides provide stability on uneven floors.
- Backpack hook is standard, attached to the structural framing of the Wing Desk.

Model	Description	D"	w"	H"	F.C.	Cube	Wt.	UPS	List Price
03095	Interchange Wing Desk	23.5	41	22-34	70	2.4	45	*	\$ 242.00
Option	al Accessories								
66013	Interchange SW (Standard Width) Tote Tray w/housing	16.8	13.5	4.48	70		10		\$ 88.00
66014	Interchange SW (Standard Width) housing only	16.8	13.5	4.48	70		8		\$ 68.00



Shown in New Age Oak top with Clementine edge and Platinum frame.





Top Down View

1 1/4" Tops

3/8" Bumpe T-Mold

4mm T-Mold

3/4" Tops

4mm T-Mold

Interchange Laminate Color Choice

Interchange Edge Color Choice

 \bigcirc

Asian Night

Boardwalk Oak

Pewter Mesh

Apple

Black

Blueberry

Interchange Student Desks Have Top and Edge Choices

CHOICE 4 – 3/4" top with Bullet T-Mold

Classic Linen

High Rise

Buka Bark

Burgundy

Cerulean

Champagne

CHOICE 1 - 1 1/4" top with Bumper T-Mold

CHOICE 2 – 1 1/4" top with 4mm T-Mold

CHOICE 3 - 3/4" top with 4mm T-Mold

D to follow Model No.

C to follow Model No.

V to follow Model No

Palisades Oak

Mission Maple

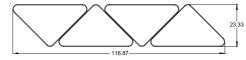
Flax Linen

Charcoal

Chocolate

Clementine

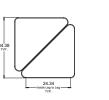
no letter to follow Model No.



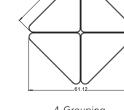
Linear Arrangement



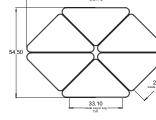
Model 03095 Top Down View



2-Grouping



4-Grouping



6-Grouping Circle



Model 03095 available with optional Cascade[®] standard width tote.



with casters Order Model 17576 \$ 76.00 List

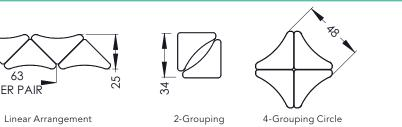


Mix Wing & Swoop Wing Desks Swoop Wing page 93

Interchange Swoop Wing Desk

This compact, contemporary desk designed for collaborative learning provides sleek looks, solid functionality and great flexibility. It can be arranged in countless ways for groups of all sizes. The swoop in the work surface provides a sense of place for the student. Order it in any of 14 standard laminate colors, 20 edge colors and Black or Platinum frame.


Description	D"	w"	H"	F.C.	Cube	Wt.	UPS	List Price
Interchange Swoop Wing Desk	23.5	41	22-34	70	2.4	43	*	\$ 245.00
nd bookboxes are not compatible with Swoop Wi	ng Des	ik.						





The details that set us apart.

All Smith System Collaborative Desks have structural framing which prevents wobbly legs and contributes to a longer service life.



Desks Interchange®



Shown in High Rise top with Cerulean edge and Platinum frame.

Interchange Wing Open Front Desk

• Edge moldings resist wear, choices

• Rugged powder coat surface on legs

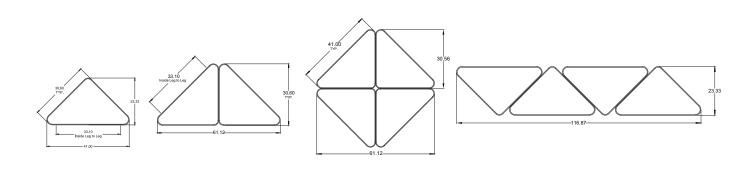
available (see chart, below).

resists wear.

This flexible contemporary desk provides both sleek looks and solid functionality. Its space-saving desktop provides ample work space and allows it to create compact groups of four. It offers the convenience of a built-in Bookbox, and can be ordered in any of 14 standard laminate colors, 20 edge colors and Black or Platinum frame.

- Interchange Open Front Desks are made with your choice of bumper edge tops.
 Chrome-plated lower legs of 16-gauge steel resist scuffing.
 - Sock-style glide caps add protection.
 - 1" adjustable leveling glides provide stability on uneven floors.

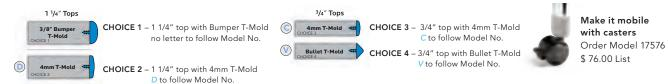
Model	Description	D"	w"	H"	F.C.	Cube	Wt.	UPS	List Price
04503	Interchange Wing Open Front Desk			22-32			50	*	\$ 340.00
Optiona	l Accessories								
67638	Backpack Hook							*	\$ 8.00



Interchange Open Front Desks Have Top and Edge Choices

Champagne

Clementine



Interchange Laminate	Color Choice					Leg Color Choice
Asian Night	Classic Linen	Palisades Oak	New Age Oak	Grey Nebula		Black
Boardwalk Oak	High Rise	Flax Linen	Wild Cherry	French Pear		Platinum
Pewter Mesh	Buka Bark	Mission Maple	Fusion Maple			
ntorahanga Edga Cala	Chaica					
Interchange Edge Color	r Choice Burgundy	Charcoal	• Forest Green	Mocha	Persian Blue	• Red

Mint

🔴 Orange



Shown in Classic Linen top with Apple, Cerulean, Platinum & Charcoal edges with Platinum frames. Shown with optional Oodle® stools, **Models OODLE31 CER**, **OODLE31 CGR & OODLE31 APL** (mixed together to create multi-color stools). See page 72.

Optimize classroom space with Interchange Wing Desks.

Interchange Wing Desks allow great flexibility when it comes to creating compact pods of two, three and four students. The flexibility comes from the shape of the desktop. Its pie shape allows four students to work in a very compact area. Three students, even smaller. Two students can work almost side-byside, facing or at an angle — whichever suits their activity.

View all finish options on page 271.

Blueberry

Purple



Optional Backpack Hook Model 67638 \$ 8.00

Keeps floors tidy and backpacks handy.

Desks Interchange®



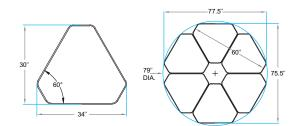
Six Interchange Diamond Desks form a compact group with ample space to work. Shown with optional Apple Casters, 17577.



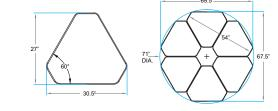
Put two Interchange Diamond Desks together and students can work in a pair.



Three Interchange Diamond Desks approximate a semi-circle for three students.



Model 03082. Interchange Diamond Student Desk



Model 03083. Interchange Mini Diamond Student Desk

Interchange Diamond Desks

This contemporary desk designed for collaborative learning classrooms provides sleek looks and solid functionality. It can be arranged in compact groups of up to six. Its large work surface provides ample space for projects and work of all kinds. Order in any of 14 standard laminate colors, 20 edge colors and Black or Platinum frame.

- Durable desktop available in 1 1/4" or 3/4" thickness, with a high-pressure laminate surface.
- Edge moldings resist wear, choices available (see chart).
- Rugged powder coat surface on legs resists wear.

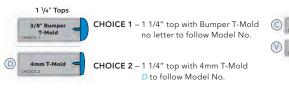
Model Description

03082 Interchange Diamond Desk	
03083 Interchange Mini Diamond Desk*	
Optional Accessories (for #03082/#03083)	
66013 Interchange SW (Standard Width) Tote Tray w/housing	
66014 Interchange SW (Standard Width) housing only	
*Accommodates up to 18"h stack chair.	



Crucial for desks in collaborative learning classrooms, Structural Framing provides a stronger work surface and prevents legs from wobbling.

Interchange Desks Have Top and Edge Choices



Interchange Laminate	Interchange Laminate Color Choice							
Asian Night	Classic Linen	Palisades Oak						
Boardwalk Oak	High Rise	Flax Linen						
Pewter Mesh	Buka Bark	Mission Maple						

Interchange Edge Color Choice

Apple	Burgundy	Charcoal	•
Black	 Cerulean 	Chocolate	•
Blueberry	Champagne	Clementine	•
View all finish options or	1 page 271.		

- 1" adjustable leveling glides provide stability on uneven floors.
- Adjustable desk height, adjusts in
 1" increments. Only three (not four) legs to adjust on Single-Student Diamond Desk.

D"	w"	H"	F.C.	Cube	Wt.	UPS	List Price
30	34	22-34	70	2.7	49	*	\$ 243.00
27	30.5	22-34	70	2.7	42	*	\$ 238.00
16.8	13.5	4.48	70		10		\$ 88.00
16.8	13.5	4.48	70		8		\$ 68.00




Diamond Desk — Model 03082 Shown in Boardwalk Oak top with Apple Edge. Optional colored casters (17577APL) and Optional SW Tote (66013).



Make it mobile with casters Order Model 17576 \$ 76.00 List



CHOICE 3 – 3/4" top with 4mm T-Mold C to follow Model No. CHOICE 4 – 3/4" top with Bullet T-Mold V to follow Model No.



Desks Interchange[®]



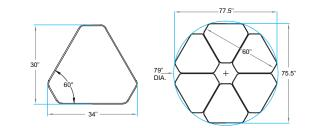
Model 04504 Shown in Flax Linen top with Apple edge and Platinum frame.

Interchange Diamond Open Front Desks

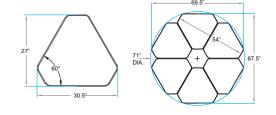
This flexible contemporary desk provides both sleek looks and solid functionality. Its space-saving desktop provides ample work space and allows it to create compact groups of four. It offers the convenience of a built-in Bookbox, and can be ordered in any of 14 standard laminate colors, 20 edge colors and Black or Platinum frame.

- Interchange Open Front Desks are made
 Chrome-plated lower legs of 16-gauge with your choice of bumper edge tops. steel resist scuffing.
- Edge moldings resist wear, choices available (see chart, below).
- Rugged powder coat surface on leqs resists wear.
- Sock-style glide caps add protection.
- 1" adjustable leveling glides provide
- stability on uneven floors.

Model	Description	D"	W"	Н"	F.C.	Cube	Wt.	UPS	List Price
04504	Interchange Diamond Open Front Desk	30	34	22-32	70	2.7	58	*	\$ 375.00
04505	Interchange Mini Diamond Open Front Desk	27	30.5	22-32	70	2.7	50	*	\$ 365.00
Option	al Accessories								
	Backpack Hook							*	\$ 8.00




Model 04504. Interchange Diamond Student Desk



Model 04505. Interchange Mini Diamond Student Desk

Interchange Open Front Desks Have Top and Edge Choices



nterchange Laminate	Color Choice					Leg Color Choice
🕨 Asian Night	Classic Linen	Palisades Oak	New Age Oak	Grey Nebula		Black
Boardwalk Oak	High Rise	Flax Linen	Wild Cherry	French Pear		Platinum
Pewter Mesh	Buka Bark	Mission Maple	Fusion Maple			
Interchange Edge Colo	r Choice	Charcoal	Forest Green	Mocha	Persian Blue	Red
				 Mocha Navy 	 Persian Blue Platinum 	Red Yellow

View all finish options on page 271.



Model 04505

Shown in Grey Nebula top with Cerulean edge and Black frame, with Flavors Mobile Chairs, Model 11855 and optional Charcoal Casters, Model 17577.

Optimize classroom space with Interchange Diamond Desks.

Interchange Diamond Desks allow great flexibility when it comes to creating compact pods of two, three and four students. The flexibility comes from the shape of the desktop. Its pie shape allows four students to work in a very compact area. Three students, even smaller. Two students can work almost side-by-side, facing or at an angle — whichever suits their activity.



Optional Backpack Hook Model 67638 \$ 8.00

Keeps floors tidy and backpacks handy.

Desks Interchange®

Shown in Asian Night top with Charcoal edge and Platinum frame with Plato Mobile Chairs in Fuchsia.



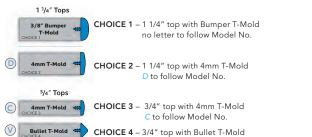
Interchange Two-Student Diamond Desk

This contemporary desk designed for collaborative learning classrooms provides sleek looks and solid functionality. Its large work surface provides ample space for two students and work of all kinds. Now available with Cascade standard width (SW) Tote Tray Kit.

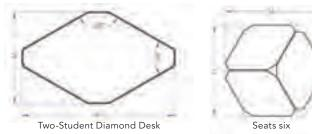
Model	Description	D"	W"	Н"	F.C.	Cube	Wt.	UPS	List Price
03081	Interchange Two-Student Diamond Desk	36	60	22-34	70	7.8	78		\$ 372.00
Optiona	I Accessories								
66013	Interchange SW (Standard Width) Tote Tray w/housing	16.8	13.5	4.48	70		10		\$ 88.00
66014	Interchange SW (Standard Width) housing only	16.8	13.5	4.48	70		8		\$ 68.00



Shown in Pewter Mesh top with Persian Blue edge and Platinum frame.



V to follow Model No.





Compact and contemporary.

Cascade® totes available on select Interchange desk models. Cascade standard width (SW) tote is available on Interchange 20x27, Curve, Sequence®, Interchange 3-2-1 LS, Mini Diamond, Diamond, Two-Student Diamond and Wing desks.



Interchange Wing Desk, Model 03095 Shown with optional Interchange SW Tote Tray with Housing Model 66013.

Model	Description
66013	Interchange SW (Standard

Model	Description	D"	W"	H"	F.C.	Cube	Wt.	UPS	List Price
66013	Interchange SW (Standard Width) Tote Tray w/housing	16.8	13.5	4.48	70		10		\$ 88.00
66014	Interchange SW (Standard Width) housing only	16.8	13.5	4.48	70		8		\$ 68.00
*66013 aı	nd 66014 totes are not available for 04083 Two-Student model or oth	er rectan	gle shape	es. See ch	art on pa	nge 229.			

Interchange Diamond Desks Have Top and Edge Choices

Interchange 20x27 Desk, Model 04080 Shown with optional Interchange SW Tote Tray with Housing Model 66013.



Interchange Diamond Desk, Model 03083 Shown with optional Interchange SW Tote Tray with Housing Model 66013.

Desks Interchange[®]



Interchange Sequence® Desk, Model 04089 Shown in Classic Linen top with Apple edge. Optional casters, Model 17577APL.



Interchange Curve Desk, Model 04090 Shown in New Age Oak top with Cerulean edge and Platinum frame.



Two-Student Open Front Desk, Model 04502 Shown in New Age Oak Top with Black edge and Black frame. Open front storage for two students included.



Interchange Single-Student Desk, Model 04080 Shown in High Rise top with Orange edge. Optional Interchange SW Tote Tray with Housing Model 66013. Optional Casters.



Interchange Two-Student Desk, Model 04083 Shown in Grey Nebula top with Black edge and Black frame. Shown with optional casters, Model 17576.



Single-Student Open Front Desk, Model 04500 Shown in Wild Cherry Top with Black edge and Black frame.



Interchange Student Desks

These contemporary desks provide both sleek looks and solid functionality. Their large work surfaces provide ample space for projects and work of all kinds. To add storage, specify a unit with an optional built-in Bookbox, or optional Cascade Tote Tray (66013). They are available in any of 14 standard laminate colors, 20 edge colors and Black or Platinum frame.

- Interchange Desks are made with your Chrome-plated lower legs of 16-gauge choice of bumper edge tops.
- Edge moldings resist wear, choices available (see chart, below). • Rugged powder coat surface on legs
- resists wear.

Model Descrip

Rectangle Stude 04080 Interch 04083 Interch 04089 Interch 04090 Interch **Optional Access**



66014 Interch Open Front Red

04500 Interch 04502 Interch *66013 and 6601

Interchange Desks Have Top and Edge Choices



CHOICE 1 – 1 1/4" top with Bumper T-Mold no letter to follow Model No.



CHOICE 2 – 1 1/4" top with 4mm T-Mold D to follow Model No.

Interchange Laminate Color Choice

 Asian Night 	Classic Linen	Palisades Oak	
Boardwalk Oak	High Rise	Flax Linen	
Pewter Mesh	Buka Bark	Mission Maple	

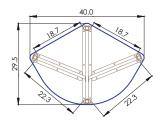
Interchange Edge Color Choice

Apple	Burgundy	Charcoal	٠
Black	Cerulean	Chocolate	•
Blueberry	Champagne	Clementine	
View all finish option	1s on page 271.		

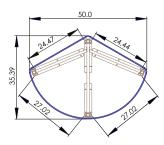
- steel resist scuffing.
- Sock-style glide caps add protection.
- 1" adjustable leveling glides provide stability on uneven floors.

ption	D"	w"	H"	F.C.	Cube	Wt.	UPS	List Price
lent Desks								
nange Single-Student Desk	20	27	22-34	70	1.1	44	*	\$ 278.00
hange Two-Student Desk*	20	48	22-34	70	2.4	74	*	\$ 333.00
nange Sequence® Desk	23	31	22-34	70	2.4	48	*	\$ 299.00
hange Curve Desk	21	29	22-34	70	2.4	48	*	\$ 288.00
ssories for 04080/04090/04089								
hange SW Tote Tray w/housing	16.8	13.5	4.48	70		10		\$ 88.00
hange SW housing only	16.8	13.5	4.48	70		8		\$ 68.00
ctangle Student Desks								
nange Single-Student Open Front Desk	20	27	22-32	70	1.3	37	*	\$ 340.00
nange Two-Student Open Front Desk	24	48	22-32	70	3.0	52	*	\$ 473.00
14 totes are not available for 04083 Tw	o-Stuc	lent m	odel					
			***********		***********		**********	

Desks Interchange[®]



Model 03002 Bottom View




Model 03011 Bottom View

Interchange 3-2-1 $Desk^{\circ}$

This versatile, contemporary table designed for collaborative learning provides sleek looks and solid functionality. The two-student desks can be arranged in many ways for both individual and group learning. Its work surface provides ample space for work of all kinds. Order it in any of 14 standard laminate colors, 20 edge colors and Black or Platinum frame.

- Durable desk top available in 1 1/4" or 3/4" thickness, with a high-pressure laminate surface.
- Edge moldings resist wear, choices available (see chart).
- Rugged powder coat surface on legs resists wear.
- Chrome-plated lower legs of 16-gauge steel resist scuffing.
- Sock-style glide caps add protection.
- 1" adjustable leveling glides provide stability on uneven floors.
- Adjustable table height in 1" increments

Model	Description	D"	w"	H"	F.C.	Cube	Wt.	UPS	List Price
03002*	Interchange 3-2-1 Desk	29.5	40	22-34	70	1.9	55	*	\$ 317.00
03011	Interchange 3-2-1 – LS Desk	35	50	22-34	70	2.4	67	**********	\$ 363.00
Optional	Accessories			**********				*******	
77159	Low Range Insert on glides	1.5	2.5	17-21			4	*	\$ 55.00
30925**	Interchange SW (Standard Width) Tote Tray w/housing	16.8	13.5		70		10		\$ 93.00
* For Pre-	K through grade 2 cooperative learning classrooms with 14	4"h chai	rs and	smalle	r.		•••••		
** Availab	ble for 03011 LS only.								

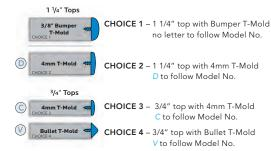


Combine three 3-2-1 Desks and create a six-student group

Combine two 3-2-1 Desks for four students to work together

Four students can work at a single 3-2-1 Desk

Interchange 3-2-1 Desks Have Top and Edge Choices



Low Range Insert



Model 77159-Interchange Low

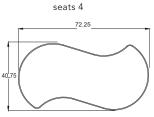
Range Inserts adjust from 17-21"h on glides or 20-24"h on 3" casters. These inserts are perfect for use in early childhood environments. Pair with popular items like the 3-2-1 desk and 12" Flavors chair. \$ 55.00 List



View all finish options on page 271.



Model 04154



Model 04155 seats 6

Interchange Squiggle Table

The Interchange Squiggle Table has an elegant curvilinear shape that when nested together create visually stimulating collaborative pods. These collaborative tables are a fun alternative to large rectangle tables when furnishing large spaces. Available in 14 laminate color choices, 20 edge color options and a Black or Platinum frame.

Model	Description	D	" T	N "	H"	F.C.	Cube	Wt.	List Price
04154	60"w Interchange Squiggle Table se	eats 4 students 3	0	60	22-34	70	3.7	106	\$ 595.00
04155	72"w Interchange Squiggle Table se	eats 6 students 4	1	72	22-34	70	5.4	125	\$ 695.00



Group of 3 Squiggle Tables



Group of 3 Squiggle Tables



Group of 4 Squiggle Tables



Interchange Cookie Table

Platinum frame.



www.smithsystem.com | 800.328.1061

VQuickShip



Model 04152 Shown in Boardwalk Oak top with Persian Blue edge and Platinum frame Shown with optional 17576 casters.

The versatile Cookie table is a fun shape that can be arranged in a variety of creative ways. Use a single Cookie table or join multiple together for a larger footprint collaborative space. Constructed with Interchange[®] durability featuring oval shaped legs that are adjustable from 22"-34" in 1 inch increments. Available in 14 laminate choices, 20 edge colors and a Black or



Model 04157 Shown in Pewter Mesh top with Cerulean edge. Shown with 3 optional Flavors Mobile Chairs.

Interchange Crescent Table

Create a dynamic workspace for groups of up to six students with Interchange Crescent Tables. These flexible contemporary tables provide both sleek looks and solid functionality and can be ordered in any of 14 laminate colors, 20 edge colors and Black or Platinum frame.

• Edge moldings resist wear, choices available (see chart, below).

resists wear.

- 1" adjustable leveling glides provide stability on uneven floors.
- Rugged powder coat surface on legs • Add casters for ease of mobility.
- 04157 3 seating positions. • Chrome-plated lower legs of 16-gauge
 - 04156 4 seating positions.

steel resist scuffing.

- Sock-style glide caps add protection.
- 5-leg table.

Model	Description		D"	w"	H"	F.C.	Cube	Wt.	UPS	List Price
04157	60"w Interchange Crescent Table	seats 3 students	30	60	22-34	70	3.7	90		\$ 599.00
04156	72"w Interchange Crescent Table	seats 4 students	36	72	22-34	70	6.0	155		\$ 699.00
Optiona	l Accessory									
17578 BL	A 3" Dual Wheel Caster Pack (set of	5 locking), BLACK.								\$ 95.00
17578	_ 3" Dual Wheel Caster Pack (set of	5 locking), COLOR*								\$ 120.00
*Model 1	7578 comes in your choice of Apple APL,	Cerulean CER, Charco	al <mark>CG</mark>	R, Ora	nge <mark>OR</mark>	G or P	latinum	PLT		



Model 04157

Shown in Pewter Mesh tops with Cerulean edges and Platinum frame. Shown with optional Flavors Mobile Chairs.

Interchange Crescent Tables Have Top and Edge Choices







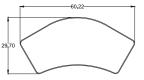
Interchange Laminate	Color Choice					Leg Color Choice
Asian Night	Classic Linen	Palisades Oak	New Age Oak	Grey Nebula		Black
Boardwalk Oak	High Rise	Flax Linen	Wild Cherry	French Pear		Platinum
Pewter Mesh	Buka Bark	Mission Maple	Fusion Maple			
Interchange Edge Colo	Burgundy		Forest Green	Mocha	Persian Blue	Red
Apple	 Burgunay 	Charcoal	Forest Green	 Wocha 	 Persian blue 	- Red
	A 1	Chocolate	Euchsia	Navy	Platinum	Yellow
 Black 	Cerulean	 Chocolate 	Fuchsia	• Navy		- reliow

View all finish options on page 271.

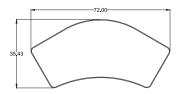


Model 04156 Shown in Pewter Mesh top with Black edge and Black frame. Shown with 4 optional Flavors Mobile Chairs.

Shown in New Age Oak top with Black edge and Black frame. Shown with optional Flavors Mobile Chairs,



Model 04157 Interchange 60" Crescent Table **3** Seating Positions



Model 04156 Interchange 72" Crescent Table 4 Seating Positions



Interchange Rectangle Activity Table

This sleek, contemporary desk provides solid functionality and matches the look of Interchange student desks. Order it in any of 14 standard laminate colors, 20 edge colors and Black or Platinum frame.

- Rugged frame of 1" x 2" 14-gauge steel tube cross supports welded to 16-gauge elliptical tubes.
- Unique telescoping elliptical tube leg of 16-gauge steel adjusts height in 1" increments.
- 14-gauge cross brace along the length of the table reinforces the strength of the table legs.
 *Please note: When ordering a power unit (p.104), it cannot be placed in the center of 24" deep, 30" deep and 36" deep models.

ADD CASTERS FOR MOBILITY

- Add easy mobility to Interchange tables with casters. Model 17576, \$76 List Price, 3" Black Caster Pack (4 Locking, Threaded Caster)
- High and low range inserts available. See page 121 to order.





20"d Interchange Table, Model 04085 Shown in Grey Nebula top with Black edge and Black frame. Shown with optional casters, Model 17576.



30"d Interchange Table, Model 04107 Shown in Buka Bark top with Black edge and Black frame.



42"d Interchange Table, Model 04116 Shown in New Age Oak top with Cerulean Blue edge and Platinum frame.



24"d Interchange Table, Model 04102 Shown in Flax Linen top with Persian Blue edge and Platinum frame.



36"d Interchange Table, Model 04112 Shown in Pewter Mesh top with Red edge and Platinum frame.



48"d Interchange Table, Model 04121 Shown in Palisades Oak top with Chocolate edge and Black frame.

Interchange Rectangle Activity Table

Model	Description		D"	w"	H"	F.C.	Cube	Wt.	UPS	List Price
20" Deep	Models									
04080	Interchange Activity Table	Rectangle	20	27	22-34	70	1.1	44	*	\$ 278.00
04081	Interchange Activity Table	Rectangle	20	30	22-34	70	1.3	49	*	\$ 288.00
04082	Interchange Activity Table	Rectangle	20	36	22-34	70	1.5	58	*	\$ 298.00
04083	Interchange Activity Table	Rectangle	20	48	22-34	70	2.0	74	*	\$ 333.00
04084	Interchange Activity Table	Rectangle	20	54	22-34	70	2.2	79		\$ 356.00
04085	Interchange Activity Table	Rectangle	20	60	22-34	70	2.5	84		\$ 395.00
04086	Interchange Activity Table	Rectangle	20	72	22-34	70	3.0	98		\$ 420.00
04087	Interchange Activity Table	Rectangle	20	90	22-34	70	3.7	114		\$ 530.00
24" Deep	Models									
04100	Interchange Activity Table	Rectangle	24	36	22-34	70	1.75	68	*	\$ 386.00
04101	Interchange Activity Table	Rectangle	24	48	22-34	70	2.3	82	*	\$ 432.00
04131	Interchange Activity Table	Rectangle	24	54	22-34	70	2.6	88		\$ 466.00
04102	Interchange Activity Table	Rectangle	24	60	22-34	70	2.9	92		\$ 486.00
04103	Interchange Activity Table	Rectangle	24	72	22-34	70	3.5	107		\$ 540.00
04104	Interchange Activity Table	Rectangle	24	90	22-34	70	4.4	122		\$ 596.00
30" Deep	Models									
04105	Interchange Activity Table	Rectangle	30	36	22-34	70	2.2	78	*	\$ 469.00
04106	Interchange Activity Table	Rectangle	30	48	22-34	70	2.9	92		\$ 490.00
04107	Interchange Activity Table	Rectangle	30	60	22-34	70	3.7	106		\$ 543.00
04108	Interchange Activity Table	Rectangle	30	72	22-34	70	4.4	122		\$ 601.00
04109	Interchange Activity Table	Rectangle	30	90	22-34	70	5.5	139		\$ 700.00
36" Deep l	Models									
04111	Interchange Activity Table	Rectangle	36	48	22-34	70	3.5	104		\$ 572.00
04112	Interchange Activity Table	Rectangle	36	60	22-34	70	4.4	120		\$ 594.00
04113	Interchange Activity Table	Rectangle	36	72	22-34	70	5.3	137		\$ 642.00
04114	Interchange Activity Table	Rectangle	36	90	22-34	70	6.6	160		\$ 754.00
42" Deep	Models									
04116	Interchange Activity Table	Rectangle	42	60	22-34	70	5.1	145		\$ 728.00
04117	Interchange Activity Table	Rectangle	42	72	22-34	70	6.1	165		\$ 802.00
04118	Interchange Activity Table	Rectangle	42	90	22-34	70	7.7	197		\$ 937.00
48" Deep	Models									
04121	Interchange Activity Table	Rectangle	48	60	22-34	70	5.8	161		\$ 791.00
04122	Interchange Activity Table	Rectangle	48	72	22-34	70	7.0	183		\$ 877.00
04123	Interchange Activity Table	Rectangle	48	90	22-34	70	8.8	217		\$ 1,021.00

Interchange Tables Have Top and Edge Choices



Asian Night	Classic Linen	Palisades Oak	New Age Oak	Grey Nebula		Black
Boardwalk Oak	High Rise	Flax Linen	Wild Cherry	French Pear		Platinum
Pewter Mesh	Buka Bark	Mission Maple	Fusion Maple			
nterchange Edge Colo	r Choice					
Interchange Edge Colo	•		Forest Green	Mocha	Persian Blue	Red
i nterchange Edge Colo Apple Black	r Choice Burgundy Cerulean	 Charcoal Chocolate 	 Forest Green Fuchsia 	MochaNavy	 Persian Blue Platinum 	 Red Yellow

View all finish options on page 271.

Model 04151 Shown in Butcher Block top and Platinum frame. Model Description 04151

Model 04103T Shown in Black Trespa TopLab Plus top and Platinum frame.

Interchange Butcher Block Table

CHEMICAL & FLAME RESISTAN

Interchange Science Table Trespa[®] TopLab[®] Plus

This sturdy, contemporary science table provides sleek looks and solid functionality. Its Trespa TopLab Plus work surface is designed for maximum durability. It is resistant to a large number of aggressive chemicals (as identified by SEFA and PSI) if cleaned within 24 hours. It is engineered for moisture and scratch resistance. The table provides ample space for projects of all kinds. Color choices: Black only Trespa TopLab Plus top; Platinum or Black frame.

Rectar

Model	Description		
24" Deep Models			
04101T	Interchange Scien	ce Table	Rectangle
04102T	Interchange Scien	ce Table	Rectangle
04103T	Interchange Scien	ce Table	Rectangle
04131T	Interchange Scien	ce Table	Rectangle
30" Deep Models			
04106T	Interchange Scien	ce Table	Rectangle
04107T	Interchange Scien	ce Table	Rectangle
04108T	Interchange Scien	ce Table	Rectangle
Trespa Color Choice		Frame Color Choi	ce
Black		🗣 Platinum 🏾	Black

www.smithsystem.com | 800.328.1061

Interchange 30x60 Butcher Block Table

This sturdy, 1 3/4" thick birchwood top provides solid functionality and a contemporary design aesthetic for science, art and maker environments. The table provides ample space for projects of all kinds.

- Table height adjusts 22" to 34" in 1" increments.
- 1" adjustable leveling glides provide stability on uneven floors
- · Color choices: Platinum or Black frame.

	D"	w"	H"	F.C.	Cube	Wt.	UPS	List Price
ngle	30	60	22-34	70		112		\$ 1,038.00
					10			
					0			
		1.1						
		1		2				
		1		16	the second second	-		
				2.2	1	-	k	
		1	1	10		1	/	
			1		1			
		-	Ľ		1			
				-				
		All Inter	rchange t	ables co	ome stan	dard wit	th 🥄	
			ally supp					
		can trus	st will star	nd up to	o today's	classroc	om.	

D"	W"	H"	F.C.	Cube	Wt.	UPS	List Price
24	48	22-34	70	2.7	112		\$ 1,153.00
24	60	22-34	70	3.3	122		\$ 1,382.00
24	72	22-34	70	4.0	137		\$ 1,610.00
24	54	22-34	70	3.0	118		\$ 1,275.00
30	48	22-34	70	3.3	122		\$ 1,386.00
30	60	22-34	70	4.2	136	*****************	\$ 1,656.00
30	72	22-34	70	4.9	152		\$ 1,932.00
		••••••				••••••	

Tables Interchange[®]



Interchange Activity Table

These contemporary tables provide both sleek looks and solid functionality. Their large work surfaces provide ample space for projects and work of all kinds. Their look matches that of Interchange student desks. Choose from 14 standard laminate colors, 20 edge colors and Black or Platinum frame.

- Rugged frame of 1"x 2" 14-gauge steel tube cross supports welded to 16-gauge elliptical tubes.
- Unique telescoping elliptical tube leg of 16-gauge steel adjusts height in 1" increments.

• 14-gauge cross brace along the length of the table reinforces the strength of the table legs.

*Please note: When ordering a power unit (p.94), it cannot be placed in the center of this table.

Model	Description		D"	w"	H"	F.C.	Cube	Wt.	UPS	List Price
04110	Interchange Activity Table	Square	36	36	22-34	70	3.0	85		\$ 496.00
04115	Interchange Activity Table	Square	42	42	22-34	70	4.0	106		\$ 623.00
04119	Interchange Activity Table	Square	48	48	22-34	70	5.0	133		\$ 672.00
04124	Interchange Activity Table	Round	42'	dia.	22-34	70	2.3	88		\$ 563.00
04125	Interchange Activity Table	Round	48'	'dia.	22-34	70	2.6	100		\$ 611.00
04126	Interchange Activity Table	Round	60'	'dia.	22-34	70	3.0	150		\$ 816.00
04127	Interchange Activity Table	Trapezoid	30	60	22-34	70	2.9	92		\$ 532.00
04128	Interchange Activity Table	Half Moon	36	72	22-34	70	4.5	104		\$ 639.00
04129	Interchange Activity Table	Contour	36	72	22-34	70	4.5	124		\$ 652.00
04130	Interchange Activity Table	Kidney	48	72	22-34	70	6.0	151		\$ 869.00
04132	Interchange Activity Table	Flower	60'	'dia.	22-34	70	6.0	151		\$ 816.00
04158	Interchange Activity Table	Racetrack	36	72	22-34	70	4.5	122		\$ 675.00
04159	Interchange Activity Table	Peanut	36	72	22-34	70	4.5	114		\$ 675.00

Interchange Racetrack

Shown in Mission Maple top with Cerulean 4mm edge and Platinum frame. Equipped with optional 3" casters, Model 17576.



Interchange Square Shown in New Age Oak top with Clementine edge and Platinum frame.


Interchange Round Shown in Grey Nebula top with Platinum edge and Platinum frame.



Interchange Trapezoid Shown in Grey Nebula top, Red edge and Platinum frame.



Interchange Tables Have Top and Edge Choices



Asian Night	Classic Linen	Palisades Oak	
Boardwalk Oak	High Rise	Flax Linen	
Pewter Mesh	Buka Bark	Mission Maple	

Interchange Edge Color Choice Apple Burgundy Charcoal Black Cerulean Chocolate Blueberry Champagne Clementine View all finish options on page 271.

www.smithsystem.com | 800.328.1061

Interchange Peanut Shown in Classic Linen top with Platinum edge and frame. Equipped with optional 3" casters, Model 17576.

Interchange Kidney Shown in Grey Nebula top with Blueberry edge and Platinum frame.


Interchange Contour Shown in New Age Oak top with Mint edge and Platinum frame.

Interchange Flower Shown in Flax Linen top with Apple edge and Platinum frame.



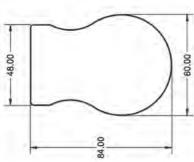
Low Range Insert

Model 77159 — Interchange Low Range Inserts adjust from 17-21"h. These inserts are perfect for use in early childhood environments. Pair with popular items like the 3-2-1 desk and 12" Flavors chair. \$ 55.00 List



Multimedia Tables Interchange®





Model 04163

Shown in Pewter Mesh top with Persian Blue edge and Black frame. Shown with optional Plato Stools, optional TV Mount, Model 17354 and optional High Range Inserts, Model 77158.

Interchange Engage Multimedia Table

Features a unique curvilinear shape, providing clear sightlines for individuals viewing the monitor, participating in distance learning or engaged in group discussions or presentations. It comfortably accommodates two along each side and two at the head of the table.

Model	Description		D"	w"	H"	F.C.	Cube	Wt.	UPS	List Price
04133	Interchange Engage Multimedia Table	No Power	84	60	22-34	70	6.5	199		\$ 1,295.00
04163	Interchange Engage Multimedia Table	4 Power & 8 USB	84	60	22-34	70	6.5	199		\$ 1,995.00
04164	Interchange Engage Multimedia Table	8 Power	84	60	22-34	70	6.5	199		\$ 1,995.00
04165	Interchange Engage Multimedia Table	6 Power & 4 USB	84	60	22-34	70	6.5	199		\$ 1,995.00
Option	al Accessory									
	TV Mount		22		10	70		26		\$ 495.00
	M" to table model number when ordering m									
Note: T	he tables on these pages are oversized and	leave factory with extra pac	kaaina.	Call for	shippina v	veiahts.				*****



Make your Multimedia table stand out.

Interchange High Range Inserts adjust from 30-42"h, taking Interchange Multimedia tables to standing height. These inserts are available for any Interchange table with four legs and a depth of over 30."

Model	Description	D"	w"	H"	F.C.	Cube	Wt.	UPS	List Price
77158	Interchange High Range Inserts	13	32	30-42	70		38		\$ 95.00



Half Boat Multimedia Table

When used alone, this sleek contemporary desk promotes interaction by allowing eye contact with all at the table. It's also great for distance learning labs when a monitor is placed at one end. Combine two for large group work. Order it in any of 14 standard laminate colors, 20 edge colors, and Black or Platinum frame. High range leg insert available.

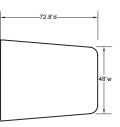
alf Boat Multimedia Table	No Power								
		72.8	48-60	22-34	70	9	193		\$ 1,125.00
alf Boat Multimedia Table	4 Power & 8 USB	72.8	48-60	22-34	70	9	193		\$ 1,825.00
alf Boat Multimedia Table	8 Power	72.8	48-60	22-34	70	9	193		\$ 1,825.00
alf Boat Multimedia Table	6 Power & 4 USB	72.8	48-60	22-34	70	9	193		\$ 1,825.00
essory									
V Mount	32-50" Monitors/TVs	22	14	10	70		26		\$ 495.00
									••••••
	alf Boat Multimedia Table alf Boat Multimedia Table essory V Mount able model number when ordering les on these pages are oversized an	alf Boat Multimedia Table 8 Power alf Boat Multimedia Table 6 Power & 4 USB essory V Mount 32-50" Monitors/TVs able model number when ordering mount 17354. Mount will be les on these pages are oversized and leave factory with extra p	alf Boat Multimedia Table 8 Power 72.8 alf Boat Multimedia Table 6 Power & 4 USB 72.8 essory V Mount 32-50" Monitors/TVs 22 able model number when ordering mount 17354. Mount will be centered les on these pages are oversized and leave factory with extra packaging.	alf Boat Multimedia Table 8 Power 72.8 48-60 alf Boat Multimedia Table 6 Power & 4 USB 72.8 48-60 essory 48-60 32-50" Monitors/TVs 22 14 when ordering mount 17354. Mount will be centered. 14 14 14 als on these pages are oversized and leave factory with extra packaging. Call for sh 14 14	alf Boat Multimedia Table 8 Power 72.8 48-60 22-34 alf Boat Multimedia Table 6 Power & 4 USB 72.8 48-60 22-34 essory V Mount 32-50" Monitors/TVs 22 14 10 able model number when ordering mount 17354. Mount will be centered. Is on these pages are oversized and leave factory with extra packaging. Call for shipping w	alf Boat Multimedia Table8 Power72.848-6022-3470alf Boat Multimedia Table6 Power & 4 USB72.848-6022-3470essoryV Mount32-50" Monitors/TVs22141070able model number when ordering mount 17354. Mount will be centered.les on these pages are oversized and leave factory with extra packaging. Call for shipping weights.	alf Boat Multimedia Table8 Power72.848-6022-34709alf Boat Multimedia Table6 Power & 4 USB72.848-6022-34709essoryV Mount32-50" Monitors/TVs22141070able model number when ordering mount 17354. Mount will be centered.les on these pages are oversized and leave factory with extra packaging. Call for shipping weights.	alf Boat Multimedia Table8 Power72.848-6022-34709193alf Boat Multimedia Table6 Power & 4 USB72.848-6022-34709193essoryV Mount32-50" Monitors/TVs2214107026able model number when ordering mount 17354. Mount will be centered.les on these pages are oversized and leave factory with extra packaging. Call for shipping weights.	alf Boat Multimedia Table8 Power72.848-6022-34709193alf Boat Multimedia Table6 Power & 4 USB72.848-6022-34709193essoryV Mount32-50" Monitors/TVs2214107026able model number when ordering mount 17354. Mount will be centered.



Rectangle Multimedia Table

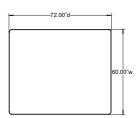
This spacious rectangular table with sleek contemporary looks provides generous workspaces with the option of integrated power and USB, conveniently located on the work surface. Order it in any of 14 standard laminate colors, 20 edge colors and Black or Platinum frame. High range leg insert available.

Model	Description		D"	w"	H"	F.C.	Cube	Wt.	UPS	List Price
04146	Rectangle Multimedia Table	No Power	72	60	22-34	70	10	217		\$ 1,125.00
04147	Rectangle Multimedia Table	4 Power & 8 USB	72	60	22-34	70	10	217		\$ 1,825.00
04148	Rectangle Multimedia Table	8 Power	72	60	22-34	70	10	217		\$ 1,825.00
04149	Rectangle Multimedia Table	6 Power & 4 USB	72	60	22-34	70	10	217		\$ 1,825.00
Optional	Accessory									
17354	TV Mount	32-50" Monitors/TVs	22	14	10	70		26		\$ 495.00
*Add "M	" to table model number when orde	ring mount 17354. Mount will b	e centered							
Note: The	e tables on these pages are oversize	d and leave factory with extra p	oackaging.	Call for :	shipping w	veights.				



Model 04236

Shown in New Age Oak top with Platinum edge and Platinum frame. Shown with optional Flavors Chairs in Charcoal and optional TV Mount, Model 17354.

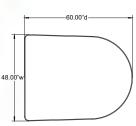


Model 04147

Shown in Asian Night top with Yellow edge and Platinum frame. Shown with Groove® Adjustable Chairs, Model 33841.

Multimedia Tables Interchange®





Model 04160

Shown in Mission Maple top with Platinum edge and Platinum frame. Shown with optional TV Mount, Model 17354.



Medium Multimedia Table

Designed to accommodate three to four students in a compact area, this table with sleek contemporary looks can be used for small group work or distance learning. It also offers the option of integrated power and USB connectivity, conveniently located on the work surface. Order it in any of 14 standard laminate colors, 20 edge colors, and Black or Platinum frame.

Make it mobile with casters Order Model 17576 \$ 76.00 List

Model	Description		D"	W"	H"	F.C.	Cube	Wt.	UPS	List Price
04160	Medium Multimedia Table	No Power	60	44-48	22-34	70	5.8	153		\$ 749.00
04161	Medium Multimedia Table	2 Power & 4 USB	60	44-48	22-34	70	5.8	153		\$ 1,099.00
04162	Medium Multimedia Table	4 Power	60	44-48	22-34	70	5.8	153		\$ 1,099.00
Optiona	l Accessory									
17354	TV Mount		22	14	10	70		26		\$ 495.00
*Add "M	" to table model number when or	dering mount 17354. Mount w	ill be cente	red.						



Large Monitor Mount

The large monitor table mount allows 32–50" monitors or TVs to be easily mounted to a table for use in conferences, displays or presentations. Great for multimedia tables. This mount bolts to the table top for a sturdy long lasting presentation aide. Mount is adjustable in height to allow a variety of monitor sizes. Accommodates VESA mounting, 100mm x 100mm to 400mm x 200mm, and 100 lb. max weight. Also comes with a keyed lock for security. Available in Platinum only.

Model	Description		D"	w"	H"	F.C.	Cube	Wt.	UPS	List Price
17354	TV Mount	32-50" Monitors/TVs	22	14	10	70		26		\$ 495.00
*Add "N	/l" to table model	number when ordering mount 17	7354. Ma	ount will	be cente	red.				



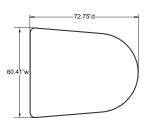
Large Round End Multimedia Table

Features lines that flare, providing clear sightlines for individuals viewing the monitor, participating in distance learning or engaging in group discussions or presentations. It comfortably accommodates two along each side and two at the head of the table. High range leg insert available. See page 121 for ordering information.

Model	Description		D"	w"	H"	F.C.	Cube	Wt.	UPS	List Price
04137	Round End Multimedia Table	No Power	72.75	60.5	22-34			170		\$ 1,095.00
04138	Round End Multimedia Table	4 Power & 8 USB	72.75	60.5	22-34			170		\$ 1,795.00
04139	Round End Multimedia Table	8 Power	72.75	60.5	22-34			170		\$ 1,795.00
04140	Round End Multimedia Table	6 Power & 4 USB	72.75	60.5	22-34			170		\$ 1,795.00
Optiona	l Accessory									
17354	TV Mount	32-50" Monitors/TVs	22	14	10	70		26		\$ 495.00
	" to table model number when orde									
	e tables on these pages are oversize									


 Asian Night 	Classic Linen	Palisades Oak
Boardwalk Oak	High Rise	Flax Linen
Pewter Mesh	Buka Bark	Mission Maple
Interchange Edge Color	Choice	
Interchange Edge Color Apple	• Choice • Burgundy	Charcoal
0 0	-	

View all finish options on page 271.



Model 04138

Shown in Pewter Mesh top with Charcoal edge and Platinum frame. Shown with TV Mount, Model 17354 and 2, Flat Surface Power Module, Model 017086 SLV 2 Power, 4 USB Ports.



Accessories Interchange®



This symbol indicates you can add power to select tables.

You will find the "ADD POWER" logo throughout this (UL) catalog. It signifies which Smith System tables are compatible with our power units.

When ordering, please submit a drawing with your order to indicate the desired positioning of the power unit on the work surface. All power accessories are special order, a custom feature per table and are non-returnable. For more information call 800.328.1061.



Flat Power Module

Shown, Model 017098 SLV 1 power, 1 Twin USB port

Model	Description	D"	w"	H"	UPS	List Price
017098 SLV	1 power, 1 Twin USB port				*	\$ 260.00
017097 SLV	2 power				*	\$ 175.00



Soft Touch Dome **Power Module** Shown, Model 017079 BLA 2 power, 1 Twin USB port, 1 power cord

Model	Description	D"	W"	H"	UPS	List Price
017079 BLA	A 2 power, 1 Twin USB port				*	\$ 245.00
017078 BLA	A 3 power				*	\$ 160.00



Clamp-On Power Module

4 plug power outlet with 15 ft cord

Model	Description	D"	w"	H"	UPS	List Price
17107	4 power	2.8	6.6	3.3	*	\$ 375.00
•••••					••••••	



Surface Power Module

Shown, Model 017093 SLV 4 power

Model	Description	D"	W"	H"	UPS	List Price
017093 SLV	4 power	3	8	.11	*	\$ 350.00
017086 SLV	2 power, 4 USB	3	8	.11	*	\$ 350.00



Retractable Power Module

Shown, Model 017085 SLV 2 power, 2 Twin USB ports

Model	Description	D"	w"	H"	UPS	List Price
017085 SLV	2 power, 4 USB	4.43	8.25	1.34	*	\$ 495.00
017092 SLV	4 power	4.43	8.25	1.34	*	\$ 495.00



Retractable Mini Power Module

2 power

Model	Description	D"	w"	H"	UPS	List Price
017091 SLV	2 power	3.7	3.7	1.17	*	\$ 250.00





Structural framing makes this desk more solid now and in the future.

Mobile furniture needs the reinforcement of structural framing.



Interchange Rectangle Modesty Panel

Designed to complement tables in the Interchange and Planner lines. Order it in any of the 14 standard laminate colors, 20 edge colors.

Model	Description
17201	Modesty Panel for 36"w table
17202	Modesty Panel for 48"w table
17203	Modesty Panel for 60"w table
17204	Modesty Panel for 72"w table
17205	Modesty Panel for 90"w table



3" Interchange Casters

pack of 4 Locking Wheels.

Model	Description	D"	w"	H"	F.C.	CUBE	WT.	UPS	List Price
17576	3" Mobile Interchange Caster/Threaded (4 locking) – BLACK	3			70	0.1	5	*	\$ 76.00
Casters availabl	e in Black or Platinum Cap. Wheels are Black.								
17577	3" Mobile Interchange Caster/Threaded (4 locking) – choose from 5 COLORS	3			70	0.1	5	*	\$96.00
Casters availabl	e in Black or Platinum Cap. Wheels are your choice of Apple APL, Cerulean CER, Ch	arcoal <mark>C</mark>	GR, Oran	ge <mark>ORG</mark>	or Platin	um <mark>PLT</mark> .			



Interchange High Range Inserts adjust from 30-42"h. These inserts are perfect for Multimedia tables and any 4-leg table with a depth of over 30". Interchange Low Range Inserts adjust from 17-21"h on glides. These inserts are perfect for use in early childhood environments.

Model	Description	D"	w"	H"	F.C.	CUBE	WT.	UPS	List Price
77158	Interchange High Range Inserts	1.5	2.5	30-42	70		38	*	\$ 95.00
77159	Interchange Low Range Inserts	1.5	2.5	17-21	70		4	*	\$ 55.00







Reinforced to support heavy projects without bowing.



The larger the work surface, the greater the need for structural framing.

D"	W"	H"	F.C.	CUBE	WT.	UPS	List Price
			70		18	*	\$ 102.00
			70		24	*	\$ 119.00
			70		30	*	\$ 135.00
			70		36		\$ 154.00
			70		44		\$ 187.00

Add easy mobility to Interchange Tables with casters. End Cap available in

Platinum or Black. Wheels, for Black order 17576, for colors, order 17577 _ _ _,

Interchange High and Low Range Inserts

Tables Elemental®

Customizable colors and surfaces that are anything but basic.



5-Star



Engage Trapezoid



Sprocket



Crescent





Engage Square

Moon





Engage Rectangle

Nest & Fold

Elemental simplicity.

The Elemental line comes with a variety of fun shapes. Mix up your collaborative spaces with stars, trapezoids, squares, moons, sprockets and interlocking Yin-Yang designs.

A surface with a depth of possibilities.

The Elemental line is a great surface to be certain. But it's what's below that really counts. Customize your shape with a full selection of adjustable legs and casters for a fun and modern upgrade to your space. And as with every product from Smith System, Elemental tables are built to stand up to any classroom activity or experiment.

Let your colors fly.

Now, every facet of the Elemental line is another opportunity to demonstrate school pride or just add some variety to your classroom color scheme. Mix and match surfaces, legs and casters for a limitless mix of fun and funky possibilities.



Colored casters and matching colored leg sets See page 141 for more information.



Tables Elemental®

Sprocket Table

Model ELSPRKANGAAPLEC

Shown with Asian Night top with Apple edge. Also shown with Apple Fixed Height for Caster legset (EC) paired with Apple colored 17599 APL 6-pack casters.

Engage Trapezoid Table



Model ELENTRGNBUCGREC Shown with Grey Nebula top with Orange edge. Also shown with Charcoal Fixed Height for Caster legset (EC) paired with Orange colored 17577 ORG casters.

5-Star 60" Table



Model EL5S60GNBBCEREC Shown with Grey Nebula top with Black edge. Also shown with Cerulean Fixed Height for Caster legset (EC) paired with Cerulean colored 17578 CER 5-pack casters.

Elemental Activity Tables

It's not all just colors and shapes on the Elemental line. Leg and caster options provide even more versatility. Elemental Tables come with four leg choices: fixed height with glides (EG), fixed height with caster (EC), adjustable height (EA) or low-range adjustable with glides (EL). Adjustable height leg (EA) adjust from 21.5" to 35.5" with casters. Low range (EL) adjusts from 13.5" to 19.5" with casters.

Elemental Sprocket

Model		Description	Leg Type	Leg #	D"	w"	H"	F.C.	Cube	WT.	UPS	List Price
Sprocket Mo	dels											
ELSPRK	EG	Sprocket Table	Fixed Height	6 Legs	59.25	67	30	70	3.7	116.5		\$ 899.00
ELSPRK	EC*	Sprocket Table	Fixed Height for Caster	6 Legs	59.25	67	27**	70	3.6	120.5		\$ 899.00
ELSPRK	EA	Sprocket Table	Adjustable Height	6 Legs	59.25	67	19-33	70	4.2	119.5		\$ 899.00
ELSPRK	EL	Sprocket Table	Low Range Adjustable	6 Legs	59.25	67	11-17	70	4.2	118.5		\$ 899.00

Elemental 5-Star

Model		Description	Leg Type	Leg #	D" W"	H"	F.C.	Cube	WT. UPS	List Price
5-Star Mode	ls									
EL5S48	EG	5-Star Table (k-5)	Fixed Height	5 Legs	48"dia.	30	70	2.6	67	\$ 599.00
EL5S48	EC*	5-Star Table (k-5)	Fixed Height for Caster	5 Legs	48"dia.	27**	70	2.6	71	\$ 599.00
EL5S48	EA	5-Star Table (k-5)	Adjustable Height	5 Legs	48"dia.	19-33	70	2.6	70	\$ 599.00
EL5S48	EL	5-Star Table (k-5)	Adjustable Height	5 Legs	48"dia.	11-17	70	2.6	69	\$ 599.00
EL5S60	EG	5-Star Table	Fixed Height	5 Legs	60"dia.	30	70	3.9	95	\$ 779.00
EL5S60	EC*	5-Star Table	Fixed Height for Caster	5 Legs	60"dia.	27**	70	3.9	99	\$ 779.00
EL5S60	EA	5-Star Table	Adjustable Height	5 Legs	60"dia.	19-33	70	3.9	98	\$ 779.00
EL5S60	EL	5-Star Table	Low Range Adjustable	5 Legs	60"dia.	11-17	70	3.9	97	\$ 779.00
* REMINDER:	5-star 5-le	g table requires 17578 5	-pack casters, sold separately,	see page 1	41 to order.		**	3" Cas	ters make tak	ole height 30".

Elemental 6-Star

Model		Description	Leg Type	Leg #	D" W"	H"	F.C.	Cube	WT.	UPS List P
6-Star Mode										
		6-Star Table	Fixed Height	6 Legs	60"dia.					\$ 89
EL6S60	EC*	6-Star Table	Fixed Height for Caster	6 Legs	60"dia.	27**	70	4.2	120.5	\$ 89
		6-Star Table	Adjustable Height	6 Legs	60"dia.	19-33	70	4.2	119.5	\$ 89
		6-Star Table	Low Range Adjustable	6 Legs	60"dia.	11-17	70	4.2	118.5	\$ 89

Elemental Engage Transzoid

	Model		Descri	ption		Le	eg Type	Leg #	D"	w"	H"	F.C.	Cube	WT.	UPS	List Price
	Engage Trapez	oid Mod	els													
	ELENTR	EG	Engag	e Trapezo	oid Fi	ixed Heig	ght	4 Legs	30	60	30	70	2.3	70		\$ 429.00
	ELENTR	EC*	Engag	e Trapezo	oid Fi	ixed Heig	ght for Caster	4 Legs	30	60	27**	70	2.3	74		\$ 429.00
	ELENTR	EA	Engag	e Trapezo	oid Ao	djustabl	e Height	4 Legs	30	60	19-33	70	2.3	73		\$ 429.00
	ELENTR	EL	Engag	e Trapezo	oid Lo	ow Rang	e Adjustable	4 Legs	30	60	11-17	70	2.3	72		\$ 429.00
	* REMINDER: Ca	asters sol	d separa	ately, see	page 141 to	o order.						**	3" Cas	ters m	ake tabl	e height 30'
1 ¼" TOP /8" Bumper T-Mold 🖛 E mm T-Mold 🖛	Choose			10	11 12		4. 15									





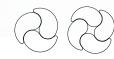
EL leg available in Platinum only

Tables Elemental[®]

Yin Yang Table



Models ELYNYGCLNSCEREC Shown with Classic Linen top with Cerulean and Orange accent colors.





Moon Table

Shown with Classic Linen top with Apple edge. Charcoal Fixed Height for Caster legset (EC) paired with Apple colored 17577 APL casters.

Elemental Yin Yang

Model		Description	Leg Type	Leg #	D"	w"	H"	F.C.	Cube	WT.	UPS	List Price
Yin Yang Moo	dels											
	EG	Yin Yang Table	Fixed Height	4 Legs	64	54	30	70	4.2	90.5		\$ 669.00
	EC*	Yin Yang Table	Fixed Height for Caster	4 Legs	64	54	27**	70	4.2	94.5		\$ 669.00
ELYNYG	EA	Yin Yang Table	Adjustable Height	4 Legs	64	54	19-33	70	4.2	93.5		\$ 669.00
ELYNYG	EL	Yin Yang Table	Low Range Adjustable	4 Legs	64	54	11-17	70	4.2	92.5	***********	\$ 669.00
	Casters sold s	separately, see page 141	to order.			•••••						le height 30'

Elemental Moon

Moon Models												
	EG	Moon Table	Fixed Height	4 Legs			30			80		\$ 619.0
ELMOON	EC*	Moon Table	Fixed Height for Caster	4 Legs	60	41	27**	70	2.7	84		\$ 619.0
ELMOON	EA	Moon Table	Adjustable Height	4 Legs	60	41	19-33	70	2.7	83		\$ 619.0
	EL	Moon Table	Low Range Adjustable	4 Legs							•••••	\$ 619.0

Elemental Laminate Color Choice Tops Available in 1 1/4" only.

Apple APL	Cerulean CER	• Charcoal CGR	Orange ORG	Platinum PLT * EL	. leg available in Platinun	n only.
Elemental Leg Color Choic	e					
Blueberry C	Champagne O	Clementine E	Mint H	Orange U	• Purple K	
Black B	Cerulean S	Chocolate Q	Fuchsia G	Navy I	Platinum P	Yellow N
Apple A	Burgundy D	• Charcoal R	Forest Green F	Mocha T	Persian Blue J	Red L
Elemental Edge Color Choi	ce					
Boardwalk Oak BWK	Classic Linen CLN	Buka Bark BBK	Flax Linen FLL	New Age Oak NEW	Fusion Maple MAP	• French Pear FRP
Asian Night ANG	Pewter Mesh PEW	High Rise HRE	Palisades Oak PSO	Mission Maple MIM	Wild Cherry CHE	Grey Nebula GNI

Engage 30x72" Rectangle



Model EL37ERBBKBCGREC

Shown with Buka Bark top with Black edge. Also shown with Charcoal Fixed Height for Caster legset (EC) paired with Charcoal colored 17577CGR casters.

Elemental Engage Rectangles

G En C* En	g e' Models ngage Rectangle ngage Rectangle	Fixed Height Fixed Height for Caster	4 Legs	30	60	30	70	2.3	75		\$ 429.00
C* En				30	60	30	70	2.3	75		\$ 429.00
	ngage Rectangle	Fixed Height for Caster		**********							
A En		-	4 Legs	30	60	27**	70	2.3	79		\$ 429.00
	ngage Rectangle	Adjustable Height	4 Legs	30	60	19-33	70	2.3	78		\$ 429.00
L En	ngage Rectangle	Low Range Adjustable	4 Legs	30	60	11-17	70	2.3	77		\$ 429.00
G En	ngage Rectangle	Fixed Height	4 Legs	30	72	30	70	2.6	94		\$ 449.00
C* En	ngage Rectangle	Fixed Height for Caster	4 Legs	30	72	27**	70	2.6	98		\$ 449.00
A En	ngage Rectangle	Adjustable Height	4 Legs	30	72	19-33	70	2.6	97		\$ 449.00
_ En	ngage Rectangle	Low Range Adjustable	4 Legs	30	72	11-17	70	2.6	96		\$ 449.00
	G Er C* Er A Er L Er	G Engage Rectangle C* Engage Rectangle A Engage Rectangle EL Engage Rectangle	IG Engage Rectangle Fixed Height IC* Engage Rectangle Fixed Height for Caster IA Engage Rectangle Adjustable Height	G Engage Rectangle Fixed Height 4 Legs C* Engage Rectangle Fixed Height for Caster 4 Legs A Engage Rectangle Adjustable Height 4 Legs EL Engage Rectangle Low Range Adjustable 4 Legs	G Engage Rectangle Fixed Height 4 Legs 30 C* Engage Rectangle Fixed Height for Caster 4 Legs 30 CA Engage Rectangle Adjustable Height 4 Legs 30 CL Engage Rectangle Low Range Adjustable 4 Legs 30	G Engage Rectangle Fixed Height 4 Legs 30 72 C* Engage Rectangle Fixed Height for Caster 4 Legs 30 72 CA Engage Rectangle Adjustable Height 4 Legs 30 72 CA Engage Rectangle Low Range Adjustable 4 Legs 30 72	G Engage Rectangle Fixed Height 4 Legs 30 72 30 CC* Engage Rectangle Fixed Height for Caster 4 Legs 30 72 27" EA Engage Rectangle Adjustable Height 4 Legs 30 72 19-33 EL Engage Rectangle Low Range Adjustable 4 Legs 30 72 11-17	GGEngage RectangleFixed Height4 Legs30723070C*Engage RectangleFixed Height for Caster4 Legs307227**70CAEngage RectangleAdjustable Height4 Legs307219-3370CLEngage RectangleLow Range Adjustable4 Legs307211-1770	GGEngage RectangleFixed Height4 Legs307230702.6C*Engage RectangleFixed Height for Caster4 Legs307227**702.6CAEngage RectangleAdjustable Height4 Legs307219-33702.6CLEngage RectangleLow Range Adjustable4 Legs307211-17702.6	GGEngage RectangleFixed Height4 Legs307230702.694C*Engage RectangleFixed Height for Caster4 Legs307227**702.698CAEngage RectangleAdjustable Height4 Legs307219-33702.697CLEngage RectangleLow Range Adjustable4 Legs307211-17702.696	GGEngage RectangleFixed Height4 Legs307230702.694C*Engage RectangleFixed Height for Caster4 Legs307227**702.698CAEngage RectangleAdjustable Height4 Legs307219-33702.697CLEngage RectangleLow Range Adjustable4 Legs307211-17702.696

Elemental Engage Square

Model		Description	Leg Type	Leg #	D"	w"	H"	F.C.	Cube	WT. UPS	List Price
Square 'Enga	age' Mode	ls									
EL42ES	EG	Square Table	Fixed Height	4 Legs	42	42	30	70	2.3	92	\$ 499.00
EL42ES	EC*	Square Table	Fixed Height for Caster	4 Legs	42	42	27**	70	2.3	96	\$ 499.00
EL42ES	EA	Square Table	Adjustable Height	4 Legs	42	42	19-33	70	2.3	95	\$ 499.00
EL42ES	EL	Square Table	Low Range Adjustable	4 Legs	42	42	11-17	70	2.3	94	\$ 499.00
EL48ES	EG	Square Table	Fixed Height	4 Legs	48	48	30	70	2.6	102.5	\$ 549.00
EL48ES	EC*	Square Table	Fixed Height for Caster	4 Legs	48	48	27**	70	2.6	106.5	\$ 549.00
EL48ES	EA	Square Table	Adjustable Height	4 Legs	48	48	19-33	70	2.6	105.5	\$ 549.00
EL48ES	EL	Square Table	Low Range Adjustable	4 Legs	48	48	11-17	70	2.6	104.5	\$ 549.00
* REMINDER:	Casters so	ld separately, see pag	ge 141 to order.					*	*3" Ca	sters make tal	ole height 30"



Engage 48" Square



Model EL48ESGNBSPLTEC

Shown with Grey Nebula top with Cerulean edge. Also shown with Platinum Fixed Height for Caster legset (EC) paired with Cerulean colored 17577CER casters.

_ _



Pick Leg Style Fixed height with Glide (EG) leg set is standard. See page 141 to order optional leg sets.



Add colored casters See page 141 to order.

Tables Elemental[®]

60" Crescent



Model EL60CRANGAAPLEC

Shown with Asian Night top with Apple edge. Apple Fixed Height for Caster legset (EC) paired with Black 17578 casters & Groove® Mobile Chairs.



Model EL60CR 3 seating positions.

Elemental Crescents

	Description	Leg Type	Leg #	D"	w"	H"	F.C.	Cube	WT. UI	PS List Price
els										
EG	60" Crescent Table	Fixed Height	5 Legs	30	60	30	70	2.6	84	\$ 599.00
EC*	60" Crescent Table	Fixed Height for Caster	5 Legs	30	60	27**	70	2.6	79	\$ 599.00
EA	60" Crescent Table	Adjustable Height	5 Legs	30	60	19-33	70	2.6	86	\$ 599.00
EL	60" Crescent Table	Low Range Adjustable	5 Legs	30	60	11-17	70	2.6	85	\$ 599.00
EG	72" Crescent Table	Fixed Height	5 Legs	36	72	30	70	3.9	104	\$ 699.00
EC*	72" Crescent Table	Fixed Height for Caster	5 Legs	36	72	27**	70	3.9	99	\$ 699.00
EA	72" Crescent Table	Adjustable Height	5 Legs	36	72	19-33	70	3.9	106	\$ 699.00
EL	72" Crescent Table	Low Range Adjustable	5 Legs	36	72	11-17	70	3.9	105	\$ 699.00
	EG EC* EA EL EG EC* EC*	Is EG 60" Crescent Table _EC* 60" Crescent Table _EA 60" Crescent Table _EL 60" Crescent Table _EG 72" Crescent Table _EC* 72" Crescent Table _EC* 72" Crescent Table _EA 72" Crescent Table	Is EG 60" Crescent Table Fixed Height EC* 60" Crescent Table Fixed Height for Caster EA 60" Crescent Table Adjustable Height _EL 60" Crescent Table Low Range Adjustable _EG 72" Crescent Table Fixed Height _EC* 72" Crescent Table Fixed Height for Caster EA 72" Crescent Table Adjustable Height	EG 60" Crescent Table Fixed Height 5 Legs EC* 60" Crescent Table Fixed Height for Caster 5 Legs EA 60" Crescent Table Adjustable Height 5 Legs EA 60" Crescent Table Low Range Adjustable 5 Legs EL 60" Crescent Table Low Range Adjustable 5 Legs EG 72" Crescent Table Fixed Height 5 Legs EC* 72" Crescent Table Fixed Height for Caster 5 Legs EA 72" Crescent Table Fixed Height for Caster 5 Legs	Image: Sector of the sector	Image: Second	EG 60" Crescent Table Fixed Height 5 Legs 30 60 30 EC* 60" Crescent Table Fixed Height for Caster 5 Legs 30 60 27" EA 60" Crescent Table Adjustable Height 5 Legs 30 60 19-33 EA 60" Crescent Table Low Range Adjustable 5 Legs 30 60 11-17 EG 72" Crescent Table Fixed Height 5 Legs 36 72 30 EC* 72" Crescent Table Fixed Height for Caster 5 Legs 36 72 27" EA 72" Crescent Table Fixed Height for Caster 5 Legs 36 72 27" EA 72" Crescent Table Adjustable Height 5 Legs 36 72 19-33	Learning Learning <thlearning< th=""> <thlearning< th=""> L</thlearning<></thlearning<>	Learning Learning	Learning Learning

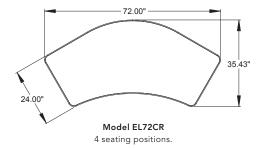


72" Crescent



Model EL72CRANGAAPLEC

Shown with Asian Night top with Apple edge. Apple Fixed Height for Caster legset (EC) paired with Black 17578 casters & Groove® Mobile Chairs.





Model EL72SGBWKBPLTEL

Shown with Boardwalk Oak top with Black edge. Also shown with Platinum Low Range Adjustable leg w/ glide legset (EL).

Elemental Squiggle

Model		Descrip	otion		Leg Type	Leg #	D"	w"	H"	F.C.	Cube	WT.	UPS	List Price
Squiggle Mod	lels													
EL60SG	EG	60" Sq	uiggle Tal	ble	Fixed Height	4 Legs	30	60	30	70	2.6	84		\$ 595.00
EL60SG		60" Sq	uiggle Tal	ble	Fixed Height for Caster	4 Legs	30	60	27**	70	2.6	79		\$ 595.00
EL60SG	EA	60" Sq	uiggle Tal	ble	Adjustable Height	4 Legs	30	60	19-33	70	2.6	86	*****	\$ 595.00
EL60SG	EL	60" Sq	uiggle Tal	ble	Low Range Adjustable	4 Legs	30	60	11-17	70	2.6	85		\$ 595.00
EL72SG	EG	72" Sq	uiggle Tal	ble	Fixed Height	4 Legs	41	72	30	70	3.9	104	•••••	\$ 695.00
EL72SG	EC*	72" Sq	uiggle Tal	ble	Fixed Height for Caster	4 Legs	41	72	27**	70	3.9	99	*****	\$ 695.00
EL72SG	EA	72" Sq	uiggle Tal	ble	Adjustable Height	4 Legs	41	72	19-33	70	3.9	106	•••••	\$ 695.00
EL72SG	EL	72" Sq	uiggle Tal	ble	Low Range Adjustable	4 Legs	41	72	11-17	70	3.9	105	•••••	\$ 695.00
* REMINDER:		d separa	telv. see p	bage 14	1 to order.	••••••				*	*3" Cas	sters n	nake ta	ble height 3
lor Choice Top														
Pewter	s Available Mesh PEV	V 🔍 Hi	gh Rise H		 Palisades Oak PSO Flax Linen FLL 	Mission M New Age			• Wild		,	-	,	Nebula <mark>GN</mark> ch Pear FRP
Pewter	Mesh PEV	V 🔍 Hi	gh Rise H		-	-			_		,	-	,	
Pewter VK Classic	r Mesh PEV : Linen CLN	V Hi	gh Rise H		-	-			Fusio		ple M/	AP ●	,	ch Pear <mark>FRP</mark>
Pewter VK Classic hoice	Mesh PEV	V Hi I Bu Ch	gh Rise H ıka Bark B	BK	Flax Linen FLL	New Age			Fusio	on Ma	uple MA	AP •	Frend	ch Pear FRP
Pewter VK Classic hoice Burgur	r Mesh PEV : Linen CLN ndy D an S	 Hi Bu Cr Cr 	gh Rise H Ika Bark B narcoal R	BBK	 Flax Linen FLL Forest Green F Fuchsia G 	New Age	Oak N	EW	Fusio	on Ma ian Bl num F	uple MA	AP •	Frend	L
Pewter Classic hoice Burgur Cerule	r Mesh PEV : Linen CLN ndy D an S	 Hi Bu Cr Cr 	gh Rise H Ika Bark B narcoal R nocolate (BBK	 Flax Linen FLL Forest Green F Fuchsia G 	New Age Mocha T Navy I	Oak N	EW	Pers Plati	on Ma ian Bl num F	uple MA	AP •	Frend	ch Pear FRP
Pewter Classic hoice Grule Crule Champ	r Mesh PEV : Linen CLN ndy D an S	 V Hi Bu Cł Cł Cl 	gh Rise H Ika Bark B narcoal R nocolate (BBK D E	 Flax Linen FLL Forest Green F Fuchsia G Mint H 	New Age Mocha T Navy I	Oak N	EW	Pers Plati	on Ma ian Bl num F	ue J	AP •	Red Yello	ch Pear FRP

				00											
	Model		Descrip	tion	Le	д Туре	Leg #	D"	w"	H"	F.C.	Cube	WT.	UPS	List Price
	Squiggle Mod	els													
	EL60SG	EG	60" Squ	uiggle Table	e Fix	ed Height	4 Legs	30	60	30	70	2.6	84		\$ 595.00
	EL60SG	EC*	60" Sqi	uiggle Table	e Fix	ed Height for Caster	4 Legs	30	60	27**	70	2.6	79		\$ 595.00
	EL60SG	EA	60" Sqi	uiggle Table	e Ad	justable Height	4 Legs	30	60	19-33	70	2.6	86	****	\$ 595.00
	EL60SG	EL	60" Sqi	uiggle Table	e Lo	w Range Adjustable	4 Legs	30	60	11-17	70	2.6	85		\$ 595.00
	EL72SG	EG	72" Squ	uiggle Table	e Fix	ed Height	4 Legs	41	72	30	70	3.9	104		\$ 695.00
	EL72SG	EC*	72" Squ	uiggle Table	e Fix	ed Height for Caster	4 Legs	41	72	27**	70	3.9	99	•••••	\$ 695.00
	EL72SG	EA	72" Squ	uiggle Table	e Ad	justable Height	4 Legs	41	72	19-33	70	3.9	106		\$ 695.00
	EL72SG	EL	72" Squ	uiggle Table	e Lo	w Range Adjustable	4 Legs	41	72	11-17	70	3.9	105	•••••	\$ 695.00
				aly can par	ne 141 to 1	order.	••••••			•••••	*	*3" Ca	sters n	nake ta	ble height 30
Elemental Laminate Co	-	Available	in 1 1/4″	only.											
• Asian Night ANG	lor Choice Tops	Available Mesh PEV	in 1 1/4" V • Hig	only. gh Rise HRE	. • F	Palisades Oak PSO	Mission M			• Wilc		,	_	,	Nebula GNB
 Asian Night ANG Boardwalk Oak BV 	lor Choice Tops Pewter /K Classic	Available Mesh PEV	in 1 1/4" V • Hig	only.	. • F	Palisades Oak PSO	Mission NNew Age					,	_	,	
 Asian Night ANG Boardwalk Oak BV Elemental Edge Color C 	lor Choice Tops Pewter /K Classic hoice	Available Mesh PEV Linen CLN	in 1 1/4" V — Hig N — Bu	only. gh Rise HRE ka Bark BBH		Palisades Oak PSO (New Age			Fusi	on Ma	aple M	AP ●	Frend	ch Pear <mark>FRP</mark>
 Asian Night ANG Boardwalk Oak BV Elemental Edge Color C Apple A 	lor Choice Tops Pewter /K Classic hoice Burgun	Available Mesh PEV Linen CLN dy D	in 1 1/4" V Hig N Bu	only. gh Rise HRE ka Bark BBH aarcoal R		Palisades Oak PSO (Flax Linen FLL (Forest Green F	New AgeMocha T			Fusi	on Ma ian Bl	aple M	AP •	Frence Red L	ch Pear FRP
 Asian Night ANG Boardwalk Oak BV Elemental Edge Color C 	lor Choice Tops Pewter /K Classic hoice	Available Mesh PEV Linen CLN dy D an S	in 1 1/4" V Hig N Bu Ch Ch	only. gh Rise HRE ka Bark BBH		Palisades Oak PSO (Flax Linen FLL (Forest Green F (Fuchsia G (New Age	Oak N	EW	Fusi	on Ma ian Bl	aple M	AP •	Frend	ch Pear FRP
 Asian Night ANG Boardwalk Oak BV Elemental Edge Color C Apple A Black B 	lor Choice Tops Pewter /K Classic hoice Burgun Cerules Champ	Available Mesh PEV Linen CLN dy D an S	in 1 1/4" V Hig N Bu Ch Ch	only. gh Rise HRE ka Bark BBH narcoal R nocolate Q		Palisades Oak PSO (Flax Linen FLL (Forest Green F (Fuchsia G (New AgeMocha TNavy I	Oak N	EW	FusiPersPlati	on Ma ian Bl	aple M	AP •	Frence Red L	ch Pear FRP
 Asian Night ANG Boardwalk Oak By Elemental Edge Color C Apple A Black B Blueberry C 	lor Choice Tops Pewter /K Classic hoice Burgun Cerules Champ	Available Mesh PEV Linen CLN dy D an S agne O	in 1 1/4" V Hig Bu Ch Ch	only. gh Rise HRE ka Bark BBH narcoal R nocolate Q		Palisades Oak PSO (Flax Linen FLL (Forest Green F (Fuchsia G (Mint H (New AgeMocha TNavy I	Oak N	EW	FusiPersPlati	on Ma ian Bl inum I ble K	aple M	AP •	Red I	ch Pear FRP

EL – Low Range Adjustable Leg Available in Platinum only. 11"-17" range with glides. 13.5"-19.5" with optional casters.

Tables Elemental[®]

24x48" Rectangle Table



Models EL2448PSOUCGREG Shown with Palisades Oak top with Orange edge and Charcoal Fixed Height legs with glides.

Elemental Rectangle

30x60" Rectangle Table



Shown with Pewter Mesh top with Charcoal edge. Apple Fixed Height for Caster legset (EC) paired with Apple colored 17577APL casters.

Model		Description	Leg Type	Leg #	D"	w"	H"	F.C.	Cube	WT.	UPS	List Price
24" Deep M	odels											
EL2436	EG	Rectangle Table	Fixed Height	4 Legs	24	36	30	70	1.4	46	*	\$ 269.0
EL2436	EC*	Rectangle Table	Fixed Height for Caster	4 Legs	24	36	27**	70	1.4	50	*	\$ 269.0
EL2436	EA	Rectangle Table	Adjustable Height	4 Legs	24	36	19-33	70	1.4	49	*	\$ 269.0
EL2436	EL	Rectangle Table	Low Range Adjustable	4 Legs	24	36	11-17	70	1.4	48	*	\$ 269.0
EL2448	EG	Rectangle Table	Fixed Height	4 Legs	24	48	30	70	1.6	56	*	\$ 299.0
EL2448	EC*	Rectangle Table	Fixed Height for Caster	4 Legs	24	48	27**	70	1.6	60	*	\$ 299.0
EL2448	EA	Rectangle Table	Adjustable Height	4 Legs	24	48	19-33	70	1.6	59	*	\$ 299.0
EL2448	EL	Rectangle Table	Low Range Adjustable	4 Legs	24	48	11-17	70	1.6	58	*	\$ 299.0
EL2460	EG	Rectangle Table	Fixed Height	4 Legs	24	60	30	70	1.9	66	*	\$ 379.0
EL2460	EC*	Rectangle Table	Fixed Height for Caster	4 Legs	24	60	27**	70	1.9	70	*	\$ 379.0
EL2460	EA	Rectangle Table	Adjustable Height	4 Legs	24	60	19-33	70	1.9	69	*	\$ 379.0
EL2460	EL	Rectangle Table	Low Range Adjustable	4 Legs	24	60	11-17	70	1.9	68	*	\$ 379.0
EL2472		Rectangle Table	Fixed Height	4 Legs	24	72	30	70	2.2	76		\$ 409.0
EL2472	EC*	Rectangle Table	Fixed Height for Caster	4 Legs	24	72	27**	70	2.2	80		\$ 409.0
EL2472	EA	Rectangle Table	Adjustable Height	4 Legs	24	72	19-33	70	2.2	79	******	\$ 409.0
EL2472	EL	Rectangle Table	Low Range Adjustable	4 Legs	24	72	11-17	70	2.2	78		\$ 409.0
30" Deep M	odels											
EL3048	EG	Rectangle Table	Fixed Height	4 Legs	30	48	30	70	1.9	66	*	\$ 329.0
EL3048	EC*	Rectangle Table	Fixed Height for Caster	4 Legs	30	48	27**	70	1.9	70	*	\$ 329.0
EL3048	EA	Rectangle Table	Adjustable Height	4 Legs	30	48	19-33	70	1.9	69	*	\$ 329.0
EL3048		Rectangle Table	Low Range Adjustable	4 Legs	30	48	11-17	70	1.9	68	*	\$ 329.0
EL3060	EG	Rectangle Table	Fixed Height	4 Legs	30	60	30	70	2.3	79		\$ 429.0
EL3060	EC*	Rectangle Table	Fixed Height for Caster	4 Legs	30	60	27**	70	2.3	83	******	\$ 429.0
EL3060	EA	Rectangle Table	Adjustable Height	4 Legs	30	60	19-33	70	2.3	82		\$ 429.0
EL3060	EL	Rectangle Table	Low Range Adjustable	4 Legs	30	60	11-17	70	2.3	81		\$ 429.0
EL3072	EG	Rectangle Table	Fixed Height	4 Legs	30	72	30	70	2.6	98	******	\$ 449.0
EL3072		Rectangle Table	Fixed Height for Caster	4 Legs	30	72	27**	70	2.6	102		\$ 449.0
EL3072	EA	Rectangle Table	Adjustable Height	4 Legs	30	72	19-33	70	2.6	101	*****	\$ 449.0
EL3072	EL	Rectangle Table	Low Range Adjustable	4 Legs	30	72	11-17	70	2.6	100		\$ 449.0

42" Square Table



Model EL4242HRESCEREC

Shown with High Rise top with Cerulean edge. Also shown with Cerulean Fixed Height for Caster legset (EC) paired with Cerulean colored 17577CER casters.

Elemental Square

Model		Description	Leg Type	Leg #	D"	w"	H"	F.C.	Cube	WT.	UPS	List Price
Square Mod	els											
EL3636	EG	Square Table	Fixed Height	4 Legs	36	36	30	70	1.7	61	*	\$ 309.00
EL3636	EC*	Square Table	Fixed Height for Caster	4 Legs	36	36	27**	70	1.7	65	*	\$ 309.00
EL3636	EA	Square Table	Adjustable Height	4 Legs	36	36	19-33	70	1.7	64	*	\$ 309.00
EL3636	EL	Square Table	Low Range Adjustable	4 Legs	36	36	11-17	70	1.7	63	*	\$ 309.00
EL4242	EG	Square Table	Fixed Height	4 Legs	42	42	30	70	2.3	78.5		\$ 429.00
EL4242	EC*	Square Table	Fixed Height for Caster	4 Legs	42	42	27**	70	2.3	82.5		\$ 429.00
EL4242	EA	Square Table	Adjustable Height	4 Legs	42	42	19-33	70	2.3	81.5		\$ 429.00
EL4242	EL	Square Table	Low Range Adjustable	4 Legs	42	42	11-17	70	2.3	80.5	**********	\$ 429.00
EL4848	EG	Square Table	Fixed Height	4 Legs	48	48	30	70	2.6	96		\$ 449.00
EL4848	EC*	Square Table	Fixed Height for Caster	4 Legs	48	48	27**	70	2.6	100		\$ 449.00
EL4848	EA	Square Table	Adjustable Height	4 Legs	48	48	19-33	70	2.6	99	**********	\$ 449.00
EL4848	EL	Square Table	Low Range Adjustable	4 Legs	48	48	11-17	70	2.6	98		\$ 449.00
* REMINDER	: Casters so	ld separately, see pag	ge 141 to order.					,	**3" Ca	sters r	nake tab	le height 30"

Elemental Trapezoid

Model		Description	Leg Type	Leg #	D"	w"	H"	F.C.	Cube	WT.	UPS	List Price
Trapezoid M	odels											
EL60TR	EG	Trapezoid Table	Fixed Height	4 Legs	30	60	30	70	2.3	61		\$ 429.00
EL60TR	EC*	Trapezoid Table	Fixed Height for Caster	4 Legs	30	60	27**	70	2.3	65		\$ 429.00
EL60TR	EA	Trapezoid Table	Adjustable Height	4 Legs	30	60	19-33	70	2.3	64		\$ 429.00
EL60TR	EL	Trapezoid Table	Adjustable Height	4 Legs		60				63	***********	\$ 429.00
* REMINDER:	Casters sol	ld separately, <mark>see page</mark>	141 to order.					,	**3" Ca	sters r	nake tab	le height 30"



132

30x60" Trapezoid Table



Model EL60TRCLNSCGREC Shown with Classic Linen top with Cerulean edge. Also shown with Platinum Fixed Height for Caster legset (EC) paired with Charcoal colored 17577CGR casters.

11 12 13 14 15 _ _

Pick Leg Style Fixed height with Glide (EG) leg set is standard. See page 141 to order optional leg sets.



Add colored casters See page 141 to order.

Tables Elemental[®]

Elemental Half Moon Table



Model ELHAMOBWKRCEREC Shown with Boardwalk Oak top with Charcoal edge. Cerulean Fixed Height for Caster legset (EC) paired with Cerulean colored 17577CER casters.

Elemental Clover Table



Model EL48CLBWKACGREC Shown with Boardwalk Oak top with Apple edge. Charcoal Fixed Height for Caster legset (EC) paired with Charcoal colored 17577CGR casters.

Elemental Half Moon

Model		Description	Leg Type	Leg #	D"	w"	H"	F.C.	Cube	WT.	UPS	List Price
Half Moon Mo	odels											
		Half Moon Table	Fixed Height	4 Legs								\$ 469.00
		Half Moon Table	Fixed Height for Caster									\$ 469.00
		Half Moon Table	Adjustable Height	4 Legs								\$ 469.00
ELHAMO	EL	Half Moon Table	Low Range Adjustable	4 Legs	36	72	11-17	70	3.7	96		\$ 469.00
		d separately, see page	141 to order.								nake tabl	

Elemental Clover



Model		Description	Leg Type	Leg #	D" W"	H"	F.C.	Cube	WT.	UPS	List Price
Clover Mode	els										
EL48CL		Clover Table	Fixed Height	4 Legs	48"dia.	30	70	2.6	74		\$ 449.00
EL48CL	EC*	Clover Table	Fixed Height for Caster	4 Legs	48"dia.	27**	70	2.6	78		\$ 449.00
EL48CL	EA	Clover Table	Adjustable Height	4 Legs	48"dia.						\$ 449.00
	EL	Clover Table	Low Range Adjustable	4 Legs	48"dia.						\$ 449.00
* REMINDER	Casters sol	ld separately, see pag	ge 141 to order.				,	**3" Ca	sters n	nake tab	le height 30"

Elemental Laminate Color Choice Tops Available in 1 1/4" only.

Asian Night ANG	Pewter Mesh PEW	High Rise HRE	Palisades Oak PSO	Mission Maple MIM	Wild Cherry CHE	Grey Nebula GNB			
Boardwalk Oak BWK	Classic Linen CLN	Buka Bark BBK	Flax Linen FLL	New Age Oak NEW	Fusion Maple MAP	• French Pear FRP			
Elemental Edge Color Choi	ce								
Apple A	Burgundy D	• Charcoal R	• Forest Green F	Mocha T	Persian Blue J	• Red L			
Black B	Cerulean S	Chocolate Q	Fuchsia G	Navy I	Platinum P	Yellow N			
Blueberry C	Champagne O	Clementine E	Mint H	🛑 Orange U	Purple K				
Elemental Leg Color Choice	2								
Apple APL	Cerulean CER	Charcoal CGR	Orange ORG	Platinum PLT * EL leg available in Platinum only.					

Elemental Kidney Table



Model EL4872CLNSCEREC

Shown with Classic Linen top with Cerulean edge. Also shown with Cerulean Fixed Height for Caster legset (EC) paired with Cerulean colored 17577CER casters.

Elemental Kidney

Model		Description	Leg Type	Leg #	D"	w"	H"	F.C.	Cube	WT.	UPS	List Price
Kidney Mode	els											
EL4872	EG	Kidney Table	Fixed Height	4 Legs	48	72	30	70	3.8	120		\$ 549.00
EL4872	EC*	Kidney Table	Fixed Height for Caster	4 Legs		72	27**	70	3.8	124		\$ 549.00
EL4872	EA	Kidney Table	Adjustable Height	4 Legs	48		19-33			123		\$ 549.00
EL4872	EL	Kidney Table	Low Range Adjustable	4 Legs	48	72	11-17	70	3.8	122		\$ 549.00
* REMINDER:	Casters so	ld separately, <mark>see</mark> pag	e 141 to order.					*	*3" Ca	sters n	nake tab	le height 30"

Elemental Round

Model		Description	Leg Type	Leg #	D" W"	H"	F.C.	Cube	WT. UPS	List Price
Round Mode	ls									
EL42RD	EG	Round Table	Fixed Height	4 Legs	42"dia.	30	70	2.3	64	\$ 399.00
EL42RD	EC*	Round Table	Fixed Height for Caster	4 Legs	42"dia.	27**	70	2.3	68	\$ 399.00
EL42RD	EA	Round Table	Adjustable Height	4 Legs	42"dia.	19-33	70	2.3	67	\$ 399.00
EL42RD	EL	Round Table	Adjustable Height	4 Legs	42"dia.	11-17	70	2.3	66	\$ 399.00
EL48RD	EG	Round Table	Fixed Height	4 Legs	48"dia.	30	70	2.6	79	\$ 409.00
EL48RD	EC*	Round Table	Fixed Height for Caster	4 Legs	48"dia.	27**	70	2.6	83	\$ 409.00
EL48RD	EA	Round Table	Adjustable Height	4 Legs	48"dia.	19-33	70	2.6	82	\$ 409.00
EL48RD	EL	Round Table	Low Range Adjustable	4 Legs	48"dia.	11-17	70	2.6	81	\$ 409.00
* REMINDER:	Casters sol	d separately, see pag	ge 141 to order.				,	**3" Ca	sters make tab	ole height 30"



Elemental 42" **Round Table**



Model EL42RDMIMRCGREC

Shown with Mission Maple top with Charcoal edge. Also shown with Charcoal Fixed Height for Caster legset (EC) paired with Charcoal colored 17577CGR casters.



Pick Leg Style Fixed height with Glide (EG) leg set is standard. See page 141 to order optional leg sets.

_ _

Add colored casters See page 141 to order.



Center leg design allows students to sit on both sides.



Model NL2460FRPRCGREJ

Shown with French Pair top with Charcoal edge, Charcoal adjustable leg set and matching Charcoal casters. Paired with Theorem Arm Chairs in Persian Blue, Model 44815.

Elemental Laminate Color Choice Tops Available in 1 1/4" only.

Apple APL	Cerulean CER	Charcoal CGR	Orange ORG	Platinum PLT		
Elemental Leg Color Choi	ce					
Blueberry C	Champagne O	Clementine E	Mint H	Orange U	• Purple K	
Black B	Cerulean S	Chocolate Q	Fuchsia G	Navy I	Platinum P	Yellow N
Apple A	Burgundy D	Charcoal R	Forest Green F	Mocha T	Persian Blue J	Red L
Elemental Edge Color Cho	bice					
Boardwalk Oak BWK	Classic Linen CLN	Buka Bark BBK	Flax Linen FLL	New Age Oak NEW	Fusion Maple MAP	• French Pear FRP
Asian Night ANG	Pewter Mesh PEW	High Rise HRE	Palisades Oak PSO	Mission Maple MIM	Wild Cherry CHE	Grey Nebula GN

Fixed Height Table



Elemental Nest & Fold

Elemental Nest & Fold Tables provide a stable, spacious work surface and contemporary appearance. They offer added utility when not in use through their easy mobility and compact storage. Because they're part of an integrated line of tables and desking, they allow a consistent design scheme throughout the building or facility. Choose from 14 standard laminate tops and 20 standard edge colors. Frames available in platinum, charcoal, apple, cerulean and orange.

Model		Description	Leg Туре	D"	w"	H"	F.C.	Cube	WT. UPS	List Price
Fixed Height	:									
NL2448	EF	24x48 Nest & Fold	Fixed Height w/casters	24	48	30	70	2.3	82	\$ 699.00
NL2460	EF	24x60 Nest & Fold	Fixed-Height w/casters	24	60	30	70	2.3	95	\$ 799.00
NL2472	EF	24x72 Nest & Fold	Fixed-Height w/casters	24	72	30	70	2.3	111	\$ 899.00
NL3048	EF	30x48 Nest & Fold	Fixed-Height w/casters	30	48	30	70	2.6	93	\$ 749.00
NL3060	EF	30x60 Nest & Fold	Fixed-Height w/casters	30	60	30	70	2.6	109	\$ 849.00
NL3072	EF	30x72 Nest & Fold	Fixed-Height w/casters	30	72	30	70	2.6	126	\$ 949.00
Adjustable H	leight									
NL2448	EJ	24x48 Nest & Fold	Adjustable Height w/casters	24	48	29-40	70	2.3	84	\$ 749.00
NL2460	EJ	24x60 Nest & Fold	Adjustable Height w/casters	24	60	29-40	70	2.3	97	\$ 849.00
NL2472	EJ	24x72 Nest & Fold	Adjustable Height w/casters	24	72	29-40	70	2.3	113	\$ 949.00
NL3048	EJ	30x48 Nest & Fold	Adjustable Height w/casters	30	48	29-40	70	2.6	95	\$ 799.00
NL3060	EJ	30x60 Nest & Fold	Adjustable Height w/casters	30	60	29-40	70	2.6	111	\$ 899.00
NL3072	EJ	30x72 Nest & Fold	Adjustable Height w/casters	30	72	29-40	70	2.6	128	\$ 999.00
		30x/2 Nest & Fold	, , , , , , , , , , , , , , , , , , , ,	30	/2	29-40	/0	2.6	128	\$

REMINDER: Casters are included with Elemental Nest & Fold



Adjustable Height Table

Adjusts 29–40"h



Pick Leg Style Fixed height caster (EF) Adjustable caster (EJ)



Casters standard on Nest & Fold. Color matched to leg.

Customize your Elemental Part Number.

Here's our simple system for ordering Elemental tables exactly the way you want them.

- 1. Decide what features and options you want.
- 2. Find them in the columns below.
- 3. Write them down in sequence.

Or just pick a pre-configured model and all you have to do is specify your color choice.

1 2 3	4 5 6	7 8 9	10 11 12	13 14 15
Edge Style	Table Size	Laminate Color	Edge Leg Colo	or Leg Style
Edge Style 1 2 Type 1 1/4" Tops EL = Elemental Table 3/8" Bui R8 = Elemental Nest & Fold 3 N8 = Elemental Nest & Fold 3 N8 = Elemental Nest & Fold 4 Elemental Table Tops and Ed 1 1/4" Tops 3/8" Buim T-Mold EB 4mm T-M	mper mold 3/8" Bumper^ 4mm T-mold^ Hge 1 1/4" Tops^	2456Table Top SizeNew Elemental ShapesSPRK = Sprocket**S548 = 48" dia. 5-Star (K-5)*S560 = 60" dia. 5-Star*6560 = 60" dia. 5-Star*ENTR = Engage TrapazoidMOON = MoonYNYG = Yin Yang48ES = 48" Engage Square42ES = 42" Engage Square36ER = 30"x60" Engage Square36ER = 30"x60" Engage Rectangle37ER = 30"x72" Engage Rectangle25ER = 24"x54" Engage Rectangle24ER = 24"x48" Engage Rectangle24ER = 24"x48" Engage Rectangle60°S G = 60" Squiggle	Classic Shapes 2436 = 24*x36" Rectangle 2448 = 24*x48" Rectangle 2448 = 24*x60" Rectangle 2472 = 24*x60" Rectangle 2472 = 24*x72" Rectangle 3048 = 30*x48" Rectangle 3060 = 30*x60" Rectangle 3072 = 30*x72" Rectangle 3636 = 36*x36" Square 4242 = 42*x42" Square 4848 = 48*x48" Square	ber! Casters sold separately bolor choices. 42RD = 42" Round 48RD = 48" Round 4872 = 48" Round 4872 = 48" x72" Kidney HAMO = 36"x72" Half Moon 48CL = 48" Clover HOSH = 57"x66" Horseshoe* * 5-legs ** 6-legs * 8 - legs * 8 - legs
	10 Edge Color See Edge Color Chart	11 12 13 Leg Color PLT = Platinum	14 15 Activity Leg Type EG = Fixed Height Leg with Gliv	de (30°h with top)*
7 8 9 Laminate Color See Laminate Color Chart Choose 3 Letters		111213Leg ColorPLT = PlatinumCGR = Charcoal	Activity Leg Type EG = Fixed Height Leg with Gliv	de (30"h with top)* er (30"h with 3" Caster and top)**
See Laminate Color Chart	Edge Color See Edge Color Chart	PLT = Platinum	Activity Leg Type EG = Fixed Height Leg with Gliv EC = Fixed Height Leg for Cast EA = Adjustable Height Leg (19 EL = Low Range Adjustable Leg **Casters sold separately due to	er (30"h with 3" Caster and top)** "-33" with glides (14" throw) g (11"-17" with glides (6" throw) o color choices. . Add caster price to purchase. ters included. 30"h h casters included. 29-40"h
See Laminate Color Chart Choose 3 Letters	Edge Color See Edge Color Chart	PLT = Platinum CGR = Charcoal CER = Cerulean ORG = Orange APL = Apple	Activity Leg Type EG = Fixed Height Leg with Gliu EC = Fixed Height Leg for Castu EA = Adjustable Height Leg (19 EL = Low Range Adjustable Leg **Casters sold separately due to See opposite page for details Nest & Fold Leg Type EF = Fixed Height Leg with cast EJ = Adjustable Height Leg with	er (30"h with 3" Caster and top)** "-33" with glides (14" throw) g (11"-17" with glides (6" throw) o color choices. . Add caster price to purchase. ters included. 30"h h casters included. 29-40"h
See Laminate Color Chart Choose 3 Letters lemental Laminate Color Choic	Edge Color See Edge Color Chart Choose 1 Letter	PLT = Platinum CGR = Charcoal CER = Cerulean ORG = Orange APL = Apple Choose 3 Letters	Activity Leg Type EG = Fixed Height Leg with Gliu EC = Fixed Height Leg for Castu EA = Adjustable Height Leg (19 EL = Low Range Adjustable Leg **Casters sold separately due to See opposite page for details Nest & Fold Leg Type EF = Fixed Height Leg with cast EJ = Adjustable Height Leg with	er (30"h with 3" Caster and top)** "-33" with glides (14" throw) g (11"-17" with glides (6" throw) o color choices. . Add caster price to purchase. ters included. 30"h h casters included. 29-40"h Fold tables only!
See Laminate Color Chart Choose 3 Letters lemental Laminate Color Choic	Edge Color See Edge Color Chart Choose 1 Letter ee Tops Available in 1 1/4″ only.	PLT = Platinum CGR = Charcoal CER = Cerulean ORG = Orange APL = Apple Choose 3 Letters e HRE Palisades Oak PSO	Activity Leg Type EG = Fixed Height Leg with Gliu EC = Fixed Height Leg for Castr EA = Adjustable Height Leg (19 EL = Low Range Adjustable Leg **Casters sold separately due to See opposite page for details Nest & Fold Leg Type EF = Fixed Height Leg with cast EJ = Adjustable Height Leg with **Casters included with Nest &	er (30"h with 3" Caster and top)** "-33" with glides (14" throw) (11"-17" with glides (6" throw) color choices Add caster price to purchase. ters included. 30"h h casters included. 29-40"h Fold tables only! herry CHE Grey Nebula GNB
emental Laminate Color Chart Choose 3 Letters	Edge Color See Edge Color Chart Choose 1 Letter ee Tops Available in 1 1/4″ only.	PLT = Platinum CGR = Charcoal CER = Cerulean ORG = Orange APL = Apple Choose 3 Letters e HRE Palisades Oak PSO	Activity Leg Type EG = Fixed Height Leg with Glid EC = Fixed Height Leg for Caster EA = Adjustable Height Leg (19 EL = Low Range Adjustable Leg **Casters sold separately due to See opposite page for details Nest & Fold Leg Type EF = Fixed Height Leg with cast EJ = Adjustable Height Leg with **Casters included with Nest &	er (30"h with 3" Caster and top)** "-33" with glides (14" throw) g (11"-17" with glides (6" throw) o color choices Add caster price to purchase. ters included. 30"h h casters included. 29-40"h Fold tables only! herry CHE Grey Nebula GNB
See Laminate Color Chart Choose 3 Letters lemental Laminate Color Choic Asian Night ANG Boardwalk Oak BWK (Chemental Edge Color Choice	Edge Color See Edge Color Chart Choose 1 Letter ee Tops Available in 1 1/4″ only.	PLT = Platinum CGR = Charcoal CER = Cerulean ORG = Orange APL = Apple Choose 3 Letters e HRE Palisades Oak PSO rk BBK Flax Linen FLL	Activity Leg Type EG = Fixed Height Leg with Glid EC = Fixed Height Leg for Caster EA = Adjustable Height Leg (19 EL = Low Range Adjustable Leg **Casters sold separately due to See opposite page for details Nest & Fold Leg Type EF = Fixed Height Leg with cast EJ = Adjustable Height Leg with **Casters included with Nest &	er (30"h with 3" Caster and top)** "-33" with glides (14" throw) (11"-17" with glides (6" throw) color choices. Add caster price to purchase. ters included. 30"h h casters included. 29-40"h Fold tables only! herry CHE Grey Nebula GNB Maple MAP French Pear FRP
See Laminate Color Chart Choose 3 Letters lemental Laminate Color Choice Asian Night ANG Boardwalk Oak BWK Color Choice Apple A E	Edge Color See Edge Color Chart Choose 1 Letter The Tops Available in 1 1/4" only. Pewter Mesh PEW High Ris Classic Linen CLN Buka Ba	PLT = Platinum CGR = Charcoal CER = Cerulean ORG = Orange APL = Apple Choose 3 Letters e HRE Palisades Oak PSO rk BBK Flax Linen FLL	Activity Leg Type EG = Fixed Height Leg with Gliu EC = Fixed Height Leg for Castri EA = Adjustable Height Leg (19 EL = Low Range Adjustable Leg **Casters sold separately due to See opposite page for details Nest & Fold Leg Type EF = Fixed Height Leg with cast EJ = Adjustable Height Leg with **Casters included with Nest & Mission Maple MIM	er (30"h with 3" Caster and top)** "-33" with glides (14" throw) (11"-17" with glides (6" throw) o color choices Add caster price to purchase. ters included. 30"h h casters included. 29-40"h Fold tables only! herry CHE Grey Nebula GNB Maple MAP French Pear FRP Blue J Red L
Iemental Laminate Color Choice Asian Night ANG Boardwalk Oak BWK Iemental Edge Color Choice Apple A Black B	Edge Color See Edge Color Chart Choose 1 Letter Tops Available in 1 1/4" only. Pewter Mesh PEW High Ris Classic Linen CLN Buka Ba Burgundy D Charcoa	PLT = Platinum CGR = Charcoal CER = Cerulean ORG = Orange APL = Apple Choose 3 Letters e HRE Palisades Oak PSO rk BBK Flax Linen FLL I R Forest Green F te Q Fuchsia G	Activity Leg Type EG = Fixed Height Leg with Glid EC = Fixed Height Leg for Castri EA = Adjustable Height Leg (19 EL = Low Range Adjustable Leg **Casters sold separately due to See opposite page for details Nest & Fold Leg Type EF = Fixed Height Leg with cast EJ = Adjustable Height Leg with **Casters included with Nest & Mission Maple MIM	er (30"h with 3" Caster and top)** "-33" with glides (14" throw) g (11"-17" with glides (6" throw) o color choices. Add caster price to purchase. ters included. 30"h h casters included. 29-40"h Fold tables only! herry CHE Grey Nebula GNB Maple MAP French Pear FRP Blue J Red L m P Yellow N
Iemental Laminate Color Choice Asian Night ANG Boardwalk Oak BWK Iemental Edge Color Choice Apple A Black B	Edge Color See Edge Color Chart Choose 1 Letter The Tops Available in 1 1/4" only. Pewter Mesh PEW High Ris Classic Linen CLN Buka Ba Burgundy D Charcoa Cerulean S Chocola	PLT = Platinum CGR = Charcoal CER = Cerulean ORG = Orange APL = Apple Choose 3 Letters e HRE Palisades Oak PSO rk BBK Flax Linen FLL I R Forest Green F te Q Fuchsia G	Activity Leg Type EG = Fixed Height Leg with Glid EC = Fixed Height Leg for Caste EA = Adjustable Height Leg (19 EL = Low Range Adjustable Leg **Casters sold separately due to See opposite page for details Nest & Fold Leg Type EF = Fixed Height Leg with cast EJ = Adjustable Height Leg with **Casters included with Nest & Mission Maple MIM	er (30"h with 3" Caster and top)** "-33" with glides (14" throw) g (11"-17" with glides (6" throw) o color choices. Add caster price to purchase. ters included. 30" h h casters included. 29-40" h Fold tables only! herry CHE Grey Nebula GNB Maple MAP French Pear FRP Blue J Red L m P Yellow N

Elemental Leg Options

- Elemental Tables have four leg choices;
- (EG) Fixed height leg with glide, 30" with glides.
- (EC) Fixed height leg for caster, 30" with casters.
- (EA) Adjustable height leg 19"-33" with glides.
- (EL) Low range adjustable leg 11"-17" with glides.
- EG, EC, EA Legs available in Platinum (PLT), Charcoal (CGR), Orange (ORG), Cerulean (CER) and Apple (APL) and are 2" in diameter.
- EL Low range legs available in Platinum (PLT) only.

Elemental 3" Colored Casters

Add easy mobility to Elemental Tables. Specify with fixed height leg for caster (EC) adjustable height leg (EA) or low range adjustable leg (EL). Adjustable height leg (EA) adjusts from 21.5" to 35.5" with casters. Low range (EL) adjusts from 13.5" to 19.5" with casters. Casters available in 6 colors:



Platinum – PLT

Orange – ORG Cerulean – CER

Model	Description	Caster Qty	D"	F.C.	Cube	WT.	UPS	List Price
4 Quantity Caster	Packs for use on 4-leg Tables							
17576	3" Black Elemental Caster	4 Locking	3	70	0.1	5	*	\$ 76.00
17577 PLT	3" Platinum Elemental Caster	4 Locking	3	70	0.1	5	*	\$ 96.00
17577 CGR	3" Charcoal Elemental Caster	4 Locking	3	70	0.1	5	*	\$ 96.00
17577 ORG	3" Orange Elemental Caster	4 Locking	3	70	0.1	5	*	\$ 96.00
17577 CER	3" Cerulean Elemental Caster	4 Locking	3	70	0.1	5	*	\$ 96.00
17577 APL	3" Apple Elemental Caster	4 Locking	3	70	0.1	5	*	\$ 96.00
5 Quantity Caster	Packs for use on 5-Star Tables							
17578 BLA	3" Black Elemental Caster	5 Locking	3	70	0.1	6.25	*	\$ 95.00
17578 PLT	3" Platinum Elemental Caster	5 Locking	3	70	0.1	6.25	*	\$ 120.00
17578 CGR	3" Charcoal Elemental Caster	5 Locking	3	70	0.1	6.25	*	\$ 120.00
17578 ORG	3" Orange Elemental Caster	5 Locking	3	70	0.1	6.25	*	\$ 120.00
17578 CER	3" Cerulean Elemental Caster	5 Locking	3	70	0.1	6.25	*	\$ 120.00
17578 APL	3" Apple Elemental Caster	5 Locking	3	70	0.1	6.25	*	\$ 120.00
6 Quantity Caster	r Packs for use on 6-Star and Sprocket Tables							
17599 BLA	3" Black Elemental Caster	6 Locking	3	70	0.1	7.50	*	\$ 114.00
17599 PLT	3" Platinum Elemental Caster	6 Locking	3	70	0.1	7.50	*	\$ 144.00
17599 CGR	3" Charcoal Elemental Caster	6 Locking	3	70	0.1	7.50	*	\$ 144.00
17599 ORG	3" Orange Elemental Caster	6 Locking	3	70	0.1	7.50	*	\$ 144.00
17599 CER	3" Cerulean Elemental Caster	6 Locking	3	70	0.1	7.50	*	\$ 144.00
17599 APL	3" Apple Elemental Caster	6 Locking	3	70	0.1	7.50	*	\$ 144.00
**Casters sold sep	arately due to color choices. when purchasing le	eas with casters, casters	must be s	pecified a	as addition	al line ite	m.	









Tables & Desks UXL[®]

A line with a contemporary aesthetic, offering great breadth and versatility.



Sit + Stand



Sit + Stand Lectern



Nest & Fold Table

For a consistent design scheme.

This broad, highly customizable line can be used throughout the school. This allows you to maintain consistent colors, finishes and leg shapes, bringing unity to the school's décor.

For collaborative learning or traditional classrooms.

UXL Sit + Stand Desks provide functionality and choice of height to collaborative learning classrooms.

Healthy construction.

UL GREENGUARD Gold Certified.

Table options.

UXL Tables can be configured in countless ways, allowing them to perform admirably as activity tables, student desks, media stations or teacher/administration desks.

Nest & Fold tables.

Mobile tables with tilting work surfaces that allow them to be stored compactly.

Dependability.

Lifetime warranty on the frame and legs, 12-year warranty on table and desktops.





Desks UXL[®] Sit + Stand



Put students in control with the desk that can adapt to any learning situation.





Model 76518 Technology basket low profile storage for laptops, tablets or books/papers.



Model 76517 Screen shown in downward modesty position.

UXL Sit + Stand Student Desk

The UXL Sit + Stand student desk is a welcome addition to any collaborative environment. Specify 4-6 to create an engaging learning zone, or outfit the entire classroom for the ultimate flexible learning environment. Featuring a unique adjustable column that floats from 26 inches to 42 inches with the press of a lever, this student desk truly adapts to any learning situation. At its lowest height students can choose to use a standard 16" or 18" height chair.

Model 26548V, UXL Sit + Stand Student Desk shown in Classic Linen top with Forest Green edge. Shown with optional 76518 Sit Stand Technology Basket.

Model	Description	D"	w"	H"	F.C.	Cube	Wt.	UPS	List Price
26547	UXL Sit + Stand Student Desk, Small Rectangle	20	23.5	26-41.5	85		40	*	\$ 849.00
26548 <mark>V</mark>	UXL Sit + Stand Student Desk, Collaborative	21	30	26-41.5	85		40	*	\$ 849.00
26549 V	UXL Sit + Stand Student Desk, Large Rectangle	20	27	26-41.5	85		40	*	\$ 849.00
Optional	Accessory								
76518	Sit + Stand Technology Basket	10	14	3	70		3	*	\$ 59.00
76517	Modesty Panel/Privacy Screen*	1.5	24	13.75			5	*	\$ 99.00
* Modest	y Panel/Privacy Screen not compatible with 20x27 top).							



Collaborative top

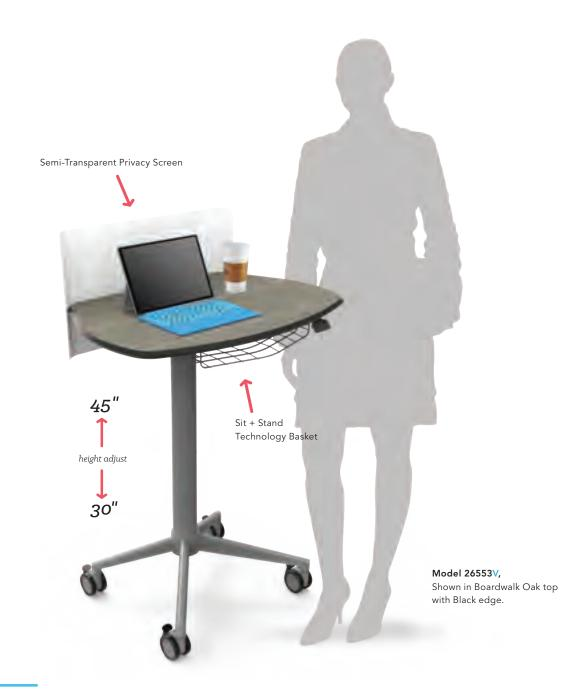


Small Rectangle top



Sit + Stand Has Top and Edge Choices (V is standard)										
³ /4″ Tops										
(V) Bullet T-Mold	3/4" top with Bullet T-Mold									

3/4" top with 4mm T-Mold C 4mm T-Mold 🗮 to follow Model No.



UXL Sit + Stand Teacher Lectern

The UXL Sit + Stand teacher lectern is a perfect addition to any classroom. Featuring a unique adjustable column that floats from 30 inches to 45 inches with the press of a lever. The semi-transparent privacy screen can be flipped up or down, with screws, to the teacher's preference of modesty panel (for sitting) or desktop privacy screen. Also, the lectern features a 10x14x3" depth basket for laptop or tablet storage. Screen and Technology Basket standard on teacher lectern unit. Available with 3/4" top only.

Model	Description	D"	w"	H"	F.C.	Cube	Wt.	UPS	List Price
26552V	UXL Sit + Stand Teacher Lectern with Rectangle Top	20	23.5	30-45"	85		44	*	\$ 1099.00
26553V	UXL Sit + Stand Teacher Lectern with Collaborative Top	21	30	30-45"	85		44	*	\$ 1099.00

Screen shown in upward table top privacy position



√QuickShip

Screen shown in downward modesty position.





Tables UXL[®] Nest & Fold



Model FL2460ANGIPLT. Shown in Asian Night top with Navy edge and Platinum frame. Optional Theorem[®] Mobile Chairs, Model 44855.

Model FL60HRAMEBPLT. Shown in non-standard Amber Cherry top with Black edge and Platinum frame.

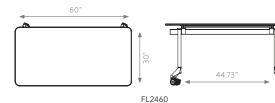
UXL Nest & Fold Table

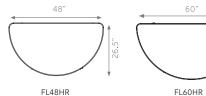
FIXED HEIGHT

UXL Nest & Fold Tables provide a stable, spacious work surface and contemporary appearance. They offer added utility when not in use through their easy mobility and compact storage. Choose from 14 standard laminate colors, and 20 standard edge colors. Platinum frame only.

- UXL Nest & Fold Tables are standard with a 1 1/4" top with 3/8" Bumper T-Mold edge (FL).
- Optional top choice: 1 1/4" top with 4mm T-Mold edge. Replace FL in model number with FM.
- Easy to use release mechanism spans the top length.

Model	Description	D"	w"	H"	F.C.	Cube	Wt.	UPS	List Price
Rectangle									
FL2448 PLT	24"dx48"w UXL Nest & Fold Rectangle Top Table	24	48	30	70		102	*	\$ 899.00
FL2460 PLT	24"dx60"w UXL Nest & Fold Rectangle Top Table	24	60	30	70		110		\$ 949.00
FL2472PLT	24"dx72"w UXL Nest & Fold Rectangle Top Table	24	72	30	70		118		\$ 975.00
FL3048PLT	30"dx48"w UXL Nest & Fold Rectangle Top Table	30	48	30	70		112		\$ 949.00
FL3060PLT	30"dx60"w UXL Nest & Fold Rectangle Top Table	30	60	30	70		120		\$ 999.00
FL3072PLT	30"dx72"w UXL Nest & Fold Rectangle Top Table	30	72	30	70		128		\$ 1,049.00
Half Round									
FL48HRPLT	48"w UXL Nest & Fold Half Round Top Table	26.5	48	30	70		82		\$ 949.00
FL60HRPLT	60"w UXL Nest & Fold Half Round Top Table	30.25	60	30	70		90		\$ 999.00









	Asian Night <mark>ANG</mark>		Classic Linen CLN		Palisades Oak PSO		Ν
D	Boardwalk Oak BWK		High Rise HRE		Flax Linen FLL		V
	Pewter Mesh PEW		Buka Bark BBK	•	Mission Maple MIM		F
JX	L Edge Color Choice					_	-
UX	L Edge Color Choice						_
JX	L Edge Color Choice Apple <mark>A</mark>	•	Burgundy D	•	Charcoal R		F
JX	-	•	Burgundy D Cerulean S	•		•	F

www.smithsystem.com | 800.328.1061

Tables UXL[®] Nest & Fold



UXL Laminate Color Choi	ice					Frame Choice
Asian Night ANG	Classic Linen CLN	Palisades Oak PSO	New Age Oak NEW	Grey Nebula GNB		Platinum PLT
Boardwalk Oak BWK	K 🔍 High Rise HRE	Flax Linen FLL	Wild Cherry CHE	French Pear FRP		
Pewter Mesh PEW	Buka Bark BBK	Mission Maple MIM	Fusion Maple MAP			
UXL Edge Color Choice						
-	Burgundy D	• Charcoal R	• Forest Green F	Mocha T	Persian Blue J	Red L
UXL Edge Color Choice Apple A Black B 	Burgundy DCerulean S	 Charcoal R Chocolate Q 	 Forest Green F Fuchsia G 	 Mocha T Navy I 	 Persian Blue J Platinum P 	 Red L Yellow N

View all finish options on page 271.



UXL Nest & Fold Table

ADJUSTABLE HEIGHT

UXL Nest & Fold Adjustable Height Tables can be raised in one inch increments from 26" to 36". Choose from 14 standard laminate colors, and 20 standard edge colors. Platinum frame only.

- UXL Nest & Fold Tables are standard Easy to use release mechanism with a 1 1/4" top with 3/8" Bumper T-Mold edge (AL).
 - with an Allen wrench.
- Optional top choice: 1 1/4" top with 4mm T-Mold edge. Replace AL in model number with AM.
 - 1 ¼" TOP Choose 7 8 9 10 3/8" Bump T-Mold AL _ _ _ _ or Pick Laminate Color Pick Edge Color AM 4mm T-Mold

Model		Description	D"	w"	H"	F.C.	Cube	Wt.	UPS	List Price
Adjustable	Rectang	yle								
AL2448	PLT	24"dx48"w Rectangle Adjustable Height	24	48	26-36	70		104	*	\$ 974.00
AL2460	PLT	24"dx60"w Rectangle Adjustable Height	24	60	26-36	70		112		\$ 1,024.00
		24"dx72"w Rectangle Adjustable Height	24	72	26-36	70		120		\$ 1,050.00
	PLT	30"dx48"w Rectangle Adjustable Height	30	48	26-36	70		114		\$ 1,024.00
AL3060	PLT	30"dx60"w Rectangle Adjustable Height	30	60	26-36	70		122		\$ 1,074.00
AL3072	PLT	30"dx72"w Rectangle Adjustable Height	30	72	26-36	70		130		\$ 1,124.00
Adjustable	Half Ro	und								
AL48HR	PLT	48"w Half Round Adjustable Height	26.5	48	26-36	70		84		\$ 1,027.00
AL60HR	PLT	60"w Half Round Adjustable Height	30.25	60	26-36	70		92	••••••	\$ 1,074.00

Shown 36" and 29" heights with 24" Fixed Height Plato Stools and 18" high Plato Stack Chairs.



Desks Silhouette[®]

Simple in form, these desks keep the focus on what matters most.



Silhouette Desk



Two-Student Silhouette



Arc Desk



Sequence Desk



Curve Desk



Technology Desk

The standard desk that sets a new standard.

Stable.

The Silhouette desk is a contemporary, economic solution for all classrooms. Its durable cantilevered design, adjustable legs and optional storage accessories make it a timeless favorite. Single- and two-student options are available.

Strong.

It provides a notably strong surface that can withstand heavy loads and daily wear. A practical backpack peg is standard. Optional accessories include steel book box, wire book basket and Cascade® Storage tote trays.

Stunning.

Sometimes, elegant simplicity is all you need in a student desk. That's where Silhouette shines.





Desks Silhouette®



Model 01650. Shown in non-standard Blond Echo top with Platinum edge and Platinum frame. Optional SW tote tray, Model 30925 and optional 18" Flavors® Stack Chair, Model 11849.

Silhouette Desk — 18" and 20" Deep

The Silhouette Desk is a contemporary desk that combines elegant design, durability and functionality. It's stable and strong, and its leg design allows easy ingress and egress. A backpack peg is standard. Choose from three Bookbox options.

- Choose from three durable desktops, 1 1/4" thick or 3/4" thick with high-pressure laminate surface, or hard plastic.
- Rugged powder coat surface on legs resists wear.
- Lockable endcap/glide combination that resists tampering. • Cantilevered design allows easy • Choose from fixed-height or adjustable frame.
- ingress and egress.
- Adjustable leg height from 19"-31"
- in 1" increments. Only two (not four) legs to adjust.

Model	Description		D"	w"	H"	F.C.	Cube	Wt.	UPS	List Price
Single Stu	udent Desk									
01600	Silhouette Desk	Single-Student	18	24	19-31	70	1.2	36	*	\$ 169.00
01602	Silhouette Desk	Single-Student, Fixed-Height, w/glides	18	24	29.5	70	1.2	36	*	\$ 169.00
01603	Silhouette Desk	Single-Student, Fixed-Height, w/casters	18	24	29.5	70	1.2	36	*	\$ 245.00
01650	Silhouette Desk	Single-Student	20	27	19-31	70	1.3	40	*	\$ 179.00
01649	Silhouette Desk	Single-Student, Fixed-Height, w/glides	20	27	29.5	70	1.3	40	*	\$ 179.00
01648	Silhouette Desk	Single-Student, Fixed-Height, w/casters	20	27	29.5	70	1.3	40	*	\$ 255.00
Two Stud	ent Desks (Available ir	n 1 1/4" top only)								
01660	Silhouette Desk	Two-Student (Available in 1 1/4" top only)	20	48	19-31	70	1.3	75	*	\$ 249.00
01662	Silhouette Desk	Two-Student, Fixed-Height, w/glides	20	48	29.5	70	1.3	75	*	\$ 249.00
01664	Silhouette Desk	Two-Student, Fixed-Height, w/casters	20	48	29.5	70	1.3	75	*	\$ 325.00
01661	Silhouette Desk	Two-Student (Available in 1 1/4" top only)	20	54	19-31	70	1.4	79	*	\$ 269.00
01663	Silhouette Desk	Two-Student, Fixed-Height, w/glides	20	54	29.5	70	1.4	79	*	\$ 269.00
01665	Silhouette Desk	Two-Student, Fixed-Height, w/casters	20	54	29.5	70	1.4	79	*	\$ 345.00
	••••••			••••••						

Silhoutette Desk Lamin	nate Color Choice					Frame Choice
Asian Night	Classic Linen	Palisades Oak	New Age Oak	Grey Nebula		Black
Boardwalk Oak	High Rise	Flax Linen	Wild Cherry	French Pear		Platinum
Pewter Mesh	Buka Bark	Mission Maple	Fusion Maple			
Silhoutette Desk Edge	Color Choice					
Apple	Burgundy	Charcoal	Forest Green	Mocha	Persian Blue	🔴 Red
Black	Cerulean	Chocolate	Fuchsia	Navy	Platinum	Yellow
Blueberry	Champagne	Clementine	Mint	Orange	Purple	

View all finish options on page 271.





Model 01671. Shown in Mission top with Platinum edge and Platinum frame. Optional 3" casters, paired with Groove 24" Fixed Height Stool.

to adjust.

NEW!

Model	Description		D"	w"	H"	F.C.	Cube	Wt.	UPS	List Price
Single Stu	dent Desks									
01670	Silhouette Desk	Single-Student	24	27	22-34	70			*	\$ 249.00
01671	Silhouette Desk	Single-Student	24	30	22-34	70			*	\$ 289.00
Two Stude	ent Desks (Available in									
01675	Silhouette Desk	Two-Student (Available in 1 1/4" top only)	24	48	22-34	70			*	\$ 355.00
01676	Silhouette Desk	Two-Student (Available in 1 1/4" top only)	24	54	22-34	70				\$ 389.00
01677	Silhouette Desk	Two-Student (Available in 1 1/4" top only)	24	60	22-34	70			*	\$ 425.00



Model (2) 01650 and (1) 01661 Shown in Boardwalk Oak top with Mint edge and Platinum frame. Also, Groove® Mobile Chairs in Mint.



Make it mobile. Order Model 17576 \$ 76.00 List

Silhouette Desk — 24" Deep

The Silhouette Desk is a contemporary desk that combines elegant design, durability and functionality. It's stable and strong, and its leg design allows easy ingress and egress. A backpack peg is standard. Choose from three Bookbox options.

- 1" increments. Only two (not four) legs
- Adjustable leg height from 22"-34" in Rugged powder coat surface on legs resists wear.
- Add 3" Casters, to achieve desktop height of 36"h to pair with 24" Stools.
- Lockable endcap/glide combination that resists tampering.

Desks Silhouette®



Silhouette Arc-8 Desk, Model 01620 Shown in Palisades Oak top with Orange edge and Platinum frame. Shown with optional casters and Flavors Stack Chair, Model 11849.



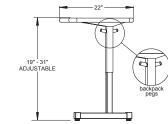
Technology Basket Model 17018

Steel Bookbox Model 17016



Tote Tray Model 30925 or 30926





Silhouette Arc-8 Desk

and Black or Platinum frame colors. • Leg shape allows easy ingress and

Desk height adjusts from 19"-31" in

• Durable desktop available in 1 1/4" or

1" increments. Only two legs to adjust.

3/4" thickness, all with a high-pressure

17576 3" Dual-Wheel Caster Pack (Set of 4, 4 locking)-BLACK

17577 3" Dual-Wheel Caster Pack (Set of 4, 4 locking)-COLORS

30925 SW (Standard Width) Tote Tray w/housing

egress for students.

laminate surface.

01620 Silhouette Arc-8 Desk

01621 Silhouette Arc-8 Desk

01622 Silhouette Arc-8 Desk

30926 EW (Extra Wide) Tote Tray

17016 Steel Bookbox for Arc Desk

17018 Technology Basket

Optional Accessories

Model Description

Chosen for collaborative learning classrooms, the stable Arc-8 Desk offers ample workspace and exceptional ingress and egress to the student — crucial in an active classroom. This design saves time whenever she/he stands up or sits down. Choose from 14 standard laminate colors, 20 standard edge colors

*Model 17577 comes in your choice of Apple APL, Cerulean CER, Charcoal CGR, Orange ORG or Platinum PLT.

w/housing



• Edge moldings resist wear, choices

• Rugged powder coat surface on legs

D" W" H" F.C. Cube Wt. UPS List Price

22 35 19-31 70 4.0 45 * \$255.00

16.8 13.5 3 70 1.13 10 * \$93.00

16.8 19.6 3 70 1.13 8 * \$103.00

15 21 3.5 70 3.0 6 * \$65.00

13 10 2 70 3.0 1 * \$59.00

3 70 0.5 5 * \$76.00 3 70 0.5 5 * \$96.00

available (see chart).

Fixed height w/glides 22 35 29.5 70 4.0 45 * \$255.00

Fixed height w/casters 22 35 29.5 70 4.0 45 * \$315.00

resists wear.

Patented backpack peg keeps student items organized, can be positioned inside or outside of either leg.

Black
Platinum

 Black Cerulean Chocolate Fuchsia Navy Platinum Champagne Clementine Blueberry Mint Orange • Purple

View all finish options on page 271.

Create circular collaborative areas for students in groups of up to 8.



Yellow

Desks Silhouette®



Shown in New Age Oak with Cerulean edge and Platinum fixed-height frame with casters and SW tote, Model 30925.

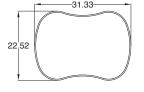
Silhouette Sequence[®] Desk

The Silhouette Sequence Desk is a contemporary desk for collaborative classrooms, combining elegant design, durability and functionality. It's stable and strong, and its leg design allows easy ingress and egress. A backpack peg is standard. Choose from three Bookbox options.

Model	Description	D"	w"	H"	F.C.	Cube	Wt.	UPS	List Price
01655	Silhouette Sequence Desk, Single-Student	23	31	19-31	70	1.2	36	*	\$ 225.00
01658	Silhouette Sequence Desk, Single-Student, Fixed-Height, w/glides	23	31	29.5	70	1.2	36	*	\$ 225.00
01659	Silhouette Sequence Desk, Single-Student, Fixed-Height, w/casters	23	31	29.5	70	1.2	36	*	\$ 301.00




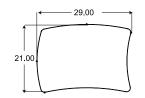
Make it mobile. Order Model 17576 \$ 76.00 List

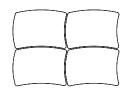


Silhouette Sequence desk's unique shape adapts to both traditional and collaborative environments.

Silhouette Desks Have Top and Edge Choices







Model 01654

Silhouette Curve Desk

The Silhouette Curve Desk is a contemporary desk for transitional classrooms, combining elegant design, durability and functionality It's stable and strong, and its leg design allows easy ingress and egress. A backpack peg is standard. Choose from three Bookbox options.

Model	Description			D"	w"	H"	F.C.	Cube	Wt.	UPS	List Price
01653	Silhouette Cu	urve Desk, Single-Stud	ent	21	29	19-31	70	1.2	36	*	\$ 225.00
01654	Silhouette Cu	urve Desk, Single-Stud	ent,Fixed-Height, w/glide	es 21	29	29.5	70	1.2	36	*	\$ 225.00
01657	Silhouette Curve Desk, Single-Student, Fixed-Height, w/casters 21				29	29.5	70	1.2	36	*	\$ 301.00
Silhoutette	Desk Lamina	te Color Choice								F	Frame Choice
					-						
🕒 Asian N	Night	Classic Linen	Palisades Oak	🛑 New Age Oak		Grey Nebu	la				Black
-	Night walk Oak	Classic LinenHigh Rise	 Palisades Oak Flax Linen 	 New Age Oak Wild Cherry 	-	Grey Nebu French Pea					BlackPlatinum
 Asian N Boardw Pewter 	valk Oak			-	-	2					-
BoardwPewter	valk Oak	High RiseBuka Bark	Flax Linen	• Wild Cherry	-	2					-
BoardwPewter	valk Oak [•] Mesh • Desk Edge Co	High RiseBuka Bark	Flax Linen	• Wild Cherry		2		• Persi	an Blue		-
 Boardw Pewter Silhoutette 	valk Oak [•] Mesh • Desk Edge Co	 High Rise Buka Bark 	 Flax Linen Mission Maple 	Wild Cherry Fusion Maple		French Pea		PersiPlatin			Platinum

Model	Description			D"	w"	H"	F.C.	Cube	Wt.	UPS	List Price
01653	Silhouette C	Curve Desk, Single-Stud	ent	21	29	19-31	70	1.2	36	*	\$ 225.00
01654	Silhouette C	Curve Desk, Single-Stud	ent,Fixed-Height, w/glide	es 21	29	29.5	70	1.2	36	*	\$ 225.00
01657	Silhouette C	ers 21	29	29.5	70	1.2	36	*	\$ 301.00		
		ate Color Choice								F	rame Choice
Silhoutett	te Desk Lamin	ate Color Choice									
-		Classic Linen	Palisades Oak	New Age Oak	• (Grey Nebu	la				Black
Asian			Palisades OakFlax Linen	New Age OakWild Cherry	-	Grey Nebu French Pea					Black Platinum
AsianBoard	Night	Classic Linen		-	-	-					
AsianBoardPewte	Night dwalk Oak	 Classic Linen High Rise Buka Bark 	Flax Linen	Wild Cherry	-	-					
AsianBoardPewte	Night dwalk Oak er Mesh te Desk Edge C	 Classic Linen High Rise Buka Bark 	Flax Linen	Wild Cherry	• F	-		Persi	an Blue		
 Asian Board Pewte Silhoutett 	Night dwalk Oak er Mesh te Desk Edge C e	 Classic Linen High Rise Buka Bark 	 Flax Linen Mission Maple 	Wild Cherry Fusion Maple	• F	French Pea		PersiPlatin			Platinum



Shown in New Age Oak top with Cerulean edge and Platinum fixed-height frame with SW tote, Model 30925.

Desks Silhouette[®] Accessories



Fixed height,

with Caster,


29.5"

Sit, stand, roll, stop. Multiple leg options for multiple classroom needs.

Fixed height 29.5"

Adjustable height, with optional Caster 21-33" (18" & 20"D) 24-36" (24"D)

Adjustable height on glide 19-31" (18" & 20"D) or 22-34" (24"D)



Silhoutette Desk Laminate Color Choice

 Asian Night 	Classic Linen	Palisades Oak	New Age Oak	Grey Nebula	Black
Boardwalk Oak	High Rise	Flax Linen	Wild Cherry	French Pear	Platinum
Pewter Mesh	Buka Bark	Mission Maple	Fusion Maple		

Silhoutette Desk Edge Color Choice

Apple	Burgundy	Charcoal	Forest Green	Mocha	Persian Blue	🔴 Red
Black	Cerulean	Chocolate	Fuchsia	Navy	Platinum	Yellow
Blueberry	Champagne	Clementine	 Mint 	Orange	Purple	

View all finish options on page 271.




Frame Choice

Shown in Wild Cherry top with Black Bumper T-Mold and Black frame. Shown with two optional Steel Bookboxes, Model 17190.

Silhouette Accessories

Model	Description	D"	w"	H"	F.C.	Cube	Wt.	UPS	List Price
	te Desk Accessories								
17190	Steel Bookbox – for 18 x 24 & 20 x 27 desk	15	20	4	70	3.0	8	*	\$ 61.00
17200	Wire Book Basket	15	18	3.5	70	3.0	5	*	\$ 51.00
30925	SW (Standard Width) Tote Tray w/housing	16.8	13.5	3	70	1.13	8	*	\$ 93.00
30926	EW (Extra Wide) Tote Tray w/housing	16.8	19.6	3	70	1.13	10	*	\$ 103.00
17016	Steel Bookbox – for Silhouette Arc-8 desk	15	21	3.5	70	3.0	6	*	\$ 65.00
17018	Technology Basket	13	10	2	70	3.0	1	*	\$ 59.00
17576	3" Dual-Wheel Caster, Set of 4, 4 locking. BLACK.				70	0.1	5	*	\$ 76.00
17577	3" Dual-Wheel Caster, Set of 4, 4 locking. COLOR*.				70	0.1	5	*	\$ 96.00
	*Model 17577 comes in your choice of Apple APL, Cerulean CER						*****		



Steel Bookbox Model 17190 Durable Steel Bookbox in rugged Black or Platinum powder coat finish.



Technology Basket Model 17018 Wire basket for small electronics or books.



Wire Book Basket Model 17200 Wire Book Basket in rugged Blackpowder coat finish.



Extra Wide Tote Tray Model 30926 Translucent EW tote tray interfaces with Cascade® Storage Units that hold EW Trays.



Standard Width Tote Tray Model 30925 Translucent SW tote tray interfaces with Cascade Storage Units that hold SW Trays.



Model 01650

Shown in Fusion Maple top with Mint Bumper T-Mold and Platinum frame. Shown with optional Steel Bookbox, Model 17190. Shown with optional 18" In2it Chair, Model 00509.



Model 01600C

Shown in non-standard Grey Mesh top with Apple edge and Platinum frame. Shown with optional EW tote tray, Model 30926. Shown with optional 18" Plato Stack Chair, Model 00950.

Technology Desks Flexline[™]



Flexline Technology Desk

Choose the Flexline Technology Desk for easy ingress/egress for students, a strong, stable work surface and for its ingenious Wire Manager that keeps cabling stowed neatly out of sight. Features two handy backpack pegs. Choose from 14 standard laminate colors, 20 standard edge colors and two frame colors.

• Our patented backpack peg is on both the right

or outside the desk.

and left leg, allowing backpacks to be hung under

• Legs adjust from 19" to 31" high in 1" increments.

- Durable desktop is 11/4" thick with a high-pressure laminate surface.
- Edge moldings resist wear, choose Bumper T-Mold (standard) or 4mm T-Mold.
- For maximum stability, a 14-gauge steel mounting plate is welded to a Y-Leg made of 16-gauge steel tubing.

Model	Description	D"	w"	H"	F.C.	Cube	Wt.	UPS	List Price
24" Deep	o Models								
01377	Flexline Technology Desk w/Tilt Down Wire Manager	24	60	19-31	70	7.0	96		\$ 501.00
01378	Flexline Technology Desk w/Tilt Down Wire Manager	24	72	19-31	70	8.5	106		\$ 563.00







Model 17081

Model	Description
Power Module/Surge	e Protectors
17081	6 Outlet Electric Strip w/Surge, 4' Cord
17084	10 Outlet Electric Strip w/Surge, 15' Cord
17107	4 Plug Power Outlet w/15' cord
Caster Options	
17576	3" Dual-Wheel Caster, Set of 4, 4 locking. BLACK.
17577	3" Dual-Wheel Caster, Set of 4, 4 locking. COLOR*
	*Model 17577 comes in your choice of Apple APL, Co
17554	4" Dual-Wheel Caster Pack, Set of 4, 2 locking





Flexline Technology Desks Have Top and Edge Choices

1 1/4" Tops CHOICE 1 3/8" Bumper T-Mold 1 1/4" top

o with Bumper T-Mold (
to follow Model No.	CHOICE 2

Flexline Technology De	sk Laminate Color Choic	e	
 Asian Night 	Classic Linen	Palisades Oak	
Boardwalk Oak	High Rise	Flax Linen	•
Pewter Mesh	Buka Bark	Mission Maple	
Flexline Technology De	sk Edge Color Choice		
Apple	Burgundy	Charcoal	
Black	 Cerulean 	Chocolate	•
Blueberry	Champagne	Clementine	

View all finish options on page 271.



CPU Holder, Model 17213 Adjusts 8.5 – 11.6" wide and 16.75 - 21.25" high. Black steel. Locks. \$ 159.00.



Model 17107

4-Plug Power Socket is durable and attaches securely to the work surface. Model 17107 with 15 ft. long cord.

D" w" H" F.C. Cube WT. UPS List Price \$ 65.00 12 70 0.1 3 3 4 12 70 0.1 5 * \$ 152.00 3 8 3.3 \$ 375.00 2.8 70 6.6 4 \$ 76.00 3" dia. 70 0.1 5 3 3" dia. 3 70 0.1 5 \$ 96.00 Cerulean CER, Charcoal CGR, Orange ORG or Platinum PLT. 4" dia. 70 0.2 * \$ 107.00 4 5



Lockable end-cap/ glide combination resists tampering



Make it mobile Order Model 17576 \$ 76.00 List



blol

1 1/4" top with 4mm T-Mold to follow Model No.



Tables & Desks Planner®

Maximum strength and stability for a wide variety of applications.









Studio Tables

Studio Whiteboard

Studio Benches

Activity Tables





Science Tables

Student Desks

Stable foundation.

What sets Planner desks and tables apart is their rock-solid bases.

- Steel legs, one at each corner, welded to two steel cross members at each corner.
- Heavy gauge steel modesty panel bolted to each leg across the front.

Unbeatable construction.

- T-Mold edge bands on Planner desks and tables are stapled every 6 inches to provide superior fastening power.
- The work surfaces are high-pressure laminate that stand up to heavy use.

For collaborative learning or traditional classrooms.

- Huddle desks provide tremendous durability in collaborative learning classrooms.
- Planner student desks offer the same strengths in traditional classrooms.

Healthy construction.

• UL GREENGUARD Gold Certified.

Computer Tables

Offering flexibility, functionality and mobility.

- Planner student desks are available in a variety of sizes including two- and three-student models.
- Huddle desks are available in three sizes.
- Built-in backpack pegs keep classrooms tidy.
- Steel Bookboxes and caster sets available.

Planner activity tables' versatility is a strength.

- Work surfaces available in Trapezoid, Square, Round, Half-Moon and Contour shapes.
- Trespa® TopLab® Plus surfaces available for labs and art rooms.
- Modesty panels available.

Dependability.

• Lifetime warranty on the frame and legs, 12-year warranty on table and desktops.



Tables Planner[®] Studio



Planner Studio Tables — 30", 36" & 42" Deep

Charcoal CG

These tables are designed to meet the needs of today's creative learning spaces. These sophisticated 29"h, 36"h and 40"h tables meet the demanding needs of your Makerspace, without the pared down "shop-class" aesthetics. The adaptive urban industrial style allows for crossover application in media centers, active learning spaces, common areas or any space that encourages collaboration and social learning.

- Strong, 14-gauge steel legs are protected with a durable powder coat surface.
- Sturdy 1 1/4" desktop with a highpressure laminate surface.
- · 3mm flat edges.
- 3 top colors and 5 leg color choices. 30" D Platinum leg only.
- · Optional second surface shelf kits available on stand-up models 36" & 40", in Grey only.
- · Optional foot rest available for 30", 36" & 42" height Studio tables, Platinum finish only.
- Planner Studio comes standard with 4" diameter casters, with all 4 wheels lockable.

Planner Studio Laminate Color Choice

Pewter Mesh PEW	- N
w/matching 3mm edge	w/m

Mission Maple MIM atching 3mm edge Whiteboard FWB * w/Grey [North Sea] 3mm edge

Platinum PL

- Planner Studio Has THREE Top Color Options
- Choice 1 Pewter Mesh top/matching 3mm edge

* Whiteboard laminate top, add \$125 to list price.

* Whiteboard laminate surface has a 1-year warranty.

Choice 2 - Mission Maple top/matching 3mm edge *Choice 3 – Whiteboard top/Grey "North Sea" 3mm edge

Planner Studio Leg Color Choice



Planner Studio Has ONE Top and Edge Profile

1 1/4" top with 3mm flat edge. 3mm Edge to follow Model No.

*Standard 3/8" bumper edges available, no letter to follow Model No.

Orange OR

Tables that meet the demanding needs of today's creative learning spaces.



48x60 Planner Studio, Model 25244f 36"h, Shown in Pewter Mesh with Apple legs and optional 24" Plato®stools.

Accessories



Model	Description	D"	w"	H"	F.C.	Cube	WT	List Price
Second	Surface Shelf Kits (Shelf Kit is finished in Grey only) for 36" and	40″h						
77250	Second Surface Kit for 48"w – 36"d/42"d Studio Tables				70		41	\$ 250.00
77251	Second Surface Kit for 60"w – 36"d/42"d Studio Tables				70		45	\$ 300.00
77252	Second Surface Kit for 72"w – 36"d/42"d Studio Tables				70		57	\$ 350.00
	ests (for 36"h & 40"h Planner Studio Tables, Platinum only)							
77244	(x2) 48"w Planner Studio Foot Rest				70		19	\$ 245.00
77245	(x2) 60"w Planner Studio Foot Rest				70		21	\$ 245.00
77246	(x2) 72"w Planner Studio Foot Rest		******	*****	70		26	\$ 245.00

Tables Planner® Studio

Planner Studio Tables — 36" & 42" Deep

Model	Description		D"	w"	H"	F.C.	Cube	WT	List Price
36" Deej	p Models								
25200F	Planner Studio 36x48 Table	29" Fixed-Height w/casters	36	48	29	70		112	\$ 995.00
25201F	Planner Studio 36x48 Table	29" Fixed-Height w/glides	36	48	29	70		112	\$ 995.00
25202F	Planner Studio 36x48 Table	36" Fixed-Height w/casters	36	48	36	70		115	\$ 1,025.00
25203F	Planner Studio 36x48 Table	36" Fixed-Height w/glides	36	48	36	70		115	\$ 1,025.00
25204F	Planner Studio 36x48 Table	40" Fixed-Height w/casters	36	48	40	70		119	\$ 1,050.00
25205F	Planner Studio 36x48 Table	40" Fixed-Height w/glides	36	48	40	70		119	\$ 1,050.00
25206F	Planner Studio 36x60 Table	29" Fixed-Height w/casters	36	60	29	70		127	\$ 1,050.00
25207F	Planner Studio 36x60 Table	29" Fixed-Height w/glides	36	60	29	70		127	\$ 1,050.00
25208F	Planner Studio 36x60 Table	36" Fixed-Height w/casters	36	60	36	70		130	\$ 1,075.00
25209F	Planner Studio 36x60 Table	36" Fixed-Height w/glides	36	60	36	70		130	\$ 1,075.00
25210F	Planner Studio 36x60 Table	40" Fixed-Height w/casters	36	60	40	70		134	\$ 1,100.00
25211F	Planner Studio 36x60 Table	40" Fixed-Height w/glides	36	60	40	70		134	\$ 1,100.00
25212F	Planner Studio 36x72 Table	29" Fixed-Height w/casters	36	72	29	70		143	\$ 1,150.00
25213F	Planner Studio 36x72 Table	29" Fixed-Height w/glides	36	72	29	70		143	\$ 1,150.00
25214F	Planner Studio 36x72 Table	36" Fixed-Height w/casters	36	72	36	70		146	\$ 1,175.00
25215F	Planner Studio 36x72 Table	36" Fixed-Height w/glides	36	72	36	70		146	\$ 1,175.00
25216F	Planner Studio 36x72 Table	40" Fixed-Height w/casters	36	72	40	70		150	\$ 1,200.00
25217F	Planner Studio 36x72 Table	40" Fixed-Height w/glides	36	72	40	70		150	\$ 1,200.00
42″ Dee	p Models								
25218F	Planner Studio 42x48 Table	29" Fixed-Height w/casters	42	48	29	70		120	\$ 1,050.00
25219F	Planner Studio 42x48 Table	29" Fixed-Height w/glides	42	48	29	70		120	\$ 1,050.00
25220F	Planner Studio 42x48 Table	36" Fixed-Height w/casters	42	48	36	70		123	\$ 1,075.00
25221F	Planner Studio 42x48 Table	36" Fixed-Height w/glides	42	48	36	70		123	\$ 1,075.00
25222F	Planner Studio 42x48 Table	40" Fixed-Height w/casters	42	48	40	70		127	\$ 1,100.00
25223F	Planner Studio 42x48 Table	40" Fixed-Height w/glides	42	48	40	70		127	\$ 1,100.00
25224F	Planner Studio 42x60 Table	29" Fixed-Height w/casters	42	60	29	70		138	\$ 1,125.00
25225F	Planner Studio 42x60 Table	29" Fixed-Height w/glides	42	60	29	70		138	\$ 1,125.00
25226F	Planner Studio 42x60 Table	36" Fixed-Height w/casters	42	60	36	70		141	\$ 1,150.00
25227F	Planner Studio 42x60 Table	36" Fixed-Height w/glides	42	60	36	70		141	\$ 1,150.00
25228F	Planner Studio 42x60 Table	40" Fixed-Height w/casters	42	60	40	70		145	\$ 1,175.00
25229F	Planner Studio 42x60 Table	40" Fixed-Height w/glides	42	60	40	70		145	\$ 1,175.00
25230F	Planner Studio 42x72 Table	29" Fixed-Height w/casters	42	72	29	70		156	\$ 1,225.00
25231F	Planner Studio 42x72 Table	29" Fixed-Height w/glides	42	72	29	70		156	\$ 1,225.00
25232F	Planner Studio 42x72 Table	36" Fixed-Height w/casters	42	72	36	70		159	\$ 1,250.00
25233F	Planner Studio 42x72 Table	36" Fixed-Height w/glides	42	72	36	70		159	\$ 1,250.00
25234F	Planner Studio 42x72 Table	40" Fixed-Height w/casters	42	72	40	70		163	\$ 1,275.00
25235F	Planner Studio 42x72 Table	40" Fixed-Height w/glides	42	72	40	70		163	\$ 1,275.00



Planner Studio Power Strip

Model	Description	D"	w"	H"	F.C.	Cube	WT	List Price
	Planner Studio Power Strip	6.82	7.52	3.18	70	1	4	\$ 199.00

36"d x 60"w Planner Studio, Model 25210TRESPA/PL 40"h, Shown in Trespa Black top with and Platinum legs.

Apple AP

Planner Studio Tables — 36" Deep Trespa®

The Planner Studio table with Trespa TopLab top is designed to meet the needs of demanding creative and science learning spaces. The 1/2" thick work surface consists of Trespa TopLab® PLUS material, which is resistant to a large number of aggressive chemicals as identified by SEFA (Scientific Equipment and Furniture Association) and PSI (Professional Services Industries), if cleaned within 24 hours.

• Strong, 14-gauge steel legs are protected with a durable • Trespa Planner Studio is available in 36x60" size only. powder coat surface.

Model	Description		D"	w"	H"	F.C.	Cube	WT	List Price
36" x 60" Trespa W	(Trespa top available in 36"x60" size only).								
25206TRESPA/	Planner Studio 36x60	29" Fixed-Height w/casters	36	60	29	70		127	\$ 2,250.00
25207TRESPA/	Planner Studio 36x60	29" Fixed-Height w/glides	36	60	29	70		127	\$ 2,250.00
25208TRESPA/	Planner Studio 36x60	36" Fixed-Height w/casters	36	60	36	70		130	\$ 2,275.00
25209TRESPA/	Planner Studio 36x60	36" Fixed-Height w/glides	36	60	36	70		130	\$ 2,275.00
25210TRESPA/	Planner Studio 36x60	40" Fixed-Height w/casters	36	60	40	70		134	\$ 2,300.00
25211TRESPA/	Planner Studio 36x60	40" Fixed-Height w/glides	36	60	40	70		134	\$ 2,300.00





Tables Planner[®] Studio



matching 3mm edge and Apple legs.

Accessories



J

Model	Description	D"	w"	H"	F.C.	Cube	WT	List Price
Second	Surface Shelf Kits (Shelf Kit is finished in Grey only) for 36" and 40" h on	ly.						
77253	Second Surface Kit for 48"d x 48"w Studio Tables				70		51	\$ 350.00
77254	Second Surface Kit for 48"d x 60"w Studio Tables				70		57	\$ 400.00
77255	Second Surface Kit for 48"d x 72"w Studio Tables				70		71	\$ 450.00
Foot Re	sts (for 36"h & 40"h Planner Studio Tables, Platinum only)							
77244	(x2) 48"w Planner Studio Foot Rest				70		19	\$ 245.00
77245	(x2) 60"w Planner Studio Foot Rest				70		21	\$ 245.00
77246	(x2) 72"w Planner Studio Foot Rest				70		26	\$ 245.00
Power S	trip					•••••		
77248	Planner Studio Power Strip	6.82	7.52	3.18	70	1	4	\$ 199.00
Backpa	:k Hook					*****		
77249	Planner Studio Backpack Hook	3	3	3			2	\$ 20.00
						•••••		• •••••



48"d x 60"w Planner Studio, Model 25246f 40"h, Shown in Mission Maple top with matching 3mm edge and Platinum legs.

Model	Description		D"	w"	H"	F.C.	Cube	WT	List Price
48" Dee	p Models								
25236F	Planner Studio 48x48 Table	29" Fixed-Height w/casters	48	48	29	70		143	\$ 1,200.00
25237F	Planner Studio 48x48 Table	29" Fixed-Height w/glides	48	48	29	70		143	\$ 1,200.00
25238F	Planner Studio 48x48 Table	36" Fixed-Height w/casters	48	48	36	70		146	\$ 1,225.00
25239F	Planner Studio 48x48 Table	36" Fixed-Height w/glides	48	48	36	70		146	\$ 1,225.00
25240F	Planner Studio 48x48 Table	40" Fixed-Height w/casters	48	48	40	70		150	\$ 1,250.00
25241F	Planner Studio 48x48 Table	40" Fixed-Height w/glides	48	48	40	70		150	\$ 1,250.00
25242F	Planner Studio 48x60 Table	29" Fixed-Height w/casters	48	60	29	70		165	\$ 1,325.00
25243F	Planner Studio 48x60 Table	29" Fixed-Height w/glides	48	60	29	70		165	\$ 1,325.00
25244F	Planner Studio 48x60 Table	36" Fixed-Height w/casters	48	60	36	70		168	\$ 1,350.00
25245F	Planner Studio 48x60 Table	36" Fixed-Height w/glides	48	60	36	70		168	\$ 1,350.00
25246F	Planner Studio 48x60 Table	40" Fixed-Height w/casters	48	60	40	70		172	\$ 1,375.00
25247F	Planner Studio 48x60 Table	40" Fixed-Height w/glides	48	60	40	70		172	\$ 1,375.00
25248F	Planner Studio 48x72 Table	29" Fixed-Height w/casters	48	72	29	70		188	\$ 1,450.00
25249F	Planner Studio 48x72 Table	29" Fixed-Height w/glides	48	72	29	70		188	\$ 1,450.00
25250F	Planner Studio 48x72 Table	36" Fixed-Height w/casters	48	72	36	70		191	\$ 1,475.00
25251F	Planner Studio 48x72 Table	36" Fixed-Height w/glides	48	72	36	70		191	\$ 1,475.00
25252F	Planner Studio 48x72 Table	40" Fixed-Height w/casters	48	72	40	70		195	\$ 1,500.00
25253F	Planner Studio 48x72 Table	40" Fixed-Height w/glides	48	72	40	70		195	\$ 1,500.00

Planner Studio Laminate Color Choice

Pewter Mesh PEW	Mission Maple MIM	Whiteb
w/matching 3mm edge	w/matching 3mm edge	w/Grey [No

Planner Studio Leg Color Choice

- • A	Apple AP 🛛 🤇	Cerulean CE	Charcoal CG	Orange OR	
--------------	--------------	-------------	-------------	-----------	--

Planner Studio Tables — 48" Deep

These tables are designed to meet the needs of today's creative learning spaces. These sophisticated 29"h, 36"h and 40"h tables meet the demanding needs of your Makerspace, without the pared down "shop-class" aesthetics. The adaptive urban industrial style allows for crossover application in media centers, active learning spaces, common areas or any space that encourages collaboration and social learning.

- Strong, 14-gauge steel legs are protected with a durable powder coat surface.
- Optional foot rest available for 36" & 42" height Studio tables, Platinum finish only.
- Sturdy 1¼" desktop with a highpressure laminate surface.
- Optional second surface shelf kits available, in Grey only.
- Planner Studio comes standard with 4" diameter casters, with all 4 wheels lockable.

board FWB * lorth Sea] 3mm edge

Planner Studio Has THREE Top Color Options

Choice 1 – Pewter Mesh top/matching 3mm edge Choice 2 – Mission Maple top/matching 3mm edge *Choice 3 – Whiteboard top/Grey "North Sea" 3mm edge

* Whiteboard laminate top, add \$125 to list price.

* Whiteboard laminate surface has a 1-year warranty.

Planner Studio Has ONE Top and Edge Profile



1 1/4" top with 3mm flat edge. F to follow Model No.

Platinum PL

Tables Planner® Studio

48"d x 48"w Planner Studio, Model 25239BUTCHER/PL 36"h, Shown in Butcher Block top and Charcoal legs with optional Foot Rails, Model 77244.

Planner Studio Tables – Butcher Block

The sturdy legs match the Planner Studio series and come in Studio's 5 colors. Meet the demanding needs of your Makerspace, without the pared down "shop-class" aesthetics.

- Strong, 14-gauge steel legs are protected with a durable powder coat surface.
- Sturdy 1 3/4" solid birchwood butcher block.
- Butcher Block Tables come in three sizes: 36 "x72", 30 "x60" or 48 "x48" only.
- Butcher Block tops are a natural wood surface and each top is unique, no two are alike.

Model	Description		D"	w"	H"	F.C.	Cube	WT	List Price
36"x72" Butcher Bl	ock Models								
25212BUTCHER/	Planner Studio 36x72	29" Fixed-Height w/casters	36	72	29	70		174	\$ 1,745.00
25213BUTCHER/	Planner Studio 36x72	29" Fixed-Height w/glides	36	72	29	70		174	\$ 1,745.00
25214BUTCHER/	Planner Studio 36x72	36" Fixed-Height w/casters	36	72	36	70		177	\$ 1,770.00
25215BUTCHER/	Planner Studio 36x72	36" Fixed-Height w/glides	36	72	36	70		177	\$ 1,770.00
25216BUTCHER/	Planner Studio 36x72	40" Fixed-Height w/casters	36	72	40	70		181	\$ 1,795.00
25217BUTCHER/	Planner Studio 36x72	40" Fixed-Height w/glides	36	72	40	70		181	\$ 1,795.00
48" x 48" Butcher B	lock Models								
25236BUTCHER/	Planner Studio 48x48	29" Fixed-Height w/casters	48	48	29	70		143	\$ 1,795.00
25237BUTCHER/	Planner Studio 48x48	29" Fixed-Height w/glides	48	48	29	70		143	\$ 1,795.00
25238BUTCHER/	Planner Studio 48x48	36" Fixed-Height w/casters	48	48	36	70		146	\$ 1,820.00
25239BUTCHER/	Planner Studio 48x48	36" Fixed-Height w/glides	48	48	36	70		146	\$ 1,820.00
25240BUTCHER/	Planner Studio 48x48	40" Fixed-Height w/casters	48	48	40	70		150	\$ 1,845.00
25241BUTCHER/	Planner Studio 48x48	40" Fixed-Height w/glides	48	48	40	70		150	\$ 1,845.00

Planner Studio Leg Color Choice

● Apple AP ● Cerulean CE ● Charcoal CG ● Orange OR ● Platinum PL

36"d x 72"w Planner Studio, 25212BUTCHER/CE 29"h, Shown in Butcher Block top and Cerulean legs with optional Oodle stools in Cerulean and Charcoal..

36"d x 72"w Planner Studio, 25214BUTCHER/CG 36"h, Shown in Butcher Block top and Charcoal legs with optional Flavors 24" Fixed-Height Stools.



Tables Planner[®] Studio

A fresh addition to Planner Studio.

30"d x 60"w Planner Studio, Model 25256F 29"h, Shown in Mission Maple top with optional Groove® Mobile Stack chairs in Mint.

Planner Studio Tables — 30" Deep

The Planner is ideal for all kinds of classroom activities. The new 30" depth allows for more intimate work spaces and adapts well with smaller classroms. The heavy-duty construction contributes to a sturdy work surface that can hold 400 pounds. Planner Studio tables are shipped ready to assemble.

- Strong, 14-gauge steel legs are protected with a durable powder coat surface.
- Sturdy 1 1/4" desktop with a high-pressure laminate surface. • 3 top colors.

• 3mm flat edges.

Model	Description		D"	w"	H"	F.C.	Cube	WT	List Price
25254F	Planner Studio 30x48	Adjustable-Height w/casters	30	48	29-40	70	3.0	95	\$ 999.00
25255F	Planner Studio 30x48	Adjustable-Height w/glides	30	48	29-40	70	3.0	99	\$ 999.00
25256F	Planner Studio 30x60	Adjustable-Height w/casters	30	60	29-40	70	3.8	107	\$1,099.00
25257F	Planner Studio 30x60	Adjustable-Height w/glides	30	60	29-40	70	3.8	111	\$1,099.00
25258F	Planner Studio 30x72	Adjustable-Height w/casters	30	72	29-40	70	4.5	119	\$1,199.00
25259F	Planner Studio 30x72	Adjustable Height w/glides	30	72	29-40	70	4.5	122	\$1,199.00
Foot Rests (f	or 30" d Planner Studio Tables, Pl	atinum only - Foot Rests not compatil	ble with Lov	v Range Inse	erts.)				
70004	(x1) 48"w Planner Studio F	oot Rest				70		19	\$ 179.00
70005	(x1) 60"w Planner Studio F	oot Rest				70		21	\$ 179.00
70006	(x1) 72"w Planner Studio F	oot Rest				70		26	\$ 179.00

Planner Studio Laminate Color Choice

Pewter Mesh PEW	Mission Maple MIM	Whitebo
w/matching 3mm edge	w/matching 3mm edge	w/Grey [Nor

oard FWB * orth Sea] 3mm edge

Planner Studio Leg Color Choice - 30" Deep Tables Platinum Frame Only

Platinum PL



Optional Low Range Leg Available (21-29")

See Price List for Models & Prices

Planner Studio Has THREE Top Color Options

Choice 1 – Pewter Mesh top/matching 3mm edge Choice 2 – Mission Maple top/matching 3mm edge *Choice 3 - Whiteboard top/Grey "North Sea" 3mm edge

* Whiteboard laminate top, add \$125 to list price. * Whiteboard laminate surface has a 1-year warranty

Planner Studio Has ONE Top and Edge Profile



1 1/4" top with 3mm flat edge. to follow Model No.

*Standard 3/8" bumper edges available, no letter to follow Model No.

www.smithsystem.com | 800.328.1061



30"d x 60"w Planner Studio, Model 25256BUTCHER

36"h, Shown in Butcher Block top and Platinum legs, opional Footrest, Model 70005 and optional Power Strip, Model 77248.

Planner Studio Tables — 30" Deep – Butcher Block

The Planner is ideal for all kinds of classroom activities. The new 30" depth allows for more intimate work spaces and adapts well with smaller classroms. The heavy-duty construction contributes to a sturdy work surface that can hold 400 pounds. Planner Studio tables are shipped ready to assemble.

- Strong, 14-gauge steel legs are protected Sturdy 1 3/4" solid birchwood butcher block. with a durable powder coat surface.
- 3mm flat edges.

Model	Description		D"	w"	H"	F.C.	Cube	WT	List Price
25256BUTCHER	Planner Studio 30x60	Adjustable-Height w/casters	30	60	29-40	70	3.8	115	\$1,595.00
25257BUTCHER	Planner Studio 30x60	Adjustable-Height w/glides	30	60	29-40	70	3.8	119	\$1,595.00



Groove Stools

24"h and 30"h Groove stools stack neatly and can be stored when students prefer to stand.

Tables Planner[®] Studio

This all-new whiteboard puts messages in motion.

Model 25270F PEW/CE 12" x 46" Planner Bench paired with Model 25230F PEW/CE 36"d x 60"w x 29"h, both Shown in Pewter Mesh top with matching 3mm edge and Cerulean legs.



Model 25271F MIM/PL 12x58 Single Bench. Shown in Mission Maple top with matching 3mm edge and Platinum legs.



Model 25273F MIM/PL 24.5x58 Double Bench. Shown in Mission Maple top with matching 3mm edge and Platinum legs.

Planner Studio – Bench

The sturdy legs match the Planner Studio series and come in Studio's 5 colors. Meet the demanding needs of your Makerspace, without the pared down "shop-class" aesthetics. The 46" Wide benches are made to pair with 60" Planner Studio Tables, while the 58" Wide benches are made to pair with 72" Planner Studio Tables.

- Strong, 14-gauge steel legs are protected Available in double or single sided with a durable powder coat surface.
- Sturdy 1¼" thick seating surface with a high-pressure laminate OR 1¾" butcher block.
- bench configurations. • Legs available in 5 color choices.

Model	Description	D"	w"	H"	F.C.	Cube	WT	List Price
Single Benches	12" Deep							
25270F	12x46 Single Bench	17	46	18	70		50	\$ 549.00
25270BUTCHER	12x46 Single Bench (Butcher Block)	17	46	18	70		55	\$ 649.00
25271F	12x58 Single Bench	17	58	18	70		59	\$ 649.00
25271BUTCHER	12x58 Single Bench (Butcher Block)	17	58	18	70		66	\$ 749.00
Double Benches	; 24.5" Deep							
25272F	24.5x46 Double Bench	25.5	46	18	70		83	\$ 849.00
25272BUTCHER	24.5x46 Double Bench (Butcher Block)	25.5	46	18	70		93	\$ 949.00
25273F	24.5x58 Double Bench	25.5	58	18	70		101	\$ 949.00
25273BUTCHER	24.5x58 Double Bench (Butcher Block)	25.5	58	18	70		115	\$ 1049.00

Planner Studio Laminate Color Choice

Pewter Mesh PEW w/matching 3mm edge		Mission Maple MIM w/matching 3mm edge			Butcher Block BUTCHER * 1 3/4" birchwood						
Planner Studio Le	Planner Studio Leg Color Choice										
	Cerule:	n CE	Charcoal CG		Orange OR	Platinum PL					

Planner Studio Bench Has TWO Top Options

(\mathbf{F}) 3mm Edge

1 1/4" top with 3mm flat edge. to follow Model No.

1 3/4" birchwood. TCHER to follow Model No.

29"h



Planner Studio Mobile Whiteboard,

Model 25260 Apple (AP)

Shown in Apple.

Planner Studio – Mobile Whiteboard

The Planner Studio Whiteboard perfectly complements our Planner Studio line of tables to create a unique and creative environment for today's learners. It provides a sophisticated looking two-sided laminated writing surface and includes a small shelf located on both sides to hold markers and erasers. The unit is available in 5 frame colors; Apple, Cerulean, Orange, Platinum and Charcoal. 4 locking casters provide mobility.

Model	Description	D"	w"	H"	F.C.	Cube	WT	List Price
25260	Planner Studio Mobile Whiteboa 29" Fixed-Height w/casters	rd 26	42	72	70		105	\$ 999.00
Planner S	tudio Leg Color Choice							
🔴 Арр	e AP 🔹 Cerulean CE 🔍	Charcoal <mark>CG</mark>	Or:	ange <mark>O</mark>	R	Platinum	PL	





Huddle-6 Student Desk, Model 01265 Shown with optional Steel Bookbox, Model 17015. Optional 17576 Casters.

Huddle[®] Student Desk

This compact collaborative learning desk offers maximum strength and stability. Its size allows more students to fit in a classroom and its trapezoid desktop enables compact circles to be created for group work. Features handy backpack peg. Choose from 14 standard laminate colors, 20 standard edge band and two leg colors. See size choices, below.

- Patented backpack peg that keeps student items organized, can be positioned inside or outside of either leg.
- Adjustable desk height, from 22"-32" in 1" increments.
- Durable desktop available in 1 1/4" or 3/4" thickness, all with a high-pressure laminate surface.
- Steel front panel adds stability.
- "H" Frame construction adds strength.
- Rugged powder coat surface on legs resists wear.
- Leg sets don't shimmy or rock.

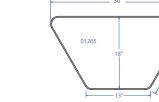
Model	Description	D"	w"	H"	F.C.	Cube	Wt.	UPS	List Price
01265	6' Huddle Desk, Circle, 6-Student	18	30	22-32	70	1.1	35	*	\$ 233.00
01266	7' Huddle Desk, Circle, 8-Student	18	31	22-32	70	1.1	36	*	\$ 237.00
01267	Huddle-8LS	24	31	22-32	70	1.4	42	*	\$ 251.00
Smith S	System recommends the Huddle-6 and Huddle-8 for grades k	<-5; Ηι	ıddle-	8LS for	uppe	r grade	es.		
Huddle	e Bookbox								
17015	Bookbox for Huddle-6 Desk #01265 – 6"w back	15	21	3.5	70	0.5	6	*	\$ 65.00
17016	Bookbox for Huddle-8 Desk #01266 & 01267 – 10"w back	15	21	3.5	70	0.5	6	*	\$ 65.00
Bookb	oxes available in Black and Platinum.								
30925	SW (Standard Width) Tote Tray w/housing	16.8	13.5	3	70	1.13	8	*	\$ 93.00
Cascac	le SW tote works on Model 01267 only.								



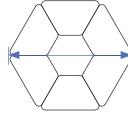
Huddle-6 Student Desk Model 01265. Shown in High Rise Oak top with Cerulean Blue edge and Platinum frame. Shown with optional Groove® Mobile Chairs, see page 40.



Patented backpack peg keeps student items organized, can be positioned inside or outside of either leg.

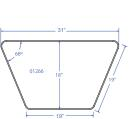


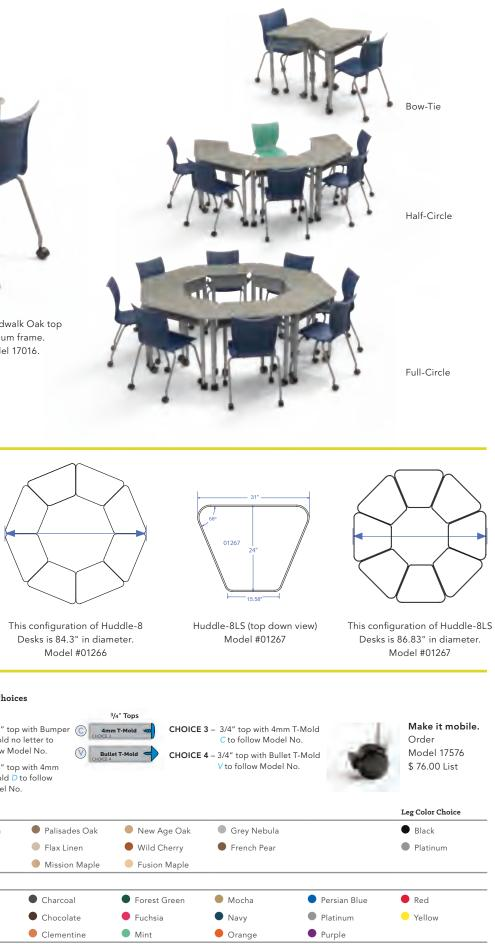
Huddle-6 (top down view) Model #01265



Configuration of Huddle-6 Desks is 63.8" in diameter.







Model #01266



Asian Night	Classic Linen	Palisades Oak
Boardwalk Oak	High Rise	Flax Linen
Pewter Mesh	Buka Bark	Mission Maple
lanner Huddle Desk E	dge Color Choice	
Apple	Burgundy	Charcoal
Black	Cerulean	Chocolate
Blueberry	Champagne	Clementine

www.smithsystem.com | 800.328.1061

Desks Planner[®]



Model 01272C Shown in Boardwalk Oak top with Orange edge and Platinum frame. Shown with optional Groove® Mobile Chair, Model 33855.

Planner Single-Student Desk

This spacious desk offers maximum strength and stability and is best suited for traditional classrooms. Features handy backpack peg. Choose from 14 standard laminate colors, and 20 standard edge colors.

- Patented backpack peg that keeps student items organized can be positioned inside or outside of either leq.
- Adjustable desk height, from 22"-32" in 1" increments.
- Durable desktop available in 1 1/4" or 3/4" thickness, all with a high pressure laminate surface.
- Edge moldings resist wear, choices available (see chart).
- Steel front panel adds stability.
- Rugged powder coat surface on legs resists wear.

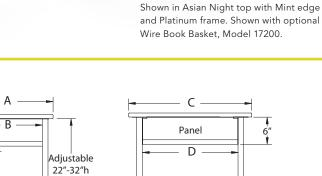
Model	Description		D"	w"	H"	F.C.	Cube	Wt.	UPS	List Price
20" De	ep Models									
01272	Planner Student Desk	Single-Student	20	27	22-32	70	1.0	36	*	\$ 226.00
01274	Planner Student Desk	Single-Student	20	36	22-32	70	1.4	42	*	\$ 260.00
01279	Planner Student Desk	Single-Student	20	32	22-32	70	1.8	40	*	\$ 242.00
24" De	ep Models									
01285	Planner Student Desk	Single-Student	24	27	22-32	70	1.3	42	*	\$ 252.00
01286	Planner Student Desk	Single-Student	24	36	22-32	70	1.8	50	*	\$ 278.00



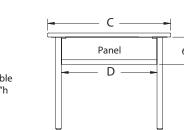
edge and Platinum frame. Shown with optional Groove Mobile Chair, Model 33855.

Dimension Chart

Model	A	В	с	D	
01272	20"	15.25"	27"	21"	
01274	20"	15.25"	36"	30"	
01279	20"	15.25"	32"	26"	
01285	24"	19.25"	27"	21"	
01286	24"	19.25"	36"	30"	



П



Model 01272C



Model 01290


Shown in Grey Nebula top with Navy edge and Black frame. Shown with two optional Steel Bookboxes, Model 17190.

01284 Planne 24" Deep Mode 01287 Planne 01288 Planne

Dimension Chart

Model	A	в	С	D
01276	20"	15.25"	48"	42"
01278	20"	15.25"	54"	48"
01280	20"	15.25"	60"	54"
01284	20"	15.25"	72"	66"
01287	24"	19.25"	48"	42"
01288	24"	19.25"	54"	48"
01289	24"	19.25"	60"	54"
01290	24"	19.25"	72"	66"

Planner Desks Have Top and Edge Choices



Planner Desk Laminate	e Color Choice	
Asian Night	Classic Linen	Palisades Oak
Boardwalk Oak	High Rise	Flax Linen
Pewter Mesh	Buka Bark	Mission Maple
Planner Desk Edge Colo	or Choice	
Apple	Burgundy	Charcoal

Cerulean

Chocolate

Clementine

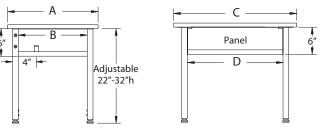
Blueberry Champagne View all finish options on page 271.

Black

Planner Two-Student Desk

This desk offers maximum strength and stability while providing ample workspace for two students. Features handy backpack peg. Choose from 14 standard laminate colors, and 20 standard edge colors.

Model	Description		D"	w"	H"	F.C.	Cube	Wt.	UPS	List Price
20" De	ep Models									
01276	Planner Student Desk	Two-Student	20	48	22-32	70	1.8	50	*	\$ 292.00
01278	Planner Student Desk	Two-Student	20	54	22-32	70	2.0	54		\$ 307.00
01280	Planner Student Desk	Two-Student	20	60	22-32	70	2.2	75		\$ 323.00
01284	Planner Student Desk	Two-Student	20	72	22-32	70	2.5	89		\$ 362.00
24" De	ep Models									
01287	Planner Student Desk	Two-Student	24	48	22-32	70	2.2	61		\$ 312.00
01288	Planner Student Desk	Two-Student	24	54	22-32	70	2.4	67		\$ 342.00
01289	Planner Student Desk	Two-Student	24	60	22-32	70	2.7	84		\$ 383.00
01290	Planner Student Desk	Two-Student	24	72	22-32	70	3.1	98		\$ 426.00







Planner Single-Student Desks with In2it Stack Chairs in the classroom.



20" deep Planner Three-Student Desk, Model 01295

Shown in Classic Linen top with Persian Blue edge and Platinum frame. Shown with optional Flavors Chairs in Persian Blue.

Planner[®] Three-Student Desk

This spacious desk offers maximum strength and stability for three students and is best suited for traditional classrooms. Features handy backpack pegs. Choose from 14 standard laminate colors and 20 standard edge colors.

- Patented backpack peg that keeps student items organized can be positioned inside or outside either leg.
- Adjustable desk height, from 22"-32" in 1" increments.
- Edge moldings resist wear, choices available (see chart).
- Steel front panel adds stability.
- Rugged powder coat surface on legs
- Durable desktop available in 1 1/4" only, with high-pressure laminate surface.

Model	Description		D"	w"	H"	F.C.	Cube	Wt.	UPS	List Price
20" Deep										
01295	Planner Student Desk	Three-Student	20	84	22-32	70	2.9	86		\$ 417.00
24" Deep	Models									
01296	Planner Student Desk	Three-Student	24	84	22-32	70	2.9	98		\$ 482.00

Planner Three-Student Desk Has Top and Edge Choices

1 1/4" Tops 3/8" Bumper T-Mold CHOICE 1	CHOICE 1 – 1 1/4" top with Bump no letter to follow Mo	er T-Mold		E 2 – op with 4mm T-Mold ow Model No.	y	ADD POWER DETAILS ON PAGE 272
Planner Desk Laminate	Color Choice					Leg Color Choice
Asian Night	Classic Linen	Palisades Oak	New Age Oak	Grey Nebula		Black
Boardwalk Oak	High Rise	Flax Linen	Wild Cherry	French Pear		Platinum
Pewter Mesh	Buka Bark	Mission Maple	Fusion Maple			
Planner Desk Edge Colo	or Choice					
Apple	Burgundy	Charcoal	Forest Green	Mocha	Persian Blue	Red
Black	Cerulean	Chocolate	Fuchsia	Navy	Platinum	Yellow
Blueberry	Champagne	Clementine	 Mint 	Orange	Purple	

View all finish options on page 271.



•

•

Cascade[®] Storage

The 3" EW totes can be used under select desks; Silhouette®, Planner, and Arc[™].

Planner Student Desk, Model 01272V shown with optional Tote Tray with Housing Model 30926





Tote Trays

Translucent tote trays interface with Cascade Storage Units that hold totes.

- EW and SW totes work on 20 x 27 rectangles and larger.
- SW tote works with Huddle-8 LS Desk, Model 01267.

Cascade Tote C	Compatibility	,	
Desks	sw	EW	
Planner Student	V	~	
Planner Two-Student	V	~	
Planner Three-Student	V	~	
Huddle [®] - 8 LS	V	×	
Huddle - 6	×	×	
Huddle - 8	X	X	

Model	Description		D"	w"	H"	F.C.	Cube	WT.	UPS	List Price
30926	EW (Extra Wide) Tote Tray	w/housing	16.8	19.6	3	70	1.13	10	*	\$ 103.00
30925	SW (Standard Width) Tote Tray*	w/housing	16.8	13.5	3	70	1.13	8	*	\$ 93.00
	1267 Huddle Desk									

se with 01267 Huddle Desk



Steel Bookbox Durable Steel Bookbox in

rugged Black or Platinum powder coat finish.



Wire Book Basket Wire Book Basket in

rugged Black powder coat finish.



Wire basket for small electronics or books.

Model	Description	D"	w"	H"	F.C.	Cube	WT.	UPS	List Price
17190	Steel Bookbox	15	20	4	70	3.0	8	*	\$ 61.00
17200	Wire Book Basket	15	18	3.5	70	3.0	5	*	\$ 51.00
17018	Technology basket	13	10	2	70	3.0	1	*	\$ 59.00



Casters

Add easy mobility to Planner Student Desks with these casters.

Model	Description	D"	w"	H"	F.C.	Cube	WT.	UPS	List Price
17576	3" Dual-Wheel Caster Set of 4, 4 locking. BLACK.	3" dia.		3"	70	0.1	5	*	\$ 76.00
17577	_ 3" Dual-Wheel Caster Set of 4, 4 locking. COLOR*	3" dia.		3"	70	0.1	5	*	\$ 96.00
	*Model 17577 comes in your choice of Apple APL, Cerulean (CER, Charco	al <mark>CGR</mark> , C	Drange <mark>O</mark>	<mark>RG</mark> or Plat	inum <mark>PLT</mark> .			

Tables Planner[®]



36" deep Rectangle Planner Activity Table, Model 25570L Shown in Fusion Maple with Purple edge and Platinum frame, low range legs. Shown with optional Flavors Stack Chairs, Model 11845 in Purple, Chocolate and Cerulean.



Model 25980V 20"d x 72"w. Shown in New Age Oak top with Apple edge and Platinum frame.



Model 25520 30"d x 60"w. Shown in Flax Linen top with Cerulean edge and platinum frame equipped with 3" casters, Model 17576.



Model 25830 24"d x 72"w. Shown in non-standard Grey Mesh top with Blueberry edge and Platinum frame.



Model 25700 42"d x 60"w. Shown in Fusion Maple top with Charcoal edge and Platinum frame.

Planner Rectangle Activity Tables

This table offers maximum strength and stability for a wide variety of classroom uses. Three height ranges available allow you to fit the table to the grade range of the student. Choose from 14 standard laminate colors, 20 standard edge colors and two leg colors (Black and Platinum).

- · High-pressure laminate surface resists wear.
- · Choose from several edge treatments.

Structural Framing

Model Description



20", 24", 30" & 36"

Center support channel is 2" by 3" wide of 14-gauge

steel, with 11-gauge steel

endplates for maximum

deep Models

stability.

20" Deep Models 25950 Planner Activity Table Planner Activity Table 25960 25970 Planner Activity Table 25980 Planner Activity Table 25990 Planner Activity Table 24" Deep Models 25800 Planner Activity Table 25810 Planner Activity Table Planner Activity Table 25820 25830 Planner Activity Table 25840 Planner Activity Table 30" Deep Models 25500 Planner Activity Table 25510 Planner Activity Table

Planner Activity Table 25520 Structural Framing 25530 Planner Activity Table 25540 Planner Activity Table

36" Deep Models

42" Deep Models

applies.

42" & 48" deep Models Two 2" x 3" 14-gauge steel support channels with 11-gauge steel endplates provide maximum stability.



*Please note: When ordering a

power unit (p. 252), it cannot be placed in the center of 20" deep, 24" deep, 30" deep or 36" deep models.

Optional Legs for 30" and 36" Deep Models:

Planner Activity Tables Have Top and Edge Choices



www.smithsystem.com | 800.328.1061

- Table height adjusts 24" to 34" in 1" increments, meets ADA requirements.
- 1" adjustable leveling glides provide stability on uneven floors.

Model	Description		D"	w"	H"	F.C.	Cube	WT.	UPS	List Price
20" De	ep Models									
25950	Planner Activity Table	Rectangle	20	36	24-34	70	1.7	58	*	\$ 333.00
25960	Planner Activity Table	Rectangle	20	48	24-34	70	2.2	64	*	\$ 380.00
25970	Planner Activity Table	Rectangle	20	60	24-34	70	2.8	73		\$ 430.00
25980	Planner Activity Table	Rectangle	20	72	24-34	70	3.3	86		\$ 481.00
25990	Planner Activity Table	Rectangle	20	90	24-34	70	4.2	108		\$ 516.00
24" De	ep Models									
25800	Planner Activity Table	Rectangle	24	36	24-34	70	2.0	60	*	\$ 367.00
25810	Planner Activity Table	Rectangle	24	48	24-34	70	2.6	69	*	\$ 411.00
25820	Planner Activity Table	Rectangle	24	60	24-34	70	3.3	76		\$ 463.00
25830	Planner Activity Table	Rectangle	24	72	24-34	70	4.0	105		\$ 515.00
25840	Planner Activity Table	Rectangle	24	90	24-34	70	5.0	122		\$ 568.00
30" De	ep Models									
25500	Planner Activity Table	Rectangle	30	36	24-34	70	2.5	76	*	\$ 447.00
25510	Planner Activity Table	Rectangle	30	48	24-34	70	3.0	90	*	\$ 466.00
25520	Planner Activity Table	Rectangle	30	60	24-34	70	3.8	104		\$ 518.00
25530	Planner Activity Table	Rectangle	30	72	24-34	70	4.5	120		\$ 572.00
25540	Planner Activity Table	Rectangle	30	90	24-34	70	6.3	137	*****	\$ 667.00
36" De	ep Models									
25550	Planner Activity Table	Rectangle	36	48	24-34	70	3.6	102		\$ 545.00
25560	Planner Activity Table	Rectangle	36	60	24-34	70	4.5	118		\$ 565.00
25570	Planner Activity Table	Rectangle	36	72	24-34	70	5.4	135		\$ 612.00
25580	Planner Activity Table	Rectangle	36	90	24-34	70	6.8	158		\$ 718.00
42" De	ep Models									
25590	Planner Activity Table	Rectangle	42	90	24-34	70	8.75	195		\$ 892.00
25700	Planner Activity Table	Rectangle	42	60	24-34	70	5.8	143		\$ 694.00
25710	Planner Activity Table	Rectangle	42	72	24-34	70	7.0	163		\$ 763.00
48" De	ep Models			*****				******	*****	******
25720	Planner Activity Table	Rectangle	48	60	24-34	70	6.7	159		\$ 754.00
25730	Planner Activity Table	Rectangle	48	72	24-34	70	8.0	181		\$ 835.00
25740	Planner Activity Table	Rectangle	48	90	24-34	70	10.0	215		\$ 972.00
Option	al Legs for Planner Activi	ty (do not fit 42'	' or 48" de	pth tabl	es).					

• Low range available in 15-24"h. Add L following model number. Available in Black and Platinum frame only. Longer lead time

• Fixed height leg available in 29.5"h. Add X following model number. Available in Black only. Longer lead time applies.



CHOICE 3 - 3/4" top with 4mm T-Mold C to follow Model No. CHOICE 4 – 3/4" top with Bullet T-Mold V to follow Model No

Tables Planner®



Planner Trapezoid Activity Table Model 25600 Shown in non-standard Golden Oak top with Black edge and Black frame.



Planner Square Activity Table Model 25610 Shown in Wild Cherry top with Black edge and Black frame.



Planner Round Activity Table Model 25620 Shown in Asian Night top with Black edge and Platinum frame equipped with 3" casters, Model 17576.



Planner Half Moon Activity Table Model 25650

Shown in non-standard Grey Mesh top with Persian Blue edge and Platinum frame.



Planner Contour Activity Table Model 25660 Shown in non-standard Tan Echo top with Mint edge and Platinum frame.

Planner Activity Table


This table offers maximum strength and stability for a wide variety of classroom uses. Three height ranges available allow you to fit the table to the grade range of the student. Choose from 14 standard laminate colors, 20 standard edge colors and two leg colors.

- High-pressure laminate surface resists wear.
- Choose from several edge treatments.
- Table height adjusts 24" to 34" in 1" increments, meets ADA requirements.
- 1" adjustable leveling glides provide stability on uneven floors.

*Please note: When ordering a power unit (p. 190), it cannot be placed in the cer

Model	Description		D"	w"	H"	F.C.	Cube	WT.	UPS	List Price
25600	Planner Activity Table	Trapezoid	30	60	24-34	70	3.8	90		\$ 506.00
25610	Planner Activity Table	Square	48	48	24-34	70	4.8	133		\$ 640.00
25620	Planner Activity Table	Round	42"dia.		24-34	70	3.7	86		\$ 537.00
25630	Planner Activity Table	Round	48"dia.		24-34	70	4.8	98		\$ 582.00
25640	Planner Activity Table	Round	60"dia.		24-34	70	7.5	148		\$ 778.00
25650	Planner Activity Table	Half Moon	36	72	24-34	70	5.25	102		\$ 609.00
25660	Planner Activity Table	Contour	36	72	24-34	70	5.25	128		\$ 620.00
Not Shown										
25665	Planner Activity Table	Kidney	48	72	24-34	70	7.0	149		\$ 831.00
25645	Planner Activity Table	Flower	60"dia.		24-34	70	7.5	148		\$ 778.00
		••••••••••••••••••	• • • • • • • • • • • • • • • • • • • •							

Planner Activity Tables Have Top and Edge Choices



Planner Activity Laminate Color Choice								
Asian Night	Classic Linen	Palisades Oak						
Boardwalk Oak	High Rise	Flax Linen						
Pewter Mesh	Buka Bark	Mission Maple						

Apple	Burgundy	Charcoal	
 Black 	Cerulean	Chocolate	
Blueberry	Champagne	Clementine	

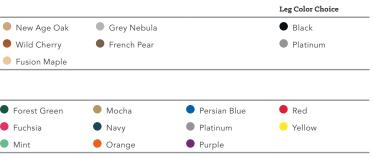
- Low range available in 15-24"h. Add L following model number. Longer lead time may apply. (not for 42" or 48" depths).
- Fixed height leg available in 29.5"h. Add X following model number. Available in Black only. (30" & 36" depths).

nter	of	these	tables.



Make it mobile. Order Model 17576 \$ 76.00 List







Choose a durable high-pressure laminate top or Trespa TopLab Plus top that offers excellent chemical resistance.



This sturdy, 1 3/4" thick birchwood top provides solid functionality and a contemporary design aesthetic for science, art and maker environments. The table provides ample space for projects of all kinds.

- Supports up to 400 lbs.
- 1" adjustable leveling glides provide stability on uneven floors. • Table height adjusts 24" to 34" in 1" increments, meets ADA requirements. • Color choices: Platinum or Black frame.

Model	Description	D"	w"	H"	F.C.	Cube Wt.	UPS	List Price
25521	Planner Butcher Block Table	30	60	24-34	70	112		\$ 1013.00

30x60 Planner Butcher Block table.

Model 25521



Model 11266 Shown in Graphite Nebula top with Black edge and Black frame.

Planner Science Table with Laminate Top

1 1/4" thick with vinyl edge band. Graphite Nebula laminate top with Black edge. Choose Black or Platinum frame.

- Supports up to 400 lbs.
- Table height adjusts 24" to 34" in 1" increments, meets ADA requirements.
- 1" adjustable leveling glides provide stability on uneven floors.

Description		D"	w"	H"	F.C.	Cube	Wt.	UPS List Price
Planner Science Table	Laminate Top	24	48	24-34	70	2.3	85	\$ 447.00
Planner Science Table	Laminate Top	24	54	24-34	70	2.6	90	\$ 471.00
Planner Science Table	Laminate Top	24	60	24-34	70	2.9	95	\$ 496.00
Planner Science Table	Laminate Top	24	72	24-34	70	3.5	110	\$ 548.00
	Planner Science Table Planner Science Table Planner Science Table	*	Planner Science Table Laminate Top 24 Planner Science Table Laminate Top 24 Planner Science Table Laminate Top 24	Planner Science Table Laminate Top 24 48 Planner Science Table Laminate Top 24 54 Planner Science Table Laminate Top 24 60	Planner Science Table Laminate Top 24 48 24-34 Planner Science Table Laminate Top 24 54 24-34 Planner Science Table Laminate Top 24 60 24-34	Planner Science TableLaminate Top244824-3470Planner Science TableLaminate Top245424-3470Planner Science TableLaminate Top246024-3470	Planner Science TableLaminate Top244824-34702.3Planner Science TableLaminate Top245424-34702.6Planner Science TableLaminate Top246024-34702.9	Planner Science TableLaminate Top244824-34702.385Planner Science TableLaminate Top245424-34702.690Planner Science TableLaminate Top246024-34702.995

Graphite Nebula is available in these sizes only at no upcharge. If over 20 are ordered on other models the upcharge will be waived.



Model 25705

Shown in Black Trespa TopLab Plus and Platinum frame. Shown with optional Groove® Adjustable Chairs, Model 33840.





Make it mobile. Order Model 17576 \$ 76.00 List

Trespa[®] TopLab[®] Plus Planner Science Table

This sturdy, contemporary science table provides sleek looks and solid functionality. Its Trespa TopLab Plus work surface is designed for maximum durability. It is resistant to a large number of aggressive chemicals (as identified by SEFA and PSI) if cleaned within 24 hours. The table provides ample space for projects of all kinds.

• Supports up to 400 lbs.

• Table height adjusts 24" to 34" in 1" increments, meets ADA requirements.

- 1" adjustable leveling glides provide stability on uneven floors.
- Color Choices: Black top color only; Platinum or Black frame.

Model	Description	D"	w"	H"	F.C.	Cube	Wt. UPS	List Price
24" Deep	Models							
11262	Trespa TopLab Plus Planner Science Table	24	48	24-34	70	2.3	112	\$ 1,163.00
11265	Trespa TopLab Plus Planner Science Table	24	54	24-34	70	2.6	122	\$ 1,296.00
11268	Trespa TopLab Plus Planner Science Table	24	60	24-34	70	2.9	130	\$ 1,395.00
11271	Trespa TopLab Plus Planner Science Table	24	72	24-34	70	3.5	152	\$ 1,628.00
30" Deep	o Models			**********		*******		
11288	Trespa TopLab Plus Planner Science Table	30	60	24-34	70	3.5	152	\$ 1,628.00
42" Deep	o Models							
25705	Trespa TopLab Plus Planner Science Table	42	60	24-34	70	5.0	180	\$ 2,246.00
25715	Trespa TopLab Plus Planner Science Table	42	72	24-34	70	6.0	202	\$ 2,618.00
48" Deep	o Models		*******			*******		
25725	Trespa TopLab Plus Planner Science Table	48	60	24-34	70	5.8	240	\$ 2,523.00
25735	Trespa TopLab Plus Planner Science Table	48	72	24-34	70	7.0	284	\$ 2,951.00

Trespa Color Choice	Frame
•	-

Frame Color Choice

Black
 Platinum
 Black

Lab Station Planner®



Planner Lab Station

Provides maximum strength and stability. Keeps cables and wires tucked neatly away with an integral Wire Manager. Comes with handy backpack pegs. Choose from 14 standard laminate colors, 20 standard edge colors and two frame colors.


- Available in multiple lengths and widths, allowing you to create workstations for one, two and three students.
- Cord cutout at rear of work surface. 8" high x 3" deep Wire Manager of 16-gauge steel with cable ports.

H"

1 1/4" thick top with high pressure laminate surface and 3/8" thick bumper edge molding stapled every 8".

Model

Description



Planner Lab Station, Model 24510. Shown in Grey Nebula top with Black edge and Black frame. Shown with optional Flat Panel Monitor Mount, Model 17351.

24" Deep	o Models									
24610	Planner Lab Station	One-Student	24	36	22-32	70	1.8	56	*	\$ 413.00
24500	Planner Lab Station	Two-Student	24	48	22-32	70	2.4	68	*	\$ 459.00
24510	Planner Lab Station	Two-Student	24	60	22-32	70	3.0	80		\$ 523.00
24520	Planner Lab Station	Two-Student	24	72	22-32	70	3.6	92		\$ 575.00
24620	Planner Lab Station	Three-Student	24	84	22-32	70	4.2	104		\$ 634.00
30" Deej	o Models									
24530	Planner Lab Station	One-Student	30	30	22-32	70	2.0	59	*	\$ 421.00
24630	Planner Lab Station	One-Student	30	36	22-32	70	2.5	65	*	\$ 460.00
24540	Planner Lab Station	Two-Student	30	48	22-32	70	3.0	80	*	\$ 495.00
24550	Planner Lab Station	Two-Student	30	60	22-32	70	3.8	95		\$ 573.00
24560	Planner Lab Station	Two-Student	30	72	22-32	70	4.5	110		\$ 635.00
24570	Planner Lab Station	Three-Student	30	84	22-32	70	5.5	125		\$ 696.00



Planner Cluster Work Center

Provides maximum strength and stability. Its semi-hexagonal shape allows three students to work in a compact space against a wall. Or put two together for a compact six-student work group. Includes a cutout in the desktop and a Wire Manager. Choose from 14 standard laminate colors, 20 standard edge colors and two frame colors.

- 1 1/4" thick top with high-pressure laminate surface and 3/8" thick bumper edge.
- Adjustable table height from 22" up to 32" in 1" increments.
- Chrome-plated lower legs resist scuffing.

Model Description

24580 Planner Cluster Work Center – Trap 40"x40"x40"x80"

Planner Lab, Corner Station

This maximizes space utilization by allowing students to work in a corner. It provides the strength and stability that Planner Labs are known for. Cutout in desktop helps manage cables while allowing a snug fit against both walls. Choose from 14 standard laminate colors, 20 standard edge colors and two frame colors. *Shown in Fusion Maple top with Black edge and Platinum frame.*

ſodel	Description	

24600 Planner Lab, Corner Station – 6-Sided Corner

F.C. Cube Wt. UPS List Price

Shown with optional Flat Panel Mounts with Tilt, Model 17351 \$ 149.00

- Legs of 1 1/4" square, 12-gauge steel tubes with powder coat finish.
- 1" adjustable leveling glides provide stability on uneven floors.

D"	w"	H"	F.C.	Cube	Wt.	UPS	List Price
35	80	22-32	70	5.4	125		\$ 769.00



D"	w"	H"	F.C.	Cube	Wt.	UPS	List Price
30	48	22-32	70	5.8	114		\$ 689.00

Access Station Planner®



• Adjustable table height from 22" up to 32" in 1" increments.

• Cord cutout at rear of work surface. 8" high x 3" deep Wire Manager of 16-gauge steel with cable ports.

Planner Access Station

Provides maximum strength and stability for computer work, plus great security for cables and wires thanks to a locking Wire Manager. Comes with handy backpack peg. Choose from 14 standard laminate colors, 20 standard edge colors and two frame colors.

- Chrome-plated lower legs resist scuffing.
- 1" adjustable leveling glides provide stability on uneven floors.
- Full-length locking 6" deep door has cord cutouts, providing easy access to wires.

Model	Description		D"	W"	H"	F.C.	Cube	Wt.	UPS	List Price
24" Deep	o Models									
11140	Planner Access Station	Single-Student	24	30	22-32	70	3.5	56	*	\$ 502.00
11141	Planner Access Station	Single-Student	24	36	22-32	70	4.25	63	*	\$ 540.00
11142	Planner Access Station	Single-Student	24	42	22-32	70	5.0	70		\$ 578.00
11143	Planner Access Station	Two-Student	24	48	22-32	70	5.7	76		\$ 604.00
11144	Planner Access Station	Two-Student	24	60	22-32	70	7.0	93		\$ 690.00
11145	Planner Access Station	Two-Student	24	72	22-32	70	8.5	110		\$ 771.00
11146	Planner Access Station	Three-Student	24	84	22-32	70	9.7	126		\$ 856.00
*24" Dee	p Models will not accommodate K	eyboard Trays.								
30" Deej	p Models									
11160	Planner Access Station	Single-Student	30	30	22-32	70	4.4	72	*	\$ 532.00

		5								
11161	Planner Access Station	Single-Student	30	36	22-32	70	5.4	79	*	\$ 574.00
11162	Planner Access Station	Single-Student	30	42	22-32	70	6.2	86		\$ 617.00
11163	Planner Access Station	Two-Student	30	48	22-32	70	7.0	92		\$ 651.00
11164	Planner Access Station	Two-Student	30	60	22-32	70	9.3	109		\$ 746.00
11165	Planner Access Station	Two-Student	30	72	22-32	70	8.8	126		\$ 843.00
11166	Planner Access Station	Three-Student	30	84	22-32	70	12.0	142		\$ 942.00



Access Station, 5-Sided Corner

This maximizes space utilization while providing maximum strength and stability, plus great security for cables and wires thanks to a locking Wire Manager. Choose from 14 standard laminate colors, 20 standard edge colors and two frame colors. Not for use with casters.

Shown in non-standard Blond Echo top with Cerulean edge and Platinum frame.

Model	Description		D"	w"	H"	F.C.	Cube	Wt.	UPS	List Price
24" Deep	p Models									
11147	Access Station	5-Sided Corner	24	48	22-32	70	8.0	112		\$ 891.00
30" Dee	ep Models									
11167	Access Station	5-Sided Corner	30	48	22-32	70	11.0	128		\$ 925.00





Planner Access Station comes with lift-up door with key lock standard. Wire Manager keeps wires tucked away. **Model 11164** Shown in Classic Linen top with Navy edge and Platinum frame with optional 17576 casters.

Accessories Planner®

Planner Activity Legsets



3.

1. Standard Legset

- Adjustable from 24"-34", features 1" leveling glides to assure a steady table on uneven floors.
- Black and Platinum frame only.
- Accepts caster, Model 17576 or 17377.

3. Short Adjustable Legset

1" increments.

• Designed for Early Childhood

use, this option allows height

adjustability from 15"-24" in

• Add L following model number.

• Black and Platinum frame only.

• Longer lead time may apply.

• Features 1" leveling glides.

• Available on select Planner 24", 30" & 36" depth tables.



2. High Leg Inserts

- For tables 30" and 36" deep and larger.
- Order special leg insert set for adjustment from 30¼" to 40¼" high.
- 4 pack.
- Accepts casters, Model 17576 or 17577.
- Model 17500, \$59.00 List.





- Available on select Planner models.

- Longer lead time may apply.



Planner Rectangle Modesty Panel

Designed to complement tables in the Interchange and Planner lines. Order it in any of 14 standard laminate colors, 20 edge colors.

Model	Description	D"	w"	H"	F.C.	Cube	WT.	UPS	List Price
Accessor	ies								
17201	Planner Rectangle Modesty Panel for 36"w Table				70		18	*	\$ 102.00
17202	Planner Rectangle Modesty Panel for 48"w Table				70		24	*	\$ 119.00
17203	Planner Rectangle Modesty Panel for 60"w Table				70		30	*	\$ 135.00
17204	Planner Rectangle Modesty Panel for 72"w Table				70		36		\$ 154.00
17205	Planner Rectangle Modesty Panel for 90"w Table				70		44		\$ 187.00



Desktop Lectern

Its distinctive shape allows the instructor to reference two sources simultaneously and, thanks to its rugged steel construction, it can support a laptop. Mount to tabletop with either our Clamp-On or Bolt-On Mount.

Model	Description		D"	w"	H"	F.C.	Cube	WT.	UPS	List Price
	face Desktop Lectern									
00470	Desktop Lectern w/Swing Arm	Clamp-On	19	19	6	70	1.3	22	*	\$ 225.00
00471	Desktop Lectern w/Swing Arm	Bolt-On	19	19	6	70	1.3	25	*	\$ 225.00
00472	Desktop Lectern w/Spring Loaded Swing Arm	Clamp-On	19	19	6	70	1.3	23	*	\$ 250.00
Curl top	Desktop Lectern									
00480	Desktop Lectern w/Swing Arm		14.5	19	4	70	0.6	19	*	\$ 225.00
00481	Desktop Lectern w/Swing Arm	Bolt-On	14.5	19	4	70	0.6	22	*	\$ 225.00
00482	Desktop Lectern w/Spring Loaded Swing Arm	Clamp-On	14.5	19	4	70	0.6	20	*	\$ 250.00



Casters

four for level mobility.

Model	Description	D"	W"	H"	F.C.	Cube	WT.	UPS	List Price
17576	3" Dual-Wheel Caster Set of 4, 4 locking. BLACK.	3" dia.		3"	70	0.1	5	*	\$ 76.00
17577	3" Dual-Wheel Caster Set of 4, 4 locking. COLOR*	3" dia.		3"	70	0.1	5	*	\$ 96.00
	* Model 17577 comes in your choice of Apple APL, Ceru	ılean <mark>CER</mark> , (Charcoal	CGR, Ora	nge <mark>ORG</mark>	or Platinu	m <mark>PLT</mark> .		
17554	4" Dual-Wheel Caster Set of 4, 2 locking. BLACK.	4" dia.		4"	70	0.1	5	*	\$ 107.00
* Model 175	554, not for wheelbarrowing.								



CPU Holder

to hold tower in place.

Model	Description	D"	w"	H"	F.C.	Cube	WT.	UPS	List Price
Optiona	l Accessories								
17213	CPU Holder	14 – 18.5	8.5 – 11.6	16.75 -21.25	70	0.5	12	*	\$ 159.00
	• PC Dimensions	9.75 – 17.5	5.4 – .6	15.25 – .75					
17217	CPU Holder	14 – 18.75	8.5 – 9.2	13 – 17.25	70	0.5	10	*	\$ 149.00
	PC Dimensions		3 – 7.25						



Adjustable Keyboard Shelf

Model Description

17620 Pull-out Keyboard Adjustable Heigh 17622 Pull-out Kevboard Adjustable Heig *24" deep Planner Access models will not accommodate Keybo



Model Descriptior

17351 Flat Panel Mount w/Tilt and Swivel

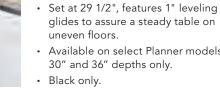




Model 17081

Model 17084

Model	Description	D"	w"	H"	F.C.	Cube	WT.	UPS	List Price
17081	6 Outlet Electric Strip w/Surge, 4' Cord	3	3	12	70	0.1	4	*	\$ 65.00
17084	10 Outlet Electric Strip w/Surge, 15' Cord	3	8	12	70	0.1	5	*	\$ 152.00



- Add X following model number.
- Does not accept casters.

Add easy mobility to Planner Student Desks and Planner Computer Stations with these casters. Choose a set of two for wheelbarrow mobility, or a set of

Heavy steel plate mounts under work surface. Black steel tube frame with locks

Features 6" height adjustment with 10° tilt and 180° swivel with easy single control. 11"d x 28"w steel tray has padded palm rest.

	D"	w"	H"	F.C.	Cube	WT.	UPS	List Price	
ht	17	28	6	70	1.3	20	*	\$ 270.00	
ht	17	20	6	70	1.3	20	*	\$ 265.00	
oard	Trays.								

Flat Panel Mount Tilt and Swivel Model

Tilts, swivels and is height adjustable to optimize user ergonomics.

D"	w"	H"	F.C.	Cube	WT.	UPS	List Price
7	5	18	70	.09	6	*	\$ 149.00

Access Station Power Strips

Accessories Planner®



This symbol indicates you can add power to select tables.

You will find the "ADD POWER" logo throughout this (ψ_L) catalog. It signifies which Smith System tables are compatible with our power units.

When ordering, please submit a drawing with your order to indicate the desired positioning of the power unit on the work surface. All power accessories are special order, a custom feature per table and are non-returnable. For more information call 800.328.1061.



Flat Power Module

Shown, Model 017098 SLV 1 power, 1 Twin USB port

Model	Description	D"	w"	H"	UPS	List Price
017098 SLV	1 power, 1 Twin USB port				*	\$ 260.00
017097 SLV	2 power				*	\$ 175.00



Soft Touch Dome Power Module

Shown, Model 017079 BLA 2 power, 1 Twin USB port, 1 power cord

Model	Description	D"	w"	H"	UPS	List Price
017079 BL	A 2 power, 1 Twin USB port				*	\$ 245.00
017078 BL/	A 3 power				*	\$ 160.00



Clamp-On Power Module

4 plug power outlet with 15 ft cord

Model	Description	D"	w"	H"	UPS	List Price
17107	4 power	2.8	6.6	3.3	*	\$ 375.00
••••••						



Surface Power Module Shown, Model 017093 SLV 4 power

Model	Description	D"	w"	H"	UPS	List Price
017093 SLV	4 power	3	8	.11	*	\$ 350.00
017086 SLV	2 power, 4 USB	3	8	.11	*	\$ 350.00



Retractable Power Module

Shown, Model 017085 SLV 2 power, 2 Twin USB ports

Model	Description	D"	w"	H"	UPS	List Price
017085 SLV	2 power, 4 USB	4.43	8.25	1.34	*	\$ 495.00
017092 SLV	4 power	4.43	8.25	1.34	*	\$ 495.00



Retractable Mini **Power Module**

2 power

Model	Description	D"	w"	H"	UPS	List Price
017091 SLV	2 power	3.7	3.7	1.17	*	\$ 250.00

Mounts for tables, desks and workstations.



Flat Panel Mount Tilt & Swivel Model 17351 Tilts, swivels and is height adjustable to optimize user ergonomics.

Platinum

Flat Panel Mount Swing-Out Arm with Tilt & Swivel Model 17352 It can be tilted, swiveled, raised, lowered and moved closer to the user. Bolt-On model shown

Model	Description		D"	w"	H"	F.C.	Cube	WT.	UPS	List Price
17351	Flat Panel Mount	Tilt & Swivel Model	7	5	18	70	0.9	6	*	\$ 149.00
17352	Flat Panel Mount Swing-out Arm (Bolt-On)	Tilt & Swivel Model	7	5	18	70	0.9	8	*	\$ 199.00
17353	Flat Panel Mount Swing-out Arm (Clamp-On)	Tilt & Swivel Model	7	6	20	70	1.1	11	*	\$ 199.00
17655	Flat Panel Mount	Spring Loaded Model	5	5	21	70	0.35	11	*	\$ 199.00

Deluxe Tabletop Le

High-pressure laminate large storage area for re

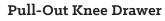
Top: Choose from our 14 lamin Edge: Choose from our 20 ed Base: Choose Black or Platinu

Model Description 04619 Deluxe Tabletop Lecte

Mobile Drawer Pedestal

Steel construction, drawers lock and have an interlock system that prevents accidental tipping caused by more than one drawer opening at a time. Full extension ball bearing slides allow full access to drawer contents. Black or Platinum. With 2" dual-wheel casters.

Model	Description
19172	Mobile Drawer Pedestal



Store your essentials out of sight with this pull-out drawer for Acrobat Desks. Black molded drawer mounts under work surface. Molded pencil area 18"d. Drawer height 1.875"h. Inside width 20.5".

Model	Description	D"	w"	H"	F.C.	Cube	WT.	UPS	List Price
17342	Center Drawer for Acrobat	18	23	1.875	70	0.5	5	*	\$ 69.00

	17342	Center	Drawe	r for



Flat Panel Mount Swing-Out Arm with Tilt & Swivel Model 17353 It can be tilted, swiveled, raised, lowered and moved

closer to the user. Clamp-On model shown.



Spring-Loaded Flat Mount

Spring-Loaded Mount Model 17655

It can be tilted, swiveled, raised, lowered and moved closer to the user. Spring loaded arm enables onehanded adjustments.

ectern				Lecterns	s Have Te	op and	Edge Cho	ices
e top with reta reference mate		nd		1 1/4 3/8″ В Т-М сноісе 1			3/ C 4mm CHOICE 3	4" Tops
inate colors. dge colors. um.			D) 4mm 1 CHOICE 2	r-Mold 🗮		Bulle CHOICE 4	t T-Mold
	D"	w"	H"	F.C.	Cube	WT.	UPS	List Price
ern	20	18	13	125	3.0	21		\$ 197.00

Model	Description		D"	W"	H"	F.C.	Cube	WT.	UPS	List Price
19172	Mobile Drawer Pedestal	File/File	22	15.5	27.5	100	5.7	50		\$ 359.00
19173	Mobile Drawer Pedestal	Box/Box/File	22	15.5	25.5	100	5.7	50		\$ 355.00

Tables Meeting

Collaboration begins right here.



Round Café Table



Square Café Table

T

Multimedia Table



Multimedia Table



Oval Double Café Table



Racetrack Table





Peanut Table

Rectangular Table

More options for collaborative and distance learning.

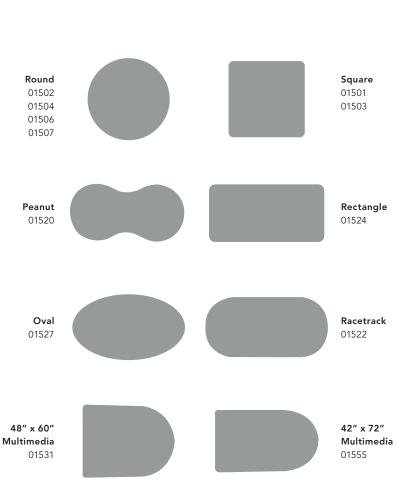
From now on, students will be working together on all of their academic subjects. In some cases, they may work on two or more subjects at the same time. Additionally, more and more students are participating in "distance learning," receiving lectures or instruction via video from teachers located away from the classroom.

These new methods for learning require new resources, created expressly to facilitate their instruction. The wide variety of Smith System meeting tables addresses both traditional and emerging needs (with special attention paid to connectivity) identified for classrooms, labs and commons areas.



Flat Surface Power Module Model 017098 \$260.00 List

Soft Touch Dome Model 017078 \$160.00 List







Café Tables Meeting

Plug in, recharge and collaborate.

Our Café tables are a popular choice for creating casual meeting areas in commons areas. Students can gather and collaborate in a more laid back atmosphere.

Available in five heights.





42" Round Café Table Shown with 40"h, 30" Circular Base Grey Mesh top with Platinum Edge (01506 top + 01467 base + 017097 power)



42"

Standing

Café Tables Meeting

30" Square Café Table



Shown with 36"h, 24" crisscross base. Wild Cherry top with Black edge. (01501 top + 01460 base + 017097 power)

36" Square Café Table



Shown with Grey Nebula top with Persian Blue edge. 42"h, 30" circular base. (01503 top + 01457 base + 017097 power)

36" Round Café Table



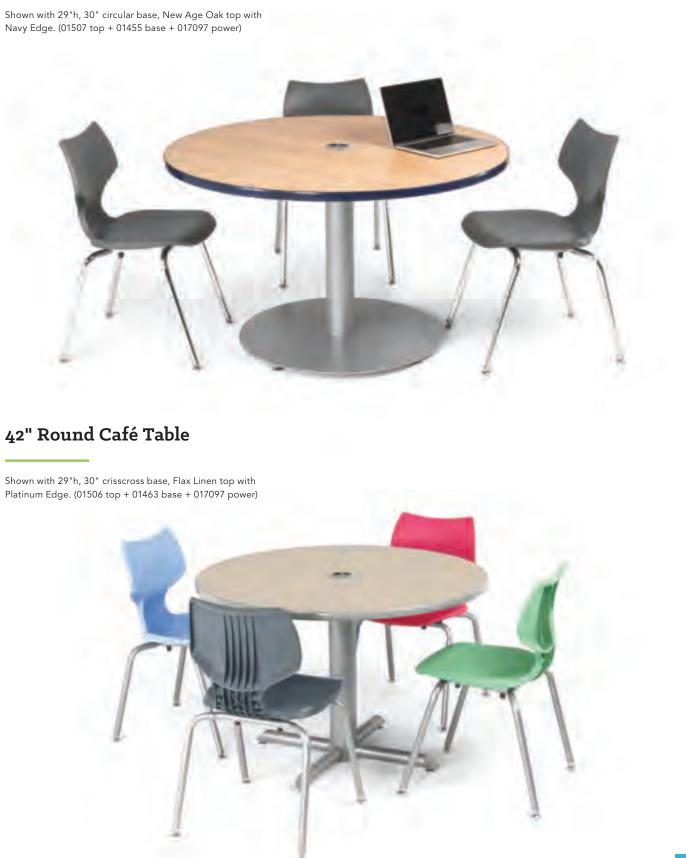
Shown with 36"h, 24" circular base. Pewter Mesh top with Clementine edge. (01504 top + 01452 base + 017097 power)

30" Round Café Table

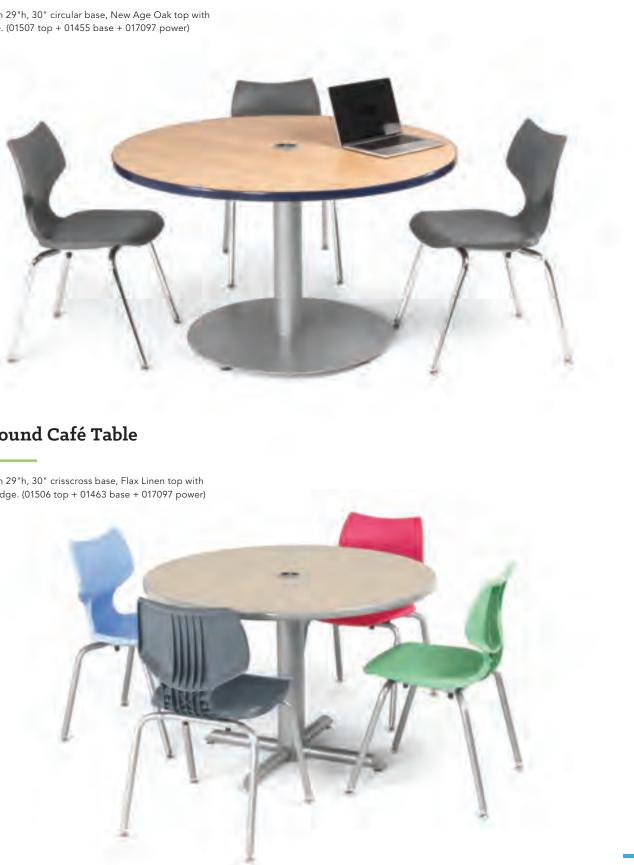


Shown with 42"h, 24" crisscross base. Asian Night top with Apple edge. (01502 top + 01461 base + 017097 power)

48" Round Café Table



Shown with 29"h, 30" crisscross base, Flax Linen top with



Café Tables Meeting



30"Round Top with 40"h Circular Base (Top 01502 + Base 01466 + 017098 Flat Power)
 30"Round Top with 42"h
 42

 Circular Base
 Ci

 (Top 01502 + Base 01453
 (Tot 017098 Flat Power)

42"Round Top with 29"h Circular Base (Top 01506 + Base 01455, No Power)

36" Round Top with 36"h Circular Base (Top 01504 + Base 01452, No Power) 36" Round Top with 16"h Circular Base (Top 01504 + Base 01450, No Power)



Circular Base



Crisscross Base

Base Color Options

Crisscross and Circular bases are available in Platinum and Black. Both base options come with an extra durable coating that protects the integrity of the powdercoat finish over time.

Platinum Black



CAFE BASE COMPATIBILITY CHART/RECOMMENDED PAIRING

	24" Circular	30" Circular	24" Crisscross	30" Crisscross
Round 30"dia.	Х		Х	
Round 36"dia.	Х			Х
Round 42"dia.		Х		Х
Round 48"dia.		Х		
Square 30x30	Х			Х
Square 36x36		X		

Café Tables are a popular choice for creating casual meeting areas in commons, libraries and classrooms. Start by choosing (1) a top, (2) then choose from five heights: 42" Standing Height, 40" Working Height, 36" K-8 Standing Height, 29" Sitting Height or 16" Coffee Height. Next, choose from Circular or Crisscross styles. 42", 40" and 36" Standing Height models offer Backpack hooks, standard. (3) Choose optional power for the top, power cord runs out bottom of base. 1 1/4" thick top available in all standard finishes. Bases available in Platinum or Black.

1) Café Top — Choose Table Top

Model	Description	D"	w"	H"	F.C.	Cube	WT.	UPS	List Price
	afé Table Tops								
01501	Square top only	30	30		70	1.5	29	*	\$ 161.00
01503	Square top only	36	36		70	2.25	42	*	\$ 190.00
Round Ca	ifé Table Tops								
01502	Round top only	30"dia.			70	1.5	25	*	\$ 155.00
01504	Round top only	36"dia.			70	2.25	33	*	\$ 184.00
01506	Round top only	42"dia.			70	3.0	45	*	\$ 235.00
01507	Round top only	48"dia.			70	4.0	58		\$ 273.00
	t on Page 212			••••••		•••••			

2) Café Base — Choose Base

Model	Description		D"	W" H"	F.C.	Cube	WT.	UPS	List Price
Circular E	Bases								
01450	24" Circular Base	Coffee Table Height	24"dia	. 16	70	5.5	38	*	\$ 280.00
01451	24" Circular Base	Sitting Height	24"dia	. 29	70	6.75	39	*	\$ 290.00
01452	24" Circular Base	K-8 Standing Height	24"dia	. 36	70	8.5	42	*	\$ 300.00
01466	24" Circular Base	Working Height	24"dia	. 40	70	9.5	43	*	\$ 305.00
01453	24" Circular Base	Standing Height	24"dia	. 42	70	10.0	45	*	\$ 310.00
01454	30" Circular Base	Coffee Table Height	30"dia	. 16	70	8.5	55	*	\$ 345.00
01455	30" Circular Base	Sitting Height	30"dia		70	8.5	56	*	\$ 355.00
01456	30" Circular Base	K-8 Standing Height	30"dia	. 36	70	10.75	59	*	\$ 365.00
01467	30" Circular Base	Working Height	30"dia	. 40	70	12	60	*	\$ 370.00
01457	30" Circular Base	Standing Height	30"dia	. 42	70	12.25	62	*	\$ 375.00
Crisscros	s Bases								
01458	24" Crisscross Base	Coffee Table Height	24"dia	. 16	70	5.5	16	*	\$ 240.00
01459	24" Crisscross Base	Sitting Height	24"dia	. 29	70	6.75	17	*	\$ 250.00
01460	24" Crisscross Base	K-8 Standing Height	24"dia	. 36	70	8.5	20	*	\$ 260.00
01468	24" Crisscross Base	Working Height	24"dia	. 40	70	9.5	22	*	\$ 265.00
01461	24" Crisscross Base	Standing Height	24"dia	. 42	70	10.0	23	*	\$ 270.00
01462	30" Crisscross Base	Coffee Table Height	30"dia	. 16	70	8.5	20	*	\$ 260.00
01463	30" Crisscross Base	Sitting Height	30"dia	. 29	70	8.5	21	*	\$ 270.00
01464	30" Crisscross Base	K-8 Standing Height	30"dia		70	10.75	24	*	\$ 280.00
01469	30" Crisscross Base	Working Height	30"dia		70	12	26	*	\$ 285.00
01465	30" Crisscross Base	Standing Height	30"dia	. 42	70	12.25	27	*	\$ 290.00

3) Café Power — Choose Surface Power



Model	Description
017097	Flat Surface Power Module
017098	Flat Surface Power Module
017079	Soft Touch Dome
017078	Soft Touch Dome

	F.C.	Cube	WT.	UPS	List Price
2 Power	70	.25	.5	*	\$ 175.00
1 Power/1 Twin USB	70	.25	.5	*	\$ 260.00
2 Power/1 Twin USB	70	.25	.5	*	\$ 245.00
3 Power	70	.25	.5	*	\$ 160.00

Bellen Alin D New Pyri Mass D False Science B Cale Co. 2nd Shape B Uz de Bandpott

Cartania Sarpitan 3 Sabritina antaria 4 Sabritina Anatania 9 pipelangi Anatana apatan 1) 2 suid what (Brand) 13 what is call 10 struct. Buck rement/cust

1

Blickaption Shall marked line demonst Blickaption Shall marked line demonst Marked line and fin Blickaption Shall marked Blickaption Shall marke

A11111 1



Tables Meeting



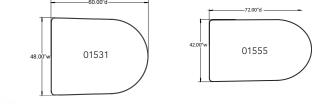


Crisscross Bases also available.



Cafe Meeting Tables Have Top and Edge Choices





Multimedia Meeting Tables

Designed to accommodate four to five students in a compact area, these multimedia tables can be used for small group work or distance learning. They also offer the option of integrated power and USB connectivity, conveniently located on the work surface. Order it in any of 14 standard laminate colors, 20 edge colors, and Black or Platinum bases. 29", 36", 40" and 42" heights available.

Model 01555 top shown in Classic Linen with Black edge, with (2) 36"h Round Bases in Platinum, with optional 017097 Flat Surface Power Modules.

Model	Description		D"	w"	H"	F.C.	Cube	Wt.	UPS	List Price
Medium	n Multimedia Table									
	48"dx60"w Multimedia, top only						4.0			\$ 299.00
01555	42"dx72"w Multimedia, top only	requires two bases**	42	72	cho ba	70	6.1	92		\$ 299.00
Optiona	al Accessory									
17354*	TV Mount	32-50" Monitors/TVs	22	14	10	70		26		\$ 495.00
*Add "N	1" to table model number when orde	ering mount 17354. Mou	nt will	be ce	ntered	. **S	ee pag	ie 219	for bas	e options.

Large Monitor Mount

The large monitor table mount allows 32-50" monitors or TVs to be easily mounted to a table for use in conferences, displays or presentations. Great for a multimedia table such as our Round End Group Table, 04137, 04138, 04139, 04140. This mount bolts to the table top for a sturdy long lasting presentation aide. Mount is adjustable in height to allow a variety of monitor sizes. Accommodates VESA mounting, 100mm x 100mm to 400mm x 200mm, and 100 lb. max weight. Also comes with a keyed lock for security. Available in Platinum only.

Model	Description		D"	w"	H"	F.C.	Cube	Wt.	UPS	List Price
17354	TV Mount	32-50" Monitors/TVs	22	14	10	70		26		\$ 495.00

Double Cafe Laminate Color Choice							
Asian Night ANG	Classic Linen CLN	Palisades Oak PSO	New Age Oak NEW	/ 🔍 Grey Nebula GNB		Platinum PLT	
Boardwalk Oak BWK	High Rise HRE	Flax Linen FLL	Wild Cherry CHE	French Pear FRP		Black BLA	
Pewter Mesh PEW	Buka Bark BBK	Mission Maple MIM	1 - Fusion Maple MAP				
Oouble Cafe Edge Color Ch	oice						
Apple A	Burgundy D	Charcoal R	Forest Green F	Mocha T	Persian Blue J	Red L	
Black B	Cerulean S	Chocolate Q	Fuchsia G	Navy I	Platinum P	Yellow N	
Blueberry C	Champagne O	Clementine E	Mint H	Orange U	Purple K		

View all finish options on page 271.

Note: The tables on these pages are oversized and leave factory with extra packaging.



Provide unique spaces with furniture that



optional 017097 Flat Surface Power Modules and optional 17354 Monitor Mount.

Tables Meeting

Double Base Meeting Tables

Designed to accommodate four to six people, these tables with sleek contemporary looks can be used for small group work, distance learning or admin areas. They also offer the option of integrated power and USB connectivity, conveniently located on the work surfaces. Order them in 14 standard laminate colors, 20 edge colors, and Black or Platinum bases.



Oval Meeting Table Top model 01527 shown with 42"h Circular Bases in Black and with optional 017097 Flat Surface Power Modules.



Classroom

Commons

Teacher Lounge

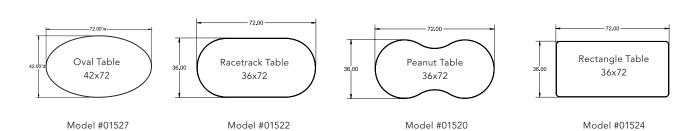
Racetrack Meeting Table Top model 01522 shown with 36"h Circular Bases in Black.



Peanut Meeting Table Top model 01520 shown with 36"h Circular Bases in Platinum.



Rectangle Meeting Table Top model 01524 shown with 29"h Circular Bases in Platinum.



Choose (1) a top, (2) then choose from five heights: 42" Standing Height, 40" Working Height, 36" K-8 Standing Height, 29" Sitting Height or 16" Coffee Height. Next, choose from Circular or Crisscross styles. 42", 40" and 36" Standing Height models offer Backpack hooks, standard. (3) Choose optional power for the top, power cord runs out bottom of base. 1 1/4" thick top available in all standard finishes. Bases available in Platinum or Black. Double Cafe tables use two bases.

1) Double Café Top — Choose Table Top

Model	Description		D"	w"	H"	F.C.	Cube	WT.	UPS	List Price
Double Column Café Table Tops										
01520	Peanut top only	requires two bases	36	72		70	5.3	70		\$ 249.00
01524	Rectangle top only	requires two bases	36	72	e	70	5.3	84		\$ 249.00
01527	Oval top only	requires two bases	42	72	e pa	70	4.0	77		\$ 299.00
01522	Racetrack top only	requires two bases	36	72	soot	70	5.3	75		\$ 249.00
01531	48"dx60"w Multimedia top only	requires two bases	48	60	Ċ	70	4.0	85		\$ 299.00
01555	42"dx72"w Multimedia top only	requires two bases	42	72		70	6.1	92		\$ 299.00
Specify tw	o bases per top, prices are for one base									

2) Café Base — Order Two Bases

Model	Description		D" W"	H"	F.C.	Cube	WT.	UPS	List Price
Circular I	Bases								
01450	24"dia. Circular Base	Coffee Table Height	24"dia.	16	70	5.5	38	*	\$ 280.00
01451	24"dia. Circular Base	Sitting Height	24"dia.	29	70	6.75	39	*	\$ 290.00
01452	24"dia. Circular Base	K-8 Standing Height	24"dia.	36	70	8.5	42	*	\$ 300.00
01466	24"dia. Circular Base	Working Height	24"dia.	40	70	9.5	21.5	*	\$ 305.00
01453	24"dia. Circular Base	Standing Height	24"dia.	42	70	10.0	45	*	\$ 310.00
Crisscros	s Bases						••••••		
01458	24"dia. Crisscross Base	Coffee Table Height	24"dia.	16	70	5.5	16	*	\$ 240.00
01459	24"dia. Crisscross Base	Sitting Height	24"dia.	29	70	6.75	17	*	\$ 250.00
01460	24"dia. Crisscross Base	K-8 Standing Height	24"dia.	36	70	8.5	20	*	\$ 260.00
01468	24"dia. Crisscross Base	Working Height	24"dia.	40	70	9.5	22	*	\$ 265.00
01461	24"dia. Crisscross Base	Standing Height	24"dia.	42	70	10.0	23	*	\$ 270.00
	•••••	•••••		• • • • • • • • • • • • • • • • • • • •	• • • • • • • • • • • • • • • • • • • •		•••••		

3) Café Power — Choose Surface Power



Model	Description
017097	Flat Surface Power Module
017098	Flat Surface Power Module
017079	Soft Touch Dome
017078	Soft Touch Dome



24" Circular Base

www.smithsystem.com | 800.328.1061

	F.C.	Cube	WT.	UPS	List Price
2 Power	70	.25	.5	*	\$ 175.00
1 Power/1 Twin USB	70	.25	.5	*	\$ 260.00
2 Power/1 Twin USB	70	.25	.5	*	\$ 245.00
3 Power	70	.25	.5	*	\$ 160.00



Base Color Options

Crisscross and Circular bases are available in Platinum and Black. Both base options come with an extra durable coating that protects the integrity of the powdercoat finish over time.





Storage

Imagine a classroom where four or five groups of six students are working on projects. The teacher circulates about, providing information, direction and encouragement. To allow for all this activity, materials and resources must be organized and readily available to students. Independent access to resources for students frees the teacher to direct and instruct as needed. That's the idea behind Cascade.

Built for Learning.





Cascade

Make room

9 Sizes. Totes or shelves.







Cabinets See page 234

Towers See page 238



Maker Table See page 242

Cascade[®] totes can transfer between Teacher Storage and Desk.





Whiteboard



Cubbies See page 248



Noteboard See page 245



Presentation See page 250

Peg Board See page 247



Teacher Desks See page 254



www.smithsystem.com | 800.328.1061

Teacher tote storage and transfer.

Student tote storage and transfer.

Cascade totes containing student work can transfer directly from the storage unit to under-desktop and back.

Cascade[®] Storage System

Tailored to every school room and curriculum.

- Nine sizes
- Casters or glides
- Totes, shelves or cubbies • 19 powder coat colors
- White board back on Mega-Tower size



See page 230

Equip your Cascade Case with tote trays to hold a wide variety of learning materials. Add utility with an optional riser shelf and lectern.









Mega-Case

Cascade Cabinets

See page 234

Available with tote trays, it holds a wide variety of learning materials. Optional riser shelf and lectern make this perfect for presentations.





Mini-Cabinet













Mid-Cabinet







Mega-Tower



See page 230

Equip your Cascade Case with shelves to hold a wide variety of learning materials. Add utility with an optional riser shelf and lectern.



Mini-Case

Cascade Cabinets

See page 234

Available with shelves, it holds a wide variety of learning materials. Optional riser shelf and lectern make this perfect for presentations.





Mini-Cabinet

Cascade Towers

See page 238

Available with shelves, it holds a wide variety of learning materials. Provides maximum capacity and can be configured many ways.





Mid-Case

Mega-Case



Mid-Cabinet

Mega-Cabinet

Cascade[®] Storage System

A customizable system for organizing, storing, distributing and presenting materials.

Arc, Huddle[®], Silhouette[®], Planner[®] and Interchange[®] Desks



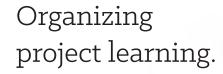
Interchange Wing Desk, Model 03095 Shown with a SW Tote Tray, Model 66013. See page 92



Interchange 20x27, Model 04080 Shown with a SW Tote Tray, Model 66013. See page 102

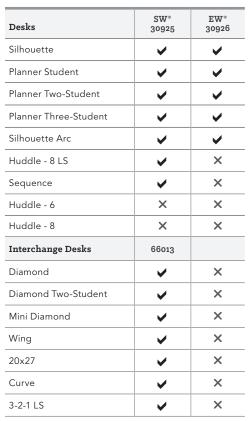


Interchange Diamond Desk, Model 03082 Shown with a SW Tote Tray, Model 66013. See page 87



The teacher organizes project materials in a tote tray to be assigned to a group. This makes it easy for the group to share the materials without separating (and possibly losing) any.

Cascade Tote Compatibility



*SW = Standard Width EW = Extra Wide Width



Silhouette Arc Desk, Model 01620 Shown with SW tote 30925. See page 160



Huddle-8 LS Student Desk, Model 01267 Shown with a SW tote 30925. See page 184



Silhouette Student Desk, Model 01600 Shown with an EW Tote Tray, Model 30926. See page 158



Planner Student Desk, Model 01272 Shown with an EW Tote Tray, Model 30926. See page 186



To learn more, watch the Cascade Storage Video: smithsystem.com/cascade-storage





Riser Shelf



Lectern Case only.



Two-Sided Whiteboard Unit



Laptop Shelf Optional Laptop Shelf Model 17670 PLT

Cascade® Cases

Cascade Mini-Case

These compact, versatile, mobile storage units are available with either tote trays or shelves and can be fitted with numerous options including locking doors, and a riser shelf. Our Cascade Storage System allows educators to organize, store and distribute learning materials. These mobile storage units are highly customizable to hold items in a wide range of sizes and shapes — from sheets of paper to art supplies.



30.4"



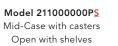
Model 12100000PA Mini-Case with casters Door with shelves



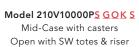
Model 110V05000P<u>A BWK A</u> Mini-Case with casters Open with EW totes & riser Model 121V00000PA GOK A Mini-Case with casters Door with shelves & riser

Cascade Mid-Case









S Model 221V00000PS GOK S Mid-Case with casters Door with shelves & riser

Cascade Mega-Case



Model 310015000PE Mega-Case with casters Open with SW totes



Model 311100000P<u>F GOK F</u> Mega-Case with casters Open with shelves and riser



www.smithsystem.com | 800.328.1061



Model 321000000PE Mega-Case with casters Door with shelves



Model 321100000PF GOK F Mega-Case with casters Door with shelves and riser

Laptop Shelf

Optional Laptop Shelf **Model 17670 PLT** \$ 130.00 (Available when ordering a riser shelf).

Cascade[®] Cases

Cascade Mini-Case



Model	Description	D"	w"	H"	F.C.	WT.	List Price
Shelves							
111000000P_	Open w/shelves w/casters	19	21	30.4	100	49	\$ 504.00
121000000P_	Door w/shelves w/casters	19	21	30.4	100	56	\$ 576.00
111V00000P	Open w/shelves w/casters & riser	19	21	37	100	65	\$ 737.00
121V00000P	Door w/shelves w/casters & riser	19	21	37	100	72	\$ 811.00
111L00000P	Open w/shelves w/casters & lectern	19	21	41.5	100	67	\$ 746.00
121L00000P	Door w/shelves w/casters & lectern	19	21	41.5	100	74	\$ 818.00
Extra Wide (EW) To	tes						
110005000P_	Open w/five 3" EW totes w/casters	19	21	30.4	100	52	\$ 745.00
120005000P_	Door w/five 3" EW totes w/casters	19	21	30.4	100	59	\$ 825.00
110V05000P	Open w/five 3" EW totes w/casters & riser	19	21	37	100	69	\$ 1.001.00
120V05000P	Door w/five 3" EW totes w/casters & riser	19	21	37	100	76	\$ 1.084.00
110L05000P	Open w/five 3" EW totes w/casters & lectern	19	21	41.5	100	71	\$ 1.012.00
120L05000P	Door w/five 3" EW totes w/casters & lectern	19	21	41.5	100	78	\$ 1.092.00
110003010P_	Open w/three 3" & one 6" EW tote w/casters	19	21	30.4	100	53	\$ 717.00
120003010P_	Door w/three 3" & one 6" EW tote w/casters	19	21	30.4	100	60	\$ 798.00
110V03010P	Open w/three 3" & one 6" EW tote w/casters & riser	19	21	37	100	69	\$ 975.00
120V03010P	Door w/three 3" & one 6" EW tote w/casters & riser	19	21	37	100	76	\$ 1.056.00
110L03010P	Open w/three 3" & one 6" EW tote w/casters & lectern	19	21	41.5	100	73	\$ 986.00
120L03010P	Door w/three 3" & one 6" EW tote w/casters & lectern	19	21	41.5	100	80	\$ 1.065.00

Cascade Mid-Case



Model	Description	D"	w"	H"	F.C.	WT.	List Price
Shelves							
211000000P_	Open w/shelves w/casters	19	29	30.4	100	63	\$ 628.00
221000000P_	Doors w/shelves w/casters	19	29	30.4	100	74	\$ 757.00
211V00000P	Open w/shelves w/casters & riser	19	29	37	100	87	\$ 884.00
221V00000P	Doors w/shelves w/casters & riser	19	29	37	100	98	\$ 1013.00
211L00000P	Open w/shelves w/casters & lectern	19	29	41.5	100	89	\$ 894.00
221L00000P	Doors w/shelves w/casters & lectern	19	29	41.5	100	100	\$ 1022.00
Standard Width (SW)	Totes						
210010000P_	Open w/ten 3" SW totes w/casters	19	29	30.4	100	69	\$ 905.00
220010000P_	Doors w/ten 3" SW totes w/casters	19	29	30.4	100	80	\$ 1,046.00
210V10000P	Open w/ten 3" SW totes w/casters & riser	19	29	37	100	93	\$ 1,188.00
220V10000P	Doors w/ten 3" SW totes w/casters & riser	19	29	37	100	104	\$ 1,328.00
210L10000P	Open w/ten 3" SW totes w/casters & lectern	19	29	41.5	100	95	\$ 1,197.00
220L10000P	Doors w/ten 3" SW totes w/casters & lectern	19	29	41.5	100	106	\$ 1,339.00
210006020P_	Open w/six 3" & two 6" SW totes w/casters	19	29	30.4	100	70	\$ 883.00
220006020P_	Doors w/six 3" & two 6" SW totes w/casters	19	29	30.4	100	81	\$ 1,024.00
210V06020P	Open w/six 3" & two 6" SW totes w/casters & riser	19	29	37	100	95	\$ 1,166.00
220V06020P	Doors w/six 3" & two 6" SW totes w/casters & riser	19	29	37	100	106	\$ 1,306.00
210L06020P	Open w/six 3" & two 6" SW totes w/casters & lectern	19	29	41.5	100	97	\$ 1,176.00
220L06020P	Doors w/six 3" & two 6" SW totes w/casters & lectern	19	29	41.5	100	108	\$ 1,317.00



Model	Description	D"	w"	H"	F.C.	WT.	List Price
Shelves							
311000000P_	Open w/shelves w/casters	19	43	30.4	100	82	\$ 803.0
321000000P_	Doors w/shelves w/casters	19	43	30.4	100	96	\$ 965.0
311100000P	Open w/shelves w/casters & riser	19	43	37	100	117	\$ 1,077.0
321100000P	Doors w/shelves w/casters & riser	19	43	37	100	131	\$ 1,231.0
311J00000P	Open w/shelves w/casters & lectern	19	43	41.5	100	119	\$ 1,086.0
321J00000P	Doors w/shelves w/casters& lectern	19	43	41.5	100	133	\$ 1,240.0
Standard Width (SW)	Totes						
310015000P_	Open w/fifteen 3" SW totes w/casters	19	43	30.4	100	90	\$ 1,203.0
320015000P_	Doors w/fifteen 3" SW totes w/casters	19	43	30.4	100	104	\$ 1,373.0
310115000P	Open w/fifteen 3" SW totes w/casters & riser	19	43	37	100	115	\$ 1,505.0
320115000P	Doors w/fifteen 3" SW totes w/casters & riser	19	43	37	100	129	\$ 1,675.0
310J15000P	Open w/fifteen 3" SW totes w/casters & lectern	19	43	41.5	100	117	\$ 1,516.0
320J15000P	Doors w/fifteen 3" SW totes w/casters & lectern	19	43	41.5	100	131	\$ 1,684.0
310009030P_	Open w/nine 3" & three 6" SW totes w/casters	19	43	30.4	100	92	\$ 1,172.0
320009030P_	Doors w/nine 3" & three 6" SW totes w/casters	19	43	30.4	100	106	\$ 1,341.0
310109030P	Open w/nine 3" & three 6" SW totes w/casters & riser	19	43	37	100	117	\$ 1,473.0
320109030P	Doors w/nine 3" & three 6" SW totes w/casters & riser	19	43	37	100	131	\$ 1,642.0
310J09030P	Open w/nine 3" & three 6" SW totes w/casters & lectern	19	43	41.5	100	119	\$ 1,483.0
320J09030P	Doors w/nine 3" & three 6" SW totes w/casters & lectern	19	43	41.5	100	133	\$ 1,652.0
Extra Wide (EW) Tote	S			•••••••			
A10010000P_	Open w/ten 3" EW totes w/casters	19	43	30.4	100	92	\$ 1,265.0
A20010000P_	Doors w/ten 3" EW totes w/casters	19	43	30.4	100	106	\$ 1,433.0
A10110000P	Open w/ten 3" EW totes w/casters & riser	19	43	37	100	117	\$ 1,566.0
A20110000P	Doors w/ten 3" EW totes w/casters & riser	19	43	37	100	131	\$ 1,736.0
A10J10000P	Open w/ten 3" EW totes w/casters & lectern	19	43	41.5	100	119	\$ 1,576.0
A20J10000P	Doors w/ten 3" EW totes w/casters & lectern	19	43	41.5	100	133	\$ 1,746.0
A10006020P_	Open w/six 3" & two 6" EW totes w/casters	19	43	30.4	100	92	\$ 1,210.0
A20006020P_	Doors w/six 3" & two 6" EW totes w/casters	19	43	30.4	100	106	\$ 1,378.0
A10106020P	Open w/six 3" & two 6" EW totes w/casters & riser	19	43	37	100	117	\$ 1,510.0
A20106020P	Doors w/six 3" & two 6" EW totes w/casters & riser	19	43	37	100	131	\$ 1,680.0
A10J06020P	Open w/six 3" & two 6" EW totes w/casters & lectern	19	43	41.5	100	119	\$ 1,521.0
	Doors w/six 3" & two 6" EW totes w/casters & lectern	19	43	41.5	100	133	\$ 1,691.0

Model	Description	D"	w"	H"	F.C.	WT.	List Pric
Shelves							
311000000P_	Open w/shelves w/casters	19	43	30.4	100	82	\$ 803.
321000000P_	Doors w/shelves w/casters	19	43	30.4	100	96	\$ 965.
311100000P	Open w/shelves w/casters & riser	19	43	37	100	117	\$ 1,077.0
321100000P	Doors w/shelves w/casters & riser	19	43	37	100	131	\$ 1,231.0
311J00000P	Open w/shelves w/casters & lectern	19	43	41.5	100	119	\$ 1,086.
321J00000P	Doors w/shelves w/casters& lectern	19	43	41.5	100	133	\$ 1,240.
Standard Width (SW) T	otes					*****	
310015000P_	Open w/fifteen 3" SW totes w/casters	19	43	30.4	100	90	\$ 1,203.0
320015000P_	Doors w/fifteen 3" SW totes w/casters	19	43	30.4	100	104	\$ 1,373.
310115000P	Open w/fifteen 3" SW totes w/casters & riser	19	43	37	100	115	\$ 1,505.0
320115000P	Doors w/fifteen 3" SW totes w/casters & riser	19	43	37	100	129	\$ 1,675.
310J15000P	Open w/fifteen 3" SW totes w/casters & lectern	19	43	41.5	100	117	\$ 1,516.
320J15000P	Doors w/fifteen 3" SW totes w/casters & lectern	19	43	41.5	100	131	\$ 1,684.0
310009030P_	Open w/nine 3" & three 6" SW totes w/casters	19	43	30.4	100	92	\$ 1,172.
320009030P_	Doors w/nine 3" & three 6" SW totes w/casters	19	43	30.4	100	106	\$ 1,341.
310109030P	Open w/nine 3" & three 6" SW totes w/casters & riser	19	43	37	100	117	\$ 1,473.
320109030P	Doors w/nine 3" & three 6" SW totes w/casters & riser	19	43	37	100	131	\$ 1,642.
310J09030P	Open w/nine 3" & three 6" SW totes w/casters & lectern	19	43	41.5	100	119	\$ 1,483.
320J09030P	Doors w/nine 3" & three 6" SW totes w/casters & lectern	19	43	41.5	100	133	\$ 1,652.
Extra Wide (EW) Totes							
A10010000P_	Open w/ten 3" EW totes w/casters	19	43	30.4	100	92	\$ 1,265.
A20010000P_	Doors w/ten 3" EW totes w/casters	19	43	30.4	100	106	\$ 1,433.
A10110000P	Open w/ten 3" EW totes w/casters & riser	19	43	37	100	117	\$ 1,566.
A20110000P	Doors w/ten 3" EW totes w/casters & riser	19	43	37	100	131	\$ 1,736.
A10J10000P	Open w/ten 3" EW totes w/casters & lectern	19	43	41.5	100	119	\$ 1,576.
A20J10000P	Doors w/ten 3" EW totes w/casters & lectern	19	43	41.5	100	133	\$ 1,746.
A10006020P_	Open w/six 3" & two 6" EW totes w/casters	19	43	30.4	100	92	\$ 1,210.0
A20006020P_	Doors w/six 3" & two 6" EW totes w/casters	19	43	30.4	100	106	\$ 1,378.
		19	43	37	100	117	\$ 1,510.
	Open w/six 3" & two 6" FW totes w/casters & riser			0,			¢ 1,010.
A10106020P	Open w/six 3" & two 6" EW totes w/casters & riser	19	43	37	100	131	\$ 1 680
	Open w/six 3" & two 6" EW totes w/casters & riser Doors w/six 3" & two 6" EW totes w/casters & riser Open w/six 3" & two 6" EW totes w/casters & lectern	19 19	43 43	37 41.5	100 100	131 119	\$ 1,680. \$ 1,521.

noice	
Pewter Mesh PEW	High Rise H
Classic Linen CLN	🖲 Buka Bark B
ge Color Choice	
	Pewter Mesh PEW

Apple A	Burgundy D	Charcoal R	Forest Green F	Mocha T	Persian Blue J	🔴 Red L
Black B	Cerulean S	Chocolate Q	Fuchsia G	Navy I	Platinum P	– Yellow N
Blueberry C	Champagne O*	Clementine E	Mint H	Orange U	Purple K	

10 day lead time for orders of 20 or less. 21 or more subject to 8 week lead time. Extended lead times may apply to Chocolate, Fuchsia, Mint, Mocha and Yellow.

Cascade[®] Cabinets

Cascade Mega-Cabinet

Cascade Mini-Cabinet

These versatile, mobile storage units with a large capacity and a small footprint are available with either tote trays or shelves and can be fitted with numerous options including locking doors, and a riser shelf. Our Cascade Storage System allows educators to organize, store and distribute learning materials. These mobile storage units are highly customizable to hold items in a wide range of sizes and shapes — from sheets of paper to art supplies.







Model 41100000PC Mini-Cabinet with casters Open with shelves

Model 42100000PC Mini-Cabinet with casters Door with shelves



Model 410V08000P<u>C GOK C</u> Mini-Cabinet with casters Open with EW totes & riser



Model 421V00000PC GOK C Mini-Cabinet with casters Door with shelves & riser

Cascade Mid-Cabinet



Model 51100000PQ Mid-Cabinet with casters Open with shelves



Model 52100000PQ Mid-Cabinet with casters Door with shelves

Model 510V16000PQ GOK Q Mid-Cabinet with casters Open with SW totes & riser



Mid-Cabinet with casters Door with shelves & riser

50'



Model B11000000PH Mega-Cabinet with casters Open with shelves



43

Model B10116000P<u>H GOK H</u> Mega-Cabinet with casters Open with EW totes & riser



Optional Laptop Shelf Model 17670 PLT \$ 130.00 (Available when ordering a riser shelf).

Cascade	Laminate	Color	Choice

• Asian Night ANG	Pewter Mesh PEW	High Rise HRE	•
Boardwalk Oak BW	/K Classic Linen CLN	Buka Bark BBK	
Cascade End Panel and I	Edge Color Choice		
Apple A	Burgundy D	Charcoal R	
Black B	Cerulean <mark>S</mark>	Chocolate Q	
Blueberry C	Champagne O*	Clementine E	

View all finish options on page 271. *Champagne edge color only.

10 day lead time for orders of 20 or less. 21 or more subject to 8 week lead time. Extended lead times may apply to Chocolate, Fuchsia, Mint, Mocha and Yellow.



Model B2100000PH Mega-Cabinet with casters Door with shelves



Cascade[®] Cabinets

Cascade Mini-Cabinet



Model	Description	D"	w"	H"	F.C.	WT.	List Price
Shelves							
411000000P_	Open w/shelves w/casters	19	21	43.3	100	63	\$ 640.00
421000000P_	Door w/shelves w/casters	19	21	43.3	100	73	\$ 741.00
411V00000P	Open w/shelves w/casters & riser	19	21	50	100	78	\$ 875.00
421V00000P	Door w/shelves w/casters & riser	19	21	50	100	88	\$ 976.00
Extra Wide (EW) To	tes						
410008000P_	Open w/eight 3" EW totes w/casters	19	21	43.3	100	74	\$ 1,010.00
420008000P_	Door w/eight 3" EW totes w/casters	19	21	43.3	100	84	\$ 1,121.00
410V08000P	Open w/eight 3" EW totes w/casters & riser	19	21	50	100	89	\$ 1,267.00
420V08000P	Door w/eight 3" EW totes w/casters & riser	19	21	50	100	99	\$ 1,378.00
410004020P_	Open w/four 3" and two 6" EW totes w/casters	19	21	43.3	100	72	\$ 955.00
420004020P_	Door w/four 3" and two 6" EW totes w/casters	19	21	43.3	100	82	\$ 1,067.00
410V04020P	Open w/four 3" and two 6" EW totes w/casters & riser	19	21	50	100	87	\$ 1,213.00
420V04020P	Door w/four 3" and two 6" EW totes w/casters & riser	19	21	50	100	97	\$ 1,324.00
410000040P_	Open w/four 6" EW totes w/casters	19	21	43.3	100	72	\$ 900.00
420000040P_	Door w/four 6" EW totes w/casters	19	21	43.3	100	82	\$ 1,012.00
410V00040P	Open w/four 6" EW totes w/casters & riser	19	21	50	100	87	\$ 1,158.00
420V00040P	Door w/four 6" EW totes w/casters & riser	19	21	50	100	97	\$ 1,268.00

Cascade Mid-Cabinet



Model	Description	D"	w"	H"	F.C.	WT.	List Price
Shelves							
511000000P_	Open w/shelves w/casters	19	29	43.3	100	81	\$ 789.00
521000000P_	Doors w/shelves w/casters	19	29	43.3	100	97	\$ 965.00
511V00000P	_ Open w/shelves w/casters & riser	19	29	50	100	101	\$ 1,045.00
521V00000P	_ Doors w/shelves w/casters & riser	19	29	50	100	117	\$ 1,221.00
Standard Width (S	W) Totes						
510016000P_	Open w/sixteen 3" SW totes w/casters	19	29	43.3	100	97	\$ 1,210.00
520016000P_	Doors w/sixteen 3" SW totes w/casters	19	29	43.3	100	113	\$ 1,403.00
510V16000P	Open w/sixteen 3" SW totes w/casters & riser	19	29	50	100	117	\$ 1,493.00
520V16000P	_ Doors w/sixteen 3" SW totes w/casters & riser	19	29	50	100	123	\$ 1,685.00
510008040P_	Open w/eight 3" and four 6" SW totes w/casters	19	29	43.3	100	95	\$ 1,167.00
520008040P_	Doors w/eight 3" and four 6" SW totes w/casters	19	29	43.3	100	111	\$ 1,361.00
510V08040P	_ Open w/eight 3" and four 6" SW totes w/casters & riser	19	29	50	100	115	\$ 1,449.00
520V08040P	_ Doors w/eight 3" and four 6" SW totes w/casters & riser	19	29	50	100	121	\$ 1,642.00
510000080P_	Open w/eight 6" SW totes w/casters	19	29	43.3	100	95	\$ 1,123.00
520000080P_	Doors w/eight 6" SW totes w/casters	19	29	43.3	100	111	\$ 1,318.00
510V00080P	_ Open w/eight 6" SW totes w/casters & riser	19	29	50	100	115	\$ 1,406.00
520V00080P	_ Doors w/eight 6" SW totes w/casters & riser	19	29	50	100	121	\$ 1,601.00

Cascade Laminate Color Choice

Blueberry C

Asian Night AN	G Pewter Mesh PE	W High Rise HRE	Palisades Oak PSO	🛛 🔴 Mission Maple	e MIM 🔴 Wild Cherry CHE	Grey Nebula GNB
Boardwalk Oak	BWK Classic Linen CL	N 🖲 Buka Bark BBK	Flax Linen FLL	New Age Oak	NEW Fusion Maple MAP	French Pear FRP
Cascade End Panel a	nd Edge Color Choice					
Cascade End Panel a	end Edge Color Choice	Charcoal R	• Forest Green F	Mocha T	Persian Blue J	• Red L

● Orange U

View all finish options on page 271. *Champagne edge color only.

Champagne O*
Clementine E

10 day lead time for orders of 20 or less. 21 or more subject to 8 week lead time. Extended lead times may apply to Chocolate, Fuchsia, Mint, Mocha and Yellow.

Mint H



Cascade Mega-Cabinet

Model	Description	D"	w"	H"	F.C.	WT.	List Price
Shelves with glides							
B31000000P_	Open w/shelves w/glides	19	43	38.4	100	100	\$ 972.00
B41000000P_	Doors w/shelves w/glides	19	43	38.4	100	119	\$ 1,185.00
B31100000P	Open w/shelves w/glides & riser	19	43	45	100	126	\$ 1,247.00
B41100000P	Doors w/shelves w/glides & riser	19	43	45	100	144	\$ 1,460.00
Shelves with casters			••••••			••••••	
B11000000P_	Open w/shelves w/casters	19	43	43.3	100	105	\$ 1,000.00
B21000000P_	Doors w/shelves w/casters	19	43	43.3	100	124	\$ 1,213.00
B11100000P	Open w/shelves w/casters & riser	19	43	50	100	131	\$ 1,275.00
B21100000P	Doors w/shelves w/casters & riser	19	43	50	100	149	\$ 1,487.00
Standard Width (SW)	Totes		••••••	******		*****	******
610024000P_	Open w/twenty-four 3" SW totes w/casters	19	43	43.3	100	132	\$ 1,615.00
620024000P_	Doors w/twenty-four 3" SW totes w/casters	19	43	43.3	100	150	\$ 1,847.00
610124000P	Open w/twenty-four 3" SW totes w/casters & riser	19	43	50	100	158	\$ 1,900.00
620124000P	Doors w/twenty-four 3" SW totes w/casters & riser	19	43	50	100	176	\$ 2,149.00
610012060P_	Open w/twelve 3" and six 6" SW totes w/casters	19	43	43.3	100	132	\$ 1,549.00
620012060P_	Doors w/twelve 3" and six 6" SW totes w/casters	19	43	43.3	100	150	\$ 1,783.00
610112060P	Open w/twelve 3" and six 6" SW totes w/casters & riser	19	43	50	100	158	\$ 1,851.00
620112060P	Doors w/twelve 3" and six 6" SW totes w/casters & riser	19	43	50	100	176	\$ 2,085.00
Extra Wide (EW) Tote	S						
B10016000P_	Open w/sixteen 3" EW totes w/casters	19	43	43.3	100	132	\$ 1,711.00
B20016000P_	Doors w/sixteen 3" EW totes w/casters	19	43	43.3	100	150	\$ 1,945.00
B10116000P	Open w/sixteen 3" EW totes w/casters & riser	19	43	50	100	158	\$ 2,013.00
B20116000P	Doors w/sixteen 3" EW totes w/casters & riser	19	43	50	100	176	\$ 2,232.00
B10000080P_	Open w/eight 6" EW totes w/casters	19	43	43.3	100	132	\$ 1,493.00
B20000080P_	Doors w/eight 6" EW totes w/casters	19	43	43.3	100	150	\$ 1,725.00
B10100080P	Open w/eight 6" EW totes w/casters & riser	19	43	50	100	158	\$ 1,794.00
B20100080P	Doors w/eight 6" EW totes w/casters & riser	19	43	50	100	176	\$ 2,027.00
B10008040P_	Open w/eight 3" and four 6" EW totes w/casters	19	43	43.3	100	132	\$ 1,605.00
B20008040P_	Doors w/eight 3" and four 6" EW totes w/casters	19	43	43.3	100	150	\$ 1,838.00
B10108040P	Open w/eight 3" and four 6" EW totes w/casters & riser	19	43	50	100	158	\$ 1,907.00
B20108040P	Doors w/eight 3" and four 6" EW totes w/casters & riser	19	43	50	100	176	\$ 2,140.00



Cascade Cabinet Lectern

Model	Description	D"	w"	H"	F.C.	WT.	List Price
Cascade Mini-Cabir	net*						
411L00000P	Open w/shelves w/casters & lectern	19	21	48	100	80	\$ 949.00
Cascade Mid-Cabin							
511L00000P	Open w/shelves w/casters & lectern	19	29	48	100	103	\$ 1,055.00
Cascade Mega-Cab							
611J00000P	Open w/shelves w/casters & lectern	19	43	48	100	128	\$ 1,283.00
* with casters							

• Purple K

Whiteboard Back available on Mega-Cabinets.

Add W__ to 4th character to order. Example on page 244.

Cascade[®] Towers

Cascade Mini-Tower

These versatile, mobile storage units with a large capacity and a small footprint are available with either tote trays or shelves and can be fitted with locking doors. Our Cascade Storage System allows educators to organize, store and distribute learning materials. These mobile storage units are highly customizable to hold items in a wide range of sizes and shapes — from sheets of paper to art supplies.

←21" **→**





Model 72100000PG Mini-Tower with casters Door with shelves



Model 710012000PG Mini-Tower with casters Open with EW totes



Model 720012000PG Mini-Tower with casters Door with EW totes

-29"

Cascade Mid-Tower

Model 711000000P<u>G</u>

Mini-Tower with casters

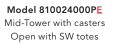
Open with shelves



Model 811000000PE Mid-Tower with casters Open with shelves



Model 821000000PE Mid-Tower with casters Door with shelves



Model 820024000PE Mid-Tower with casters Door with SW totes





Model 911000000P Mega-Tower with casters Open with shelves



Model 910009093P Mega-Tower with casters Open with SW totes

Cascade End Panel and Edge Color Choice						
Apple A	Burgundy D	Charcoal R				
Black B	Cerulean S	Chocolate Q	•			
Blueberry C	Champagne O*	Clementine E				
View all finish options on page 271. *Champagne edge color only.						

10 day lead time for orders of 20 or less. 21 or more subject to 8 week lead time. Extended lead times may apply to Chocolate, Fuchsia, Mint, Mocha and Yellow.

www.smithsystem.com | 800.328.1061





Cascade Mini-Tower

Model	Description	D"	w"	H"	F.C.	WT.	List Price
Shelves							
711000000P_	Open w/shelves w/casters	19	21	61.4	100	81	\$ 803.00
721000000P_	Door w/shelves w/casters	19	21	61.4	100	97	\$ 944.00
Extra Wide (EW) Tot	es						
710012000P_	Open w/twelve 3" EW totes w/casters	19	21	61.4	100	96	\$ 1,341.00
720012000P_	Door w/twelve 3" EW totes w/casters	19	21	61.4	100	112	\$ 1,496.00
710003050P_	Open w/three 3" and five 6" EW totes w/casters	19	21	61.4	100	94	\$ 1,242.00
720003050P_	Door w/three 3" and five 6" EW totes w/casters	19	21	61.4	100	110	\$ 1,397.00
710000060P_	Open w/six 6" EW totes w/casters	19	21	61.4	100	96	\$ 1,176.00
720000060P_	Door w/six 6" EW totes w/casters	19	21	61.4	100	112	\$ 1,331.00



Cascade Mid-Tower

Model	Description	D"	w"	H"	F.C.	WT.	List Price
Shelves							
811000000P_	Open w/shelves w/casters	19	29	61.4	100	102	\$ 987.00
821000000P_	Doors w/shelves w/casters	19	29	61.4	100	128	\$ 1,239.00
Standard Width (S	W) Totes		******	*****			
810024000P_	Open w/twenty-four 3" SW totes w/casters	19	29	61.4	100	125	\$ 1,599.00
820024000P_	Doors w/twenty-four 3" SW totes w/casters	19	29	61.4	100	151	\$ 1,874.00
810006062P_	Open w/six 3" and six 6" and two 12" SW totes w/casters	19	29	61.4	100	121	\$ 1,507.00
820006062P_	Doors w/six 3" and six 6" and two 12" SW totes w/casters	19	29	61.4	100	147	\$ 1,783.00
810000120P_	Open w/twelve 6" SW totes w/casters	19	29	61.4	100	125	\$ 1,471.00
820000120P_	Doors w/twelve 6" SW totes w/casters	19	29	61.4	100	151	\$ 1,747.00

Cascade Mega-Tower



Description	D"	w"	H"	F.C.	WT.	List Price
Open w/shelves w/casters	19	43	61.4	100	134	\$ 1,241.00
Doors w/shelves w/casters	19	43	61.4	100	167	\$ 1,546.00
Open w/shelves and whiteboard back w/casters	19	43	61.4	100	134	\$ 1,456.00
Doors w/shelves and whiteboard back w/casters	19	43	61.4	100	167	\$ 1,761.00
SW) Totes						
Open w/thirty-six 3" SW totes w/casters	19	43	61.4	100	209	\$ 2,134.00
Doors w/thirty-six 3" SW totes w/casters	19	43	61.4	100	242	\$ 2,468.00
Open w/nine 3" and nine 6" and three 12" SW totes w/casters	19	43	61.4	100	209	\$ 1,997.00
Doors w/nine 3" and nine 6" and three 12" SW totes w/casters	19	43	61.4	100	242	\$ 2,332.00
Open w/nine 3" and fifteen 6" SW totes w/casters	19	43	61.4	100	209	\$ 2,037.00
Doors w/nine 3" and fifteen 6" SW totes w/casters	19	43	61.4	100	242	\$ 2,372.00
Totes						
Open w/twenty-four 3" EW totes w/casters	19	43	61.4	100	209	\$ 2,280.00
Doors w/twenty-four 3" EW totes w/casters	19	43	61.4	100	242	\$ 2,616.00
Open w/fourteen 3" and six 6" EW totes w/casters	19	43	61.4	100	209	\$ 2,190.00
Doors w/fourteen 3" and six 6" EW totes w/casters	19	43	61.4	100	242	\$ 2,526.00
	Open w/shelves w/casters Doors w/shelves w/casters Open w/shelves and whiteboard back w/casters Doors w/shelves and whiteboard back w/casters SW) Totes Open w/thirty-six 3" SW totes w/casters Doors w/thirty-six 3" SW totes w/casters Open w/nine 3" and nine 6" and three 12" SW totes w/casters Doors w/nine 3" and nine 6" and three 12" SW totes w/casters Doors w/nine 3" and nine 6" and three 12" SW totes w/casters Doors w/nine 3" and nine 6" SW totes w/casters Doors w/nine 3" and fifteen 6" SW totes w/casters Doors w/twenty-four 3" EW totes w/casters	Open w/shelves w/casters 19 Doors w/shelves w/casters 19 Open w/shelves and whiteboard back w/casters 19 Doors w/shelves and whiteboard back w/casters 19 Doors w/shelves and whiteboard back w/casters 19 SW) Totes 19 Open w/thirty-six 3" SW totes w/casters 19 Doors w/thirty-six 3" SW totes w/casters 19 Doors w/thirty-six 3" SW totes w/casters 19 Open w/nine 3" and nine 6" and three 12" SW totes w/casters 19 Doors w/nine 3" and nine 6" and three 12" SW totes w/casters 19 Open w/nine 3" and fifteen 6" SW totes w/casters 19 Doors w/nine 3" and fifteen 6" SW totes w/casters 19 Doors w/nine 3" and fifteen 6" SW totes w/casters 19 Doors w/nine 3" and fifteen 6" SW totes w/casters 19 Doors w/nine 3" and fifteen 6" SW totes w/casters 19 Doors w/twenty-four 3" EW totes w/casters 19 Doors w/twenty-four 3" EW totes w/casters 19 Doors w/twenty-four 3" EW totes w/casters 19 Open w/fourteen 3" and six 6" EW totes w/casters 19	Open w/shelves w/casters1943Doors w/shelves w/casters1943Open w/shelves and whiteboard back w/casters1943Doors w/shelves and whiteboard back w/casters1943Doors w/shelves and whiteboard back w/casters1943SW) Totes943Open w/thirty-six 3" SW totes w/casters1943Doors w/thirty-six 3" SW totes w/casters1943Doors w/thirty-six 3" SW totes w/casters1943Open w/nine 3" and nine 6" and three 12" SW totes w/casters1943Doors w/nine 3" and nine 6" and three 12" SW totes w/casters1943Open w/nine 3" and fifteen 6" SW totes w/casters1943Doors w/twenty-four 3" EW totes w/casters1943Doors w/twenty-four 3" EW totes w/casters1943Doors w/twenty-four 3" EW totes w/casters1943Open w/fourteen 3" and six 6" EW totes w/casters1943	Open w/shelves w/casters194361.4Doors w/shelves w/casters194361.4Open w/shelves and whiteboard back w/casters194361.4Doors w/shelves and whiteboard back w/casters194361.4SW) Totes194361.4Open w/thirty-six 3" SW totes w/casters194361.4Doors w/thirty-six 3" SW totes w/casters194361.4Doors w/thirty-six 3" SW totes w/casters194361.4Open w/nine 3" and nine 6" and three 12" SW totes w/casters194361.4Doors w/nine 3" and nine 6" and three 12" SW totes w/casters194361.4Open w/nine 3" and fifteen 6" SW totes w/casters194361.4Doors w/twenty-four 3" EW totes w/casters194361.4Open w/fourteen 3" and six 6" EW totes w/casters194361.4	Open w/shelves w/casters 19 43 61.4 100 Doors w/shelves w/casters 19 43 61.4 100 Open w/shelves and whiteboard back w/casters 19 43 61.4 100 Doors w/shelves and whiteboard back w/casters 19 43 61.4 100 Doors w/shelves and whiteboard back w/casters 19 43 61.4 100 SW) Totes Virtual 19 43 61.4 100 Doors w/thirty-six 3" SW totes w/casters 19 43 61.4 100 Doors w/thirty-six 3" SW totes w/casters 19 43 61.4 100 Doors w/thirty-six 3" SW totes w/casters 19 43 61.4 100 Open w/nine 3" and nine 6" and three 12" SW totes w/casters 19 43 61.4 100 Doors w/nine 3" and fifteen 6" SW totes w/casters 19 43 61.4 100 Doors w/nine 3" and fifteen 6" SW totes w/casters 19 43 61.4 100 Doors w/nine 3" and fifteen 6" SW totes w/casters 19 43	Open w/shelves w/casters 19 43 61.4 100 134 Doors w/shelves w/casters 19 43 61.4 100 167 Open w/shelves and whiteboard back w/casters 19 43 61.4 100 134 Doors w/shelves and whiteboard back w/casters 19 43 61.4 100 167 SW) Totes 7 7 43 61.4 100 167 SW) Totes 7 7 43 61.4 100 167 Doors w/thirty-six 3" SW totes w/casters 19 43 61.4 100 209 Doors w/thirty-six 3" SW totes w/casters 19 43 61.4 100 242 Open w/nine 3" and nine 6" and three 12" SW totes w/casters 19 43 61.4 100 242 Open w/nine 3" and nine 6" and three 12" SW totes w/casters 19 43 61.4 100 242 Open w/nine 3" and fifteen 6" SW totes w/casters 19 43 61.4 100 242 Open w/nen 3" and fifteen 6" SW to



Cascade Mega-Tower with thirty-six SW totes. Shown in Red.

Cascade[®] Mega-Tower Optional Configurations



Whiteboard Back Details on page 244.



Combination Tote & Shelf Details on page 246.



Pegboard Side Panels Details on page 245.



Mega-Tower Cubby Details on page 248.



Teacher Wardobe Details on page 252.

Cascade End Panel and Edge Color Choice						
Apple A	Burgundy D	Charcoal R	Forest Green F	Mocha T	Persian Blue J	Red L
Black B	Cerulean S	Chocolate Q	Fuchsia G	Navy I	Platinum P	Yellow N
Blueberry C	Champagne O*	Clementine E	Mint H	Orange U	Purple K	

View all finish options on page 271. *Champagne edge color only.

10 day lead time for orders of 20 or less. 21 or more subject to 8 week lead time. Extended lead times may apply to Chocolate, Fuchsia, Mint, Mocha and Yellow.

Cascade[®] Maker Table

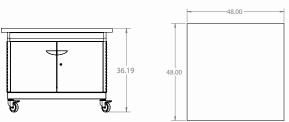
Available with totes or shelves. Or both.





The all-new Cascade Maker Table combines up time and down time in one convenient system. The broad surface and ample storage help you re-imagine the ease and efficiency of your Maker space in a simple, mobile all-in-one unit.

- 1 1/4 inch work surface or 1 3/4" Butcherblock work surface.
- Optional doors with secure and reliable locking mechanism.
- Fully hinged doors articulate 270 degrees, free of obstruction.
- 18-gauge steel construction, formed and welded to support the entire weight of the unit squarely.
- Standard with peg-board end panels.





Model 25300BUTCHER Shown with 48" x 48" Butcherblock top with 15 3"tote configuration.



Model	Description
25300F	48x48, 30 3″ totes, no doors
25300BUTCHER	48x48, 30 3″ totes, no doors
25301F	48x48, 30 3″ totes, w/doorss
25301BUTCHER	48x48, 30 3" totes, w/doors
25302F	48x48, shelves, no doors
25302BUTCHER	48x48, shelves, no doors
25303F	48x48, shelves, w/doors
25303BUTCHER	48x48, shelves, w/doors
25304F	48x48, shelves & 15 SW totes, no doors
25304BUTCHER	48x48, shelves & 15 SW totes, no doors
25305F	48x48, shelves & 15 SW totes, w/doors
25305BUTCHER	48x48, shelves & 15 SW totes, w/doors

Cascade Maker Table Has TWO Top Options



F to follow Model No.

Cascade Maker Table Laminate Color Choice

Pewter Mesh PEW w/matching 3mm edge Mission Maple MIM w/matching 3mm edge

Whiteboard FWB* w/Grey [North Sea] 3mm edge * Whiteboard laminate top, add \$125 to list price.

www.smithsystem.com | 800.328.1061



Model 25300F

Cascade Maker Table is 36" in height and features a 48" x 48" worksurface. Shown in Whiteboard top with North Sea edge.

D"	w"	H"	F.C.	Cube	WT.	List Price
48	48	36	125	18	280	\$ 4,200.00
48	48	36	125	18	295	\$ 4,795.00
48	48	36	125	18	310	\$ 4,600.00
48	48	36	125	18	325	\$ 5,195.00
48	48	36	125	18	264	\$ 3,000.00
48	48	36	125	18	279	\$ 3,595.00
48	48	36	125	18	292	\$ 3,400.00
48	48	36	125	18	307	\$ 3,995.00
48	48	36	125	18	272	\$ 3,800.00
48	48	36	125	18	287	\$ 4,395.00
48	48	36	125	18	301	\$ 4,200.00
48	48	36	125	18	316	\$ 4,795.00
						•••••••••••••••••••••••••••••••••••••••



1 3/4" birchwood. BUTCHER to follow Model No.

Pegboard End Panels

Platinum PEG-BOARD

Cascade[®] Whiteboard



Optional Whiteboard Back

To specify a whiteboard back to any Cascade Mega-Tower or Mega-Cabinet simply add \$215 to the list price and add a "W" to the 4th position in its model number. See below examples.

Model	Description	D"	w"	H"	F.C.	Wt.	List Price			
	Add "W" to fourth position and add \$195 to list price to specify whiteboard back.									
Cascade Mega	-Towers									
911W00000P_	Open w/shelves w/whiteboard back	19	43	61.4	100	134	\$ 1,456.00			
921W00000P_	Doors w/shelves w/whiteboard back	19	43	61.4	100	167	\$ 1,761.00			
Cascade Mega										
B11W00000P_	Open w/shelves w/whiteboard back	19	43	43.3	100	105	\$ 1,410.00			
B21W00000P_	Doors w/shelves w/whiteboard back	19	43	43.3	100	124	\$ 1,428.00			

Cascade End Panel and Edge Color Choice

Apple A	Burgundy D	Charcoal R	• Forest Green F	Mocha T	Persian Blue J	Red L
Black B	Cerulean S	Chocolate Q	🗧 Fuchsia G	Navy I	Platinum P	Yellow N
Blueberry C	Champagne O*	Clementine E	Mint H	Orange U	Purple K	

View all finish options on page 271. *Champagne edge color only.

10 day lead time for orders of 20 or less. 21 or more subject to 8 week lead time. Extended lead times may apply to Chocolate, Fuchsia, Mint, Mocha and Yellow.

Cascade Two-Sided Whiteboard Unit



shrinking learning environments by introducing the new Cascade Two-Sided Whiteboard Unit. This versatile, nomadic workhorse replaces the traditional single-purpose whiteboard with a dual-purpose mobile whiteboard plus storage. Key features include magnetic writing surfaces on the front and back of a storage unit which houses customizable, extra-wide totes. The classroom just became more flexible than ever. Platinum Only

Descriptio H10030000PP Cascade Two-Sided Whiteboard Unit w/30 3" EW totes H10000140PP Cascade Two-Sided Whiteboard Unit w/14 6" EW totes



Cascade Mid-Case Spiral Noteboard

The Spiral Noteboard is available in many configurations, making the cabinet completely customizable to your needs. The spiral noteboard includes a write-on surface with a decorative spiral topper. End panels are finished in your choice of 19 colors.

Model	Description	D"	w"	H"	F.C.	Wt.	List Price
Spiral Noteboa	ard w/shelves						
211T00000P_	Spiral Noteboard. Open w/shelves	19	29	70.75	100	78	\$ 1,299.00
221T00000P_	Spiral Noteboard. Doors w/shelves	19	29	70.75	100	89	\$ 1,429.00
Spiral Noteboa	ard w/totes						
210T10000P_	Spiral Noteboard. Open w/ten 3" SW totes	19	29	70.75	100	84	\$ 1,499.00
220T10000P_	Spiral Noteboard. Doors w/ten 3" SW totes	19	29	70.75	100	95	\$ 1,629.00
210T06020P_	Spiral Noteboard. Open w/six 3" & two 6" SW totes	19	29	70.75	100	85	\$ 1,479.00
220T06020P	Spiral Noteboard. Doors w/six 3" & two 6" SW totes	19	29	70.75	100	96	\$ 1,609.00

Model 210T10000PS Shown with ten 3" EW totes in Cerulean Blue.

Cascade End Panel and Edge Color Choice • Charcoal R Apple A Burgundy D Black B Cerulean S Chocolate Q Blueberry C Champagne O* Clementine E

View all finish options on page 271. *Champagne edge color only.

10 day lead time for orders of 20 or less. 21 or more subject to 8 week lead time. Extended lead times may apply to Chocolate, Fuchsia, Mint, Mocha and Yellow.

Smith System is helping educators maximize their

D"	w"	H"	F.C.	Wt.	List Price
 21	43		125		\$3,200.00
 21	43	70	125	270	\$3,100.00

Model H10030000PP



• Forest Green F	Mocha T	Persian Blue J	Red L
🛑 Fuchsia G	Navy I	Platinum P	Yellow N
Mint H	🛑 Orange U	Purple K	

Cascade[®] Optional Configurations



Cascade Mega-Tower & Mega-Cabinet with Totes & Shelves

Cascade Mega-Cabinet and Mega-Tower models are now available with a combination tote and shelf configuration. The Cabinet comes with two shelves and 8 totes, the Tower three shelves and 12 totes. Available in all 19 colors.

Cascade Mega-Towe	rs						
912012000P_ Op	pen w/twelve 3″ SW totes & shelves	19	43	61.4	100	134	\$ 1,950.00
922012000P_ Do	oors w/twelve 3″ SW totes & shelves	19	43	61.4	100	167	\$ 2,340.00
Cascade Mega-Cabi	nets						
612008000P_ Op	oen w/eight 3″ SW totes & shelves	19	43	43.3	100	105	\$ 1,590.00
622008000P_ Do	oors w/eight 3″ SW totes & shelves	19	43	43.3	100	124	\$ 1,870.00

Cascade End Panel and Edge Color Choice

Apple A	Burgundy D	Charcoal R	• Forest Green F	Mocha T	Persian Blue J	Red L
Black B	Cerulean S	Chocolate Q	Fuchsia G	Navy I	Platinum P	Yellow N
Blueberry C	Champagne O*	Clementine E	Mint H	Orange U	Purple K	

View all finish options on page 271. *Champagne edge color only.

10 day lead time for orders of 20 or less. 21 or more subject to 8 week lead time. Extended lead times may apply to Chocolate, Fuchsia, Mint, Mocha and Yellow.

912012000P<u>S</u> Mega-Tower Shown in Cerulean Blue.

612008000PA Mega-Cabinet Shown in Apple.



Whiteboard Back Available on Mega-Tower & Mega-Cabinets. See Page 244 for Details.

Cascade End Panels with Peg Board

To specify a peg board end panel to any Cascade simply add \$195 to the list price and add an "H" to the 10th position in its model number. See below examples.

Platinum Only

Shown from left to right: Mega-Case #310015000H Mega-Cabinet #610024000H Mega-Tower #910036000H



Model	Description
Cascade Case Pe	eg Boards
110005000H	Mini-Case Open w/five 3" EW totes
210010000H	Mid-Case Open w/ten 3" SW totes
310015000H	Mega-Case Open w/fifteen 3" SW totes
Cacade Cabinet	Peg Boards
410008000H	Mini-Cabinet Open w/eight 3" EW totes
510016000H	Mid-Cabinet Open w/sixteen 3" SW totes
610024000H	Mega-Cabinet Open w/twenty-four 3" SW totes
Cascade Tower I	Peg Boards
710012000H	Mini-Tower Open w/twelve 3" EW totes
810024000H	Mid-Tower Open w/twenty-four 3" SW totes
910036000H	Mega-Tower Open w/thirty-six 3″ SW totes

Platinum Only



Available on any Cascade unit.

	D"	w"	H"	F.C.	Cube	WT.	UPS	List Price
w/casters	19	21	30.4	100		52		\$ 940.00
w/casters	19	29	30.4	100		69		\$ 1,100.00
w/casters	19	43	30.4	100		90		\$ 1,398.00
w/casters	19	21	43.3	100		74		\$ 1,205.00
w/casters	19	29	43.3	100		97		\$ 1,405.00
w/casters	19	43	43.3	100		132		\$ 1,810.00
w/casters	19	21	61.4	100		96		\$ 1,536.00
w/casters	19	29	61.4	100	•	125		\$ 1,794.00
w/casters	19	43	61.4	100		209		\$ 2,329.00
w/casters w/casters	19	29	61.4	100		125		\$ 1,794.0

Cascade[®] Cubbies



Cubby Mega-Tower

Cubby Mega-Cabinet

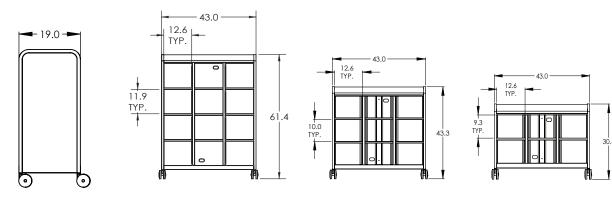
Cubby Mega-Case

Cascade Cubby

These versatile storage units feature large cubbies for organizing backpacks of all sizes, with room left over. They offer the additional benefit of mobility thanks to their 4" or 5" dual-wheel casters. Lockable doors are available as an option, as is a Whiteboard on the Cubby Mega Tower.

The Cascade Cubby combines the quality of ready access you get with shelf storage with the organizational advantages you get with tote storage. Whether used for holding student backpacks or for learning materials, they perform well. Cascade Cubbies are the newest addition to our flexible, scalable, comprehensive solutions for organization, storage and distribution of materials within the school.

- All-steel cabinet rolls on dual-wheel casters: 4" casters for Mega-Case; 5" casters for Mega-Tower and Mega-Cabinet
- Whiteboard back available on Mega-Tower and Mega-Cabinet for + \$195.00 to list price.





Model F11000000PA Cascade Cubby Mega-Tower Shown in Apple.

Model E1100000PC Shown in Blueberry.

Cascade Cubby

Model	Description	
Cascade Cubby N	lega-Tower	
F11000000P_	Open w/12 Cubbies	w/casters
F21000000P_	Doors w/12 Cubbies	w/casters
F31000000P_	Open w/12 Cubbies	w/glides
F41000000P_	Doors w/12 Cubbies	w/glides
Cascade Cubby N	lega-Cabinet	
E11000000P_	Open w/9 Cubbies	w/casters
E21000000P_	Doors w/9 Cubbies	w/casters
E31000000P_	Open w/9 Cubbies	w/glides
E41000000P_	Doors w/9 Cubbies	w/glides
Cascade Cubby N	lega-Case	
D11000000P_	Open w/6 Cubbies	w/casters
D21000000P_	Doors w/6 Cubbies	w/casters
D31000000P_	Open w/6 Cubbies	w/glides
D41000000P_	Doors w/6 Cubbies	w/glides



Cascade End Panel an	d Edge Color Choice		
Apple A	Burgundy D	Charcoal R	• F
Black B	Cerulean S	Chocolate Q	🔴 F
Blueberry C	Champagne O*	Clementine E	•

View all finish options on page 271. *Champagne edge color only.

10 day lead time for orders of 20 or less. 21 or more subject to 8 week lead time. Extended lead times may apply to Chocolate, Fuchsia, Mint, Mocha and Yellow.

19" depth for all 3 Cubbies

Cubby Mega-Tower

Cubby Mega-Cabinet

Cubby Mega-Case

www.smithsystem.com | 800.328.1061

Flexible, scalable comprehensive storage solutions.



Cascade Cubby Mega-Cabinet

Model D1100000PE Cascade Cubby Mega-Case Shown in Clementine.

D"	w"	H"	F.C.	Cube	WT.	UPS	List Price
19	43	61.4	100		135		\$ 1,755.00
19	43	61.4	100		154		\$ 2,059.00
19	43	56.4	100		132		\$ 1,727.00
19	43	56.4	100		151		\$ 2,032.00
19	43	43.4	100		128		\$ 1,425.00
19	43	43.4	100		147		\$ 1,637.00
19	43	38.4	100		125		\$ 1,397.00
19	43	38.4	100		144		\$ 1,609.00
19	43	30.4	100		97		\$ 1,095.00
19	43	30.4	100		111		\$ 1,247.00
 19	43	25.4	100		94		\$ 1,067.00
 19	43	25.4	100		108		\$ 1,220.00

Whiteboard Back available for Mega-Cabinet & Mega-Tower size, + \$195 to list price Add W__ to 4th character to order. Example on page 244.



Cascade[®] Presentation



Cascade Maker Cart

This maker cart provides movable, lockable storage for AV equipment, and a durable work surface. Available in 19 colors. Locking doors open 270° to provide obstruction-free access to AV gear and materials.

- Ventilation ports to help cool electronic devices and projectors.
- Rolls smoothly on 4" double-wheel casters.
- 16.5" x 40.5" inside shelf included
- Cord and access ports located on back.
- Total of four electrical outlets outside and holder.'
- five inside connected with one 12 foot cord.
- Includes apparatus rod or 'filament spool

Model	Description	D"	w"	H"	F.C.	Cube	Wt.	List Price
V21U00000P	Cascade Mega-Case Maker Cart	19	43	37	100	22.7	125	\$ 2,475.00

Model V21U00000P<u>B ANG L</u>

Cascade Mega-Case Maker Cart. Shown in Black End Panel & Red Door Handle. Riser Shelf shown in Asian Night Laminate top color with Red edge color.

(See Image on opposite page for reverse side, Cascade AV Presentation Cart.)



Cascade AV Mega-Case

Cascade AV Presentation Cart

This presentation cart provides movable, lockable storage for AV equipment, and a durable work surface. Available in 19 colors. Locking doors open 270° to provide obstruction-free access to AV gear and materials.

- Ventilation ports to help cool electronic devices and projectors.
- Cord and access ports located on back.
- Total of four electrical outlets outside and five inside connected with one 12 foot cord.

Model	Description	D"	w"	H"	F.C.	Cube	Wt.	List Price
V21100000P	Cascade Mega-Case AV Presentation Cart	19	43	37	100	22.7	125	\$ 2,145.00
W21100000P	Cascade Mid-Case AV Presentation Cart	19	29	37	100		98	\$ 1,925.00

Cascade Laminate Color Choice

•	Asian Night <mark>ANG</mark>	Pewter Mesh PEW	High Rise HRE
	Boardwalk Oak BWK	Classic Linen CLN	Buka Bark <mark>BBK</mark>

Cascade End Panel and Edge Color Choice

			-
Blueberry C	Champagne O*	Clementine E	
Black B	Cerulean S	Chocolate Q	
Apple A	Burgundy D	Charcoal R	

View all finish options on page 271. *Champagne edge color only.

10 day lead time for orders of 20 or less. 21 or more subject to 8 week lead time. Extended lead times may apply to Chocolate, Fuchsia, Mint, Mocha and Yellow.

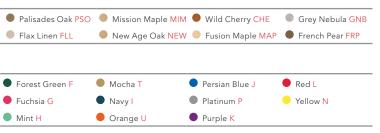


Model V21100000PG TAC G Cascade AV Mega-Case, (Back panel identical for Maker Cart on opposite page.)

• Rolls smoothly on 4" double-wheel casters. • 16.5 x 40.5" inside shelf included



Model W21100000PS TAC S Cascade AV Mid-Case



Cascade[®] Wardrobe

Standard Width (SW) Tote

Lessen the footprint of your teacher's area. Conveniently store the essentials.



Model R10006062PP Cascade Teacher Wardrobe with casters. Open with SW totes.



Model L10024000PE Cascade Teacher Wardrobe with casters. Open with SW totes.

Cascade Teacher Wardrobe with totes

This high-capacity, versatile, mobile storage unit is available with tote trays and a shelf and can be fitted with optional locking doors. Our Cascade Storage System allows educators to organize, store and distribute learning materials. This mobile storage unit is highly customizable to hold items in a wide range of sizes and shapes - from daily assignments to art supplies.

Model	Description		D"	w"	H"	F.C.	Wt.	List Price
Right-hand	Standard Width (SW) Totes							
R10024000P_	Open w/twenty-four 3" SW totes	w/casters	19	43	61.4	100	147	\$ 1,878.00
R20024000P_	Doors w/twenty-four 3" SW totes	w/casters	19	43	61.4	100	179	\$ 2,212.00
R10000120P_	Open w/twelve 6" SW totes	w/casters	19	43	61.4	100	147	\$ 1,749.00
R10006062P_	Open w/six 3" and six 6" and two 12" SW totes	w/casters	19	43	61.4	100	147	\$ 1,785.00
R20000120P_	Doors w/twelve 6" SW totes	w/casters	19	43	61.4	100	179	\$ 2,085.00
R20006062P_	Doors w/six 3" and six 6" and two 12" SW totes	w/casters	19	43	61.4	100	179	\$ 2,121.00
Note: *Specify v	whether you would like shelf/wardrobe on Left or Rig	ıht. Model nuı	mbers	for Let	ft-hand	d Shel	f begin	with L.

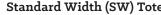
Whiteboard Back available for Mega-Tower size, +\$ 215 to list price Add W__ to 4th character to order. Example: R10W24000P_





66000 16 3/4"d x 12 1/4"w x 3"h 16 3/4"d x 12 1/4"w x 6"h

Model	Description	D"	w"	H"	F.C.	Cube	WT.	UPS	List Price
Totes with Ho	using*								
30925	SW (Standard Width) housing with tote	16.8	13.5	3	70		8		\$ 93.00
30926	EW (Extra Wide) housing with tote	16.8	19.6	3	70		10		\$ 103.00
30927	SW (Standard Width) housing only				70		2		\$ 55.00
30928	EW (Extra Width) housing only				70		3		\$ 69.00
Interchange T	otes with Standard Width Housing*								
66013	Interchange SW (Standard Width) Tote Tray w/housing								\$ 88.00
66014	Interchange SW (Standard Width) housing only								\$ 68.00
Standard Wid	dth Totes*								
66000	SW Single Depth tote Clear 3"	16.8	12.3	3	70		4		\$ 20.00
66001	SW Double Depth tote Clear 6"	16.8	12.3	6	70		6		\$ 29.00
66002	SW Quad Depth tote Clear 12"	16.8	12.3	12	70		8		\$ 47.00
Extra Wide To	otes*								
66010	EW Singe Depth tote Clear	16.6	18.4	3	70		5		\$ 36.00
66011	EW Double Depth tote Clear	16.6	18.4	6	70		7		\$ 47.00
Tote Lids									
66020	SW tote lid	16.8	13.5	1	70		2		\$ 17.00
66021	EW tote lid	16.6	18.4	1	70		3		\$ 20.00
66030	Plastic Label Cover (Avery® Label sold separately. #5162)								\$ 2.00
*See tote comp	patability chart on page 209 for which desks work.	•••••							







Cascade End Panel an	d Edge Color Choice		
Apple A	Burgundy D	Charcoal R	
Black B	Cerulean S	Chocolate Q	
Blueberry C	Champagne O*	Clementine E	
View all finish options	s on page 271. *Champagn	e edge color only.	

Extra Wide (EW) Tote



66002 16 3/4"d x 12 1/4"w x 12"h



66010 16 5/8"d x 18 3/8"w x 3"h

66011 16 5/8"d x 18 3/8"w x 6"h

Cascade[®] Teacher Desks

and the second second

The Teacher's Desk for the 21st Century.



Single Cabinet



Double Bullet Cabinet



Double Cabinet



P-Top Single Cabinet

The teacher's role has evolved from transmitting knowledge and maintaining order to facilitating learning and managing learning materials.


That's why the teacher's equipment has evolved, too.

Developed in anticipation of these 21st Century needs, the Cascade Teacher's Desk makes use of Cascade Totes that can be transferred directly to Cascade Storage Units and properly equipped student desks. This allows the Teacher's desk to be the central hub in managing projects and learning materials.



Single Bullet Cabinet







Double Bullet



Transfer from cabinet. Totes from the Cascade Wardrobe can be removed and distributed as needed.



Transfer to teacher's desk. Totes holding materials needed for the day's lesson can be moved to the pedestal.



Transfer to student. Totes can be distributed to students' desks.



www.smithsystem.com | 800.328.106

for teacher success.

smithsystem.com/furniture-types/teacher

Theorem Mobile Stack Chair See page 42

Cascade Teacher Desk See page 264

autumn

Cascade[®] Teacher Desks



Model 26159

Shown in Grey Nebula top with Orange edge and Platinum frame. Paired with an optional Cascade Mini-Case with Riser unit in Orange.





Model 26140 Shown in Fusion Maple top with Forest Green edge and Platinum frame.



Model 26151 Shown in New Age Oak top with Platinum edge and Platinum frame with Thorem® mobile chair, Model 44815.

Cascade Teacher Desks, Single Cabinet

The Cascade Teacher Desk offers a stable, mobile and versatile workspace, integrated wire manager and modesty panel and great ingress/egress plus the unique capabilities of Cascade Storage, a scalable solution for organization, storage and distribution of learning materials. Locate the pedestal on the left or right side; its drawers are Cascade Totes. 1 1/4" top with Bumper T-Mold. Choose from 14 standard laminate colors and 20 standard edge colors. Platinum or Black frame.

Model	Description			D"	W"	H"	F.C. Cube	Wt.	UPS	;	List Price
Pedesta	I										
26158	Teacher Desk – Box/Box/F	ile	Left-hand	24	54	30.25	70	142			\$ 905.00
26159	Teacher Desk – Box/Box/F	ile	Right-hand	24	54	30.25	70	142			\$ 905.00
26140	P-Top Teacher Desk – Box	/Box/File	Right-hand	24	60	30.25	70	150			\$ 982.00
26141	P-Top Teacher Desk – Box	/Box/File	Left-hand	24	60	30.25	70	150			\$ 982.00
Standar	d Width (SW) Totes										
26150	Open w/six 3" SW totes		Left-hand	24	54	30.25	70	122			\$ 869.00
26151	Open w/six 3" SW totes		Right-hand	24	54	30.25	70	122			\$ 869.00
26152	Door w/six 3" SW totes		Left-hand	24	54	30.25	70	129			\$ 976.00
26153	Door w/six 3" SW totes		Right-hand	24	54	30.25	70	129			\$ 976.00
26154	Open w/two 3" and one 1	2" SW totes	Left-hand	24	54	30.25	70	122			\$ 839.00
26155	Open w/two 3" and one 1	2" SW totes	Right-hand	24	54	30.25	70	122			\$ 839.00
26156	Door w/two 3" and one 12	" SW totes	Left-hand	24	54	30.25	70	129			\$ 946.00
26157	Door w/two 3" and one 12	2" SW totes	Right-hand	24	54	30.25	70	129			\$ 946.00
		-	Model	Description				D"	w"	н"	List
10000											Price
	-	and the second second		e Free Standing Di					••••••		
200		E	Cascade 19195	e Free Standing Di Drawer Ped Op			V totes	21	16	30.25	Price \$ 470.00
		E	19195 19196	Drawer Ped Op	oen w/top a	and six 3" SV	V totes nd one 12" SW totes	21 21	16 16		
ų			19195 19196	Drawer Ped Op	en w/top a en w/top a	and six 3" SV and two 3" a	nd one 12" SW totes	••••••	••••••	30.25	\$ 470.00
			19195 19196	Drawer Ped Op Drawer Ped Op Drawer Ped w/o	oen w/top a oen w/top a door and to	and six 3" SV and two 3" a op and six 3"	nd one 12" SW totes	21 21	16	30.25	\$ 470.00 \$ 440.00
Model	19198	Model 19199	19195 19196 19197	Drawer Ped Op Drawer Ped Op Drawer Ped w/o	ben w/top a ben w/top a door and to door and to	and six 3" SV and two 3" a op and six 3"	nd one 12" SW totes SW totes	21 21	16 16	30.25 30.25	\$ 470.00 \$ 440.00 \$ 584.00








Cascade Laminate Color Choice

Asian Night ANG Pewter Mesh PEW	Palisades Oak PSO
Boardwalk Oak BWK High Rise HRE	Flax Linen FLL
Classic Linen CLN Buka Bark BBK	Mission Maple MIM

Cascade Edge Color Choice

Apple A	Burgundy D	Charcoal R	
Black B	Cerulean S	Chocolate Q	
Blueberry C	Champagne O	Clementine E	
View all finish option	s on page 271.		



Cascade[®] Teacher Desks

Cascade Teacher Desks, Double Cabinet

The Cascade Teacher Desk offers a stable, mobile and versatile workspace, integrated wire manager and modesty panel and great ingress/egress plus the unique capabilities of Cascade Storage, a scalable solution for organization, storage and distribution of learning materials. The two pedestals' drawers are Cascade totes. 1 1/4" top with Bumper T-Mold. Choose from 14 standard laminate colors and 20 standard edge colors. Platinum or Black frame.





Model 26173. Shown in non-standard Blond Echo top with Persian Blue edge and Platinum frame.



Model 26171. Shown in non-standard Blond Echo top with Persian Blue edge and Platinum frame.



Model 26174. Shown in Wild Cherry top with Black edge and Platinum frame.



Model 26177. Shown in non-standard Blond Echo top with Persian Blue edge and Platinum frame.



Model	Description
Standar	d Width (SW) Totes
26170	Open w/twelve 3" SW totes
26171	Open w/four 3" and two 12" SW totes
Standar	d Width (SW) Totes & Pedestal
26172	Open w/six 3" totes & Box/Box/File pedestal
26173	Open w/two 3", one 12" tote and Box/Box/File pedestal
Standar	d Width (SW) Totes
26174	Door w/twelve 3" totes
26175	Door w/four 3" and two 12" totes
Standar	d Width (SW) Totes & Pedestal
26176	Door w/six 3" totes & Box/Box/File pedestal
26177	Door w/two 3", one 12" tote & Box/Box/File pedestal
Pedesta	ls
26178	Two Box/Box/File pedestals
26188	One File/File & One Box/Box/File pedestal

CHOICE 2 – 1 1/4" top with 4mm T-Mold CHOICE 2 – 1 1/4" top with 4mm T-Mold D to follow Model No.

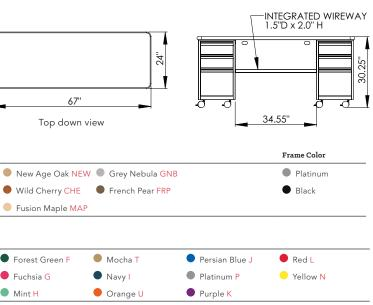
Cascade Laminate Color Choice

Asian Night ANG	• Pewter Mesh PEW	Palisades Oak PSO
Boardwalk Oak BWK	High Rise HRE	Flax Linen FLL
Classic Linen CLN	Buka Bark BBK	Mission Maple MIM

Apple A	Burgundy D	Charcoal R	
Black B	Cerulean S	Chocolate Q	
Blueberry C	Champagne O	Clementine E	

Model 26178 Shown with Non-standard Amber Cherry top, Black edge and Platinum frame.

D"	w"	H"	F.C.	Cube	Wt.	UPS	List Price
24	67	30.25	70		153		\$ 1,097.00
24	67	30.25	70		153		\$ 1,145.00
24	67	30.25	70		173		\$ 1,262.00
24	67	30.25	70		173		\$ 1,212.00
24	67	30.25	70		167		\$ 1,433.00
24	67	30.25	70		167		\$ 1,371.00
24	67	30.25	70		180		\$ 1,374.00
24	67	30.25	70		180		\$ 1,326.00
24	67	30.25	70		193		\$ 1,278.00
24	67	30.25	70		193		\$ 1,278.00



Cascade[®] Teacher Desks



Cascade Teacher Desks, Single Bullet Cabinet

The Cascade Teacher Desk offers a stable, mobile and versatile workspace, integrated wire manager and modesty panel and great ingress/egress plus the unique capabilities of Cascade Storage, a scalable solution for organization, storage and distribution of learning materials. Three drawers: Box/Box/File. 1 1/4" top with Bumper T-Mold. Choose from 14 standard laminate colors and 20 standard edge colors. Platinum or Black frame.

- Work surface is rugged high-pressure laminate.
- Fully welded 20-gauge steel frame for durability
- Rolls smoothly on 3" dual wheel casters

Model	Description		D"	w"	H"	F.C.	Cube	Wt.	UPS	List Price
Pedestal										
26160	Teacher Desk w/Box/Box/File ped	Left Hand	24	60	30.25			149		\$ 932.00
26161	Teacher Desk w/Box/Box/File ped	Right Hand	24	60	30.25			149		\$ 932.00

Cascade Teacher Desks Have Top and Edge Choices



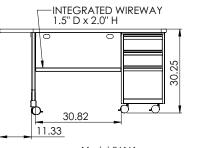


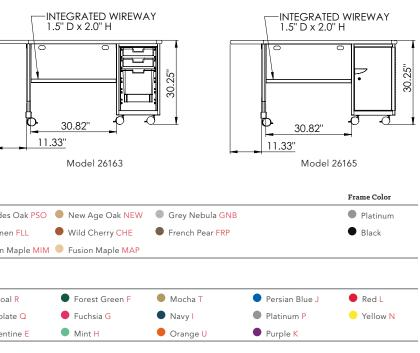




Model 26163. Shown in Fusion Maple top with Red edge and Platinum frame.

Model	Description		D"	w"	H"	F.C.	Cube	Wt.	UPS	List Price
	Vidth (SW) Totes									
26162	Open w/two 3" and one 12" totes	Left Hand	24	60	30.25			129		\$ 866.00
26163	Open w/two 3" and one 12" totes	Right Hand	24	60	30.25			129		\$ 866.00
26166	Open w/six 3" totes	Left Hand	24	60	30.25			129		\$ 895.00
26167	Open w/six 3" totes	Right Hand	24	60	30.25			129		\$ 895.00
26164	Door w/two 3" and one 12" totes	Left Hand	24	60	30.25			136		\$ 972.00
26165	Door w/two 3" and one 12" totes	Right Hand	24	60	30.25			136		\$ 972.00
26168	Door w/six 3" totes	Left Hand	24	60	30.25			136		\$ 1,002.00
26169	Door w/six 3" totes	Right Hand	24	60	30.25			136		\$ 1,002.00





Model 26161

Cascade Laminate Color Choice

Asian Night ANG Pewter Mesh PEW	Palisades Oak PSO
Boardwalk Oak BWK High Rise HRE	Flax Linen FLL
Classic Linen CLN Buka Bark BBK	Mission Maple MIM

Cascade Edge Color Choice

-		
Apple A	Burgundy D	Charcoal R
Black B	Cerulean <mark>S</mark>	Chocolate Q
Blueberry C	Champagne O	Clementine E
View all finish options	on page 271.	

Model 26165. Shown in Fusion Maple top with Red edge and Platinum frame.

Cascade[®] Teacher Desks

Cascade Teacher Desks, Double Bullet Cabinet

The Cascade Teacher Desk offers a stable, mobile and versatile workspace, integrated wire manager and modesty panel and great ingress/egress plus the unique capabilities of Cascade Storage, a scalable solution for organization, storage and distribution of learning materials. The two pedestals' drawers are Cascade totes. 1 1/4" top with Bumper T-Mold. Choose from 14 standard laminate colors and 20 standard edge colors. Platinum or Black frame.



Model	Description	D"	w"	H"	F.C.	Cube	Wt.	UPS	List Price
	idth (SW) Totes								
26182	Open w/twelve 3" totes	28	72	30.25	70		167		\$ 1,246.00
26184	Open Desk w/four 3" & two 12" totes	28	72	30.25	70		167		\$ 1,185.00
26183	Door w/twelve 3" totes	28	72	30.25	70		181		\$ 1,473.00
26185	Door w/four 3" and two 12" totes	28	72	30.25	70		181		\$ 1,411.00
Standard Wi	idth (SW) Totes & Pedestal								
26179	Open w/two 3" & one 12" totes & Box/Box/File Pedestals	28	72	30.25			187		\$ 1,252.00
26186	Open w/six 3"& Box/Box/File Pedestals	28	72	30.25			187		\$ 1,301.00
26181	Door w/two 3" totes & one 12" tote & Box/Box/File Pedestals	28	72	30.25			194		\$ 1,365.00
26187	Door w/six 3" & Box/Box/File Pedestals	28	72	30.25			194		\$ 1,414.00
Pedestal									
26180	Two Box/Box/File Pedestals	28	72	30.25			207		\$ 1,318.00
26194	One File/File & One Box/Box/File	28	72	30.25			207		\$ 1,318.00
			•••••				••••••		



D" W" H" List Price Model Description Cascade Free Standing Drawer Pedestals 19195 21 16 30.25 \$470.00 Drawer Ped Open w/top and six 3" SW totes 19196 Drawer Ped Open w/top and two 3" and one 12" SW totes 21 16 30.25 \$440.00 19197 Drawer Ped w/door and top and six 3" SW totes 21 16 30.25 \$584.00 Drawer Ped w/door and top and two 3" and one 12" SW totes 21 16 30.25 \$553.00 19198 19199 Box/Box/File Pedestal 21 16 29 \$ 506.00 19201 File/File Pedestal 21 16 29 \$506.00

Cascade Teacher Desks Have Top and Edge Choices



Model 19198



Model 19199

CHOICE 2 – 1 1/4" top with 4mm T-Mold *D* to follow Model No.

Cascade Laminate Color Cl	noice					Frame Color
Asian Night ANG	Pewter Mesh PEW	Palisades Oak PSO	New Age Oak NEW	Grey Nebula GNB		Platinum
Boardwalk Oak BWK	High Rise HRE	Flax Linen FLL	Wild Cherry CHE	French Pear FRP		Black
Classic Linen CLN	Buka Bark BBK	Mission Maple MIM	Fusion Maple MAP			
Cascade Edge Color Choice	Burgundy D	Charcoal R	Forest Green F	Mocha T	Persian Blue J	Red L
-	-	 Charcoal R Chocolate Q 	 Forest Green F Fuchsia G 	 Mocha T Navy I 	 Persian Blue J Platinum P 	 Red L Yellow N

4mm T-Mold

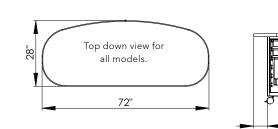
View all finish options on page 271.



Model 26182 Shown in non-standard Blond Echo top with Cerulean edge and Platinum frame.



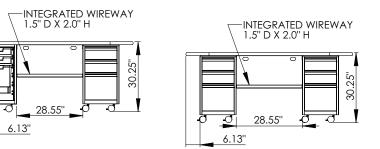
Model 26179 Shown in non-standard Blond Echo top with Cerulean edge and Platinum frame.





Model 26184 Shown in non-standard Blond Echo top with Cerulean edge and Platinum frame.

Model 26180 Shown in non-standard Blond Echo top with Cerulean edge and Platinum frame.



Library Carts





Shown in Persian Blue.



shelves accessible from either

side. Each shelf is halved by a

structural divider.

Cascade[®] Nomad Cart

Featuring three shelves, the Cascade Nomad offers an open-shelf layout with easy access for maximizing storage in any classroom or library setting. The powder coated all steel construction maximizes durability guaranteeing many years of service. The Nomad unit has a maximum capacity of 800 lbs. and rolls on sturdy, 5" casters for mobility. Cascade Nomad is available in Platinum only.

Model	Description	D"	w"	H"	F.C.	Cube	WT.	UPS	List Price
21900	Cascade Nomad Cart	21	43	53	100	15.0	128		\$ 1,575.00

Platinum Only



The Everything Cart has six compartments top and bottom. The Utility Cart has one large compartment top and bottom.

Model	Description	D"	w"	H"	F.C.	Cube	WT.	UPS	List Price
21088	Everything Cart	18	36	36	150	15.0	70		\$ 528.00
21090	Utility Cart	18	36	36	150	15.0	70		\$ 528.00
Booktruck Co	lor Choice								
Apple	Cerulean	Forest G	reen	Persia	n Blue*	🔴 Pur	ple	Sa	and*
Black*	Clementine	Navy		Platinum*		Red*			

lasting color.

Everything & Utility Carts

These carts are designed for maximum versatility, they roll smoothly on standard 4" soft-tread dual-wheel casters. Or choose optional 5" dual wheel or 5" singlewheel casters. They have two levels of double-face bins that can hold almost anything from books to art supplies, gym equipment and student works.

• Baked-on powder coat finish provides

- Choose from 11 colors.
- 18-gauge steel, welded construction.

* Quick Ship colors: Black, Persian Blue, Platinum, Red and Sand (up to quantity of 5). All other colors 8 week lead time.

Library Booktrucks



Three Flat Shelf Truck Model 21051. Shown in Navy.



shelves, Model 21101 Shown in Red. 600-lb. capacity.



Three Sloping Shelf Truck "Mini" Model 21096 (right) Shown in Platinum.

Booktrucks

• Choose from 11 colors.

4" soft-tread, dual-wheel casters standard. Optional are 5" dual-wheel or 5" single-wheel. Available in 11 colors.

- Choose from single- or double-sided configurations.
- Baked-on powder coat finish provides lasting color.
- Double-sided models have sloping shelves that are 34" long x 7 1/2" deep on each side and a 6" high back.
- 18-gauge steel, welded construction.

Model	Description		D"	w"	H"	F.C.	Cube	WT.	UPS	List Price
21001*	Six Sloping Shelf Truck		18	36	43	150	17.0	73		\$ 517.00
21004*	Six Sloping Shelf Truck	w/6 book supports	18	36	43	150	17.0	76		\$ 569.00
21092	Three Sloping Shelf Truck		14	36	43	150	15.2	60		\$ 377.00
21094	Three Sloping Shelf Truck	w/3 book supports	14	36	43	150	15.2	62		\$ 403.00
21096	Three Sloping Shelf Truck		14	24	43	150	12.2	46	*	\$ 376.00
21051*	Three Flat Shelf Truck		18	36	43	150	17.0	62		\$ 444.00
21088*	Everything Cart		18	36	36	150	15.0	70		\$ 528.00
21090*	Utility Cart		18	36	36	150	15.0	70		\$ 528.00
21101*	Gorilla Truck	6 Sloping Shelf w/six 5" casters	18	36	44	150	17.0	89		\$ 628.00
*Accomodat	es #21109 Booktruck Top				••••••	••••••				
Booktruck Co	olor Choice									
Apple	Cerulean	Forest Green	• Persian Blu	e*	PL	ırple		Sand	d*	
Black*	Clementine	Navy	Platinum*		🔴 Re	ed*				

* Quick Ship colors: Black, Persian Blue, Platinum, Red and Sand (up to quantity of 5). All other colors 8 week lead time.



The Everything Cart Model 21088 Shown in Apple.

Six Sloping Shelf Truck, Model 21001 Shown in Cerulean. Optional Shelf Dividers, Model 21104, \$ 26.00

Booktruck Accessories



Model Description 21109 Booktruck Top



Black

Model Description 21104 Dividers for models 21001-21031 21105 Dividers for models 21092-21096

Booktruck Caster Options



4" Dual-wheel Casters 4 pack. Soft thread. No-locking wheels 17560 \$65.00 2-locking wheels 17565 \$75.00





Three Sloping Shelf Truck Model 21092. Shown in Sand. Shown with optional Shelf Dividers, Model 21105, \$ 29.00

Booktruck Top

This shelf adds utility. For Smith System 36" booktrucks, it includes pole supports in Platinum. Choose from all 14 laminate colors and 20 edge colors. To assure maximum strength, only the 1 1/4" thick top is available.

Shown in non-standard Golden Oak top with Red edge.

D"	W"	H"	F.C.	Cube	WT.	UPS	List Price
18	38	1.25			35		\$ 249.00

Booktruck Sliding Shelf Divider

Helps keep books in place and limit shifting. Available in 3 pack. Choose Black or Smoke.

D"	W"	H"	F.C.	Cube	WT.	UPS	List Price
7		6	70	0.1	2	*	\$ 26.00
10		6	70		2	*	\$ 29.00



5" Dual-wheel Casters 4 pack. Soft thread. No-locking wheels \$90.00 17566 2-locking wheels 17567 \$103.00



5" Single-wheel Casters 4 pack. Rubber wheel. No-locking wheels 17568 \$101.00 2-locking wheels 17569 \$118.00

Color Outside the Lines.

Color can have an effect on mood, emotion and productivity, which ultimately influences student success. While there is no one-size-fits-approach to the use of color, consider letting the purpose of the room guide the color scheme selection. With a little bit of thought and planning — and access to the right furniture company — finding furniture that meets the color needs of any space can be done with ease.

See website for application and availability.

Request a Sample Kit

Go online or ask your Smith System dealer to request a sample kit. The kit includes edge molding color samples, laminate top samples, seating color chips and all the other necessary pieces to select your school's furnishings.

Design Resources

Smith System furniture is available on all popular specification software, including:

• 20/20 • Revit Files • Project Matrix • 2D/3D CAD Files

Standard Laminates

All 14 of the standard laminates are -60 finish. When a Wilsonart Laminate code includes "Y," "K," "-12," "-78" or "AEON," these are special laminates with an upcharge, even when it contains a "-60" or "-38."

Laminate Options

Want to specify a different laminate? No problem If you have 20 or more tops of the same color -60 or -38 there is no upcharge. Have 20 or less or want to specify a different laminate brand? We will quote the job for you, just provide the laminate code and finish style.

Standard Edge Profiles

Available in 3/4" and 11/4" thicknesses, Smith System tables and desktops give you the option of lending the tops of the room a light or substantial feel. Similarly, our edge band treatments give the choice of curved, bullet or bumper edges.

QuickShip

All 14 standard laminate colors and 20 bumper edge colors are part of the QuickShip program. QuickShip lead time for 20 bumper edge tables and 40 chairs is five business days, though this may extend during the busy summer season. Please call for specific availability. All tops are made to order and not returnable

Standard Laminate Options



Formica[®] Markerboard Options



Standard Color Options See product page for application and availability.



Standard Top and Edge Options





ImagiGrid consists of a 2.5 cm square grid pattern.

Markerboard laminates have a limited 1-year warranty. These laminates are not part of the QuickShip program. \$300 upcharge for markerboard tops. All tops are made to order and not returnable.



Choice 1			3/8″ Bumper T-Mold	**
Choice 2	D	1 1/4" top	4mm T-Mold	-
Choice 3	С	3/4" top	4mm T-Mold	err
Choice 4	V	3/4" top	Bullet T-Mold	

Available in 3/4" and 1 1/4" thicknesses. When choosing (D, C, V) of top and edge molding, put the designator at the end of the model number. Example: 04500V = Model 04500 with a 3/4" top and a Bullet T-Mold edge. Consult the specific product page for available options.

Power Options



This symbol indicates you can add power to select tables.

You will find the "ADD POWER" logo throughout this (ŲL) catalog. It signifies which Smith System tables are compatible with our power units.

When ordering, please submit a drawing with your order to indicate the desired positioning of the power unit on the work surface. All power accessories are special order, a custom feature per table and are non-returnable. For more information call 800.328.1061.



Flat Power Module

Shown, Model 017098 SLV 1 power, 1 Twin USB port

Model	Description	D"	W"	H"	UPS	List Price
017098 SLV	1 power, 1 Twin USB port				*	\$ 260.00
017097 SLV	2 power				*	\$ 175.00



Soft Touch Dome **Power Module**

Shown, Model 017079 BLA 2 power, 1 Twin USB port, 1 power cord

D" W" H" UPS List Price Model Description 017079 BLA 2 power, 1 Twin USB port * \$ 245.00 017078 BLA 3 power * \$ 160.00



Clamp-On Power Module

4 plug power outlet with 15 ft cord

Model	Description	D"	W"	H"	UPS	List Price
17107	4 power	2.8	6.6	3.3	*	\$ 375.00
•••••	•••••	••••••	••••••			



Surface Power Module

Shown, Model 017093 SLV 4 power

Model	Description	D"	W"	H"	UPS	List Price
017093 SLV	4 power	3	8	.11	*	\$ 350.00
017086 SLV	2 power, 4 USB	3	8	.11	*	\$ 350.00



Retractable Power Module

Shown, Model 017085 SLV 2 power, 2 Twin USB ports

Model	Description	D"	w"	H"	UPS	List Price
017085 SL\	/ 2 power, 4 USB	4.43	8.25	1.34	*	\$ 495.00
017092 SL\	/ 4 power	4.43	8.25	1.34	*	\$ 495.00



Retractable Mini Power Module

2 power

Model	Description	D"	W"	Н"	UPS	List Price
017091 SLV	/ 2 power	3.7	3.7	1.17	*	\$ 250.00

Index

MODEL	DESCRIPTION
Oodle® Sea	ting
OODLE31	Oodle Stool, 3-Piece + 1 Rocker Base
OODLE33	Oodle Stool, 3-Piece + 3 Rocker Bases
OODLEBASE	Oodle Rocker Base (individual)
Lecterns	
04619	Deluxe Table Top Lectern
Dual Surfa	ce Desktop Lecterns
00470	Lectern w/Swing Arm, Clamp-On
00471	Lectern w/Swing Arm, Bolt-On
00472	Lectern w/Spring Loaded Swing Arm, Clamp-On
Curl Top D	esktop Lecterns
00480	Lectern w/Swing Arm, Clamp-On
00481	Lectern w/Swing Arm, Bolt-On
00482	Lectern w/Spring Loaded Swing Arm, Clamp-On
In2it® Seat	ing
00509	18"h In2it Stack Chair - A Shell, powder coat frame
00562	16"h In2it Stack Chair - B Shell, powder coat frame
00563	14"h In2it Stack Chair - B Shell, powder coat frame
72134F	Optional Felt Glide for In2it Stack Chair-set of 4
00536	In2it Adj. Chair - A Shell, w/glides
00537	In2it Adj. Chair - A Shell, w/casters
00532	In2it Adj. Chair - B Shell, w/glides
00533	In2it Adj. Chair - B Shell, w/casters
00546	In2it Adj. Stool - A Shell, w/glides
00547	In2it Adj. Stool - A Shell, w/casters
00507	In2it Mobile Chair - A Shell, powder coat frame
Plato® Seat	•
00950	18"h Plato - A Shell
00951	16"h Plato - B+ shell, chrome frame
00952	14"h Plato - B Shell, chrome frame
00953	18"h Plato Mobile Stack Chair - A Shell
00960	Plato Adjustable Chairw/glides - A Shell
00961	Plato Adjustable Chair w/casters - A Shell
00965	Plato Adjustable Stool w/glides - A Shell
00966	Plato Adjustable Stool w/casters - A Shell
00967	Plato Cantilever Chair
00980	28"h Plato Fixed Height Stool
00981	24"h Plato Fixed Height Stool
	tudent Desks Huddle-6 Student Desk for 6 student - 6' circle
01265	
01266	Huddle-8 Student Desk for 8 student - 7' circle Huddle-8LS
01272	20"dx27"w Student Desk, Single-Student
01272	20°dx2/°w Student Desk, Single-Student 20°dx32°w Student Desk, Single-Student
01279	20 dx32 w Student Desk, Single-Student 20"dx36"w Student Desk, Single-Student
01274	24"dx27"w Student Desk, Single-Student
01285	24 dx27 w Student Desk, Single-Student 24"dx36"w Student Desk, Single-Student
01288	20"dx48"w Student Desk, Two-Student
01278	20 dx46 w Student Desk, Two-Student 20"dx54"w Student Desk, Two-Student
01278	20 dx54 w Student Desk, Two-Student 20"dx60"w Student Desk, Two-Student
01280	20 axou w student Desk, Two-Student 20"dx72"w Student Desk, Two-Student
01284	20°dx/2°w Student Desk, Two-Student 24°dx48°w Student Desk, Two-Student
01287	24°ax48° w Student Desk, Two-Student 24°ax54° w Student Desk, Two-Student
01288	
	24"dx60"w Student Desk, Two-Student 24"dx72"w Student Desk, Two-Student
	24 UK72 W Student Desk, IWO-Student
01290	20" dy84" w Student Deals Three Churdent
01290 01295 01296	20"dx84"w Student Desk, Three-Student 24"dx84"w Student Desk, Three-Student

PAGE	MODEL	DESCRIPTION	PAGE
72-77	Flexline™ T	echnology Desks	
72	01377	24"dx60"w Flexline Tech Desk w/Tilt Down Wire Manager	166
72	01378	24"dx72"w Flexline Tech Desk w/Tilt Down Wire Manager	166
72	Café Table I	Bases and Tops: order separately	
	01501	30"dx30"w Café Top	213
203	01502	30" dia. Round Café Top	213
	01503	36"dx36"w Café Top	213
200	01504	36"dia. Round Café Top	213
200	01506	42"dia. Round Café Top	213
200	01507	48"dia. Round Café Top	213
	Circular Ca	fé Bases	
200	01450	24"dia. Circular Base, coffee table height 16"h	213, 219
200	01451	24"dia. Circular Base, sitting height table 29"h	213, 219
200	01452	24" dia. Circular Base, k-8 standing height table 36" h	213, 219
68-71	01466	24"dia. Circular Base, working height 40"h	213, 219
70	01453	24"dia. Circular Base, standing height 42"h	213, 219
70	01454	30" dia. Circular Base, coffee table height 16" h	213
70	01455	30" dia. Circular Base, sitting table height 29" h	213
70	01456	30"dia. Circular Base, k-8 standing height table 36"h	213
71	01467	30"dia. Circular Base, working height 40"h	213
71	01457	30"dia. Circular Base, standing height 42"h	213
71	Crisscross H	Bases	
71	01458	24"dia. Crisscross Base, coffee table height 16"h	213, 219
71	01459	24"dia. Crisscross Base, sitting height table 29"h	213, 219
71	01460	24"dia. Crisscross Base, k-8 standing height table 36"h	213, 219
71	01468	24"dia. Crisscross Base, working height 40"h	213, 219
62-67	01461	24"dia. Crisscross Base, standing height 42"h	213, 219
64	01462	30"dia. Crisscross Base, coffee table height 16"h	213
64	01463	30"dia. Crisscross Base, sitting height table 29"h	213
64	01464	30"dia. Crisscross Base, k-8 standing height table 36"h	213
65	01469	30"dia. Crisscross Base, working height 40"h	213
67	01465	30"dia. Crisscross Base, standing height 42"h	213
67	Double Cafe	é Table, tops only (requires 2 24"dia. bases)	
67	01520	36"dx72"w Peanut, top only	219
67	01522	36"dx72"w Racetrack Oval, top only	219
65	01524	36"dx72"w Rectangle, top only	219
66	01527	42"dx72"w Double Oval, top only	219
66	01531	48"dx60"w Multimedia Meeting, top only	216
00	01555	42"dx72"w Multimedia Meeting, top only	216
184		wer for Café Tops	210
184	017097	Flat Surface Power Module, 2 Power	213, 219
184	017098	Flat Surface Power Module, 1 Power 2 USB	213, 219
104	017078	Soft Touch Power Dome, 3 Power	213, 217
186		Soft Touch Power Dome, 2 Power, 2 Port USB	
186	017079 Silhouette™		213, 219
			138-151
186 186	01600	18"dx24"w Silhouette, Single-Student	158
186	01602 01603	18"dx24"w Silhouette, Single-Student, fixed-height, w/glides 18"dx24"w Silhouette, Single-Student, fixed-height, w/casters	158 158
186	01620		160
187		22"dx35"w Silhouette Arc Desk, Adjustable Height	
	01621	22"dx35"w Silhouette Arc Desk, fixed-height, w/glides	160
187	01622	22"dx35"w Silhouette Arc Desk, fixed-height, w/casters	160
187	01648	20"dx27"w Silhouette, Single-Student, fixed-height, w/casters	158
187	01649	20"dx27"w Silhouette, Single-Student, fixed-height, w/glides	158
187	01650	20"dx27"w Silhouette, Single-Student	158
187	01660	20"dx48"w Silhouette, Two-Student	158
187	01662	20"dx48"w Silhouette, Two-Student, fixed-height, w/glides	158
188	01664	20"dx48"w Silhouette, Two-Student, fixed-height, w/casters	158
188			

	DESCRIPTION	PAGE
01661	20"dx54"w Silhouette, Two-Student	158
01663	20"dx54"w Silhouette, Two-Student, fixed-height, w/glides	158
01665	20"dx54"w Silhouette, Two-Student, fixed-height, w/casters	158
01655	Silhouette Sequence, Single-Student	162
01658	Silhouette Sequence, Single-Student, fixed-height, w/glides	162
01659	Silhouette Sequence, Single-Student, fixed-height, w/casters	162
01653	Silhouette Curve, Single-Student	163
01654	Silhouette Curve, Single-Student, fixed-height, w/glides	163
01657	Silhouette Curve, Single-Student, fixed-height, w/casters	163
01670	24"dx27"w Silhouette, Single-Student, Adjustable 22"-34"h	159
01671	24"dx30"w Silhouette, Single-Student, Adjustable 22"-34"h	159
01675	24"dx48"w Silhouette, Two-Student, Adjustable 22"-34"h	159
01676	24"dx54"w Silhouette, Two-Student, Adjustable 22"-34"h	159
01677	24"dx60"w Silhouette, Two-Student, Adjustable 22"-34"h	159
Interchan	ge™ Open Front Student Desks	
04500	Single-Student Open Front Rectangle	103
04502	Two-Student Open Front Rectangle	103
04503	Wing Open Front	94
04504	Diamond Open Front	98
04505	Mini Diamond Open Front	98
67638	Open Front Backpack Hook	94, 98
Interchan	ge Student Desks	
03002	Interchange 3-2-1 Desk	104
03011	Interchange 3-2-1-LS Desk	104
03081	Interchange Two-Student Diamond Desk	100
03082	Interchange Diamond Student Desk	97
03083	Interchange Mini Diamond Desk	97
03095	Interchange Wing Desk	92
03097	Interchange Swoop Wing Desk	93
04089	Interchange Sequence Desk	103
04090	Interchange Curve Desk	103
67639	Interchange Backpack Hook	103
Interchan	ge Rectangle Activity Tables	
04080	20"dx27"w Rectangle Interchange Activity Table	103
04081	20"dx30"w Rectangle Interchange Activity Table	112
04082	20"dx36"w Rectangle Interchange Activity Table	112
04083	5 5 ,	
	20"dx48"w Rectangle Interchange Activity Table	112
04084	20"dx48"w Rectangle Interchange Activity Table 20"dx54"w Rectangle Interchange Activity Table	
	20"dx54"w Rectangle Interchange Activity Table	112 112
04085	20"dx54"w Rectangle Interchange Activity Table 20"dx60"w Rectangle Interchange Activity Table	112 112 112
04085 04086	20"dx54"w Rectangle Interchange Activity Table 20"dx60"w Rectangle Interchange Activity Table 20"dx72"w Rectangle Interchange Activity Table	112 112 112 112
04085 04086 04087	20"dx54"w Rectangle Interchange Activity Table 20"dx60"w Rectangle Interchange Activity Table 20"dx72"w Rectangle Interchange Activity Table 20"dx90"w Rectangle Interchange Activity Table	112 112 112 112 112 112
04085 04086 04087 04100	20"dx54"w Rectangle Interchange Activity Table 20"dx60"w Rectangle Interchange Activity Table 20"dx72"w Rectangle Interchange Activity Table 20"dx90"w Rectangle Interchange Activity Table 24"dx36"w Rectangle Interchange Activity Table	112 112 112 112 112 112
04085 04086 04087 04100 04101	20"dx54"w Rectangle Interchange Activity Table 20"dx60"w Rectangle Interchange Activity Table 20"dx72"w Rectangle Interchange Activity Table 20"dx90"w Rectangle Interchange Activity Table 24"dx36"w Rectangle Interchange Activity Table 24"dx48"w Rectangle Interchange Activity Table	112 112 112 112 112 112 112 112
04085 04086 04087 04100 04101 04131	20"dx54"w Rectangle Interchange Activity Table 20"dx60"w Rectangle Interchange Activity Table 20"dx72"w Rectangle Interchange Activity Table 20"dx90"w Rectangle Interchange Activity Table 24"dx36"w Rectangle Interchange Activity Table 24"dx48"w Rectangle Interchange Activity Table 24"dx48"w Rectangle Interchange Activity Table	112 112 112 112 112 112 112 112 112
04085 04086 04087 04100 04101 04131 04102	20"dx54"w Rectangle Interchange Activity Table 20"dx60"w Rectangle Interchange Activity Table 20"dx72"w Rectangle Interchange Activity Table 20"dx90"w Rectangle Interchange Activity Table 24"dx36"w Rectangle Interchange Activity Table 24"dx48"w Rectangle Interchange Activity Table 24"dx54"w Rectangle Interchange Activity Table 24"dx54"w Rectangle Interchange Activity Table 24"dx54"w Rectangle Interchange Activity Table	112 112 112 112 112 112 112 112 112 112
04085 04086 04087 04100 04101 04131 04102 04103	20"dx54"w Rectangle Interchange Activity Table 20"dx60"w Rectangle Interchange Activity Table 20"dx72"w Rectangle Interchange Activity Table 20"dx90"w Rectangle Interchange Activity Table 24"dx36"w Rectangle Interchange Activity Table 24"dx48"w Rectangle Interchange Activity Table 24"dx54"w Rectangle Interchange Activity Table 24"dx60"w Rectangle Interchange Activity Table 24"dx60"w Rectangle Interchange Activity Table 24"dx72"w Rectangle Interchange Activity Table	112 112 112 112 112 112 112 112 112 112
04085 04086 04087 04100 04101 04131 04102 04103 04104	20"dx54"w Rectangle Interchange Activity Table 20"dx60"w Rectangle Interchange Activity Table 20"dx72"w Rectangle Interchange Activity Table 20"dx90"w Rectangle Interchange Activity Table 24"dx36"w Rectangle Interchange Activity Table 24"dx48"w Rectangle Interchange Activity Table 24"dx54"w Rectangle Interchange Activity Table 24"dx54"w Rectangle Interchange Activity Table 24"dx60"w Rectangle Interchange Activity Table 24"dx72"w Rectangle Interchange Activity Table 24"dx72"w Rectangle Interchange Activity Table 24"dx90"w Rectangle Interchange Activity Table	112 112 112 112 112 112 112 112 112 112
04085 04086 04087 04100 04101 04131 04102 04103 04104 04105	20"dx54"w Rectangle Interchange Activity Table 20"dx60"w Rectangle Interchange Activity Table 20"dx72"w Rectangle Interchange Activity Table 20"dx90"w Rectangle Interchange Activity Table 24"dx36"w Rectangle Interchange Activity Table 24"dx48"w Rectangle Interchange Activity Table 24"dx54"w Rectangle Interchange Activity Table 24"dx60"w Rectangle Interchange Activity Table 24"dx60"w Rectangle Interchange Activity Table 24"dx72"w Rectangle Interchange Activity Table 24"dx70"w Rectangle Interchange Activity Table 24"dx90"w Rectangle Interchange Activity Table 30"dx36"w Rectangle Interchange Activity Table	112 112 112 112 112 112 112 112 112 112
04085 04086 04087 04100 04101 04131 04102 04103 04104 04105 04106	20"dx54"w Rectangle Interchange Activity Table 20"dx60"w Rectangle Interchange Activity Table 20"dx72"w Rectangle Interchange Activity Table 20"dx90"w Rectangle Interchange Activity Table 24"dx36"w Rectangle Interchange Activity Table 24"dx48"w Rectangle Interchange Activity Table 24"dx54"w Rectangle Interchange Activity Table 24"dx54"w Rectangle Interchange Activity Table 24"dx60"w Rectangle Interchange Activity Table 24"dx72"w Rectangle Interchange Activity Table 24"dx90"w Rectangle Interchange Activity Table 30"dx36"w Rectangle Interchange Activity Table	112 112 112 112 112 112 112 112 112 112
04085 04086 04087 04100 04101 04131 04102 04103 04104 04105 04106 04107	20"dx54"w Rectangle Interchange Activity Table 20"dx60"w Rectangle Interchange Activity Table 20"dx72"w Rectangle Interchange Activity Table 20"dx90"w Rectangle Interchange Activity Table 24"dx36"w Rectangle Interchange Activity Table 24"dx48"w Rectangle Interchange Activity Table 24"dx54"w Rectangle Interchange Activity Table 24"dx54"w Rectangle Interchange Activity Table 24"dx60"w Rectangle Interchange Activity Table 24"dx72"w Rectangle Interchange Activity Table 24"dx72"w Rectangle Interchange Activity Table 24"dx90"w Rectangle Interchange Activity Table 30"dx36"w Rectangle Interchange Activity Table 30"dx48"w Rectangle Interchange Activity Table	112 112 112 112 112 112 112 112 112 112
04085 04086 04087 04100 04101 04131 04102 04103 04104 04105 04106 04107 04108	20"dx54"w Rectangle Interchange Activity Table 20"dx60"w Rectangle Interchange Activity Table 20"dx72"w Rectangle Interchange Activity Table 20"dx90"w Rectangle Interchange Activity Table 24"dx36"w Rectangle Interchange Activity Table 24"dx48"w Rectangle Interchange Activity Table 24"dx48"w Rectangle Interchange Activity Table 24"dx54"w Rectangle Interchange Activity Table 24"dx60"w Rectangle Interchange Activity Table 24"dx90"w Rectangle Interchange Activity Table 24"dx90"w Rectangle Interchange Activity Table 30"dx36"w Rectangle Interchange Activity Table 30"dx48"w Rectangle Interchange Activity Table 30"dx48"w Rectangle Interchange Activity Table 30"dx60"w Rectangle Interchange Activity Table	112 112 112 112 112 112 112 112 112 112
04085 04086 04087 04100 04101 04131 04102 04103 04104 04105 04106 04107 04108 04109	20"dx54"w Rectangle Interchange Activity Table 20"dx60"w Rectangle Interchange Activity Table 20"dx72"w Rectangle Interchange Activity Table 20"dx90"w Rectangle Interchange Activity Table 24"dx36"w Rectangle Interchange Activity Table 24"dx48"w Rectangle Interchange Activity Table 24"dx48"w Rectangle Interchange Activity Table 24"dx54"w Rectangle Interchange Activity Table 24"dx60"w Rectangle Interchange Activity Table 24"dx72"w Rectangle Interchange Activity Table 24"dx90"w Rectangle Interchange Activity Table 30"dx36"w Rectangle Interchange Activity Table 30"dx48"w Rectangle Interchange Activity Table 30"dx60"w Rectangle Interchange Activity Table 30"dx60"w Rectangle Interchange Activity Table 30"dx60"w Rectangle Interchange Activity Table 30"dx72"w Rectangle Interchange Activity Table	112 112 112 112 112 112 112 112 112 112
04085 04086 04087 04100 04101 04131 04102 04103 04104 04105 04106 04107 04108 04109 04111	20"dx54"w Rectangle Interchange Activity Table 20"dx60"w Rectangle Interchange Activity Table 20"dx72"w Rectangle Interchange Activity Table 20"dx90"w Rectangle Interchange Activity Table 24"dx36"w Rectangle Interchange Activity Table 24"dx48"w Rectangle Interchange Activity Table 24"dx48"w Rectangle Interchange Activity Table 24"dx54"w Rectangle Interchange Activity Table 24"dx60"w Rectangle Interchange Activity Table 24"dx72"w Rectangle Interchange Activity Table 24"dx72"w Rectangle Interchange Activity Table 30"dx36"w Rectangle Interchange Activity Table 30"dx48"w Rectangle Interchange Activity Table 30"dx48"w Rectangle Interchange Activity Table 30"dx48"w Rectangle Interchange Activity Table 30"dx48"w Rectangle Interchange Activity Table 30"dx40"w Rectangle Interchange Activity Table 30"dx40"w Rectangle Interchange Activity Table 30"dx48"w Rectangle Interchange Activity Table 30"dx90"w Rectangle Interchange Activity Table	112 112 112 112 112 112 112 112 112 112
04085 04086 04087 04100 04101 04131 04102 04103 04104 04105 04106 04107 04108 04109 04111 04112	20"dx54"w Rectangle Interchange Activity Table 20"dx60"w Rectangle Interchange Activity Table 20"dx72"w Rectangle Interchange Activity Table 20"dx90"w Rectangle Interchange Activity Table 24"dx36"w Rectangle Interchange Activity Table 24"dx48"w Rectangle Interchange Activity Table 24"dx48"w Rectangle Interchange Activity Table 24"dx60"w Rectangle Interchange Activity Table 24"dx60"w Rectangle Interchange Activity Table 24"dx72"w Rectangle Interchange Activity Table 24"dx72"w Rectangle Interchange Activity Table 30"dx36"w Rectangle Interchange Activity Table 30"dx48"w Rectangle Interchange Activity Table 30"dx48"w Rectangle Interchange Activity Table 30"dx60"w Rectangle Interchange Activity Table 30"dx72"w Rectangle Interchange Activity Table 30"dx90"w Rectangle Interchange Activity Table 36"dx48"e Rectangle Interchange Activity Table	112 112 112 112 112 112 112 112 112 112
04085 04086 04087 04100 04101 04131 04102 04103 04104 04105 04106 04107 04108 04109 04111 04112 04113	20"dx54"w Rectangle Interchange Activity Table 20"dx60"w Rectangle Interchange Activity Table 20"dx72"w Rectangle Interchange Activity Table 20"dx90"w Rectangle Interchange Activity Table 24"dx36"w Rectangle Interchange Activity Table 24"dx48"w Rectangle Interchange Activity Table 24"dx54"w Rectangle Interchange Activity Table 24"dx60"w Rectangle Interchange Activity Table 24"dx60"w Rectangle Interchange Activity Table 24"dx60"w Rectangle Interchange Activity Table 24"dx72"w Rectangle Interchange Activity Table 24"dx72"w Rectangle Interchange Activity Table 30"dx60"w Rectangle Interchange Activity Table 30"dx60"w Rectangle Interchange Activity Table 30"dx60"w Rectangle Interchange Activity Table 30"dx60"w Rectangle Interchange Activity Table 30"dx72"w Rectangle Interchange Activity Table 30"dx90"w Rectangle Interchange Activity Table 30"dx48"e Rectangle Interchange Activity Table 36"dx48"e Rectangle Interchange Activity Table 36"dx48"w Rectangle Interchange Activity Table 36"dx60"w Rectangle Interchange Activity Table	112 112 112 112 112 112 112 112 112 112
04085 04084 04087 04100 04101 04131 04102 04103 04104 04105 04105 04106 04107 04108 04109 04111 04112 04113 04114	20"dx54"w Rectangle Interchange Activity Table 20"dx60"w Rectangle Interchange Activity Table 20"dx72"w Rectangle Interchange Activity Table 20"dx90"w Rectangle Interchange Activity Table 24"dx36"w Rectangle Interchange Activity Table 24"dx48"w Rectangle Interchange Activity Table 24"dx54"w Rectangle Interchange Activity Table 24"dx60"w Rectangle Interchange Activity Table 24"dx60"w Rectangle Interchange Activity Table 24"dx60"w Rectangle Interchange Activity Table 24"dx72"w Rectangle Interchange Activity Table 24"dx72"w Rectangle Interchange Activity Table 30"dx36"w Rectangle Interchange Activity Table 30"dx48"w Rectangle Interchange Activity Table 30"dx60"w Rectangle Interchange Activity Table 30"dx72"w Rectangle Interchange Activity Table 30"dx90"w Rectangle Interchange Activity Table 30"dx90"w Rectangle Interchange Activity Table 36"dx48"e Rectangle Interchange Activity Table 36"dx60"w Rectangle Interchange Activity Table 36"dx60"w Rectangle Interchange Activity Table 36"dx60"w Rectangle Interchange Activity Table 36"dx60"w Rectangle Interchange Activity Table	112 112 112 112 112 112 112 112 112 112
04085 04086 04087 04100 04101 04131 04102 04103 04104 04105 04105 04106 04107 04108 04109 04111 04112 04113 04114 04116	20"dx54"w Rectangle Interchange Activity Table 20"dx60"w Rectangle Interchange Activity Table 20"dx72"w Rectangle Interchange Activity Table 20"dx90"w Rectangle Interchange Activity Table 24"dx36"w Rectangle Interchange Activity Table 24"dx48"w Rectangle Interchange Activity Table 24"dx54"w Rectangle Interchange Activity Table 24"dx54"w Rectangle Interchange Activity Table 24"dx60"w Rectangle Interchange Activity Table 24"dx60"w Rectangle Interchange Activity Table 24"dx72"w Rectangle Interchange Activity Table 24"dx72"w Rectangle Interchange Activity Table 30"dx36"w Rectangle Interchange Activity Table 30"dx48"w Rectangle Interchange Activity Table 30"dx60"w Rectangle Interchange Activity Table 30"dx72"w Rectangle Interchange Activity Table 30"dx72"w Rectangle Interchange Activity Table 36"dx48"e Rectangle Interchange Activity Table 36"dx48"e Rectangle Interchange Activity Table 36"dx60"w Rectangle Interchange Activity Table 36"dx60"w Rectangle Interchange Activity Table 36"dx60"w Rectangle Interchange Activity Table 36"dx60"w Rectangle Interchange Activity Table 36"dx90"w Rectangle Interchange Activity Table	112 112 112 112 112 112 112 112 112 112
04085 04084 04087 04100 04101 04131 04102 04103 04104 04105 04105 04106 04107 04108 04109 04111 04112 04113 04114	20"dx54"w Rectangle Interchange Activity Table 20"dx60"w Rectangle Interchange Activity Table 20"dx72"w Rectangle Interchange Activity Table 20"dx90"w Rectangle Interchange Activity Table 24"dx36"w Rectangle Interchange Activity Table 24"dx48"w Rectangle Interchange Activity Table 24"dx54"w Rectangle Interchange Activity Table 24"dx60"w Rectangle Interchange Activity Table 24"dx60"w Rectangle Interchange Activity Table 24"dx60"w Rectangle Interchange Activity Table 24"dx72"w Rectangle Interchange Activity Table 24"dx72"w Rectangle Interchange Activity Table 30"dx36"w Rectangle Interchange Activity Table 30"dx48"w Rectangle Interchange Activity Table 30"dx60"w Rectangle Interchange Activity Table 30"dx72"w Rectangle Interchange Activity Table 30"dx90"w Rectangle Interchange Activity Table 30"dx90"w Rectangle Interchange Activity Table 36"dx48"e Rectangle Interchange Activity Table 36"dx60"w Rectangle Interchange Activity Table 36"dx60"w Rectangle Interchange Activity Table 36"dx60"w Rectangle Interchange Activity Table 36"dx60"w Rectangle Interchange Activity Table	112 112 112 112 112 112 112 112 112 112

MODELDESCRIPTIONPAGE0412248° dx72° w Rectangle Interchange Activity Table1121412348° dx70° w Rectangle Interchange Activity Table1140411548° dx80° w Square Interchange Activity Table1140411542° dx82° w Square Interchange Activity Table1140411542° dx82° w Square Interchange Activity Table1140412442° dia. Round Interchange Activity Table1140412548° dia. Round Interchange Activity Table1140412640° dia. Round Interchange Activity Table1140412730° dx60° w Trapezoid Interchange Activity Table1140412848° dx72° w Contour Interchange Activity Table1140412948° dx72° w Contour Interchange Activity Table1140412948° dx72° w Contour Interchange Activity Table1160413048° dx72° w Koleney Interchange Activity Table1160415248° dia. Cockie Interchange Activity Table1060415440° dx60° w Interchange Activity Table1160415572° w Graugel Interchange Activity Table1180415672° w Crascent Interchange Activity Table1180415760° w Crescent Interchange Activity Table1180415836° dx72° w Raour Interchange Science Table1130410724° dx48° w Trepa TopLab Plus Interchange Science Table1130410724° dx48° w Trepa TopLab Plus Interchange Science Table1130410724° dx48° w Irrepa TopLab Plus Interchange Science Table11304107 <th></th> <th></th> <th></th>			
04123 48° dx90° w Rectangle Interchange Activity Table 112 Interchange Square Activity Tables 114 04110 36° dx36 w Square Interchange Activity Table 114 04119 48° dx48' w Square Interchange Activity Table 114 Interchange Round Interchange Activity Table 114 04125 48° dia. Round Interchange Activity Table 114 04126 60° dia. Round Interchange Activity Table 114 04127 30° dx60° w Trapezoid Interchange Activity Table 114 04128 36° dx72 w Haff Moon Interchange Activity Table 114 04129 36° dx72 w Waff Moon Interchange Activity Table 114 04129 36° dx72 w Waff Moon Interchange Activity Table 114 04130 48° dx72 w Kinge Interchange Activity Table 116 04135 72° w Squiggle Interchange Activity Table 106 04150 72 w Squiggle Interchange Activity Table 116 04155 72 w Squiggle Interchange Activity Table 116 04150 36° dx72 w Recetar Interchange Activity Table 118 04151 36° dx72 w Recetar In	MODEL	DESCRIPTION	PAGE
Intercharge Square Activity Tables 114 04110 34' dx34''' Square Interchange Activity Table 114 04119 44' dx4'''''''''''''''''''''''''''''''''	04122	48"dx72"w Rectangle Interchange Activity Table	112
04110 36° dx36° w Square Interchange Activity Table 114 04115 42° dx42° w Square Interchange Activity Table 114 04119 48° dx48° w Square Interchange Activity Table 114 04124 42° dia. Round Interchange Activity Table 114 04125 48° dia. Round Interchange Activity Table 114 04126 60° dia. Round Interchange Activity Table 114 04127 30° dx02° w Tapezoid Interchange Activity Table 114 04128 36° dx72° w Contour Interchange Activity Table 114 04130 48° dx2° w Contour Interchange Activity Table 114 04131 30° dx60° w Interchange Activity Table 114 04132 60° dia. Flower Interchange Activity Table 116 04132 48° dia. Cookie Interchange Activity Table 106 04154 60° w Squigle Interchange Activity Table 108 04155 72° w Cascent Interchange Activity Table 108 04156 72° w Crescent Interchange Activity Table 118 04157 60° w Crescent Interchange Activity Table 118 041017 24° dx48° w Trespa TopL	04123	48"dx90"w Rectangle Interchange Activity Table	112
04115 42°dx42°w Square Interchange Activity Table 114 04119 48°dx48°w Square Interchange Activity Table 114 04124 42°dia. Round Interchange Activity Table 114 04125 48°dia. Round Interchange Activity Table 114 04126 60°dia. Round Interchange Activity Table 114 04127 30°dx60°w Trapezoid Interchange Activity Table 114 04128 36°dx72°w Kidney Interchange Activity Table 114 04129 36°dx72°w Kidney Interchange Activity Table 114 04129 36°dx72°w Kidney Interchange Activity Table 114 04130 48°dx72°w Kidney Interchange Activity Table 107 04151 30°dx60°w Interchange Activity Table 106 04152 48°dia. Cookie Interchange Activity Table 106 04153 60°w Squiggle Interchange Activity Table 108 04154 60°w Squiggle Interchange Activity Table 114 04155 72°w Squiggle Interchange Activity Table 116 04157 30°dx72°w Freapa TopLab Plus Interchange Science Table 113 04158 36°dx72°w Freapa TopLab Plus	Interchange	e Square Activity Tables	
04119 48° dx48° w Square Interchange Activity Table 114 Interchange Round Activity Tables 114 04124 42° dia. Round Interchange Activity Table 114 04125 48° dia. Round Interchange Activity Table 114 04126 60° dia. Round Interchange Activity Table 114 04127 30° dx60° w Trapezoid Interchange Activity Table 114 04128 36° dx72° w Kidney Interchange Activity Table 114 04130 48° dx72° w Kidney Interchange Activity Table 114 04132 60° dia. Flower Interchange Activity Table 116 04132 60° dia. Flower Interchange Activity Table 116 04154 60° w Squiggle Interchange Activity Table 106 04155 72° w Squiggle Interchange Activity Table 118 04158 36° dx72° w Reant Interchange Activity Table 118 04159 36° dx72° w Reant Interchange Activity Table 118 041017 24° dx60° w Trespa TopLab Plus Interchange Science Table 113 041027 24° dx648° w Trespa TopLab Plus Interchange Science Table 113 041037 24° dx72° w Terspa	04110	36"dx36"w Square Interchange Activity Table	114
Interchange Round Activity Table 114 04124 42°dia. Round Interchange Activity Table 114 04125 60°dia. Round Interchange Activity Table 114 04127 80°dx60°w Trapezoid Interchange Activity Table 114 04127 80°dx72°w Contour Interchange Activity Table 114 04128 80°dx72°w Contour Interchange Activity Table 114 04129 80°dx72°w Contour Interchange Activity Table 114 04130 48°dx2°w Contour Interchange Activity Table 114 04131 80°dx72°w Contour Interchange Activity Table 116 04132 60°dx6 Quiggle Interchange Activity Table 116 04154 72°w Squiggle Interchange Activity Table 118 04155 72°w Squiggle Interchange Activity Table 118 04157 60°w Crescent Interchange Activity Table 118 04158 86°dx72°w Reanut Interchange Science Table 113 04107 24°dx640°w Trespa TopLab Plus Interchange Science Table 113 04107 24°dx640°w Trespa TopLab Plus Interchange Science Table 113 041067 30°dx640°w Trespa TopLab Plus Interc	04115	42"dx42"w Square Interchange Activity Table	114
04124 42° dia. Round Interchange Activity Table 114 04125 48° dia. Round Interchange Activity Table 114 04126 60° dia. Round Interchange Activity Table 114 04127 30° dx60° W Trapezoid Interchange Activity Table 114 04128 36° dx72° w Contour Interchange Activity Table 114 04129 36° dx72° w Contour Interchange Activity Table 114 04132 60° dia. Flower Interchange Activity Table 114 04132 60° dia. Flower Interchange Activity Table 106 04132 48° dia. Cookie Interchange Activity Table 106 04150 20° dx60° w Interchange Activity Table 108 04151 30° dx72° w Raetrack Interchange Activity Table 108 04155 72° w Crescent Interchange Activity Table 118 04157 60° w Crescent Interchange Activity Table 118 04158 36° dx72° w Raetrack Interchange Activity Table 118 04157 24° dx84° w Trespa TopLab Plus Interchange Science Table 113 04107 30° dx72° w Raetrack Interchange Science Table 113 041017 <t< td=""><td>04119</td><td>48"dx48"w Square Interchange Activity Table</td><td>114</td></t<>	04119	48"dx48"w Square Interchange Activity Table	114
04125 48°dia. Round Interchange Activity Table 114 04126 60°dia. Round Interchange Activity Table 114 Interchange Activity Tables 114 04127 30°dx60° w Trapezoid Interchange Activity Table 114 04128 36°dx72° w Hidf Moon Interchange Activity Table 114 04129 36°dx72° w Kidney Interchange Activity Table 114 04132 60°dia. Flower Interchange Activity Table 114 04132 48°dia. Cookie Interchange Activity Table 106 04154 60° w Squiggle Interchange Activity Table 106 04155 72° w Squiggle Interchange Activity Table 108 04156 72° w Crescent Interchange Activity Table 108 04157 60° w Crescent Interchange Activity Table 114 04158 36°dx72° w Reatrack Interchange Activity Table 114 04157 26°dx72° w Paenut Interchange Activity Table 113 041017 24°dx80° w Trespa TopLab Plus Interchange Science Table 113 04102 24°dx60° w Trespa TopLab Plus Interchange Science Table 113 04103 30°dx60° w Interchange Activity Tab	Interchange	e Round Activity Tables	
04126 60° dia. Round Interchange Activity Table 114 Interchange Activity Tables 114 04127 30° dx60° w. Trapezoid Interchange Activity Table 114 04128 36° dx72° w. Kidney Interchange Activity Table 114 04130 48° dx22° w. Kidney Interchange Activity Table 114 04132 60° dia. Flower Interchange Activity Table 114 04132 60° dia. Cookie Interchange Activity Table 116 04152 48° dia. Cookie Interchange Activity Table 106 04155 72° w. Squiggle Interchange Activity Table 106 04156 72° w. Crescent Interchange Activity Table 108 04157 60° w. Crescent Interchange Activity Table 118 04158 36° dx72° w. Reactrack Interchange Activity Table 118 04157 60° w. Crescent Interchange Activity Table 118 04158 36° dx72° w. Reactrack Interchange Activity Table 118 04107 24° dx48° w. Trespa TopLab Plus Interchange Science Table 113 04108 30° dx42° w. Trespa TopLab Plus Interchange Science Table 113 041042 24° dx48° w			
Interchange Activity Tables 04127 30°dx60° w Trapezoid Interchange Activity Table 114 04128 36°dx72° w Contour Interchange Activity Table 114 04130 48°dx72° w Contour Interchange Activity Table 1114 04132 60°dia. Flower Interchange Activity Table 1114 04132 60°dia. Flower Interchange Activity Table 1131 04132 48°dia. Cockie Interchange Activity Table 107 04154 60° w Squiggle Interchange Activity Table 108 04155 72° w Squiggle Interchange Activity Table 108 04156 72° w Crescent Interchange Activity Table 108 04157 60° w Crescent Interchange Activity Table 118 04158 36°dx72° weanut Interchange Activity Table 118 04157 60° w Trespa TopLab Plus Interchange Science Table 113 041017 24°dx84° w Trespa TopLab Plus Interchange Science Table 113 041027 24°dx64° w Trespa TopLab Plus Interchange Science Table 113 04103 30°dx42° w Trespa TopLab Plus Interchange Science Table 113 04104 30°dx64° w Trespa TopLab Plus Inter			
04127 30° dx60° w Trapezoid Interchange Activity Table 114 04128 36° dx72° w Half Moon Interchange Activity Table 114 04129 36° dx72° w Contour Interchange Activity Table 114 04132 60° dia. Flower Interchange Activity Table 114 04132 60° dia. Flower Interchange Activity Table 113 04151 30° dx60° w Interchange Activity Table 107 04154 60° w Squiggle Interchange Activity Table 106 04155 72° w Squiggle Interchange Activity Table 108 04156 72° w Crescent Interchange Activity Table 108 04157 36° dx72° w Racetrack Interchange Activity Table 114 04158 36° dx72° w Recetrack Interchange Activity Table 118 04157 24° dx48° w Trespa TopLab Plus Interchange Science Table 113 04101 24° dx48° w Trespa TopLab Plus Interchange Science Table 113 04102 24° dx28° w Trespa TopLab Plus Interchange Science Table 113 04103 30° dx472° w Trespa TopLab Plus Interchange Science Table 113 041047 30° dx48° w Interchange Activity Table w/Chemsurf Top NIC </td <td>_</td> <td></td> <td>114</td>	_		114
04128 36*dx72*w Half Moon Interchange Activity Table 114 04129 36*dx72*w Contour Interchange Activity Table 114 04130 48*dx72*w Kidney Interchange Activity Table 114 04132 60*dia. Flower Interchange Activity Table 113 04152 48*dia. Cookle Interchange Activity Table 106 04155 72*w Squiggle Interchange Activity Table 106 04155 72*w Squiggle Interchange Activity Table 108 04156 72*w Crescent Interchange Activity Table 108 04159 36*dx72*w Racetrack Interchange Activity Table 114 04157 40*dx84*w Trespa TopLab Plus Interchange Science Table 113 041017 24*dx64*w Trespa TopLab Plus Interchange Science Table 113 04102 24*dx64*w Trespa TopLab Plus Interchange Science Table 113 04103 30*dx6*w Interchange Activity Table w/Chemsurf Top NIC			114
0412936°dx72°w Contour Interchange Activity Table1140413048°dx72°w Kidney Interchange Activity Table1140413260°dia. Flower Interchange Activity Table1130415248°dia. Cookie Interchange Activity Table1060415460°w Squigle Interchange Activity Table1060415572°w Squigle Interchange Activity Table1080415460°w Crescent Interchange Activity Table1080415536°dx72°w Racetrack Interchange Activity Table1140415760°w Crescent Interchange Activity Table1180415836°dx72°w Racetrack Interchange Activity Table1130415936°dx72°w Racetrack Interchange Activity Table1130415024°dx48°w Trespa TopLab Plus Interchange Science Table11304101724°dx48°w Trespa TopLab Plus Interchange Science Table11304102724°dx48°w Trespa TopLab Plus Interchange Science Table1130410330°dx48°w Trespa TopLab Plus Interchange Science Table1130410430°dx48°w Trespa TopLab Plus Interchange Science Table1130410530°dx62°w Interchange Activity Table w/Chemsuf TopNIC0410924°dx54°w Interchange Activity Table w/Chemsuf TopNIC04100_CHM24°dx64°w Interchange Activity Table w/Chemsuf TopNIC04102_CHM24°dx64°w Interchange Activity Table w/Chemsuf TopNIC04103_CHM24°dx64°w Interchange Activity Table w/Chemsuf TopNIC04104_CHM30°dx64°w Interchange Activity Table w/Chemsuf TopNIC04105_CHM			
0413048° dx/2° w Kidney Interchange Activity Table1140413260° dia. Flower Interchange Activity Table1140413260° dia. Cookie Interchange Activity Table1070415460° w Squiggle Interchange Activity Table1060415572° w Crescent Interchange Activity Table1080415672° w Crescent Interchange Activity Table1080415760° w Crescent Interchange Activity Table1080415836° dx/2″ w Racetrack Interchange Activity Table1140415936° dx/2″ w Racetrack Interchange Activity Table1130415740° w Crescent Interchange Activity Table1130415836° dx/2″ w Racetrack Interchange Activity Table1130415936° dx/2″ w Trespa TopLab Plus Interchange Science Table11304101724° dx/48 °w Trespa TopLab Plus Interchange Science Table1130410224° dx/2″ w Trespa TopLab Plus Interchange Science Table1130410430° dx/64 °w Trespa TopLab Plus Interchange Science Table1130410530° dx/64 °w Trespa TopLab Plus Interchange Science Table1130410430° dx/64 °w Interchange Activity Table w/Chemsurf TopNIC04101_CHM24° dx/2″ w Interchange Activity Table w/Chemsurf TopNIC04102_CHM30° dx/64 °w Interchange Activity Table w/Chemsurf TopNIC04103_CHM30° dx/64 °w Interchange Activity Table w/Chemsurf TopNIC04104_CHM30° dx/64 °w Interchange Activity Table w/Chemsurf TopNIC04105_CHM30° dx/64 °w Interchange Activity Table w			
04132 60° dia. Flower Interchange Activity Table 114 04151 30° dx60° w Interchange Butcher Block Table 113 04152 48° dia. Cookie Interchange Activity Table 107 04154 60° w Squiggle Interchange Activity Table 106 04155 72° w Squiggle Interchange Activity Table 108 04155 72° w Crescent Interchange Activity Table 108 04158 36° dx72° w Peanut Interchange Activity Table 114 04159 36° dx72° w Peanut Interchange Activity Table 114 04157 60° w Crescent Interchange Activity Table 114 04157 30° dx48° w Trespa TopLab Plus Interchange Science Table 113 04101 24° dx60° w Trespa TopLab Plus Interchange Science Table 113 04102 24° dx60° w Trespa TopLab Plus Interchange Science Table 113 04103 30° dx72° w Trespa TopLab Plus Interchange Science Table 113 04104 24° dx60° w Interchange Activity Table w/Chemsuf Top NIC 04103_CHM 24° dx64° w Interchange Activity Table w/Chemsuf Top NIC 04104_CHM 30° dx72° w Interchange Activity Table w/Chemsuf Top <t< td=""><td></td><td></td><td></td></t<>			
04151 30"dx60"w Interchange Butcher Block Table 113 04152 48"dia. Cookie Interchange Activity Table 107 04154 60"w Squiggle Interchange Activity Table 106 04155 72"w Crescent Interchange Activity Table 108 04157 60"w Crescent Interchange Activity Table 108 04158 36"dx72"w Racetrack Interchange Activity Table 114 04159 36"dx72"w Racetrack Interchange Activity Table 113 041017 24"dx48"w Trespa TopLab Plus Interchange Science Table 113 041027 24"dx60"w Trespa TopLab Plus Interchange Science Table 113 041037 30"dx60"w Trespa TopLab Plus Interchange Science Table 113 041047 30"dx60"w Trespa TopLab Plus Interchange Science Table 113 041067 30"dx648"w Trespa TopLab Plus Interchange Science Table 113 04107 30"dx60"w Trespa TopLab Plus Interchange Science Table 113 04108 30"dx648"w Interchange Activity Table w/Chemsuf Top NIC 04104 30"dx62"w Interchange Activity Table w/Chemsuf Top NIC 04104 30"dx62"w Interchange Activity Table w/Chemsuf Top			
04152 48* dia. Cockie Interchange Activity Table 107 04154 60* w Squiggle Interchange Activity Table 106 04155 72 *w Crescent Interchange Activity Table 108 04157 60* w Crescent Interchange Activity Table 108 04158 36* dx72 *w Racetrack Interchange Activity Table 114 04159 36* dx72 *w Racetrack Interchange Activity Table 114 04157 60* w Crescent Tables 113 041017 24* dx60* w Trespa TopLab Plus Interchange Science Table 113 041027 24* dx60* w Trespa TopLab Plus Interchange Science Table 113 04103 30* dx72* w Trespa TopLab Plus Interchange Science Table 113 04104 30* dx60* w Trespa TopLab Plus Interchange Science Table 113 04107 30* dx60* w Trespa TopLab Plus Interchange Science Table 113 04108 30* dx72* w Trespa TopLab Plus Interchange Science Table 113 04104 30* dx72* w Irespa TopLab Plus Interchange Science Table 113 04101 24* dx60* w Interchange Activity Table w/Chemsurf Top NIC 04101 24* dx60* w Interchange Activity Table w/Chemsurf Top NIC 04102 30* dx62* w Interchange Activity Table w/Chemsurf Top NIC 04104 30* dx62* w Interchange Activity Table w/Chemsurf Top NIC	04151		113
04155 72° w Squiggle Interchange Activity Table 106 04156 72° w Crescent Interchange Activity Table 108 04157 60° w Crescent Interchange Activity Table 114 04158 36° dx72″ w Racetrack Interchange Activity Table 114 04159 36″ dx72″ w Peanut Interchange Activity Table 114 Interchange Science Tables 113 04102T 24° dx48° w Trespa TopLab Plus Interchange Science Table 113 041017 24° dx48° w Trespa TopLab Plus Interchange Science Table 113 041021 24° dx40° w Trespa TopLab Plus Interchange Science Table 113 04104T 30° dx48° w Trespa TopLab Plus Interchange Science Table 113 04105T 30° dx48° w Trespa TopLab Plus Interchange Science Table 113 04104T 30° dx48° w Interchange Activity Table w/Chemsuf Top NIC 04102_CHM 24° dx48° w Interchange Activity Table w/Chemsuf Top NIC 04102_CHM 24° dx60° w Interchange Activity Table w/Chemsuf Top NIC 04102_CHM 24° dx60° w Interchange Activity Table w/Chemsuf Top NIC 04104_CHM 30° dx72° w Interchange Activity Table w/Chemsuf Top NIC	04152		107
04156 72°w Crescent Interchange Activity Table 108 04157 60°w Crescent Interchange Activity Table 108 04158 36°dx72°w Reaetrack Interchange Activity Table 114 04159 36°dx72°w Peanut Interchange Activity Table 114 04157 24°dx48°w Trespa TopLab Plus Interchange Science Table 113 041017 24°dx40°w Trespa TopLab Plus Interchange Science Table 113 041027 24°dx40°w Trespa TopLab Plus Interchange Science Table 113 041061 30°dx48°w Trespa TopLab Plus Interchange Science Table 113 041067 30°dx48°w Trespa TopLab Plus Interchange Science Table 113 041087 30°dx48°w Trespa TopLab Plus Interchange Science Table 113 04101 24°dx48°w Interchange Activity Table w/Chemsuf Top NIC 04101_CHM 24°dx60°w Interchange Activity Table w/Chemsuf Top NIC 04102_CHM 24°dx60°w Interchange Activity Table w/Chemsuf Top NIC 04104_CHM 30°dx48°w Interchange Activity Table w/Chemsuf Top NIC 04104_CHM 30°dx48°w Interchange Activity Table w/Chemsuf Top NIC 04104_CHM 30°dx72°w Interch	04154	60"w Squiggle Interchange Activity Table	106
04157 60"w Crescent Interchange Activity Table 108 04158 36"dx72"w Racetrack Interchange Activity Table 114 04159 36"dx72"w Peanut Interchange Activity Table 114 Interchange Science Tables 113 04101T 24"dx48"w Trespa TopLab Plus Interchange Science Table 113 04102T 24"dx60"w Trespa TopLab Plus Interchange Science Table 113 04103T 24"dx72"w Trespa TopLab Plus Interchange Science Table 113 04104T 30"dx48"w Trespa TopLab Plus Interchange Science Table 113 04107T 30"dx60"w Trespa TopLab Plus Interchange Science Table 113 04108T 30"dx48"w Trespa TopLab Plus Interchange Science Table 113 04101 24"dx54"w Trespa TopLab Plus Interchange Science Table 113 04101_CCHM 24"dx60"w Interchange Activity Table w/Chemsurf Top NIC 04102_CHM 24"dx60"w Interchange Activity Table w/Chemsurf Top NIC 04104_CHM 30"dx72"w Interchange Activity Table w/Chemsurf Top NIC 04104_CHM 30"dx60"w Interchange Activity Table w/Chemsurf Top NIC 04105 Engage Multimedia Table NIC <td>04155</td> <td>72"w Squiggle Interchange Activity Table</td> <td>106</td>	04155	72"w Squiggle Interchange Activity Table	106
04158 36"dx72" w Racetrack Interchange Activity Table 114 04159 36"dx72" w Peanut Interchange Activity Table 114 Interchange Science Tables 113 04101T 24"dx48" w Trespa TopLab Plus Interchange Science Table 113 04102T 24"dx60" w Trespa TopLab Plus Interchange Science Table 113 04103T 24"dx72" w Trespa TopLab Plus Interchange Science Table 113 04104T 30"dx48" w Trespa TopLab Plus Interchange Science Table 113 04107T 30"dx60" w Trespa TopLab Plus Interchange Science Table 113 04108T 30"dx72" w Trespa TopLab Plus Interchange Science Table 113 04101_CHM 24"dx54" w Trespa TopLab Plus Interchange Science Table 113 04101_CHM 24"dx640" w Interchange Activity Table w/Chemsuf Top NIC 04102_CHM 24"dx640" w Interchange Activity Table w/Chemsuf Top NIC 04104_CHM 30"dx72" w Interchange Activity Table w/Chemsuf Top NIC 04103_CHM 24"dx54" w Interchange Activity Table w/Chemsuf Top NIC 04104_CHM 30"dx60" w Interchange Activity Table w/Chemsuf Top NIC 04103_CHM 24"dx54" w Inte	04156	72"w Crescent Interchange Activity Table	108
04159 36"dx72" w Peanut Interchange Activity Table 114 Interchange Science Tables 113 041001T 24"dx48" w Trespa TopLab Plus Interchange Science Table 113 04102T 24"dx60" w Trespa TopLab Plus Interchange Science Table 113 04103T 24"dx72" w Trespa TopLab Plus Interchange Science Table 113 04104T 30"dx48" w Trespa TopLab Plus Interchange Science Table 113 04108T 30"dx72" w Trespa TopLab Plus Interchange Science Table 113 04108T 30"dx72" w Trespa TopLab Plus Interchange Science Table 113 04101C_HM 24"dx54" w Trespa TopLab Plus Interchange Science Table 113 04101_CHM 24"dx54" w Trespa TopLab Plus Interchange Science Table 113 04101_CHM 24"dx54" w Trespa TopLab Plus Interchange Science Table 113 04101_CHM 24"dx54" w Trespa TopLab Plus Interchange Science Table 113 04102_CHM 24"dx54" w Trespa TopLab Plus Interchange Science Table 113 04102_CHM 24"dx54" w Trespa TopLab Plus Interchange Science Table 116 04104_CHM 30"dx60" w Interchange Activity Table w/Chemsurf Top NIC 04104_CHM	04157	60"w Crescent Interchange Activity Table	108
Interchange Science Tables 04101T 24"dx48" vr Trespa TopLab Plus Interchange Science Table 113 04102T 24"dx60" vr Trespa TopLab Plus Interchange Science Table 113 04103T 24"dx72" vr Trespa TopLab Plus Interchange Science Table 113 04106T 30"dx48" vr Trespa TopLab Plus Interchange Science Table 113 04106T 30"dx72" vr Trespa TopLab Plus Interchange Science Table 113 04108T 30"dx72" vr Trespa TopLab Plus Interchange Science Table 113 04101C 44"dx54" vr Trespa TopLab Plus Interchange Science Table 113 04101C 44"dx54" vr Trespa TopLab Plus Interchange Science Table 113 04101C 44"dx54" vr Trespa TopLab Plus Interchange Science Table 113 04101C 44"dx54" vr Trespa TopLab Plus Interchange Science Table 113 04101C 44"dx54" vr Trespa TopLab Plus Interchange Science Table 113 04101C 44"dx54" vr Trespa TopLab Plus Interchange Science Table 113 04102_CHM 24"dx54" vr Trespa TopLab Plus Interchange Science Table 116 04104_CHM 30"dx60" vr Interchange Activity Table w/Chemsurf Top NIC 04105_CHM <td>04158</td> <td>36"dx72"w Racetrack Interchange Activity Table</td> <td>114</td>	04158	36"dx72"w Racetrack Interchange Activity Table	114
04101T24"dx48" w Trespa TopLab Plus Interchange Science Table11304102T24"dx60" w Trespa TopLab Plus Interchange Science Table11304103T24"dx72" w Trespa TopLab Plus Interchange Science Table11304104T30"dx48" w Trespa TopLab Plus Interchange Science Table11304104T30"dx60" w Trespa TopLab Plus Interchange Science Table11304107T30"dx60" w Trespa TopLab Plus Interchange Science Table11304108T30"dx72" w Trespa TopLab Plus Interchange Science Table11304101_CHM24"dx54" w Trespa TopLab Plus Interchange Science Table11304101_CHM24"dx54" w Trespa TopLab Plus Interchange Science Table11304101_CHM24"dx54" w Irrespa TopLab Plus Interchange Science Table11304102_CHM24"dx54" w Irrespa TopLab Plus Interchange Science Table11304101_CHM24"dx54" w Irrespa TopLab Plus Interchange Science TableNIC04102_CHM24"dx54" w Interchange Activity Table w/Chemsuff TopNIC04103_CHM24"dx72" w Interchange Activity Table w/Chemsuff TopNIC04104_CHM30"dx72" w Interchange Activity Table w/Chemsuff TopNIC04103_CHM24"dx54" w Interchange Activity Table w/Chemsuff TopNIC04133_CHM24"dx54" w Interchange Activity Table w/Chemsuff TopNIC04134_CHM24"dx54" w Interchange Activity Table w/Chemsuff TopNIC04133_CHM24"dx54" w Interchange Activity Table w/Chemsuff TopNIC04134_CHM24"dx54" w Interchange Activity Table w/Chemsuff TopNIC04135_Engage	04159	36"dx72"w Peanut Interchange Activity Table	114
04102T24"dx60"w Trespa TopLab Plus Interchange Science Table11304103T24"dx72"w Trespa TopLab Plus Interchange Science Table11304106T30"dx48"w Trespa TopLab Plus Interchange Science Table11304107T30"dx60"w Trespa TopLab Plus Interchange Science Table11304108T30"dx72"w Trespa TopLab Plus Interchange Science Table1130410124"dx54"w Trespa TopLab Plus Interchange Science Table11304102_CHM24"dx64"w Interchange Activity Table w/Chemsurf TopNIC04102_CHM24"dx72"w Interchange Activity Table w/Chemsurf TopNIC04103_CHM24"dx72"w Interchange Activity Table w/Chemsurf TopNIC04103_CHM30"dx48"w Interchange Activity Table w/Chemsurf TopNIC04104_CHM30"dx60"w Interchange Activity Table w/Chemsurf TopNIC04103_CHM30"dx72"w Interchange Activity Table w/Chemsurf TopNIC04103_CHM30"dx72"w Interchange Activity Table w/Chemsurf TopNIC04133_CHM24"dx54"w Interchange Activity Table w/Chemsurf TopNIC04144_CHM24"dx54"w Interchange Activity Table w/Chemsurf TopNIC04133_CHM24"dx54"w Interchange Activity Table w/Chemsurf TopNIC04133_CHM24"dx54"w Interchange Activity Ta	Interchange	e Science Tables	
04103T 24"dx72"w Trespa TopLab Plus Interchange Science Table 113 04106T 30"dx48"w Trespa TopLab Plus Interchange Science Table 113 04107T 30"dx60"w Trespa TopLab Plus Interchange Science Table 113 04108T 30"dx72"w Trespa TopLab Plus Interchange Science Table 113 04101T 24"dx74"w Trespa TopLab Plus Interchange Science Table 113 04101_CHM 24"dx74"w Trespa TopLab Plus Interchange Science Table 113 04101_CHM 24"dx74"w Trespa TopLab Plus Interchange Science Table 113 04102_CHM 24"dx74"w Interchange Activity Table w/Chemsurf Top NIC 04103_CHM 24"dx72"w Interchange Activity Table w/Chemsurf Top NIC 04104_CHM 30"dx48"w Interchange Activity Table w/Chemsurf Top NIC 04108_CHM 30"dx48"w Interchange Activity Table w/Chemsurf Top NIC 04108_CHM 30"dx72"w Interchange Activity Table w/Chemsurf Top NIC 04103_CHM 24"dx54"w Interchange Activity Table w/Chemsurf Top NIC 04104 Engage Multimedia Table 116 0413 Engage Multimedia Table w/A Power, 8 USB 116 04146 En	04101T	24"dx48"w Trespa TopLab Plus Interchange Science Table	113
04106T30° dx48° w Trespa TopLab Plus Interchange Science Table11304107T30° dx60° w Trespa TopLab Plus Interchange Science Table11304108T30° dx72° w Trespa TopLab Plus Interchange Science Table1130410124° dx54° w Trespa TopLab Plus Interchange Science Table11304101_CHM24° dx64° w Interchange Activity Table w/Chemsurf TopNIC04102_CHM24° dx60° w Interchange Activity Table w/Chemsurf TopNIC04103_CHM24° dx72° w Interchange Activity Table w/Chemsurf TopNIC04106_CHM30° dx48° w Interchange Activity Table w/Chemsurf TopNIC04107_CHM30° dx60° w Interchange Activity Table w/Chemsurf TopNIC04108_CHM30° dx72° w Interchange Activity Table w/Chemsurf TopNIC04133Engage Multimedia TablesNIC0413424° dx54° w Interchange Activity Table w/Chemsurf TopNIC04133Engage Multimedia Table w/4 Power, 8 USB11604164Engage Multimedia Table w/4 Power, 8 USB11604165Engage Multimedia Table w/6 Power, 4 USB11904134Large Round End Multimedia Table w/8 Power11904140Large Round End Multimedia Table w/8 Power, 8 USB11704149Rectangle Multimedia Table, 4 Power & 8 USB11704140Medium Round End Multimedia Table, 4 Power, 4 USB11704144Medium Round End Multimedia Table, 4 Power, 4 USB11804161Medium Round End Multimedia Table, 4 Power, 4 USB11804161Medium Round End Multimedia Table, 4 Power, 4			
04107T30° dx60° w Trespa TopLab Plus Interchange Science Table11304108T30° dx72° w Trespa TopLab Plus Interchange Science Table11304131T24° dx54° w Trespa TopLab Plus Interchange Science Table11304101_CHM24° dx48° w Interchange Activity Table w/Chemsurf TopNIC04102_CHM24° dx60° w Interchange Activity Table w/Chemsurf TopNIC04103_CHM24° dx72° w Interchange Activity Table w/Chemsurf TopNIC04104_CHM30° dx48° w Interchange Activity Table w/Chemsurf TopNIC04106_CHM30° dx60° w Interchange Activity Table w/Chemsurf TopNIC04107_CHM30° dx60° w Interchange Activity Table w/Chemsurf TopNIC04108_CHM30° dx72° w Interchange Activity Table w/Chemsurf TopNIC04131_CHM24° dx54° w Interchange Activity Table w/Chemsurf TopNIC04131_CHM24° dx54° w Interchange Activity Table w/Chemsurf TopNIC04133Engage Multimedia Table11604143Engage Multimedia Table11604143Engage Multimedia Table w/4 Power, 8 USB11604145Engage Multimedia Table w/6 Power, 4 USB11904139Large Round End Multimedia Table w/8 Power11904140Large Round End Multimedia Table w/8 Power, 4 USB11704146Rectangle Multimedia Table, 4 Power & 8 USB11704147Rectangle Multimedia Table, 4 Power & 8 USB11704148Rectangle Multimedia Table, 6 Power & 4 USB11704149Rectangle Multimedia Table, 6 Power, 4 USB118 <td></td> <td></td> <td></td>			
04108T30° dx72° w Trespa TopLab Plus Interchange Science Table11304131T24° dx54° w Trespa TopLab Plus Interchange Science Table11304101_CHM24° dx48° w Interchange Activity Table w/Chemsurf TopNIC04102_CHM24° dx60° w Interchange Activity Table w/Chemsurf TopNIC04103_CHM24° dx72° w Interchange Activity Table w/Chemsurf TopNIC04104_CHM30° dx48° w Interchange Activity Table w/Chemsurf TopNIC04106_CHM30° dx60° w Interchange Activity Table w/Chemsurf TopNIC04108_CHM30° dx72° w Interchange Activity Table w/Chemsurf TopNIC04131_CHM24° dx54° w Interchange Activity Table w/Chemsurf TopNIC04131_CHM30° dx72° w Interchange Activity Table w/Chemsurf TopNIC04133Engage Multimedia TablesNIC04133Engage Multimedia Table w/Chemsurf TopNIC04134Engage Multimedia Table w/4 Power, 8 USB11604163Engage Multimedia Table w/4 Power, 8 USB11604135Engage Multimedia Table w/6 Power, 4 USB11904138Large Round End Multimedia Table w/6 Power, 4 USB11904140Large Round End Multimedia Table w/8 Power11704144Rectangle Multimedia Table, 6 Power & 8 USB11704145Medium Round End Multimedia Table, 2 Power, 4 USB11804161Medium Round End Multimedia Table, 4 Power11804162Medium Round End Multimedia Table, 4 Power11804146Medium Round End Multimedia Table, 4 Power1180			
04131T24" dx54" w Trespa TopLab Plus Interchange Science Table11304101_CHM24" dx48" w Interchange Activity Table w/Chemsurf TopNIC04102_CHM24" dx60" w Interchange Activity Table w/Chemsurf TopNIC04103_CHM24" dx72" w Interchange Activity Table w/Chemsurf TopNIC04104_CHM30" dx48" w Interchange Activity Table w/Chemsurf TopNIC04106_CHM30" dx60" w Interchange Activity Table w/Chemsurf TopNIC04107_CHM30" dx60" w Interchange Activity Table w/Chemsurf TopNIC04131_CHM24" dx54" w Interchange Activity Table w/Chemsurf TopNIC04133_CHM30" dx72" w Interchange Activity Table w/Chemsurf TopNIC04133_CHM24" dx54" w Interchange Activity Table w/Chemsurf TopNIC04134_CHM24" dx54" w Interchange Activity Table w/Chemsurf TopNIC04133_CHM24" dx54" w Interchange Activity Table w/Chemsurf TopNIC04133_CHM24" dx54" w Interchange Activity Table w/Chemsurf TopNIC04133_CHM24" dx54" w Interchange Activity Table w/Chemsurf TopNIC04134_CHM24" dx54" w Interchange Activity Table w/Chemsurf TopNIC04133_CHM24" dx54" w Interchange Activity Table w/Chemsurf TopNIC04134_CHM24" dx54" w Interchange Activity Table w/Chemsurf TopNIC04134_CHM24" dx54" w Interchange Activity Table w/Chemsurf TopNIC04135_CHMEngage Multimedia Table w/6 Power, 8 USB11604146Engage Multimedia Table w/6 Power, 8 USB11704139_Large Round End Multimedia Table w			
04101_CHM24" dx48" w Interchange Activity Table w/Chemsurf TopNIC04102_CHM24" dx60" w Interchange Activity Table w/Chemsurf TopNIC04103_CHM24" dx72" w Interchange Activity Table w/Chemsurf TopNIC04106_CHM30" dx48" w Interchange Activity Table w/Chemsurf TopNIC04107_CHM30" dx60" w Interchange Activity Table w/Chemsurf TopNIC04108_CHM30" dx72" w Interchange Activity Table w/Chemsurf TopNIC04131_CHM24" dx54" w Interchange Activity Table w/Chemsurf TopNIC04133Of dx72" w Interchange Activity Table w/Chemsurf TopNIC0413324" dx54" w Interchange Activity Table w/Chemsurf TopNIC04133Engage Multimedia Tables11604163Engage Multimedia Table w/4 Power, 8 USB11604164Engage Multimedia Table w/4 Power, 4 USB11604137Large Round End Multimedia Table w/4 Power, 8 USB11904138Large Round End Multimedia Table w/4 Power, 8 USB11904140Large Round End Multimedia Table w/4 Power, 8 USB11904140Large Round End Multimedia Table w/6 Power, 4 USB11904141Rectangle Multimedia Table, 4 Power & 8 USB11704144Rectangle Multimedia Table, 6 Power & 4 USB11704145Medium Round End Multimedia Table, 2 Power, 4 USB11804161Medium Round End Multimedia Table, 2 Power, 4 USB11804162Medium Round End Multimedia Table, 4 Power11804163Half Boat Multimedia Table, 4 Power & 8 USB117 </td <td></td> <td></td> <td></td>			
04102_CHM24"dx60"w Interchange Activity Table w/Chemsurf TopNIC04103_CHM24"dx72"w Interchange Activity Table w/Chemsurf TopNIC04106_CHM30"dx48"w Interchange Activity Table w/Chemsurf TopNIC04107_CHM30"dx60"w Interchange Activity Table w/Chemsurf TopNIC04108_CHM30"dx72"w Interchange Activity Table w/Chemsurf TopNIC04131_CHM24"dx54"w Interchange Activity Table w/Chemsurf TopNIC04133Engage Multimedia TablesNIC04164Engage Multimedia Table w/4 Power, 8 USB11604165Engage Multimedia Table w/4 Power, 4 USB11604136Large Round End Multimedia Table w/4 Power, 8 USB11604137Large Round End Multimedia Table w/4 Power, 8 USB11904138Large Round End Multimedia Table w/4 Power, 8 USB11904140Large Round End Multimedia Table w/4 Power, 8 USB11904144Rectangle Multimedia Table w/6 Power, 4 USB11904145Rectangle Multimedia Table, 4 Power & 8 USB11704146Rectangle Multimedia Table, 4 Power & 8 USB11704148Rectangle Multimedia Table, 6 Power & 4 USB11804161Medium Round End Multimedia Table, 2 Power, 4 USB11804162Medium Round End Multimedia Table, 4 Power11804163Half Boat Multimedia Table, 4 Power & 8 USB11704236Half Boat Multimedia Table, 4 Power & 8 USB11704237Half Boat Multimedia Table, 4 Power & 8 USB117			
04103_CHM24" dx72" w Interchange Activity Table w/Chemsurf TopNIC04106_CHM30" dx48" w Interchange Activity Table w/Chemsurf TopNIC04106_CHM30" dx60" w Interchange Activity Table w/Chemsurf TopNIC04108_CHM30" dx72" w Interchange Activity Table w/Chemsurf TopNIC04131_CHM24" dx54" w Interchange Activity Table w/Chemsurf TopNIC0413324" dx54" w Interchange Activity Table w/Chemsurf TopNIC04131_CHM24" dx54" w Interchange Activity Table w/Chemsurf TopNICInterchange Multimedia Tables04133Engage Multimedia Table w/2 Power, 8 USB11604164Engage Multimedia Table w/4 Power, 8 USB11604165Engage Multimedia Table w/6 Power, 4 USB11604137Large Round End Multimedia Table w/4 Power, 8 USB11904138Large Round End Multimedia Table w/6 Power, 4 USB11904140Large Round End Multimedia Table w/6 Power, 4 USB11904144Rectangle Multimedia Table, 4 Power & 8 USB11704144Rectangle Multimedia Table, 4 Power & 4 USB11704145Rectangle Multimedia Table, 6 Power & 4 USB11704146Medium Round End Multimedia Table, 2 Power, 4 USB11804161Medium Round End Multimedia Table, 2 Power, 4 USB11804162Medium Round End Multimedia Table, 4 Power11804163Half Boat Multimedia Table, 4 Power & 8 USB11704236Half Boat Multimedia Table, 4 Power & 8 USB117			
04106_CHM30° dx48° w Interchange Activity Table w/Chemsurf TopNIC04107_CHM30° dx60° w Interchange Activity Table w/Chemsurf TopNIC04108_CHM30° dx72° w Interchange Activity Table w/Chemsurf TopNIC04131_CHM24° dx54° w Interchange Activity Table w/Chemsurf TopNICInterchange Multimedia Tables04133Engage Multimedia Table w/4 Power, 8 USB11604164Engage Multimedia Table w/8 Power11604165Engage Multimedia Table w/8 Power11604164Engage Multimedia Table w/6 Power, 4 USB11904138Large Round End Multimedia Table w/8 Power11904139Large Round End Multimedia Table w/8 Power11904140Large Round End Multimedia Table w/8 Power11904140Large Round End Multimedia Table w/8 Power11904144Rectangle Multimedia Table w/6 Power, 4 USB11904145Rectangle Multimedia Table, 4 Power & 8 USB11704147Rectangle Multimedia Table, 6 Power & 4 USB11704148Rectangle Multimedia Table, 6 Power & 4 USB11704160Medium Round End Multimedia Table, 2 Power, 4 USB11804162Medium Round End Multimedia Table, 4 Power11804162Half Boat Multimedia Table, 4 Power & 8 USB11704235Half Boat Multimedia Table, 4 Power & 8 USB11704236Half Boat Multimedia Table, 4 Power & 8 USB11704237Half Boat Multimedia Table, 4 Power & 8 USB117			
04107_CHM30° dx60° w Interchange Activity Table w/Chemsurf TopNIC04108_CHM30° dx72° w Interchange Activity Table w/Chemsurf TopNIC04131_CHM24° dx54° w Interchange Activity Table w/Chemsurf TopNICInterchange Multimedia Tables04133Engage Multimedia Table w/4 Power, 8 USB11604163Engage Multimedia Table w/8 Power11604164Engage Multimedia Table w/8 Power11604165Engage Multimedia Table w/6 Power, 4 USB11604137Large Round End Multimedia Table w/6 Power, 8 USB11904138Large Round End Multimedia Table w/8 Power11904140Large Round End Multimedia Table w/6 Power, 4 USB11904140Large Round End Multimedia Table w/6 Power, 4 USB11904144Rectangle Multimedia Table, 4 Power & 8 USB11704147Rectangle Multimedia Table, 4 Power & 8 USB11704148Rectangle Multimedia Table, 6 Power & 4 USB11704160Medium Round End Multimedia Table, 2 Power, 4 USB11804161Medium Round End Multimedia Table, 2 Power, 4 USB11804162Half Boat Multimedia Table, 4 Power & 8 USB11704235Half Boat Multimedia Table, 4 Power & 8 USB11704237Half Boat Multimedia Table, 4 Power & 8 USB11704237 <t< td=""><td></td><td></td><td></td></t<>			
OH132_DIMDef als L P in Indextange rotating rotati	04107_CHM		NIC
Interchange Wultimedia Tables04133Engage Multimedia Table w/4 Power, 8 USB11604163Engage Multimedia Table w/4 Power, 8 USB11604164Engage Multimedia Table w/8 Power11604165Engage Multimedia Table w/6 Power, 4 USB11604137Large Round End Multimedia Table w/4 Power, 8 USB11904138Large Round End Multimedia Table w/4 Power, 8 USB11904139Large Round End Multimedia Table w/6 Power11904140Large Round End Multimedia Table w/6 Power, 4 USB11904140Large Round End Multimedia Table w/6 Power, 4 USB11704140Rectangle Multimedia Table, 4 Power & 8 USB11704147Rectangle Multimedia Table, 4 Power & 8 USB11704148Rectangle Multimedia Table, 6 Power & 4 USB11704149Rectangle Multimedia Table, 6 Power & 4 USB11804161Medium Round End Multimedia Table, 2 Power, 4 USB11804162Medium Round End Multimedia Table, 2 Power, 4 USB11804162Half Boat Multimedia Table, 4 Power & 8 USB11704235Half Boat Multimedia Table, 4 Power & 8 USB11704237Half Boat Multimedia Table, 8 Power11704237Half Boat Multimedia Table, 8 Power11704	04108_CHM	30"dx72"w Interchange Activity Table w/Chemsurf Top	NIC
04133Engage Multimedia Table11604163Engage Multimedia Table w/4 Power, 8 USB11604164Engage Multimedia Table w/8 Power11604165Engage Multimedia Table w/8 Power11604165Engage Multimedia Table w/6 Power, 4 USB11604137Large Round End Multimedia Table11904138Large Round End Multimedia Table w/4 Power, 8 USB11904139Large Round End Multimedia Table w/6 Power11904140Large Round End Multimedia Table w/6 Power, 4 USB11904140Large Round End Multimedia Table11704140Rectangle Multimedia Table, 4 Power & 8 USB11704144Rectangle Multimedia Table, 4 Power & 8 USB11704145Rectangle Multimedia Table, 6 Power & 4 USB11704149Rectangle Multimedia Table, 6 Power & 4 USB11704160Medium Round End Multimedia Table, 2 Power, 4 USB11804161Medium Round End Multimedia Table, 2 Power, 4 USB11804162Medium Round End Multimedia Table, 4 Power11704235Half Boat Multimedia Table, 4 Power & 8 USB11704236Half Boat Multimedia Table, 4 Power & 8 USB11704237Half Boat Multimedia Table, 8 Power11704237Half Boat Multimedia Table, 8 Power11704237Half Boat Multimedia Table, 8 Power117	04131_CHM	24"dx54"w Interchange Activity Table w/Chemsurf Top	NIC
O4163Engage Multimedia Table w/4 Power, 8 USB11604164Engage Multimedia Table w/8 Power11604165Engage Multimedia Table w/6 Power, 4 USB11604137Large Round End Multimedia Table11904138Large Round End Multimedia Table w/4 Power, 8 USB11904139Large Round End Multimedia Table w/8 Power11904140Large Round End Multimedia Table w/6 Power, 4 USB11904140Large Round End Multimedia Table w/6 Power, 4 USB11704140Rectangle Multimedia Table, 4 Power & 8 USB11704144Rectangle Multimedia Table, 4 Power & 8 USB11704148Rectangle Multimedia Table, 6 Power & 4 USB11704149Rectangle Multimedia Table, 6 Power & 4 USB11704160Medium Round End Multimedia Table, 2 Power, 4 USB11804161Medium Round End Multimedia Table, 2 Power, 4 USB11804162Medium Round End Multimedia Table, 4 Power11704235Half Boat Multimedia Table, 4 Power & 8 USB11704236Half Boat Multimedia Table, 4 Power & 8 USB11704237Half Boat Multimedia Table, 8 Power117	Interchange	e Multimedia Tables	
04164Engage Multimedia Table w/8 Power11604165Engage Multimedia Table w/6 Power, 4 USB11604137Large Round End Multimedia Table11904138Large Round End Multimedia Table w/4 Power, 8 USB11904139Large Round End Multimedia Table w/8 Power11904140Large Round End Multimedia Table w/6 Power, 4 USB11904140Large Round End Multimedia Table w/6 Power, 4 USB11904140Rectangle Multimedia Table, 4 Power & 8 USB11704147Rectangle Multimedia Table, 4 Power & 8 USB11704148Rectangle Multimedia Table, 6 Power & 4 USB11704149Rectangle Multimedia Table, 6 Power & 4 USB11804160Medium Round End Multimedia Table, 2 Power, 4 USB11804161Medium Round End Multimedia Table, 2 Power, 4 USB11804162Medium Round End Multimedia Table, 4 Power11704235Half Boat Multimedia Table, 4 Power & 8 USB11704237Half Boat Multimedia Table, 8 Power11704237Half Boat Multimedia Table, 8 Power117	04133	Engage Multimedia Table	116
04165Engage Multimedia Table w/6 Power, 4 USB11604137Large Round End Multimedia Table11904138Large Round End Multimedia Table w/4 Power, 8 USB11904139Large Round End Multimedia Table w/8 Power11904140Large Round End Multimedia Table w/6 Power, 4 USB11904140Large Round End Multimedia Table w/6 Power, 4 USB11904140Rectangle Multimedia Table, 4 Power & 8 USB11704147Rectangle Multimedia Table, 4 Power & 8 USB11704148Rectangle Multimedia Table, 6 Power & 4 USB11704149Rectangle Multimedia Table, 6 Power & 4 USB11704160Medium Round End Multimedia Table, 2 Power, 4 USB11804161Medium Round End Multimedia Table, 2 Power, 4 USB11804162Medium Round End Multimedia Table, 4 Power11704235Half Boat Multimedia Table, 4 Power & 8 USB11704236Half Boat Multimedia Table, 4 Power & 8 USB11704237Half Boat Multimedia Table, 8 Power117	04163	Engage Multimedia Table w/4 Power, 8 USB	116
Od 137Large Round End Multimedia Table11904138Large Round End Multimedia Table w/4 Power, 8 USB11904139Large Round End Multimedia Table w/8 Power11904140Large Round End Multimedia Table w/6 Power, 4 USB11904140Large Round End Multimedia Table w/6 Power, 4 USB11704146Rectangle Multimedia Table, 4 Power & 8 USB11704147Rectangle Multimedia Table, 4 Power & 8 USB11704148Rectangle Multimedia Table, 6 Power & 4 USB11704149Rectangle Multimedia Table, 6 Power & 4 USB11704160Medium Round End Multimedia Table, 2 Power, 4 USB11804161Medium Round End Multimedia Table, 2 Power, 4 USB11804162Medium Round End Multimedia Table, 4 Power11804235Half Boat Multimedia Table, 4 Power & 8 USB11704236Half Boat Multimedia Table, 4 Power & 8 USB11704237Half Boat Multimedia Table, 8 Power117	04164		116
04138Large Round End Multimedia Table w/4 Power, 8 USB11904139Large Round End Multimedia Table w/8 Power11904140Large Round End Multimedia Table w/6 Power, 4 USB11904140Rectangle Multimedia Table11704146Rectangle Multimedia Table, 4 Power & 8 USB11704147Rectangle Multimedia Table, 4 Power & 8 USB11704148Rectangle Multimedia Table, 6 Power & 4 USB11704149Rectangle Multimedia Table, 6 Power & 4 USB11704160Medium Round End Multimedia Table, 2 Power, 4 USB11804161Medium Round End Multimedia Table, 2 Power, 4 USB11804162Medium Round End Multimedia Table, 4 Power11804235Half Boat Multimedia Table, 4 Power & 8 USB11704236Half Boat Multimedia Table, 4 Power & 8 USB11704237Half Boat Multimedia Table, 8 Power117			
04139Large Round End Multimedia Table w/8 Power11904140Large Round End Multimedia Table w/6 Power, 4 USB11904140Rectangle Multimedia Table11704146Rectangle Multimedia Table, 4 Power & 8 USB11704147Rectangle Multimedia Table, 8 Power11704148Rectangle Multimedia Table, 6 Power & 4 USB11704149Rectangle Multimedia Table, 6 Power & 4 USB11704160Medium Round End Multimedia Table, 2 Power, 4 USB11804161Medium Round End Multimedia Table, 2 Power, 4 USB11804162Medium Round End Multimedia Table, 4 Power11804235Half Boat Multimedia Table, 4 Power & 8 USB11704236Half Boat Multimedia Table, 4 Power & 8 USB11704237Half Boat Multimedia Table, 8 Power117			
Od 1400Large Round End Multimedia Table w/6 Power, 4 USB11904140Rectangle Multimedia Table11704146Rectangle Multimedia Table, 4 Power & 8 USB11704147Rectangle Multimedia Table, 4 Power & 8 USB11704148Rectangle Multimedia Table, 6 Power & 4 USB11704149Rectangle Multimedia Table, 6 Power & 4 USB11704160Medium Round End Multimedia Table, 2 Power, 4 USB11804161Medium Round End Multimedia Table, 2 Power, 4 USB11804162Medium Round End Multimedia Table, 4 Power11804235Half Boat Multimedia Table11704236Half Boat Multimedia Table, 4 Power & 8 USB11704237Half Boat Multimedia Table, 8 Power117			
04146Rectangle Multimedia Table11704147Rectangle Multimedia Table, 4 Power & 8 USB11704148Rectangle Multimedia Table, 8 Power11704149Rectangle Multimedia Table, 6 Power & 4 USB11704160Medium Round End Multimedia Table, 2 Power, 4 USB11804161Medium Round End Multimedia Table, 2 Power, 4 USB11804162Medium Round End Multimedia Table, 4 Power11804235Half Boat Multimedia Table11704236Half Boat Multimedia Table, 4 Power & 8 USB11704237Half Boat Multimedia Table, 8 Power117		-	
04147Rectangle Multimedia Table, 4 Power & 8 USB11704148Rectangle Multimedia Table, 8 Power11704149Rectangle Multimedia Table, 6 Power & 4 USB11704160Medium Round End Multimedia Table11804161Medium Round End Multimedia Table, 2 Power, 4 USB11804162Medium Round End Multimedia Table, 4 Power11804235Half Boat Multimedia Table11704236Half Boat Multimedia Table, 4 Power & 8 USB11704237Half Boat Multimedia Table, 8 Power117		-	
04148Rectangle Multimedia Table, 8 Power11704149Rectangle Multimedia Table, 6 Power & 4 USB11704160Medium Round End Multimedia Table11804161Medium Round End Multimedia Table, 2 Power, 4 USB11804162Medium Round End Multimedia Table, 4 Power11804235Half Boat Multimedia Table, 4 Power & 8 USB11704236Half Boat Multimedia Table, 4 Power & 8 USB11704237Half Boat Multimedia Table, 8 Power117			
04149Rectangle Multimedia Table, 6 Power & 4 USB11704160Medium Round End Multimedia Table11804161Medium Round End Multimedia Table, 2 Power, 4 USB11804162Medium Round End Multimedia Table, 4 Power11804235Half Boat Multimedia Table11704236Half Boat Multimedia Table, 4 Power & 8 USB11704237Half Boat Multimedia Table, 8 Power117			
04160Medium Round End Multimedia Table11804161Medium Round End Multimedia Table, 2 Power, 4 USB11804162Medium Round End Multimedia Table, 4 Power11804235Half Boat Multimedia Table11704236Half Boat Multimedia Table, 4 Power & 8 USB11704237Half Boat Multimedia Table, 8 Power117			
04161Medium Round End Multimedia Table, 2 Power, 4 USB11804162Medium Round End Multimedia Table, 4 Power11804235Half Boat Multimedia Table11704236Half Boat Multimedia Table, 4 Power & 8 USB11704237Half Boat Multimedia Table, 8 Power117			
04162Medium Round End Multimedia Table, 4 Power11804235Half Boat Multimedia Table11704236Half Boat Multimedia Table, 4 Power & 8 USB11704237Half Boat Multimedia Table, 8 Power117			
04235 Half Boat Multimedia Table 117 04236 Half Boat Multimedia Table, 4 Power & 8 USB 117 04237 Half Boat Multimedia Table, 8 Power 117			118
04237 Half Boat Multimedia Table, 8 Power 117	04235		117
	04236	Half Boat Multimedia Table, 4 Power & 8 USB	117
04238 Half Boat Multimedia Table, 6 Power & 4 USB 117	04237	Half Boat Multimedia Table, 8 Power	117
	04238	Half Boat Multimedia Table, 6 Power & 4 USB	117

MODEL	DESCRIPTION	P
Interchan	ge Leg Inserts	
77159	Interchange Low Range Inserts	
77158	Interchange High Range Inserts	
Planner® i	Access Station 24" deep	
11140	24"dx30"w Access Station, Single-Student	
11141	24"dx36"w Access Station, Single-Student	
11142	24"dx42"w Access Station, Single-Student	
11143	24"dx48"w Access Station, Two-Student	
11144	24"dx60"w Access Station, Two-Student	
11145	24"dx72"w Access Station, Two-Student	
11146	24"dx84"w Access Station, Three-Student	
11147	24"dx48"w Access Station, 5-Sided Corner	
Planner A	ccess Stations 30" deep	
11160	30"dx30"w Access Station, Single-Student	
11161	30"dx36"w Access Station, Single-Student	
11162	30"dx42"w Access Station, Single-Student	
11163	30"dx48"w Access Station, Two-Student	
11164	30"dx60"w Access Station, Two-Student	
11165	30"dx72"w Access Station, Two-Student	
11166	30"dx84"w Access Station, Three-Student	
11167	30"dx48"w Access Station, 5-Sided Corner	
Planner So	cience Tables	
11260	24"dx 48"w Science Table w/laminate top w/T-edge	
11261	24"dx48"w Science Table w/Chemsurf top	
11262	24"dx48"w Science Table w/Trespa TopLab	
11263	24"dx54"w Science Table w/laminate top w/T-edge	
11264	24"dx54"w Science Table w/Chemsurf top	
11265	24"dx54"w Science Table w/Trespa TopLab	
11266	24"dx60"w Science Table w laminate top w/T-edge	
11267	24"dx60"w Science Table w/Chemsurf top	
11268	24"dx60"w Science Table w/Trespa TopLab	
11269	24"dx72"w Science Table w/laminate top w/T-edge	
11270	24"dx72"w Science Table w/Chemsurf top	
11271	24"dx72"w Science Table w/Trespa TopLab	
11278	30"dx48"w Science Table w/Chemsurf top	
11275	30"dx54"w Science Table w/Chemsurf top	
11273	30"dx60"w Science Table w/Chemsurf top	
11274	30"dx72"w Science Table w/Chemsurf top	
11286	30"dx48"w Science Table w/Trespa TopLab	
11287	30"dx54"w Science Table w/Trespa TopLab	
11288	30"dx60"w Science Table w/Trespa TopLab	
11289	30"dx72"w Science Table w/Trespa TopLab	
25705	42"dx60"w Science Table w/Trespa TopLab	
25715	42" dx72" w Science Table w/Trespa TopLab	
25725		
25725	48" dx60" w Science Table w/Trespa TopLab	
	48" dx72" w Science Table w/Trespa TopLab	
26000	48"dia. Planner Breakaway Peninsula Table	
Flavors® C		4
11830	Flavors Adjustable Chair - B Shell, w/casters	
11831	Flavors Adjustable Chair - B Shell, w/glides	
11840	Flavors Adjustable Chair - A Shell, w/casters	
11841	Flavors Adjustable Chair - A Shell, w/glides	
11842	Flavors Adjustable Stool - A Shell, w/casters	
11843	Flavors Adjustable Stool - A Shell, w/glides	
11844	8"h Flavors Stack Chair - C shell	
11845	10"h Flavors Stack Chair - C shell	
11846	12"h Flavors Stack Chair - C shell	
11847	14"h Flavors Stack Chair - B Shell	
	16"h Flavors Stack Chair - B Shell	

MODEL	DESCRIPTION	PAC
11849	18"h Flavors Stack Chair - A Shell	_
11851	18"h Flavors Noodle Chair - A Shell	
11852	16"h Flavors Noodle Chair - B Shell	
11853	14"h Flavors Noodle Chair - B Shell	
11854	16"h Flavors Mobile Stack Chair - B Shell, on Casters	
11855	18"h Flavors Mobile Stack Chair - A Shell, on Casters	
11859	18"h Flavors Cantilever Base Chair - A Shell	
11860	14"h Flavors Mobile Stack Chair - B Shell, on Casters	
11889	24"h Flavors Fixed Height Stool - A Shell	
11890	28"h Flavors Fixed Height Stool - A Shell	
17531	Felt glide option for Flavors stacking chairs	
17558	Steel glide option for stacking chairs, Set of 4 installed	
17559	Felt glide option for stacking chairs, Set of 4 installed	
	es for Workstations	
17015	Bookbox for Huddle-6 Desk #01265	
17016	Bookbox for Huddle-8 Desk & Arc-8 Desk #01620-01622	160,
17018	Technology Wire Basket	165,
17190	Steel Bookbox	165,
17190	Wire Book Basket	165,
	vanels – Interchange,™ Planner Activity Tables	100,
17201		121
17201	Modesty Panel for 36" wide table Modesty Panel for 48" wide table	121,
17202	,	121,
	Modesty Panel for 60" wide table	,
17204	Modesty Panel for 72" wide table	121,
17205	Modesty Panel for 90" wide table	121,
Accessorie		
17213	CPU Holder w/locks	167,
17217	CPU Holder w/locks	167,
7342	23" Center Pull-Out Knee Drawer	4/7
17351	Flat Panel Mount w/Tilt & Swivel	167,
17352	Flat Panel Mount w/Swing-Out Arm w/Tilt & Swivel	
17353	Clamp-on Flat Panel Mount w/Swing-Out Arm w/Tilt & Swivel	
17354	Large Monitor Table Mount (32" to 50")	
17620	Pull-out Keyboard, adjustable height	
17622	Pull-out Keyboard, adjustable height	
17655	Spring Loaded Flat Panel Mount with tilt, swivel	
	r Interchange, Flex, Planner, Acrobat,® Silhouette,	
Elemental	[®] Activity	
17554	4" Dual wheel Pack, Set of 4, 2 locking	181,
17574	4" Dual wheel Pack, Set of 5, 2 locking (Acrobat Crescent)	
17576	3" Dual wheel Pack, Set of 4, 4 locking 105, 125, 143	
17577	3" Dual wheel Pack, Set of 4, 4 locking (COLOR) 105, 125,	
17578	3" Dual wheel Pack, Set of 5, 5 locking (COLOR)	92,
17578 BLA	3" Dual wheel Pack, Set of 5, 5 locking	92,
17599	3" Dual wheel Pack, Set of 6, 6 locking (COLOR)	
Drawer Pe	-	
19172	Mobile Drawer Pedestal, File/File	2
19173	Mobile Drawer Pedestal, Box/Box/File	2
Booktruck		
21001	6 Sloping Shelf w/4" casters	:
21004	6 Sloping Shelf w/6 book supports w/4" casters	:
21051	3 Flat shelf w/4" casters	:
21088	Everything Cart, 2 Shelf w/6 bins	
21090	Utility Cart, 2 deep Shelves	
21092	3 Sloping Shelf Truck w/4" casters	
21092	3 Sloping Shelf Truck w/3 book supports & 4" casters	2
21096	3 Sloping Shelf Truck w/4" casters	
211070	Gorilla Truck™ 6 Sloping Shelf w/six 4" casters	
21104	3 pack of sliding dividers for 21001-21031	2
	5 pask of shalling annaors for 21001-21001	4

	DESCRIPTION	PAGE
21105	3 pack of sliding dividers for 21092-21096	269
21109	Book Truck Top, fits 36" wide trucks, platinum bracket	269
21900	Cascade Nomad Cart	266
17560	Booktruck 4" Caster pack, set of 4	269
17565	Booktruck 4" Caster pack, 2 locking, set of 4	269
17566	Booktruck 5" Caster pack, set of 4	269
17567	Booktruck 5" Caster pack, 2 locking, set of 4	269
17568	Booktruck 5" Caster pack, single wheel, set of 4	269
17569	Booktruck 5" Caster pack, single wheel, 2 locking, set of 4	269
Planner® I	Lab Station	
24610	24"dx36"w Planner Lab Station	196
24500	24"dx48"w Planner Lab Station	196
24510	24"dx60"w Planner Lab Station	196
24520	24"dx72"w Planner Lab Station	196
24620	24"dx84"w Planner Lab Station	196
24530	30"dx30"w Planner Lab Station	196
24630	30"dx36"w Planner Lab Station	196
24540	30"dx48"w Planner Lab Station	196
24550	30"dx60"w Planner Lab Station	196
24560	30"dx72"w Planner Lab Station	196
24570	30"dx84"w Planner Lab Station	196
Planner C	orner Lab Station	
24600	30"dx48"w Corner Planner Lab Station, 6-Sided corner	197
24580	35"dx80"w Cluster Work Center, Trap	197
Planner St	tudio Tables	156-161
25254F	30"dx48"w Planner Studio Table, Adjustable Height (casters)	180
25255F	30"dx48"w Planner Studio Table, Adjustable Height (glides)	180
25256F	30″dx60″w Planner Studio Table, Adjustable Height (casters)	180
25257F	30″dx60″w Planner Studio Table, Adjustable Height (glides)	180
25258F	30"dx72"w Planner Studio Table, Adjustable Height (casters)	180
25259F	30″dx72″w Planner Studio Table, Adjustable Height (glides)	180
25200F	36"dx48"w Planner Studio Table, Fixed-Height 29"H (casters)	174
	36"dx48"w Planner Studio Table, Fixed-Height 29"H (casters) 36"dx48"w Planner Studio Table, Fixed-Height 29"H (glides)	174 174
25201F	-	
25201F	36"dx48"w Planner Studio Table, Fixed-Height 29"H (glides)	174
25201F 25202F 25203F	36"dx48"w Planner Studio Table, Fixed-Height 29"H (glides) 36"dx48"w Planner Studio Table, Fixed-Height 36"H (casters)	174 174
25201F 25202F 25203F 25204F	36" dx48" w Planner Studio Table, Fixed-Height 29" H (glides) 36" dx48" w Planner Studio Table, Fixed-Height 36" H (casters) 36" dx48" w Planner Studio Table, Fixed-Height 36" H (glides)	174 174 174
25201F 25202F 25203F 25204F 25205F	36" dx48" w Planner Studio Table, Fixed-Height 29" H (glides) 36" dx48" w Planner Studio Table, Fixed-Height 36" H (casters) 36" dx48" w Planner Studio Table, Fixed-Height 36" H (glides) 36" dx48" w Planner Studio Table, Fixed-Height 40" H (casters)	174 174 174 174
25201F 25202F 25203F 25204F 25205F	36" dx48" w Planner Studio Table, Fixed-Height 29" H (glides) 36" dx48" w Planner Studio Table, Fixed-Height 36" H (casters) 36" dx48" w Planner Studio Table, Fixed-Height 36" H (glides) 36" dx48" w Planner Studio Table, Fixed-Height 40" H (casters) 36" dx48" w Planner Studio Table, Fixed-Height 40" H (glides)	174 174 174 174 174
25201F 25202F 25203F 25204F 25205F 25206F 25206F 25207F	36" dx48" w Planner Studio Table, Fixed-Height 29" H (glides) 36" dx48" w Planner Studio Table, Fixed-Height 36" H (casters) 36" dx48" w Planner Studio Table, Fixed-Height 36" H (glides) 36" dx48" w Planner Studio Table, Fixed-Height 40" H (casters) 36" dx48" w Planner Studio Table, Fixed-Height 40" H (glides) 36" dx60" w Planner Studio Table, Fixed-Height 40" H (glides)	174 174 174 174 174 174
25201F 25202F 25203F 25204F 25205F 25206F 25207F 25208F	36" dx48" w Planner Studio Table, Fixed-Height 29" H (glides) 36" dx48" w Planner Studio Table, Fixed-Height 36" H (casters) 36" dx48" w Planner Studio Table, Fixed-Height 36" H (glides) 36" dx48" w Planner Studio Table, Fixed-Height 40" H (casters) 36" dx48" w Planner Studio Table, Fixed-Height 40" H (glides) 36" dx60" w Planner Studio Table, Fixed-Height 29" H (casters) 36" dx60" w Planner Studio Table, Fixed-Height 29" H (casters)	174 174 174 174 174 174 174
25201F 25202F 25203F 25204F 25205F 25206F 25207F 25208F 25209F	36" dx48" w Planner Studio Table, Fixed-Height 29" H (glides) 36" dx48" w Planner Studio Table, Fixed-Height 36" H (casters) 36" dx48" w Planner Studio Table, Fixed-Height 36" H (glides) 36" dx48" w Planner Studio Table, Fixed-Height 40" H (casters) 36" dx48" w Planner Studio Table, Fixed-Height 40" H (glides) 36" dx60" w Planner Studio Table, Fixed-Height 29" H (casters) 36" dx60" w Planner Studio Table, Fixed-Height 29" H (glides) 36" dx60" w Planner Studio Table, Fixed-Height 29" H (glides) 36" dx60" w Planner Studio Table, Fixed-Height 29" H (glides)	174 174 174 174 174 174 174 174
25201F 25202F 25203F 25204F 25205F 25206F 25207F 25208F 25209F 25209F 25210F	36" dx48" w Planner Studio Table, Fixed-Height 29" H (glides) 36" dx48" w Planner Studio Table, Fixed-Height 36" H (casters) 36" dx48" w Planner Studio Table, Fixed-Height 36" H (glides) 36" dx48" w Planner Studio Table, Fixed-Height 40" H (casters) 36" dx48" w Planner Studio Table, Fixed-Height 40" H (glides) 36" dx46" w Planner Studio Table, Fixed-Height 29" H (casters) 36" dx60" w Planner Studio Table, Fixed-Height 29" H (glides) 36" dx60" w Planner Studio Table, Fixed-Height 29" H (glides) 36" dx60" w Planner Studio Table, Fixed-Height 36" H (glides) 36" dx60" w Planner Studio Table, Fixed-Height 36" H (glides)	174 174 174 174 174 174 174 174 174
25201F 25202F 25203F 25204F 25205F 25206F 25207F 25208F 25209F 25209F 25210F 25211F	36" dx48" w Planner Studio Table, Fixed-Height 29" H (glides) 36" dx48" w Planner Studio Table, Fixed-Height 36" H (casters) 36" dx48" w Planner Studio Table, Fixed-Height 36" H (glides) 36" dx48" w Planner Studio Table, Fixed-Height 40" H (casters) 36" dx48" w Planner Studio Table, Fixed-Height 40" H (glides) 36" dx48" w Planner Studio Table, Fixed-Height 29" H (casters) 36" dx60" w Planner Studio Table, Fixed-Height 29" H (casters) 36" dx60" w Planner Studio Table, Fixed-Height 36" H (glides) 36" dx60" w Planner Studio Table, Fixed-Height 36" H (casters) 36" dx60" w Planner Studio Table, Fixed-Height 36" H (glides) 36" dx60" w Planner Studio Table, Fixed-Height 36" H (glides)	174 174 174 174 174 174 174 174 174
25201F 25202F 25203F 25204F 25205F 25206F 25207F 25208F 25209F 25209F 25210F 25211F 25212F	36" dx48" w Planner Studio Table, Fixed-Height 29" H (glides) 36" dx48" w Planner Studio Table, Fixed-Height 36" H (casters) 36" dx48" w Planner Studio Table, Fixed-Height 36" H (glides) 36" dx48" w Planner Studio Table, Fixed-Height 40" H (casters) 36" dx48" w Planner Studio Table, Fixed-Height 40" H (glides) 36" dx48" w Planner Studio Table, Fixed-Height 29" H (casters) 36" dx60" w Planner Studio Table, Fixed-Height 29" H (glides) 36" dx60" w Planner Studio Table, Fixed-Height 29" H (glides) 36" dx60" w Planner Studio Table, Fixed-Height 36" H (glides) 36" dx60" w Planner Studio Table, Fixed-Height 36" H (glides) 36" dx60" w Planner Studio Table, Fixed-Height 40" H (glides) 36" dx60" w Planner Studio Table, Fixed-Height 40" H (glides)	174 174 174 174 174 174 174 174 174 174
25201F 25202F 25203F 25204F 25205F 25206F 25207F 25208F 25209F 25210F 25211F 25212F 25213F	36" dx48" w Planner Studio Table, Fixed-Height 29" H (glides) 36" dx48" w Planner Studio Table, Fixed-Height 36" H (casters) 36" dx48" w Planner Studio Table, Fixed-Height 36" H (glides) 36" dx48" w Planner Studio Table, Fixed-Height 40" H (casters) 36" dx48" w Planner Studio Table, Fixed-Height 40" H (glides) 36" dx48" w Planner Studio Table, Fixed-Height 40" H (glides) 36" dx60" w Planner Studio Table, Fixed-Height 29" H (casters) 36" dx60" w Planner Studio Table, Fixed-Height 29" H (glides) 36" dx60" w Planner Studio Table, Fixed-Height 36" H (casters) 36" dx60" w Planner Studio Table, Fixed-Height 36" H (glides) 36" dx60" w Planner Studio Table, Fixed-Height 40" H (glides) 36" dx60" w Planner Studio Table, Fixed-Height 40" H (casters) 36" dx60" w Planner Studio Table, Fixed-Height 40" H (casters) 36" dx60" w Planner Studio Table, Fixed-Height 40" H (casters) 36" dx60" w Planner Studio Table, Fixed-Height 40" H (casters)	174 174 174 174 174 174 174 174 174 174
25201F 25202F 25203F 25204F 25205F 25206F 25207F 25208F 25209F 25209F 25210F 25211F 25212F 25213F 25214F	36" dx48" w Planner Studio Table, Fixed-Height 29" H (glides) 36" dx48" w Planner Studio Table, Fixed-Height 36" H (casters) 36" dx48" w Planner Studio Table, Fixed-Height 36" H (glides) 36" dx48" w Planner Studio Table, Fixed-Height 40" H (casters) 36" dx48" w Planner Studio Table, Fixed-Height 40" H (glides) 36" dx48" w Planner Studio Table, Fixed-Height 40" H (glides) 36" dx60" w Planner Studio Table, Fixed-Height 29" H (casters) 36" dx60" w Planner Studio Table, Fixed-Height 29" H (glides) 36" dx60" w Planner Studio Table, Fixed-Height 36" H (casters) 36" dx60" w Planner Studio Table, Fixed-Height 36" H (casters) 36" dx60" w Planner Studio Table, Fixed-Height 40" H (glides) 36" dx60" w Planner Studio Table, Fixed-Height 40" H (glides) 36" dx60" w Planner Studio Table, Fixed-Height 40" H (casters) 36" dx60" w Planner Studio Table, Fixed-Height 40" H (glides) 36" dx72" w Planner Studio Table, Fixed-Height 40" H (glides)	174 174 174 174 174 174 174 174 174 174
25201F 25202F 25203F 25204F 25205F 25206F 25207F 25208F 25209F 25210F 25211F 25212F 25213F 25214F 25215F	36" dx48" w Planner Studio Table, Fixed-Height 29" H (glides) 36" dx48" w Planner Studio Table, Fixed-Height 36" H (casters) 36" dx48" w Planner Studio Table, Fixed-Height 36" H (glides) 36" dx48" w Planner Studio Table, Fixed-Height 40" H (casters) 36" dx48" w Planner Studio Table, Fixed-Height 40" H (glides) 36" dx48" w Planner Studio Table, Fixed-Height 40" H (glides) 36" dx60" w Planner Studio Table, Fixed-Height 29" H (casters) 36" dx60" w Planner Studio Table, Fixed-Height 29" H (glides) 36" dx60" w Planner Studio Table, Fixed-Height 36" H (casters) 36" dx60" w Planner Studio Table, Fixed-Height 36" H (casters) 36" dx60" w Planner Studio Table, Fixed-Height 40" H (glides) 36" dx60" w Planner Studio Table, Fixed-Height 40" H (casters) 36" dx60" w Planner Studio Table, Fixed-Height 40" H (glides) 36" dx60" w Planner Studio Table, Fixed-Height 40" H (glides) 36" dx72" w Planner Studio Table, Fixed-Height 29" H (glides) 36" dx72" w Planner Studio Table, Fixed-Height 40" H (glides) 36" dx72" w Planner Studio Table, Fixed-Height 29" H (casters) 36" dx72" w Planner Studio Table, Fixed-Height 29" H (glides)	174 174 174 174 174 174 174 174 174 174
25201F 25202F 25203F 25203F 25205F 25206F 25207F 25207F 25208F 25209F 25210F 25211F 25212F 25213F 25214F 25214F	36" dx48" w Planner Studio Table, Fixed-Height 29" H (glides) 36" dx48" w Planner Studio Table, Fixed-Height 36" H (casters) 36" dx48" w Planner Studio Table, Fixed-Height 36" H (glides) 36" dx48" w Planner Studio Table, Fixed-Height 40" H (casters) 36" dx48" w Planner Studio Table, Fixed-Height 40" H (glides) 36" dx48" w Planner Studio Table, Fixed-Height 40" H (glides) 36" dx60" w Planner Studio Table, Fixed-Height 29" H (casters) 36" dx60" w Planner Studio Table, Fixed-Height 29" H (glides) 36" dx60" w Planner Studio Table, Fixed-Height 29" H (glides) 36" dx60" w Planner Studio Table, Fixed-Height 36" H (casters) 36" dx60" w Planner Studio Table, Fixed-Height 40" H (glides) 36" dx60" w Planner Studio Table, Fixed-Height 40" H (glides) 36" dx72" w Planner Studio Table, Fixed-Height 29" H (casters) 36" dx72" w Planner Studio Table, Fixed-Height 29" H (casters) 36" dx72" w Planner Studio Table, Fixed-Height 29" H (glides) 36" dx72" w Planner Studio Table, Fixed-Height 29" H (casters) 36" dx72" w Planner Studio Table, Fixed-Height 36" H (glides) 36" dx72" w Planner Studio Table, Fixed-Height 36" H (glides)	174 174 174 174 174 174 174 174 174 174
25201F 25202F 25203F 25203F 25205F 25206F 25207F 25207F 25208F 25209F 25210F 25211F 25212F 25213F 25214F 25214F 25216F 25216F	36" dx48" w Planner Studio Table, Fixed-Height 29" H (glides) 36" dx48" w Planner Studio Table, Fixed-Height 36" H (casters) 36" dx48" w Planner Studio Table, Fixed-Height 36" H (glides) 36" dx48" w Planner Studio Table, Fixed-Height 40" H (casters) 36" dx48" w Planner Studio Table, Fixed-Height 40" H (glides) 36" dx48" w Planner Studio Table, Fixed-Height 40" H (glides) 36" dx60" w Planner Studio Table, Fixed-Height 29" H (casters) 36" dx60" w Planner Studio Table, Fixed-Height 29" H (glides) 36" dx60" w Planner Studio Table, Fixed-Height 29" H (glides) 36" dx60" w Planner Studio Table, Fixed-Height 36" H (casters) 36" dx60" w Planner Studio Table, Fixed-Height 36" H (casters) 36" dx60" w Planner Studio Table, Fixed-Height 40" H (casters) 36" dx60" w Planner Studio Table, Fixed-Height 40" H (casters) 36" dx72" w Planner Studio Table, Fixed-Height 29" H (glides) 36" dx72" w Planner Studio Table, Fixed-Height 29" H (glides) 36" dx72" w Planner Studio Table, Fixed-Height 29" H (glides) 36" dx72" w Planner Studio Table, Fixed-Height 36" H (casters) 36" dx72" w Planner Studio Table, Fixed-Height 36" H (glides) 36" dx72" w Planner Studio Table, Fixed-Height 36" H (glides) 36" dx72" w Planner Studio Table, Fixed-Height 36" H (glides) 36" dx72" w Planner Studio Table, Fixed-Height 36" H (glides)	174 174 174 174 174 174 174 174 174 174
25201F 25202F 25203F 25204F 25205F 25206F 25207F 25208F 25209F 25210F 25211F 25212F 25212F 25213F 25214F 25215F 25216F 25217F 25218F	36" dx48" w Planner Studio Table, Fixed-Height 29" H (glides) 36" dx48" w Planner Studio Table, Fixed-Height 36" H (casters) 36" dx48" w Planner Studio Table, Fixed-Height 36" H (glides) 36" dx48" w Planner Studio Table, Fixed-Height 40" H (casters) 36" dx48" w Planner Studio Table, Fixed-Height 40" H (glides) 36" dx48" w Planner Studio Table, Fixed-Height 29" H (casters) 36" dx60" w Planner Studio Table, Fixed-Height 29" H (casters) 36" dx60" w Planner Studio Table, Fixed-Height 29" H (casters) 36" dx60" w Planner Studio Table, Fixed-Height 29" H (glides) 36" dx60" w Planner Studio Table, Fixed-Height 36" H (casters) 36" dx60" w Planner Studio Table, Fixed-Height 36" H (casters) 36" dx60" w Planner Studio Table, Fixed-Height 40" H (casters) 36" dx60" w Planner Studio Table, Fixed-Height 40" H (casters) 36" dx72" w Planner Studio Table, Fixed-Height 29" H (glides) 36" dx72" w Planner Studio Table, Fixed-Height 36" H (casters) 36" dx72" w Planner Studio Table, Fixed-Height 36" H (casters) 36" dx72" w Planner Studio Table, Fixed-Height 36" H (glides) 36" dx72" w Planner Studio Table, Fixed-Height 36" H (casters) 36" dx72" w Planner Studio Table, Fixed-Height 36" H (glides) 36" dx72" w Planner Studio Table, Fixed-Height 36" H (casters) 36" dx72" w Planner Studio Table, Fixed-Height 36" H (glides) 36" dx72" w Planner Studio Table, Fixed-Height 36" H (glides)	174 174 174 174 174 174 174 174 174 174
25201F 25202F 25203F 25203F 25205F 25206F 25207F 25208F 25209F 25210F 25211F 25212F 25213F 25214F 25215F 25215F 25217F 25218F 25218F	36" dx48" w Planner Studio Table, Fixed-Height 29" H (glides) 36" dx48" w Planner Studio Table, Fixed-Height 36" H (casters) 36" dx48" w Planner Studio Table, Fixed-Height 36" H (glides) 36" dx48" w Planner Studio Table, Fixed-Height 40" H (glides) 36" dx48" w Planner Studio Table, Fixed-Height 40" H (glides) 36" dx48" w Planner Studio Table, Fixed-Height 40" H (glides) 36" dx60" w Planner Studio Table, Fixed-Height 29" H (casters) 36" dx60" w Planner Studio Table, Fixed-Height 29" H (casters) 36" dx60" w Planner Studio Table, Fixed-Height 29" H (glides) 36" dx60" w Planner Studio Table, Fixed-Height 36" H (glides) 36" dx60" w Planner Studio Table, Fixed-Height 36" H (glides) 36" dx60" w Planner Studio Table, Fixed-Height 40" H (glides) 36" dx60" w Planner Studio Table, Fixed-Height 40" H (glides) 36" dx72" w Planner Studio Table, Fixed-Height 29" H (casters) 36" dx72" w Planner Studio Table, Fixed-Height 36" H (glides) 36" dx72" w Planner Studio Table, Fixed-Height 36" H (glides) 36" dx72" w Planner Studio Table, Fixed-Height 36" H (glides) 36" dx72" w Planner Studio Table, Fixed-Height 36" H (glides) 36" dx72" w Planner Studio Table, Fixed-Height 36" H (glides) 36" dx72" w Planner Studio Table, Fixed-Height 40" H (glides) 36" dx72" w Planner Studio Table, Fixed-Height 40" H (glides) 36" dx72" w Planner Studio Table, Fixed-Height 40" H (glides) 36" dx72" w Planner Studio Table, Fixed-Height 40" H (glides) 36" dx72" w Planner Studio Table, Fixed-Height 40" H (glides)	174 174 174 174 174 174 174 174 174 174
25201F 25202F 25203F 25204F 25205F 25206F 25207F 25208F 25209F 25210F 25211F 25212F 25213F 25214F 25215F 25216F 25217F 25218F 25218F 25219F 25220F	36" dx48" w Planner Studio Table, Fixed-Height 29" H (glides) 36" dx48" w Planner Studio Table, Fixed-Height 36" H (casters) 36" dx48" w Planner Studio Table, Fixed-Height 36" H (glides) 36" dx48" w Planner Studio Table, Fixed-Height 40" H (glides) 36" dx48" w Planner Studio Table, Fixed-Height 40" H (glides) 36" dx48" w Planner Studio Table, Fixed-Height 40" H (glides) 36" dx60" w Planner Studio Table, Fixed-Height 29" H (casters) 36" dx60" w Planner Studio Table, Fixed-Height 29" H (casters) 36" dx60" w Planner Studio Table, Fixed-Height 29" H (glides) 36" dx60" w Planner Studio Table, Fixed-Height 36" H (glides) 36" dx60" w Planner Studio Table, Fixed-Height 36" H (glides) 36" dx60" w Planner Studio Table, Fixed-Height 40" H (glides) 36" dx60" w Planner Studio Table, Fixed-Height 40" H (glides) 36" dx72" w Planner Studio Table, Fixed-Height 29" H (casters) 36" dx72" w Planner Studio Table, Fixed-Height 36" H (glides) 36" dx72" w Planner Studio Table, Fixed-Height 36" H (glides) 36" dx72" w Planner Studio Table, Fixed-Height 36" H (glides) 36" dx72" w Planner Studio Table, Fixed-Height 36" H (glides) 36" dx72" w Planner Studio Table, Fixed-Height 40" H (glides) 36" dx72" w Planner Studio Table, Fixed-Height 40" H (glides) 36" dx72" w Planner Studio Table, Fixed-Height 40" H (glides) 36" dx72" w Planner Studio Table, Fixed-Height 40" H (glides) 36" dx72" w Planner Studio Table, Fixed-Height 40" H (glides) 36" dx72" w Planner Studio Table, Fixed-Height 40" H (glides) 42" dx48" w Planner Studio Table, Fixed-Height 40" H (glides)	174 174 174 174 174 174 174 174 174 174
25201F 25202F 25203F 25204F 25205F 25206F 25207F 25208F 25209F 25210F 25212F 25212F 25214F 25214F 25215F 25217F 25218F 25218F 25219F 25220F 25220F 25221F	36" dx48" w Planner Studio Table, Fixed-Height 29" H (glides) 36" dx48" w Planner Studio Table, Fixed-Height 36" H (casters) 36" dx48" w Planner Studio Table, Fixed-Height 36" H (glides) 36" dx48" w Planner Studio Table, Fixed-Height 40" H (glides) 36" dx48" w Planner Studio Table, Fixed-Height 40" H (glides) 36" dx48" w Planner Studio Table, Fixed-Height 40" H (glides) 36" dx60" w Planner Studio Table, Fixed-Height 29" H (casters) 36" dx60" w Planner Studio Table, Fixed-Height 29" H (casters) 36" dx60" w Planner Studio Table, Fixed-Height 29" H (glides) 36" dx60" w Planner Studio Table, Fixed-Height 36" H (glides) 36" dx60" w Planner Studio Table, Fixed-Height 36" H (glides) 36" dx60" w Planner Studio Table, Fixed-Height 40" H (glides) 36" dx60" w Planner Studio Table, Fixed-Height 40" H (glides) 36" dx60" w Planner Studio Table, Fixed-Height 40" H (glides) 36" dx72" w Planner Studio Table, Fixed-Height 29" H (casters) 36" dx72" w Planner Studio Table, Fixed-Height 36" H (glides) 36" dx72" w Planner Studio Table, Fixed-Height 36" H (glides) 36" dx72" w Planner Studio Table, Fixed-Height 40" H (glides) 36" dx72" w Planner Studio Table, Fixed-Height 40" H (glides) 36" dx72" w Planner Studio Table, Fixed-Height 40" H (glides) 36" dx72" w Planner Studio Table, Fixed-Height 40" H (glides) 36" dx72" w Planner Studio Table, Fixed-Height 40" H (glides) 36" dx72" w Planner Studio Table, Fixed-Height 40" H (glides) 42" dx48" w Planner Studio Table, Fixed-Height 40" H (glides)	174 174 174 174 174 174 174 174 174 174
25204F 25205F 25206F	36" dx48" w Planner Studio Table, Fixed-Height 29" H (glides) 36" dx48" w Planner Studio Table, Fixed-Height 36" H (casters) 36" dx48" w Planner Studio Table, Fixed-Height 36" H (glides) 36" dx48" w Planner Studio Table, Fixed-Height 40" H (glides) 36" dx48" w Planner Studio Table, Fixed-Height 40" H (glides) 36" dx48" w Planner Studio Table, Fixed-Height 40" H (glides) 36" dx60" w Planner Studio Table, Fixed-Height 29" H (casters) 36" dx60" w Planner Studio Table, Fixed-Height 29" H (casters) 36" dx60" w Planner Studio Table, Fixed-Height 29" H (glides) 36" dx60" w Planner Studio Table, Fixed-Height 36" H (glides) 36" dx60" w Planner Studio Table, Fixed-Height 36" H (glides) 36" dx60" w Planner Studio Table, Fixed-Height 40" H (glides) 36" dx60" w Planner Studio Table, Fixed-Height 40" H (glides) 36" dx60" w Planner Studio Table, Fixed-Height 40" H (glides) 36" dx72" w Planner Studio Table, Fixed-Height 29" H (casters) 36" dx72" w Planner Studio Table, Fixed-Height 36" H (glides) 36" dx72" w Planner Studio Table, Fixed-Height 36" H (glides) 36" dx72" w Planner Studio Table, Fixed-Height 40" H (glides) 36" dx72" w Planner Studio Table, Fixed-Height 40" H (glides) 36" dx72" w Planner Studio Table, Fixed-Height 40" H (glides) 36" dx72" w Planner Studio Table, Fixed-Height 40" H (glides) 36" dx72" w Planner Studio Table, Fixed-Height 40" H (glides) 36" dx72" w Planner Studio Table, Fixed-Height 40" H (glides) 42" dx48" w Planner Studio Table, Fixed-Height 40" H (glides) 42" dx48" w Planner Studio Table, Fixed-Height 40" H (glides)	174 174 174 174 174 174 174 174 174 174
25201F 25202F 25203F 25204F 25205F 25207F 25208F 25209F 25210F 25212F 25212F 25214F 25214F 25215F 25214F 25217F 25218F 25219F 25220F 25222F	36" dx48" w Planner Studio Table, Fixed-Height 29" H (glides) 36" dx48" w Planner Studio Table, Fixed-Height 36" H (casters) 36" dx48" w Planner Studio Table, Fixed-Height 36" H (glides) 36" dx48" w Planner Studio Table, Fixed-Height 40" H (glides) 36" dx48" w Planner Studio Table, Fixed-Height 40" H (glides) 36" dx60" w Planner Studio Table, Fixed-Height 29" H (casters) 36" dx60" w Planner Studio Table, Fixed-Height 29" H (casters) 36" dx60" w Planner Studio Table, Fixed-Height 29" H (glides) 36" dx60" w Planner Studio Table, Fixed-Height 29" H (glides) 36" dx60" w Planner Studio Table, Fixed-Height 36" H (casters) 36" dx60" w Planner Studio Table, Fixed-Height 36" H (glides) 36" dx60" w Planner Studio Table, Fixed-Height 40" H (casters) 36" dx60" w Planner Studio Table, Fixed-Height 40" H (glides) 36" dx60" w Planner Studio Table, Fixed-Height 40" H (glides) 36" dx60" w Planner Studio Table, Fixed-Height 40" H (glides) 36" dx72" w Planner Studio Table, Fixed-Height 40" H (glides) 36" dx72" w Planner Studio Table, Fixed-Height 36" H (casters) 36" dx72" w Planner Studio Table, Fixed-Height 40" H (casters) 36" dx72" w Planner Studio Table, Fixed-Height 40" H (glides) 36" dx72" w Planner Studio Table, Fixed-Height 40" H (glides) 36" dx72" w Planner Studio Table, Fixed-Height 40" H (glides) 36" dx72" w Planner Studio Table, Fixed-Height 40" H (glides) 34" dx48" w Planner Studio Table, Fixed-Height 40" H (glides) 42" dx48" w Planner Studio Table, Fixed-Height 40" H (glides) 42" dx48" w Planner Studio Table, Fixed-Height 40" H (glides) 42" dx48" w Planner Studio Table, Fixed-Height 40" H (glides)	174 174 174 174 174 174 174 174 174 174
25201F 25202F 25203F 25204F 25205F 25206F 25207F 25208F 25209F 25210F 25211F 25212F 25212F 25214F 25214F 25215F 25214F 25217F 25218F 25221F 25220F 25222F 25222F 25222F 25224F	36" dx48" w Planner Studio Table, Fixed-Height 29" H (glides) 36" dx48" w Planner Studio Table, Fixed-Height 36" H (casters) 36" dx48" w Planner Studio Table, Fixed-Height 40" H (glides) 36" dx48" w Planner Studio Table, Fixed-Height 40" H (glides) 36" dx48" w Planner Studio Table, Fixed-Height 40" H (glides) 36" dx60" w Planner Studio Table, Fixed-Height 29" H (casters) 36" dx60" w Planner Studio Table, Fixed-Height 29" H (glides) 36" dx60" w Planner Studio Table, Fixed-Height 29" H (glides) 36" dx60" w Planner Studio Table, Fixed-Height 36" H (casters) 36" dx60" w Planner Studio Table, Fixed-Height 36" H (glides) 36" dx60" w Planner Studio Table, Fixed-Height 36" H (glides) 36" dx60" w Planner Studio Table, Fixed-Height 40" H (glides) 36" dx60" w Planner Studio Table, Fixed-Height 40" H (glides) 36" dx60" w Planner Studio Table, Fixed-Height 40" H (glides) 36" dx60" w Planner Studio Table, Fixed-Height 40" H (glides) 36" dx72" w Planner Studio Table, Fixed-Height 40" H (glides) 36" dx72" w Planner Studio Table, Fixed-Height 36" H (casters) 36" dx72" w Planner Studio Table, Fixed-Height 40" H (glides) 36" dx72" w Planner Studio Table, Fixed-Height 40" H (glides) 36" dx72" w Planner Studio Table, Fixed-Height 40" H (glides) 36" dx72" w Planner Studio Table, Fixed-Height 40" H (glides) 34" dx8" w Planner Studio Table, Fixed-Height 40" H (glides) 42" dx48" w Planner Studio Table, Fixed-Height 29" H (glides) 42" dx48" w Planner Studio Table, Fixed-Height 40" H (glides) 42" dx48" w Planner Studio Table, Fixed-Height 40" H (glides) 42" dx48" w Planner Studio Table, Fixed-Height 40" H (glides) 42" dx48" w Planner Studio Table, Fixed-Height 40" H (glides) 42" dx48" w Planner Studio Table, Fixed-Height 40" H (glides) 42" dx48" w Planner Studio Table, Fixed-Height 40" H (glides) 42" dx48" w Planner Studio Table, Fixed-Height 40" H (glides)	174 174 174 174 174 174 174 174 174 174
25201F 25202F 25203F 25204F 25205F 25206F 25207F 25207F 25207F 25210F 25211F 25212F 25212F 25214F 25215F 25214F 25214F 25217F 25221F 25220F 25222F 25222F 25222F 25222F 25222F	36" dx48" w Planner Studio Table, Fixed-Height 29" H (glides) 36" dx48" w Planner Studio Table, Fixed-Height 36" H (casters) 36" dx48" w Planner Studio Table, Fixed-Height 36" H (glides) 36" dx48" w Planner Studio Table, Fixed-Height 40" H (casters) 36" dx48" w Planner Studio Table, Fixed-Height 40" H (glides) 36" dx60" w Planner Studio Table, Fixed-Height 29" H (casters) 36" dx60" w Planner Studio Table, Fixed-Height 29" H (casters) 36" dx60" w Planner Studio Table, Fixed-Height 29" H (glides) 36" dx60" w Planner Studio Table, Fixed-Height 29" H (glides) 36" dx60" w Planner Studio Table, Fixed-Height 36" H (glides) 36" dx60" w Planner Studio Table, Fixed-Height 40" H (glides) 36" dx60" w Planner Studio Table, Fixed-Height 40" H (glides) 36" dx60" w Planner Studio Table, Fixed-Height 40" H (glides) 36" dx60" w Planner Studio Table, Fixed-Height 29" H (casters) 36" dx72" w Planner Studio Table, Fixed-Height 29" H (casters) 36" dx72" w Planner Studio Table, Fixed-Height 29" H (glides) 36" dx72" w Planner Studio Table, Fixed-Height 36" H (glides) 36" dx72" w Planner Studio Table, Fixed-Height 36" H (glides) 36" dx72" w Planner Studio Table, Fixed-Height 40" H (glides) 36" dx72" w Planner Studio Table, Fixed-Height 40" H (glides) 36" dx72" w Planner Studio Table, Fixed-Height 40" H (glides) 42" dx48" w Planner Studio Table, Fixed-Height 40" H (glides) 42" dx48" w Planner Studio Table, Fixed-Height 40" H (glides) 42" dx48" w Planner Studio Table, Fixed-Height 36" H (glides) 42" dx48" w Planner Studio Table, Fixed-Height 36" H (glides) 42" dx48" w Planner Studio Table, Fixed-Height 40" H (casters) 42" dx48" w Planner Studio Table, Fixed-Height 40" H (casters) 42" dx48" w Planner Studio Table, Fixed-Height 40" H (casters) 42" dx48" w Planner Studio Table, Fixed-Height 40" H (glides) 42" dx48" w Planner Studio Table, Fixed-Height 40" H (glides)	174 174 174 174 174 174 174 174 174 174
25201F 25202F 25203F 25204F 25205F 25206F 25207F 25208F 25209F 25209F 25210F 25212F 25212F 25213F 25214F 25214F 25214F 25214F 25214F 25221F 25220F 25222F 25222F 25222F 25224F	36" dx48" w Planner Studio Table, Fixed-Height 29" H (glides) 36" dx48" w Planner Studio Table, Fixed-Height 36" H (casters) 36" dx48" w Planner Studio Table, Fixed-Height 40" H (glides) 36" dx48" w Planner Studio Table, Fixed-Height 40" H (glides) 36" dx48" w Planner Studio Table, Fixed-Height 40" H (glides) 36" dx60" w Planner Studio Table, Fixed-Height 29" H (casters) 36" dx60" w Planner Studio Table, Fixed-Height 29" H (glides) 36" dx60" w Planner Studio Table, Fixed-Height 29" H (glides) 36" dx60" w Planner Studio Table, Fixed-Height 36" H (casters) 36" dx60" w Planner Studio Table, Fixed-Height 36" H (glides) 36" dx60" w Planner Studio Table, Fixed-Height 36" H (glides) 36" dx60" w Planner Studio Table, Fixed-Height 40" H (glides) 36" dx60" w Planner Studio Table, Fixed-Height 40" H (glides) 36" dx60" w Planner Studio Table, Fixed-Height 40" H (glides) 36" dx60" w Planner Studio Table, Fixed-Height 40" H (glides) 36" dx72" w Planner Studio Table, Fixed-Height 40" H (glides) 36" dx72" w Planner Studio Table, Fixed-Height 36" H (casters) 36" dx72" w Planner Studio Table, Fixed-Height 40" H (glides) 36" dx72" w Planner Studio Table, Fixed-Height 40" H (glides) 36" dx72" w Planner Studio Table, Fixed-Height 40" H (glides) 36" dx72" w Planner Studio Table, Fixed-Height 40" H (glides) 34" dx8" w Planner Studio Table, Fixed-Height 40" H (glides) 42" dx48" w Planner Studio Table, Fixed-Height 29" H (glides) 42" dx48" w Planner Studio Table, Fixed-Height 40" H (glides) 42" dx48" w Planner Studio Table, Fixed-Height 40" H (glides) 42" dx48" w Planner Studio Table, Fixed-Height 40" H (glides) 42" dx48" w Planner Studio Table, Fixed-Height 40" H (glides) 42" dx48" w Planner Studio Table, Fixed-Height 40" H (glides) 42" dx48" w Planner Studio Table, Fixed-Height 40" H (glides) 42" dx48" w Planner Studio Table, Fixed-Height 40" H (glides)	174 174 174 174 174 174 174 174 174 174

MODEL	DESCRIPTION	PAGI
25228F	42"dx60"w Planner Studio Table, Fixed-Height 40"h (casters)	174
25229F	42″dx60″w Planner Studio Table, Fixed-Height 40"h (glides)	174
25230F	42"dx72"w Planner Studio Table, Fixed-Height 29"h (casters)	174
25231F	42″dx72″w Planner Studio Table, Fixed-Height 29"h (glides)	174
25232F	42"dx72"w Planner Studio Table, Fixed-Height 36"h (casters)	174
25233F	42″dx72″w Planner Studio Table, Fixed-Height 36"h (glides)	174
25234F	42"dx72"w Planner Studio Table, Fixed-Height 40"h (casters)	174
25235F	42″dx72″w Planner Studio Table, Fixed-Height 40"h (glides)	174
25236F	48"dx48"w Planner Studio Table, Fixed-Height 29"h (casters)	173
25237F	48″dx48″w Planner Studio Table, Fixed-Height 29"h (glides)	173
25238F	48"dx48"w Planner Studio Table, Fixed-Height 36"h (casters)	173
25239F	48″dx48″w Planner Studio Table, Fixed-Height 36"h (glides)	17
25240F	48″dx48″w Planner Studio Table, Fixed-Height 40"h (casters)	173
25241F	48″dx48″w Planner Studio Table, Fixed-Height 40"h (glides)	17
25242F	48"dx60"w Planner Studio Table, Fixed-Height 29"h (casters)	17
25243F	48″dx60″w Planner Studio Table, Fixed-Height 29"h (glides)	17
25244F	48"dx60"w Planner Studio Table, Fixed-Height 36"h (casters)	17
25245F	48″dx60″w Planner Studio Table, Fixed-Height 36"h (glides)	17
25246F	48"dx60"w Planner Studio Table, Fixed-Height 40"h (casters)	17
25247F	48"dx60"w Planner Studio Table, Fixed-Height 40"h (glides)	17
25248F	48"dx72"w Planner Studio Table, Fixed-Height 29"h (casters)	17
25249F	48"dx72"w Planner Studio Table, Fixed-Height 29"h (glides)	17
25250F	48"dx72"w Planner Studio Table, Fixed-Height 36"h (casters)	17
25251F	48"dx72"w Planner Studio Table, Fixed-Height 36"h (glides)	17
25252F	48"dx72"w Planner Studio Table, Fixed-Height 40"h (casters)	17
25253F	48"dx72"w Planner Studio Table, Fixed-Height 40"h (glides)	17
25260	Planner Studio Mobile Whiteboard	18
25270	Studio Single Bench	18
25271	Studio Single Bench	18
25272	Studio Double Bench	18
25273	Studio Double Bench	18
	tudio Accessories	
77244	(x2) 48"w Planner Studio Foot Rest	175, 17
77245	(x2) 60" w Planner Studio Foot Rest	175, 17
77246	(x2) 72" w Planner Studio Foot Rest	175, 17
70004	30"x48" Planner Studio Foot Rest	18
70005	30"x60" Planner Studio Foot Rest	18
70006	30"x72" Planner Studio Foot Rest	18
77250	Second Surface Kit for 48"w - 36"d / 42"d Studio Tables	17
77251	Second Surface Kit for 40 w - 36 d / 42 d Studio Tables	17
77252	Second Surface Kit for 72" w - 36" d / 42" d Studio Tables	17
77253	Second Surface Kit for 48"w - 48"d Studio Tables	17
200		17
	Second Surface Kit for 60"w - 48"d Studio Tables	17
77254	Second Surface Kit for 60"w - 48"d Studio Tables	
77254 77255	Second Surface Kit for 72"w - 48"d Studio Tables	17
77254 77255 77248	Second Surface Kit for 72″w - 48″d Studio Tables Planner Studio Power Module	17 174, 17
77254 77255 77248 77249	Second Surface Kit for 72″w - 48″d Studio Tables Planner Studio Power Module Planner Studio Backpack Hook	17 174, 17
77254 77255 77248 77249 Planner A	Second Surface Kit for 72″w - 48″d Studio Tables Planner Studio Power Module Planner Studio Backpack Hook ctivity Tables – Rectangle	17 174, 17 17
77254 77255 77248 77249 Planner A 25950	Second Surface Kit for 72" w - 48" d Studio Tables Planner Studio Power Module Planner Studio Backpack Hook ctivity Tables — Rectangle 20" dx36" w Rectangle Planner Activity Table	17 174, 17 17
77254 77255 77248 77249 Planner A 25950 25960	Second Surface Kit for 72" w - 48" d Studio Tables Planner Studio Power Module Planner Studio Backpack Hook ctivity Tables – Rectangle 20" dx36" w Rectangle Planner Activity Table 20" dx48" w Rectangle Planner Activity Table	17 174, 17 17 19 ⁻ 19 ⁻
77254 77255 77248 77249 Planner A 25950 25960 25970	Second Surface Kit for 72" w - 48" d Studio Tables Planner Studio Power Module Planner Studio Backpack Hook ctivity Tables – Rectangle 20" dx36" w Rectangle Planner Activity Table 20" dx48" w Rectangle Planner Activity Table 20" dx60" w Rectangle Planner Activity Table	17 174, 17 174, 17 17 19 ⁻ 19 ⁻ 19 ⁻
77254 77255 77248 77249 Planner A 25950 25960 25970 25980	Second Surface Kit for 72" w - 48" d Studio Tables Planner Studio Power Module Planner Studio Backpack Hook ctivity Tables – Rectangle 20" dx36" w Rectangle Planner Activity Table 20" dx48" w Rectangle Planner Activity Table 20" dx60" w Rectangle Planner Activity Table 20" dx72" w Rectangle Planner Activity Table	174, 17 174, 17 17 17 19 19 19 19
77254 77255 77248 77249 Planner A 25950 25960 25970 25980 25980	Second Surface Kit for 72" w - 48" d Studio Tables Planner Studio Power Module Planner Studio Backpack Hook ctivity Tables – Rectangle 20" dx36" w Rectangle Planner Activity Table 20" dx48" w Rectangle Planner Activity Table 20" dx60" w Rectangle Planner Activity Table 20" dx72" w Rectangle Planner Activity Table 20" dx90" w Rectangle Planner Activity Table	17 174, 17 17 19 19 19 19 19 19
77254 77255 77248 77249 Planner A 25950 25960 25970 25980 25990 25990	Second Surface Kit for 72" w - 48" d Studio Tables Planner Studio Power Module Planner Studio Backpack Hook ctivity Tables — Rectangle 20" dx36" w Rectangle Planner Activity Table 20" dx48" w Rectangle Planner Activity Table 20" dx60" w Rectangle Planner Activity Table 20" dx72" w Rectangle Planner Activity Table 20" dx90" w Rectangle Planner Activity Table 20" dx90" w Rectangle Planner Activity Table	177 174, 17 179 19 19 19 19 19 19 19
77254 77255 77248 77249 Planner A 25950 25960 25970 25980 25980 25980 25980 25980	Second Surface Kit for 72" w - 48" d Studio Tables Planner Studio Power Module Planner Studio Backpack Hook ctivity Tables — Rectangle 20" dx36" w Rectangle Planner Activity Table 20" dx48" w Rectangle Planner Activity Table 20" dx60" w Rectangle Planner Activity Table 20" dx72" w Rectangle Planner Activity Table 20" dx90" w Rectangle Planner Activity Table 20" dx90" w Rectangle Planner Activity Table 24" dx36" w Rectangle Planner Activity Table 24" dx48" w Rectangle Planner Activity Table	177 174, 17 179 199 199 199 199 199 199 199
77254 77248 77248 Planner A 25950 25960 25970 25980 25980 25800 25810	Second Surface Kit for 72" w - 48" d Studio Tables Planner Studio Power Module Planner Studio Backpack Hook ctivity Tables – Rectangle 20" dx36" w Rectangle Planner Activity Table 20" dx48" w Rectangle Planner Activity Table 20" dx60" w Rectangle Planner Activity Table 20" dx60" w Rectangle Planner Activity Table 20" dx72" w Rectangle Planner Activity Table 20" dx90" w Rectangle Planner Activity Table 24" dx36" w Rectangle Planner Activity Table 24" dx48" w Rectangle Planner Activity Table 24" dx60" w Rectangle Planner Activity Table	17 174, 17 17 19 19 19 19 19 19 19 19 19 19
77254 77248 77248 Planner A 25950 25960 25970 25980 25800 25800 25810 25820 25820 25820	Second Surface Kit for 72" w - 48" d Studio Tables Planner Studio Power Module Planner Studio Backpack Hook ctivity Tables – Rectangle 20" dx36" w Rectangle Planner Activity Table 20" dx48" w Rectangle Planner Activity Table 20" dx60" w Rectangle Planner Activity Table 20" dx72" w Rectangle Planner Activity Table 20" dx90" w Rectangle Planner Activity Table 20" dx90" w Rectangle Planner Activity Table 24" dx36" w Rectangle Planner Activity Table 24" dx48" w Rectangle Planner Activity Table 24" dx60" w Rectangle Planner Activity Table 24" dx72" w Rectangle Planner Activity Table	17 174, 17 17 19 19 19 19 19 19 19 19 19 19
77254 77248 77248 Planner A 25950 25960 25970 25980 25980 25800 25810	Second Surface Kit for 72" w - 48" d Studio Tables Planner Studio Power Module Planner Studio Backpack Hook ctivity Tables – Rectangle 20" dx36" w Rectangle Planner Activity Table 20" dx48" w Rectangle Planner Activity Table 20" dx60" w Rectangle Planner Activity Table 20" dx60" w Rectangle Planner Activity Table 20" dx72" w Rectangle Planner Activity Table 20" dx90" w Rectangle Planner Activity Table 24" dx36" w Rectangle Planner Activity Table 24" dx48" w Rectangle Planner Activity Table 24" dx60" w Rectangle Planner Activity Table	17 174, 17 17 19 19 19 19 19 19 19 19 19 19

MODEL	DESCRIPTION	PA
25520	30"dx60"w Rectangle Planner Activity Table	
25521	30"dx60"w Planner Activity Butcher Block Table	
25530	30"dx72"w Rectangle Planner Activity Table	
25540	30"dx90"w Rectangle Planner Activity Table	
25550	36"dx48"w Rectangle Planner Activity Table	
25560	36"dx60"w Rectangle Planner Activity Table	
25570	36"dx72"w Rectangle Planner Activity Table	
25580	36"dx90"w Rectangle Planner Activity Table	
25700	42"dx60"w Rectangle Planner Activity Table	
25710	42"dx72"w Rectangle Planner Activity Table	
25590	42"dx90"w Rectangle Planner Activity Table	
25720	48" dx60" w Rectangle Planner Activity Table	
25730 25740	48"dx72"w Rectangle Planner Activity Table	
17500	48"dx90"w Rectangle Planner Activity Table	
	Planner Activity Table High Leg Inserts (4 pack) c tivity Tables	
25600	30"dx60"w Trapezoid Planner Activity Table	
25610	48"dx48"w Square Planner Activity Table	
25620	42"dia. Round Planner Activity Table	
25630	48"dia. Round Planner Activity Table	
25640	60"dia. Round Planner Activity Table	
25645	60"dia. Flower Planner Activity Table	
25650	36"dx72"w Half Moon Planner Activity Table	
25660	36"dx72"w Contour Planner Activity Table	
25665	48"dx72"w Kidney Planner Activity Table	
Single Ped	estal Cascade® Teacher Desk	
26140	SP Cascade Teacher Desk, BBF Right Hand, P-TOP LEFT	
26141	SP Cascade Teacher Desk, BBF Left Hand, P-TOP RIGHT	
26150	SP Cascade Teacher Desk w/six 3" totes (LH)	
26151	SP Cascade Teacher Desk w/six 3" totes (RH)	
26152	SP Cascade Teacher Desk w/six 3" totes (LH) w/door	
26153	SP Cascade Teacher Desk w/six 3" totes (RH) w/door	
26154	SP Cascade Teacher Desk w/two 3" & 1x12" tote (LH)	
26155	SP Cascade Teacher Desk w/two 3" & 1x12" tote (RH)	
26156	SP Cascade Teacher Desk w/two 3" & 1x12" tote w/door	
26157	SP Cascade Teacher Desk w/two 3" & 1x12" tote w/door	
26158	SP Cascade Teacher Desk BBF Ped (LH)	
26159	SP Cascade Teacher Desk BBF Ped (RH)	
	let Cascade Teacher Desk	
26160	SB Teacher Desk BBF (LH)	
26161	SB Teacher Desk BBF (RH)	
26162	SB Teacher Desk w/two 3" totes & one 12" tote (LH)	
26163	SB Teacher Desk w/two 3" totes & one 12" tote (RH)	
26164	SB Teacher Desk w/two 3" totes & one 12" tote (LH) w/Door	
26165	SB Teacher Desk w/two 3" totes & one 12" tote (RH) w/Door	
26166	SB Cascade Teacher Desk w/six 3" totes (LH)	
26167 26168	SB Cascade Teacher Desk w/six totes (RH)	
26168	SB Cascade Teacher Desk w/six totes (LH) w/Door SB Cascade Teacher Desk w/six totes (RH) w/Door	
	destal Cascade Teacher Desk	
26170	DP Teacher Desk w/twelve 3" totes	
26170	DP Teacher Desk w/four 3" & two 12" tote	
26172	DP Teacher Desk w/su 3 " totes & BBF Ped	
26172	DP Teacher Desk w/sw 3" & one 12" tote & BBF Ped	
26173	DP Teacher Desk w/twols a cone 12 tote a DD red	
26175	DP Teacher Desk w/four 3" & two 12" totes w/door	
26176	DP Teacher Desk w/six 3" totes & BBF Ped w/door	
26177	DP Teacher Desk w/two 3" & one 12" tote & BBF Ped w/door	
26178	DP Cascade Teacher Desk w/two BBF Peds	
26188	DP Cascade Teacher Desk w/FF & BBF	

	MODEL	DESCRIPTION	PA
	Double Bull	let Cascade Teacher Desk	
_	26179	DP Cascade Teacher Desk w/two 3" & one 12" & BBF	
	26180	DP Cascade Teacher Desk w/two BBF	
	26181	DP Teacher Desk w/two 3" totes, one 12" tote w/door & BBF	
	26182	DP Cascade Teacher Desk w/twelve 3"	
	26183	DP Cascade Teacher Desk w/twelve 3" w/door	
	26184	DP Cascade Teacher Desk w/four 3" & two 12"	
	26185	DP Cascade Teacher Desk w/four 3" and two 12" w/door	
	26186	DP Cascade Teacher Desk w/six 3" & BBF	
	26187	DP Cascade Teacher Desk w/six 3" & BBF w/door	
	26194	DP Cascade Teacher Desk w/one FF & one BBF	
	Cascade Te	acher Desk Accessories	
-	19195	Cascade Drawer Ped w/top & six 3" totes	259,
	19196	Cascade Drawer Ped w/top & two 3" & one 12" tote	259,
	19197	Cascade Drawer Ped w/door & top six 3" totes	259,
	19198	Cascade Drawer Ped w/door & top \$10 to tes Cascade Drawer Ped w/door & top & two 3", one 12" tote	259,
	19199	Cascade Box/Box/File Pedestal	259,
	19201	Cascade File/File Pedestal	259,
	SIT + STAN	-	
-	Sit + Stand		
	26552V	Sit + Stand Lectern, 20"x23.5" Rectangle (30"-45"h)	
	26553V	Sit + Stand Lectern, 21"x30" Oblong Top (30"-45"h)	
_	Sit + Stand	Student Desks	
	26547V	Sit + Stand Desk, 20"x23.5" Rectangle (26"-41.5"h)	
	26548V	Sit + Stand Desk, 21"x30" Collaborative (26"-41.5"h)	
	26549V	Sit + Stand Desk, 20"x27" Rectangle (26"-41.5"h)	
	Sit + Stand	Student Desk Accessories	
	76517	Sit + Stand Privacy Screen / Modesty Panel	
	76518	Sit + Stand Technology Basket	
	Groove™ Se	ating	
	33847	14" Groove Stack Chair - B Shell	
	33848	16" Groove Stack Chair - B Shell	
	33849	18" Groove Stack Chair - A Shell	
	33854	16" Groove Mobile Stack Chair - B Shell, on casters	
	33855	18" Groove Mobile Stack Chair - A Shell, on casters	
	33889	24" Groove Fixed-Height Stool - A Shell	
	33891	30" Groove Fixed-Height Stool - A Shell	
	55071	So Gloove Hxed-Height Stool - A Shell	
	33840	Groove Adjustable Chair - A Shell w/casters	
	33841	Groove Adjustable Chair - A Shell w/glides	
	33842	Groove Adjustable Stool - A Shell w/casters	
	33843	Groove Adjustable Stool - A Shell w/glides	
	33879	18" Groove Cantilever Chair - A Shell	
	Theorem™ S	Seating	
	44849	18" Theorem Stack Chair - A Shell	
	44819	18" Theorem Stack Chair - A Shell w/arms	
	44855	18" Theorem Mobile Stack Chair - A Shell, on casters	
	44815	18" Theorem Mobile Stack Chair - A Shell, on casters w/arms	
	44840	Theorem Adjustable Chair - A Shell w/casters	
	44841	Theorem Adjustable Chair - A Shell w/glides	
	44842	Theorem Adjustable Stool - A Shell w/casters	
	44843	Theorem Adjustable Stool - A Shell w/qlides	
	44843 44879	18" Theorem Cantilever Chair - A Shell	
	44820	18" Theorem Rod Frame Chair	
	44891	30" Theorem Rod Frame Stool, Fixed-Height	
_		& Ottoman	106
	55000	Soft Rocker	
	55001	26" Ottoman	
_	Elemental ®	Activity Tables	106
	ELSPRK	59.25"dx67"w Elemental Sprocket, 6 Legs	
	EL5S48	48"dia. Elemental 5-Star, 5 Legs, (K-5)	

MODEL	DESCRIPTION	PAGE
EL5S60	60"dia. Elemental 5-Star, 5 Legs	127
EL6S60	60" dia. Elemental 6-Star, 6 Legs	127
ELENTR	30"dx60"w Elemental Engage Trapezoid, 4 Legs	127
ELYNYG	64"dx54"w Elemental Yin Yang, 4 Legs	128
ELMOON	60"dx41"w Elemental Moon, 4 Legs	128
EL36ER	30"dx60"w Elemental Engage Rectangle, 4 Legs	129
EL37ER	30"dx72"w Elemental Engage Rectangle, 4 Legs	129
EL42ES	42"dx42"w Elemental Engage Square, 4 Legs	129
EL48ES	48"dx48"w Elemental Engage Square, 4 Legs	129
EL60CR	30"dx60"w Elemental Crescent, 5 Legs (seats 3)	130
EL72CR	36"dx72"w Elemental Crescent, 5 Legs (seats 4)	130
EL60SG	60" Elemental Squiggle Table, 4 Legs	131
EL72SG	72" Elemental Squiggle Table, 4 Legs	131
EL2436	24"dx36"w Elemental Rectangle, 4 Legs	132
EL2448	24"dx48"w Elemental Rectangle, 4 Legs	132
EL2460	24"dx60"w Elemental Rectangle, 4 Legs	132
EL2472	24"dx72"w Elemental Rectangle, 4 Legs	132
EL3048	30"dx48"w Elemental Rectangle, 4 Legs	132
EL3060	30"dx60"w Elemental Rectangle, 4 Legs	132
EL3072	30"dx72"w Elemental Rectangle, 4 Legs	132
EL3636	36"dx36"w Elemental Square, 4 Legs	133
EL4242	42"dx42"w Elemental Square, 4 Legs	133
EL4848	48"dx48"w Elemental Square, 4 Legs	133
EL60TR	30"dx60"w Elemental Trapezoid, 4 Legs	133
EL4872	48"dx72"w Elemental Kidney Table, 4 Legs	135
EL42RD	42"dia. Elemental Round, 4 Legs	135
EL48RD	48"dia. Elemental Round, 4 Legs	135
ELHAMO EL48CL	36"dx72"w Elemental Half Moon, 4 Legs 48"dia. Elemental Clover, 4 Legs	134 134
Elemental O	Caster Options Caster Packs, for 4 Leg Tables	
17576	3" Dual-Wheel Casters, set of 4, locking (BLACK)	141
17577 PLT	3" Dual-Wheel Casters, set of 4, locking (PLATINUM)	141
17577 CGR	3" Dual-Wheel Casters, set of 4, locking (CHARCOAL)	141
17577 ORG	3" Dual-Wheel Casters, set of 4, locking (ORANGE)	141
17577 CER	3" Dual-Wheel Casters, set of 4, locking (CERULEAN)	141
17577 APL	3" Dual-Wheel Casters, set of 4, locking (APPLE)	141
5 Quantity	Caster Packs, for 5 Leg Tables	
17578 BLA	3" Dual-Wheel Casters, set of 5, locking (BLACK)	108, 141
17578 PLT	3" Dual-Wheel Casters, set of 5, locking (PLATINUM)	141
17578 CGR	3" Dual-Wheel Casters, set of 5, locking (CHARCOAL)	141
17578 ORG	3" Dual-Wheel Casters, set of 5, locking (ORANGE)	141
17578 CER	3" Dual-Wheel Casters, set of 5, locking (CERULEAN)	141
17578 APL	3" Dual-Wheel Casters, set of 5, locking (APPLE)	141
	Caster Packs, for 6 Leg Tables	
17599 BLA	3" Dual-Wheel Casters, set of 6, locking (BLACK)	141
17599 PLT	3" Dual-Wheel Casters, set of 6, locking (PLATINUM)	141
17599 CGR	3" Dual-Wheel Casters, set of 6, locking (CHARCOAL)	141
17599 ORG	3" Dual-Wheel Casters, set of 6, locking (ORANGE)	141
17599 CER	3" Dual-Wheel Casters, set of 6, locking (CERULEAN)	141
17599 APL	3" Dual-Wheel Casters, set of 6, locking (APPLE)	141
	Vest & Fold Tables	120-123
NL2448EF	24" dx48" w Elemental Nest & Fold Table (FIXED-HEIGHT)	138
NL2460EF	24" dx60" w Elemental Nest & Fold Table (FIXED-HEIGHT)	138
NL2472EF	24" dx72" w Elemental Nest & Fold Table (FIXED-HEIGHT)	138
NL3048EF	30" dx48" w Elemental Nest & Fold Table (FIXED-HEIGHT)	138
NL3060EF	30"dx60"w Elemental Nest & Fold Table (FIXED-HEIGHT)	138
NL3072EF	30"dx72"w Elemental Nest & Fold Table (FIXED-HEIGHT)	138
NL2448EJ	24"dx48"w Elemental Nest & Fold Table (ADJ, HEIGHT)	138
NL2460EJ	24"dx60"w Elemental Nest & Fold Table (ADJ. HEIGHT)	138

MODEL	DESCRIPTION	PAGE
NL2472EJ	24"dx72"w Elemental Nest & Fold Table (ADJ. HEIGHT)	138
NL3048EJ	30"dx48"w Elemental Nest & Fold Table (ADJ. HEIGHT)	138
NL3060EJ	30"dx60"w Elemental Nest & Fold Table (ADJ. HEIGHT)	138
NL3072EJ	30"dx72"w Elemental Nest & Fold Table (ADJ. HEIGHT)	138
UXL® Nest &	& Fold Tables	150-153
FL2448	24″dx48″w UXL Nest & Fold Table	150
FL2460	24″dx60″w UXL Nest & Fold Table	150
FL2472	24″dx72″w UXL Nest & Fold Table	150
FL3048	30″dx48″w UXL Nest & Fold Table	150
FL3060	30″dx60″w UXL Nest & Fold Table	150
FL3072	30″dx72″w UXL Nest & Fold Table	150
FL48HR	48″ UXL Nest & Fold Table, Half Round Table	150
FL60HR	60" UXL Nest & Fold Table, Half Round Table	150
AL2448	24"dx48"w UXL Adj. Nest & Fold Table	153
AL2460	24"dx60"w UXL Adj. Nest & Fold Table	153
AL2472	24"dx72"w UXL Adj. Nest & Fold Table	153
AL3048	30"dx48"w UXL Adj. Nest & Fold Table	153
AL3060	30"dx60"w UXL Adj. Nest & Fold Table	153
AL3072	30"dx72"w UXL Adj. Nest & Fold Table	153
AL48HR	26.5"dx48"w UXL Adj. Nest & Fold Table, Half Round Table	153
AL60HR	30.25"dx60"w UXL Adj. Nest & Fold Table, Half Round Table	153
CASCADE®	-	
	ni-Case w/Casters	
111000000P	Open w/shelves	232
121000000P	Door w/shelves	232
111V00000P	Open w/shelves & riser	232
121V00000P	Door w/shelves & riser	232
111L00000P	Open w/shelves & lectern	232
121L00000P	Door w/shelves & lectern	232
110005000P	Open w/five 3" EW totes	232
120005000P	Door w/five 3" EW totes	232
110V05000P	Open w/five 3" EW totes & riser	232
120V05000P	Door w/five 3" EW totes & riser	232
110L05000P	Open w/five 3" EW totes & lectern	232
120L05000P	Door w/five 3" EW totes & lectern	232
110003010P	Open w/three 3" & one 6" EW tote	232
120003010P	Door w/three 3" & one 6" EW tote	232
110V03010P	Open w/three 3" & one 6" EW tote & riser	232
120V03010P	Door w/three 3" & one 6" EW tote & riser	232
110L03010P	Open w/three 3" & one 6" EW tote & lectern	232
120L03010P	Door w/three 3" & one 6" EW tote & lectern	232
110005000H	Open w/five 3" EW totes + Peg Board End Panels	235
Cascade Mi	d-Case w/Casters	
211000000P	Open w/shelves	232
221000000P	Doors w/shelves	232
211V00000P	Open w/shelves & riser	232
221V00000P	Doors w/shelves & riser	232
211L00000P	Open w/shelves & lectern	232
221L00000P	Doors w/shelves & lectern	232
210010000P	Open w/ten 3" totes	232
220010000P	Doors w/ten 3" totes	232
210V10000P	Open w/ten 3" totes & riser	232
220V10000P	Doors w/ten 3" totes & riser	232
210L10000P	Open w/ten 3" totes & lectern	232
220L10000P	Doors w/ten 3" totes & lectern	232
210006020P	Open w/six 3" & two 6" totes	232
220006020P	Doors w/six 3" & two 6" totes	232
210V06020P	Open w/six 3" & two 6" totes & riser	232
220V06020P	Doors w/six 3" & two 6" totes & riser	232
210L06020P	Open w/six 3" & two 6" totes & lectern	232

MODEL	DESCRIPTION
220L06020P	Doors w/six 3" & two 6" totes & lectern
211T00000P	Spiral Noteboard Open w/shelves
221T00000P	Spiral Noteboard Doors w/shelves
210T10000P	Spiral Noteboard Open w/ten 3" SW totes
220T10000P	Spiral Noteboard Doors w/ten 3" SW totes
210T06020P	Spiral Noteboard Open w/six 3" & two 6" SW totes
220T06020P	Spiral Noteboard Doors w/six 3" & two 6" SW totes
210010000H	Open w/ten 3" SW totes + Peg Board End Panels
Cascade Me	ega-Case w/Casters
311000000P	Open w/shelves
32100000P	Doors w/shelves
311100000P	Open w/shelves & riser
321100000P	Doors w/shelves & riser
311J00000P	Open w/shelves & lectern
321J00000P	Doors w/shelves & lectern
310015000P	Open w/fifteen 3" totes
320015000P	Doors w/fifteen 3" totes
310115000P	Open w/fifteen 3" totes & riser
320115000P	Doors w/fifteen 3" totes & riser
310J15000P	Open w/fifteen 3" totes & lectern
320J15000P	Doors w/fifteen 3" totes & lectern
310009030P	Open w/nine 3" & three 6" totes
320009030P 310109030P	Doors w/nine 3" & three 6" totes Open w/nine 3" & three 6" totes & riser
320109030P	Doors w/nine 3" & three 6" totes & riser
310J09030P	Open w/nine 3" & three 6" totes & lectern
320J09030P	Doors w/nine 3" & three 6" totes & lectern
A10006020P	Open w/six 3" & two 6" EW totes
A20006020P	Doors w/six 3" & two 6" EW totes
A10106020P	Open w/six 3" & two 6" EW totes & riser
A20106020P	Doors w/six 3" & two 6" EW totes & riser
A10J06020P	Open w/six 3" & two 6" EW totes & lectern
A20J06020P	Doors w/six 3" & two 6" EW totes & lectern
A10010000P	Open w/ten 3" EW totes
A20010000P	Doors w/ten 3" EW totes
A10110000P	Open w/ten 3" EW totes & riser
A20110000P	Doors w/ten 3" EW totes & riser
A10J10000P	Open w/ten 3" EW totes & lectern
A20J10000P	Doors w/ten 3" EW totes & lectern
310015000H	Open w/fifteen 3" SW totes + Peg Board End Panels
	ini-Cabinet w/Casters
411000000P	Open w/shelves
42100000P	Door w/shelves
411V00000P	Open w/shelves & riser
421V00000P	Door w/shelves & riser
411L00000P	Open w/shelves & lectern
410008000P 420008000P	Open w/eight 3" EW totes Door w/eight 3" EW totes
420008000F	Open w/eight 3" EW totes & riser
420V08000P	Door w/eight 3" EW totes & riser
410004020P	Open w/four 3" & two 6" EW tote
420004020P	Door w/four 3" & two 6" EW tote
410V04020P	Open w/four 3" & two 6" EW tote & riser
420V04020P	Door w/four 3" & two 6" EW tote & riser
410000040P	Open w/four 6" EW tote
420000040P	Door w/four 6" EW tote
410V00040P	Open w/four 6" EW tote & riser
420V00040P	Door w/four 6" EW tote & riser
410008000H	Open w/eight 3" EW totes + Peg Board End Panels

PAGE	MODEL	DESCRIPTION	PAGE
232	Cascade M	id-Cabinet w/Casters	
245	511000000P	Open w/shelves	236
245	52100000P	Doors w/shelves	236
245	511V00000P	Open w/shelves & riser	236
245	521V00000P	Doors w/shelves & riser	236
245	511L00000P	Open w/shelves & lectern	236
245	510016000P	Open w/sixteen 3" totes	236
247	520016000P	Doors w/sixteen 3" totes	236
	510V16000P	Open w/sixteen 3" totes & riser	236
233	520V16000P	Doors w/sixteen 3" totes & riser	236
233	510008040P	Open w/eight 3" 4x6" tote	236
233	520008040P	Doors w/eight 3" 4x6" tote	236
233	510V08040P	Open w/eight 3" 4x6" tote & riser	236
233	520V08040P	Doors w/eight 3" 4x6" tote & riser	236
233	51000080P	Open w/eight 6" totes	236
233	52000080P	Doors w/eight 6" totes	236
233	510V00080P	Open w/eight 6" totes & riser	236
233	520V00080P	Doors w/eight 6" totes & riser	236
233	510016000H	Open w/sixteen 3" SW totes + Peg Board End Panels	247
233	Cascade M	ega-Cabinet w/Casters	
233	B11000000P	Open w/shelves	237
233	B11W00000P	Open w/sheves + Whiteboard back	237, 244
233	B2100000P	Doors w/shelves	237
233	B21W00000P	Doors w/shelves + Whiteboard back	237, 224
233	B11100000P	Open w/shelves & riser	237
233	B21100000P	Doors w/shelves & riser	237
233	611J00000P	Open w/shelves & lectern	237
233	610024000P	Open w/twenty-four 3" totes	237
233	620024000P	Doors w/twenty-four 3" totes	237
233	610124000P	Open w/twenty-four 3" totes & riser	237
233	620124000P	Doors w/twenty-four 3" totes & riser	237
233	610012060P	Open w/twelve 3" & six 6" totes	237
233	620012060P	Doors w/twelve 3" & six 6" totes	237
233	610112060P	Open w/twelve 3" & six 6" totes & riser	237
233	620112060P	Doors w/twelve 3" & six 6" totes & riser	237
233	B10016000P	Open w/sixteen 3" EW totes	237
233	B20016000P	Doors w/sixteen 3" EW totes	237
233	B10116000P	Open w/sixteen 3" EW totes & riser	237
233	B20116000P	Doors w/sixteen 3" EW totes & riser	237
247	B10000080P	Open w/eight 6" EW totes	237
	B20000080P	Doors w/eight 6" EW totes	237
236	B10100080P	Open w/eight 6" EW totes & riser	237
236	B20100080P	Doors w/eight 6" EW totes & riser	237
236	B10008040P	Open w/eight 3" & four 6" EW totes	237
236	B20008040P	Doors w/eight 3" & four 6" EW totes	237
236	B10108040P	Open w/eight 3" & four 6" EW totes & riser	237
236	B20108040P	Doors w/eight 3" & four 6" EW totes & riser	237
236	610024000H	Open w/twenty-four 3" SW totes + Peg Board End Panels	247
236	61200800P	Open w/two shelves & eight 3″ SW totes	246
236	62200800P	Doors w/two shelves & eight 3" SW totes	246
236	Cascade® N	Iini-Tower w/Casters	
236	71100000P	Open w/shelves	240
236	72100000P	Door w/shelves	240
236	710012000P	Open w/twelve 3" EW totes	240
236	720012000P	Door w/twelve 3" EW totes	240
236	710003050P	Open w/three 3" & five 6" EW totes	240
236	720003050P	Door w/three 3" & five 6" EW totes	240
236	71000060P	Open w/six 6" EW totes	240
247	72000060P	Door w/six 6" EW totes	240

MODEL	DESCRIPTION	PAGE
710012000H	Open w/twelve 3" EW totes + Peg Board End Panels	247
Cascade Mi	d-Tower w/Casters	
811000000P	Open w/shelves	240
821000000P	Doors w/shelves	240
810024000P	Open w/twenty-four 3" totes	240
820024000P	Doors w/twenty-four 3" totes	240
810006062P	Open w/six 3" & six 6" & two 12" totes	240
820006062P	Doors w/six 3" & six 6" & two 12" totes	240
810000120P	Open w/twelve 6" totes	240
820000120P	Doors w/twelve 6" totes	240
810024000H Cascade Me	Open w/twenty-four 3" SW totes + Peg Board End Panels ega-Tower w/Casters	247
911000000P	Open w/shelves	240
911W00000P	Open w/shelves + Whiteboard Back	240, 242
921000000P	Doors w/shelves	240
921W00000P	Doors w/shelves + Whiteboard Back	240, 242
910036000P	Open w/thirty-six 3" totes	240
920036000P	Doors w/thirty-six 3" totes	240
910009150P	Open w/nine 3" & fifteen 6" totes	240
920009150P	Doors w/nine 3" & fifteen 6" totes	240
910009093P	Open w/nine 3" & nine 6" & three 12" totes	240
920009093P	Doors w/nine 3" & nine 6"& three 12" totes	240
C10024000P	Open w/twenty-four 3" EW totes	240
C20024000P	Doors w/twenty-four 3" EW totes	240
C10014060P	Open w/fourteen 3" & six 6" EW totes	240
C20014060P	Doors w/fourteen 3" & six 6" EW totes	240
910036000H	Open w/thirty-six 3" SW totes + Peg Board End Panels	247
91201200P	Open w/three shelves & twelve 3" SW totes	244
92201200P	Doors w/three shelves & twelve 3" SW totes	244
Cascade Tea	acher Wardrobe (Mega-Tower) w/Casters	
R10024000P	Open w/twenty-four 3" SW totes	240
R20024000P	Doors w/twenty-four 3" SW totes	240
R10000120P	Open w/twelve 6" SW totes	240
R20000120P	Doors w/twelve 6" SW totes	240
R10006062P	Open w/six 3" & six 6" & two 12" SW totes	240
R20006062P	Doors w/six 3" & six 6" & two 12" SW totes	240
Cascade AV	Carts	
W21100000P	Cascade Mid-Case AV Presentation Cart	251
V21100000P	Cascade Mega-Case AV Presentation Cart	251
V21P00000P	Cascade Mega-Case Makercart w/Rod	250
	bbies w/Casters	
D11000000P	Mega Case Open w/6 cubbies	248
D21000000P	Mega Case Doors w/6 cubbies	248
E11000000P	Mega Cabinet Open w/9 cubbies	248
E21000000P	Mega Cabinet Doors w/9 cubbies	248
F11000000P	Mega Tower Open w/12 cubbies	248
F2100000P	Mega Tower Doors w/12 cubbies	248
	bbies w/Glides	
D3100000P	Mega Case Open w/6 cubbies	248
D4100000P	Mega Case Door w/6 cubbies	248
E3100000P	Mega Cabinet Open w/9 cubbies	248
E4100000P	Mega Cabinet Door w/9 cubbies	248
F31000000P	Mega Tower Open w/12 cubbies	248
F4100000P	Mega Tower Door w/12 cubbies	248
	vo-Sided Whiteboard Units w/casters	
	Two-Sided Whiteboard Unit, w/thirty 3" EW totes	245
	Two-Sided Whiteboard Unit, w/fourteen 6" EW totes	245
Cascade Ma		0.15
25300	Cascade Maker Table, 48x48, x30 SW totes	242

MODEL	DESCRIPTION		PAGE		
25301	Cascade Maker Table, 48x48, x30 SW totes w/doors		242		
25302	Cascade Maker Table, 48x48, shelves		242		
25303	Cascade Maker Table, 48x48, shelves w/doors		242		
25304	Cascade Maker Table, 48x48, x15 SW totes & shelves		242		
25305	Cascade Maker Table, 48x48, x15 SW totes & shelves	, w/doors	242		
Cascade Nomad Cart					
21900	Cascade Nomad Library Cart		246		
Cascade Accessories					
17670 PLT	Optional Laptop Shelf for Cascade		253		
Add "W"	Whiteboard Back for Mega-Tower & Mega-Cabinet		242		
30925	SW Housing w/tote	144, 164, 16	69, 253		
30926	EW Housing w/tote	144, 16	69, 253		
66013	Interchange SW Tote Tray w/housing	8	35, 253		
66014	Interchange SW Housing only	8	35, 253		
30927	SW housing only		253		
30928	EW housing only		253		
66002	SW Quad Depth Tote Clear		253		
66010	EW Single Depth Tote Clear		253		
66011	EW Double Depth Tote Clear		253		
66020	SW Tote Lid		253		
66021	EW Tote Lid		253		
66030	Plastic Label Cover		253		
Power Options					
017086 SLV	Flat Surface, 2 Power, 4 USB, silver	184, 10	04, 252		
017093 SLV	Flat Surface, 4 Power, silver	184, 10	04, 252		
017091 SLV	Retractable Surface, 2 Power, silver	184, 10	04, 252		
017085 SLV	Retractable Surface, 2 Power, 4 USB, silver	184, 10	04, 252		
017092 SLV	Retractable Surface, 4 Power, silver	184, 10	04, 252		
017097 SLV	Flat Round, 2 Power	184, 10	04, 252		
017098 SLV	Flat Round, 1 Power, one 2 Port USB	184, 10	04, 252		
017078 BLA	Soft Touch Power Dome, 3 Power	184, 10	04, 252		
017079 BLA	Soft Touch Power Dome, 2 Power, 2 Port USB	184, 10	04, 252		
17081	6 Outlet Electric Strip w/Surge		201		
17084	10 Outlet Electric Strip w/Surge		201		
17107	4-Plug Power Socket, Clamp On		202		

Customer Service, Ordering, Terms and Freight.

PURCHASE ORDERS

Be sure to include: **1.** Quantity **2.** Model Number **3.** Description **4.** Color choice (top, edge, frame color for tables, and shell and frame color for chairs) **5.** Price for each item, including quote number.

Smith System accepts orders via: - email: smithfax@smithsystem.com - fax: 972.398.4051

Cancellation or modification of orders must be submitted to Smith System in writing. In some cases a cancellation fee may be charged if raw materials, work in progress or special products are involved. All tops are made to order.

PRICES

All prices shown are ex works; Carrollton (zip code 75006), Texas. Prices are subject to change without notice. Freight charges for shipments are prepaid and added to the invoice.

For delivered pricing or delivered and installed pricing, Smith System produces a price book based on shipping zone.

TERMS

Invoice terms for credit accounts are NET 30 days. Orders are invoiced on day of shipment. New customers and international customers are cash in advance.

Smith System accepts school purchase orders and credit cards. Credit cards are accepted for first order only at standard discount. Smith System accepts Visa, MasterCard or American Express.

QUICK SHIP/SHIPPING LEAD TIMES

All furniture is made to order and part of the Quick Ship program. Quick Ship items are designated in the catalog with Quick Ship. There are 14 Quick Ship laminate colors and 20 bumper edge colors. Frame color availability is specified on the catalog page. Quick Ship lead time for 20 bumper edge tables and 40 chairs is 5 business days, though this may extend during the busy summer season. Please call for specific availability. If the product components are in stock, they will ship as soon as possible. Non-Quick Ship lead time is 8 to 12 weeks from the time of your order. Call Smith System with questions.

Shipping date is confirmed upon receipt of order. Every attempt will be made to meet that shipping date. However, it is subject to change without prior notification. Smith System reserves the right to discontinue products and change product specifications and prices. We do not pay for split shipments.

DELIVERY

Shipments are sent prepaid with charges added to the invoice. Product shipping weights are for product only. LTL shipments are sent on pallets. Pallet weights will be added to total weight for LTL shipments. Standard LTL shipments do not include inside delivery. Inside delivery is available. Inside delivery requests need to be on the order and appropriate freight charges will be added. Some products can ship UPS. For orders that ship UPS, inside delivery is included in freight charges. Smith System will determine the mode, method and carrier which meet the best delivery criteria.

FREIGHT

Do not refuse freight because of damage or shortage. All merchandise is packed to comply with carrier requirements. For your protection all shipments should be carefully inspected by the consignee before acceptance. The delivering carrier should be requested to record on the delivery receipt any damage to goods or cartons at time of delivery. Also, any shortages should be noted on the delivery receipt. If further damage is found after delivery, immediate inspection by the delivering carrier must be requested. The delivering carrier must be notified at



once of concealed damage. All cartons and merchandise must be held for inspection. Carrier liability ceases after 15 days.

Smith System will assist customers at all times to obtain claim settlement, but the consignee must take the necessary steps to obtain the proof of loss and damages. If customer selects freight carrier, customer is responsible for any freight damage claims. NOTE: Carriers are not responsible for damage or shortage after the delivery receipt is signed without a damage or shortage notification.

Smith System delivers to all 48 continental states. All orders delivering to other states and international locations are ex works Carrollton (zip code 75006), Texas.

CHARGE BACKS

The tare weights and dimensions listed are estimated; therefore Smith System will not be responsible for freight costs associated with these variances. LTL Shipments go on pallets, weights vary.

RETURNS

All tops are made to order and are not returnable. Initiation of a returnable item must begin within 14 days of delivery. Smith System will be unable to accept an item not reported within this time period. No goods will be accepted for return without prior authorization. Agreed returns will be subject to 30% restocking charge, plus any return carrier charges. Any unpacked, used or assembled item will not be considered for return.

WARRANTY

Smith System has a Limited 12 Year Warranty with Lifetime Frame Warranty. For complete details and a copy please contact Customer Service at 1.800.328.1061 or 972.398.4050.

Smith System is 100% UL Greenguard Gold Certified For Children and Schools CertifiedSM on our complete product line.

Smith System[®]

1150 Luna Road Carrollton, TX 75006 1.800.328.1061 www.smithsystem.com