

Case Number: S2208000027 REV. B

Release Date: August 2023

**Symptom/Vehicle Issue:** Cluster Message "**Electric Mode Unavailable Cabin Heating or Cooling**" or "Electric Mode Temporarily Unavailable", Vehicle Engine Runs All -the Time Does Not Enter Electric Vehicle (EV) Mode, Diagnostic Trouble Codes (DTCs) P0E15, U1008-00,U1124-00

**Customer Complaint/Technician Observation:** Customer states the vehicle does not go into Electric mode, may or may not have a cluster message "Electric Mode Unavailable Cabin Heating or Cooling", **scenarios below:** 

Scenario A) MIL lamp is on and/or pending DTCs

**Technician observed** - Electric mode unavailable message and one **or all** the following Diagnostic Trouble Codes (**DTC's**):

- P0E15-00 Hybrid/EV Battery Pack Coolant Heater "A" Control Performance Electric Coolant Heater (ECH) can be reset if not locked permanent. See Below.
- U1008-00 LIN BUS 1 repair first
- U1124-00 Lost Communication with LIN ECU 4 repair first

Scenario B) No MIL Lamp on and no pending faults active

 Verify High Voltage (HV) coolant heater status in noted repair procedure below: If heater is locked follow procedure below based on the locked state If heater is not locked, verify the vehicle is not in FUEL AND OIL REFRESH MODE (FORM) see service diagnostics to clear or SOL case S2208000020.

NOTE: Vehicles that do not have a DTC can display the above message during normal cold start operation until the vehicle warms for 10 minutes at idle and/or 3 minutes of driving, no repairs may be required. However, if the owner complaint is vehicle does not go into Electric mode, verify the status of the ECH to ensure it is not in a permanently locked state and/or the vehicle is in Fuel and Oil Refresh Mode requiring extended fully warmed vehicle driving for up to two hours.

Contact STAR Center, or your Technical Assistance Center Via TechCONNECT or eCONTACT ticket if no solution is found

This document does not authorize warranty repairs. This communication documents a record of past experiences. STAR Online does not provide any conclusions about what is wrong with the vehicle. Rather, it captures all previous cases known that appear to be similar or related to the vehicle symptom / condition. You are the expert, and you are responsible for deciding on the appropriate course of action.



# **Repair Procedure:**

Heater status can be "Locked Until Next Start", "Locked Until Service", and/or "Locked Permanent", the status indicates there may be a system issue which has caused the heater protection to engage. Some conditions that can contribute to the status change with the cooling system (blockage / low coolant / trapped air), heater low voltage supply, and heater high voltage supply issues need to be assessed and resolved prior to heater replacement. Failure to resolve the contributing condition will result in a repeat failure and return visit for the customer.

To repair, start by performing the service diagnostics for any Low Voltage (LV), High Voltage (HV) system DTC's and U1008-00, and/or U1124-00. For intermittent concerns, clean and secure the involved system component grounds (see below).

# NOTE: Use wiTECH to verify the HV coolant heater status. The ECH status can be found in the Hybrid Control Processor (HCP) under the data tab.

# The status will be one of the following:

- OFF
  - ECH operation is normal, continue with published service procedures to diagnose.

## - Locked Until Next Start

- The heater has detected an out-of-range low voltage, out to range high voltage, loss of communication, or internal error
- The heater will re-attempt operation after a power-cycle

## - Locked Until Next Service

- The ECH has detected heating coolant difference for inlet and outlet temperatures
- Requires service inspection for leaks, air in the system, and ECH unlock.
- Follow the "Cabin Overheat Lock Reset" routine in wiTECH
  - From the topology screen go to the HCP Misc Functions Tab Cabin Overheat Lock Reset, follow wiTECH prompts
  - DTC P0E15-00 Must be present to proceed with the Unlock
  - DTC's U1008-00 and U1124 must be resolved/cleared/not present to unlock
- Causes: system coolant leaks, power supply issues/connections at ECH or High Temp AUX pump, the High Temp Aux Pump, restricted coolant lines (including frozen coolant incorrect coolant mixture), air in system, and/or ECH internal failure.

Contact STAR Center, or your Technical Assistance Center Via TechCONNECT or eCONTACT ticket if no solution is found

This document does not authorize warranty repairs. This communication documents a record of past experiences. STAR Online does not provide any conclusions about what is wrong with the vehicle. Rather, it captures all previous cases known that appear to be similar or related to the vehicle symptom / condition. You are the expert, and you are responsible for deciding on the appropriate course of action.



# - LOCKED PERMANENT

- The ECH must be replaced, this status can't be recovered or reset
- This status sets when the ECH has gone into protection mode on the 3<sup>rd</sup> occurrence
- Causes: system coolant leaks, power supply issues/connections at ECH or High Temp AUX pump, the High Temp Aux Pump, restricted coolant lines (including frozen coolant incorrect coolant mixture), air in system, and/or ECH internal failure.

HV Coolant Heater Status	HCP / Data View	Locked Permanent	Sensors
HV Coolant Heater Status		Off	Sensors
HV Coolant Heater Status		Locked Until Next Service	Sensors

# HCP

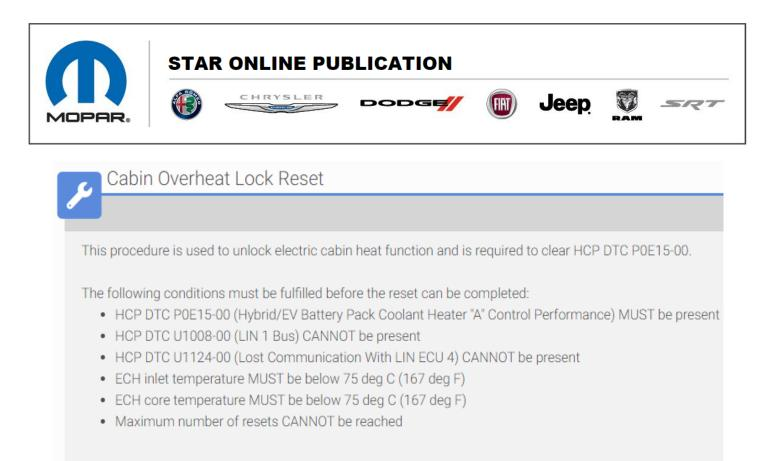
Hybrid Control Processor

-									
Flash	DTCs	Data	Misc Functions	System Tests	Actuators	Details	Configuration		
NAME									
Cabin Overheat Lock Reset 🗸									
High Temp Coolant Fill - Aux Pump									
Low Temp Coolant Fill - Active Pump									
Low Temp Coolant Fill - Passive Pump									
Park Pav	wl Actuato	r Control							
Reset Clutch Capacity Adaption									
Reset High Voltage Cable Open DTC									
Resolver	r Offset Le	arn							

This document does not authorize warranty repairs. This communication documents a record of past experiences. STAR Online does not provide any conclusions about what is wrong with the vehicle. Rather, it captures all previous cases known that appear to be similar or related to the vehicle symptom / condition. You are the expert, and you are responsible for deciding on the appropriate course of action.

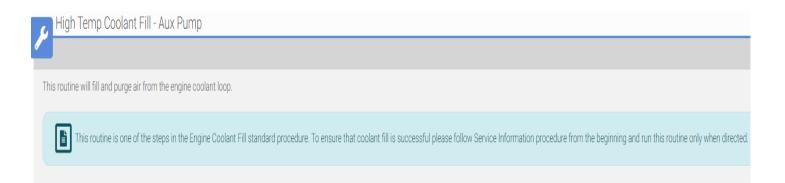
Contact STAR Center, or your Technical Assistance Center Via TechCONNECT or eCONTACT ticket if no solution is found

#### FCA US LLC



Please select Continue.

Inspect the cooling system for any leaks or kinked damaged hoses, verify the coolant system is full and run the High Temp Coolant Fill - AUX PUMP routine to purge the system for air as needed.



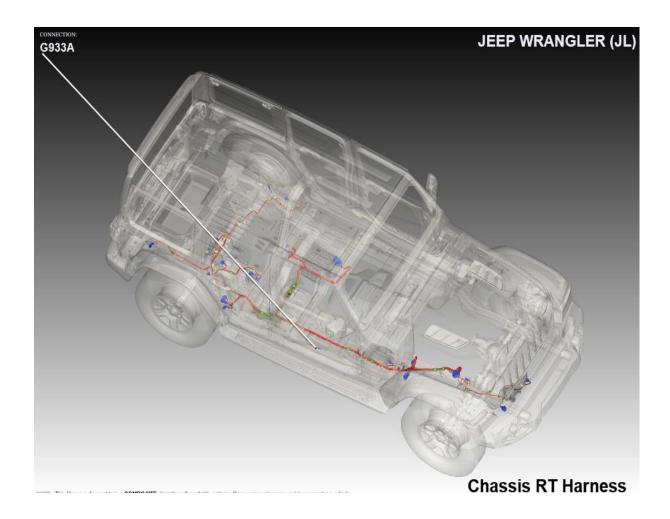
## Inspect system grounds.

This document does not authorize warranty repairs. This communication documents a record of past experiences. STAR Online does not provide any conclusions about what is wrong with the vehicle. Rather, it captures all previous cases known that appear to be similar or related to the vehicle symptom / condition. You are the expert, and you are responsible for deciding on the appropriate course of action.

Contact STAR Center, or your Technical Assistance Center Via TechCONNECT or eCONTACT ticket if no solution is found

### FCA US LLC

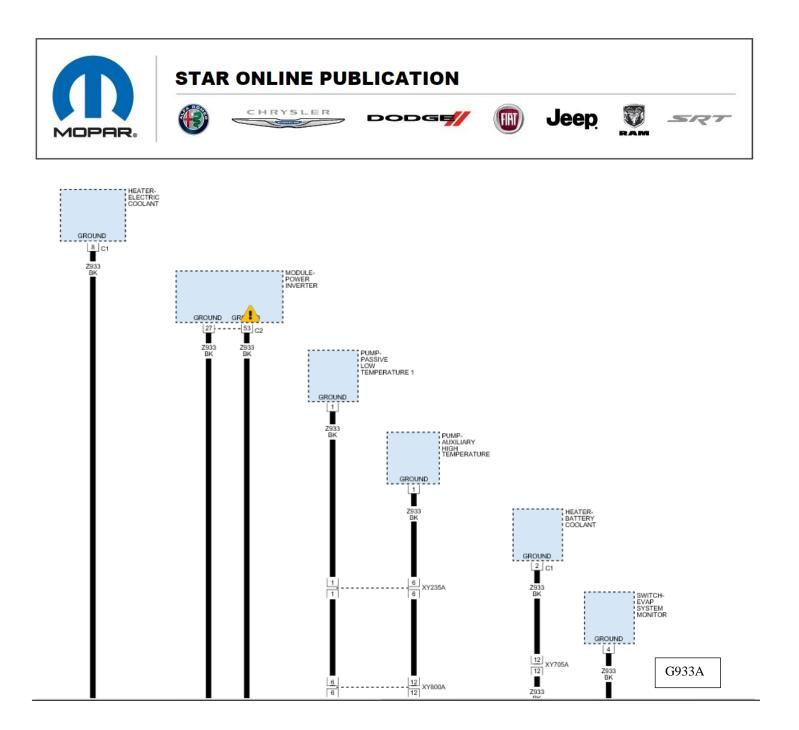




This document does not authorize warranty repairs. This communication documents a record of past experiences. STAR Online does not provide any conclusions about what is wrong with the vehicle. Rather, it captures all previous cases known that appear to be similar or related to the vehicle symptom / condition. You are the expert, and you are responsible for deciding on the appropriate course of action.

Contact STAR Center, or your Technical Assistance Center Via TechCONNECT or eCONTACT ticket if no solution is found

### FCA US LLC



NOTE : If all the above recommendations along with the published service diagnostic flow charts and involved module updates have been completed. Example: see TSB 08-029-23 for updates relating to FORM, no other repairs are suggested at this time. Contact the STAR Center for any other vehicle concerns or added diagnostic support.

Contact STAR Center, or your Technical Assistance Center Via TechCONNECT or eCONTACT ticket if no solution is found

This document does not authorize warranty repairs. This communication documents a record of past experiences. STAR Online does not provide any conclusions about what is wrong with the vehicle. Rather, it captures all previous cases known that appear to be similar or related to the vehicle symptom / condition. You are the expert, and you are responsible for deciding on the appropriate course of action.