2

nin

ALL B

CE



SINGLE-GAME BESTS

RUSHING YARDS 228... Beanie Wells at St. Louis, Nov. 27, 2011 (27 carries) 214... LeShon Johnson at New Orleans, Sept. 22, 1996 (21 carries)

203... John David Crow vs. Pittsburgh, Dec. 18, 1960 (24 carries) 193... Ottis Anderson vs. Dallas, Sept. 2, 1979 (21 carries) 187... David Johnson at Philadelphia, Dec. 20, 2015 (29 carries) 182... Wayne Morris at Minnesota, Nov. 6, 1977 (27 carries) 179... Stump Mitchell vs. Philadelphia, Dec. 17, 1985 (22 carries) 177... Ottis Anderson vs. Buffalo, Nov. 15, 1981 (27 carries) 176... Bill Triplett at N.Y. Giants, Oct. 31, 1965 (23 carries) 174... Adrian Murrell at Philadelphia, Dec. 13, 1998 (32 carries) 173... Thomas Jones at Seattle, Sept. 15, 2002 (24 carries) 168... Ottis Anderson at N.Y. Giants, Nov. 11, 1980 (31 carries) 166... Kenyan Drake at Seattle, Dec. 22, 2019 (24 carries) 165 ... Marcel Shipp vs. San Francisco, Oct. 26, 2003 (35 carries) 164... Kenyan Drake at Dallas, Oct. 19, 2020 (20 carries) 164... Ottis Anderson vs. Minnesota, Nov. 4, 1979 (25 carries) 163... Ollie Matson vs. Washington, Nov. 21, 1954 (8 carries) 162... Willis Crenshaw at N.Y. Giants, Dec. 8, 1968 (28 carries) 160... Ronald Moore vs. Philadelphia, Nov. 7, 1993 (36 carries) 159... Adrian Peterson at San Francisco, Nov. 5, 2017 (37 carries) Ollie Matson vs. Pittsburgh, Nov. 25, 1956 (16 carries) Elmer Angsman vs. Philadelphia, Dec. 28, 1947 (10 carries)* 158... Stump Mitchell vs. New Orleans, Dec. 8, 1985 (28 carries) 157 ... David Johnson at San Francisco, Oct. 6, 2016 (27 carries) John David Crow at Washington, Nov. 20, 1960 (17 carries) 156... Johnny Johnson vs. N.Y. Giants, Dec. 12, 1992 (36 carries) Ottis Anderson vs. Philadelphia, Dec. 18, 1983 (23 carries) 155... Ollie Matson vs. Washington, Oct. 20, 1957 (13 carries) 154... Andre Ellington vs. Atlanta, Oct. 27, 2013 (15 carries) 151... Ottis Anderson vs. Philadelphia, Sept. 28, 1980 (27 carries) 148... Tim Hightower vs. Denver, Dec. 12, 2010 (18 carries) Stump Mitchell vs. Houston, Oct. 27, 1985 (21 carries) 147 ... Jim Otis at Chicago, Dec. 14, 1975 (33 carries) 146... Johnny Johnson at Indianapolis, Dec. 20, 1992 (28 carries) MacArthur Lane vs. Washington, Sept. 27, 1970 (28 carries) Elmer Angsman vs. Green Bay, Oct. 10, 1948 145... Adrian Murrell vs. Philadelphia, Sept. 20, 1998 (22 carries) Stump Mitchell at Philadelphia, Dec. 5, 1982 (25 carries) Charley Trippi at Chicago Bears, Dec. 16, 1951 144... Ollie Matson vs. Cleveland, Sept. 30, 1956 (20 carries) 143... John David Crow vs. Dallas, Oct. 23, 1960 (24 carries) 141... Marcel Shipp vs. Cincinnati, Nov. 2, 2003 (29 carries) 140... Ottis Anderson vs. N.Y. Giants, Dec. 9, 1979 (29 carries) Jim Otis at Seattle, Sept. 12, 1976 (27 carries) Bobby Joe Conrad vs. Washington, Sept. 27, 1957 (11 carries) 138... Beanie Wells vs. N.Y. Giants, Oct. 2, 2011 (27 carries) 137... Kenvan Drake vs. Cleveland, Dec. 15, 2019 (22 carries) David Johnson vs. Oakland, Nov. 18, 2018 (25 carries) 136 ... Anthony Thompson vs. New England, Nov. 25, 1990 (28 carries) Ottis Anderson at New England, Dec. 2, 1984 (30 carries) Ottis Anderson vs. Minnesota, Oct. 30, 1983 (24 carries) Joe Childress at Philadelphia, Sept. 22, 1963 (29 carries) John David Crow at Washington, Nov. 20, 1960 (15 carries) 135... Marcel Shipp vs. Oakland, Nov. 24, 2002 (16 carries) Ronald Moore vs. N.Y. Giants, Dec. 26, 1993 (23 carries) Prentice Gautt at Philadelphia, Oct. 1, 1961 (15 carries) 134... Adrian Peterson vs. Tampa Bay, Oct. 15, 2017 (26 carries) John David Crow at Philadelphia, Oct. 9, 1960 (16 carries) 133... Michael Pittman vs. Detroit, Nov. 14, 1999 (23 carries) Ottis Anderson at Philadelphia, Sept. 25, 1983 (29 carries) Terry Metcalf at Philadelphia, Sept. 1, 1973 (16 carries) 132... MacArthur Lane vs. New Orleans, Oct. 11, 1970 (16 carries) 130 ... Ottis Anderson vs. Seattle, Nov. 13, 1983 (29 carries) Ottis Anderson at Baltimore, Nov. 22, 1981 (29 carries) Donny Anderson vs. N.Y. Giants, Oct. 28, 1973 (18 carries) Johnny Roland at Washington, Nov. 5, 1967 (25 carries) Ollie Matson vs. Pittsburgh, Nov. 5, 1955 (13 carries) Charley Trippi vs. Washington, Sept. 26, 1949

- 129... Stump Mitchell vs. Washington, Dec. 21, 1985 (12 carries) Ottis Anderson vs. San Francisco, Dec. 2, 1979 (27 carries)
- 128 ... Edgerrin James vs. Seattle, Sept. 16, 2007 (24 carries) Cid Edwards vs. Pittsburgh, Nov. 30, 1969 (13 carries) Bill Thornton at Philadelphia, Nov. 22, 1964 (12 carries)
- 127 ... LaRod Stephens-Howling at Atlanta, Nov. 18, 2012 (22 carries) Emmitt Smith vs. New Orleans, Oct. 3, 2004 (21 carries)

- 126 ... Chase Edmonds at N.Y. Giants, Oct. 20, 2019 (27 carries) Ronald Moore vs. L.A. Rams, Dec. 5, 1993 (29 carries) Stump Mitchell at Tampa Bay, Oct. 12, 1986 (20 carries) Ottis Anderson at New Orleans, Oct. 5, 1980 (22 carries) George Grossenor vs. Chicago Bears, Nov. 29, 1936
 125 Mearshue Learshue Learsh
- 125 ... MacArthur Lane at Philadelphia, Oct. 18, 1970 (15 carries) Charley Trippi vs. N.Y. Giants, Oct. 30, 1949 (18 carries)
- 124 ... Johnny Roland vs. N.Y. Giants, Sept. 17, 1967 (21 carries)
 123 ... Stump Mitchell vs. San Francisco, Sept. 18, 1983 (8 carries)
 Wayne Morris at Washington, Nov. 19, 1978 (36 carries)
 John Grigas at Detroit, Nov. 12, 1944 (25 carries)
- 122 ... Chris Johnson vs. Baltimore, Oct. 26, 2015 (18 carries) Garrison Hearst at N.Y. Giants, Oct. 8, 1995 (23 carries), OT Ottis Anderson at Atlanta, Nov. 28, 1982 (20 carries) Ottis Anderson at Washington, Nov. 1, 1981 (18 carries) Ottis Anderson vs. Washington, Dec. 21, 1980 (22 carries) Johnny Roland at Minnesota, Oct. 8, 1967 (17 carries)
- 121 ... Garrison Hearst at Detroit, Sept. 17, 1995 (22 carries) Donny Anderson vs. N.Y. Giants, Nov. 11, 1972 (22 carries)
- 120... Johnny Johnson vs. Dallas, Oct. 14, 1990 (19 carries)
- 119 ... Ottis Anderson at Indianapolis, Sept. 16, 1984 (23 carries)
 Ottis Anderson at L.A Raiders, Dec. 11, 1983 (24 carries)
 Terry Metcalf vs. Washington, Dec. 10, 1977 (19 carries)
 Jim Otis at New York Giants, Dec. 12, 1976 (28 carries)
- 118 ... Ronald Moore at Washington, Oct. 15, 1995 (28 carries) John David Crow vs. Dallas, Dec. 9, 1962 (18 carries)
- 117 ... Pat Harder vs. New York Yanks, Nov. 13, 1949 (13 carries) John Grigas vs. Detroit, Nov. 5, 1944 (30 carries)
- 116 ... Jim Otis vs. Philadelphia, Oct. 19, 1975 (23 carries) Johnny Roland at N.Y. Giants, Nov. 28, 1971 (24 carries) Elmer Angsman vs. Detroit, Oct. 23, 1949
- 115 ... Tim Hightower at Atlanta, Sept. 19, 2010 (11 carries)
 Edgerrin James vs. Seattle, Dec. 10, 2006 (26 carries)
 Edgerrin James at St. Louis, Dec. 3, 2006 (26 carries)
 Jim Otis at Philadelphia, Nov. 7, 1976 (27 carries)
 Ollie Matson at Pittsburgh, Nov. 28, 1954 (10 carries)
- 114... Edgerrin James vs. Cleveland, Dec. 2, 2007 (24 carries)
- 113 ... David Johnson vs. Seattle, Oct. 23, 2016 (33 carries) Ottis Anderson vs. San Diego, Nov. 20, 1983 (28 carries) Terry Metcalf at Seattle, Sept. 12, 1976 (16 carries)
- 112 ... Ottis Anderson at Philadelphia, Nov. 18, 1979 (17 carries) Jerry Latin at Detroit, Dec. 21, 1975 (15 carries) Pat Harder vs. Chicago Bears, Dec. 1, 1946 (12 carries)
- 111 ... David Johnson vs. N.Y. Jets, Oct. 17, 2016 (22 carries) Ottis Anderson at N.Y. Giants, Nov. 18, 1984 (24 carries) Derrick McAdoo at San Francisco, Oct. 18, 1987 (23 carries) Stump Mitchell vs. N.Y. Giants, Dec. 13, 1987 (26 carries)
- 110... Kenyan Drake vs. San Francisco, Oct. 31, 2019 (15 carries) Chris Johnson vs. San Francisco, Sept. 27, 2015 (22 carries) Beanie Wells at Detroit, Dec. 20, 2009 (17 carri es) Tim Hightower at St. Louis, Nov. 22, 2009 (14 carries) Stump Mitchell at Cincinnati, Sept. 4, 1988 (22 carries) Stump Mitchell at Tampa Bay, Sept. 18, 1988 (18 carries) Earl Ferrell vs. Cleveland, Oct. 23, 1988 (18 carries) Earl Ferrell at Dallas, Oct. 30, 1988 (19 carries) Ottis Anderson at Dallas, Oct. 7, 1984 (25 carries) Ottis Anderson vs. N.Y. Giants, Dec. 26, 1982 (30 carries)
- 109... Chris Johnson at Cleveland, Nov. 1, 2015 (30 carries) Tim Hightower at St. Louis, Nov. 2, 2008 (22 carries) Stump Mitchell vs. Miami, Sept. 30, 1984 (20 carries) Ottis Anderson vs. Washington, Dec. 12, 1982 (15 carries) Ottis Anderson at Houston, Oct. 7, 1979 (16 carries) Ottis Anderson at N.Y. Giants, Sept. 9, 1979 (31 carries) Jim Otis vs. San Francisco, Oct. 31, 1976 (23 carries) Jim Otis vs. Washington, Nov. 16, 1975 (23 carries) Terry Metcalf vs. N.Y. Giants, Oct. 5, 1975 (15 carries)
 Johnny Roland at Washington, Oct. 23, 1966 (20 carries) Earl Ferrell vs. Washington, Sept. 25, 1988 (19 carries)
- 108 ... Johnny Johnson at N.Y. Giants, Oct. 21, 1990 (30 carries) Stump Mitchell vs. N.Y. Giants, Oct. 24, 1983 (24 carries) Dave Mann vs. Chicago, Nov. 27, 1955 (10 carries)
- 107 ... Michael Pittman vs. Cleveland, Oct. 8, 2000 (16 carries) Adrian Murrell vs. Washington, Nov. 8, 1998 (23 carries) Ottis Anderson vs. Kansas City, Nov. 23, 1980 (16 carries) Jim Otis vs. Baltimore, Dec. 4, 1976 (29 carries)



- 106 ... Kyler Murray vs. Miami, Nov. 11, 2020 (11 carries)
 Emmitt Smith vs. Seattle, Oct. 24, 2004 (26 carries)
 Ottis Anderson at Kansas City, Oct. 2, 1983 (21 carries)
 Johnny Roland vs. New Orleans, Dec. 3, 1967 (21 carries)
- 105 ... Edgerrin James at San Francisco, Dec. 24, 2006 (29 carries) Ottis Anderson at Washington, Nov. 11, 1979 (25 carries) Ottis Anderson at Dallas, Oct. 21, 1979 (20 carries) Donny Anderson at Cincinnati, Oct. 25, 1973 (18 carries)
- 104... LaRod Stephens-Howling at Minnesota, Oct. 21, 2012 (20 carries) Ottis Anderson vs. Green Bay, Sept. 29, 1985 (20 carries) Charley Trippi vs. Boston, Oct. 24, 1948 (9 carries)
- 103... David Johnson at Minnesota, Nov. 20, 2016 (22 carries) Chris Johnson at Detroit, Oct. 11, 2015 (11 carries) Garrison Hearst vs. Minnesota, Nov. 12, 1995 (18 carries), OT Johnny Johnson vs. Green Bay, Nov. 18, 1990 (15 carries) Charley Trippi vs. Detroit, Nov. 7, 1948 (10 carries)
- 102... Edgerrin James vs. St. Louis, Dec. 30, 2007 (24 carries) Johnny Johnson vs. San Francisco, Nov. 1, 1992 (26 carries) Ottis Anderson at Philadelphia, Dec. 20, 1981 (19 carries) Wayne Morris at New Orleans, Oct. 5, 1980 (22 carries) Donny Anderson vs. Chicago, Oct. 29, 1972 (18 carries) Bill Triplett vs. Cleveland, Dec. 1, 1963 (16 carries)
- 101 ... Jim Otis vs. N.Y. Giants, Oct. 5, 1975 (20 carries) Stump Mitchell vs. Washington, Dec. 6, 1987 (20 carries) Stump Mitchell at Tampa Bay, Dec. 20, 1987 (23 carries)
- 100 ... Kenyan Drake vs. Buffalo, Nov. 15, 2020 (16 carries) Kerwynn Williams vs. Kansas City, Dec. 7, 2014 (19 carries) Edgerrin James vs. Seattle, Dec. 28, 2008 (14 carries)
 Edgerrin James at San Francisco, Sept. 7, 2008 (26 carries)
 Ottis Anderson at Dallas, Nov. 16, 1980 (31 carries)
 Terry Metcalf at Atlanta, Dec. 9, 1973 (18 carries)
 John Grigas at Washington, Oct. 29, 1944 (30 carries)
 George Grosvenor vs. Green Bay, Dec. 6, 1936 (35 carries)
 Doug Russell vs. Chicago Bears, Dec. 1, 1935

PASSING YARDS

- 522 ... Boomer Esiason at Washington, Nov. 10, 1996 (35-59), OT
- 484...Kurt Warner vs. San Francisco, Nov. 25, 2007 (34–48), OT
- 472... Kurt Warner at N.Y. Jets, Sept. 28, 2008 (40–57) 468... Neil Lomax at Washington, Dec. 16, 1984 (37–46)
- 465 ... Jake Plummer vs. Dallas, Nov. 15, 1998 (31–56)
- 457 ... Neil Lomax at San Diego, Sept. 20, 1987 (32–61)
- 431 ... Steve Beuerlein at Seattle, Dec. 19, 1993 (34–53), OT
- 428... Charley Johnson vs. Pittsburgh, Oct. 13, 1963 (21-42)
- 421 ... Carson Palmer at Pittsburgh, Oct. 18, 2015 (29-45)
- 419... Carson Palmer at Jacksonville, Nov. 17, 2013 (30-42)
- 413... Dave Krieg vs. Atlanta, Nov. 26, 1995 (27–43), OT
- 407 ... Carson Palmer vs. San Francisco, Dec. 29, 2013 (28-49)
- 406 ... Kyler Murray vs. Philadelphia, Dec. 20, 2020 (27-36)
- 405 ... Matt Leinart at Minnesota, Nov. 26, 2006 (31-51)+
- 398 ... Josh McCown vs. Carolina, Oct. 9, 2005 (29-46)
- 396... Jake Plummer vs. Green Bay, Jan. 2, 2000 (35–57)
- 395...Kurt Warner at Seattle, Nov. 16, 2008 (32–44)
- 394... Jake Plummer vs. New Orleans, Dec. 20, 1998 (32-44)
- 390... Neil Lomax at Philadelphia, Dec. 7, 1986 (30–48), OT 388... Jake Plummer at N.Y. Giants, Nov. 16, 1997 (22–33)
- Neil Lomax vs. Dallas, Nov. 11, 1984 (27–52) 386 ... Charley Johnson vs. Philadelphia, Dec. 16, 1962 (17–32)
- 385.... Josh McCown vs. San Francisco, Oct. 2, 2005 (32-46), (Mexico City) Neil Lomax at Green Bay, Jan. 8, 1983 (32–51)*
- 384... Neil Lomax vs. Philadelphia, Dec. 11, 1988 (29-50)
- 383... Chris Chandler at Dallas, Sept. 20, 1992 (28–43)
- Charley Johnson at Philadelphia, Sept. 19, 1965 (20–43) 381...Kurt Warner at Carolina, Oct. 26, 2008 (35–49)
- Timm Rosenbach vs. N.Y. Giants, Dec. 23, 1990 (23–41)
- 380 ... Kyler Murray at N.Y. Jets, Oct. 11, 2020 (27-37)
- 379...Kurt Warner vs. Green Bay, Jan. 10, 2010 (29–33)* 377...Kurt Warner vs. Pittsburgh, Feb. 1, 2009 (31–43)* (SB XLIII)
- 376 ... Carson Palmer vs. San Francisco, Nov. 13, 2016 (30-49)
- 374... Carson Palmer at Cleveland, Nov. 1, 2015 (23-38)
- Charley Johnson vs. New Orleans, Nov. 2, 1969 (20-37)
- 371 ... Charley Johnson vs. Philadelphia, Dec. 13, 1964 (28–49)
 369 ... Kurt Warner vs. Atlanta, Dec. 23, 2007 (35–52), OT Neil Lomax at Atlanta, Nov. 29, 1987 (25–42)
- 367 ... Boomer Esiason vs. Philadelphia, Nov. 24, 1996 (24–43)
- 366... Kent Graham vs. St. Louis, Sept. 27, 1996 (37–58) OT
- 365 ... Charley Johnson at N.Y. Giants, Nov. 4, 1962 (26–41)
- 363... Carson Palmer at Carolina, Oct. 30, 2016 (35-46)
- Carson Palmer at Seattle, Nov. 15, 2015 (29-47)

- 361 ... Kurt Warner vs. Miami, Sept. 14, 2008 (19–24) Neil Lomax vs. Washington, Oct. 21, 1984 (20–38)
- 360...Kyler Murray vs. Seattle, Oct. 25, 2020 (34-48)
- 359...Kurt Warner at Detroit, Nov. 13, 2005 (29-45)
- 358... Jeff Blake at Detroit, Sept. 7, 2003 (28-46)
- 357 ... Carson Palmer vs. San Francisco, Oct. 1, 2017 (33-51) OT
- 356... Carson Palmer at St. Louis, Dec. 6, 2015 (26-40) Kurt Warner at San Diego, Dec. 31, 2006 (22–32)
- 354...Kurt Warner at San Francisco, Dec. 4, 2005 (29–45) Neil Lomax at Dallas, Oct. 7, 1984 (19–29)
- 353 ... Neil Lomax vs. N.Y. Giants, Nov. 13, 1988 (23–35)
 Jim Hart vs. Minnesota, Nov. 11, 1974 (28–42)
 Jim Hart vs. Pittsburgh, Nov. 10, 1968 (17–40)
- 352 ... Carson Palmer vs. St. Louis, Oct. 4, 2015 (29-46)
- 351 ... Kurt Warner vs. N.Y. Giants, Nov. 23, 2008 (35–52)
- 349... Kyler Murray at Baltimore, Sept. 15, 2019 (25-40)
 Carson Palmer vs. Green Bay, Jan. 16, 2016 (25-41)*
 346... Jim Hart vs. Dallas, Oct. 17, 1976 (22–33)
- 344 ... Jim Hart vs. Atlanta, Nov. 9, 1980 (22–33)
- 343 ... Kurt Warner at St. Louis, Nov. 2, 2008 (22–33)
 Shaun King at Carolina, Nov. 21, 2004 (28–52)
- 342... Carson Palmer vs. Seattle, Oct. 23, 2016 (29-49) Neil Lomax at L.A. Rams, Oct. 2, 1988 (28-43)
- 341 ... Neil Lomax vs. L.A. Rams, Nov. 4, 1984 (34–52)
 340 ... Kyler Murray vs. Atlanta, Oct. 13, 2019 (27-37) Kurt Warner vs. Seattle, Nov. 15, 2009 (29-38)
- 339 ... Kent Graham at Tampa Bay, Sept. 28, 1997 (31–52)
- 337 ... Kurt Warner vs. Seattle, Dec. 9, 2007 (28-46)
- Jake Plummer vs. Washington, Dec. 7, 1997 (19–38) 334...Kurt Warner vs. Seattle, Nov. 6, 2005 (29–48) Jake Plummer vs. Detroit, Nov. 18, 2001 (21–33) Steve Beuerlein at San Francisco, Oct. 24, 1993 (26–50)
 - Jim Hart vs. Philadelphia, Dec. 17, 1972 (19–30)
- 333... Jim Hart vs. Atlanta, Dec. 17, 1978 (22-40)
- 332... Carson Palmer at Indianapolis, Sept. 17, 2017 (16-13) OT Kurt Warner vs. Indianapolis, Sept. 27, 2009 (30–52) Neil Lomax at Washington, Oct. 16, 1988 (26–44)
- 329... Carson Palmer vs. Philadelphia, Oct. 26, 2014 (20-42) Jim Hart at Cincinnati, Nov. 25, 1979 (23–38)
- 328 ... Kurt Warner vs. San Francisco, Nov. 10, 2008 (32-42)
- 327...Carson Palmer at St. Louis, Sept. 8, 2013 (26-40) Kurt Warner vs. St. Louis, Sept. 18, 2005 (29-42)
- 325 ... Kyler Murray at L.A. Rams, Dec. 29, 2019 (26-42) Carson Palmer vs. Dallas, Sept. 25, 2017 (17-28)
- 324 ... Kyler Murray at Tampa Bay, Nov. 10, 2019 (27-44) Kevin Kolb vs. Miami, Sept. 30, 2012 (29-48) Dave Krieg at Dallas, Sept. 24, 1995 (24–33) Jim Hart at L.A. Rams, Nov. 14, 1976 (20–33)
- 323 ... Neil Lomax vs. San Francisco, Nov. 6, 1988 (25-41)
- 322...Derek Anderson vs. Seattle, Nov. 14, 2010 (23-45) Jim Hart vs. N.Y. Giants, Sept. 7, 1980 (18-31)
- 320...Buddy Humphrey vs. N.Y. Giants, Nov. 21, 1965 (22–39) Paul Christman vs. Detroit, Sept. 28, 1947
- 319... Neil Lomax at Dallas, Nov. 28, 1985 (28-43)
- 318...Carson Palmer vs. New Orleans, Dec. 18, 2016 (28-40) Jake Plummer at N.Y. Giants, Sept. 3, 2000 (28-49)
- 317... Carson Palmer vs. Cincinnati, Nov. 22, 2015 (20-31)
 Jay Schroeder at Atlanta, Dec. 24, 1995 (26–42)
 Jim Hart vs. Green Bay, Oct. 30, 1967 (16–29)
- 316... Ryan Lindley at San Francisco, Dec. 28, 2014 (23-39)
- 315...John Skelton at Philadelphia, Nov. 13, 2011 (21-40) Kurt Warner vs. Jacksonville, Nov. 27, 2005 (29–46) Charley Johnson vs. Philadelphia, Dec. 8, 1963 (14–29)
- 314... Carson Palmer vs. Indianapolis, Nov. 24, 2013 (26-37)
 Neil Lomax vs. Dallas, Dec. 27, 1987 (28-54)
 Neil Lomax vs. Tampa Bay, Nov. 8, 1987 (25–36)
 Jim Hart at Dallas, Sept. 28, 1975 (15–32)
- 313...John Skelton vs. Cleveland, Dec. 18, 2011 (28-46) Kurt Warner vs. St. Louis, Dec. 27, 2009 (24–38) Jim Hart vs. Detroit, Oct. 1, 1967 (19–27)
- 312... Ryan Lindley vs. St. Louis, Nov. 25, 2012 (31-52) Tom Tupa vs. New England, Sept. 29, 1991 (17–28)
- 311... Carson Palmer vs. San Francisco, Sept. 27, 2015 (20-32) 310... Carson Palmer vs. Minnesota, Dec. 10, 2015 (25-35)
- Charley Johnson at Cleveland, Sept. 26, 1965 (11–19)
- 309... Kevin Kolb vs. Carolina, Sept. 11, 2011 (18-27)
- 308 ... Kyler Murray vs. Detroit, Sept. 8, 2019 (29-54), OT Dave Krieg vs. Kansas City, Oct. 1, 1995 (25–41) Neil Lomax vs. Miami, Sept. 30, 1984 (22–37)



- 307... Carson Palmer vs. New Orleans, Sept. 13, 2015 (19-32) Josh McCown vs. San Francisco, Dec. 12, 2004 (26–44) Jeff Blake at Pittsburgh, Nov. 9, 2003 (23–43)
- 306 ... Drew Stanton vs. Detroit, Nov. 16, 2014 (21-32) John Skelton at Green Bay, Nov. 4, 2012 (23-46) Jim Hart vs. Washington, Sept. 23, 1979 (24–43) Charley Johnson at Cleveland, Oct. 26, 1969 (15–30) Charley Johnson at N.Y. Giants, Nov. 1, 1964 (15–29) Pat Coffey vs. Chicago Bears, 1937
- 305 ... Dave Krieg at N.Y. Giants, Oct. 8, 1995 (23–38), OT Jim Hart at Washington, Nov. 1, 1981 (24–39)
 304 ... Carson Palmer vs. Tampa Bay, Sept. 18, 2016 (17-30)
- Carson Palmer vs. San Diego, Sept. 8, 2014 (24–37) 302... Carson Palmer at Philadelphia, Dec. 1, 2013 (24–41)
- Kurt Warner vs. Houston, Oct. 11, 2009 (26–38) Charley Johnson vs. Dallas, Dec. 9, 1962 (13–27)
- 301 ... Kurt Warner vs. San Fransico, Sept. 10, 2006 (23–37) Timm Rosenbach vs. Philadelphia, Dec. 29, 1990 (19–31) Charley Johnson vs. Pittsburgh, Oct. 13, 1963 (21–42)
- 300... Carson Palmer vs. Washington, Dec. 4, 2016 (30-46) Kurt Warner vs. St. Louis, Dec. 30, 2007 (23-39) Neil Lomax vs. N.Y. Giants, Dec. 9, 1984 (23-33)

RECEIVING YARDS

- 256... Sonny Randle at N.Y. Giants, Nov. 4, 1962 (16 rec., TD)
- 217... Anquan Boldin at Detroit, Sept. 7, 2003 (10 rec., 2 TD) 212... Jackie Smith vs. Pittsburgh, Oct. 13, 1963 (9 rec., 2 TD)
- 198... Sonny Randle at Cleveland, Sept. 26, 1965 (7 rec., 3 TD) 197... John Gilliam at Pittsburgh, Oct. 6, 1969 (10 rec., TD)
- 196 ... John Brown at Pittsburgh, Oct. 18, 2015 (10 rec.)
- Roy Green at Washington, Dec. 16, 1984 (8 rec., 2 TD)
- 193 ... Michael Floyd at Jacksonville, Nov. 17, 2013 (6 rec., TD) 192 ... John Gilliam at Cleveland, Oct. 26, 1969 (4 rec., 3 TD)
- 190 ... Frank Sanders vs. Dallas, Nov. 15, 1998 (11 rec., TD)
- 189... Roy Green at Dallas, Oct. 7, 1984 (8 rec., 2 TD)
- 188... Rob Moore vs. Pittsburgh, Nov. 30, 1997 (8 rec.)
- Frank Sanders at N.Y. Giants, Nov. 16, 1997 (9 rec., TD)
- 187 ... Mel Gray at N.Y. Giants, Oct. 25, 1975 (7 rec., 2 TD)
- 186 ... Anquan Boldin at Seattle, Nov. 16, 2008 (13 rec.) 184 ... David Boston at Cincinnati, Dec. 3, 2000 (9 rec., 2 TD)
- 183 ... Roy Green at Indianapolis, Sept. 16, 1984 (8 rec., 2 TD)
- Dave Stief vs. Atlanta, Dec. 17, 1978 (9 rec., TD)
- 181 ... Anquan Boldin at Baltimore, Sept. 23, 2007 (14 rec., 2 TD) 176 ... Roy Green vs. N.Y. Giants, Nov. 13, 1988 (9 rec., TD)
- Larry Fitzgerald vs. Green Bay, Jan. 16, 2016 (8 rec., TD)* 175 ... Taz Anderson vs. Philadelphia, Dec. 16, 1962 (8 rec.) 172 ... Larry Fitzgerald at Minnesota, Nov. 26, 2006 (11 rec.)
- Larry Centers vs. Dallas, Dec. 25, 1995 (12 rec.) 171 ... Larry Fitzgerald vs. St. Louis, Dec. 30, 2007 (11 rec., 2 TD)

- 170...Roy Green vs. Dallas, Sept. 19, 1982 (10 rec., TD)
- 169... DeAndre Hopkins vs. Philadelphia, Dec. 20, 2020 (9 rec., TD)
- 167... Gus Tinsley vs. Cleveland, Nov. 27, 1938 (6 rec., TD)
- Michael Floyd at San Francisco, Dec. 30, 2012 (8 rec., TD)
 Larry Fitzgerald at Carolina, Jan. 10, 2009 (8 rec., TD)*
 Roy Green at Seattle, Sept. 17, 1989 (8 rec., 3 TD)
 Ernie Jones vs. Philadelphia, Dec. 10, 1988 (6 rec., TD)
 Roy Green vs. Chicago, Oct. 14, 1984 (6 rec.)
 John Gilliam vs. Philadelphia, Nov. 21, 1971 (6 rec.)
- 165 ... Bob Shaw vs. Baltimore, Oct. 2, 1950 (8 rec., 5 TD)
- 164... Dave Williams vs. New Orleans, Nov. 2, 1969 (8 rec., 4 TD)
- 163...Roy Green vs. Washington, Oct. 21, 1984 (6 rec., 2 TD)
- Don Stonesifer vs. Washington, Nov. 21, 1954 162... Anquan Boldin vs. Atlanta, Dec. 23, 2007 (13 rec., 2 TD), OT Anquan Boldin vs. Carolina, Oct. 9, 2005 (10 rec., TD) Woodloud awis at Philodelphia Dec 15, 1067 (6 rec., 2 TD)
- Woodley Lewis at Philadelphia, Dec. 15, 1957 (6 rec., 3 TD) 161 ... Billy Stacy vs. N.Y. Giants, Oct. 8, 1961 (3 rec., TD)
- Ollie Matson at Pittsburgh, Nov. 28, 1954 (5 rec., TD) 160...Larry Fitzgerald vs. Philadelphia, Oct. 26, 2014 (7 rec., TD) Mal Kutner vs. Detroit, Sept. 28, 1947 (7 rec., TD)

SACKS

- 5.0 ... Haason Reddick at N.Y. Giants, Dec. 13, 2020
- 4.5 ... Curtis Greer vs. Philadelphia, Dec. 18, 1983
- 4.0 ... Chandler Jones at Seattle, Dec. 22, 2019
- 4.0 ... Chandler Jones at N.Y. Giants, Oct. 20, 2019
- 4.0 ... Bertrand Berry vs. N.Y. Giants, Nov. 14, 2004
- 3.0 ... Dwight Freeney vs. Green Bay, Dec. 27, 2015
- 3.0 ... Calais Campbell at Seattle, Nov. 23, 2014
- 3.0 ... John Abraham vs. St. Louis, Dec. 8, 2013
- 3.0 ... John Abraham vs. Houston, Nov. 10, 2013
- 3.0 ... Darnell Dockett at New Orleans, Sept. 22, 2013
- 3.0 ... Darnell Dockett at Tennessee, Nov. 29, 2009
- 3.0 ... Darnell Dockett vs. Pittsburgh, Feb. 1, 2009* (SB XLIII)^
- 3.0 ... Bertrand Berry at Oakland, Oct. 22, 2006
- 3.0 ... Adrian Wilson at St. Louis, Nov. 20, 2005
- 3.0 ... Simeon Rice at Philadelphia, Nov. 19, 2000
- 3.0 ... Ken Harvey at Washington, Sept. 12, 1993 3.0 ... Ken Harvey at Dallas, Nov. 3, 1991
- 3.0 ... Ken Harvey at Dallas, Nov. 3, 1991 3.0 ... Ken Harvey at Atlanta, Dec. 9 ,1990
- 3.0 ... Freddie Joe Nunn at Dallas, Oct. 30, 1988
- 3.0 ... Freddie Joe Nunn at Tampa Bay, Dec. 20, 1987
- 3.0 ... Curtis Greer vs. Dallas, Sept. 13, 1987
- 3.0 ... Al Baker vs. Philadelphia, Dec. 18, 1983
- 3.0 ... E.J. Junior at N.Y. Giants, Dec. 4, 1983
- 3.0 ... David Galloway vs. Seattle, Nov. 13, 1983
- 3.0 ... Curtis Greer vs. Dallas, Sept. 11, 1983 *Playoff Game +NFL rookie record
 - +NFL rookie record ^Super Bowl record

LONGEST PLAYS

- LONGEST RUNS
- 83.....John David Crow vs. Washington, Oct. 4, 1958 (TD)
- 82.....Elmer Angsman vs. Detroit, Oct. 23, 1949 (TD)
- 80.....Kenyan Drake at Seattle, Dec. 22, 2019 (TD)
 Andre Ellington vs. Atlanta, Oct. 27, 2013 (TD)
 Tim Hightower at Atlanta, Sept. 19, 2010 (TD)
 Paddy Driscoll vs. Kansas City, Oct. 18, 1925 (TD)
- 79.....Ollie Matson vs. Pittsburgh, Nov. 25, 1956 Ollie Matson vs. Washington, Nov. 21, 1954
- 78.....Charles Belden vs. Frankford, Oct. 25, 1930 (TD)
- 76.....Ottis Anderson vs. Dallas, Sept. 2, 1979 (TD)
- 75.....Ottis Anderson at Philadelphia, Nov. 18, 1979 Terry Metcalf at Washington, Sept. 22, 1974 (TD) MacArthur Lane at Philadelphia, Oct. 18, 1970 Ollie Matson vs. Pittsburgh, Nov. 28, 1954 Mickey McDonald vs. Minneapolis, Oct. 13, 1929 (TD)
- 74.....Adrian Murrell at Dallas, Jan. 2, 1999# MacArthur Lane vs. New Orleans, Oct. 11, 1970 (TD)
- 72.....Elmer Angsman vs. Green Bay, Oct. 10, 1948 (TD) 71.....Beanie Wells at St. Louis. Nov. 27, 2011
- Pat Harder vs. N.Y. Giants, Oct. 17, 1948 (TD)
- 70.....Tim Hightower at New Orleans, Jan. 16, 2010 (TD)# LeShon Johnson at New Orleans, Sept. 22, 1996 (TD) Johnny Roland at Washington, Nov. 5, 1967
- 69.....Kenyan Drake at Dallas, Oct. 19, 2020 (TD)
- Marken St. Louis, Sept. 27, 1996 (OT)
 Willis Crenshaw vs. Cleveland, Dec. 14, 1968 (TD)
 Stump Mitchell vs. Washington, Dec. 21, 1985
- 64.....Stump Mitchell vs. Washington, Dec. 21, 1985
 Ottis Anderson vs. Washington, Dec. 12, 1982
 63....Andre Ellington at Detroit, Oct. 11, 2015 (TD)

- Bill Triplett at Pittsburgh, Sept. 29, 1963 62....Chris Johnson vs. Baltimore, Oct. 26, 2015
- Terry Metcalf vs. Dallas, Oct. 9, 1977 (TD) Bill Thornton at Philadelphia, Nov. 22, 1964 (TD) Troy Hambrick at Miami, Nov. 7, 2004
- 61.....Elmer Angsman vs. Green Bay, Nov. 24, 1946 (TD)
- 60.....Stump Mitchell vs. Philadelphia, Nov. 17, 1985
- 59.....Bill Triplett at N.Y. Giants, Oct. 31, 1965 (TD) 58.....David Johnson vs. N.Y. Jets, Oct. 17, 2016 (TD)
- Thomas Jones at Seattle, Sept. 15, 2002 (TD) Michael Pittman vs. Detroit, Nov. 14, 1999 (TD)
- 57.....Garrison Hearst vs. New England, Oct. 10, 1993 Jerry Latin at Detroit, Dec. 21, 1975 (TD) John David Crow at Washington, Oct. 4, 1964 John David Crow vs. Pittsburgh, Dec. 18, 1960
- 56.....J.J. Nelson at Miami, Dec. 11, 2016 (TD)
 Marcel Shipp at Philadelphia, Nov. 17, 2002
 LeShon Johnson at New Orleans, Sept. 22, 1996 (TD)
 Bobby Joe Conrad vs. Washington, Sept. 27, 1959 (TD)
- 55.....Bill Thornton at Minnesota, Oct. 6, 1963 (TD) Frank Mestnik vs. Washington, Nov. 5, 1960
- 54.....Donny Anderson vs. N.Y. Giants, Oct. 28, 1973 Johnny Roland vs. New Orleans, Dec. 3, 1967 (TD) Prentice Gautt at Philadelphia, Oct. 1, 1961 (TD)
- 53.....David Johnson vs. Oakland, Nov. 18, 2018 Beanie Wells at St. Louis, Nov. 27, 2011
- 52.....LaRod Stephens-Howling at Atlanta, Nov. 18, 2012 Ottis Anderson at N.Y. Giants, Nov. 30, 1980 Terry Metcal



- 51.....Ottis Anderson at Dallas, Nov. 16, 1980 (TD)
- Tim Hightower at St. Louis, Nov. 22, 2009
 Terry Metcalf at Philadelphia, Sept. 16, 1973
 Johnny Roland at Washington, Oct. 23, 1966
 John David Crow vs. Dallas, Oct. 23, 1960


LONGEST PASS PLAYS

- 98..... Jim Hart to Ahmad Rashad vs. L.A. Rams, Dec. 10, 1972 Ogden Compton to Dick Lane at Green Bay, Nov. 13, 1955 (TD) Doug Russell to Gaynell Tinsley vs. Cleveland, Nov. 27, 1938 (TD)
- 97.....Pat Coffee to Gaynell Tinsley vs. Chicago, Dec. 5, 1937 (TD)
- 93.....Neil Lomax to Ernie Jones vs. Philadelphia, Dec. 10, 1988 (TD)
- 91..... Carson Palmer to Michael Floyd at Jacksonville, Nov. 17, 2013 (TD)
- M.C. Reynolds to John David Crow at Cleveland, Oct. 12, 1958 (TD) 88.....Kyler Murray to Andy Isabella vs. San Francisco, Oct. 31, 2019 (TD)
- 86.....Charley Johnson to Sonny Randle at Dallas, Oct. 28, 1962 (TD)
- 85..... M.C. Reynolds to Woodley Lewis vs. Washington, Sept. 27, 1959 (TD)
- 84.....Charley Johnson to John Gilliam at Cleveland, Oct. 26, 1969 (TD)
- 83.....Neil Lomax to Roy Green vs. Washington, Oct. 21, 1984 (TD)
- Lamar McHan to Gern Nagler vs. Washington, Oct. 6, 1957
- 82.....Paul Christman to Bill Dewell vs. Chicago Bears, Oct. 6, 1946 (TD)
 81.....Logan Thomas to Andre Ellington at Denver, Oct. 5, 2014 (TD)
 Gary Hammond to Jackie Smith vs. Dallas, Oct. 13, 1974
- Frank Tripucka to Fran Polsfoot vs. Washington, Oct. 22, 1950 (TD) 80......Kyler Murray to Christian Kirk at Dallas, Oct. 19, 2020 (TD) Carson Palmer to J.J. Nelson at Seattle, Dec. 24, 2016 (TD) Carson Palmer to Larry Fitzgerald vs. Philadelphia, Oct. 26, 2014 (TD) Jake Plummer to Marcel Shipp at St. Louis, Dec. 15, 2002 (TD) Jim Hart to Earl Thomas at Dallas, Sept. 28, 1975 (TD) Jim Hart to Mel Gray vs. Dallas, Oct. 13, 1974 Gary Keithley to Mel Gray at N.Y. Giants, Nov. 18, 1973 (TD) Pete Beathard to Mel Gray at Philadelphia, Dec. 12, 1971 (TD) Jim Hart to Bobby Joe Conrad vs. Pittsburgh, Nov. 10, 1968 (TD)

Charley Johnson to Billy Gambrell vs. Green Bay at Miami, Jan. 5, 1965 (TD)# Ralph Guglielmi to Bill Stacy vs. N.Y. Giants, Oct. 8, 1961 (TD)

Paul Christman to Bill Stacy VS. N.Y. Glants, Oct. 8, 1961 (1D) Paul Christman to Boris Dimancheff vs. Chicago Bears, Dec. 14, 1947 (TD)

- 79.....Jim Hart to John Gilliam at Detroit, Dec. 6, 1970
- 78.....Matt Leinart to Larry Fitzgerald at New England, Dec. 21, 2008 (TD) Steve Pisarkiewicz to Mel Gray vs. Philadelphia, Oct. 14, 1979 (TD) Jim Hart to MacArthur Lane vs. N.Y. Giants, Dec. 13, 1970 (TD) Charley Johnson to Willis Crenshaw at Cleveland, Sept. 26, 1965 (TD) Charley Johnson to Jackie Smith at N.Y. Giants, Nov. 1, 1964 (TD)



John David Crow holds claim to the longest run in club history, an 83-yard carry for a touchdown.

Charley Johnson to Joe Childress vs. Philadelphia, Dec. 8, 1963 (TD) Sam Etcheverry to Taz Anderson vs. Dallas, Dec. 10, 1961

- 77.....Tom Tupa to Don Holmes at L.A. Rams, Nov. 19, 1989 (TD) Jim Hart to Mel Gray vs. San Francisco, Oct. 31, 1976 (TD) Charley Johnson to Sonny Randle vs. Philadelphia, Dec. 16, 1961 (TD)
- 76.....Jim Hart to Jackie Smith vs. New Orleans, Dec. 3, 1967 (TD)
- 75.....Josh Rosen to Christian Kirk at San Francisco, Oct. 7, 2018 (TD) Carson Palmer to Larry Fitzgerald vs. Green Bay, Jan. 16, 2016 # Carson Palmer to John Brown vs. Philadelphia, Oct. 26, 2014 (TD) Carson Palmer to Larry Fitzgerald at San Francisco, Oct. 13, 2013 (TD)

Kurt Warner to Larry Fitzgerald vs. Miami, Sept. 14, 2008 Neil Lomax to Pat Tilley at Baltimore, Nov. 22, 1981 Charley Johnson to John Gilliam at Cleveland, Oct. 26, 1969 (TD) Lamar McHan to Dick Lane at Chicago Bears, Dec. 9, 1956

- 74.....John Skelton to Andre Roberts vs. Dallas, Dec. 25, 2010 (TD) Jim Hart to Mel Gray vs. N.Y. Giants, Nov. 5, 1978 Jim Hart to Mel Gray at N.Y. Jets, Nov. 23, 1975 Jim Hart to Jackie Smith vs. Philadelphia, Oct. 22, 1967 (TD) Charley Johnson to Sonny Randle vs. Dallas, Dec. 9, 1962 (TD)
- 73.....Kevin Kolb to LaRod Stephens-Howling vs. Pittsburgh, Oct. 23, 2011 (TD)
- Kevin Kolb to Larry Fitzgerald at Washington, Sept. 18, 2011 (TD) 72.....Chris Chandler to Ernie Jones N.Y. Giants, Oct. 11, 1992 (TD) Tom Tupa to Ernie Jones vs. Dallas, Nov. 12, 1989 (TD) Charley Johnson to Sonny Randle at Cleveland, Sept. 26, 1965 (TD) Charley Johnson to Bobby Joe Conrad vs. Dallas, Dec. 9, 1962 (TD)
- 71.....Kurt Warner to Anquan Boldin vs. Atlanta, Jan. 3, 2009 (TD)# Dave Brown to Rob Moore at N.Y. Jets, Nov. 7, 1999 Jeff Blake to Anquan Boldin at Detroit, Sept. 7, 2003 (TD) Neil Lomax to Roy Green at Dallas, Nov. 24, 1983 (TD) Neil Lomax to Pat Tilley vs. San Diego, Nov. 20, 1983 (TD) Tim Van Galder to Jackie Smith at Baltimore, Sept. 17, 1972 Jim Hart to Dave Williams vs. Pittsburgh, Nov. 10, 1968 (TD) Charley Johnson to Bobby Joe Conrad at Pittsburgh, Oct. 17, 1965 # Playoff Game

LONGEST PUNTS

- 84.....Doug Russell vs. Chicago, Sept. 11, 1938
- 81.....Mike Wood at N.Y. Giants, Dec. 10, 1978
- 75.....Carl Birdsong at Philadelphia, Dec. 20, 1981
- 73.....Rich Camarillo at Dallas, Sept. 20, 1992
- 70.....Dave Zastudil at San Francisco, Dec. 30, 2012
- 69.....Jerry Stovall vs. Cleveland, Dec. 1, 1963
- Miami, Sept. 30, 2012
 Jeff Feagles at Minnesota, Dec. 1, 1996
 Greg Cater at San Francisco, Oct. 18, 1987
 Den Delhert Minet March 20, 2014
- 67.....Drew Butler at Atlanta, Nov. 30, 2014 Scott Player vs. Chicago, Oct. 11, 1998 Carl Birdsong at Tampa Bay, Nov. 10, 1985 Chuck Latourette vs. Pittsburgh, Nov. 12, 1967
- 66.....Dave Zastudil vs. San Francisco, Dec. 11, 2011 Greg Horne vs. N.Y. Giants, Nov. 13, 1988 Carl Birdsong at Green Bay, Sept. 29, 1985 Carl Birdsong at Atlanta, Oct. 18, 1981 Larry Swider at Baltimore, Oct. 26, 1980
- 65.....Dave Zastudil at Green Bay, Nov. 4, 2012 Ben Graham vs. San Francisco, Nov. 29, 2010 Carl Birdsong at Chicago, Dec. 19, 1982

LONGEST PUNT RETURNS

- 99...... Patrick Peterson vs. St. Louis, Nov. 6, 2011 (TD)
- 95...... Frank Bernardi at Washington, Oct. 14, 1956 (TD)
- 89...... Patrick Peterson vs. Carolina, Sept. 11, 2011 (TD)
- 88...... Phil Sarboe vs. N.Y. Giants, Oct. 27, 1935 (TD)
- 86......Chuck Latourette at New Orleans, Sept. 29, 1968 (TD) Johnny Roland at Philadelphia, Oct. 2, 1966 (TD)
- 84......Ken Hall vs. Pittsburgh, Nov. 1, 1959 (TD)
- 82......Patrick Peterson at Baltimore, Oct. 30, 2011 (TD) Don Paul vs. Philadelphia, Nov. 19, 1950 (TD)
- 80......Patrick Peterson at St. Louis, Nov. 27, 2011 (TD)
- 78......Ollie Matson vs. Cleveland, Dec. 11, 1955 (TD)
- 77......Lee Nelson at Chicago, Dec. 16, 1979
- Ollie Matson vs. Chicago, Nov. 27, 1955 (TD) 76......Vai Sikahema vs. N.Y. Giants, Dec. 13, 1987 (TD)

- 75......Charley Trippi vs. Philadelphia, Dec. 28, 1947 (TD)# 74......Johnny Roland at Dallas, Nov. 16, 1970 (TD)
- Billy Stacy vs. N.Y. Giants, Nov. 22, 1959 (TD) 73......Steve Breaston vs. Pittsburgh, Sept. 30, 2007 (TD)
- Bobby Joe Conrad vs. Philadelphia, Oct. 15, 1961 (TD)
- 71......Ted Ginn, Jr. at N.Y. Giants, Sept. 14, 2014 (TD) Vai Sikahema vs. Tampa Bay, Dec. 21, 1986 (TD) John Cochran vs. Green Bay, Nov. 27, 1949 (TD)
- 70......Willard Harrell at Washington, Nov. 19, 1978 (TD) Jerry Davis vs. N.Y. Giants, Oct. 17, 1948 (TD)
- 69......Terry Metcalf vs. New England, Nov. 2, 1975 (TD) Bobby Joe Conrad vs. N.Y. Giants, Nov. 22, 1959 (TD)
 68......Willard Harrell vs. Pittsburgh, Sept. 16, 1979
- Jim Burson at San Francisco, Sept. 12, 1964 (TD)
- 67......Charley Trippi vs. Pittsburgh, Nov. 14, 1948 (TD)
- 65.....Johnny Bailey vs. Dallas, Nov. 22, 1992
- 64......Steve Breaston vs. Minnesota, Dec. 6, 2009
- 61......Vai Sikahema vs. N.Y. Giants, Oct. 5, 1986
- 60......Vai Sikahema vs. Tampa Bay, Dec. 21, 1986 (TD) 58.....Johnny Bailey at Washington, Sept. 12, 1993 (TD)
- 57......Roy Green vs. Detroit, Dec. 7, 1980 (TD)
- 55......Arnold Jackson at Oakland, Dec. 2, 2001
- 54......Mark Bell at New Orleans, Oct. 5, 1980
- 53......Vai Sikahema at Washington, Oct. 8, 1989
- 51......Gary Hammond at N.Y. Giants, Nov. 18, 1973 #Playoff game

LONGEST KICKOFF RETURNS

- 108....David Johnson at Chicago, Sept. 20, 2015 (TD)
- 106....Roy Green at Dallas, Oct. 21, 1979 (TD)
- 105....Frank Seno at N.Y. Giants, Oct. 20, 1946 (TD)
- Ollie Matson at Washington, Oct. 14, 1956 (TD)
- 103....George Hoey vs. Philadelphia, Nov. 21, 1971 (TD)
- 102....LaRod Stephens-Howling vs. Oakland, Sept. 26, 2010 (TD) Doug Russell vs. Cincinnati, Sept. 23, 1934 (TD)
- 101....Ollie Matson vs. Pittsburgh, Nov. 23, 1958 (TD)
 100....Ollie Matson vs. Chicago, Oct. 5, 1952 (TD)
 John Gilliam at Green Bay, Dec. 21, 1969 (TD)
 Josh Scobey at St. Louis, Sept. 28, 2003 (TD)
- 99LaRod Stephens-Howling at Tennessee, Nov. 29, 2009 (TD)
 J.J. Arrington at Minnesota, Nov. 26, 2006 (TD)
- 98MarTay Jenkins at Minnesota, Nov. 12, 2000 (TD)
- 97 Don Shy vs. Washington, Sept. 23, 1973 (TD)
- 96LaRod Stephens-Howling at Minnesota, Nov. 7, 2010 (TD)
- 95MarTay Jenkins at Seattle, Sept. 15, 2002 (TD)

- 94 Terry Metcalf vs. Cleveland, Sept. 24, 1974 (TD) Roy Shivers at Cleveland, Sept. 25, 1966 (TD)
- 93J.J. Arrington vs. Dallas, Oct. 12, 2008 (TD) Terry Metcalf at Washington, Oct. 13, 1975 (TD)

LONGEST INTERCEPTION RETURNS

- 102 Greg Toler vs. Detroit, Dec. 16, 2012 (TD)
- 99Dominique Rodgers-Cromartie vs. St. Louis, Dec. 7, 2008 (TD) Adrian Wilson at Atlanta, Oct. 1, 2006 (TD)
- 96Larry Wilson vs. Cleveland, Dec. 19, 1965 (TD)
- 92 Leo Sanford at Pittsburgh, Sept. 26, 1955 (TD)
- 91Larry Wilson at Philadelphia, Oct. 2, 1966 (TD)
- 90Budda Baker vs. Seattle, Oct. 25, 2020
- 88Rashad Johnson at Atlanta, Nov. 30, 2014 (TD)
- 82Justin Bethel at Detroit, Sept. 10, 2017 (TD)
- 80Ralph Brown vs. Green Bay, Jan. 3, 2010
- 79 Mike Sensibaugh vs. N.Y. Giants, Oct. 31, 1977 (TD)
- 78Kwamie Lassiter vs. Philadelphia, Dec. 5, 1999 (TD) Carl Allen at Chicago Bears, Dec. 16, 1979
- 72Patrick Peterson at Carolina, Jan. 24, 2016 Lorenzo Lynch vs. Seattle, Oct. 28, 1996 (TD)**+
- 71Rod Hood vs. Cleveland, Dec. 2, 2007 (TD)
- 70Renaldo Hill vs. St. Louis, Nov. 23, 2003 (TD) Tommy Bennett at Philadelphia, Dec. 13, 1998 (TD) Carl Allen vs. Philadelphia, Sept. 28, 1980 (TD)
- 69 Pat Fischer vs. Philadelphia, Oct. 22, 1965 (TD)
- 68Rod Hood at St. Louis, Oct. 7, 2007 (TD) Bob Nussbaumer at Green Bay, Oct. 16, 1949
- 67Leonard Smith vs. Green Bay, Sept. 29, 1985
- **+NFL record (Longest OT interception return for a touchdown in NFL history)

LONGEST FUMBLE RETURNS

- 104 Aeneas Williams vs. Washington, Nov. 5, 2000 (TD)+
- 99 Adrian Wilson at Minnesota, Nov. 26, 2006 (TD)
- 93....James Sanders vs. Philadelphia, Sept. 23, 2012 (TD)
- 88Larry Wilson at Green Bay, Dec. 21, 1969 (TD)
- 85Eric Hill at L.A. Rams, Sept. 1, 1991 (TD) 83Vince Banonis vs. N.Y. Giants, Nov. 30, 1947 (TD)
- 77 Mark Jackson vs. New Orleans, Oct. 11, 1987 (TD)
- 72Steve Neils vs. Cleveland, Oct. 28, 1979 (TD)
- 71Ron Yankowski at Washington, Sept. 22, 1974 (TD)
- 62Larry Stallings vs. Chicago, Sept. 28, 1969 (TD)
- 60 Patrick Peterson vs. Miami, Sept. 30, 2012
- 58Norm Thompson vs. L.A. Rams, Dec. 10, 1972 (TD) +Equals NFL record

	100-YARD RUSHING GAMES											
_	Date	Player	Opponent	Att.	Yards		Date	Player	Opponent	Att.	Yards	
	Nov. 15, 2020	Kenyan Drake	vs. Buffalo	16	100		Sept. 19, 2010	Tim Hightower	at Atlanta	11	115	
	Oct. 19, 2020	Kenyan Drake	at Dallas	20	164		Dec. 20, 2009	Beanie Wells - R	at Detroit	17	110	
*	Dec. 22, 2019	Kenyan Drake	at Seattle	24	166		Nov. 22, 2009	Tim Hightower	at St. Louis	14	110	
*	Dec. 15, 2019	Kenyan Drake	vs. Cleveland	22	137		Dec. 28, 2008	Edgerrin James	vs. Seattle	14	100	
	Oct. 31, 2019	Kenyan Drake	vs. San Francisco	15	110		Nov. 2, 2008	Tim Hightower - R	at St. Louis	22	109	
	Oct. 20, 2019	Chase Edmonds	at N.Y. Giants	27	126		Sept. 7, 2008	Edgerrin James	vs. San Francisco	26	100	
	Nov. 18, 2018	David Johnson	vs. Oakland	25	137		Dec. 30, 2007	Edgerrin James	vs. St. Louis	24	102	
	Nov. 5, 2017	Adrian Peterson	at San Francisco	37	159		Dec. 2, 2007	Edgerrin James	vs. Cleveland	24	114	
	Oct. 15, 2017	Adrian Peterson	vs. Tampa Bay	26	134		Sep. 16, 2007	Edgerrin James	vs. Seattle	24	128	
	Nov. 20, 2016	David Johnson	at Minnesota	22	103		Dec. 24, 2006	Edgerrin James	at San Francisco	29	105	
*	Oct. 23, 2016	David Johnson	vs. Seattle	33	113	*	Dec. 10, 2006	Edgerrin James	vs. Seattle	26	115	
*	Oct. 17, 2016	David Johnson	vs. N.Y. Jets	22	111	*	Dec. 3, 2006	Edgerrin James	at St. Louis	26	115	
*	Oct. 6, 2016	David Johnson	at San Francisco	27	157		Oct. 24, 2004	Emmitt Smith	vs. Seattle	26	106	
	Dec. 20, 2015	David Johnson - R	at Philadelphia	29	187		Oct. 3, 2004	Emmitt Smith	vs. New Orleans	21	127	
*	Nov. 1, 2015	Chris Johnson	at Cleveland	30	109	*	Nov. 2, 2003	Marcel Shipp	vs. Cincinnati	29	141	
*	Oct. 26, 2015	Chris Johnson	vs. Baltimore	18	122	*	Oct. 26, 2003	Marcel Shipp	vs. San Francisco	35	165	
	Oct. 11, 2015	Chris Johnson	at Detroit	11	103		Nov. 24, 2002	Marcel Shipp	vs. Oakland	16	135	
	Sept. 27, 2015	Chris Johnson	vs. San Francisco	22	110		Sept. 15, 2002	Thomas Jones	at Seattle	24	173	
	Dec. 7, 2014	Kerwynn Williams	vs. Kansas City	19	100		Oct. 8, 2000	Michael Pittman	vs. Cleveland	16	107	
	Oct. 27, 2013	Andre Ellington - R	vs. Atlanta	15	154		Nov. 14, 1999	Michael Pittman	vs. Detroit	23	133	
	Nov. 18, 2012	LaRod Stephens-Howling	5	22	127		Dec. 13, 1998	Adrian Murrell	at Philadelphia	32	174	
	Oct. 21, 2012	LaRod Stephens-Howling		20	104		Nov. 8, 1998	Adrian Murrell	vs. Washington	23	107	
	Nov. 27, 2011	Beanie Wells	at St. Louis	27	228 #		Sept. 20, 1998	Adrian Murrell	vs. Philadelphia	22	145	
	Oct. 2, 2011	Beanie Wells	vs. N.Y. Giants	27	138		Sept. 22, 1996	LeShon Johnson	at New Orleans	21	214	
	Dec. 12, 2010	Tim Hightower	vs. Denver	18	148		Nov. 12, 1995	Garrison Hearst	vs. Minnesota	18	103	



	Date	Player	Opponent	Att.	Yards	Date	Player
	Oct. 15, 1995	Ronald Moore	vs. Washington	28	118	Sept. 12, 1976	Jim Otis
	Oct. 8, 1995	Garrison Hearst	at N.Y. Giants	23	122		Terry Metcalf
	Sept. 17, 1995	Garrison Hearst	at Detroit	22	121	Dec. 21, 1975	Jerry Latin - R
	Dec. 26, 1993	Ronald Moore - R	vs. N.Y. Giants	23	135	Dec. 14, 1975	Jim Otis
	Dec. 5, 1993	Ronald Moore - R	vs. L.A. Rams	29	126	Nov. 16, 1975	Jim Otis
	Nov. 7, 1993	Ronald Moore - R	vs. Philadelphia	36 #	160	Oct. 19, 1975	Jim Otis
*	Dec. 20, 1992	Johnny Johnson	at Indianapolis	28	146	Oct. 5, 1975	Jim Otis
*	Dec. 12, 1992	Johnny Johnson	vs. N.Y. Giants	36 #	156	Nov 25 1072	Terry Metcalf
	Nov. 1, 1992	Johnny Johnson Anthony Thompson - R	vs. San Francisco	26 28	102 136	Nov. 25, 1973 Dec. 9, 1973	Donny Anderso Terry Metcalf - R
	Nov. 25, 1990 Nov. 18, 1990	Johnny Johnson - R	vs. Green Bay	20 15	103	Oct. 28, 1973	Donny Anderso
&	Oct. 21, 1990	Johnny Johnson - R	at N.Y. Giants	30	103	Sept. 16, 1973	Terry Metcalf - R
	Oct. 14, 1990	Johnny Johnson - R	vs. Dallas	19	120	Nov. 19, 1972	Donny Anderso
*	Oct. 30, 1988	Earl Ferrell	at Dallas	19	110	Oct. 29, 1972	Donny Anderso
*	Oct. 23, 1988	Earl Ferrell	vs. Cleveland	18	110	Nov. 28, 1971	Johnny Roland
	Sept. 25, 1988	Earl Ferrell	vs. Washington	19	109	* Oct. 18, 1970	MacArthur Lane
	Sept. 18, 1988	Stump Mitchell	at Tampa Bay	18	110	* Oct. 11, 1970	MacArthur Lane
	Sept. 4, 1988	Stump Mitchell	at Cincinnati	22	110	Sept. 27, 1970	MacArthur Lane
*	Dec. 20, 1987	Stump Mitchell	at Tampa Bay	23	101	Nov. 30, 1969	Cid Edwards
*	Dec. 13, 1987	Stump Mitchell	vs. N.Y. Giants	26	111	Dec. 8, 1968	Willis Crenshaw Johnny Roland
*	Dec. 6, 1987	Stump Mitchell	vs. Washington	20	101	Dec. 3, 1967 Nov. 5, 1967	Johnny Roland
	Oct. 18, 1987 Oct. 12, 1986	Derrick McAdoo - R Stump Mitchell	at San Francisco at Tampa Bay	23 20	111 126	Oct. 8, 1967	Johnny Roland
	Dec. 21, 1985	Stump Mitchell	vs. Washington	12	120	Sept. 17, 1967	Johnny Roland
	Dec. 8, 1985	Stump Mitchell	vs. New Orleans	28	158	Oct. 23, 1966	Johnny Roland -
	Nov. 17, 1985	Stump Mitchell	vs. Philadelphia	22	179	Oct. 31, 1965	Bill Triplett
	Oct. 27, 1985	Stump Mitchell	vs. Houston	21	148	Nov. 22, 1964	Bill Thornton
	Sept. 29, 1985	Ottis Anderson	vs. Green Bay	20	104	Dec. 1, 1963	Bill Triplett
	Dec. 2, 1984	Ottis Anderson	at New England	30	136	Sept. 22, 1963	Joe Childress
	Nov. 18, 1984	Ottis Anderson	at N.Y. Giants	24	111	Dec. 9, 1962	John David Crow
	Oct. 7, 1984	Ottis Anderson	at Dallas	25	110	Oct. 1, 1961	Prentice Gautt
	Sept. 30, 1984	Stump Mitchell	vs. Miami	20	109	Dec. 18, 1960	John David Crow
	Sept. 16, 1984	Ottis Anderson	at Indianapolis	23	119	Nov. 20, 1960	John David Crov John David Crov
*	Dec. 18, 1983	Ottis Anderson	vs. Philadelphia	23	156	Oct. 23, 1960 Oct. 9, 1960	John David Crow
* 0	Dec. 11, 1983	Ottis Anderson	at L.A. Raiders	24	119	Sept. 27, 1959	Bobby Joe Conr
	Nov. 20, 1983 Nov. 13, 1983	Ottis Anderson Ottis Anderson	vs. San Diego vs. Seattle	28 29	113 130	Oct. 20, 1957	Ollie Matson
α	Oct. 30, 1983	Ottis Anderson	vs. Minnesota	29	136	Nov. 25, 1956	Ollie Matson
	Oct. 24, 1983	Stump Mitchell	vs. N.Y. Giants	24	108	Sept. 30, 1956	Ollie Matson
&	Oct. 2, 1983	Ottis Anderson	at Kansas City	21	106	Nov. 20, 1955	Dave Mann - R
	Sept. 25, 1983	Ottis Anderson	at Philadelphia	29	133	Nov. 5, 1955	Ollie Matson
	Sept. 18, 1983	Stump Mitchell	vs. San Francisco	8	123	* Nov. 28, 1954	Ollie Matson
	Dec. 26, 1982	Ottis Anderson	vs. N.Y. Giants	30	110	* Nov. 21, 1954	Ollie Matson
*	Dec. 12, 1982	Ottis Anderson	vs. Washington	15	109	Dec. 16, 1951 Nov. 13, 1949	Charley Trippi Pat Harder
*	Dec. 5, 1982	Stump Mitchell	at Philadelphia	25	145	* Oct. 30, 1949	Charley Trippi
	Nov. 28, 1982	Ottis Anderson	at Atlanta	20	122	* Oct. 23, 1949	Elmer Angsman
×	Dec. 20, 1981	Ottis Anderson Ottis Anderson	at Philadelphia at Baltimore	19 29	102 130	Sept. 26, 1949	Charley Trippi
×	Nov. 22, 1981 Nov. 15, 1981	Ottis Anderson	vs. Buffalo	29	177	Nov. 7, 1948	Charley Trippi
	Nov. 1, 1981	Ottis Anderson	at Washington	18	122	Oct. 24, 1948	Charley Trippi
	Dec. 21, 1980	Ottis Anderson	vs. Washington	22	122	Oct. 10, 1948	Elmer Angsman
&	Nov. 30, 1980	Ottis Anderson	at N.Y. Giants	31	168	Dec. 28, 1947	Elmer Angsman
&	Nov. 23, 1980	Ottis Anderson	vs. Kansas City	16	107	Dec. 1, 1946 * Nov 12 1944	Pat Harder - R
&	Nov. 16, 1980	Ottis Anderson	at Dallas	31	100	* Nov. 12, 1944 * Nov. 5, 1944	John Grigas John Grigas
*	Oct. 5, 1980	Ottis Anderson	at New Orleans	22	126	* Oct. 29, 1944	John Grigas
		Wayne Morris	at New Orleans	22	102	Dec. 6, 1936	George Grosven
*	Sept. 28, 1980	Ottis Anderson	vs. Philadelphia	27	151	Nov. 29, 1936	George Grosven
	Dec. 9, 1979 Dec. 2, 1979	Ottis Anderson - R Ottis Anderson - R	vs. N.Y. Giants vs. San Francisco	29 27	140 129	Dec. 1, 1935	Doug Russell
α *	Nov. 18, 1979	Ottis Anderson - R	at Philadelphia	27 17	129		
×	Nov. 18, 1979 Nov. 11, 1979	Ottis Anderson - R	at Washington	25	105	Career 100-Yard R	
×	Nov. 4, 1979	Ottis Anderson - R	vs. Minnesota	25	164	Ottis Anderson – 3 David Johnson - 6;	
	Oct. 21, 1979	Ottis Anderson - R	at Dallas	20	104	6; John David Crow	
	Oct. 7, 1979	Ottis Anderson - R	at Houston	16	109	5; Donny Anderson	
*	Sept. 9, 1979	Ottis Anderson - R	at N.Y. Giants	31	109	 4; Earl Ferrell – 3; 3; Wayne Morris – 3 	
*	Sept. 2, 1979	Ottis Anderson - R	vs. Dallas	21	193	Elmer Angsman – 2	
	Nov. 19, 1978	Wayne Morris	at Washington	36 #	123	– 2; Michael Pittma	an – 2; Emmitt Sr
	Dec. 10, 1977	Terry Metcalf	vs. Washington	19	119	Bill Triplet – 2; One	
y.	Nov. 6, 1977	Wayne Morris	at Minnesota	27	182	Chase Edmonds; (Johnson; Thomas	
*	Dec. 12, 1976	Jim Otis	at New York Giants		119	Russell; Anthony Tl	hompson; Bill The
* &	Dec. 4, 1976 Nov. 7, 1976	Jim Otis Jim Otis	vs. Baltimore at Philadelphia	29 27	107 115	# denotes franchise	
	Oct. 31, 1976	Jim Otis	vs. San Francisco	27	109	* and & denote con R denotes rookies	isecutive games
x	50051,1970			23			

Date	Player	Opponent	Att.	Yards
Sept. 12, 1976	Jim Otis	at Seattle	27	140
	Terry Metcalf	at Seattle	16	113
Dec. 21, 1975	Jerry Latin - R	at Detroit	15	112
Dec. 14, 1975	Jim Otis	at Chicago	33	147
Nov. 16, 1975	Jim Otis	vs. Washington	23	109
Oct. 19, 1975	Jim Otis	vs. Philadelphia	23	116
Oct. 5, 1975	Jim Otis	vs. N.Y. Giants	20	101
	Terry Metcalf	vs. N.Y. Giants	15	109
Nov. 25, 1973	Donny Anderson	at Cincinnati	18	105
Dec. 9, 1973	Terry Metcalf - R	at Atlanta	18	100
Oct. 28, 1973	Donny Anderson	vs. N.Y. Giants	18	130
Sept. 16, 1973	Terry Metcalf - R	at Philadelphia	16	133
Nov. 19, 1972	Donny Anderson	vs. N.Y. Giants	22	121
Oct. 29, 1972	Donny Anderson	vs. Chicago	18	102
Nov. 28, 1971	Johnny Roland	at N.Y. Giants	24	116
Oct. 18, 1970	MacArthur Lane	at Philadelphia	15	125
Oct. 11, 1970	MacArthur Lane	vs. New Orleans	16	132
Sept. 27, 1970	MacArthur Lane	vs. Washington	28	146
Nov. 30, 1969	Cid Edwards	vs. Pittsburgh	13	128
Dec. 8, 1968	Willis Crenshaw	at N.Y. Giants	28	162
Dec. 3, 1967	Johnny Roland	vs. New Orleans	21	106
Nov. 5, 1967	Johnny Roland	at Washington	25	130
Oct. 8, 1967	Johnny Roland	at Minnesota	17	122
Sept. 17, 1967	Johnny Roland	vs. N.Y. Giants	21	124
Oct. 23, 1966	Johnny Roland - R	at Washington	20	109
Oct. 31, 1965	Bill Triplett	at N.Y. Giants	23	176
Nov. 22, 1964	Bill Thornton	at Philadelphia	12	128
Dec. 1, 1963	Bill Triplett	vs. Cleveland	16	102
Sept. 22, 1963	Joe Childress	at Philadelphia	29	136
Dec. 9, 1962	John David Crow	vs. Dallas	18	118
Oct. 1, 1961	Prentice Gautt	at Philadelphia	15	135
Dec. 18, 1960	John David Crow	vs. Pittsburgh	24	203
Nov. 20, 1960	John David Crow	at Washington	17	157
Oct. 23, 1960	John David Crow	vs. Dallas	24	143
Oct. 9, 1960	John David Crow	at Philadelphia	16	134
Sept. 27, 1959	Bobby Joe Conrad	vs. Washington	11	140
Oct. 20, 1957	Ollie Matson	vs. Washington	13	155
Nov. 25, 1956	Ollie Matson	vs. Pittsburgh	16	159
Sept. 30, 1956	Ollie Matson Dave Mann - R	vs. Cleveland	20	144
Nov. 20, 1955		vs. Chicago Bears	10	108
Nov. 5, 1955 Nov. 28, 1954	Ollie Matson Ollie Matson	vs. Pittsburgh at Pittsburgh	13 10	130
Nov. 28, 1954 Nov. 21, 1954	Ollie Matson	5		115
	Charley Trippi	vs. Washington	8 13	163 145
Dec. 16, 1951	Pat Harder	at Chicago Bears vs. New York Yanks		145 117
Nov. 13, 1949 Oct. 30, 1949	Charley Trippi	vs. N.Y. Giants	13 18	125
	Elmer Angsman	vs. Detroit	12	125
Oct. 23, 1949 Sept. 26, 1949	Charley Trippi	vs. Washington	12	130
Nov. 7, 1948	Charley Trippi	vs. Detroit	10	103
Oct. 24, 1948	Charley Trippi	vs. Boston	9	103
Oct. 24, 1948 Oct. 10, 1948	Elmer Angsman	vs. Green Bay	9 18	146
Dec. 28, 1947	Elmer Angsman	vs. Philadelphia	10	159
Dec. 1, 1946	Pat Harder - R	vs. Chicago Bears	12	112
Nov. 12, 1944	John Grigas	at Detroit	25	123
Nov. 5, 1944	John Grigas	vs. Detroit	30	117
Oct. 29, 1944	John Grigas	at Washington	30	100
Dec. 6, 1936	George Grosvenor	vs. Green Bay	35	100
Nov. 29, 1936	George Grosvenor	vs. Chicago Bears		126
Dec. 1, 1935	Doug Russell	vs. Chicago Bears		100
2.2.1,1999				
areer 100-Yard R	ushers (181 Total)			

Rushers (181 Total)

- 34; Stump Mitchell – 14; Jim Otis – 9; Edgerrin James – 8; 6; Johnny Johnson – 6; Ollie Matson – 6; Johnny Roland – ow – 5; Kenyan Drake – 5; Terry Metcalf – 5; Charley Trippi – on – 4; Tim Hightower – 4; Chris Johnson - 4; Ronald Moore 3; John Grigas – 3; Garrison Hearst – 3; MacArthur Lane – - 3; Adrian Murrell - 3; Marcel Shipp - 3; Beanie Wells - 3; - 2; George Grosvenor - 2; Pat Harder – 2; Adrian Peterson man – 2; Emmitt Smith – 2; LaRod Stephens-Howling – 2; ne Each: Joe Childress; Bobby Joe Conrad; Willis Crenshaw; ; Cid Edwards; Andre Ellington; Prentice Gautt; LeShon as Jones; Jerry Latin; Dave Mann; Derrick McAdoo; Doug Thompson; Bill Thornton; Kerwynn Williams. ise record

2021 ARIZONA CARDINALS MEDIA GUIDE



100-YARD RECEIVING GAMES

			100-	TANE	NE C		IVING G				
	Date	Player	Opponent	Receptions	Yards		Date	Player	Opponent	Receptions	Yards
,	• Dec. 20, 2020	DeAndre Hopkin	s vs. Philadelphia	9	169	*	Jan. 3, 2009	Larry Fitzgerald	vs. Atlanta	6	101
÷	⁺ Dec. 13, 2020	DeAndre Hopkin		9	136	*		Larry Fitzgerald		5	130
				7	127	×	0000, 200, 2000			3	101
	Nov. 15, 2020	DeAndre Hopkin					DCC. 21, 2000		at New England		
	Nov. 8, 2020	Christian Kirk	vs. Miami	5	123		Nov. 16, 2008	Larry Fitzgerald		10	151
	Oct. 25, 2020	DeAndre Hopkin	s vs. Seattle	10	103			Anquan Boldin	at Seattle	13	186
	Oct. 11, 2020	DeAndre Hopkin	s at N.Y. Jets	6	131		Nov. 10, 2008	Steve Breaston	vs. San Francisco	7	124
	Sept. 27, 2020	DeAndre Hopkin	s vs. Detroit	10	137		Oct. 26, 2008	Larry Fitzgerald	at Carolina	7	115
	Sept. 13, 2020	•		14	151		Oct. 12, 2008	Steve Breaston	vs. Dallas	8	102
	•		s @ San Francisco								
	Nov. 10, 2019	Christian Kirk	at Tampa Bay	6	138		Sept. 28, 2008	Anquan Boldin	at N.Y. Jets	10	119
	Sept. 15, 2019	Christian Kirk	at Baltimore	6	114			Steve Breaston	at N.Y. Jets	9	122
,	÷	Larry Fitzgerald	at Baltimore	5	104	*		Larry Fitzgerald	at N.Y. Jets	8	122
÷	⁺ Sept. 8, 2019	Larry Fitzgerald		8	113	*	Sept. 21, 2008	Larry Fitzgerald		7	109
	•					×	5cpt. 21, 2000		-		
	Oct. 28, 2018	, ,	vs. San Francisco	8	102	Ŷ	Sept. 14, 2008	Larry Fitzgerald		6	153
	Dec. 24, 2017	Larry Fitzgerald		9	119			Anquan Boldin	vs. Miami	6	140
	Nov. 9, 2017	Larry Fitzgerald	vs. Seattle	10	113		Dec. 30, 2007	Larry Fitzgerald	vs. St. Louis	11	171
	Oct. 15, 2017	Larry Fitzgerald		10	138		Dec. 23, 2007	Anguan Boldin	vs. Atlanta	13	162
	Oct. 1, 2017	Jaron Brown	vs. San Francisco	8	105		Dec. 9, 2007	Jerheme Urban	at Seattle	6	123
	Sept. 25, 2017			13	149		Nov, 25, 2007	, 5	vs. San Francisco	9	156
	Sept. 17, 2017	J.J. Nelson	at Indianapolis	5	120	*	Oct. 7, 2007	Larry Fitzgerald	at St. Louis	9	136
	Dec. 24, 2016	J.J. Nelson	at Seattle	3	132	*	Sept. 30, 2007	Larry Fitzgerald	vs. Pittsburgh	10	120
	Nov. 27, 2016	David Johnson	at Atlanta	8	103		Sept. 23, 2007	Anguan Boldin	at Baltimore	14	181
							•				
	Nov. 13, 2016	, ,	vs. San Francisco	12	132		Dec. 31, 2006	Anquan Boldin	at San Diego	4	112
		Michael Floyd	vs. San Francisco	5	101		Nov. 26, 2006	Larry Fitzgerald	at Minnesota	11	172
	Oct. 2, 2016	John Brown	vs. Los Angeles	10	144			Anquan Boldin	at Minnesota	9	140
	Jan. 16, 2016	Larry Fitzgerald	vs. Green Bav	8	176		Oct. 16, 2006	Anguan Boldin	vs. Chicago	12	136
	Dec. 27, 2015	Michael Floyd	vs. Green Bay	6	111		Sept. 24, 2006	Anguan Boldin	vs. St. Louis	10	129
		,	,								
	** Dec. 10, 2015	Michael Floyd	vs. Minnesota	5	102		Sept. 10, 2006	, ,	vs. San Francisco	9	133
	Dec. 6, 2015	John Brown	at St. Louis	6	113	*:	* Dec. 18, 2005	Anquan Boldin	at Houston	8	134
,	**	Michael Floyd	at St. Louis	7	104	*:	* Dec. 11, 2005	Anguan Boldin	vs. Washington	9	114
	Nov. 22, 2015	J.J. Nelson	vs. Cincinnati	4	142	*:	* Dec. 4, 2005	Anguan Boldin	at San Francisco	11	156
	Nov. 15, 2015	Larry Fitzgerald		10	130		0000 1,2000		at San Francisco	8	129
	1100.15,2015						× NL 07 0005	, ,			
,	r	Michael Floyd	at Seattle	7	113		* Nov. 27, 2005	Anquan Boldin	vs. Jacksonville	10	115
,	• Nov. 1, 2015	Michael Floyd	at Cleveland	4	106	*:	* Nov. 20, 2005	Anquan Boldin	at St. Louis	8	105
	Oct. 18, 2015	John Brown	at Pittsburgh	10	196	*		Larry Fitzgerald	at St. Louis	9	104
,			vs. San Francisco	9	134	*	Nov. 13, 2005	Larry Fitzgerald		9	141
4	5cpt. 27, 2015	, ,				×		, ,			
	Sept. 20, 2015	, ,	5	8	112			Larry Fitzgerald		8	102
	Dec. 28, 2014	Michael Floyd	at San Francisco	8	153		* Oct. 9, 2005	Anquan Boldin	vs. Carolina	10	162
	Nov. 9, 2014	Larry Fitzgerald	vs. St. Louis	9	112	*		Larry Fitzgerald	vs. Carolina	9	136
	Oct. 26, 2014	Larry Fitzgerald	vs. Philadelphia	7	160	*:	* Oct. 2, 2005	Anguan Boldin	vs. San Francisco	8	116
	0 cu 20/ 201 1	John Brown	vs. Philadelphia	5	119	*	0 cu 2, 2000	•	vs. San Francisco	7	102
	0.1 5 2014		•				C	, ,			
	Oct. 5, 2014	Andre Ellington		4	112		Sept. 18, 2005	Anquan Boldin	vs. St. Louis	8	119
	Sept. 21, 2014	Michael Floyd	vs. San Francisco	5	114		Sept. 11, 2005	Larry Fitzgerald	at N.Y. Giants	13	155
	Sept. 8, 2014	Michael Floyd	vs. San Diego	5	119		Dec. 26, 2004	Anguan Boldin	at Seattle	7	107
	Dec. 29, 2013	,	vs. San Francisco	6	113		Dec. 12, 2004	Anguan Boldin	vs. San Francisco	9	109
,		, ,		7	104						
	1101.21,2015	Michael Floyd	vs. Indianapolis				Dec. 21, 2003	Anquan Boldin	at Seattle	10	122
,	[•] Nov. 17, 2013	Michael Floyd	at Jacksonville	6	193		Dec. 7, 2003	Anquan Boldin	at San Francisco	9	123
	Oct. 13, 2013	Larry Fitzgerald	vs. San Francisco	6	117		Nov. 23, 2003	Anquan Boldin	vs. St. Louis	6	123
	Dec. 30, 2012	Michael Floyd	at San Francisco	8	166		Nov. 9, 2003	Anguan Boldin	at Pittsburgh	8	118
	Dec. 23, 2012			8	111		Sept. 7, 2003	Anquan Boldin	-	10	217
	Oct. 21, 2012	, ,	5				•	Jason McAddley			
		Andre Roberts	at Minnesota	7	103		Nov. 10, 2002	,		5	113
		Andre Roberts	vs. Miami	6	118		Oct. 20, 2002	David Boston	vs. Dallas	6	110
	Sept. 23, 2012	Larry Fitzgerald	vs. Philadelphia	9	114		Sept. 8, 2002	David Boston	at Washington	7	138
,		Larry Fitzgerald		9	149		Dec. 30, 2001	David Boston	at Carolina	7	127
÷		Larry Fitzgerald		6	105	*		David Boston	vs. Washington	6	132
	Dec. 11, 2011		vs. San Francisco	7	149	×	,	David Boston	at Oakland	6	106
						I	0 0 0 1 2 0 0 1				
	Dec. 4, 2011	Andre Roberts	vs. Dallas	6	111	*	Nov. 25, 2001	David Boston	at San Diego	6	121
	Nov. 13, 2011	Larry Fitzgerald	at Philadelphia	7	146		Nov. 18, 2001	Frank Sanders	vs. Detroit	7	127
	Oct. 2, 2011	Larry Fitzgerald	vs. N.Y. Giants	8	102	*	Nov. 11, 2001	David Boston	vs. N.Y. Giants	9	137
	Sept. 18, 2011	, ,		7	133	*		David Boston	vs. Philadelphia	8	138
		, ,	5			*	11011 1/ 2001				
	Sept. 11, 2011		vs. Carolina	3	105	I	0 00 20, 200 .	David Boston	at Dallas	9	108
	Jan. 2, 2011		at San Francisco	11	125	*	Oct. 21, 2001	David Boston	vs. Kansas City	7	131
	Dec. 25, 2010	Andre Roberts	vs. Dallas	5	110		Oct. 7, 2001	MarTay Jenkins	at Philadelphia	6	119
	Dec. 19, 2010	Larry Fitzgerald	at Carolina	9	125		Sept. 23, 2001	David Boston	vs. Denver	8	145
	Nov. 7, 2010	Larry Fitzgerald		7	107		Dec. 3, 2000	David Boston	at Cincinnati	9	184
		, ,									
	Oct. 31, 2010	Steve Breaston	vs. Tampa Bay	8	147		Oct. 15, 2000	David Boston	vs. Philadelphia	6	123
	Sept. 12, 2010	Steve Breaston	at St. Louis	7	132		Sept. 10, 2000	David Boston	vs. Dallas	6	102
	Jan. 10, 2010	Steve Breaston	vs. Green Bay	7	125	*	Sept. 3, 2000	David Boston	at N.Y. Giants	9	128
	Dec. 27, 2009	Anguan Boldin	vs. St. Louis	8	116	*:	* Jan. 2, 2000	Frank Sanders	at Green Bay	13	118
	Dec. 6, 2009	Larry Fitzgerald		8	143		,	Rob Moore	at Green Bay	6	120
,							* Day 26 1000		,		
,	1101.22,2005	Anquan Boldin		8	103	*	* Dec. 26, 1999	Frank Sanders	at Atlanta	3	106
,	⁺ Nov. 15, 2009	Anquan Boldin	vs. Seattle	8	105		Nov. 28, 1999	Rob Moore	at N.Y. Giants	7	102
	Nov. 8, 2009	Larry Fitzgerald	at Chicago	9	123		Oct. 10, 1999	David Boston	vs. N.Y. Giants	8	101
	Oct. 18, 2009	Larry Fitzgerald	5	13	100	*	Dec. 27, 1998	Frank Sanders	vs. San Diego	8	106
		, ,				¥			5		
	Sept. 13, 2009	5	vs. San Francisco	12	121	Û	Dec. 20, 1998	Frank Sanders	vs. New Orleans	10	138
)	100.1,2009	, ,	vs. Pittsburgh (SB X		127		Dec. 13, 1998	Rob Moore	at Philadelphia	7	109
		Larry Fitzgerald	vs. Philadelphia	9	152		Nov. 29, 1998	Frank Sanders	at Kansas City	6	100
,	⁺ Jan. 18, 2009	Larry mageraid	vs. Fillaueipilla	9	152	I	1101.25, 1550	i fuffic buffacto	at hansas city	0	100



	Data	Dlaver	Oppopp	Decentions	Varde		Data	Dlaver	Oppopopt	Decentions	Varde
-	<u>Date</u> Nov. 1, 1998	Player Rob Moore	Opponent at Detroit	Receptions 5	107	-	Date Sept. 16, 1984	Player Roy Green	Opponent at Indianapolis	Receptions 8	183
	Oct. 4, 1998		vs. Oakland	10	118		Nov. 13, 1983	,	vs. Seattle	6	130
*	Dec. 7, 1997		vs. Washington	5	114		Oct. 24, 1983	,	vs. N.Y. Giants	6	100
*	Nov. 30, 1997	Rob Moore	vs. Pittsburgh	8	188		Sept. 18, 1983	Roy Green	vs. San Francisco	8	133
*	Nov. 23, 1997	Rob Moore	at Baltimore	8	112		Sept. 11, 1983	,	vs. Dallas	7	105
*	Nov. 16, 1997	Rob Moore	at N.Y. Giants	8	139		Jan. 8, 1983	Roy Green	at Green Bay	9	113
		Frank Sanders	at N.Y. Giants	9	188		(SB Tournamen				
v	Oct. 19, 1997	Rob Moore	at Philadelphia	6	101		Sept. 19, 1982	,	vs. Dallas	10	170
*	Oct. 5, 1997	Rob Moore	vs. Minnesota	8	108		Nov. 22, 1981	Pat Tilley	at Baltimore	5	158
	Sept. 28, 1997 Sept. 7, 1997	Rob Moore	at Tampa Bay vs. Dallas	8 6	147 108		Oct. 18, 1981 Sept. 20, 1981	Pat Tilley Roy Green	at Atlanta vs. Washington	8 4	100 115
	Aug. 31, 1997	Frank Sanders	at Cincinnati	6	105	*	Nov. 9, 1980	Pat Tilley	vs. Atlanta	4	120
	Nov. 24, 1996	Rob Moore	vs. Philadelphia	9	156		Nov. 2, 1980	Pat Tilley	vs. Dallas	5	145
	Oct. 27, 1996	Rob Moore	vs. N.Y. Jets	7	143		Oct. 26, 1980	Mel Gray	at Baltimore	7	101
	Sept. 29, 1996		vs. St. Louis	9	143		Sept. 21, 1980	,	at Detroit	10	128
	Sept. 1, 1996	Larry Centers	at Indianapolis	11	108		Nov. 25, 1979	Pat Tilley	at Cincinnati	5	134
	Dec. 25, 1995	Larry Centers	vs. Dallas	12	172		Sept. 23, 1979	Dave Stief	vs. Washington	6	125
	Dec. 9, 1995	Rob Moore	at San Diego	5	104			Pat Tilley	vs. Washington	7	114
	Nov. 26, 1995	Rob Moore	vs. Atlanta	8	121		Dec. 17, 1978	Dave Stief	vs. Atlanta	9	183
	0 -+ 0 1005	Larry Centers	vs. Atlanta	7	101		Nav. 5, 1070	Pat Tilley	vs. Atlanta	7	105
	Oct. 8, 1995 Sept. 24, 1995	Frank Sanders	at N.Y. Giants at Dallas	6 9	108 154		Nov. 5, 1978 Oct. 22, 1978	Pat Tilley	vs. N.Y. Giants at N.Y. Jets	4	101 105
	Sept. 24, 1995 Sept. 10, 1995		vs. Philadelphia	5	102		Oct. 22, 1978 Oct. 8, 1978	Mel Gray Mel Gray	vs. Baltimore	4	103
	Dec. 4, 1994	Gary Clark	at Houston	6	120		Sept. 24, 1978		at Dallas	7	107
	Jan. 2, 1994	Gary Clark	at Atlanta	9	121		Sept. 17, 1978	,	vs. Washington	, 7	123
	Dec. 19, 1993	Gary Clark	at Seattle	12	152		Nov. 20, 1977	Mel Gray	vs. Philadelphia	4	142
	Dec. 5, 1993	Gary Clark	vs. L.A. Rams	8	159		Nov. 25, 1976	Ike Harris	at Dallas	6	113
	Oct. 24, 1993	Anthony Edward	s at San Francisco	4	112		Nov. 14, 1976	Ike Harris	at Los Angeles	8	130
	Oct. 17, 1993	Ricky Proehl	vs. Washington	5	115			Pat Tilley	at Los Angeles	6	120
	Dec. 6, 1992	Ricky Proehl	vs. San Diego	6	112		Oct. 31, 1976	Mel Gray	vs. San Francisco	3	115
	Nov. 29, 1992	Ricky Proehl	at Washington	7	104		Oct. 17, 1976	Mel Gray	vs. Dallas	7	152
	Nov. 8, 1992	Ricky Proehl	at L.A. Rams	9	126		Oct. 10, 1976	Mel Gray	at Philadelphia	6	103
	Oct. 11, 1992	Ernie Jones	at N.Y. Giants	6	125		* Nov. 23, 1975	Mel Gray	at N.Y. Jets	4	116
	Sept. 13, 1992 Sept. 29, 1991		vs. Philadelphia vs. New England	5 8	109 145		[•] Nov. 16, 1975 Oct. 25, 1975	Mel Gray Mel Gray	vs. Washington at N.Y. Giants	7 7	109 187
	Sept. 29, 1991	Ricky Proehl	vs. New England	4	145		Sept. 28, 1975	,	at Dallas	5	114
	Dec. 29, 1990	Ricky Proehl	vs. Philadelphia	7	132		Nov. 24, 1974	Mel Gray	at N.Y. Giants	5	102
	Dec. 23, 1990	Roy Green	vs. N.Y. Giants	8	147		Oct. 27, 1974	Earl Thomas	vs. Washington	4	106
	· · · · · , · · · ·	Ernie Jones	vs. N.Y. Giants	4	130		Oct. 13, 1974	Jackie Smith	vs. Dallas	3	110
	Dec. 9, 1990	Ricky Proehl	at Atlanta	6	102		Oct. 6, 1974	Mel Gray	at San Francisco	3	124
	Nov. 18, 1990	Roy Green	vs. Green Bay	4	102		Oct. 28, 1973	Mel Gray	vs. N.Y. Giants	5	125
		Ernie Jones	vs. Green Bay	7	117		Oct. 14, 1973	Ahmad Rashad	vs. Philadelphia	5	104
	Dec. 3, 1989	Roy Green	vs. Washington	8	116		Sept. 23, 1973		vs. Washington	5	129
	Nov. 12, 1989		vs. Dallas	3	139		Dec. 17, 1972	Walker Gillette	vs. Philadelphia	4	108
	Oct 15 1090	Rob Await	vs. Dallas	6	105		Dec. 10, 1972	Bobby Moore	vs. Los Angeles	2 5	113
*	Oct. 15, 1989 Oct. 8, 1989	Ernie Jones J.T. Smith	vs. Philadelphia at Washington	8 8	114 114		Nov. 12, 1972 Dec. 5, 1971		at Dallas vs. Green Bay	3	110 102
*	Oct. 1, 1989	J.T. Smith	vs. San Diego	11	123		Nov. 21, 1971	John Gilliam	vs. Philadelphia	6	166
	Sept. 17, 1989		at Seattle	8	166		Oct. 24, 1971	Jackie Smith	vs. San Francisco	3	103
*	,	J.T. Smith	at Seattle	7	104		Oct. 3, 1971	Mel Gray	vs. N.Y. Giants	2	124
*	Sept. 10, 1989	J.T. Smith	at Detroit	10	121		Sept. 27, 1971	John Gilliam	vs. N.Y. Jets	6	136
	Dec. 10, 1988	Ernie Jones	vs. Philadelphia	6	166		Dec. 20, 1970	John Gilliam	at Washington	5	125
		J.T. Smith	at Houston	10	114		Dec. 13, 1970	Jackie Smith	vs. N.Y. Giants	4	115
&		Roy Green	vs. N.Y. Giants	9	176		-	MacArthur Lane	vs. N.Y. Giants	5	106
	Oct. 9, 1988	Roy Green	vs. Pittsburgh	4	119		Dec. 6, 1970	John Gilliam	at Detroit	4	105
	Sept. 18, 1988		at Tampa Bay	6 5	103		Oct. 25, 1970 Oct. 11, 1970	John Gilliam	at N.Y. Giants	7 5	119 149
	Dec. 27, 1987	Jay Novacek Roy Green	at Tampa Bay at Dallas	5	102 112			Jackie Smith John Gilliam	vs. New Orleans at Los Angeles	5	133
	Dec. 27, 1907	J.T. Smith	at Dallas	11	102		Sept. 10, 1970	Jackie Smith	at Los Angeles	4	102
	Nov. 29, 1987	J.T. Smith	at Atlanta	10	102		Nov. 9, 1969	Jackie Smith	vs. N.Y. Giants	6	102
	Nov. 8, 1987	Rob Await	vs. Tampa Bay	9	124		Nov. 2, 1969	Dave Williams	vs. New Orleans	8	164
	Nov. 1, 1987	J.T. Smith	vs. Philadelphia	10	112	*		John Gilliam	vs. New Orleans	5	106
	Oct. 4, 1987	J.T. Smith	at Washington	6	116	*	Oct. 26, 1969	John Gilliam	at Cleveland	4	192
	Sept. 20, 1987	Roy Green	at San Diego	7	139		Oct. 5, 1969	John Gilliam	at Pittsburgh	10	197
	Dec. 7, 1986	J.T. Smith	at Philadelphia	10	131		Sept. 21, 1969	Dave Williams	at Dallas	6	104
		Roy Green	at Philadelphia	6	100		Nov. 10, 1968	Bobby Joe Conrad	5	5	133
*	,	J.T. Smith	vs. New Orleans	8	106	*		Dave Williams	vs. Pittsburgh	5	114
*	Nov. 9, 1986	J.T. Smith	at San Francisco	10	154	¥	Nov 3 1000	Jackie Smith	vs. Pittsburgh	5	104
	Nov. 28, 1985	Pat Tilley	at Dallas	6	115	î	Nov. 3, 1968	Dave Williams	at Philadelphia	3	100
	Nov. 4, 1985 Dec. 16, 1984	Pat Tilley Roy Green	vs. Dallas at Washington	6 8	113 196		Oct. 27, 1968 Dec. 17, 1967	Jackie Smith Jackie Smith	vs. New Orleans at N.Y. Giants	4	147 152
	500.10,1904	Ottis Anderson	at Washington	12	190		Nov. 23, 1967	Jackie Smith	at Dallas	o 4	116
	Nov. 18, 1984	Ottis Anderson	at N.Y. Giants	6	112		Nov. 5, 1967	Jackie Smith	at Washington	4	103
	Nov. 4, 1984	Roy Green	vs. L.A. Rams	5	105		Oct. 30, 1967	Dave Williams	vs. Green Bay	6	147
*	Oct. 21, 1984	Roy Green	vs. Washington	6	163		Oct. 22, 1967	Bobby Joe Conrad	,	8	115
*	Oct. 14, 1984	Roy Green	vs. Chicago	6	166			Jackie Smith	vs. Philadelphia	4	116
*	Oct. 7, 1984	Roy Green	at Dallas	8	189		Oct. 1, 1967	Billy Gambrell	vs. Detroit	5	117



**

Date	Player	Opponent	Receptions	Yards		Date	Player	Opponent	Receptions	Yards
Dec. 17, 1966	Billy Grambell	vs. Cleveland	5	111		Nov. 28, 1954	Ollie Matson	at Pittsburgh	5	161
Nov. 13, 1966	Jackie Smith	at Pittsburgh	5	106		Dec. 13, 1953	Gern Nagler	at Chicago Bear	s 5	109
Nov. 6, 1966	Jackie Smith	at N.Y. Giants	3	103		Nov. 1, 1953	Gern Nagler	vs. N.Y. Giants	10	124
Sept. 18, 1966	Jackie Smith	at N.Y. Giants	7	136		Oct. 18, 1953	Don Stonesifer	at N.Y. Giants	8	112
Dec. 11, 1965	Bobby Joe Conrad	at Dallas	8	126		Dec. 14, 1952	Don Stonesifer	at Chicago Bears	7	111
Nov. 21, 1965	Jackie Smith	vs. N.Y. Giants	5	105		Oct. 26, 1952	Ollie Matson	vs. Pittsburgh	3	121
Nov. 7, 1965	Billy Grambrell	vs. Pittsburgh	3	100		Dec. 9, 1951	Fran Polsfoot	vs. Washington	6	121
Oct. 10, 1965	Bobby Joe Conrad	at Washington	6	121		Nov. 4, 1951	Fran Polsfoot	vs. Cleveland	8	129
Sept. 26, 1965	Sonny Randle	at Cleveland	7	198		Dec. 10, 1950	Bob Shaw	at Pittsburgh	7	128
Sept. 19, 1965	Jackie Smith	at Philadelphia	5	115		Nov. 5, 1950	Bob Shaw	vs. Cleveland	5	111
Dec. 13, 1964	Jackie Smith	vs. Philadelphia	9	145		Oct. 22, 1950	Fran Polsfoot	at Washington	5	144
Nov. 22, 1964	Bobby Joe Conrad	vs. Philadelphia	5	110		Oct. 2, 1950	Bob Shaw	vs. Baltimore	8	165
Nov. 1, 1964	Jackie Smith	at N.Y. Giants	5	124		Dec. 11, 1949	Charlie Trippi	at Chicago Bears	8	123
	Bobby Joe Conrad	at N.Y. Giants	6	124		Nov. 27, 1949	Bob Ravensberg	vs. Green Bay	5	114
Oct. 4, 1964	Sonny Randle	at Washington	5	139	*	Nov. 14, 1948	Mal Kutner	at Pittsburgh	6	126
Sept. 20, 1964	Sonny Randle	at Cleveland	4	121	*	Nov. 7, 1948	Mal Kutner	vs. Detroit	6	143
Dec. 8, 1963	Bobby Joe Conrad	vs. Philadelphia	6	122		Oct. 31, 1948	Billy Dewell	at L.A. Rams	8	144
Nov. 3, 1963	Joe Childress	vs. N.Y. Giants	5	118		Oct. 17, 1948	Mal Kutner	at N.Y. Giants	6	128
Oct. 27, 1963	Sonny Randle	at Washington	3	102	*	Nov. 23, 1947	Mal Kutner	at Washington	8	133
Oct. 20, 1963	Bobby Joe Conrad	vs. Green Bay	8	112	*	Nov. 16, 1947	Mal Kutner	vs. Green Bay	5	100
Oct. 13, 1963	Jackie Smith	vs. Pittsburgh	9	212		Nov. 2, 1947	Mal Kutner	vs. L.A. Rams	5	108
Oct. 6, 1963	Sonny Randle	at Minnesota	6	159		Oct. 26, 1947	Billy Dewell	vs. Boston	9	116
Dec. 16, 1962	Taz Anderson	vs. Philadelphia	8	175		Sept. 28, 1947	Mal Kutner	vs. Detroit	7	160
	Sonny Randle	vs. Philadelphia	3	134		Nov. 10, 1946	Mal Kutner	vs. Green Bay	4	127
Dec. 9, 1962	Sonny Randle	vs. Dallas	5	105	*	Nov. 3, 1946	Billy Dewell	at Boston	6	109
*	Bobby Joe Conrad	vs. Dallas	6	128	*	Oct. 27, 1946	Billy Dewell	vs. L.A. Rams	5	119
* Dec. 2, 1962	Bobby Joe Conrad	at Pittsburgh	7	106		Oct. 20, 1946	Mal Kutner	at N.Y. Giants	3	118
Nov. 11, 1962	Bobby Joe Conrad	vs. Pittsburgh	4	101		Oct. 13, 1946	Billy Dewell	at Detroit	5	132
Nov. 4, 1962	Bobby Joe Conrad	at N.Y. Giants	16	256		Nov. 18, 1945	Ed Rucinski	vs. Cleveland Ram	s 6	100
Oct. 28, 1962	Sonny Randle	at Dallas	3	144		Nov. 2, 1941	Billy Dewell	at N.Y. Giants	8	131
Oct. 7, 1962	Bobby Joe Conrad	vs. N.Y. Giants	6	105		Oct. 8, 1939	Bill Smith	at Green Bay	6	128
Sept. 30, 1962	Sonny Randle	at Washington	6	122		Nov. 27, 1938	Gaynell Tinsley	vs. Cleveland Ram	s 7	167
Dec. 10, 1961	Sonny Randle	vs. Dallas	7	116		Dec. 5, 1937	Gaynell Tinsley	vs. Chicago Bears	6	155
Dec. 3, 1961	Bobby Joe Conrad	vs. Washington	4	128		Oct. 10, 1937	Gaynell Tinsley	at Green Bay	6	148
Oct. 8, 1961	Billy Stacy	vs. N.Y. Giants	3	161			Gaynell Tinsley	at Washington	3	167
Dec. 18, 1960	Sonny Randle	vs. Pittsburgh	5	115	*	and ** - denotes	s same receiver, co	nsecutive games		
Nov. 20, 1960	Sonny Randle	at Washington	11	146						
Nov. 13, 1960	Sonny Randle	at Cleveland	7	104	C	areer 100-Yard Re	eceivers (389 Total)	:		
Sept. 23, 1960	John David Crow	at L.A. Rams	5	125	La	arry Fitzgerald –	49; Anquan Boldi	n – 27; Jackie Smith	n – 22; Roy G	reen –
	Sonny Randle	at L.A. Rams	7	159	20	0; Rob Moore –	18; Mel Gray – 17;	David Boston – 16;	Bobby Joe C	onrad
Oct. 4, 1959	Woodley Lewis	vs. Cleveland	8	106	-	14; Sonny Randl	e – 14; Pat Tilley –	14; J.T. Smith – 13;	Michael Floy	d – 12;
Sept. 27, 1959	Woodley Lewis	vs. Washington	4	115	Fr	rank Sanders – 1	2; John Gilliam – 9	; Mal Kutner – 9; De	Andre Hopk	ns – 7;
Dec. 13, 1958	Joe Childress	at Pittsburgh	8	118	E	rnie Jones – 7; W	oodley Lewis – 7; I	Ricky Proehl – 7; Bill	y Dewell – 6	Steve

Breaston - 5; Dave Williams - 5; John Brown - 4; Gary Clark - 4; Gaynell Tinsley - 4; Gern Nagler - 4; Andre Roberts - 4; Billy Grambell - 3; Bob Shaw - 3; Don Stonesifer - 3; Fran Polsfoot - 3; Larry Centers - 3; Christian Kirk - 3: Ollie Matson - 3: J.J. Nelson - 3 Two Each: Ottis Anderson: Rob Await; Joe Childress; John David Crow; Ike Harris; Dave Stief; One Each: Ahmad Rashad; Anthony Edwards; Bill Smith; Billy Stacy; Bob Ravensburg; Bobby Moore; Charlie Trippi; Earl Thomas; Ed Rucinski; Jason McAddley; Jay Novacek; Jerheme Urban; MacArthur Lane; MarTay Jenkins; Randal Hill; Taz Anderson; Walker Gillette; Tim Hightower; Early Doucet; Andre Ellington; David Johnson; Jaron Brown.

ALL-TIME RECEIVING GAMES OF 160+ YARDS

7 130

4

7

4

6 162

2

6 152

5 107

5 153

9 144

132

150

152

137

256 Sonny Randle at N.Y. Giants, Nov. 4, 1962 (16 rec., TD)

at Philadelphia

at Washington

vs. Philadelphia

vs. Philadelphia

vs. Philadelphia

at Washington

vs. Washington

at Washington

vs. N.Y. Giants

at Cleveland

* Nov. 16, 1958 Woodley Lewis

Nov. 24, 1957 Ollie Matson

* Nov. 9, 1958

* Nov. 2, 1958

Oct. 12, 1958

Dec. 14, 1957

Nov. 3, 1957

Oct. 20, 1957

Oct. 6, 1957

Dec. 12, 1954

Woodley Lewis

Woodley Lewis

Woodley Lewis

Woodley Lewis

Don Stonesifer

Gern Nagler

Gern Nagler

John David Crow

- 217 Anguan Boldin at Detroit, Sept. 7, 2003 (10 rec., 2 TD)
- 212 Jackie Smith vs. Pittsburgh, Oct. 13, 1963 (9 rec., 2 TD)
- 198 Sonny Randle at Cleveland, Sept. 26, 1965 (7 rec., 3 TD)
- 197 John Gilliam at Pittsburgh, Oct. 6, 1969 (10 rec., TD)
- 196 John Brown at Pittsburgh, Oct. 18, 2015 (10 rec.) Roy Green at Washington, Dec. 16, 1984 (8 rec., 2 TD)
- 193 Michael Floyd at Jacksonville, Nov. 17, 2013 (6 rec., TD)
- 192 John Gilliam at Cleveland, Oct. 26, 1969 (4 rec., 3 TD)
- 190 Frank Sanders vs. Dallas, Nov. 15, 1998 (11 rec., TD)
- 189 Roy Green at Dallas, Oct. 7, 1984 (8 rec., 2 TD)
- 188 Rob Moore vs. Pittsburgh, Nov. 30, 1997 (8 rec.)
- Frank Sanders at N.Y. Giants, Nov. 16, 1997 (9 rec., TD) 187 Mel Gray at N.Y. Giants, Oct. 25, 1975 (7 rec., 2 TD)
- 186 Anguan Boldin at Seattle, Nov. 16, 2008 (13 rec.)
- 184 David Boston at Cincinnati, Dec. 3, 2000 (9 rec., 2 TD)
- 183 Roy Green at Indianapolis, Sept. 16, 1984 (8 rec., 2 TD) Dave Stief vs. Atlanta, Dec. 17, 1978 (9 rec., TD)
- 181 Anguan Boldin at Baltimore, Sep. 23, 2007 (14 rec., 2 TD) 176 Larry Fitzgerald vs. Green Bay, Jan. 16, 2016 (8 rec., TD)
- Roy Green vs. N.Y. Giants, Nov. 13, 1988 (9 rec., TD) 175 Taz Anderson vs. Philadelphia, Dec. 16, 1962 (8 rec.)

- 172 Larry Fitzgerald at Minnesota, Nov. 26, 2006 (11 rec.) Larry Centers vs. Dallas, Dec. 25, 1995 (12 rec.)
- 171 Larry Fitzgerald vs. St. Louis, Dec. 30, 2007 (11 rec., 2 TD)
- 170 Roy Green vs. Dallas, Sept. 19, 1982 (10 rec., TD)
- 169 DeAndre Hopkins vs. Philadelphia, Dec. 20, 2020 (9 rec., TD)
- 167 Gus Tinsley vs. Cleveland, Nov. 27, 1938 (6 rec., TD)
- 166 Michael Floyd at San Francisco, Dec. 30, 2012 (8 rec., TD) Larry Fitzgerald at Carolina, Jan. 10, 2009 (Div. Playoff) (8 rec., TD) Roy Green at Seattle, Sept. 17, 1989 (8 rec., 3 TD) Ernie Jones vs. Philadelphia, Dec. 10, 1988 (6 rec., TD) Roy Green vs. Chicago, Oct. 14, 1984 (6 rec.) John Gilliam vs. Philadelphia, Nov. 21, 1971 (6 rec.)
- 165 Bob Shaw vs. Baltimore, Oct. 2, 1950 (8 rec., 5 TD)
- 164 Dave Williams vs. New Orleans, Nov. 2, 1969 (8 rec., 4 TD) 163 Roy Green vs. Washington, Oct. 21, 1984 (6 rec., 2 TD)
- Don Stonesifer vs. Washington, Nov. 21, 1954
- 162 Anguan Boldin vs. Atlanta, Dec. 23, 2007 (13 rec., 2 TD) Anguan Boldin vs. Carolina, Oct. 9, 2005 (10 rec., TD) Woodley Lewis at Philadelphia, Dec. 15, 1957 (6 rec., 3 TD)
- 161 Billy Stacy vs. N.Y. Giants, Oct. 8, 1961 (3 rec., TD) Ollie Matson at Pittsburgh, Nov. 28, 1954 (5 rec., TD)
- 160 Larry Fitzgerald vs. Philadelphia, Oct. 26, 2014 (7 rec., TD) Mal Kutner vs. Detroit, Sept. 28, 1947

300-YARD PASSING GAMES

Date	Player	Opponent	Att	Comp	Yards
Dec. 20, 2020	Kyler Murray	vs. Philadelphia	36	27	406
Oct. 25, 2020	Kyler Murray	vs. Seattle	48	34	360
Oct. 11, 2020	Kyler Murray	at N.Y. Jets	37	27	380
Dec. 29, 2019	Kyler Murray	at L.A. Rams	42	26	325
Nov. 10, 2019	Kyler Murray	at Tampa Bay	44	27	324
Oct. 13, 2019	Kyler Murray	vs. Atlanta	37	27	340
* Sept. 15, 2019	Kyler Murray	at Baltimore	40	25	349
* Sept. 8, 2019	Kyler Murray	vs. Detroit	54	29	308
Oct. 1, 2017	Carson Palmer	vs. San Francisco	51	33	357
Sept. 25, 2017	Carson Palmer	vs. Dallas	48	29	325
Sept. 17, 2017	Carson Palmer	at Indianapolis	36	19	332
Dec. 18, 2016	Carson Palmer	vs. New Orleans	40	28	318
Dec. 4, 2016	Carson Palmer	vs. Washington	46	30	300
* Nov. 13, 2016	Carson Palmer	vs. San Francisco	49	30	376
* Oct. 30, 2016	Carson Palmer	at Carolina	46	35	363
* Oct. 23, 2016	Carson Palmer	vs. Seattle	49	29	342
Sept. 18, 2016	Carson Palmer	vs. Tampa Bay	30	17	304
Jan. 16, 2016	Carson Palmer	vs. Green Bay	41	25	349
& Dec. 10, 2015	Carson Palmer	at Minnesota	35	25	310
& Dec. 6, 2015	Carson Palmer	vs. St. Louis	40	26	356
* Nov. 22, 2015	Carson Palmer	vs. Cincinnati	31	20	317
* Nov. 15, 2015	Carson Palmer	at Seattle	47	29	363
* Nov. 1, 2015	Carson Palmer	at Cleveland	38	23	374
Oct. 18, 2015	Carson Palmer	at Pittsburgh	45	29	421
* Oct. 4, 2015	Carson Palmer	vs. St. Louis	46	29	352



In 2015, Carson Palmer set a franchise record with nine 300-yard passing games along with single-season records for passing yards, TDs and QB rating.

Dete	Diaman	Ormonet	A ++	Comm	Vende
Date	Player	Opponent		Comp	
* Sept. 27, 2015	Carson Palmer		32	20	311
Sept. 13, 2015	Carson Palmer	vs. New Orleans	32	19	307 316
Dec. 28, 2014	Ryan Lindley	at San Francisco	39	23	
* Nov. 16, 2014	Drew Stanton	vs. Detroit	32	21	306
* Oct. 26, 2014	Carson Palmer		42	20	329
* Sept. 8, 2014	Carson Palmer	vs. San Diego	37	24	304
Dec. 29, 2013	Carson Palmer	vs. San Francisco	49	28	407
* Dec. 1, 2013	Carson Palmer	at Philadelphia	41	24	302
* Nov. 24, 2013	Carson Palmer	vs. Indianapolis	37	26	314
* Nov. 17, 2013	Carson Palmer	at Jacksonville	42	30	419
Sept. 8, 2013	Carson Palmer	at St. Louis	40	26	327
Nov. 25, 2012	Ryan Lindley	vs. St. Louis	52	31	312
Nov. 4, 2012	John Skelton	at Green Bay	46	23	306
Sept. 30, 2012	Kevin Kolb	vs. Miami	48	29	324
Dec. 18, 2011	John Skelton	vs. Cleveland	46	28	313
Nov. 13, 2011	John Skelton	at Philadelphia	40	21	315
Sept. 11, 2011	Kevin Kolb	vs. Carolina	27	18	309
Nov. 14, 2010	Derek Anderso		45	23	322
Jan 10, 2010	Kurt Warner	vs. Green Bay (Wild Card		29	379
Dec. 27, 2009	Kurt Warner	vs. St. Louis	38	24	313
Nov. 15, 2009	Kurt Warner	vs. Seattle	38	29	340
* Oct. 11, 2009	Kurt Warner	vs. Houston	38	26	302
* Sept. 27, 2009	Kurt Warner	vs. Indianapolis	52	30	332
Feb. 1, 2009	Kurt Warner	vs. Pittsburgh (SBXLIII)	43	31	377
* Nov. 23, 2008	Kurt Warner	vs. N.Y. Giants	52	32	351
* Nov. 16, 2008	Kurt Warner	at Seattle	44	32	395
* Nov. 10, 2008	Kurt Warner	vs. San Francisco	42	32	328
* Nov. 2, 2008	Kurt Warner	at St. Louis	33	22	343
* Oct. 26, 2008	Kurt Warner	at Carolina	49	35	381
Sept. 28, 2008	Kurt Warner	at N.Y. Jets	57	40#	472
Sept. 14, 2008	Kurt Warner	vs. Miami	24	19	361
* Dec. 30, 2007	Kurt Warner	vs. St. Louis	39	23	300
* Dec. 23, 2007	Kurt Warner	vs. Atlanta	52	35	369
Dec. 9, 2007	Kurt Warner	at Seattle	46	28	337
Nov. 25, 2007	Kurt Warner	vs. San Francisco	48	34	484
Dec. 31, 2006	Kurt Warner	at San Diego	32	22	356
+ Nov. 26, 2006	Matt Leinart	at Minnesota	51	31	405
Sept. 10, 2006	Kurt Warner	vs. San Francisco	37	23	301
& Dec. 4, 2005	Kurt Warner	at San Francisco	45	29	354
& Nov. 27, 2005	Kurt Warner	vs. Jacksonville	46	29	315
* Nov. 13, 2005	Kurt Warner	at Detroit	45	29	359
* Nov. 6, 2005	Kurt Warner	vs. Seattle	48	29	334
& Oct. 9, 2005	Josh McCown	vs. Carolina	46	39	398
& Oct. 2, 2005	Josh McCown	vs. San Francisco	46	32	385
Sept. 18, 2005		vs. St. Louis	41	28	327
Dec. 12, 2004	Josh McCown	vs. San Francisco	44	26	307
Nov. 21, 2004	Shaun King	at Carolina	52	28	343

ALL-TIME PASSING GAMES OF 350+ YARDS

- 522 Boomer Esiason at Washington, Nov. 10, 1996 (35-59), OT
- Kurt Warner vs. San Francisco, Nov. 25, 2007 (34-48), OT 484 472
- Kurt Warner at N.Y. Jets, Sept. 28, 2008 (40-57)
- 468 Neil Lomax at Washington, Dec. 16, 1984 (37-46)
- 465 Jake Plummer vs. Dallas, Nov. 15, 1998 (31–56) 457
- Neil Lomax at San Diego, Sept. 20, 1987 (32-61)
- 431 Steve Beuerlein at Seattle, Dec. 19, 1993 (34-53), OT 428 Charley Johnson vs. Pittsburgh, Oct. 13, 1963 (21-42)
- 421 Carson Palmer at Pittsburgh, Oct. 18, 2015 (29-45)
- 419 Carson Palmer at Jacksonville, Nov. 17, 2013 (30-42)
- 413 Dave Krieg vs. Atlanta, Nov. 26, 1995 (27-43), OT
- 407 Carson Palmer vs. San Francisco, Dec. 29, 2013 (28-49)
- 406 Kyler Murray vs. Philadelphia, Dec. 20, 2020 (27-36)
- Matt Leinart at Minnesota, Nov. 26, 2006 (31-51) 405
- 398 Josh McCown vs. Carolina, Oct. 9, 2005 (29-46)
- 396 Jake Plummer vs. Green Bay, Jan. 2, 2000 (35-57)
- 395 Kurt Warner at Seattle, Nov. 16, 2008 (32-44)
- 394 Jake Plummer vs. New Orleans, Dec. 20, 1998 (32-44)
- 390 Neil Lomax at Philadelphia, Dec. 7, 1986 (30-48), OT
- 388 Jake Plummer at N.Y. Giants, Nov. 16, 1997 (22–33) Neil Lomax vs. Dallas, Nov. 11, 1984 (27-52)
- 386 Charley Johnson vs. Philadelphia, Dec. 16, 1962 (17-32) 385 Josh McCown vs. San Francisco, Oct. 2, 2005 (32–46) Neil Lomax at Green Bay, Jan. 8, 1983 (32-51)*
- 384 Neil Lomax vs. Philadelphia, Dec. 11, 1988 (29-50) Chris Chandler at Dallas, Sept. 20, 1992 (28-43) 383
- Charley Johnson at Philadelphia, Sept. 19, 1965 (20-43) 381 Kurt Warner at Carolina, Oct. 26, 2008 (35-49)
- Timm Rosenbach vs. N.Y. Giants, Dec. 23, 1990 (23-41)

- 380 Kyler Murray at N.Y. Jets, Oct. 11, 2020 (27-37)
- 379 Kurt Warner vs. Green Bay, Jan. 10, 2010 (29-33)
- Kurt Warner vs. Pittsburgh, Feb. 1, 2009 (31-43) (SB XLIII) 377
- 376 Carson Palmer vs. San Francisco, Nov. 13, 2016 (30-49)
- 374 Carson Palmer at Cleveland, Nov. 1, 2015 (23-38)
- Charley Johnson vs. New Orleans, Nov. 2, 1969 (20-37)
- 371 Charley Johnson vs. Philadelphia, Dec. 13, 1964 (28-49) Kurt Warner vs. Atlanta, Dec. 23, 2007 (35-52), OT 369
- Neil Lomax at Atlanta, Nov. 29, 1987 (25-42)
- 367 Boomer Esiason vs. Philadelphia, Nov. 24, 1996 (24-43) 366 Kent Graham vs. St. Louis, Sept. 27, 1996 (37-58), OT
- 365 Charley Johnson at N.Y. Giants, Nov. 4, 1962 (26–41)
- 363 Carson Palmer at Carolina, Oct. 30, 2016 (35-46) Carson Palmer at Seattle, Nov. 15, 2015 (29-47) 361 Kurt Warner vs. Miami, Sept. 14, 2008 (19-24)
- Neil Lomax vs. Washington, Oct. 21, 1984 (20-38)
- 360 Kyler Murray vs. Seattle, Oct. 25, 2020 (34-48), OT
- 359 Kurt Warner at Detroit, Nov. 13, 2005 (29-45)
- 358 Jeff Blake at Detroit, Sept. 7, 2003 (28-46)
- Carson Palmer vs. San Francisco, Oct. 1, 2017 (33-51) 357 356 Carson Palmer at St. Louis, Dec. 6, 2015 (26-40)
- Kurt Warner at San Diego, Jan. 1, 2007 (22-32) 354 Kurt Warner at San Francisco, Dec. 4, 2005 (29-45) Neil Lomax at Dallas, Oct. 7, 1984 (19-29)
- 352 Carson Palmer vs. St. Louis, Oct. 4, 2015 (29-46)
- 353 Neil Lomax vs. N.Y. Giants, Nov. 13, 1988 (23-35) Jim Hart vs. Minnesota, Nov. 11, 1974 (28-42) Jim Hart vs. Pittsburgh, Nov. 10, 1968 (17-40)
- 351 Kurt Warner vs. N.Y. Giants, Nov. 23, 2008 (32-52)



Date	Plaver	Opponent	Δ++	Comp	Yards	Date	Plaver	Opponent	Δtt	Comp	Yards
Nov. 9, 2003	Jeff Blake	at Pittsburgh	43	23	307	Jan. 8, 1983	Neil Lomax	at Green Bay	51	32	385
Sept. 7, 2003	Jeff Blake	at Detroit	46	23	358		(SB Tournament)			52	202
Nov. 18, 2001	Jake Plummer	vs. Detroit	33	20	334	Nov. 1, 1981	Jim Hart	at Washington	39	24	305
Sept. 3, 2000	Jake Plummer	at N.Y. Giants	49	28	318	Nov. 9, 1980	Jim Hart	vs. Atlanta	43	25	344
Jan. 2, 2000	Jake Plummer	vs. Green Bay	57	35	396	'	Jim Hart	vs. N.Y. Giants	31	18	322
Dec. 20, 1998		vs. New Orleans	44	32	394				38	23	329
Nov. 15, 1998		vs. Dallas	56	31	465	Sept. 23, 1979		at Cincinnati vs. Washington	43	24	306
Dec. 7, 1997	Jake Plummer	vs. Washington	38	19	337	Dec. 17, 1978		vs. Atlanta	40	22	333
Nov. 16, 1997		at N.Y. Giants	33	22	388	Nov. 14, 1976		at L.A. Rams	33	20	324
Sept. 28, 1997		at Tampa Bay	52	31	339	,	Jim Hart	vs. Dallas	33	22	346
Nov. 24, 1996		vs. Philadelphia	43	24	367	Sept. 28, 1975		at Dallas	32	15	314
Nov. 10, 1996		at Washington	59	35	522#	Nov. 11, 1974		vs. Minnesota	42	28	353
Sept. 27, 1996		vs. St. Louis	58	37	366	Dec. 17, 1972		vs. Philadelphia	30	19	334
Dec. 24, 1995		at Atlanta	42	26	317	Nov. 2, 1969	Charley Johnson		37	20	374
Nov. 26, 1995		vs. Atlanta	43	27	413		Charley Johnson	at Cleveland	30	15	306
* Oct. 8, 1995	Dave Krieg	at N.Y. Giants	38	23	305	,	Jim Hart	vs. Pittsburgh	40	17	353
* Oct. 1, 1995	Dave Krieg	vs. Kansas City	41	25	308	,	Jim Hart	vs. Green Bay	29	16	317
* Sept. 24, 1995	5	at Dallas	33	24	324	Oct. 1, 1967	Jim Hart	vs. Detroit	27	19	313
Dec. 19, 1993	5	at Seattle	53	34	431	,			39	22	320
Oct. 24, 1993		at San Francisco	50	26	334		Charley Johnson		19	11	310
,	Chris Chandler	at Dallas	43	28	383		Charley Johnson		43	20	383
Sept. 29, 1991		vs. New England	28	17	312		Charley Johnson		49	28	371
* Dec. 29, 1990	Timm Rosenbach		31	19	301	Nov. 1, 1964	Charley Johnson		29	15	306
* Dec. 23, 1990			41	23	381	Dec. 8, 1963	Charley Johnson		29	14	315
Dec. 11, 1988	Neil Lomax	vs. Philadelphia	50	29	384		Charley Johnson		42	21	428
* Nov. 13, 1988		vs. N.Y. Giants	35	23	353	* Oct. 6, 1963	Charley Johnson		42	21	301
* Nov. 6, 1988	Neil Lomax	vs. San Francisco	41	25	323	,	Charley Johnson		32	17	386
Oct. 16, 1988	Neil Lomax	at Washington	44	26	332	& Dec. 9, 1962	Charley Johnson		27	13	302
Oct. 2, 1988	Neil Lomax	at L.A. Rams	43	28	342	Nov. 4, 1962	Charley Johnson		41	26	365
Dec. 27, 1987	Neil Lomax	at Dallas	54	28	314		Paul Christman	vs. Detroit		16	320
Nov. 29, 1987	Neil Lomax	at Atlanta	42	25	369	Dec. 5, 1937	Pat Coffey	vs. Chicago Bears			306
Nov. 8, 1987	Neil Lomax	vs. Tampa Bay	36	25	314	+ denotes NFL ro	ookie record	5			
Sept. 20, 1987	Neil Lomax	at San Diego	61#	32	457	# denotes team i	record				
Dec. 7, 1986	Neil Lomax	at Philadelphia	48	30	390		consecutive game	s			
Nov. 28, 1985	Neil Lomax	at Dallas	43	28	319						
* Dec. 16, 1984	Neil Lomax	at Washington	46	37	468	Career 300-Yard F	Passers (141 total)				
* Dec. 9, 1984	Neil Lomax	vs. N.Y. Giants	33	23	300	Carson Palmer - 2	25; Kurt Warner – 22	; Neil Lomax – 19; Jir	n Hai	rt – 14; C	harley
& Nov. 11, 1984	Neil Lomax	vs. Dallas	52	27	388			ke Plummer – 7; Da			
& Nov. 4, 1984	Neil Lomax	vs. L.A. Rams	52	34	341			ch: Steve Beuerlein,			
Oct. 21, 1984	Neil Lomax	vs. Washington	38	20	361	,	,	Ryan Lindley; Timm		,	
* Oct. 7, 1984	Neil Lomax	at Dallas	29	19	354			Christman, Pat Coffe			
									-		

INDIVIDUAL SCORING RECORDS

TOTAL POINTS

* Sept. 30, 1984 Neil Lomax

Career

- 1,380.... Jim Bakken, 1962–78 (282 FG, 534 PAT)
- 732.... Larry Fitzgerald, 2004– (121 TD, 2-pt conv., 3x)

vs. Miami

37

- 699.... Neil Rackers, 2003-09 (161 FG, 216 PAT)
- 474.... Greg Davis, 1991–96 (114 FG, 132 PAT)
- 439.... Neil O'Donoghue, 1980–85 (86 FG, 181 PAT)

Season

- 140 Neil Rackers, 2005 (40 FG, 20 PAT)
- 137 Chandler Catanzaro, 2015 (28 FG, 53 PAT)
- 127...... Zane Gonzalez, 2019 (31 FG, 34 PAT)
- Jay Feely, 2013 (30 FG, 37 PAT)
- 122 David Johnson, 2016 (20 TD, 2-pt. conv.)

Game

- *40...... Ernie Nevers vs. Chicago, Nov. 28, 1929 (6 TD, 4 PAT)
- 30...... Bob Shaw vs. Baltimore, Oct. 2, 1950 (5 TD)
- 27...... Paddy Driscoll vs. Rochester, Oct. 7, 1923 (4 TD, 3 PAT)
- 25...... Jay Feely vs. Denver, Dec. 12, 2010 (5 FG, 4 PAT, TD) Bobby Joe Conrad vs. Washington, Sept. 27, 1959 (3 TD, 7 PAT) *NFL Record

TOUCHDOWNS

- Career
- 121 Larry Fitzgerald, 2004–
- 69...... Roy Green, 1979–90 60...... Sonny Randle, 1959–66
- 51...... Ottis Anderson, 1979–86
- John David Crow, 1958–64 50...... Ollie Matson, 1952, '54–58
- 49..... David Johnson, 2015-19
- 46...... Mel Gray, 1971–82
- 45..... Anquan Boldin, 2003-09
- 43...... Jackie Smith, 1963–77
- 42..... Stump Mitchell, 1981–90
- Bobby Joe Conrad, 1958–68 Wayne Morris, 1976–83

Season

20...... David Johnson, 2016

- 17 John David Crow, 1966
- 15 Sonny Randle, 1960
- Mal Kutner, 1948
- 14...... Roy Green, 1983
- Game
- **6...... Ernie Nevers vs. Chicago, Nov. 28, 1929

22 308 Shaun King, Matt Leinart, Jay Schroeder, Drew Stanton, Tom Tupa.

- 5...... Bob Shaw vs. Baltimore, Oct. 2, 1950
- Kenyan Drake vs. Cleveland, Dec. 15, 2019
 Konald Moore vs. L.A. Rams, Dec. 5, 1993
 Roy Green vs. Seattle, Nov. 13, 1983
 Wayne Morris vs. New Orleans, Oct. 23, 1977
 MacArthur Lane at Philadelphia, Oct. 18, 1970
 Dave Williams vs. New Orleans, Nov. 2, 1969
 John David Crow vs. Philadelphia, Dec. 16, 1962
 Ollie Matson vs. Washington, Nov. 21, 1954

Paddy Driscoll vs. Rochester, Oct. 7, 1923 **Ties NFL record

FIELD GOALS MADE

282...... Jim Bakken, 1962–78

- 161 Neil Rackers, 2003-09
- 114...... Greg Davis, 1991-96
- 98...... Jay Feely, 2010–13
- 86...... Neil O'Donoghue, 1980–85 Season
- 40...... Neil Rackers, 2005 (42 att.)
- 32...... Phil Dawson, 2017 (40 att.)
- 31...... Zane Gonzalez, 2019 (35 att.)
- 30...... Jay Feely, 2013 (36 att.)
- Greg Davis, 1995 (39 att.)

29...... Chandler Catanzaro, 2014 (33 att.)



- 6 Neil Rackers vs. San Francisco, Oct. 2, 2005 (Mexico City) Jim Bakken at Atlanta, Dec. 9, 1973
- 5 Phil Dawson at Washington, Dec. 23, 2017 Chandler Catanzaro vs. St. Louis, Oct. 4, 2015 Jay Feely vs. Denver, Dec. 12, 2010 Jim Bakken at Green Bay, Sept. 29, 1976 Jim Bakken vs. Philadelphia, Dec. 13, 1964

LONGEST FIELD GOALS

- 61..... Jay Feely vs. Buffalo, Oct. 14, 2012
- 60...... Chandler Catanzaro at Buffalo, Sept. 25, 2016
- 57...... Zane Gonzalez at San Francisco, Sept. 13, 2020 Phil Dawson vs. Jacksonville, Nov. 26, 2017
- 56...... Chandler Catanzaro at Miami, Dec. 11, 2016
- 55...... Zane Gonzalez at Seattle, Dec. 30, 2018
- Jay Feely vs. Denver, Dec. 12, 2010 Neil Rackers vs. Seattle, Oct. 24, 2004 Greg Davis at Detroit, Sept. 17, 1995 Greg Davis at Seattle, Dec. 19, 1993

FIELD GOALS ATTEMPTED


Career

- 447...... Jim Bakken, 1962-78
- 195 Neil Rackers, 2003-09
- 163...... Greg Davis, 1991-96
- 141..... Neil O'Donoghue, 1980-85 115..... Jay Feely, 2010-13
- Season
- 42..... Neil Rackers, 2005
- 40..... Phil Dawson, 2017
- Jim Bakken, 1966 39...... Greg Davis, 1995
- Jim Bakken, 1967
- 38..... Jim Bakken, 1964
- Game
- *9..... Jim Bakken at Pittsburgh, Sept. 24, 1967
- 7Jim Bakken at Atlanta, Dec. 9, 1973
 - Jim Bakken at Atlanta, Dec. 11, 1966 *NFL record

MOST CONSECUTIVE FIELD GOALS

- 31 Neil Rackers (Games 1-10, 2005)
- 20 Zane Gonzalez (Games 5-15, 2019)
- 19 Chandler Catanzaro (Games 7-15, 2015)
- Jay Feely (Games 11-16, 2011–Games 1-5, 2012)
- 18 Jay Feely (Games 3-13, 2010)
- 17 Chandler Catanzaro (Games 1-9, 2014) Jay Feely (Games 2-10, 2013)

MOST CONSECUTIVE



Jim Bakken is the all-time leader in points scored in Cardinals history with 1,380.

KICKING A FG

19...... Jim Bakken, 1966-67 Neil Backers, 2005–06 12 Neil Rackers, 2004-05 Neil O'Donoghue, 1984

BEST FIELD GOAL PERCENTAGE

- Season (min. 10 att.) .952......Neil Rackers, 2005 (40-42) .941......Neil Rackers, 2009 (16-17) .903......Chandler Catanzaro, 2015 (28-31)
- .893.....Jay Feely, 2012 (25-28)
- Neil Rackers, 2008 (25-28)

PATS SCORED

Career

- 534.....Jim Bakken, 1962-78
- 216.....Neil Rackers, 2003-09
- 181.....Neil O'Donoghue, 1980-85 164......Pat Harder, 1946-50
- 132......Greg Davis, 1991-96
- Season
- 53.....Chandler Catanzaro, 2015
- Pat Harder, 1948
- 48.....Neil O'Donoghue, 1984
- 47.....Neil Rackers, 2007
- 45.....Pat Harder, 1949
- Neil O'Donoghue, 1983

Game

- **9/9.....Pat Harder at N.Y. Giants, Oct. 17, 1948
- 8/8.....Pat Harder vs. Detroit, Nov. 7, 1948
- 8/9......Pat Harder at N.Y. Bulldogs, Oct. 13, 1949 Jim Bakken at Minnesota, Oct. 6, 1963 **Ties NFL record
- **Most Consecutive PATs**
- 136Greg Davis, Sept. 1, 1991-Nov. 3, 1996 (19 in 1991, 28 in 1992, 37 in 1993, 21 in 1994, 19 in 1995, 12 in 1996)
- 124Jay Feely (29 in 2010, 33 in 2011, 25 in 2012, 37 in 2013)
 - Jim Bakken (44 in 1963, 40 in 1964, 33 in 1965, 7 in 1966)
- 113Neil Rackers (33 in 2007, 44 in 2008, 36 in 2009)
- 102Neil Rackers (8 in 2003, 28 in 2004, 20 in 2005,
- 32 in 2006, 14 in 2007)
- Most PATs (No Misses) In One Season
- 53Pat Harder, 1948
- 44Neil Rackers, 2008 Jim Bakken, 1963
- 40Jim Bakken, 1964, '68
- Most PATs (No Misses) In One Game
- 9Pat Harder at N.Y. Giants, Oct. 17, 1948
- 8Pat Harder vs. Detroit, Nov. 7, 1948
- Jim Bakken at Minnesota, Oct. 6, 1983

MOST CONSECUTIVE GAMES SCORING TD

- 7.....John David Crow, 1959-60
- 6.....Anguan Boldin, 2008
- 5.....16 times, most recently by Kyler Murray, 2020

MOST CONSECUTIVE GAMES SCORING

- 79.....Jim Bakken (Sept. 14, 1963-Nov. 10, 1968)
- 65.....Neil Rackers (Dec. 11, 2005–Dec. 14, 2009)
- 44.....Jay Feely (Sept. 12, 2010-Dec. 2, 2012)
- 41.....Greg Davis (Nov. 3, 1991-Sept. 11, 1994)
- 34.....Neil Rackers (Nov. 16, 2003-Nov. 27, 2005) Bobby Joe Conrad (Sept. 28, 1958-Nov. 27, 1960)



INDIVIDUAL RUSHING RECORDS

TOTAL RUSHING YARDS

Career 7,999 Ottis Anderson, 1979-86 4,649.....Stump Mitchell, 1981-89 3,863.....Jim Otis, 1973-78

RECORDS

- 3,608.....Johnny Roland, 1966-72 3,506.....Charley Trippi, 1947-55 Season
- 1,605.....Ottis Anderson, 1979
- 1,376.....Ottis Anderson, 1981
- 1,352.....Ottis Anderson, 1980
- 1,270.....Ottis Anderson, 1983
- 1,239.....David Johnson, 2016 1,222.....Edgerrin James, 2007
- 1,174.....Ottis Anderson, 1984
- 1,159.....Edgerrin James, 2006
- 1,076.....Jim Otis, 1975
- 1,071.....John David Crow, 1960
- 1,070.....Garrison Hearst, 1995
- 1,047.....Beanie Wells, 2011
- 1,042.....Adrian Murrell, 1998
- 1,018.....Ronald Moore, 1993
- 1,006.....Stump Mitchell, 1985
- Game
- 228......Beanie Wells at St. Louis, Nov. 27, 2011 (27 att.)
- 214......LeShon Johnson at New Orleans, Sept. 22, 1996 (21 att.)
- 203......John David Crow vs. Pittsburgh, Dec. 18, 1960 (24 att.)
- 193......Ottis Anderson vs. Dallas, Sept. 2, 1979 (21 att.)
- 187......David Johnson at Philadelphia, Dec. 20, 2015 (29 att.)

RUSHING ATTEMPTS Career

- 1,859.....Ottis Anderson, 1979-86 1,011.....Jim Otis, 1973-78
- 986.....Stump Mitchell, 1981-89
- 962.....Johnny Roland, 1966-72 894......Wayne Morris, 1976-83
- Season
- 337......Edgerrin James, 2006 331 Ottis Anderson, 1979
- 328......Ottis Anderson, 1981
- 324......Edgerrin James, 2007
- 301 Ottis Anderson, 1980
- Game
- 37.....Adrian Peterson at San Francisco, Nov. 5, 2017 (159 yards)
- 36......Edgerrin James vs. Chicago, Oct. 16, 2006 (55 yards) Ronald Moore vs. Philadelphia, Nov. 7, 1993 (160 yards) Johnny Johnson vs. N.Y. Giants, Dec. 12, 1992 (156 yards) Wayne Morris at Washington, Nov. 19, 1978 (123 yards)
- 35......Marcel Shipp vs. San Francisco, Oct. 26, 2003 (165 yards) George Grosvenor vs. Green Bay, Dec. 4, 1936 33
- David Johnson vs. Seattle, Oct. 23, 2016 (113 yards). Jim Otis at Chicago, Dec. 14, 1975 (147 yards)
- 32 Adrian Murrell at Philadelphia, Dec. 13, 1998 (174 yards). Ronald Moore at Atlanta, Jan. 2, 1994 (96 yards)
- Ottis Anderson at N.Y. Giants, Nov. 30, 1980 (168 yards) Ottis Anderson at N.Y. Giants, Sept. 9, 1979 (109 yards)

TOUCHDOWNS RUSHING

Career

- 46Ottis Anderson, 1979-86
- ...Wayne Morris, 1976–83 37
- 33David Johnson, 2015-19
- John David Crow, 1958-64
- 32Stump Mitchell, 1981-89
- Season
- 16David Johnson, 2016 14John David Crow, 1962
- 12Ernie Nevers, 1929
- 11Kyler Murray, 2020
- MacArthur Lane, 1970
- .Kenyan Drake, 2020 10..... Beanie Wells, 2011 Tim Hightower, 2008 Donny Anderson, 1973 Johnny Roland, 1967

Game

210

......Ernie Nevers vs. Chicago, Nov. 28, 1929 *6. Kenyan Drake vs. Cleveland, Dec. 15, 2019. Ronald Moore vs. L.A. Rams, Dec. 5, 1993 Wayne Morris vs. New Orleans, Oct. 23, 1977 Paddy Driscoll vs. Rochester, Oct. 17, 1923 *NFL record

RUSHING AVERAGE

- Career (min. 500 att.)
 - 5.1.....Charley Trippi, 1947-55 (687 att., 3,511 yards)
- 4.7.....Stump Mitchell, 1981–89 (943 att., 4,484 vards)
- 4.6.....Terry Metcalf, 1973–77 (748 att., 3,438 yards)
- 4.5....John David Crow, 1958-64 (784 att., 3,489 yards) 4.4.....Ollie Matson, 1952, '54-58 (761 att., 3,331 yards)
- Season (min. 100 att.)
- 6.2.......Kyler Murray, 2020 (133 att., 819 yards) 5.9.....John David Crow, 1960 (183 att., 1,071 yards)
- Andre Ellington, 2013 (118 att., 652 yards) 5.5.....
- Stump Mitchell, 1985 (182 att., 1,006 yards) .Elmer Angsman, 1949 (125 att., 674 yards)
- Charley Trippi, 1948 (128 att., 690 yards) 5.2.....Kenyan Drake, 2019 (123 att., 643 yards)
- 5.0..... ..Terry Metcalf, 1977 (149 att., 739 yards)
- Ollie Matson, 1954 (101 att., 506 yards) Charley Trippi, 1949 (112 att., 558 yards)
- Game (Min. 10 attempts)
- 13.0.....Charley Trippi at Washington, Sept. 26, 1949 (10 att., 130 yards)
- 12.7Bobby Joe Conrad vs. Washington, Sept. 27, 1959 (11 att., 140 yards)
- 11.9.....Ollie Matson at Washington, Oct. 20, 1957 (13 att., 155 yards)
- 11.2.....Charley Trippi at Chicago, Dec. 16, 1951 (13 att., 145 yards)
- 10.8.....Stump Mitchell vs. Washington, Dec. 21, 1985 (12 att., 129 yards)

LONGEST RUNS

-John David Crow vs. Washington, Oct. 4, 1958 (TD) 83...
- ..Elmer Angsman vs. Detroit, Oct. 23, 1949 (TD) 82..... 80.....Kenyan Drake at Seattle, Dec. 22, 2019 (TD) Andre Ellington vs. Atlanta, Oct. 27, 2013 (TD) Tim Hightower at Atlanta, Sept. 19, 2010 (TD) Paddy Driscoll vs. Kansas City, Oct. 18, 1925 (TD)
- 79. .Ollie Matson vs. Pittsburgh, Nov. 25, 1956 Ollie Matson vs. Washington, Nov. 21, 1954

MOST CONSECUTIVE GAMES TDS RUSHING

- ..Kyler Murray, 2020
- Ottis Anderson, 1983-84 Donny Anderson, 1972-73 MacArthur Lane, 1970 Elmer Angsman, 1948 Kenyan Drake, 2020. 4..... Beanie Wells, 2011 Tim Hightower, 2009 John David Crow, 1964
 - Ollie Matson, 1957 Pat Harder, 1946-47 and '47 (twice)

MOST 100-YARD RUSHING GAMES

- Career
- 34.....Ottis Anderson, 1979-86
- 14.....Stump Mitchell, 1981-89
- .Jim Otis, 1973-77 9
- ..Edgerrin James, 2006–2008 8.....
- 6.....David Johnson, 2015-19 Johnny Johnson, 1990-92 Johnny Roland, 1966–72 Ollie Matson, 1954-57

Season

- 9.....Ottis Anderson, 1979
- 7.....Ottis Anderson, 1979 6.....Ottis Anderson, 1980
- 5.Jim Otis, 1976



Charley Trippi's 5.1-yard rushing average is the

2021 ARIZONA CARDINALS MEDIA GUIDE

best career average in Cardinals history.

INDIVIDUAL PASSING RECORDS

TOTAL PASSING YARDS

- Career
- 34,639 Jim Hart, 1966-83
- 22,771 Neil Lomax, 1981–89 Jake Plummer, 1997–02 17.622
- . Carson Palmer, 2013–17 16.782
- .. Kurt Warner, 2005–09 15.843
- 14,928 .. Charley Johnson, 1961–69
- Season
- 4,671 Carson Palmer, 2015 .. Neil Lomax, 1984
- 4,614... 4,583 Kurt Warner, 2008
- 4,274 Carson Palmer, 2013
- 4,233 Carson Palmer, 2016
- Game
- 522.... Boomer Esiason at Washington, Nov. 10, 1996, OT (35 comp., 59 att.)
- 484.... Kurt Warner vs. San Francisco, Nov. 25, 2007, OT (34 comp., 48 att.)
- 472.... Kurt Warner at N.Y. Jets, Sept. 28, 2008 (40 comp., 57 att.)
- 468.... Neil Lomax at Washington, Dec. 16, 1984 (37 comp., 46 att.)
- 465.... Jake Plummer vs. Dallas, Nov. 15, 1998 (31 comp., 56 att.)

PASS ATTEMPTS

- Career
- 5,069....Jim Hart, 1966-83
- 3,153....Neil Lomax, 1981-89
- 2,754....Jake Plummer, 1997-02
- 2,197....Carson Palmer, 2013-17
- 2,105....Kurt Warner, 2005-09
- 2,047....Charley Johnson, 1961-69
- Season
- 598....Kurt Warner, 2008 (401 comp.)
- 597....Carson Palmer, 2016 (364 comp.)
- 572....Carson Palmer, 2013 (362 comp.)
- 560....Neil Lomax, 1984 (345 comp.)
- 558Kyler Murray, 2020 (375 comp.)
- Game
- 61.... Neil Lomax at San Diego, Sept. 20, 1987 (32 comp., 457 yards)
- 59.... Boomer Esiason at Wash., Nov. 10, 1996-OT (35 comp., 522 yards)
- 58.... Kent Graham vs. St. Louis Rams, Sept. 29, 1996, OT (37 comp., 366 yards)
- 57.... Kurt Warner at N.Y. Jets, Sept. 28, 2008 (40 comp., 472 yards) Jake Plummer at Green Bay, Jan. 2, 2000 (35 comp., 396 yards)


PASS COMPLETIONS

- Career
- 2,590....Jim Hart, 1966-83
- 1,817....Neil Lomax, 1981-89
- 1,540....Jake Plummer, 1997-02 1,373....Carson Palmer, 2013–17
- 1,371....Kurt Warner, 2005–09
- Season
- 401 Kurt Warner, 2008 (598 att.)
- 375Kyler Murray, 2020 (558 att.)
- 364....Carson Palmer, 2016 (597 att.)
- 362....Carson Palmer, 2013 (572 att.)
- 349....Kyler Murray, 2019 (542 att.)

2021 ARIZONA CARDINALS MEDIA GUIDE

Game

- 40....Kurt Warner at N.Y. Jets, Sept. 28, 2008 (57 att., 472 yards) .Kent Graham vs. St. Louis, Sept. 29, 1996, OT (58 att., 366 yards) 37. Neil Lomax at Washington, Dec. 16, 1984 (46 att., 468 yards)
- . Carson Palmer at Carolina, Oct. 30, 2016 (46 att., 363 yards) Kurt Warner at Carolina, Oct. 26, 2008 (49 att., 381 yards) 35... Kurt Warner vs. Atlanta, Dec. 23, 2007, OT (52 att., 369 yards) Jake Plummer at Green Bay, Jan. 2, 2000 (57 att., 396 yards) Boomer Esiason at Wash., Nov. 10, 1996, OT (59 att., 522 yards)



QB Jim Hart is the franchise leader in career passing attempts, completions, yardage and touchdowns.

TOUCHDOWN PASSES

- Career 209....Jim Hart, 1966-83
- 136....Neil Lomax, 1981-89
- 108....Charley Johnson, 1961-69
- 105....Carson Palmer, 2013-17
- 100....Kurt Warner, 2005-09
- Season
- 35....Carson Palmer, 2015 30....Kurt Warner, 2008
- 28....Charley Johnson, 1963
- Neil Lomax, 1984
- 27....Kurt Warner, 2007
- Game
 - 6....Charley Johnson vs. New Orleans, Nov. 2, 1969 Charley Johnson at Cleveland, Sept. 26, 1965 Jim Hardy vs. Baltimore, Oct. 2, 1950
 - Kurt Warner at Chicago, Nov. 8, 2009 Charley Johnson vs. Dallas, Dec. 9, 1962
 - Carson Palmer vs. Cincinnati, Nov. 22, 2015 Carson Palmer at Cleveland, Nov. 1, 2015 Carson Palmer at Chicago, Sept. 20, 2015 Kurt Warner vs. Seattle, Dec. 28, 2008 Jake Plummer vs. Detroit, Nov. 18, 2001 *Jake Plummer vs. Washington, Dec. 7, 1997 Kent Graham vs. St. Louis, Sept. 29, 1996 (OT) Dave Krieg vs. Atlanta, Nov. 26, 1995 (OT) Gary Hogeboom at Seattle, Sept. 17, 1989 Neil Lomax vs. Seattle, Nov. 13, 1983 Jim Hart at Dallas, Sept. 28, 1975 Jim Hart vs. N.Y. Giants, Oct. 28, 1973 Jim Hart at Philadelphia, Oct. 22, 1967 Charley Johnson vs. Philadelphia, Dec. 8, 1963 John Roach at L.A. Rams, Sept. 23, 1960 Lamar McHan at Washington, Nov. 9, 1958 Lamar McHan vs. Philadelphia, Nov. 4, 1956 Ray Mallouf at N.Y. Giants, Oct. 17, 1948 Paul Christman at Detroit, Oct. 13, 1946 Cardinal rookie record

PASSES HAD INTERCEPTED Career

- 247....Jim Hart, 1966-83
- 114....Jake Plummer, 1997-02
- 110....Charley Johnson, 1961-69
- 90....Neil Lómax, 1981-88 77....Lamar McHan, 1954-58
- Game
- *8....Jim Hardy vs. Philadelphia, Sept. 24, 1950 *NFL record
- Opponent/Game
 - 5....Matt Ryan at Atlanta, Nov. 18, 2012 Heath Shuler at Washington, Oct. 16, 1994 Gary Danielson vs. Detroit, Dec. 4, 1978 Norm Snead at Philadelphia, Oct. 2, 1966 Eddie LeBaron at Dallas, Nov. 5, 1961

LOWEST INTERCEPTION RATE

- Season
- 1.3....Carson Palmer, 2014 (224-3) 2.0....Carson Palmer, 2015 (537-11)
- Kent Graham, 1997 (250-5)
- ...Jim Hart, 1974 (388-8)
- 2.1 ... Drew Stanton, 2014 (240-5)

COMPLETION PERCENTAGE Season

- 67.2...Kyler Murray, 2020 (375-558) 67.1...Kurt Warner, 2008 (401-598)
- 66.1...Kurt Warner, 2009 (339-513)
- 64.5...Kurt Warner, 2005 (242-375
- 64.4...Kyler Murray, 2019 (349-542)
- Game (Min. 20 attempts)
- 92.3Kurt Warner at Jacksonville, Sept. 20, 2009 (24-26)
- 84.4....Carson Palmer vs. St. Louis, Dec. 8, 2013 (27-32)
- 81.8....Steve Beuerlein at Atlanta, Jan. 2, 1994 (27-33)
- 81.3....John Roach vs. Washington, Nov. 6, 1960 (13-16) 80.8....Kyler Murray vs. Miami, Nov. 8, 2020 (21-26)
- LONGEST PASS PLAYS
- 98....Jim Hart to Ahmad Rashad vs. L.A. Rams, Dec. 10, 1972 Ogden Compton to Dick Lane at Green Bay, Nov. 13, 1955 (TD) Doug Russell to Gaynell Tinsley vs. Cleveland Rams, Nov. 27, 1938 (TD) 97....Pat Coffee to Gaynell Tinsley vs. Chicago, Dec. 5, 1937 (TD)

93....Neil Lomax to Ernie Jones vs. Philadelphia, Dec. 10, 1988 (TD)

91 Carson Palmer to Michael Floyd at Jacksonville, Nov. 17, 2013 (TD)

M.C. Revnolds to John David Crow at Cleveland, Dec. 12, 1958 (TD)

211



MOST CONSECUTIVE PASS COMPLETIONS

Game

- 15....Carson Palmer vs. Seattle, Oct. 17, 2013 Kurt Warner at Jacksonville, Sept. 20, 2009
- Jake Plummer vs. Washington, Nov. 8, 1998 14....Kent Graham vs. St. Louis, Sept. 29, 1996 (OT) Steve Beuerlein at Atlanta, Jan. 2, 1994
- 13....Kurt Warner: 4 at San Francisco, Sept. 7, 2008; 9 vs. Miami, Sept. 14, 2008
- Josh McCown at Atlanta, Sept. 26, 2004

12....Kurt Warner at Baltimore, Sept. 23, 2007
Kurt Warner: 2 vs. Washington, Dec. 11, 2005; 10 at Houston, Dec. 18, 2005
Neil Lomax at Tampa Bay, Dec. 20, 1987
Neil Lomax: 5 vs. N.Y. Giants, Oct. 25, 1987; 7 vs. Philadelphia, Nov. 2, 1987

Jim Hart vs. Chicago, Sept. 25, 1977

MOST CONSECUTIVE GAMES THROWING TOUCHDOWN PASS

22....Kurt Warner (Game 9 in 2007–Game 14 in 2008) 19....Neil Lomax (Game 9 in 1983-Game 11 in 1984) 18....Carson Palmer (Games 4-16 in 2013; Game 1, 5-8 in 2014) 16....Charley Johnson (Game 4 in 1964-Game 5 in 1965) 14....Neil Lomax (Games 1–2, 6–15 in 1987; Games 1–2 in 1988)

FEWEST PASSES HAD INTERCEPTED

- Season 2....John Skelton, 2010 (126 att.)
- 3....Carson Palmer, 2014 (224 att.)
- Kevin Kolb, 2012 (183 att.)
- 4....Paul Christman, 1948 (114 att.) Ray Mallouf, 1941 (96 att.)

HIGHEST PASSER RATING

Season 104.6.. Carson Palmer, 2015

- 96.9 Kurt Warner, 2008
- 95.6 Carson Palmer, 2014
- 94.3 Kyler Murray, 2020
- 93.2 Kurt Warner, 2009
- Game
- 158.3.....Kurt Warner vs. Miami, Sept. 14, 2008
- 154.2.....Carson Palmer at Detroit, Oct. 11, 2015
- 150.5.....Kyler Murray vs. Miami, Nov. 8, 2020
- 150.0.....Kurt Warner at Baltimore, Sept. 23, 2007 145.3.....Neil Lomax vs. Seattle, Nov. 13, 1983
- 145.3.....Neil Lomax vs. Seattle, Nov. 13, 1983

INDIVIDUAL RECEIVING RECORDS

TOTAL RECEPTIONS

Career

- 1,432.Larry Fitzgerald, 2004–
- 586.... Anquan Boldin, 2003–09
- 535.... Larry Centers, 1990–98
- 522....Roy Green, 1979–90
- 493....Frank Sanders, 1995-02
- 480....Jackie Smith, 1963–77
- 468....Pat Tilley, 1976–86
- 418....Bobby Joe Conrad, 1958-68
- 377....J.T. Smith, 1985-90
- 351.... Mel Gray, 1971–82
- Season
- 115 DeAndre Hopkins, 2020 (1,407 yards, 6 TD)
- 109.... Larry Fitzgerald, 2017 (1,156 yards, 6 TD) Larry Fitzgerald, 2015 (1,215 yards, 9 TD)
- 107 Larry Fitzgerald, 2015 (1,215 yards, 91D) 107 Larry Fitzgerald, 2016 (1,023 yards, 6 TD)
- 103 Larry Fitzgerald, 2005 (1,025 yards, 01D)
- 102.... Anguan Boldin, 2005 (1,402 yards, 7 TD)
- 101.... Anquan Boldin, 2003 (1,402 yards, 7 1D)
- Larry Centers, 1995 (962 yards, 2 TD)
- 100.... Larry Fitzgerald, 2007 (1,409 yards, 10 TD)
- 99.... Larry Centers, 1996 (766 yards, 7 TD)
- 98....David Boston, 2001 (1,598 yards, 8 TD)
- Game
- 16....Sonny Randle at N.Y. Giants, Nov. 4, 1962 (256 yards, TD)
- 14.... DeAndre Hopkins at San Francisco, Sept. 13, 2020 (151 yards) Anquan Boldin at Baltimore, Sept. 23, 2007 (181 yards, 2 TD)
- 13....Larry Fitzgerald vs. Dallas, Sept. 25, 2017 (149 yds, TD) Larry Fitzgerald at Seattle, Oct. 18, 2009 (100 yards, TD) Anquan Boldin at Seattle, Nov. 16, 2008 (186 yards) Anquan Boldin vs. Atlanta, Dec. 23, 2007, OT (162 yards, 2 TD) Larry Fitzgerald at N.Y. Giants, Sept. 11, 2005 (155 yards, TD) Frank Sanders at Green Bay, Jan. 2, 2000 (118 yards, TD) Larry Centers vs. St. Louis, Sept. 29, 1996, OT (83 yards)

TOUCHDOWNS RECEIVING

Career

- 121....Larry Fitzgerald, 2004–
- 66....Roy Green, 1979–90
- 60....Sonny Randle, 1959–66
- 45.... Mel Gray, 1971–82
- 44....Anquan Boldin, 2003–09
- Season
- 15....Sonny Randle, 1960
- 14....Roy Green, 1983; Mal Kutner, 1948
- 13....Larry Fitzgerald, 2009
- 12....Larry Fitzgerald, 2008; Roy Green, 1984; Sonny Randle, 1963; Bob Shaw, 1950

Game

212

- *5....Bob Shaw vs. Baltimore, Oct. 2, 1950
- 4....Roy Green vs. Seattle, Nov. 13, 1983
- Dave Williams vs. New Orleans, Nov. 2, 1969 *Ties NFL record

TOTAL RECEIVING YARDAGE

Career

- 17,492......Larry Fitzgerald, 2004–
- 8,496......Roy Green, 1979–90
- 7,918.....Jackie Smith, 1963–77
- 7,520......Anquan Boldin, 2003–09 7,005......Pat Tilley, 1976–86
- 7,005...... Season
- 1,598......David Boston, 2001
- 1,584......Rob Moore, 1997
- 1,555......Roy Green, 1984
- 1,431.....Larry Fitzgerald, 2008
- 1,411.....Larry Fitzgerald, 2011
- 1,409......Larry Fitzgerald, 2007 Larry Fitzgerald, 2005

Game

- 256......Sonny Randle vs. N.Y. Giants, Nov. 4, 1962 (16 rec., TD)
- 217......Anquan Boldin at Detroit, Sept. 7, 2003 (10 rec., 2 TD)
- 212.....Jackie Smith vs. Pittsburgh, Oct. 13, 1963 (9 rec., 2 TD)
- 198......Sonny Randle at Cleveland, Sept. 26, 1965 (7 rec., 3 TD) 197.....John Gilliam vs. Pittsburgh, Oct. 5, 1969 (10 rec., TD)

MOST CONSECUTIVE GAMES CATCHING A PASS

- 256......Larry Fitzgerald (Game 8 in 2004-)
- 121......Mel Gray (Game 3 in 1973-Game 4 in 1982)
- 94......Bobby Joe Conrad (Game 9 in 1961-Game 4 in 1968)
- 89......Larry Centers (Game 7 in 1993-Game 16 in 1998)
- 74......Roy Green (Game 2 in 1981-Game 10 in 1986)

MOST CONSECUTIVE GAMES CATCHING TOUCHDOWN PASS

Sonny Randle, 1960, '61-62, '64-65 (three times)

MOST CONSECUTIVE 100-YARD GAMES

3......Numerous times (most recently by Larry Fitzgerald, 2008)

MOST PASSES CAUGHT BY RUNNING BACK

2021 ARIZONA CARDINALS MEDIA GUIDE

6......Anquan Boldin, 2008 5.....Larry Fitzgerald, 2007

Ricky Proehl, 1993

Bob Shaw, 1950

Mal Kutner, 1947

5......Anguan Boldin, 2005

David Boston, 2001

4......Rob Moore, 1997

101Larry Centers, 1995

99Larry Centers, 1996 80David Johnson, 2016

77Larry Centers, 1994

73Michael Pittman, 2000

Season

Bobby Joe Conrad, 1963

INDIVIDUAL COMBINED YARDAGE RECORDS


RUSHING/RECEIVING/RETURNS

- Career
- 17,560......Larry Fitzgerald, 2004- (68/17,492/0) 11,988......Stump Mitchell, 1981-89 (4,649/1,955/5,384)
- 10,860......Roy Green, 1979-90 (148/8,496/2,216)
- 10,494 Ottis Anderson, 1979-86 (7,999/2,495/0)
- 9,040......Terry Metcalf, 1973-77 (3,438/1,862/3,748)
- Season
- ..Terry Metcalf, 1975 (816/378/1,268) 2,462....
- 2,402..... ..MarTay Jenkins, 2000 (4/219/2,187) 2,191 Kevin Williams, 1997 (-2/273/1,920)
- 2,118......David Johnson, 2016 (1,239/879/0)
- 2,058......Terry Metcalf, 1974 (718/377/963)
 - INDIVIDUAL INTERCEPTIONS RECORDS

TOTAL INTERCEPTIONS

Career

- 52 Larry Wilson, 1960-72
- 46 Aeneas Williams, 1991-2000
- 40 Roger Wehrli, 1969-82
- 30 Dick "Night Train" Lane, 1954–59
- 29 Pat Fischer, 1961-67
- Season
- 12 Bob Nussbaumer, 1949
- 11 Lindon Crow, 1956
- 10 Larry Wilson, 1966
- Pat Fischer, 1964 Jerry Norton, 1960 Dick "Night Train" Lane, 1954 Ray Ramsey, 1953
- Game
 - 4 Kwamie Lassiter vs. San Diego, Dec. 27, 1998 Jerry Norton at Pittsburgh, Nov. 26, 1961 Jerry Norton at Washington, Nov. 20, 1960 Bob Nussbaumer at N.Y. Bulldogs, Nov. 13, 1949
 - 3 Antrel Rolle at Cincinnati, Nov. 18, 2007 Adrian Wilson vs. Dallas, Oct. 20, 2002 Ronald McKinnon vs. Chicago, Oct. 11, 1998 Ken Greene vs. Buffalo, Nov. 15, 1981 Perry Smith at Detroit, Dec. 3, 1978 Roger Wehrli vs. Dallas, Dec. 7, 1975 Larry Wilson vs. Chicago, Oct. 31, 1966 Larry Wilson vs. Cleveland, Dec. 19, 1965 Bobby Joe Conrad at Pittsburgh, Dec. 13, 1958 Don Paul vs. N.Y. Giants, Nov. 1, 1953 Ray Ramsey vs. Philadelphia, Sept. 30, 1951 Jerry Davis at L.A. Rams, Dec. 4, 1949 Mal Kutner at Green Bay, Nov. 24, 1946 *Ties NFL record



Hall of Fame safety Larry Wilson holds the franchise career record with 52 INTs.

- Game Steve Breaston at NY Jets, Sept. 28, 2008 (0/122/202) 324 284......Ollie Matson vs. Pittsburgh, Dec. 31, 1954 (85/74/125) 280..... Terry Metcalf vs. Buffalo, Nov. 27, 1975 (7/52/221) 278.....Ollie Matson vs. Pittsburgh, Oct. 26, 1952 (82/121/75)
- 276 Ollie Matson vs. Washington, Nov. 21, 1954 (163/64/49) Ollie Matson at Pittsburgh, Nov. 28, 1954 (115/161/0)
- **INTERCEPTION YARDAGE**

Career

- 800 Larry Wilson, 1960-72
- 653 Aeneas Williams, 1991-2000
- 628 Dick "Night Train" Lane, 1954-59
- 529 Pat Fischer, 1961-67
- 508 Adrian Wilson, 2001-12
- Season
- 237 Ray Ramsey, 1953
- 231 Antrel Rolle, 2007 206 Dick Lane, 1956
- Game
- 127Antrel Rolle at Cincinnati, Nov. 18, 2007 (3 INT, 2 TD)
- 115.....Larry Wilson vs. Cleveland, Dec. 19, 1965 (3 INT, TD)
- 110.....Jerry Norton at Pittsburgh, Nov. 26, 1961 (4 INT, 2 TD)
- 106......Ken Greene vs. Buffalo, Nov. 15, 1981 (3 INT)

LONGEST INTERCEPTION RETURN

102......Greg Toler vs. Detroit, Dec. 16, 2012 (TD) 99......Dominique Rodgers-Cromartie vs. St. Louis, Dec. 7, 2008 (TD) Adrian Wilson at Atlanta, Oct. 1, 2006 (TD) 96......Larry Wilson vs. Cleveland, Dec. 19, 1965 (TD) 92......Leo Sanford at Pittsburgh, Sept. 26, 1955 (TD) 91......Larry Wilson at Philadelphia, Oct. 2, 1966 (TD)

MOST CONSECUTIVE GAMES WITH INT.

7 Larry Wilson, 1966 6 Dick Lane, 1954–55 5 Pat Fischer, 1963

INTERCEPTION RETURNS FOR TOUCHDOWN

Career

- 6 Aeneas Williams, 1991-2000
- 5 Larry Wilson, 1960-72
- 4 Karlos Dansby, 2004-09, 2013, 2017 Dominique Rodgers-Cromartie, 2008–10 Antrel Rolle, 2005-09
- 3 Justin Bethel, 2012-17 Rashad Johnson, 2009-15 Robert Massey, 1991–93 Pat Fischer, 1961-67 Bill Blackburn, 1946–50

Season

- 3 Antrel Rolle, 2007
- Robert Massey, 1992 2 Rashad Johnson, 2014 Karlos Dansby, 2013 Dominique Rodgers-Cromartie, 2010 Rod Hood, 2007 Karlos Dansby, 2005 Aeneas Williams, 1997
 - Aeneas Williams, 1995
 - Larry Wilson, 1966
 - Pat Fischer, 1964
 - Jerry Norton, 1961
 - Billy Stacy, 1961 Billy Blackburn, 1948
- Game
- **2 Antrel Rolle at Cincinati, Nov. 18, 2007 Robert Massey vs. Washington, Oct. 4, 1992 Billy Stacy at Dallas, Nov. 5, 1961 Jerry Norton at Pittsburgh, Nov. 26, 1961 Billy Blackburn vs. Boston, Oct. 24, 1948 **Ties NFL record



QUARTERBACK SACKS

QUARTERBACK SACKS

- Career 66.5 Freddie Joe Nunn, DE, 1985-93
- 61.0 Chandler Jones, LB/DE, 2016-56.5 Calais Campbell, DE/DT, 2008-16
- 53.5 Simeon Rice, DE, 1996-00
- 50.5 Curtis Greer, DE, 1980-88
- 47.5 Ken Harvey, LB, 1988-93
- 45.5 Eric Swann, DT, 1991-99
- 40.5 Darnell Dockett, DT, 2004-14
- 40.0 Bertrand Berry, DE, 2004-09 37.5 Al Baker, DE, 1983-86
- Season 19.0 Chandler Jones, LB, 2019
- 17.0 Chandler Jones, LB, 2017*

- 16.5.....Curtis Greer, DE, 1999 16.0.....Curtis Greer, DE, 1983 14.5.....Bertrand Berry, DE, 2004 14.0.....Curtis Greer, DE, 1984
- Freddie Joe Nunn, DE, 1988 ..Chandler Jones, DE, 2018 13.0...
- Al Baker, DE, 1983 ...Haason Reddick, LB, 2020 Markus Golden, LB, 2016 12.5 Simeon Rice, DE, 1996
- 12.0 David Galloway, DT, 1983
- 11.5John Abraham, LB, 2013
- 11.0..... Chandler Jones, LB, 2016 Freddie Joe Nunn, DE, 1987 Clyde Simmons, DE, 1995 Led NFL
- Game
- 5.0...... Haason Reddick at N.Y. Giants, Dec. 13, 2020
- 4.5......Curtis Greer vs. Philadelphia, Dec. 18, 1983
- 4.0......Chandler Jones at Seattle, Dec. 22, 2019
- Chandler Jones at N.Y. Giants, Oct. 20, 2019 Bertrand Berry vs. N.Y. Giants, Nov. 14, 2004
- 3.0......Dwight Freeney vs. Green Bay, Dec. 27, 2015 Calais Campbell at Seattle, Nov. 23, 2014 John Abraham vs. St. Louis, Dec. 8, 2013 John Abraham vs. Houston, Nov. 10, 2013 Darnell Dockett at New Orleans, Sept. 22, 2013
- **TOTAL PUNTS**
- Career
- 714 Scott Player, 1998–2006
- 360 Carl Birdsong, 1981-85
- 346 Rich Caramillio, 1989–93
- 337 Jeff Feagles, 1994–97 301 Andy Lee, 2017-
- Season
- 112 Dave Zastudil, 2012 (46.5 avg.)
- 99 Larry Swider, 1980 (41.5 avg.) 98 Scott Player, 2004 (43.1 avg.)
- Jeff Feagles, 1994 (40.6 avg.) 94 Andy Lee, 2018 (48.6 avg.) Ben Graham, 2010 (43.4 avg.)
- Scott Player, 1999 (42.0 avg.) Game
- 12 Beryl Clark vs. Detroit, Oct. 15, 1940 11 Dave Zastudil at Denver, Oct. 5, 2014 Larry Swider vs. Washington, Dec. 21, 1980 Gary Keithley at Washington, Oct. 21, 1973 King Hill vs. Minnesota, Oct. 19, 1969 10......Dave Zastudi at NY Jets, Dec. 2, 2012
- Scott Player vs. Tennessee, Oct. 23, 2005 Scott Player at Buffalo, Oct. 31, 2004 Scott Player at N.Y. Jets, Nov. 7, 1999 Carl Birdsong at N.Y. Giants, Dec. 4, 1983 Carl Birdsong vs. Washington, Jan. 2, 1983 Jerry Norton vs. N.Y. Giants, Oct. 8, 1961 Charley Trippi at Philadelphia, Dec. 4, 1955 Charley Trippi vs. Philadelphia, Oct. 3, 1954 Frank Polsfoot vs. N.Y. Giants, Nov. 5, 1951 Jim Hardy at Chicago, Oct. 8, 1950

TOTAL YARDS

- Career
- 30,752...Scott Player, 1998-2006
- 15,114...Rich Camarillo, 1989-93 14,916...Carl Birdsong, 1981–85 14,503...Jeff Feagles, 1994–97
- 14,240...Andy Lee, 2017-
- Season

214

- 5,209... Dave Zastudil, 2012
- 4,568...Andy Lee, 2018
- 4,230 ... Scott Player, 2004
- 4,159... Andy Lee, 2017 4,111...Larry Swider, 1980

Darnell Dockett at Tennessee, Nov. 29, 2009 3.0......Bertrand Berry at Oakland, Oct. 22, 2006 Adrian Wilson at St. Louis, Nov. 20, 2005 Simeon Rice at Philadelphia, Nov. 19, 2000 Ken Harvey at Washington, Sept. 12, 1993 Ken Harvey at Dallas, Nov. 3, 1991 Ken Harvey at Atlanta, Dec. 9, 1990 Freddie Joe Nunn at Dallas, Oct. 30, 1988 Curtis Greer vs. Dallas, Sept. 13, 1987 Al Baker vs. Philadelphia, Dec. 18, 1983 E.J. Junior at N.Y. Giants, Dec. 4, 1983 David Galloway vs. Seattle, Nov. 13, 1983 Curtis Greer vs. Dallas, Sept. 11, 1983

CONSECUTIVE GAMES WITH SACK

-Curtis Greer (Games 13-16, 1984–Games 1-3, 1985) 5......Chandler Jones (Games 15-16, 2016–Games 1-3, 2017; 5-9, 2017; 3-7, 2018) Markus Golden (Games 1-5, 2016) Chike Okeafor (Games 12-16, 2006) Curtis Greer (Games 6-10, 1984)
- Al Baker (Games 12-16, 1984) MULTIPLE-PLAYER, MULTIPLE-SACK GAMES
- 9.5......Curtis Greer (4.5), Al Baker (3) and David Galloway (2) vs. Philadelphia, Dec. 18, 1983
- .Al Baker (2.5), Leonard Smith (2), Anthony Bell (2) and 8.5.... Freddie Joe Nunn (2) at Philadelphia, Dec. 7, 1986
- 7.0......Haason Reddick (5), Dennis Gardeck (2) at N.Y. Giants, Dec. 13, 2020
- 6.5......E.J. Junior (2.5), Al Baker (2) and Curtis Greer (2) at New England, Dec. 2, 1984
- 6.0......Clais Campbell (2), Karlos Dansby (2) and Daryl Washington (2) vs. Carolina, Oct. 6, 2013 Bertrand Berry (4) and Karlos Dansby (2) vs. N.Y. Giants,
- Nov. 14, 2004 5.5...... Markus Golden (2.5), Calais Campbell (1.5) and Chandler Jones (1.5) at Los Angeles, Jan. 1, 2017 Dwight Freeney (3.0) and Calais Campbell (2.5) vs. Green Bay, Dec. 27, 2015

INDIVIDUAL PUNTING RECORDS

AVERAGE YARDS PER PUNT

- Career
- 47.3 Andy Lee, 2017- (301-14,240) 45.8 Dave Zastudil, 2011-14 (288-13,191)
- 44.9 Jerry Norton, 1959-61 (183-8,219)
- 44.8 Ben Graham, 2008–11 (205-9,176)
- 43.7 Rich Camarillo, 1989–93 (346-15,114)
- Season
- 48.6 Andy Lee, 2018 (94-4,568)*
- 47.8 Andy Lee, 2019 (61-2,913)
- 47.3 Andy Lee, 2017 (88-4,159)
- 47.0.....Ben Graham, 2009 (86-4,045)
- 46.5 Dave Zastudil, 2012 (112-5,209) 45.7 Dave Zastudil, 2013 (78-3,566)
- * Led NFL
- Game (Min. 4 punts)
- 54.7 Ben Graham vs. San Francisco, Sept. 13, 2009 (6-328)
- 54.5 Drew Butler vs. San Diego, Sept. 8, 2014 (4-218)

84 Doug Russell vs. Chicago, Sept. 11, 1938

78 Ernie Nevers vs. Green Bay, Nov. 13, 1930

Jerry Norton at Dallas, Nov. 5, 1961

2021 ARIZONA CARDINALS MEDIA GUIDE

81 Mike Wood at N.Y. Giants, Dec. 10, 1978

- 54.0 Scott Player vs. Seattle, Sept. 14, 2003 (4-206) 53.4 Andy Lee at Baltimore, Sept. 15, 2019 (5-267)
- 53.3 Dave Mann at Pittsburgh, Oct. 13, 1957 (4-213)

MOST DOWNED PUNTS INSIDE THE 20

- Career ("Punts Inside the 20" have been compiled since 1976)
- 179 Scott Player, 1998-06
- 106 Dave Zastudil, 2011-14
- 103 Andy Lee, 2017-
- 102 Rich Camarillo, 1989–93
- 100 Jeff Feagles, 1994-97

Season

Cardinals

- 46 Dave Zastudil, 2012* 42 Ben Graham, 2009
- 35 Dave Zastudil, 2013
- 34 Drew Butler, 2014
- 33 Jeff Feagles, 1994 *Led NFL LONGEST PUNT

INDIVIDUAL PUNT RETURN RECORDS

TOTAL PUNT RETURNS

- Career
- 195 Patrick Peterson, 2011–20 193 Vai Sikahema, 1986–90
- 156 Stump Mitchell, 1981–89
- 113 Steve Breaston, 2007-10
- 80 Terry Metcalf, 1973-77
- Season
- 51 Patrick Peterson, 2012
- 44 Patrick Peterson, 2011
- Vai Sikahema, 1987 43 Eric Metcalf, 1998
- Vai Sikahema, 1986

PUNT RETURN YARDAGE

- Career
- 2,152..... Vai Sikahema, 1986-90
- 1,816..... Patrick Peterson, 2011-20
- 1,377..... Stump Mitchell, 1981-89
- 921..... Terry Metcalf, 1973–77
- 885..... Steve Breaston, 2007-10
- Season
 - 699..... Patrick Peterson, 2011#
- 550..... Vai Sikahema, 1987
- 522..... Vai Sikahema, 1986
- 462..... Kevin Williams, 1997
- 461..... Arnold Jackson, 2001 # NFL rookie record



Two-time Pro Bowler Vai Sikahema (1986-90) is the franchise's all-time leader in career punt return yardage.

- Game
- 145 Vai Sikahema vs. Tampa Bay, Dec. 21, 1986
- 143 Chuck Latourette at New Orleans, Sept. 29, 1968
- 142 Johnny Roland at Philadelphia, Oct. 2, 1966
- 127 Patrick Peterson vs. St. Louis, Nov. 6, 2011 112 Patrick Peterson at Baltimore, Oct. 30, 2011

LONGEST PUNT RETURN

- 99tPatrick Peterson vs. St. Louis, Nov. 6, 2011
- 95tFrank Bernardi at Washington, Oct. 14, 1956
- 89tPatrick Peterson vs. Carolina, Sept. 11, 2011 88tPhil Sarboe vs. N.Y. Giants, Oct. 17, 1935
- 86tChuck Latourette at New Orleans, Sept. 29, 1968
- Johnny Roland at Philadelphia, Oct. 2, 1966

AVERAGE YARDS

Career

- 13.7 Charley Trippi, 1947–55 (63–864)
- 12.0..... Willard Harrell, 1978–84 (71–854)
- 11.5 Terry Metcalf, 1973–77 (80–921)
- 11.2..... Vai Sikahema, 1986–90 (193–2,152)
- 9.3 Patrick Peterson, 2011– (195–1,816)
- Season (15 or more returns)
- 20.93..... John "Red" Cochran, 1949 (15-314)
- 20.88..... Jerry Davis, 1948 (16-334)
- 15.89..... Patrick Peterson, 2011 (44-699)
- 13.15..... Johnny Bailey, 1992 (20–263)
- 13.08..... Terry Metcalf, 1974 (26-340)
- Game
- 49.0 Patrick Peterson vs. Carolina, Sept. 11, 2011 (2-98)
- 47.7 Chuck Latourette at New Orleans, Sept. 29, 1968 (3-143)
- 47.3 Johnny Roland at Philadelphia, Oct. 2, 1966 (3-142)
- 38.0 Ted Ginn, Jr. at N.Y. Giants, Sept. 14, 2014 (2-76)
- 36.3 Vai Sikahema vs. Tampa Bay, Dec. 21, 1986 (4-145)

MOST TOUCHDOWNS

- 4Patrick Peterson, 2011* 3Ollie Matson, 1954, '55 (2)
- Vai Sikahema, 1986 (2), '87
- 2Phil Sarboe, 1935 Jerry Davis, 1948 Charley Trippi, 1948 John "Red" Cochran, 1949 Billy Stacy, 1959 Bobby Joe Conrad, 1959, '61
 - Johnny Roland, 1966, '70
 - * Ties NFL single-season record

INDIVIDUAL KICKOFF RETURN RECORDS

TOTAL KICKOFF RETURNS

- Career
- 177 Stump Mitchell, 1981–89
- 164......Vai Sikahema, 1986–90
- 163 LaRod Stephens-Howling, 2009-12
- 151 MarTay Jenkins, 2000-02
- 114.....J.J. Arrington, 2005-08
- Season
- 82 MarTay Jenkins, 2000
- 73 Josh Scobey, 2003
- 67 J.J. Arrington, 2006
- 63 Reggie Swinton, 2005
- 62 Steve Breaston, 2007

Game

- 9...... Steve Breaston at New England, Dec. 21, 2008 Josh Scobey at Cleveland, Nov. 16, 2003
- 8......J.J. Arrington at Philadelphia, Nov. 27, 2008
 J.J. Arrington vs. N.Y. Giants, Nov. 23, 2008
 J.J. Arrington at Atlanta, Oct. 1, 2006
 MarTay Jenkins at Jacksonville, Dec. 10, 2000

KICKOFF RETURN YARDAGE

- Career
- 4,067..... LaRod Stephens-Howling, 2009-12
- 4,007..... Stump Mitchell, 1981-89
- 3,865..... MarTay Jenkins, 2000-02
- 3,501 Vai Sikahema, 1986-90
- 2,804...... Terry Metcalf, 1973–77

1,684.... Josh Scobey, 2003

- 1,548.... LaRod Stephens-Howling, 2010
- 1,520.... J.J. Arrington, 2006

*2,186.... MarTay Jenkins, 2000

- 1,458.... Kevin Williams, 1997
- Game

Season

- 252 Josh Scobey at St. Louis, Sept. 28, 2003
- 232 J.J. Arrington vs. N.Y. Giants, Nov. 23, 2008
- 220 J.J. Arrington at Minnesota, Nov. 26, 2006
- 207 Kevin Williams vs. Atlanta, Dec. 21, 1997

LONGEST KICKOFF RETURN

105t...... Frank Seno at N.Y. Giants, Oct. 20, 1946

101t..... Ollie Matson vs. Pittsburgh, Nov. 23, 1958

100t...... Josh Scobey at St. Louis, Sept. 28, 2003

Ollie Matson at Washington, Oct. 14, 1956 103t...... George Hoey vs. Philadelphia, Nov. 21, 1971

102t...... LaRod Stephens-Howling vs. Oakland, Sept. 26, 2010

215

Doug Russell vs. Cincinnati, Sept. 23, 1934

John Gilliam at Green Bay, Dec. 21, 1969

Ollie Matson vs. Chicago, Oct. 5, 1952

106t...... Roy Green at Dallas, Oct. 21, 1979

108t..... David Johnson at Chicago, Sept. 20, 2015

203 George Hoey vs. Philadelphia, Nov. 21, 1971 *NFL record

AVERAGE YARDS Career

- 28.5 Ollie Matson, 1952, '54-58
- 26.2 Terry Metcalf, 1973-77
- 25.6 MarTay Jenkins, 2000-02
- 25.0 LaRod Stephens-Howling, 2009–12
- 23.6 J.J. Arrington, 2005-08
- Season (15 or more attempts)
- 35.5 Ollie Matson, 1958 (14-497)
- 31.2 Terry Metcalf, 1974 (20-623) Ollie Matson, 1952 (20-623)
- 29.2 Jerry Davis, 1948 (15-437)
- 28.3 Don Paul, 1951 (15-424)
- Game (Min. 3 attempts)
- 48.3 John Gilliam at Green Bay, Dec. 21, 1969 (3-145)
- 47.0 Terry Metcalf at Houston, Oct. 20, 1974 (3-141)
- 46.3 Les Goble vs. N.Y. Giants, Sept. 26, 1954 (4-185)
- 43.3 MarTay Jenkins at Minnesota, Nov. 12, 2000 (4-173)
- 43.0 Chuck Latourette at Philadelphia, Nov. 3, 1968 (3-129)

MOST TOUCHDOWNS Career

- 6 Ollie Matson, 1952 (2), '54, '56, '58 (2)
- 3 LaRod Stephens-Howling, 2009-12
- 2 J.J. Arrington, 2005-08 MarTay Jenkins, 2000, '02
- Les Goble, 1954 Terry Metcalf, 1974–75

Season

2 LaRod Stephens-Howling, 2010 Ollie Matson, 1952, '58 Les Goble, 1954

COMBINED KICK RETURN YARDAGE

- Season
- 2,187..... MarTay Jenkins, 2000 (2,186 kickoff-1 punt)
- 1,920..... Kevin Williams, 1997 (1,458 kickoff-462 punt)
- 1,788..... Reggie Swinton, 2005 (1,456 kickoff-332 punt 1,786..... Steve Breaston, 2007 (1,391 kickoff-395 punt)
 - 1,737..... Stump Mitchell, 1981 (1,292 kickoff-445 punt)



Hall of Fame RB Ollie Matson holds the franchise record for career kickoff return TDs (6).

INDIVIDUAL FUMBLE RECORDS

TOTAL FUMBLES

Season

- 16 Dave Krieg, 1995
- 15 Terry Metcalf, 1976 Sam Etcheverry, 1961
- Paul Christman, 1946

Game

6 Sam Etcheverry at N.Y. Giants, Sept. 17, 1961 5 Paul Christman at Green Bay, Oct. 10, 1946

OPPONENT FUMBLES RECOVERED Career

- 19 Mark Arneson, 1972-80
- Roger Wehrli, 1969-82
- 16 Bill Koman, 1959-67
- 14 Chuck Walker, 1964-72
- 12 Darnell Dockett, 2004-14 Aeneas Williams, 1991-2000 Larry Wilson, 1960-72 Larry Stallings, 1963-75 Dale Meinert, 1958-67 Leo Sugar, 1954-60

Season

5 Michael Bankston, 1993 Chuck Walker, 1969 Tom Wham, 1950

Game

- 3 Corwin Clatt at Detroit, Nov. 6, 1949
- 2 Many times, most recently by Jerraud Powers vs. Green Bay, Dec. 27, 2015

INDIVIDUAL LONGEVITY RECORDS

SERVICE	Most Games Played
Most Seasons	263 Larry Fitzgerald, 2004-
18 Jim Hart, 1966–83	234 Jim Bakken, 1962-78
17 Larry Fitzgerald, 2004-	199Jim Hart, 1966–83
Jim Bakken, 1962–78	198 Jackie Smith, 1963–77
16 Jackie Smith, 1963–77	193 Roger Wehrli, 1969–82
14 Roger Wehrli, 1969–82	189Luis Sharpe, 1982–94
Larry Stallings, 1963–76	181 Adrian Wilson, 2001–12
Ernie McMillan, 1961–74	Larry Stallings, 1963–76
13 Larry Wilson, 1960–72	178 Ernie McMillan, 1961–74
Luis Sharpe, 1982-94	169Roy Green, 1979–90
12 Adrian Wilson, 2001–12	Larry Wilson, 1960–72
Roy Green, 1979–90	160 Aeneas Williams, 1991–200
Ken Gray, 1958–69	Dan Dierdorf, 1971–83
Dan Dierdorf, 1971–78, '80–83	Most Seasons, Head Coach
Mel Gray, 1971–82	6 Ken Whisenhunt, 2007–12
Most Consecutive Games Played	Jim Hanifan, 1980–85
234Jim Bakken, 1962–78	Jim Conzelman, 1940–42, '4
162Ernie McMillan, 1961–73	5 Bruce Arians, 2013-17
160 Aeneas Williams, 1991–2000	Don Convoll 1973 77

- 148..... Bobby Joe Conrad, 1958–68 134..... Tom Brahaney, 1973–80

OWN FUMBLES RECOVERED

Season

- 8 Paul Christman, 1945 7 Dave Krieg, 1995
- Terry Metcalf, 1974
- John Roach, 1960

Game

... Sam Etcheverry at N.Y. Giants, Sept. 17, 1961

MOST FUMBLES RETURNED FOR TOUCHDOWN Career

- 3 Leo Sugar, 1954, '57 (2) ... Kerry Rhodes, 2010 (2) 2 ... Darnell Dockett, 2008, '10 Adrian Wilson, 2004, '06
- Aeneas Williams, 1993, '00 Rod Saddler, 1989, '91 Larry Stallings, 1965, '69 Larry Wilson, 1963, '69 Don Brumm, 1965, '68
- Season
- *2 Kerry Rhodes, 2010 Leo Sugar, 1957 *Ties NFL record

LONGEST FUMBLE RETURN

- *104 Aeneas Williams vs. Washington, Nov. 5, 2000 (TD)
- 99 Adrian Wilson at Minnesota, Nov. 26, 2006 (TD)
-James Sanders vs. Philadelphia, Sept. 23, 2012 (TD) 93
- 88 Larry Wilson at Green Bay, Dec. 21, 1969 (TD) 85 Eric Hill at L.A. Rams, Sept. 1, 1991 (TD)
 - *Equals NFL record

Don Coryell, 1973-77

Charley Winner, 1966–70

Jim Conzelman, 1940–42, '46–48

25 POINTS

11/8/87 vs. Tampa Bay Final Score 31-28 Down 28-3 entering the 4th Quarter; cut lead to 28-10 early in the 4th Quarter

QTR	TEAM	BOX SCORE	TAM	STL
1st	TAM	Mark Carrier 5-yard pass from Steve DeBerg (Donald Igwebuike kick)	7	0
2nd	TAM	Gerald Carter 3-yard pass from Steve DeBerg (Donald Igwebuike kick)	14	0
	STL	Jim Gallery 31-yard field goal	14	3
3rd	TAM	Jeff Smith 34-yard pass from Steve DeBerg (Donald Igwebuike kick)	21	3
	TAM	Jeff Smith 3-yard rush (Donald Igwebuike kick)		3
4th	STL	Robert Awalt 4-yard pass from Neil Lomax (Jim Gallery kick)		10
	STL	Niko Noga 24-yard fumble return (Jim Gallery kick)		17
	STL	J.T. Smith 11-yard pass from Neil Lomax (Jim Gallery kick)		
		J.T. Smith 17-yard pass from Neil Lomax (Jim Gallery kick)		

23 POINTS

11/6/88 vs. San Francisco Final Score 24-23

Down 23-0 in the 3rd Quarter; cut lead to 23-7 by the end of the 3rd Quarter and 23-10 early in the 4th Quarter

QTR	TEAM	BOX SCORE	SF	PHO
1st	SF	Mike Cofer 42-yard field goal	3	0
2nd	SF	Roger Craig 3-yard rush (Mike Cofer kick)	10	0
	SF	Mike Cofer 27-yard field goal	13	0
	SF	Mike Cofer 30-yard field goal	16	0
3rd	SF	Brent Jones 3-yard pass from Steve Young (Mike Cofer kick)	23	0
	PHO	Roy Green 35-yard pass from Neil Lomax (Al Del Greco kick)	23	7
4th	PHO	Al Del Greco 24-yard field goal	23	10
	PHO	Ernie Jones 5-yard pass from Neil Lomax (Al Del Greco kick)	23	17
	PHO	Roy Green 9-yard pass from Neil Lomax (Al Del Greco kick)	23	24

21 POINTS

9/12/99 at Philadelphia

Final Score 25-24

Down 21-0 after 1st Quarter; Philly took 24-6 lead into 3rd Quarter; cut lead to 24-12 in 3rd Quarter

QTR	TEAM	BOX SCORE	ARI	PHI
1 st	PHI	Duce Staley 24-yard rush (Norm Johnson kick)	0	7
	PHI	Duce Staley 3-yard pass from Doug Pederson (Norm Johnson kick)	0	14
	PHI	Luther Broughton 15-yard pass from Doug Pederson (Norm Johnson kick).	0	21
2nd	ARI	Chris Jacke 31-yard field goal		21
	ARI	Chris Jacke 25-yard field goal	6	21
	PHI	Norm Johnson 25-yard field goal	6	24
3rd	ARI	Mario Bates 1-yard rush (pass failed)	12	24
4th	ARI	Chris Jacke 32-yard field goal	15	24
	ARI	Rob Moore 20-yard pass from Jake Plummer (Chris Jacke kick)	22	24
	ARI	Chris Jacke 31-yard field goal	25	24

21 POINTS

12/4/49 at L.A. Rams

Final Score 31-27

Down 24-3 in the 3rd Quarter; cut lead to 24-10 in 3rd Quarter and 24-17 early in the 4th Quarter

QTR	TEAM	BOX SCORE	CRD	RAM
1st	RAM	Bob Shaw 71-yard pass from Bob Waterfield (Bob Waterfield kick)	0	7
	RAM	Bob Waterfield 43-yard field goal	0	10
	CRD	Pat Harder 13-yard field goal		10
2nd	RAM	Bob Waterfield 1-yard rush (Bob Waterfield kick)		17
3rd	RAM	Vitamin Smith 51-yard punt return (Bob Waterfield kick)		24
	CRD	Charlie Trippi 6-yard rush (Pat Harder kick)		
4th	CRD	Bill Blackburn 12-yard interception return (Pat Harder kick)		
	RAM	Bob Waterfield 16-yard field goal		
	CRD	Babe Dimancheff 50-yard pass from Paul Christman (Pat Harder kick)		
	CRD	Billy Dewell 24-yard pass from Paul Christman (Pat Harder kick)		27



18 POINTS

10/4/92 vs. Washington Final Score 27-24 Down 24-6 in the 4th Quarter

QTR	TEAM	BOX SCORE	WAS	PHO
1st	WAS	Ricky Sanders 19-yard pass from Mark Rypien (Chip Lohmiller kick)	7	0
	WAS	Earnest Byner 9-yard rush (Chip Lohmiller kick)		0
2nd	WAS	Chip Lohmiller 33-yard field goal		0
3rd	PHO	Ivory Lee Brown 1-yard rush (kick failed)		6
	WAS	Earnest Byner 3-yard rush (Chip Lohmiller kick)		6
4th	PHO	Robert Massey 31-yard interception return (Greg Davis kick)		13
	PHO	Robert Massey 41-yard interception return (Greg Davis kick)		
	PHO	Larry Centers 9-yard pass from Chris Chandler (Greg Davis kick)	24	27

17 POINTS

12/11/83 at L.A. Raiders

Final Score 34-24

Down 17-0 in the 2nd Quarter; Raiders had 24-7 lead in 2nd Quarter but Cardinals cut lead to 24-20 at halftime

QTR	TEAM	BOX SCORE	STL	RAL
1st	RAI	Kenny King 34-yard pass from Jim Plunkett (Chris Bahr kick)	0	7
	RAI	Chris Bahr 22-yard field goal	0	10
	RAI	Cliff Branch 5-yard pass from Jim Plunkett (Chris Bahr kick)	0	17
2nd	STL	Ottis Anderson 1-yard rush (Neil O'Donoghue kick)	7	17
	RAI	Marcus Allen 20-yard pass from Jim Plunkett (Chris Bahr kick)	7	24
	STL	Doug Marsh 1-yard pass from Neil Lomax (kick failed)		24
	STL	Elois Grooms 40-yard fumble return (Neil O'Donoghue kick)		24
3rd	STL	Wayne Morris 3-yard rush (Neil O'Donoghue kick)		24
		Pat Tilley 15-yard pass from Neil Lomax (Neil O'Donoghue kick)		

17 POINTS

9/29/68 at New Orleans Final Score 21-20 Down 17-0 heading into the 4th Quarter

QTR	TEAM	BOX SCORE	STL	NOR
1st	NOR	Charlie Durkee 21-yard field goal	0	3
2nd	NOR	Danny Abramowicz 29-yard pass from Billy Kilmer (Charlie Durkee kick)	0	10
3rd	NOR	Danny Abramowicz 10-yard pass from Billy Kilmer (Charlie Durkee kick)	0	17
4th	STL	Chuck Latourette 86-yard punt return (Jim Bakken kick)	7	17
	STL	Dave L. Williams 9-yard pass from Charley Johnson (Jim Bakken kick)	14	17
	NOR	Charlie Durkee 36-yard field goal	14	20
	STL	Willis Crenshaw 1-yard rush (Jim Bakken kick)	21	20

17 POINTS

10/13/63 vs. Pittsburgh

Final Score 24-23

Down 20-3 in the 3rd Quarter; cut lead to 23-10 by end of the 3rd Quarter and 23-17 early in the 4th quarter

QTR	TEAM	BOX SCORE	PIT	STL
1st	STL	Jim Bakken 44-yard field goal	0	
	PIT	Lou Michaels 45-yard field goal		3
2nd	PIT	Red Mack 83-yard pass from Ed Brown (Lou Michaels kick)	10	3
	PIT	Lou Michaels 47-yard field goal	13	3
	PIT	Ed Brown 1-yard rush (Lou Michaels kick)	20	3
3rd	STL	Jackie Smith 10-yard pass from John David Crow (Jim Bakken kick)	20	10
	PIT	Lou Michaels 46-yard field goal	23	10
4th	STL	Jackie Smith 55-yard pass from Charley Johnson (Jim Bakken kick)	23	17
	STL	Bobby Joe Conrad 28-yard pass from Charley Johnson (Jim Bakken kick)	23	24

17 POINTS

10/1/61 at Philadelphia Final Score 30-27 Down 17-0 in the 2nd Quarter

QTR	TEAM	BOX SCORE	STL	PHI
1st	PHI	Billy Ray Barnes 3-yard pass from Sonny Jurgensen (Bobby Walston kick)	0	7
	PHI	Dick Lucas 3-yard pass from Sonny Jurgensen (Bobby Walston kick)	0	14
2nd	PHI	Bobby Walston 19-yard field goal	0	17
	STL	Prentice Gautt 12-yard pass from Sam Etcheverry (Gerry Perry kick)	7	17
	STL	Sonny Randle 35-yard pass from Sam Etcheverry (Gerry Perry kick)	14	17
	PHI	Bobby Walston 16-yard field goal	14	20
3rd	PHI	Billy Ray Barnes 2-yard pass from Sonny Jurgensen (Bobby Walston kick)	14	27
	STL	Taz Anderson 1-yard rush (kick failed)	20	27
4th	STL	Prentice Gautt 54-yard rush (Gerry Perry kick)	27	27
	STL	Gerry Perry 27-yard field goal	30	27

16 POINTS

11/20/77 vs. Philadelphia Final Score 21-16 Down 16-0 in the 3rd Quarter

QTR	TEAM	BOX SCORE	PHI	STL
2nd	PHI	Harold Carmichael 13-yard pass from Ron Jaworski (kick failed)	6	0
	PHI	Ove Johansson 32-yard field goal	9	0
3rd	PHI	Charlie A. Smith 15-yard pass from Ron Jaworski (Ove Johansson kick)	16	0
	STL	Jim Otis 25-yard rush (Jim Bakken kick)	16	7
	STL	Mel Gray 69-yard pass from Jim Hart (Jim Bakken kick)	16	14
4th	STL	Jim Otis 1-yard rush (Jim Bakken kick)	16	21

16 POINTS

11/9/75 at Philadelphia Finals Score 24-23 Down 23-7 in the 3rd Quarter

QTR	TEAM	BOX SCORE	STL	PHI
1st	PHI	Charle Young 13-yard pass from Roman Gabriel (Horst Muhlmann kick)	0	7
	PHI	Horst Muhlmann 37-yard field goal	0	10
	STL	Jim Otis 3-yard pass from Jim Hart (Jim Bakken kick)	7	10
2nd	PHI	Po James 47-yard pass from Roman Gabriel (Horst Muhlmann kick)	7	17
	PHI	Horst Muhlmann 27-yard field goal	7	20
3rd	PHI	Horst Muhlmann 25-yard field goal	7	23
	STL	Terry Metcalf 1-yard rush (Jim Bakken kick)	14	23
4th	STL	Jim Hart 5-yard rush (Jim Bakken kick)	21	23
	STL	Jim Bakken 30-yard field goal	24	23

15 POINTS

9/7/97 vs. Dallas Final Score 25-22 (OT) Down 22-7 in the 3rd Quarter

QTR	TEAM	BOX SCORE	DAL	ARI
1st	DAL	Richie Cunningham 24-yard field goal		0
	DAL	Richie Cunningham 47-yard field goal	б	0
2nd	ARI	Leeland McElroy 10-yard rush (Kevin Butler kick)	6	7
	DAL	Richie Cunningham 37-yard field goal	9	7
	DAL	Chad Hennings 4-yard fumble return (Richie Cunningham kick)		7
	DAL	Richie Cunningham 34-yard field goal		7
3rd	DAL	Richie Cunningham 28-yard field goal		7
	ARI	Frank Sanders 7-yard pass from Kent Graham (Kevin Butler kick)		14
4th	ARI	Pat Carter 1-yard pass from Kent Graham (Rob Moore pass from Kent Grah	1am)22	
OT	ARI	Kevin Butler 20-yard field goal	22	25



MOST POINTS SCORED

Season
489
427
423
418
410
Game
65 At N.Y. Bulldogs, Nov. 13, 1949

63..... At N.Y. Giants, Oct. 17, 1948

60...... Vs. Rochester, Oct. 7, 1923

MOST POINTS BOTH TEAMS

Game	
98	Cardinals 63 at N.Y. Giants 35,
	Oct. 17, 1948
93	Cardinals 42 vs. New Orleans 51,
	Nov. 2, 1969
91	Cardinals 35 at N.Y. Jets 56,
	Sept. 28, 2008
89	Cardinals 41 vs. New Orleans 48,
	Dec. 18, 2016
87	Cardinals 45 at Washington 42,

87...... Cardinals 45 at Washington 42, Nov. 22, 1998

MOST TDS SCORED

Season	
58	
53	
51	
49	
48	
Game	
9 At N	.Y. Bulldogs, Nov. 13, 1949
At N	.Y. Giants, Oct. 17, 1948
Vs. R	ochester, Oct. 7, 1923
8 Vs. D	Detroit, Nov. 7, 1948
Vs. B	altimore, Oct. 2, 1950
At N	linnesota, Oct. 6, 1963
Both Teams/	Game
14 Carc	linals 9 at N.Y. Giants 5,
Oct.	17, 1948
13 Card	linals 6 vs. New Orleans 7,
Nov.	2, 1969
12 Card	linals 6 vs. New Orleans 6,
Dec.	18, 2016
Card	linals 5 at N.Y. Jets 7,
Sept	. 28, 2008
Card	linals 9 at N.Y. Bulldogs 3,
Nov.	13, 1949

MOST TDS RUSHING

25	
24	
22	
21	
Game	

6..... Vs. Chicago Bears, Nov. 28, 1929

MOST TDS PASSING

Season	
35	
32	
31	
30	
29	

Game

6...... At N.Y. Bulldogs, Nov. 13, 1949 Vs. Baltimore, Oct. 2, 1950 At Cleveland, Sept. 26, 1965 Vs. New Orleans, Nov. 2, 1969 5....... Four times, most recently at

Chicago, Nov. 8, 2009

TEAM SCORING RECORDS

- Both Teams/Game *12...... Cardinals 6 vs. New Orleans 6, Nov. 2, 1969
- 10 Cardinals 4 at Chicago Bears 6, Dec. 5, 1937
- 9...... Three times, most recently Cardinals 4 at Washington 5, Nov. 9, 1958 *NFL record

MOST TDS BY

2Many times, most recently vs. San Francisco, Sept. 27, 2015

MOST TDS BY KO RETURN Season

3	
2	
Game	
1Many tim	es, most recently at Chicago,
Sept. 20,	2015

MOST TDS BY PUNT RETURN

Season	
5	
42011, 1948	
Game	
2 Vs. N.Y. Giants, Nov. 22, 1959	
	1

Vs. Pittsburgh, Nov. 1, 1959 Vs. Tampa Bay, Dec. 21, 1986

MOST PATS SCORED

Season	
53	
47	
45	
-	

Game
9 Vs. N.Y. Giants, Oct. 17, 1948
8 At Minnesota, Oct. 6, 1963
Vs. N.Y. Bulldogs, Nov. 13, 1949
Vs. Detroit, Nov. 7, 1948
Roth Teams/Game

Both Teams/Game

- 14Cardinals 9 at N.Y. Giants 5, Oct. 17, 1948
- 12Cardinals 6 vs. New Orleans 6, Nov. 2, 1969

11 Cardinals 5 vs. New Orleans 6, Dec. 18, 2016 Cardinals 4 at N.Y. Jets 7, Sept. 28, 2008

Cardinals 6 vs. Philadelphia 5, Dec. 16, 1962

MOST FGS ATTEMPTED

Season	
45	
40	2017,1966
39	1995, 1967
38	
Season 45 40 39 38	2017,1966 1995, 1967

Game

- 9..... At Pittsburgh, Sept. 24, 1967
- 7..... At Atlanta, Dec. 9, 1973
- At Atlanta, Dec. 11, 1966
- 6......11 times, most recently vs. Denver, Dec. 12, 2010

MOST FGS MADE

Season		-
43		4
Season 43 32 31		
31		
30	2013, 1995	-
29		
28	2015, 2006	

Game

- 7...... At Pittsburgh, Sept. 24, 1967 6...... Vs. San Francisco, Oct. 2, 2005 (Mexico City)
- At Atlanta, Dec. 9, 1973 5..... At Washington, Dec. 17, 2017 Vs. St. Louis, Oct. 4, 2015 Vs. Denver, Dec. 12, 2010 Vs. Green Bay, Sept. 19, 1976 Vs. Philadelphia, Dec. 13, 1964 *Ties NFL record

Both Teams/Game

- 9......Cardinals 4 vs. San Francisco 5, Oct. 1, 2017
- 8Cardinals 4 at Cleveland 4, Sept. 20, 1964 7Cardinals 4 at Atlanta 3, Nov. 18, 2012 Cardinals 5 vs. Denver 2, Dec. 12, 2010
- Cardinals 3 at Baltimore 4, Sept. 23, 2007 Cardinals 1 at Atlanta 6, Oct. 1, 2006 Cardinals 4 at Seattle 3, Sept. 25, 2005 Cardinals 3 at Miami 4, Sept. 12, 1999 Cardinals 2 at Philadelphia 5, Dec. 22, 1996 Cardinals 3 vs. Chicago 4, Nov. 27, 1994 Cardinals 6 at Atlanta 1, Dec. 9, 1973 Cardinals 7 at Pittsburgh 0, Sept. 24, 1967

CONSECUTIVE GAMES SCORING FGS

19.... Game 16 in 2004-Game 2 in 2006 Game 4 in 1966-Game 8 in 1967

HIGHEST SCORE BY QUARTERS

First Quarter 27.....Vs. Green Bay, Nov. 27, 1949 Second Quarter 31.....Vs. Bulldogs, Nov. 13, 1949 Third Quarter 35.....Vs. Boston, Oct. 24, 1948 Fourth Quarter 28.....Vs. Tampa Bay, Nov. 8, 1987 Vs. Philadelphia, Dec. 7, 1947 Vs. Pittsburgh, Nov. 30, 1969 At Minnesota, Oct. 6, 1963 Vs. Baltimore, Oct. 2, 1950

SCORE BY QUARTERS BOTH TEAMS First Quarter

First Quarter
28Cardinals 0 at Minnesota 28
Oct. 9, 2011
Cardinals 21 vs. San Francisco 7,
Sept. 10, 2006
Cardinals 14 at Dallas 14,
Nov. 23, 1967
Second Quarter
47Cardinals 27 vs. Philadelphia 20,
Dec. 13, 1964
Third Quarter
35Cardinals 14 at Dallas 21,
Sept. 28, 1975
Cardinals 35 vs. Boston 0,
Oct. 24, 1948
Fourth Quarter
42Cardinals 28 at Philadelphia 14,
Dec. 7, 1947

SCORE BY HALVES

Vs. Boston, Oct. 24, 1948



-		n			
sea	120	11			

- .2020 381 ... 2015 373 368.. .. 2016 345.. ... 1984 ... 1988 336. Game
- 33.....At N.Y. Jets, Sept. 28, 2008
- 32.....At Washington, Nov. 11, 1996 (OT) At N.Y. Bulldogs, Nov. 13, 1949 ...Vs. Seattle, Oct. 25, 2020 (OT)
- 31.
- Vs. Washington, Nov. 16, 1975 ...At Seattle, Nov. 15, 2015 30. At Green Bay, Jan. 2, 2000 At L.A. Rams, Oct. 2, 1988 Vs. Philadelphia, Dec. 16, 1962
- Both Teams/Game 64 Cardinals 31 vs. Seattle 33, Oct. 25, 2020 (OT)
- 59Cardinals 26 vs. New Orleans 33, Dec. 18, 2016
- ...Cardinals 32 at Washington 25, 57.... Nov. 10, 1996 (OT) .Cardinals 24 at Tennessee 32, 56... Dec. 15, 2013 (OT)
- Cardinals 33 at N.Y. Jets 23, Sept. 28, 2008 Cardinals 30 at Green Bay 26, Jan. 2, 2000 Cardinals 25 at Washington, 31,

MOST FIRST DOWNS RUSHING

Nov. 22, 1998

Son	100	n	
200	150		

Season

Season

Game

Season

SedSOII
145
140
136
135
Game
23At New Orleans, Oct. 5, 1980
19Vs. Green Bay, Dec. 5, 1948
18Vs. Minnesota, Nov. 4, 1979

MOST YARDS RUSHING

2,356 1960

MOST NET YARDS PASSING

330 At New Orleans, Oct. 5, 1980

325 Vs. Minnesota, Nov. 4, 1979

320 At Green Bay, Oct. 10, 1948

316 At Minnesota, Nov. 6, 1977

Oct. 30, 1949

Both Teams/Game

TEAM FIRST DOWN RECORDS

- 17......At N.Y. Giants, Dec. 12, 1976 At Philadelphia, Sept. 22, 1963 Both Teams/Game
- 28Cardinals 17 at N.Y. Giants 11, Dec. 12, 1976
- Cardinals 8 at Cleveland 20, Nov. 12, 1958
- 27 Cardinals 9 at Oakland 18, Oct. 7, 1973 Cardinals 15 at Pittsburgh 12, Nov. 1, 1959
- Cardinals 17 at N.Y. Bulldogs 10, Nov. 13, 1949

MOST FIRST DOWNS PASSING Season

beabon	
237	2015
231	2008
229	2016
224	2005
215	2009

Game

- 26At N.Y. Jets, Sept. 28, 2008
- 23At Washington, Nov. 10, 1996 (OT)
- Vs. St. Louis, Sept. 29, 1996 (OT)
- 22Vs. Atlanta, Dec. 23, 2007 Vs. Philadelphia, Dec. 13, 1964
- 21At Green Bay, Jan. 2, 2000 Vs. New Orleans, Dec. 20, 1998 Vs. Dallas, Nov. 15, 1998
- Vs. Atlanta, Nov. 26, 1995 (OT) Vs. Dallas, Nov. 11, 1984
- Both Teams/Game 40 Cardinals 26 at N.Y. Jets 14, Sept. 28, 2008
- 39 Cardinals 19 at Minnesota 20, Nov. 26, 2006

2020 OT)

Cardinals 17 vs. Detroit 22, Nov. 18, 2001 38 Cardinals 17 vs. Seattle 21, Oct. 25,

TEAM TOTAL YARDS RECORDS

Game

MOST YARDS GAINED 615 At Washington, Nov. 10, 1996 (OT) 589Vs. Philadelphia, Dec. 16, 1962 579 At N.Y. Giants, Oct. 17, 1948 572 At N.Y. Bulldogs, Nov. 13, 1949 6,153..... 2020 569......Vs. Washington, Sept. 27, 2020

TEAM RUSHING RECORDS

- 480..... Cardinals 148 vs. Cleveland 332, Nov. 12, 1958 465 . Cardinals 216 at N.Y. Giants 249,
- Nov. 30, 1947

HIGHEST AVERAGE

Season	
5.03 4.87	
4.87	
4.82	
4.73	
4.67	

MOST ATTEMPTS RUSHING

TEAM PASSING RECORDS

Game

507 At Washington, Nov. 10, 1996 (OT)
468 At Chicago, Dec. 11, 1949
456 Vs. San Francisco, Nov. 25, 2007 (OT)
448 Vs. Dallas, Nov. 15, 1998
444 At Washington, Dec. 16, 1984

Nov. 24, 1996	
MOST FIRST DOWNS	
BY PENALTY Season	
44	4

37 Cardinals 17 vs. New Orleans 20,

36 Cardinals 16 vs. Atlanta 20,

Dec. 15, 2013 (OT)

35 Cardinals 12 at Tennessee 23,

Cardinals 22 vs. Atlanta 13,

Cardinals 21 vs. New Orleans 14,

Cardinals 19 vs. Philadelphia 16,

Dec. 18, 2016

Oct. 13, 2019

Dec. 23, 2007

Dec. 20, 1998

42	
40	
38	
36	
42 40 38 36 Game	

- 7.....At San Francisco, Nov. 29, 2015 Vs. San Francisco, Sept. 21, 2014 At N.Y. Giants, Oct. 8, 1995 (OT) 6.....Vs. Seattle, Nov. 9, 2017 At N.Y. Giants, Sept. 14, 2014 At Seattle, Dec. 22, 2013 At St. Louis, Dec. 3, 2006
 - At St. Louis, Sept. 27, 1998 At L.A. Rams, Sept. 4, 1994 Vs. Washington, Oct. 4, 1992
- Both Teams/Game 11.....Cardinals 6 at St. Louis, 5,
- Dec. 3, 2006 10......Cardinals 6 at N.Y. Giants 4, Sept. 14, 2014 Cardinals 5 vs. Phila. 5, Oct. 10, 1976
- Both Teams/Game 1,091.....Cardinals 517 vs. Seattle 572, Oct. 25, 2020 (OT) 1,087.....Cardinals 589 vs. Philadelphia 498, Dec. 16, 1962 1,031.....Cardinals 615 at Washington 416, Nov. 10, 1996 (OT) 997Cardinals 445 vs. Miami 552, Sept. 30, 1984

566
5591936
5551975
5541978
Game
70Vs. Green Bay, Dec. 5, 1948
69Vs. Green Bay, Nov. 6, 1936
Opponent/Game

- 60 At N.Y. Giants, Dec. 4, 1977
- Both Teams/Game
- *108 Cardinals 70 vs. Green Bay 38, Dec. 5, 1948
- 101 Cardinals 69 vs. Green Bay 32, Dec. 6, 1936 *NFL record

Both Teams/Game
834 Cardinals 415 vs. Philadelphia 419,
Dec. 16, 1962
757 Cardinals 328 vs. Detroit 429,
NI 40.0004

- Nov. 18, 2001 748..... Cardinals 280 at Chicago Bears 468, Dec. 11, 1949 Cardinals 329 vs. Philadelphia 411, 740....
- Oct. 26, 2014 728..... Cardinals 423 vs. Philadelphia 305,
- Dec. 20, 2020

- Season
- 489..... Cardinals 308 vs. N.Y. Giants 181,
- 319 Vs. N.Y. Bulldogs, Oct. 30, 1949



MOST GROSS YARDS PASSING

Season

4,875	
4,775	
4,723	
4,634	
4,425	
Game	

522 At Washington, Nov. 10, 1996 (OT)

486 Vs. San Francisco, Nov. 25, 2007 (OT)

- 472 At N.Y. Jets, Sept. 28, 2008
- 468 At Washington, Dec. 16, 1984
- 465 Vs. Dallas, Nov. 15, 1998

MOST PASS ATTEMPTS

S	e	a	S	0	r
	c	7	0	`	

670	
646	
630	
613	
608	
Camaa	

Game

- 61..... At San Diego, Sept. 20, 1987 59......At Washington, Nov. 10, 1996 (OT) 58.....Vs. St. Louis, Sept. 29, 1996 (OT)
- At Cleveland, Sept. 18, 1994 57.....At N.Y. Jets, Sept. 28, 2008
- At Green Bay, Jan. 2, 2000

MOST PASSES INTERCEPTED

Season	
33	1956, 1949
29	
28	

Game

- 7 At N.Y. Bulldogs, Nov. 13, 1949
- 6 At Cleveland, Sept. 26, 1965 At Philadelphia, Oct. 21, 1956 Vs. Detroit, Sept. 30, 1946

Both Teams/Game

- 104 Cardinals 42 vs. Philadelphia 62, Oct. 26, 2014
- 99......Cardinals 54 vs. Detroit 45, Sept. 8, 2019 (OT)
- 96......Cardinals 41 at St. Louis 55, Sept. 12, 2010
- 95......Cardinals 33 vs. Detroit 62, Nov. 18, 2001
- Cardinals 59 at Washington 36, Nov. 10, 1996 (OT)
- 94......Cardinals 42 at Pittsburgh 52, Dec. 13, 1958

MOST PASS COMPLETIONS

Season

419	
418	
392	
387	
383	
Game	

- 40 At N.Y. Jets, Sept. 28, 2008
- 37 Vs. St. Louis, Sept. 29, 1996 (OT)
- At Washington, Dec. 16, 1984
- 36 At Carolina, Oct. 26, 2008
- 35 At Carolina, Oct. 30, 2016
- Vs. Atlanta, Dec. 23, 2007
 - Vs. San Francisco, Nov. 25, 2007 (OT)
 - At Green Bay, Jan. 2, 2000 At Washington, Nov. 10, 1996 (OT)

Both Teams/Game

- 67......Cardinals 34 vs. Seattle 33, Oct. 25, 2020 (OT)
- 65......Cardinals 28 vs. New Orleans 37, Dec. 18, 2016
- 64......Cardinals 40 at N.Y. Jets 24, Sept. 28, 2008
- 63......Cardinals 35 vs. Atlanta 28, Dec. 23, 2007 (OT)
- 61......Cardinals 26 vs. Houston 35, Oct. 11, 2009
- 60......Cardinals 35 vs. San Francisco 25, Nov. 25, 2007 Cardinals 27 at St. Louis 33, Nov. 20, 2005

HIGHEST COMPLETION PCT.

Season

Game

8	67.3	
9	67.3 66.3 66.0 64.1	
0	66.0	
6	64.1	2019 (355-554)
	63.2	

Game (min. 15 attempts)

- 84.4 Vs. St. Louis, Dec. 8, 2013 (27-32) At Jacksonville, Sept. 20, 2009 (27-32) 82.4..... At N.Y. Jets, Nov. 23, 1975 (14-17) 82.1..... Vs. Seattle, Nov. 19, 2020 (23-28)
- 81.8..... At Atlanta, Jan. 2, 1994 (27-33)
- 81.3..... At Philadelphia, Oct. 1, 1961 (13-16)

TEAM INTERCEPTION RECORDS

Both Teams/Game

11.... Cardinals 8 vs. Philadelphia 3, Sept. 24, 1950

MOST YARDS

INTERCEPTION RETURNS

Season	
551	
486	1949
459	
451	

TEAM PENALTY RECORDS

186 Vs. Detroit, Dec. 16, 2012 161 At Pittsburgh, Sept. 26, 1955 158 At Green Bay, Oct. 16, 1949 155At Cincinnati, Nov. 18, 2007 134 Vs. St. Louis, Dec. 30, 2007

MOST PENALTIES

Season	
145	
137	
128	
124	
121	2019
Opponent/Season	
139	
130	2015, 2014
129	
123	
122	2011
118	

16..... Vs. Green Bay, Sept. 13, 1936 15..... Vs. Philadelphia, Oct. 10, 1976 Vs. Philadelphia, Nov. 2, 1958 Opponent/Game

- 15..... Vs. Philadelphia, Nov. 2, 1997 At Detroit, Sept. 17, 1995 Vs. Philadelphia, Nov. 30, 1952
- Both Teams/Game 27..... Cardinals 12 vs. Philadelphia 15, Nov. 30, 1952
- 26..... Cardinals 15 vs. Philadelphia 11, Oct. 10, 1976

TEAM PUNTING RECORDS

MOST YARDS PENALIZED

Season	
1,183	005
1,128	007
1,090 1	994
1,004 2	011
956 2	019
Game	
166 Vs. Dallas, Oct. 9, 1977	

150 Vs. N.Y. Giants, Sept. 11, 1994 140 At Chicago, Dec. 16, 1951

Vs. Baltimore, Oct. 2, 1950

MOST PUNTS

Season 112..... 98 Opponent/Season 94......1997, 1978 90..

Game

Game

16......At Detroit, Sept. 15, 1940 Vs. Chicago, Nov. 30, 1933 Opponent/Game 14......Vs. Cincinnati, Nov. 12, 1933 13......At Detroit, Sept. 15, 1940 Vs. Chicago, Nov. 30, 1933

HIGHEST AVERAGE

Season
48.6
47.3
47.0
46.5
45.7
45.0
44.9
44.8
Game (min. 4 punts)
54.7 Vs. San Francisco, Sept. 13, 2009
54.0 Vs. Seattle, Sept. 14, 2003
53.4 At Baltimore, Sept. 15, 2019
53.3 At Pittsburgh, Oct. 13, 1957



MOST PUNT RETURNS

Season

Cardinals 7 vs. N.Y. Giants 7, Nov. 1, 1953 13.... Four times, most recently Cardinals 4

Dec. 15, 1974

vs. Tennessee 9, Oct. 23, 2005

TEAM PUNT RETURN RECORDS

MOST PUNT RETURN YARDS

Season 696 2011 669 546 Game 164 Vs. N.Y. Giants, Nov. 22, 1959 155 Vs. Pittsburgh, Nov. 1, 1959 152At New England, Nov. 2, 1975 Both Teams/Game 205 Cardinals 164 vs. N.Y. Giants 41, Nov. 22, 1959 184 Cardinals 95 at St. Louis 89, Nov. 27, 2011 181 Cardinals 32 at N.Y. Giants 149, Oct. 14, 1951 172 Cardinals 87 at Detroit 85, Oct. 5, 1986

HIGHEST PUNT RETURN AVG.

HIGHEST KICKOFF RETURN AVERAGE

25.1 1968, 1958 24.8 2010, 1957

52.0 Vs. Pittsburgh, Oct. 31, 1954

43.3 At Minnesota, Nov. 12, 2000

41.8 At Tennessee, Nov. 29, 2009

37.2 Vs. N.Y. Giants, Sept. 26, 1954

At Philadelphia, Sept. 19, 1965

Season 26.7

24.5

Game (3 attempts)

(3-156)

(4-173)

(4-167) 40.3 At Seattle, Sept. 15, 2002 (4–161)

(3-121)

(6–223)

Season

beabon
19.1
18.2
Game (3 attempts)
47.7At New Orleans, Sept. 29, 1968
(3–143)
36.3Vs. Tampa Bay, Dec. 21, 1986
(4–145)
32.8Vs. N.Y. Giants, Nov. 22, 1959
(5–164)

TEAM KICKOFF RETURN RECORDS

MOST KICKOFF RETURNS

Season	
86	
84	
83	
82	
81	
Game	
10 ALNI E. I. D. 21 2000	

10.....At New England, Dec. 21, 2008

Both Teams/Game

16.....Cardinals 6 at N.Y. Giants 10, Oct. 17, 1948

16.....Cardinals 8 at Cleveland 8, Sept. 20, 1964

MOST KICKOFF RETURN YARDS
Season
2,296
2,084
1,881
1,797
1,719
Game
282Vs. Green Bay, Nov. 1, 1942
252 At St. Louis, Sept. 28, 2003
249 Vs. Philadelphia, Oct. 21, 1971
241 At Green Bay, Dec. 21, 1969
Both Teams/Game
437 Cardinals 184 vs. Philadelphia 253,
Nov. 24, 1996
421 Cardinals 196 vs. Washington 225,
Sept. 23, 1973 412Cardinals 232 vs. N.Y. Giants 180,
412 Cardinais 232 vs. N.T. Giants 180, Nov. 23, 2008
405 Cardinals 180 at Cleveland 225,
Sept. 20, 1964
364 Cardinals 190 at Houston 174,
Oct. 20, 1974

TEAM FUMBLE RECORDS

MOST FUMBLES Season

9...... At Washington, Oct. 25, 1976 8..... At Pittsburgh, Nov. 26, 1961 At N.Y. Giants, Sept. 17, 1961 At Cleveland, Nov. 27, 1938

50.....

43.....

37.....

Game

Opponent/Season

48..

44

- Opponent/Game .. Vs. Seattle, Oct. 29, 1995 (OT) 8 1983 7...
 - . Vs. Pittsburgh, Sept. 16, 1979 At Pittsburgh, Dec. 1, 1968
 - Both Teams/Game
 - 14......Cardinals 8 at N.Y. Giants 6, Sept. 17, 1961
 - 13. ..Cardinals 9 at Washington 4, Oct. 25, 1976
 - .Twice, most recently Cardinals 8 at Pittsburgh 4, Nov. 26, 1961

FEWEST FUMBLES

Season	
9	
15	
16	
17	
19	
Fewest Fumbles Lost	,
5	
6	
7	
8	
9	2013, 2011, 1974

TEAM MISCELLANEOUS RECORDS

MOST CONSECUTIVE	HOME ATTENDANCE

Victories	
11	1948–49
10	
Season-Opening Victories	
7	1974, 1922
Season-Opening Defeats	
10	
Shutouts	
5	
3	1970

HOME ATTENDANCE	L
Season	
518,652	
516,646	
513,741	
513,487	
512,775	
508,829+2006	
505,143	
500,097	
497,330	
496,111	
495,835	
490,586	
489,455	
488,271	
487,125	
472,937#1988	
#Inaugural season in Arizona	
+First season at State Farm Stadium	

Game 103,367....Vs. San Francisco, Oct. 2, 2005* 73,025....Vs. Dallas, Sept. 19, 1993 72,439....Vs. Dallas, Nov. 22, 1992 72,394....Vs. Dallas, Dec. 25, 1995 71,670....Vs. San Diego, Dec. 27, 1998 71,233....Vs. Chicago, Oct. 28, 1990 71,023....Vs. Dallas, Oct. 23, 1994 70,993....Vs. San Francisco, Sept. 27, 1999 70,763....Vs. Dallas, Dec. 8, 1996 70,650....Vs. Philadelphia, Jan 18, 2009 (NFC Championship Game) 70,060....Vs. Dallas, Sept. 7, 1997 * Mexico City



CARDINALS IN THE PLAYOFFS

Date	Game	Opponent	Result
Dec. 28, 1947	NFL Championship	vs. Philadelphia	W, 28-21
Dec. 19, 1948	NFL Championship	at Philadelphia	L, 0-7
Dec. 21, 1974	NFL Divisional Game	at Minnesota	L, 14-30
Dec. 27, 1975	NFL Divisional Game	at L.A. Rams	L, 23-35
Jan. 8, 1983	1st Round Super Bowl Tournament*	at Green Bay	L, 16-41
Jan. 2, 1999	NFC Wild Card	at Dallas	W, 20-7
Jan. 10, 1999	NFC Divisional Game	at Minnesota	L, 21-41
Jan. 3, 2009	NFC Wild Card	vs. Atlanta	W, 30-24
Jan. 10, 2009	NFC Divisional Game	at Carolina	W, 33-13
Jan. 18, 2009	NFC Championship	vs. Philadelphia	W, 32-25
Feb. 1, 2009	Super Bowl XLIII	vs. Pittsburgh	L, 23-27
Jan. 10, 2010	NFC Wild Card	vs. Green Bay	W, 51-45 (OT)
Jan. 16, 2010	NFC Divisional Game	at New Orleans	L, 14-45
Jan. 3, 2015	NFC Wild Card	at Carolina	L, 16-27
Jan. 16, 2016	NFC Divisional Game	vs. Green Bay	W, 26-20 (OT)
Jan. 24, 2016	NFC Championship	at Carolina	L, 15-49

* As a result of the 1982 Players Strike that reduced the regular season to nine games, the NFL conducted a 16-team Super Bowl Tournament with the top eight teams from each conference

INDIVIDUAL POSTSEASON RECORDS

SCORING

RECORDS

- Total Points
- 18.....Larry Fitzgerald vs. Philadelphia, Jan. 18, 2009 Mario Bates at Minnesota, Jan. 10, 1999 15.....Neil Rackers at Carolina, Jan. 10, 2009 Touchdowns 3.....Larry Fitzgerald vs. Philadelphia, Jan. 18, 2009 Mario Bates at Minnesota, Jan. 10, 1999 2.....Michael Floyd vs. Green Bay, Jan. 16, 2016 Early Doucet vs. Green Bay, Jan. 10, 2010 Larry Fitzgerald vs. Green Bay, Jan. 10, 2010 Larry Fitzgerald vs. Pittsburgh,
 - Feb. 1, 2009 (SB XLIII) Elmer Angsman vs. Philadelphia, Dec. 28, 1947
 - Charley Trippi vs. Philadelphia,
- Dec. 28, 1947 Field Goals Made
- 4.....Neil Rackers at Carolina, Jan. 10, 2009
- 49Neil Rackers vs. Philadelphia, Jan. 18, 2009 Neil Rackers at Carolina, Jan. 10, 2009
 46Chris Jacke at Dallas, Jan. 2, 1999
 33Neil Rackers at Carolina, Jan. 10, 2009
 Field Goals Attempted
- S.....Neil Rackers at Carolina, Jan. 10, 2009
 M....Neil O'Donoghue at Green Bay, Jan. 8, 1983
 Extra Points Att./Made
- 6/6.....Neil Rackers vs. Green Bay, Jan. 10, 2010

RUSHING

- Rushing Yards 159....Elmer Angsman vs. Philadelphia,
- Dec. 28, 1947 (10 att.) 95.....Adrian Murrell at Dallas, Jan. 2, 1999
- (12 att.) 91.....Beanie Wells vs. Green Bay,
- Jan 10, 2010 (14 att.)
- 87......Tim Hightower at New Orleans, Jan. 16, 2010 (6 att.)
- 84.....Charley Trippi vs. Philadelphia, Dec. 28, 1947 (11 att.)

- 20.....Edgerrin James at Carolina, Jan. 10, 2009
 17.....Tim Hightower at Carolina, Jan. 10, 2009
 16.....Edgerrin James vs. Philadelphia, Jan. 18, 2009
 Edgerrin James vs. Atlanta, Jan. 3, 2009
- Touchdowns Rushing

Rushing Attempts

- 3.....Mario Bates at Minnesota, Jan. 10, 1999
- 2.....Elmer Angsman vs. Philadelphia, Dec. 28, 1947
- Rushing Average (min. 10 att.)
- 15.9...Elmer Angsman vs. Philadelphia, Dec. 28, 1947 (10 att., 159 yards)
- 7.9.....Adrian Murrell at Dallas, Jan. 2, 1999 (12 att., 95 yards)
- 7.6.....Charley Trippi vs. Philadelphia, Dec. 28, 1947 (11 att., 84 yards)
- Longest Run
- 74.....Adrian Murrell at Dallas, Jan. 2, 1999 70t.....Tim Hightower at New Orleans,
- Jan. 16, 2010 Elmer Angsman vs. Philadelphia, Dec. 28, 1947
- 70.....Elmer Angsman vs. Philadelphia, Dec. 28, 1947

PASSING

Passing Yards

- 385Neil Lomax at Green Bay, Jan. 8, 1983 (32 comp., 51 att.)
- 379...Kurt Warner vs. Green Bay, Jan. 10, 2010 (29 comp., 33 att.)
- 377 ... Kurt Warner vs. Pittsburgh, Feb. 1, 2009 (SB XLIII) (31 comp., 43 att.)
- 349 ...Carson Palmer vs. Green Bay, Jan. 16, 2016 (25 comp, 41 att)
- 291 ...Jim Hart at L.A. Rams, Dec. 27, 1975 (22 comp., 41 att.)
- Pass Attempts
- 51.....Neil Lomax at Green Bay, Jan. 8, 1983 (32 comp., 385 yards)
- 43.....Kurt Warner vs. Pittsburgh, Feb. 1, 2009 (SB XLIII) (31 comp., 377 yards)
- 41.....Carson Palmer vs. Green Bay, Jan. 16, 2016 (25 comp, 349 yards) Jake Plummer at Minnesota, Jan. 10, 1999 (23 comp., 242 yards) Jim Hart at L.A. Rams, Dec. 27, 1975 (22 comp., 291 yards)

Pass Completions	
32Neil Lomax at Green Bay, Jan. 8,	1983

- (51 att., 385 yards)
- 31.....Kurt Warner vs. Pittsburgh, Feb. 1, 2009 (SB XLIII) (43 att., 377 yards)
- 29.....Kurt Warner vs. Green Bay, Jan. 10, 2010 (33 att., 379 yards)
- 25.....Carson Palmer vs. Green Bay, Jan 16, 2016 (41 att., 349 yards)

Touchdown Passes

- 5.....Kurt Warner vs. Green Bay, Jan. 10, 2010 4.....Kurt Warner vs. Philadelphia, Jan. 18, 2009
- 3....Carson Palmer vs. Green Bay, Jan 16, 2016
 Kurt Warner vs. Pittsburgh,
 - Feb. 1, 2009 (SB XLIII)
- Passes Had Intercepted
- 4.....Carson Palmer at Carolina, Jan. 24, 2016 3....Jim Hart at L.A. Rams, Dec. 27, 1975
- Completion Percentage
- 87.9 ..Kurt Warner vs. Green Bay, Jan. 10, 2010 (29 comp., 33 att., 379 yards)
- 75.0 ..Kurt Warner vs. Philadelphia, Jan. 18, 2009 (21 comp., 28 att., 279 yards)
- 72.1 ..Kurt Warner vs. Pittsburgh, Feb. 1, 2009 (31 comp., 43 att., 377 yards) (SB XLIII)
- Longest Completion 75.....Carson Palmer to Larry Fitzgerald vs.
- Green Bay, Jan.16, 2016 71t....Kurt Warner to Anquan Boldin vs.
- Atlanta, Jan. 3, 2009 64t....Kurt Warner to Larry Fitzgerald vs.
- Pittsburgh, Feb. 1, 2009 (SB XLIII) 62t....Kurt Warner to Larry Fitzgerald vs.
- Philadelphia, Jan. 18, 2009
- 59.....Jake Plummer to Frank Sanders at Dallas, Jan. 2, 1999
- Most Times Sacked
- 5.....Neil Lomax for 38 yards at Green Bay, Jan. 8, 1983

RECEIVING Beceptions

- 9.....David Johnson at Carolina, Jan. 24, 2016 (68 yards) Larry Fitzgerald vs. Philadelphia, Jan. 18, 2009 (152 yards)
- Larry Fitzgerald vs. Green Bay, Jan 16, 2016 (176 yards)
 Early Doucet at New Orleans, Jan. 16, 2010 (68 yards)
 Anquan Boldin vs. Pittsburgh, Feb. 1, 2009 (84 yards) (SB XLIII)
 Larry Fitzergerald at Carolina, Jan. 10, 2009 (166 yards)

Longest Punt Return

Dec. 28, 1947

Dec. 28, 1947

Jan. 10, 1999

Punt Return Average

Total Kickoff Returns

75t.....Charley Trippi vs. Philadelphia,

37.....John Cochran vs. Philadelphia,

51.0...Charley Trippi vs. Philadelphia,

37.0...John Cochran vs. Philadelphia,

36.0 ... Eric Metcalf at Minnesota,

KICKOFF RETURNS

Dec. 28, 1947 (2 ret., 102 yards)

Dec. 28, 1947 (1 ret., 37 yards)

Jan. 10, 1999 (1 ret., 36 yards)

5.....LaRod Stephens-Howling at New

Jan. 10, 2010 (85 yards)

J.J. Arrington vs. Pittsburgh,

139....LaRod Stephens-Howling at New

105....Stump Mitchell at Green Bay,

Jan. 8, 1983 (3 returns)

Terry Metcalf at L.A. Rams,

Dec. 27, 1975 (3 returns)

67 Terry Metcalf at L.A. Rams,

48 Ted Ginn, Jr. at Carolina,

Orleans, Jan. 16, 2010 (5 returns)

J.J. Arrington vs. Atlanta,

Jan. 3, 2009 (74 yards)

Kickoff Return Yardage

Longest Kickoff Return

Dec. 27, 1975

Feb. 1, 2009 (82 yards) (SB XLIII)

Orleans, Jan. 16, 2010 (139 yards)

4.....LaRod Stephens-Howling vs. Green Bay,

36.....Eric Metcalf at Minnesota,

- 7.....Steve Breaton vs. Green Bay, Jan. 10, 2010 (125 yards) Larry Fitzgerald vs. Pittsburgh, Feb. 1, 2009 (127 yards) (SB XLIII) Roy Green at Green Bay, Jan. 8, 1983 (113 yards)
 Receiving Yards
 176...Larry Fitzgerald vs. Green Bay, Jan. 16, 2016 (8 rec.)
- 166...Larry Fitzgerald at Carolina, Jan. 10, 2009 (8 rec.)
- 152...Larry Fitzgerald vs. Philadelphia, Jan. 18, 2009 (9 rec.)
- 127...Larry Fitzgerald vs. Pittsburgh, Feb. 1, 2009 (7 rec.) (SB XLIII) 125...Steve Breaston vs. Green Bay,
- Jan. 10, 2010 (7 rec.)
- Touchdowns Receiving
 3.....Larry Fitzgerald vs. Philadelphia, Jan. 18, 2009
 2.....Michael Floyd vs. Green Bay, Jan 16, 2016
 Early Doucet vs. Green Bay, Jan. 10, 2010
 Larry Fitzgerald vs. Green Bay,
 - Jan. 10, 2010 Larry Fitzgerald vs. Pittsburgh, Feb. 1, 2009 (SB XLIII)

COMBINATION YARDAGE

Combined Yardage 229... Terry Metcalf at L.A. Rams, Dec. 27, 1975 (27 rush, 94 rec., 3 punt ret., 105 KO ret.)

PUNTING

Most Punts 9... Drew Butler at Carolina, Jan. 3, 2015 (34.8 avg.) 8... Scott Player at Dallas, Jan. 2, 1999 (37.9 avg.) Ray Mallouf vs. Philadelphia, Dec. 28, 1947

Ray Mallouf at Philadelphia, Dec. 19, 1948

Punting Average

- 49.0....Drew Butler vs. Green Bay, Jan. 16, 2016 (3 punts)
- 48.8....Drew Butler at Carolina, Jan. 24, 2016 (4 punts)
- 43.5....Ben Graham at New Orleans, Jan. 16, 2010 (6 punts)
- 43.5....Ben Graham at Carolina, Jan. 10, 2009 (4 punts)

INTERCEPTIONS Most Interceptions

- 2... Aeneas Williams at Dallas, Jan. 2, 1999 (0 yards) John Cochran at Philadelphia, Dec. 19, 1948 (20 yards)
- Interception Return Yardage 72... Patrick Peterson at Carolina,
- Jan. 24, 2016 (1 INT)
- 50... Antonio Cromartie at Carolina, Jan. 3, 2015 (1 INT)
- 47... Antrel Rolle at Carolina, Jan. 10, 2009 (1 INT) Aeneas Williams at Minnesota,
- Jan. 10, 1999 (1 INT)
- Longest Interception Return
- 72......Patrick Peterson at Carolina, Jan. 24, 2016
- 50.....Antonio Cromartie at Carolina, Jan. 3, 2015
- 47......Antrel Rolle at Carolina, Jan. 10, 2009 Aeneas Williams at Minnesota, Jan. 10, 1999

PUNT RETURNS

- Total Punt Returns 3.....Steve Breaston at Carolina, Jan. 10, 2009 (15 yards) Eric Metcalf at Dallas, Jan. 2, 1999 (11 yards) Terry Metcalf at Minnesota, Dec. 21, 1974 (18 yards) Punt Return Yardage
- 102....Charley Trippi vs. Philadelphia, Dec. 28, 1947 (2 returns) 37.....John Cochran vs. Philadelphia.
- Dec. 28, 1947 (1 return) 36.....Eric Metcalf at Minnesota,

Jan. 10, 1999 (1 return)

Jan. 3, 2015 46......Boris Dimancheff vs. Philadelphia, Dec. 28, 1947 Kickoff Return Average

35.0 ... Stump Mitchell at Green Bay, Jan. 8, 1983 (3 returns-105 yards) Terry Metcalf at L.A. Rams, Dec. 27, 1975 (3 returns-105 yards)

SCORING

- Most Points Scored 51 ... Vs. Green Bay, Jan. 10, 2010 (OT) 33 ... At Carolina, Jan. 10, 2009 32 ... Vs. Philadelphia, Jan. 18, 2009 30 ... Vs. Atlanta, Jan. 3, 2009 28 ... Vs. Philadelphia, Dec. 28, 1947 **Fewest Points Scored** 0... At Philadelphia, Dec. 19, 1948 14 ... At Minnesota, Dec. 21, 1974 At New Orleans, Jan. 16, 2010 **Opponent/Most Points Scored** 49 ... At Carolina, Jan. 24, 2016 45 ... At New Orleans, Jan. 16, 2010 Vs. Green Bay, Jan. 10, 2010 (OT) 41 ... At Minnesota, Jan. 10, 1999 At Green Bay, Jan. 8, 1983 **Opponent/Fewest Points Scored** 7 ... At Dallas, Jan. 2, 1999 At Philadelphia, Dec. 19, 1948 Most Decisive Win 33-13.... At Carolina, Jan. 10, 2009 20-7.... At Dallas, Jan. 2, 1999 32-25.... Vs. Philadelphia, Jan. 18, 2009 28-21.... Vs. Philadelphia, Dec. 28, 1947
- Most Decisive Loss 49-15....At Carolina, Jan. 24, 2016 45-14....At New Orleans, Jan. 16, 2010 41-16....At Green Bay, Jan. 8, 1983 41-21....At Minnesota, Jan. 10, 1999 30-14....At Minnesota, Dec. 21, 1974 Most Points Combined *96....Vs. Green Bay 45, Cardinals 51, Jan. 10, 2010 (OT) 64....At Carolina 49, Cardinals 51, Jan. 24, 2016 62....At Minnestoa 41, Cardinals 21, Jan. 10, 1999 59....At New Orleans 45, Cardinals 21, Jan. 16, 2010 58....At L.A. Rams 35, Cardinals 23, Dec. 27, 1975 *NFL record

FIRST DOWNS

Most First Downs

- 30......Vs. Green Bay, Jan. 10, 2010 (OT)
- 27......At Green Bay, Jan. 8, 1983 23......Vs. Pittsburgh, Feb. 1, 2009 (SB XLIII) At Minnesota, Jan. 10, 1999
- 22......At L.A. Rams, Dec. 27, 1975
- Most First Downs Rushing
- 8......At Carolina, Jan. 10, 2009 At Green Bay, Jan. 8, 1983
- 7......Vs. Green Bay, Jan. 10, 1903 At Minnesota, Jan. 10, 1999
- Vs. Philadelphia, Dec. 28, 1947

Most First Downs Passing 21.....Vs. Green Bay, Jan. 10, 2010 (OT)

- 20......Vs. Pittsburgh, Feb. 1, 2009 (SB XLIII) 18......At Green Bay, Jan. 8, 1983
- 16...... Vs. Green Bay, Jan. 8, 1983
- At L.A. Rams, Dec. 27, 1975
- Most First Downs By Penalty
- 5...... At Minnesota, Jan. 10, 1999
- 3......At Carolina, Jan. 10, 2009

TOTAL YARDS

- Most Net Yards Gained
- 531 Vs. Green Bay, Jan. 10, 2010 (156 rush, 375 pass) OT
- 453......At Green Bay, Jan. 8, 1983
- (106 rush, 347 pass) 407Vs. Pittsburgh, Feb. 1, 2009
- (33 rush, 374 pass) (SB XLIII)
- 369......Vs. Philadelphia, Jan. 18, 2009 (102 rush, 267 pass)
- 368 Vs. Green Bay, Jan. 16, 2016 (40 rush, 328 pass)
- Both Teams/Game
- 1,024...Vs. Green Bay 493, Cardinals 531,
- Jan. 10, 2010 (OT)
- 823Vs. Philadelphia 454, Cardinals 369, Jan. 18, 2009

RUSHING

- Most Rushing Attempts
- 43 At Carolina, Jan. 10, 2009 39 Vs. Philadelphia, Dec. 29, 1947
- 34 At Philadelphia, Dec. 19, 1948
- 29 Vs. Philadelphia, Jan. 18, 2009
- At Dallas, Jan. 2, 1999
- Both Teams/Game
- 91 At Philadelphia 57, Cardinals 34, Dec. 19, 1948
- 76 Vs. Philadelphia 37, Cardinals 39, Dec. 29, 1947
- Most Yards Rushing
- 282 Vs. Philadelphia, Dec. 28, 1947
- 156 Vs. Green Bay, Jan. 10, 2010 (OT)
- 145 At Carolina, Jan. 10, 2009
- 133 At Dallas, Jan. 2, 1999
- 106 At Green Bay, Jan. 8, 1983
- Both Teams/Game
- 342 Vs. Philadelphia 60, Cardinals 282, Dec. 28, 1947
- 332 At L.A. Rams 237, Cardinals 95, Dec. 27, 1975 321 At Philadelphia 225, Cardinals 96,
- Dec. 19, 1948
- **Opponent/Fewest Yards Rushing**
- 58 Vs. Pittsburgh, Feb. 1, 2009 (SB XLIII) 60 Vs. Atlanta, Jan. 3, 2009
- Vs. Philadelphia, Dec. 28, 1947

PASSING

Most Net Yards Passing 375 Vs. Green Bay, Jan. 10, 2010 (OT) 374 Vs. Pittsburgh, Feb. 1, 2009 (SB XLIII) 347 At Green Bay, Jan. 8, 1983 328 At Green Bay, Jan. 16, 2016 271 Vs. Atlanta, Jan. 3, 2009 Both Teams/Game 779 Vs. Green Bay 404, Cardinals 375, Jan. 10, 2010 (OT) 624 Vs. Philadelphia 357, Cardinals 267, Jan. 18, 2009 **Opponent/** Fewest Yards Passing 7 At Philadelphia, Dec. 19, 1948 Most Gross Yards Passing 385 At Green Bay, Jan. 8, 1983 379......Vs. Green Bay, Jan. 10, 2010 (OT) 377 Vs. Pittsburgh, Feb. 1, 2009 (SB XLIII) 335 Vs. Green Bay, Jan. 16, 2016 291 At L.A. Rams, Dec. 27, 1975 Both Teams/Game 802 Vs. Green Bay 423, Cardinals 379, Jan. 10, 2010 (OT) **Opponent/Fewest Gross Passing Yards** 7 At Philadelphia, Dec. 19, 1948 (7 net) Most Pass Attempts 51 At Green Bay, Jan. 8, 1983 (32 comp.) 43 Vs. Pittsburgh, Feb. 1, 2009 (31 comp.) (SB XLIII) 41At Carolina, Jan. 24, 2016 (23 comp.) Vs. Green Bay, Jan. 16, 2016 (25 comp.) At Minnesota, Jan. 10, 1999 (23 comp.) Most Pass Completions 32..... Vs. Pittsburgh, Feb. 1, 2009 (43 att.) (SB XLIII) At Green Bay, Jan. 8, 1983 (51 att.) 29......Vs. Green Bay, Jan. 10, 2010 (33 att.), OT 25..... Vs. Green Bay, Jan. 16, 2016 (41 att.) 24......At New Orleans, Jan. 16, 2010 (38 att.)

Both Teams/Game

- 57 Vs. Green Bay 28, Cardinals 29, Jan. 10, 2010 (OT)
- 51 At Green Bay 19, Cardinals 32, Jan. 8, 1983
- **Opponent/Fewest Pass Completions** 2......At Philadelphia, Dec. 19, 1948 (12 att.) 12.....At L.A. Rams, Dec. 27, 1975 (23 att.)

SACKS

- Most QB Sacks By Cardinals 5..... Vs. Green Bay, Jan. 10, 2010 (OT) 4..... At Dallas, Jan. 2, 1999
- 3..... Vs. Pittsburgh, Feb. 1, 2009 (SB XLIII) Vs. Atlanta, Jan. 3, 2009

INTERCEPTIONS

Most Pass INT By Cardinals 5 At Carolina, Jan. 10, 2009 (72 yards) 3 At Dallas, Jan. 2, 1999 (42 yards) Vs. Philadelphia, Dec. 28, 1947 (45 yards) INT Return Yards By Cardinals 72......At Carolina, Jan. 24, 2016 (1 INT) At Carolina, Jan. 10, 2009 (5 INT) 50......At Carolina, Jan. 3, 2015 (1 INT) 47At Minnesota, Jan. 10, 1999 (1 INT)

PENALTIES

Most Penalties 13 At Minnesota, Jan. 10, 1999 11 Vs. Pittsburgh, Feb. 1, 2009 (SB XLIII) 10 Vs. Philadelphia, Dec. 28, 1947 Fewest Penalties 1..... At Minnesota, Dec. 21, 1974 3 Vs. Green Bay, Jan. 16, 2016 At New Orleans, Jan. 16, 2010 Vs. Philadelphia, Jan. 18, 2009

Most Yards Penalized

- 106 Vs. Pittsburgh, Feb. 1, 2009 (SB XLIII)
- 97 Vs. Philadelphia, Dec. 29, 1947 78 At Green Bay, Jan. 8, 1983

FUMBLES

Most Fumbles 3 At Carolina, Jan. 24, 2016 (lost 3) At Carolina, Jan. 3, 2015 (lost 1) At New Orleans, Jan. 16, 2010 (lost 1) Vs. Green Bay, Jan. 10, 2010 (lost 1), OT At Green Bay, Jan. 8, 1983 (lost 2) At L.A. Rams, Dec. 27, 1975 (lost 2) At Philadelphia, Dec. 19, 1948 (lost 2) **Opponent/Most Fumbles** 5 At L.A. Rams, Dec. 27, 1975 (lost 3)

Most Fumbles Lost

- 3 At Carolina, Jan. 24, 2016 (3 fumbles)
- 2..... At Green Bay, Jan. 8, 1983 (3 fumbles) At L.A. Rams, Dec. 27, 1975 (2 fumbles) At Philadelphia, Dec. 19, 1948
- (3 fumbles)
- **Opponent/Most Fumbles Lost** 3 At L.A. Rams, Dec. 27, 1975
- (5 fumbles)
- Fumbles Returned For TD
- 1..... Vs. Green Bay, Jan. 10, 2010 (OT) Vs. Atlanta, Jan. 3, 2009

PUNTING

- Most Punts
- 10...... At Green Bay, Jan. 8, 1983
- 9..... At Carolina, Jan. 3, 2015
- 8..... At Dallas, Jan. 2, 1999
- At Philadelphia, Dec. 19, 1948 Vs. Philadelphia, Dec. 29, 1947
- **Opponent/Most Punts**
 - 8..... Vs. Philadelphia, Dec. 28, 1947
- 6..... At Dallas, Jan. 2, 1999
- Both Teams/Game
- 16..... Vs. Philadelphia 8, Cardinals 8, Dec. 28, 1947
- **Fewest Punts**
 - 1...... Vs. Green Bay, Jan. 10, 2010 (OT)
 - 2..... At Minnesota, Jan. 10, 1999
 - 3..... Vs. Green Bay, Jan. 16, 2016
- Both Teams/Game
 - 2..... Vs. Green Bay 1, Cardinals 1, Jan. 10, 2010 (OT)
- **Highest Average**
- 49.0 Vs. Green Bay, Jan. 16, 2016 (3 punts)
- 48.8At Carolina, Jan. 24, 2016 (4 punts)
- 43.5At New Orleans, Jan. 16, 2010 (6 punts) At Carolina, Jan. 10, 2009 (4 punts)

PUNT RETURN

- Most Punt Returns 4 Vs. Philadelphia, Dec. 28, 1947 (150 yards) 3 At Carolina, Jan. 10, 2009
- (15 yards) At Dallas, Jan. 2, 1999 (11 yards) Both Teams/Game
- 8..... Vs. Philadelphia 4, Cardinals 4, Dec. 28, 1947
- Most Punt Return Yards
- 150 Vs. Philadelphia, Dec. 28, 1947 (4 ret.)
- 36.....At Minnesota, Jan. 10, 1999 (1 ret.)

KICKOFF RETURNS

Most Kickoff Returns 7..... At L.A. Rams, Dec. 27, 1975 At Green Bay, Jan. 8, 1983 Most Kickoff Return Yards 191 At L.A. Rams, Dec. 27, 1975 (7 ret.) 178 At Green Bay, Jan. 8, 1983 (7 ret.) 139 At New Orleans, Jan. 16, 2010 (5 ret.)

PLAYOFF GAME SUMMARIES



Arizona's finest defensive performance of the season rewarded the Cardinals with their first postseason victory in 51 years (28-21 vs. Philadelphia in 1947 NFL Championship game) in their first postseason appearance in 23 years (1975) that came in a non-strike season. The Cardinals defeat the Dallas Cowboys 20-7 at Dallas Stadium, ending not only their playoff drought but their nine-game losing streak on the Cowboys home turf. It was just the second victory over Dallas in the last 17 meetings between the two teams. It was the first homefield loss for the Cowboys since 1983.

The Cardinals defense produced three interceptions, 15 passes defensed (six by rookie cornerback Corey Chavous), four sacks, four tackles for a loss, and allowed QB Troy Aikman to complete just 22-of-49 passes for 191 yards. Arizona's defense held the Cowboys offense to just 260 total yards on the day. Outside linebacker Jamir Miller led the defense with 15 total tackles and two sacks while defensive end Andre Wadsworth also collected a pair of sacks. Pro Bowl cornerback Aeneas Williams grabbed two INTs and safety Tommy Bennett recorded one.

It was the defense that turned the tide of the game early. After Arizona jumped up to a 7-0 lead, the Cowboys were poised to tie the game, facing a fourth-and-one situation at Arizona's seven-yard line midway through the second quarter. Cardinals LB Mark Maddox dropped Dallas RB Emmitt Smith for a one-yard loss on the play and Arizona added a 37-yard Chris Jacke FG later in the guarter to give the Cards a 10-0 lead heading into halftime.

RB Adrian Murrell raced 74 yards to the Cowboys three-yard line on the second play of the third quarter, followed by a 3-yard TD pass from Jake Plummer to Larry Centers that gave the Cardinals a 17-0 lead that was never threatened. Another Jacke field goal from 46 yards out capped the scoring for the Cardinals in the fourth quarter. The Arizona defense's shutout bid ended with 3:33 remaining on a six-yard TD pass from Aikman to WR Billy Davis.

	1	2	3	4	OT	F
CARDINALS	7	3	7	3	_	20
COWBOYS	0	0	0	7	_	7

Team	Qtr.	Time	Scoring Play	Score
CARDS	1	2:47	Murrell 12-yard pass from Plummer (Jacke kick)	7-0
CARDS	2	0:19	Jacke 37-yard field goal	10-0
CARDS	3	13:44	Centers 3-yard pass from Plummer (Jacke kick)	17-0
CARDS	4	12:55	Jacke 46-yard field goal	20-0
Cowboys	4	3:33	Davis 6-yard pass from Aikman (Cunningham kick)	20-7

STATISTICS

	AZ	DAL
First Downs	14	20
Rushes-Yards	29-133	
Net Passing Yards	213	
Total Net Yards		
Passing (A-C-I)		49-22-3
Sacked by Opp	0-0	4-27
Punts-Average	8-37.9	6-41.3
Fumbles-Lost	0-0	2-0
Penalties	7-55	5-35
Time of Possession	30:02	29:58

Weather: 48 degrees, Wind: N 28 mph

RUSHING

CARDS: Murrell 12-95; Bates 11-32; Centers 3-5; Plummer 3-1. Cowboys: Smith 16-74; Williams 3-22; Aikman 1-0.

PASSING

CARDS: Plummer 19-36, 213 yds, 2 TD, 2 INT. Cowboys: Aikman 22-49, 191 yds, TD, 3 INT.

RECEIVING

CARDS: Moore 5-41; Sanders 3-72; Metcalf 3-48; Centers 3-16, TD; Murrell 2-16, TD; Gedney 2-15; McWilliams 1-5. Cowboys: Jeffers 7-92; Irvin 4-32; Davis 4-25, TD; Bjornson 2-12; Williams 2-6; Smith 1-10; Clay 1-9; Johnston 1-5.



Arizona's playoff run ended in Minnesota with a 41-21 loss to the highscoring Vikings who turned three Cardinals turnovers into 17 points.

After the Vikings drove 80 yards in 13 plays in their opening possession to take a 7-0 lead on RB LeRoy Hoard's first rushing TD, interceptions of QB Jake Plummer on the first two possessions of the second quarter quickly turned into 10 points for a 17-0 Vikings advantage by the time the Cardinals had run five offensive plays. Minnesota, fielding the highest scoring offense in NFL history up to that point, registered 416 total net yards (228 passing, 188 rushing), cracking the 400-yard plateau for the ninth time and the 40-point mark for the fifth time. The Vikings also converted eight-of-11 third-down plays.

RBs Hoard and Robert Smith caused the most damage, with the former tallying three TD while the latter accounted for 124 rushing yards. Record setting rookie WR Randy Moss posted the other Minnesota TD. Vikings safety Robert Griffith recorded both INTs for the Vikings. Cardinals Pro Bowl cornerback Aeneas Williams gave the Cardinals, trailing 7-0, early life with an end zone INT and 47-yard return on the first play of the second quarter to thwart a Minnesota drive that reached Arizona's seven-yard line.

Short yardage back Mario Bates scored all three Arizona TDs on one-yard runs to set the team postseason single-game rushing TDs record. Arizona held Minnesota sackless for the second consecutive postseason game and for the third time in four weeks. The Cards were flagged for a season-high 13 penalties. RB Adrian Murrell contributed 15 rushes for 62 yards and three receptions for 52 yards. The Cardinals finished the season with 10 wins for the first time since 1976 (10-4).

	1	2	3	4	OT	F
CARDINALS	0	7	7	7	_	21
VIKINGS	7	17	10	7	_	41

Team	Qtr.	Time	Scoring Play	Score
Vikings	1	7:40	Hoard 1-yard run (Anderson kick)	0-7
Vikings	2	12:45	Glover 15-yard pass from Cunningham (Anderson kick)	0-14
Vikings	2	11:24	Anderson 34-yard field goal	0-17
CARDS	2	7:12	Bates 1-yard run (Jacke kick)	7-17
Vikings	2	0:24	Hoard 16-yard pass from Cunningham (Anderson kick)	7-24
CARDS	3	7:25	Bates 1-yard run (Jacke kick)	14-24
Vikings	3	3:59	Anderson 20-yard field goal	14-27
Vikings	3	1:31	Moss 2-yard pass from Cunningham (Anderson kick)	14-34
CARDS	4	11:45	Bates 1-yard run (Jacke kick)	21-34
Vikings	4	4:33	Hoard 6-yard run (Anderson kick)	21-41

STATISTICS

	AZ	MIN
First Downs		
Rushes-Yards	23-74	
Net Passing Yards		
Total Net Yards		416
Passing (A-C-I)	41-23-2	
Sacked by Opp	0-0	1-8
Punts-Average		
Fumbles-Lost		0-0
Penalties	13-68	
Time of Possession	26:24	

Weather: Indoors

RUSHING CARDS: Murrell 15-62; Plummer 4-9; Bates 4-3, 3 TD. Vikings: Smith 19-124; Hoard 11-44, 2 TD; Palmer 2-13; Cunningham 3-6; Evans 1-1.

PASSING

CARDS: Plummer 23-41, 242 yds, 0 TD, 2 INT. Vikings: Cunningham 17-27, 236, 3 TD, INT; Palmer 0-1, 0 Yds.

RECEIVING

CARDS: Moore 6-91; Centers 6-45; Sanders 4-30; Murrell 3-52; Metcalf 2-9; Gedney 1-8; McWilliams 1-7. Vikings: Carter 5-82; Moss 4-73, TD; Glover 3-22, TD; Palmer 2-29; Smith 2-14; Hoard 1-16, TD.





Playing their first postseason contest in a decade and first home playoff game since 1947, the Cardinals took on 11-5 Atlanta. The high-powered Falcons entered the game with the league's #2 rusher (RB Michael Turner) and the Offensive Rookie of the Year (QB Matt Ryan). But the Cards defense was sensational, bottling up Turner (42 rushing yards and 2.3 yards/carry were both season lows), harassing Ryan (2 INTs, 1 fumble and 3 sacks), and scoring points on its own with a TD and safety. The offense was also strong as Edgerrin James led a revitalized ground game while Kurt Warner and Larry Fitzgerald made big plays in the passing game. It all added up to a 6-point Arizona win before a raucous sellout crowd.

On the Cards first scoring drive, it was 3 James runs that perfectly set-up a flea-flicker. James took the hand-off, then flipped it back to Warner who fired 42 yards downfield to Fitzgerald who leapt between two defenders to come down with the ball in the end zone. Early in the 2nd, Atlanta got on the board with a 30-yard Jason Elam FG but the Cards answered guickly. On 3rd-n-9, Warner tossed a short pass to Anguan Boldin who turned upfield and raced 71 vards down the left sideline for the TD. The Falcons would come back. Turner's 7-yard TD run with 2:55 left in the 1st half capped a 14-play, 77-yard drive. On the 3rd play of the next drive, Warner's pass went off the hands of Jerheme Urban and was INT'd by Chevis Jackson at the AZ23, setting up a Ryan TD pass to TE Justin Peelle that made it 17-14 Atlanta at the half.

On the 2nd snap after intermission, DT Darnell Dockett made the game's pivotal play when he blew up a hand-off between Ryan and Turner. FS Antrel Rolle picked the ball out of the air and returned it 27 yards for the go-ahead TD. After the next two Atlanta drives went 3-n-out, the Cards took over at their own 24 with 10:31 to go in the 3rd. Through a mix of run & pass, including a 6-yard Warner scramble on 3rd-n-5, the Cards chewed 7:43 off the clock on a long drive that ended with Tim Hightower's 4-yard TD run. Rookie CB Dominique Rodgers-Cromartie ended the next series with a pick off Ryan. That drive ended with a Ben Graham punt that was downed at the ATL3 and on the next play, Antonio Smith sacked Ryan in the end zone for a safety. The Falcons scored on a 5-yard Roddy White TD pass from Ryan with 4:19 to go to trim it to 6 and AZ then took over at its own 20 with 4:19 to go. Two first downs forced Atlanta to burn all 3 timeouts. Then facing a 3rd-n-16 at the ATL46 with 2:17 left, Warner hit TE Stephen Spach with a 23-yard pass that effectively ended the game.

2

3

4

OT

F

1

FALCONS CARDINA			0 7	17 7	0 14	7		24 30
Team	Qtr.	Time		Scori	ng Play		Drive	Score
CARDS	1	10:28		erald 42-ya er (Rackers	rd pass fro s kick)	m	4-63, 2:03	0-7
Falcons	1	10:00	Elam 3	30-yard FC	3		14-80, 7:31	3-7
CARDS	2	8:58		Boldin 71-yard pass from Warner (Rackers kick)			3-72, 1:02	3-14
Falcons	2	2:55	Turne	Turner 7-yard run (Elam kick)			14-77, 6:03	10-14
Falcons	2	0:23		Peele 2-yard pass from Ryan (Elam kick)			6-23, 1:40	17-14
CARDS	3	14:08		27-yard fu ers kick)	mble retur	n		17-21
CARDS	3	2:48		Hightower 4-yard run (Rackers kick)			14-76, 7:43	17-28
CARDS	4	12:37	Ryan s	sacked in	EZ by A. Sn	nith		17-30
Falcons	4	4:15	White (Elam		iss from Rya	an	9-58, 3:36	24-30

STATISTICS

	ATL	AZ
First Downs		
Rushes-Yards		
Net Passing Yards		
Total Net Yards		
Passing (A-C-I)	40-26-2	
Sacked by Opp		0-0
Punts-Average		
Fumbles-Lost		
Penalties	6-52	6-47
Time of Possession	29:58	30:02

Weather: Indoors

RUSHING

Falcons: Turner 18-42, TD; Norwood 2-12; Ryan 4-6. CARDS: James 16-73; Hightower 6-23, TD; Warner 4-0; Arrington 1-(-2). PASSING

Falcons: Ryan 26-40, 199 yds, 2 TD, 2 INT. CARDS: Warner 19-32, 271 yds, 2 TD, 1 INT.

RECEIVING

Falcons: White 11-84, TD; Jenkins 5-51; Peelle 3-11, TD; Finneran 2-11; Pollard 2-7; Norwood 1-28; Turner 1-7; Douglas 1-0. CARDS: Fitzgerald 6-101, TD; Spach 3-34; Boldin 2-72, TD; Breaston 2-39; Urban 2-7; James 1-9; Patrick 1-8; T. Smith 1-4; Arrington 1-(-3).

*** NFC DIVISIONAL PLAYOFF **CARDINALS 33, PANTHERS 13** JANUARY 10, 2009 BANK OF AMERICA STADIUM – (73,695)

In a Divisional Playoff match-up at Carolina, all the numbers were stacked against the Cards. They were 0-5 on the east coast in '08 and were facing the only NFL team that went 8-0 at home. Even before it was known that Pro Bowl WR Anguan Boldin would miss the game with a hamstring injury, few if any gave the Cards a chance against #2 seed Carolina. But when Saturday evening came and the game was played, it was all Arizona. The Panthers produced TDs on their first drive of the game and their last but in between the Cards scored 33 unanswered points. The defense forced 6 Jake Delhomme turnovers (5 INTs and a fumble) and the Cards got 23 of their 33 points off them. WR Larry Fitzgerald was again spectacular, finishing with a team playoff record 166 yards on 8 catches with a TD while the Cards held his Panther all-pro counterpart Steve Smith without a catch until the final minute of the third.

The Panthers took the opening kickoff to midfield and a 31-yard DeAngelo Williams run took it to the 9 before Jonathan Stewart punched it in. Later in the quarter, Fitzgerald's catch-n-run gained 41 on 3rd-n-2 and that led to a 3-yard Tim Hightower TD catch from Kurt Warner that tied it at 7. On the next play from scrimmage, DE Antonio Smith stripped Delhomme on a sack and recovered the fumble himself at the CAR13. That led to a 4-yard Edgerrin James run and a 14-7 score. The Panthers moved to the AZ15 on the next drive thanks to a 45-yard pass interference call but CB Dominique Rodgers-Cromartie picked off Delhomme at the goal line. Neil Rackers then extended the lead to 20-7 with FGs on the next two AZ drives. A Gerald Haves INT halted Carolina's following drive on the first play. It was followed by Fitzgerald's 29-yard catch and pylon dive that made it 27-7 at intermission.

The only points of the 3rd quarter came when Antrel Rolle gathered in a Delhomme pass tipped by Rodgers-Cromartie and WR Steve Smith and returned the INT to the CAR26. That set up Rackers' 33-yard FG that made it 30-7. Arizona then ended the first two Panther drives of the 4th guarter with INT's by Ralph Brown and Rod Hood, respectively. Rackers fourth FG of the game made it 33-7 with 3:10 to go and only an 8-yard TD catch by Smith in the final minute made it 33-13.

to go una	only	un o yui		iten by 5im	ar in the m			15.
			1	2	3	4	OT	F
CARDINA			14	13	3	3	—	33
PANTHER	S		7	0	0	6	—	13
Team	Qtr.	Time		Scorir	ng Play		Drive	Score
Panthers	1	11:56	Stewa	art 9-yard ri	un (Kasay	kick)	5-50, 3:04	0-7
CARDS	1	2:43		Hightower 3-yard pass from Warner (Rackers kick)			6-60, 3:39	7-7
CARDS	1	1:47	Jame	s 4-yard rur	2-13, 0:50	14-7		
CARDS	2	10:16	Racke	Rackers 49-yard FG			9-49, 4:32	17-7
CARDS	2	5:28	Racke	Rackers 30-yard FG			8-49, 3:39	20-7
CARDS	2	3:32	Fitzge Warne	Fitzgerald 29-yard pass from Warner (Rackers kick)			3-44, 1:39	27-7
CARDS	3	4:40	Racke	Rackers 32-yard FG			6-11, 3:12	30-7
CARDS	4	3:10	Racke	ers 20-yard	FG		13-48, 7:37	33-7
Panthers	4	0:50		Smith 8-yard pass from Delhomme (pass failed)			10-79, 2:20	33-13

STATISTICS

	AZ	CAR
First Downs		16
Rushes-Yards	43-145	15-75
Net Passing Yards	215	194
Total Net Yards		
Passing (A-C-I)	32-21-1	34-17-5
Sacked by Opp		2-11
Punts-Average	4-43.5	4-48.0
Fumbles-Lost		1-1
Penalties	5-65	6-40
Time of Possession	38:49	

Weather: 45 degrees, 60% humidity, Winds SW 10 mph, Cloudy and intermittent rain

RUSHING

CARDS: Hightower 17-76; James 20-57, TD; Arrington 2-11; Warner 3-1: Smith 1-0. Panthers: Williams 12-63; Stewart 3-12, TD. PASSING

CARDS: Warner 21-32, 220 yds, 2 TD, 1 INT.

Panthers: Delhomme 17-34, 205 yds, 1 TD, 5 INT.

RECEIVING

CARDS: Fitzgerald 8-166, TD; Breaston 4-28; Arrington 3-10; Urban 2-5; James 1-9; Castille 1-3; Hightower 1-3, TD; Doucet 1-(-4). Panthers: Muhammad 5-55; Stewart 3-39; Rosario 3-28; S. Smith 2-43, TD; Jarrett 2-27; Hoover 1-7; Williams 1-6.





In a match-up no one foresaw, the Cardinals hosted the Eagles in the NFC Championship Game with the chance to advance to Super Bowl XLIII. Before an electric sell-out crowd, the Cards jumped out to a 24-6 halftime lead thanks to three Kurt Warner TD passes to Larry Fitzgerald against an Eagles defense that had not allowed a passing TD in 5 games. Philly then scored 19 unanswered points in the late 3rd and early 4th to take a 25-24 lead. The Cards, however, responded with a drive no one will soon forget. It was a 14-play, 72-yard masterpiece that chewed 7:52 off the clock and ended with Warner's game-winning TD pass to RB Tim Hightower. The TD stamped the Cardinals ticket to the Super Bowl that was made possible by another stellar outing from Fitzgerald. The all-pro WR topped 100 yards for the 5th straight game and tied the NFL record with 3 straight in the postseason with a 9-catch, 152-yard, 3-TD performance.

On the game's opening drive, the Cards moved 80 yards in 9 plays and opened the scoring with a 9-yard Warner-Fitzgerald TD connection. Philly came right back with a 45-yard David Akers FG but he missed a 47-yarder on the following drive. That gave Arizona the ball at its own 38 and on the first play the lead grew to 14-3. Warner handed off to JJ. Arrington who ran right, threw it back to Warner who then tossed it deep to Fitzgerald who hauled it in for a 62-yard TD. After another Akers FG, Warner then capped a 73-yard drive with a 1-yard pass to Fitzgerald that made it 21-6 with 3:06 in the 2nd. AZ successful executed a surprise pooch kick and recovery but the officials inadvertently misruled the ball dead. After a Philly punt, the Cards got the ball Back at their own 16 with 1:31 to go and moved into position for a 49-yard Neil Rackers FG.

The Eagles cut the lead to 24-19 in the 3rd when consecutive drives ended with Donovan McNabb TD passes to TE Brent Celek (6 and 31 yards). With 10:45 to go, McNabb'sdeeppassdeflectedoffthehandsofCBDominiqueRodgers-Cromartieand into the hands of WR DeSean Jackson for a 62-yard TD that put Philly up 1 when the 2-point try failed. After the score, the Cards took over at their own 28 with 10:39 to go. Six plays into the drive they faced a pivotal 4th-n-inches decision near midfield. Hightower ran right for 6 yards to pick it up and later put it across the goal-line 8 plays later on a TD catch-n-run on 3rd-n-goal from the 8. Warner on the drive was 5-5 for 56 yards including the game-winning TD pass. He then tossed a 2-point conversion to Ben Patrick to make it 32-25. Philly's ensuing drive reached the AZ47 but on 4th-n-10 from there McNabb's pass fell incomplete and the game was over.

EAGLES CARDINA	LS		1 3 7	2 3 17	3 13 0	4 6 8		F 25 32
Team	Qtr.	Time		Scori	ing Play		Drive	Score
CARDS	1	9:20		erald 9-yar er (Racker	d pass fron s kick)	n	9-80, 5:40	0-7
Eagles	1	4:43	Akers	45-yard F	G		8-33, 4:37	3-7
CARDS	2	13:19		erald 62-ya er (Racker	ard pass fro s kick)	m	1-62, 0:11	3-14
Eagles	2	9:02	Akers	Akers 33-yard FG			7-65. 4:17	6-14
CARDS	2	3:06		Fitzgerald 1-yard pass from Warner (Rackers kick)		9-73, 5:56	6-21	
CARDS	2	0:00	Racke	rs 49-yarc	l FG		9-53, 1:31	6-24
Eagles	3	4:08		Celek 6-yard pass from McNabb (Akers kick)		13-90, 5:59	13-24	
Eagles	3	0:49		31-yard p ailed, wr)	ass from M	cNabb	6-61, 2:39	19-24
Eagles	4	10:45	Jackso (pass		passfrom	McNabb	4-86, 2:15	25-24
CARDS	4	2:53			rd pass from r-Patrick pa		14-72, 7:52	25-32

STATISTICS

	PHI	AZ
First Downs		
Rushes-Yards		
Net Passing Yards		
Total Net Yards		
Passing (A-C-I)	47-28-1	28-21-0
Sacked by Opp		
Punts-Average		
Fumbles-Lost		
Penalties		
Time of Possession	30:04	

Weather: Indoors

RUSHING

Eagles: Westbrook 12-45; McNabb 2-32; Buckhalter 4-21. CARDS: James 16-73; Hightower 11-33; Arrington 2-(-4). PASSING Eagles: McNabb 28-47, 375 yds, 3 TD, 1 INT. CARDS: Warner 21-28, 279 yds, 4 TD, 0 INT.

RECEIVING

Eagles: Celek 10-82, 2 TD; Jackson 6-92, TD; Curtis 4-122; Westbrook 2-26; Avant 2-23; Baskett 1-14; Buckhalter 1-12; L. Smith 1-5; Lewis 1-(-2). CARDS: Fitzgerald 9-152, 3TD; Boldin 4-34; Pope 2-21; Urban 1-18; Arrington 1-16; James 1-16; Breaston 1-10; Hightower 1-8; Warner 1-4.

SUPER BOWL XLIII

XLIN

STEELERS 27, CARDINALS 23 FEBRUARY 1, 2009 RAYMOND JAMES STADIUM – (70,774)



Making their first-ever Super Bowl appearance, the Cardinals battled back from a 20-7 4th quarter deficit against the Steelers and took a 23-20 lead with 2:37 remaining. However, Pittsburgh responded with a game-winning drive and earned their 6th title thanks to a TD with 0:35 on the clock. After catching just one pass thru 3 quarters, WR Larry Fitzgerald finished with 7 grabs for 127 yards and 2 TDs. It allowed him to shatter the NFL postseason records and establish new marks with 30 catches, 456 yards, and 7 receiving TDs.

After Arizona won the opening toss and chose to defer, Pittsburgh marched downfield and Ben Roethlisberger appeared to score a 1-yard TD on a 3rd down scramble. However, when the Cards successfully challenged the spot, the Steelers came away with just a FG. After a holding penalty killed the ensuing AZ drive, the Steelers went 79 yards in 11 plays and took a 10-0 lead on a 1-yard Gary Russell run. On the next series a 45-yard catch-and-run by WR Anquan Boldin took it to the 1 and Warner hit TE Ben Patrick with a TD pass from there. The teams then traded punts but just before the 2:00 warning, Roethlisberger's pass was tipped at the line by DT Bryan Robinson and INT'd at the Steeler 34 by LB Karlos Dansby. With 0:18 left the Cards had advanced to the 1 and used their final timeout. What followed was the game's pivotal play. Warner's quick slant to Boldin was picked at the goal-line by LB James Harrison, who rumbled 100 yards down the right sideline as the half expired. After replay confirmation, the dramatic turn of events had put Pittsburgh up 17-7.

Arizona's opening drive of the 2nd half appeared to end on a Warner fumble but another AZ challenge again reversed the initial call and the drive instead ended on a punt. Pittsburgh then consumed most of the 3rd guarter with a long drive that was aided by several flags from referee Terry McAulay's crew. The 16-play drive ultimately ended in a FG that made it 20-7. With 11:30 to go, the Cards took over at their own 13 and went to the no huddle. The drive consisted entirely of 8 Warner completions for 87 yards and ended on a 1-yard Fitzgerald TD grab. After again trading punts, the Steelers took over at their own 1 and on the 2nd play, a holding call in the end zone resulted in a safety that trimmed the Pittsburgh lead to 20-16. Following the free kick, the Cards took over at their own 36 with 2:53 to go. After an incompletion, Warner hit Fitzgerald at midfield and the WR raced down the middle of the field with the go-ahead TD that covered 64 yards in all. The lead would be short-lived. Pittsburgh took over at its own 22 with 2:30 left and a holding penalty on 1st down backed them up to the 12. Two first downs moved them near midfield and a 40-yard completion to game MVP Santonio Holmes took it to the 6. Two plays later, Holmes came down among 3 defenders and tip-toed the sideline with the winning TD on a play that was upheld by replay. A last-chance Cardinal drive reached the Steeler 44 with 0:15 left but then Warner was ruled to have fumbled before passing and the Steelers recovered. The game ended without McAulay looking at the play.

			1	2	3	4	OT	F
STEELERS			3 0	14 7	3 0	7 16	_	27 23
Team	Qtr.	Time		Scori	ng Play		Drive	Score
Steelers	1	9:45	Reed	18-yard FC	3		9-71, 5:15	3-0
Steelers	2	14:01	Russe	ll 1-yard ru	un (Reed ki	ick)	11-69, 7:12	10-0
CARDS	2	8:34		k 1-yard pa ers kick)	ass from W	/arner	9-83, 5:27	10-7
Steelers	2	0:00		Harrison 100-yard INT return (Reed kick)				17-7
Steelers	3	2:11	Reed 2	21-yard FC	Ĵ		16-79, 8:39	20-7
CARDS	4	7:33		erald 1-yard er (Rackers	d pass fron s kick)	n	8-87, 3:57	20-14
CARDS	4	2:58		/ – Holding /ig in end :	g penalty c zone	on		20-16
CARDS	4	2:37		erald 64-ya er (Rackers	rd pass fro s kick)	m	2-64, 0:21	20-23
Steelers	4	0:35		es 6-yard p lisberger (oass from (Reed kick)		8-78, 2:02	27-23

STATISTICS

	PIT	AZ
First Downs		
Rushes-Yards		12-33
Net Passing Yards		374
Total Net Yards		407
Passing (A-C-I)		
Sacked by Opp		
Punts-Average	3-46.3	5-36.0
Fumbles-Lost		
Penalties	7-56	11-106
Time of Possession		
Wasthar Mastly claudy 66 dagraa	c humidity 13% win	d ENE 1 mph

Weather: Mostly cloudy, 66 degrees, humidity 43%, wind ENE 1 mph RUSHING I RECEIVING

Steelers: Parker 19-53; Moore 1-6; Roethlisberger 3-2; Russell 2-(-3), TD. CARDS: James 9-33; Warner 1-0; Hightower 1-0; Arrington 1-0.

PASSING

Steelers: Roethlisberger 21-30, 256 yds, 1 TD, 1 INT. CARDS: Warner 31-43, 377 yds, 3 TD, 1 INT.

RECEIVING Steelers: Holmes 9-131, TD; Miller 5-57; Ward 2-43; Washington 1-11; Davis 1-6; Spaeth 1-6; Moore 1-4; Parker 1-(-2). CARDS: Boldin 8-84; Fitzgerald

7-127, 2 TD; Breaston 6-71; James 4-28; Arrington 2-35; Hightower 2-13; Urban 1-18; Patrick 1-1, TD.



It was the highest-scoring playoff game in NFL history and certainly among the greatest ever. The Cards and Packers combined for 96 points, 13 touchdowns and over 1,000 total yards. While the offenses were explosive, it was the AZ defense that came up with the game-winning score on the first series of OT when CB Michael Adams sacked Aaron Rodgers; LB Karlos Dansby snatched the ball midair and returned it for a TD. It was one of three huge defensive plays by Dansby. Against the VFL's #2 defense, The Cards jumped out to a 17-0 early lead and led 31-17 early in the 3rd quarter. Green Bay then stormed back behind an inspired effort from Rodgers, tying the game at 38 and again at 45. But while the Packer QB was incredibly good, Arizona's Kurt Warner was even better and cemented his place among the league's greatest postseason passers. He threw for 379 yards and amazingly had more TD passes (5) than incompletions (4). Starting in place of Anquan Boldin (ankle). Steve Breaston had 7 catches for 125 yards and a TD while #3 WR Early Doucet was 6-77-2TDs.

Green Bay entered the game with an NFL-best+24 turnover ratio but the Cards converted two early Packer miscues. On the game's first snap, Dansby deflected a Rodgers pass that Dominique Rodgers-Cromartie INT'd. After Tim Hightower turned it into a TD, Dansby ended the next GB drive with a forced fumble of Donald Driver that Alan Branch recovered. Doucet cashed in on that takeaway with the first of his 2 TD passes that helped the Cards build a 24-10 lead. A Warner-to-Fitzgerald TD on the opening drive of the 2nd half made it 31-10 but the Pack scored quickly with two Rodgers TD passes and a successful on-side kick in between. A 42-yard Beanie Wells run led to another Fitzgerald TD catch but the Pack answered with a Rodgers scoring pass to James Jones that capped 5 straight TD drives to open the 2 And half. After Arizona's only punt of the 4dy, GB tied it at 38 on a 1-yard run by FB John Kuhn early in the 4th. Warner responded with an 80-yard drive and put the Cards back ahead with a TD pass to Breaston. With 1:52 left though the Pack tied it again on Rodgers' 11-yard TD to Spencer Havner. At the end of regulation, Warner marched the Cards into position to win but Neil Rackers was wide left on a 34-yard FG attempt in the closing seconds. GB won the toss and got the ball first in OT. On the first snap, Rodgers had Greg Jennings open down the middle but overthrew him. Shortly thereafter, they hada 3rd-n-6 play at their own 24 when Adams and Dansby combined on the game-winning play.

PACKERS CARDINA	LS		1 0 17	0 10 11 21		OT 0 7	F 45 51	
Team	Qtr.	Time		Scori	ing Play		Drive	Score
CARDS	1	11:04	Hightov	wer 1-yarc	l run (Racke	rs kick)	7-40, 3:38	0-7
CARDS	1	9:16		t 15-yard r (Racker	l pass from s kick)		2-22, 0:48	0-14
CARDS	1	0:34	Racker	s 23-yarc	l FG		9-54, 5:20	0-17
Packers	2	6:52	Rodge	rs 1-yard	run (Crost	oy kick)	6-52, 4:14	7-17
CARDS	2	2:16		t 15-yard r (Racker	l pass from s kick)		8-79, 4:36	7-24
Packers	2	0:00	Crosby	20-yard	FG		8-73, 2:16	10-24
CARDS	3	11:15		Fitzgerald 33-yard pass from Warner (Rackers kick)		6-80, 3:45	10-31	
Packers	3	7:20		Jennings 6-yard pass from Rodgers (Crosby kick)		10-80, 3:55	17-31	
Packers	3	4:07	Nelson (Crosb		pass from	Rodgers	8-57, 3:13	24-31
CARDS	3	2:34		rald 11-ya r (Racker	ard pass fro s kick)	om	3-73, 1:33	24-38
Packers	4	14:08		s 30-yarc rs (Crosb	l pass from y kick)	1	8-80, 3:26	31-38
Packers	4	10:57	Kuhn 1	-yard rui	n (Crosby k	kick)	3-67, 0:56	38-38
CARDS	4	4:55		Breaston 17-yard pass from Warner (Rackers kick)		11-80, 6:02	38-45	
Packers	4	1:52	Havne (Crosb		pass from	Rodgers	7-71, 3:03	45-45
CARDS	OT	13:42	Dansb	y 17-yarc	l fumble re	turn		45-51

STATISTICS

		AZ
First Downs		
Rushes-Yards		23-156
Net Passing Yards	403	
Total Net Yards		531
Passing (A-C-I)	42-28-1	33-29-0
Sacked by OppYL		
Punts-Average		
Fumbles-Lost		
Penalties	8-76	
Time of Possession	29:51	

Weather: Indoors

RUSHING

Packers: Grant 11-65; Rodgers 3-13, TD; Jackson 2-6; Green 3-5; Kuhn 1-1, TD. CARDS: Wells 14-91; Breaston 1-28; Hightower 7-19, TD; Stephens-Howling 1-18. PASSING

Packers: Rodgers 28-42, 422 yds, 4 TD, 1 INT. CARDS: Warner 29-33, 379 yds, 5 TD, 0 INT

RECEIVING

Packers: Jennings 8-130, TD; Finley 6-159; Driver 4-43; Jones 3-50, TD; Grant 2-18; Havner 2-16, TD; Nelson 1-10, TD; Jackson 1-(-1); Kuhn 1-(-3). CARDS: Breaston 7-125, TD; Fitzgerald 6-82, 2 TD; Doucet 6-77, 2 TD; Patrick 3-42; Hightower 3-21; Stephens-Howling 3-19; Urban 1-23.



Six days after out-dueling the Packers in an explosive Wild Card game, the Cardinals saw their season end in New Orleans against the #1 seeded Saints. RB Tim Hightower raced 70 yards for a TD on the game's first play from scrimmage but after that the Cards faced an uphill battle most of the day. The Saints scored TDs on 5 of their first 6 offensive drives, twice capitalizing on AZ turnovers that gave them short fields. They also took advantage of a depleted Arizona defense that began the game without starting MLB Gerald Hayes (ankle) and in the first quarter lost two more starters – CB Dominique Rodgers-Cromartie (knee) and FS Antrel Rolle (head).

After Hightower's TD run gave the Cards the early lead, the Saints responded with a 10-play, 70-yard drive that ended with Lydell Hamilton's 1-yard run. On the next snap, Kurt Warner hit Jerheme Urban on a 28-yard pass down the middle but Urban fumbled it over to the Saints at the AZ37. Drew Brees made the Cards pay 4 plays later when he connected with Jeremy Shockey on a 17-yard scoring pass. The next N.O. drive saw the Cards lose Rolle & Rogers-Cromartie and it ended when Reggie Bush reversed field on a 46-yard TD run that made it 21-7. Arizona then made it a one-score game when Warner led a 9-play, 80-yard drive and Beanie Wells scored from 4 yards out. However, the Saints kept their foot on the accelerator. One play after a 26-yard completion to Marques Colston, Brees connected on a 44-yard flea-flicker to Devery Henderson that made it 28-14. On the 2nd play of the ensuing AZ drive, Warner was INT'd by DE Will Smith at the line of scrimmage and then leveled on the return by a clean block from DE Bobby McCray. When Warner headed to the locker room to have his chest examined, Matt Leinart led the Cards into position for a FG but Neil Rackers missed from 51 yards out as the first half expired.

Warner returned to start the 2nd half but the Cards were never able to cut into the Saints lead. A 43-yard Garrett Hartley FG made it 38-14 and later in the 3rd, Bush's 83-yard punt return TD provided the final dagger.

3rd, Bush's 83-yard punt return TD provided the final dagger.								
			1	2	3	4	OT	F
CARDINA	LS		7	7	0	0	_	14
SAINTS			21	14	10	0	—	45
Team	Qtr.	Time		Scori	ng Play		Drive	Score
CARDS	1	14:41		ower 70-y ers kick)	1-70, 0:19	7-0		
Saints	1	9:17	Hami	lton 1-yarc	l run (Hartl	ey kick)	10-72, 5:24	7-7
Saints	1	7:02		key 17-yard ey kick)	4-37, 1:58	7-14		
Saints	1	2:31	Bush	Bush 46-yard run (Hartley kick)			5-77, 2:54	7-21
CARDS	2	9:40	Wells	Wells 4-yard run (Rackers kick)			9-80, 5:07	14-21
Saints	2	6:48		Henderson 44-yard pass from Brees (Hartley kick)			6-83, 2:52	14-28
Saints	3	1:10		Colston 2-yard pass from Brees (Hartley kick)			8-27, 4:38	14-35
Saints	3	8:26	Hartle	Hartley 43-yard FG			6-39, 2:10	14-38
Saints	3	6:42		Bush 83-yard punt return (Hartley kick)				14-45

STATISTICS

	AZ	NO
First Downs		
Rushes-Yards	15-101	
Net Passing Yards		
Total Net Yards		418
Passing (A-C-I)	36-24-1	32-23-0
Sacked by OppYL		0-0
Punts-Average	6-43.5	4-42.8
Fumbles-Lost		0-0
Penalties	3-22	6-44
Time of Possession	23:33	36:27

Weather: Indoors

RUSHING CARDS: Hightower 6-87, TD; Wells 5-7, TD; Stephens-Howling 2-4; Wright 1-3; Warner 1-0. Saints: Bush 5-84, TD; Thomas 13-52; Hamilton 5-23, TD; Bell 6-11; Meachem 1-4; Thomas 1-0; Brees 3-(-3).

PASSING

CARDS: Warner 17-26, 205 yds, 0 TD, 1 INT; Leinart 7-10, 61 yds, 0 TD, 0 INT. Saints: Brees 23-32, 247 yds, 3 TD, 0 INT.

RECEIVING

CARDS: Doucet 8-68; Fitzgerald 6-77; Breaston 4-52; Hightower 3-27; Urban 2-34; Becht 1-8. Saints: Colston 6-83, TD; Henderson 4-80, TD; Bush 4-24; Thomas 4-18; Shockey 3-36, TD; Moore 2-6.





The Cardinals finished the regular season 11-5, earning a Wild Card spot and trip to Carolina to take on the Panthers who captured the NFC South title by winning their last 4 games and finishing 7-8-1. Arizona had dealt with tremendous adversity all season, losing more than 20 players for more than 100 combined games due to injury and coming from behind in 9 of its 11 victories. But while they clawed back from a 10-point deficit to lead at halftime, this time they could not hold on. Arizona started its 3rd straight game with #3 QB Ryan Lindley (after injuries to both Carson Palmer & Drew Stanton) but had its hands full in both the run and pass games where they finished with just 27 and 51 net yards, respectively.

The Panthers jumped out to a 10-0 lead after they took advantage of outstanding field position on their first two series that resulted from a pair of AZ three-n-outs and short punts. The first drive started at the Carolina 48 and led to a 47-yard Graham Gano FG. The Panthers started their second drive at their own 43 and 8 plays later Jonathan Stewart scored on a 13-yard spinning run off the right side. Trailing by 10, the Cards were forced to punt on the next series but caught a break when returner Brenton Bersin mishandled it and Justin Bethel recovered at the Carolina 30. A 14-yard Larry Fitzgerald completion on 3rd-n-10 moved it to the 1 and led to Lindley's 1-yard TD pass to TE Darren Fells. It remained 10-7 after Gano missed a 43-yard FG try on the next series. Two drives later, the Panthers advanced to the AZ37 where they faced a 3rd-n-13. CB Antonio Cromartie picked off Cam Newton and returned the INT 50 yards to the AZ17 with 5 minutes left in the 1st half. Four plays later, RB Marion Grice scored from a yard out to put Arizona up 14-10 with 2:50 remaining in the 1st half. It was enough time for Carolina to move 59 yards in 9 plays and Gano's 39-yard FG made it a 1-point game at intermission.

On Arizona's first drive of the 2nd half, WR Michael Floyd appeared to have been interfered with on a 3rd down pass down the left sideline but it went unflagged and the Cards went 3-n-out. A short punt gave Carolina possession at the AZ39 to start their 2nd drive of the 3rd quarter. On the next snap, RB Fozzy Whittaker caught a short screen from Newton and took it 39 yards for a TD. It went from bad to worse on the ensuing kickoff when Ted Ginn fumbled inside the 10 and the Panthers recovered at the AZ3. The defense appeared to hold Carolina to a FG when Newton's 3rd-n-goal pass to TE Greg Olsen fell incomplete but SJ Boris Cheek questionably flagged Tony Jefferson for pass interference. On the next play Newton hit RB Mike Tolbert in the flat for a score; the 2 TDs in a 92 second span made it 27-14 Panthers. With 12 minutes to play LB Sam Acho hit Newton as he was passing and Rashad Johnson returned the empty-hand fumble to the A28. On the next play Lindley's pass intended for Fitzgerald was INT'd by LB Luke Kuechley at the 5. The game's only other points came in the closing seconds when punter Brad Nortman took an intentional safety by running out of the end zone.

			1	2	3	4	OT	F
CARDINALS Panthers			0 10	14 3	0 14	2 0	_	16 27
Team	Qtr.	Time		Scori	ng Play		Drive	Score
Panthers	1	11:27	Gano	47-yard F	G		7-19, 2:03	0-3
Panthers	1	5:21	Stewa	rt 13-yard	d run (Gano	o kick)	8-57, 3:51	0-10
CARDS	2	14:56		-yard pas nzaro kick	s from Lind	dley	6-30, 2:15	7-10
CARDS	2	2:50		1-yard rui nzaro kick			4-17, 2:04	14-10
Panthers	2	0:15	Gano	39-yard F	G		9-59, 2:31	14-13
Panthers	3	5:36		aker 39-ya on (Gano	ard pass fro kick)	om	1-39, 0:14	14-20
Panthers	3	4:04	Tolber (Gano		bass from N	lewton	3-3, 1:24	14-27
Panthers	4	0:03	Nortm for a s		ed in end zo	one	_	16-26

STATISTICS AZ CAR
 AZ
 CAR

 First Downs
 8
 225

 3rd Down Eff. (Pct)
 3-12 (25)
 5-13 (33)

 Total Plays
 47
 74

 Avg, Gain
 1.8
 4.6

 Rushes-Yards
 15-27
 41-188

 Net Passing Yards
 51
 98

 Total Net Yards
 78
 386

 Passing (A-C-I)
 28-16-2
 32-18-1

 Sacked by Opp
 4-31
 1-0

 Punts-Average
 9-34.8
 4-37.3

 Fumbles-Lost
 3-1
 3-2

 Penalties
 7-38
 8-80

 Time of Possession
 22:54
 37:06

 Weather: Cloudy & rainy. 51 degrees. 82% humidity. Winds NE 6 mph
 46
 Weather: Cloudy & rainy, 51 degrees, 82% humidity, Winds NE 6 mph RUSHING RECEIVING RUSHING CARDS: K. Williams 10-23; Taylor 3-3; Grice 1-1, TD; Hughes 1-0. Panthers: Stewart 24-123, TD; Newton 7-35; Williams 4-16; Tolbert 2-7; Cotchery 1-5; Whittaker 1-4, Nortmap 2-23 CARDS: JoBrown 4-34; Fitzgerald 3-31; Carlson 3-25; Williams 3-0; Hughes 1-6; Fells 1-1, TD; Floyd 1-(-12); Taylor 0-2; Sendlein 0-(-5). Panthers: Benjamin 4-33; Brown 3-37; Olsen 3-37; Cotchery 3-14; Whittaker 1-39, TD; Dickson 1-34; Bersin 1-6; Nortman 2-(-2). PASSING Tolbert 1-1; Stewart 1-(-3). CARDS: Lindley 16-28, 82 yds, 1 TD, INTERCEPTIONS 2 INT. Panthers: Newton 18-32, 198 yds, CARDS: Cromartie 1-50. Panthers: Boston 1-11; Kuechlev 1-1

NFC DIVISIONAL PLAYOFF CARDINALS 26, PACKERS 20 (OT) JANUARY 16, 2016 UNIV. OF PHOENIX STADIUM - (65,089)

Meeting in the Divisional Playoff round, the Cards and Pack turned in one for the ages. The wild game featured 23 total points in the first 56:15 and then 23 more in the final 4:49. It saw the Cards come back from a 4th quarter deficit to lead late before the Packers completed a 41-yard Hail Mary as time expired to force overtime. But in the end, as it so often does, the game was decided by all-pro WR Larry Fitzgerald who cemented his place among the game's greatest postseason players. He caught 8 passes for a club playoff record 176 yards and a TD. His biggest plays came when AZ needed it most, including a 75-yard catch-n-run on the 1st play of OT after Aaron Rodgers had delivered a gut punch at the end of regulation.

The Cardinals struck first when Michael Floyd's toe-tapping catch of a Carson Palmer pass in the back of the end zone gave them a 7-0 lead. A 100-yard INT return TD by CB Patrick Peterson would have given the Cards a 14-0 lead but it was negated by penalty. Green Bay would then dominate possession thanks to back-toback 17-play drives that consumed more than 15 minutes in total. However, each ended in FGs rather than TDs and AZ led 7-6 at intermission.

The teams then opened the 3rd quarter by trading interceptions. First S Rashad Johnson picked off Rodgers but 3 plays later Ha Ha Člinton-Dix returned the favor with one off Palmer. RB Eddie Lacy then reeled off consecutive runs of 14 & 61 yards that set-up an 8-yard TD pass to WR Jeff Janis. With the Pack leading 13-7, AZ marched to the GB10 but had to settle for a 28-yard Chandler Catanzaro FG that cut it to 3. The next Cards drive also reached the 10 but Palmer's pass to John Brown in the end zone was picked by CB Damarious Randall. After another Pack punt, the Cards took over at their own 20 down 3 with 10:53 to go. In 13 plays they reached the GB9 when Palmer's pass into the end zone was deflected by Randall but ricocheted to Floyd for a TD. After the Packers turned it over on downs on 4 passes, AZ took over at the GB24 with 2:38 to go. Catanzaro's subsequent 36-yard FG made it 20-13 with 1:55 to play. Needing a TD to tie it, GB faced a 4th-n-20 from its own 4 when Rodgers completed a 60-yard deep ball to Janis that took it to the AZ36 with :21 left. Three plays later they faced a 2nd-n-15 from the AZ41 and time for one heave into the end zone. GB's prayers were answered when Janis came down with Rodgers' pass in the end zone with no time on the clock and the stadium stunned. The crazy ending got crazier when referee Clete Blakeman had to re-do the OT coin toss because it didn't flip on his first try. AZ ultimately won it and started the extra period at its own 20. On the first snap, Palmer spun away from pressure before firing across the field to a wide open Fitzgerald. The veteran WR proceeded to weave his way all the way to the GB 5 on a 75-yard gain. Two plays later, a shovel pass to Fitz ended it.

			1	2	3	4	OT	F
Packers CARDINA	LS		0 7	6 0	7 3	7 10	0 6	20 26
Team	Qtr.	Time		Scorir	ng Play		Drive	Score
CARDS	1	6:48		8-yard pas nzaro kick)	ss from Pal	mer	11-42, 6:21	0-7
Packers	2	11:22	Crosb	y 28-yard I	FG		17-85, 7:31	3-7
Packers	2	0:57	Crosb	y 34-yard I	17-71, 7:55	6-7		
Packers	3	10:17	Janis 8-yard pass from Rodgers (Crosby kick)				6-81, 3:05	13-7
CARDS	3	5:05	Catan	zaro 28-ya	rd FG		10-74, 5:12	13-10
CARDS	4	3:44		9-yard pas nzaro kick)	ss from Pal	mer	14-80, 7:09	13-17
CARDS	4	1:55	Catan	zaro 36-ya	rd FG		4-6, 0:43	13-20
Packers	4	0:00	Janis 41-yard pass from Rodgers (Crosby kick)			6-86, 1:55	20-20	
CARDS	ОТ	13:55	Fitzge Palme		d pass fron	n	3-80, 1:05	20-26

STATISTICS

	GB	AZ
First Downs		
3rd Down Eff. (Pct)		
Total Plays		
Avg. Gaiń		
Rushes-Yards		
Net Passing Yards		
Total Net Yards		
Passing (A-C-I)		
Sacked by Opp		
Punts-Average		
Fumbles-Lost		
Penalties		
Time of Possession	30:14	
Weather: Indoors		
RUSHING	RECEIVING	

Packers: Janis 7-145, 2 TD; RRodgers 5-45; Abbrederis 4-55; Starks 4-4;

CARDS: Fitzgerald 8-176, TD; DJohnson 6-43; JoBrown 5-82; Floyd

Packers: Clinton-Dix 1-0; Randall 1-0. CARDS: RJohnson 1-1.

3-26, 2 TD; Fells 2-14; Nelson 1-8.

Kuhn 2-10:acy 2-2.

INTERCEPTION

Packers: Lacy 12-89; Starks 7-23; Rodgers 2-21; Kuhn 1-2. CARDS: DJohnson 15-35; Ellington 3-3; JoBrown 1-2.
PASSING Packers: Rodgers 24-44, 261 yds, 2 TD, 1 INT. CARDS: Palmer 25-41, 349 yds, 3 TD, 2 INT.

7 TD, 1 INT **2021 ARIZONA CARDINALS MEDIA GUIDE**



The NFC Championship Game featured the conference's top 2 seeds and league's top 2 offenses as the Cards (13-3) & Panthers (15-1) met in Charlotte with the dream of playing in Super Bowl 50. The dream quickly turned into a nightmare for Arizona. The Panthers scored on their first 3 offensive drives of each half and led 17-0 after one quarter, 24-7 at the half and ultimately won 49-15. They forced 7 Cardinal turnovers (4 INTs/3 fumbles) including 3 very costly ones late in the 2nd quarter when the Cards had a chance to re-claim momentum. It marked the 2nd straight year the Cards' season ended in Carolina and the loss denied Arizona the chance to advance to its 2nd Super Bowl in franchise history.

After a 45-yard Graham Gano FG put Carolina up 3-0, the next Panther drive started at the AZ49 thanks to a 32-yard Ted Ginn punt return. Five plays later, Ginn scored from 22 yards out on a reverse to make it 10-0. Arizona's 3rd straight drive ended in a punt but the defense had a chance to send the Panthers 3-n-out with a stop on 3rd-n-8 from the CAR14 . However, Newton hit Corey Brown with a 26-yard pass to the 40 and the WR broke one tackle to take it the rest of the way for an 86-yard score. Down 17-0 the Cards advanced to the CAR37. On 3rd-n-10, Carson Palmer was sacked by DT Kawann Short forcing a fumble that the Panthers recovered. After the AZ defense forced a 3-n-out, the Cards took over at their own Johnson's 1-yard TD run made it 17-7. AZ then held Carolina without a 1st down and the ensuing punt was short. But as Patrick Peterson raced to catch the errant kick, he couldn't hold onto it and the Panthers recovered at the AZ46. Consecutive runs of 17 and 23 by RB Jonathan Stewart took it to the one and on 3rd-n-goal from there Newton was able to break the plane for a TD. On the next snap, Palmer's arm was hit by DE Charles Johnson forcing a fumble the Panthers recovered at the AZ31. Two plays later, though, Peterson INT'd Newton and returned it 72 yards to the 22 with :56 left. But on the very next play, Palmer's pass into the end zone was picked off by S Kurt Coleman allowing the Panthers to take a 24-7 lead into halftime.

Things got no better in the 2nd half for the Cards as another Gano FG and an 11-yard Newton run upped the lead to 34-7. Early in the 4th, Palmer's 21-yard TD pass to TE Darren Fells and a successful 2-point conversion made it 34-15 with 14:16 remaining. However, the next 3 AZ drives would end in INTs, one of which was returned 22 yards for a TD by LB Luke Kuechly that provided the game's final points.

			1	2	3	4	OT	F
CARDIN/ Panthers			0 17	7 7	0 10	8 15	_	15 49
Team	Qtr.	Time		Scorir	ng Play		Drive	Score
Panthers	1	9:30	Gano	45-yard F	G		8-39, 3:56	0-3
Panthers	1	4:31	Ginn 2	22-yard ru	n (Gano ki	ck)	5-49, 3:16	0-10
Panthers	1	0:49		C.Brown 86-yard pass from Newton (Gano kick)		3-88, 0:59	0-17	
CARDS	2	5:55	D.Johnson 1-yard run (Catanzaro kick)		10-79, 6:03	7-17		
Panthers	2	1:56	Newton 1-yard run (Gano kick)			5-46, 2:49	7-24	
Panthers	3	7:50	Gano 21-yard FG		11-80, 7:10	7-27		
Panthers	3	2:08	Newto	on 11-yard	l run (Gano	o kick)	8-79, 4:11	7-34
CARDS	4	14:16	Fells 2 (Nelso		ss from Pal	mer	10-80, 2:52	15-34
Panthers	4	5:26		ess 5-yard on (Newto	l pass from n-Tolbert)	9-84, 6:12	15-42
Panthers	4	5:11	Kuechly 22-yard INT return (Gano kick)			15-49		

STATISTICS

	AZ	CAR
First Downs		
3rd Down Eff. (Pct)		8-14 (57)
Total Plays	60	
Avg. Gain		7.2
Rushes-Yards	16-60	
Net Passing Yards		
Total Net Yards		
Passing (A-C-I)	41-23-4	
Sacked by Opp	3-8	
Punts-Average		
Fumbles-Lost		
Penalties	8-51	5-45
Time of Possession	23:21	

Weather: Clear, 39 degrees. Humidity 39%. Wind SW 4 mph.

RUSHING

CARDS: DJohnson 15-60, TD; Ellington 1-0. Panthers: Stewart 19-83; Newton 10-47, 2 TD; Ginn 1-22, TD; Tolbert 3-4; Whittaker 2-(-2); Anderson 2-(-2).

PASSING

CARDS: Palmer 23-40, 235 yds, 1 TD, 4 INT; Fitzgerald 0-1, 0 yds. Panthers: Newton 19-28, 335 yds, 2 TD, INT. RECEIVING CARDS: DJohnson 9-68; Fitzgerald 4-30; Floyd 3-37; Fells 2-36, TD; Nelson 2-25; JoBrown 2-23; JaBrown 1-16. Panthers: Olsen 6-113; CBrown 4-113, TD; Ginn 2-52; Funchess 2-21, TD; Cotchery 2-17; Stewart 2-5; Tolbert

1-14. INTERCEPTION

. -

~ • •

CARDS: Peterson 1-72. Panthers: Coleman 2-0; Kuechly 1-22; Boston 1-5.