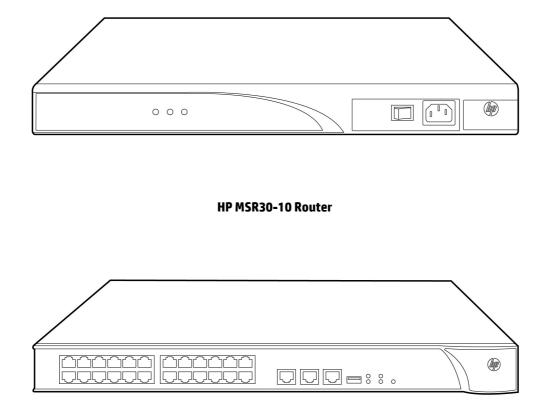
Overview

Product overview

HP MSR30 Series routers are a component of the HP FlexBranch solution, which is part of the HP FlexNetwork architecture.

MSR30 Series routers are ideal for the branch and regional offices of medium to large enterprises that require high-performance integrated routing, switching, security, wireless, voice, and virtualized applications.

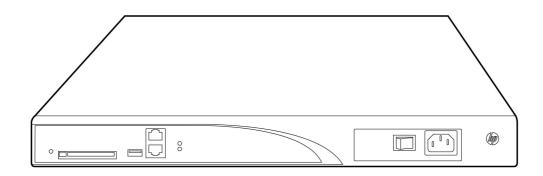
With a rich set of modular WAN, LAN, and voice interface connectivity options in a single device, these routers help reduce operating and capital costs and reduce complexity by enabling remote users in branch locations to securely and reliably access enterprise applications and corporate resources.



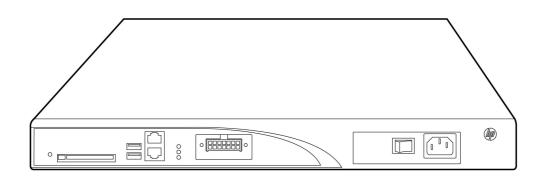
HP MSR30-11E Router



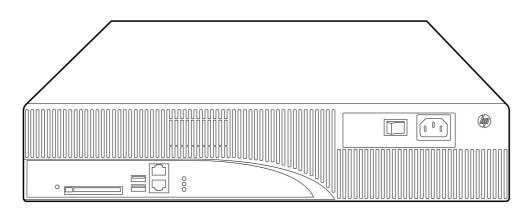
Overview



HP MSR30-16 Router



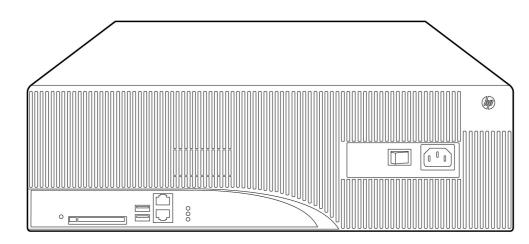
HP MSR30-20 Router



HP MSR30-40 Router



Overview



HP MSR30-60 Router

Key features

- Converged routing, switching, voice, security
- Embedded encryption, firewall, security features
- OAA with converged IP telephony solution
- Unified wired and wireless WAN/LAN
- Support for AC/DC power and PoE

Features and benefits

Quality of Service (QoS)

- Traffic policing: supports Committed Access Rate (CAR) and line rate
- Congestion management: supports FIFO, PQ, CQ, WFQ, CBQ, and RTPQ
- Weighted random early detection (WRED)/random early detection (RED) delivers congestion avoidance capabilities through the use of queue management algorithms
- Other QoS technologies support traffic shaping, FR QoS, MPLS QoS, and MP QoS/LFI

Management

• Management interface control

provides management access through modem port and terminal interface; provides access through terminal interface, telnet, or SSH

Industry-standard CLI with a hierarchical structure

reduces training time and expenses, and increases productivity in multivendor installations

• Management security

multiple privilege levels with password protection restrict access to critical configuration commands; ACLs provide telnet and SNMP access; local and remote syslog capabilities allow logging of all access

• SNMPv1, v2, and v3 provide complete support of SNMP; provide full support of industry-standard Management Information Base (MIB) plus private



Overview

extensions; SNMPv3 supports increased security using encryption

• Remote monitoring (RMON)

uses standard SNMP to monitor essential network functions; supports events, alarm, history, and statistics group plus a private alarm extension group

• FTP, TFTP, and SFTP support

FTP allows bidirectional transfers over a TCP/IP network and is used for configuration updates; Trivial FTP is a simpler method using User Datagram Protocol (UDP)

Debug and sampler utility

supports ping and traceroute for both IPv4 and IPv6

• Network Time Protocol (NTP)

synchronizes timekeeping among distributed time servers and clients; keeps timekeeping consistent among all clock-dependent devices within the network so that the devices can provide diverse applications based on the consistent time

Info center

provides a central information center for system and network information; aggregates all logs, traps, and debugging information generated by the system and maintains them in order of severity; outputs the network information to multiple channels based on user-defined rules

• Network Quality Analyzer (NQA): analyzes network performance and service quality by sending test packets, and provides network performance and service quality parameters such as jitter, TCP, or FTP connection delays; allows network manager to determine overall network performance and diagnose and locate network congestion points or failures

Connectivity

• High-density port connectivity

provides up to 10 interface module slots and up to 90 Fast Ethernet ports

• Multiple WAN and LAN interfaces

provide a traditional link with E3, T3, E1, T1, ADSL, ADSL2, ADSL2+, G.SHDSL, OC-3, POS, ATM, and ISDN/AM backup; deliver highdensity Ethernet access with WAN Fast Ethernet/Gigabit Ethernet, LAN Fast Ethernet, and PoE; offer mobility access with IEEE 802.11b/g/n Wi-Fi and 3G

• Ideal IP telephony solutions

support FXO, FXS, T1, E1, and BRI in various densities; support SIP voice communications to VCX; provide Web browser-based administration, Smart Dial Routing, FXS and FXO 1:1 binding for all ports, Power to Escape to PSTN when IP failures occur, and Enhanced Local MSR Survivability

• Flexible port selection

provides a combination of fiber and copper interface modules, 100/1000BASE-X auto-speed selection, and 10/100/1000BASE-T auto-speed detection plus auto duplex and MDI/MDI-X

• Packet storm protection

protects against broadcast, multicast, or unicast storms with user-defined thresholds

• Loopback

supports internal loopback testing for maintenance purposes and an increase in availability; loopback detection protects against incorrect cabling or network configurations and can be enabled on a per-port or per-VLAN basis for added flexibility

• 3G access support

provides 3G wireless access for primary or backup connectivity via a 3G SIC module certified on various cellular networks; optional carrier 3G USB modems are available

Performance

- Excellent forwarding performance provides forwarding performance from 220 Kpps to 360 Kpps; meets current and future bandwidth-intensive application demands of enterprise businesses
- Powerful encryption capacity
 includes embedded hardware encryption accelerator to improve encryption performance



Overview

• Flexible chassis selection

offers a choice of more than five routers, meeting different requirements on enterprise branches

Resiliency and high availability

• Backup Center

acts as a part of the management and backup function to provide backup for device interfaces; delivers reliability by switching traffic over to a backup interface when the primary one fails

- External redundant power supply provides high reliability
- Virtual Router Redundancy Protocol (VRRP) allows groups of two routers to dynamically back each other up to create highly available routed environments; supports VRRP load balancing

Layer 2 switching

• Spanning Tree Protocol (STP)

fully supports standard IEEE 802.1D STP, IEEE 802.1w Rapid Spanning Tree Protocol (RSTP) for faster convergence, and IEEE 802.1s Multiple Spanning Tree Protocol (MSTP)

- Internet Group Management Protocol (IGMP) and Multicast Listener Discovery (MLD) protocol snooping effectively control and manage the flooding of multicast packets in a Layer 2 network
- Port mirroring

duplicates port traffic (ingress and egress) to a local or remote monitoring port

• VLANs

support up to 4,094 port or IEEE 802.1Q-based VLANs

• **sFlow** allows traffic sampling

Layer 3 services

• Address Resolution Protocol (ARP)

determines the MAC address of another IP host in the same subnet; supports static ARPs; gratuitous ARP allows detection of duplicate IP addresses; proxy ARP allows normal ARP operation between subnets or when subnets are separated by a Layer 2 network

- User Datagram Protocol (UDP) helper redirects UDP broadcasts to specific IP subnets to prevent server spoofing
- Dynamic Host Configuration Protocol (DHCP) simplifies the management of large IP networks and supports client and server; DHCP Relay enables DHCP operation across subnets

Layer 3 routing

• Static IPv4 routing

provides simple manually configured IPv4 routing

- Routing Information Protocol (RIP)
 uses a distance vector algorithm with UDP packets for route determination; supports RIPv1 and RIPv2 routing; includes loop
 protection
- Border Gateway Protocol 4 (BGP-4)

delivers an implementation of the Exterior Gateway Protocol (EGP) utilizing path vectors; uses TCP for enhanced reliability for the route discovery process; reduces bandwidth consumption by advertising only incremental updates; supports extensive



Overview

policies for increased flexibility; scales to very large networks

• Open Shortest Path First (OSPF)

delivers faster convergence; uses this link-state routing Interior Gateway Protocol (IGP), which supports ECMP, NSSA, and MD5 authentication for increased security and graceful restart for faster failure recovery

- Intermediate system to intermediate system (IS-IS)
 uses a path vector Interior Gateway Protocol (IGP), which is defined by the ISO organization for IS-IS routing and extended by
 IETF RFC 1195 to operate in both TCP/IP and the OSI reference model (Integrated IS-IS)
- Static IPv6 routing

provides simple manually configured IPv6 routing

• Dual IP stack

maintains separate stacks for IPv4 and IPv6 to ease the transition from an IPv4-only network to an IPv6-only network design
Routing Information Protocol next generation (RIPng)

- extends RIPv2 to support IPv6 addressing
- OSPFv3

provides OSPF support for IPv6

• BGP+

extends BGP-4 to support Multiprotocol BGP (MBGP), including support for IPv6 addressing

• IS-IS for IPv6

extends IS-IS to support IPv6 addressing

• IPv6 tunneling

allows IPv6 packets to traverse IPv4-only networks by encapsulating the IPv6 packet into a standard IPv4 packet; supports manually configured, 6to4, and Intra-Site Automatic Tunnel Addressing Protocol (ISATAP) tunnels; is an important element for the transition from IPv4 to IPv6

Multiprotocol Label Switching (MPLS)

uses BGP to advertise routes across Label Switched Paths (LSPs), but uses simple labels to forward packets from any Layer 2 or Layer 3 protocol, thus reducing complexity and increasing performance; supports graceful restart for reduced failure impact; supports LSP tunneling and multilevel stacks

Multiprotocol Label Switching (MPLS) Layer 3 VPN

allows Layer 3 VPNs across a provider network; uses MP-BGP to establish private routes for increased security; supports RFC 2547bis multiple autonomous system VPNs for added flexibility; supports IPv6 MPLS VPN

Multiprotocol Label Switching (MPLS) Layer 2 VPN

establishes simple Layer 2 point-to-point VPNs across a provider network using only MPLS Label Distribution Protocol (LDP); requires no routing and therefore decreases complexity, increases performance, and allows VPNs of non-routable protocols; uses no routing information for increased security; supports Circuit Cross Connect (CCC), Static Virtual Circuits (SVCs), Martini draft, and Kompella-draft technologies

• Policy routing

allows custom filters for increased performance and security; supports ACLs, IP prefix, AS paths, community lists, and aggregate policies

Security

• Access control list (ACL)

supports powerful ACLs for both IPv4 and IPv6; ACLs are used for filtering traffic to prevent unauthorized users from accessing the network, or for controlling network traffic to save resources; rules can either deny or permit traffic to be forwarded; rules can be based on a Layer 2 header or a Layer 3 protocol header; rules can be set to operate on specific dates or times

- Terminal Access Controller Access-Control System (TACACS+) is an authentication tool using TCP with encryption of the full authentication request that provides additional security
- Media access control (MAC) authentication provides simple authentication based on a user's MAC address; supports local or RADIUS-based authentication
- Network login



Overview

use standard IEEE 802.1X allowing authentication of multiple users per port

- RADIUS
 - eases security access administration by using a password authentication server
- Network address translation (NAT)

supports one-to-one NAT, many-to-many NAT, and NAT control, enabling NAT-PT to support multiple connections; supports blacklist in NAT/NAT-PT, a limit on the number of connections, session logs, and multi-instances

• Secure Shell (SSHv2)

uses external servers to securely log in to a remote device or securely log in to the router from a remote location; with authentication and encryption, it protects against IP spoofing and plain text password interception; increases the security of SFTP transfers

• Unicast Reverse Path Forwarding (URPF)

allows normal packets to be forwarded correctly, but discards the attaching packet due to lack of reverse path route or incorrect inbound interface; prevents source spoofing and distributed attacks

• IPSec VPN

supports DES, 3DES, and AES 128/192/256 encryption, and MD5 and SHA-1 authentication

• Dynamic Virtual Private Network (DVPN)

collects, maintains, and distributes dynamic public addresses through the VPN Address Management (VAM) protocol, making VPN establishment available between enterprise branches that use dynamic addresses to access the public network; compared to traditional VPN technologies, DVPN technology is more flexible and has richer features, such as NAT traversal of DVPN packets, AAA identity authentication, IPSec protection of data packets, and multiple VPN domains

Convergence

• Internet Group Management Protocol (IGMP)

is used by IP hosts to establish and maintain multicast groups; supports IGMPv1, v2, and v3; utilizes Any-Source Multicast (ASM) or Source-Specific Multicast (SSM) to manage IPv4 multicast networks

- Protocol Independent Multicast (PIM) is used for IPv4 and IPv6 multicast applications; supports PIM Dense Mode (PIM-DM), Sparse Mode (PIM-SM), and Source-Specific Mode (PIM-SSM)
- Multicast Source Discovery Protocol (MSDP) is used for inter-domain multicast applications, allowing multiple PIM-SM domains to interoperate
- Multicast Border Gateway Protocol (MBGP) allows multicast traffic to be forwarded across BGP networks and kept separate from unicast traffic

Integration

• Embedded NetStream

improves traffic distribution using powerful scheduling algorithms, including Layer 4 to 7 services; monitors the health status of servers and firewalls

Embedded VPN firewall

provides enhanced stateful packet inspection and filtering; delivers advanced VPN services with Triple DES (3DES) and Advanced Encryption Standard (AES) encryption at high performance and low latency, Web content filtering, and application prioritization and enhancement

Additional information

• OPEX savings

simplifies and streamlines deployment, management, and training through the use of a common operating system, thereby cutting costs as well as reducing the risk of human errors associated with having to manage multiple operating systems across different platforms and network layers

• High reliability



Overview

provides a state-of-the-art unified code base

• Faster time to market

allows new and custom features to be brought rapidly to market through engineering efficiencies, delivering better initial and ongoing stability

• Green initiative support provides support for RoHS and WEEE regulations

Product architecture

• Ideal multiservice platform

provides a WAN router, Ethernet switch, wireless LAN, 3G WAN, firewall, VPN, and SIP/voice gateway all in one box

High-density voice interfaces

provide flexible analog and digital voice interface options for easy integration within a wide range of deployments

- Embedded service modules for security and voice embedded voice co-processing modules (VCPMs) and voice processing modules (VPMs) accommodate digital signal processor (DSP) modules for voice packet processing; embedded hardware encryption modules, Standard Network Data Encryption (SNDE) cards, and Advanced Network Data Encryption (ANDE) cards do not occupy I/O slots
- Open Application Platform (OAP) and virtualization

are available on HP MSR Open Architecture Platform (OAP) Module with VMware vSphere; offer an industry-leading virtualization platform that integrates third-party applications with the MSR series routers; provides application and services flexibility; delivers the potential functionality of multiple devices, creating capital and operational expense savings and lasting investment protection

• USB interface

uses USB memory disk to download and upload configuration files; supports an external USB 3G modem for a 3G WAN uplink

• Flexible modular design

includes multiple types of modules that meet different requirements, such as Smart Interface Cards (SICs), which are small and cost-effective modules; Multi-functional Interface Modules (MIMs), which are more high-density and affordable modules; Flexible Interface Cards (FICs), which provide high reliability and are hot-swappable; and double-width modules, which provide high density

• SIP trunk

the SIP trunk link can carry multiple concurrent calls, and the carrier authenticates only the link, rather than carrying each SIP call on this link

Warranty and support

• 1-year Warranty

with advance replacement and 10-calendar-day delivery (available in most countries)

• Electronic and telephone support

limited electronic and business-hours telephone support is available from HP for the entire warranty period; to reach our support centers, refer to www.hp.com/networking/contact-support; for details on the duration of support provided with your product purchase, refer to www.hp.com/networking/contact-support; for details on the duration of support provided with your product purchase, refer to www.hp.com/networking/contact-support; for details on the duration of support provided with your product purchase, refer to www.hp.com/networking/warrantysummary

• Software releases

to find software for your product, refer to: www.hp.com/networking/support; for details on the software releases available with your product purchase, refer to: www.hp.com/networking/warrantysummary



Configuration

Build To Order:

BTO is a standalone unit with no integration. BTO products ship standalone are not part of a CTO or Rack-Shippable solution.

Models

Models	
HP MSR30-10 2 FE /2 SIC /1 MIM MS Rtr	JF816A
• 2 autosensing 10/100 WAN ports	See Configuration
• 2 - SIC module slots	Note: 9
• 1 - MIM module slot	
• 1 - HP MSR 256MB SDRAM Included	
• 1 - ESM Slot	
• 0 - VCPM slots	
• 1 - VPM slot	
AC Power Supply included	
HP MSR30-10 DC Router	JG184A
• 2 autosensing 10/100 WAN ports	
• 2 - SIC module slots	
• 1 - MIM module slot	
• 1 - HP MSR 256MB SDRAM Included	
• 1 - ESM Slot	
• 0 - VCPM slots	
• 1 - VPM slot	
DC Power Supply included	
HP MSR30-11E Router	JG182A
• 2 autosensing 10/100 WAN ports	See Configuration
 24 RJ-45 autosensing 10/100 LAN ports 	Note: 9
• 2 - SIC module slots	
• 1 - MIM module slot	
 1 - HP MSR 256MB SDRAM Included 	
• 1 - ESM Slots	
• 0 - VCPM slot	
• 0 - VPM slots	
AC Power Supply included	
HP MSR30-11F Router	JG183A
• 2 autosensing 10/100 WAN ports	See Configuration
 24 RJ-45 autosensing 10/100 LAN ports 	Note: 9
• 2 - SIC module slots	
• 1 - MIM module slot	
 1 - HP MSR 256MB SDRAM Included 	
• 1 - ESM Slots	
• 0 - VCPM slot	
• 0 - VPM slots	
AC Power Supply included	
HP MSR30-16 Router	JF233A
• 2 autosensing 10/100 WAN ports	See Configuration
• 4 - SIC module slots	Note: 9
• 1 - MIM module slot	
• 1 - HP MSR 256MB SDRAM Included	
D. FOM CLUB	

• 2 - ESM Slots

Configuration

- 1 VCPM slot
- 2 VPM slots
- AC Power Supply included

HP MSR30-16 PoE Router

- 2 autosensing 10/100 WAN ports
- 4 SIC module slots
- 1 MIM module slot
- 1 HP MSR 256MB SDRAM Included
- 2 ESM Slots
- 1 VCPM slot
- 2 VPM slots
- AC Power Supply included
- HP MSR30-20 Router
 - 2 autosensing 10/100 WAN ports
 - 4 SIC module slots
 - 2 MIM module slots
 - 1 512MB HP MSR 512MB SDRAM Included
 - 1 256MB HP X600 256M Compact Flash Card Included
 - 2 ESM Slots
 - 1 VCPM slot
 - 2 VPM slots
 - AC Power Supply included

HP MSR30-20 PoE Router

- 2 autosensing 10/100 WAN ports
- 4 SIC module slots
- 2 MIM module slots
- 1 512MB HP MSR 512MB SDRAM Included
- 1 256MB HP X600 256M Compact Flash Card Included
- 2 ESM Slot
- 1 VCPM slot
- 2 VPM slot
- AC Power Supply included

HP MSR30-20 DC Router

- 2 autosensing 10/100/1000 ports
- 4 SIC module slots
- 2 MIM module slots
- 1 512MB HP MSR 512MB SDRAM Included
- 1 256MB HP X600 256M Compact Flash Card Included
- 2 ESM Slots
- 1 VCPM slot
- 2 VPM slot
- DC Power Supply included

HP MSR30-40 Router

- 2 -1000BASE-T ports
- 4 SIC module slots
- 4 MIM module slots
- min=0 \ max=2 SFP Transceivers
- 1 512MB HP MSR 512MB SDRAM Included
- 1 256MB HP X600 256M Compact Flash Card Included
- 2 fixed Gigabit Ethernet SFP ports



JF284A

JF234A See Configuration

Note: 1

See Configuration Note: 1,9

JF802A See Configuration Note: 1,9

JF235A See Configuration Note: 1

JF229A See Configuration Note: 1,9

Configuration

- 2 ESM Slots
- 1 VCPM slot
- 3 VPM slot
- AC Power Supply included

HP MSR30-40 PoE Router

- 2-1000BASE-T ports
- 4 SIC module slots
- 4 MIM module slots
- min=0 \ max=2 SFP Transceivers
- 1 512MB HP MSR 512MB SDRAM Included
- 1 256MB HP X600 256M Compact Flash Card Included
- 2 fixed Gigabit Ethernet SFP ports
- 2 ESM Slots
- 1 VCPM slot
- 3 VPM slots
- AC Power Supply included

HP MSR30-40 DC Router

- 2-1000BASE-T ports
- 4 SIC module slots
- 4 MIM module slots
- min=0 \ max=2 SFP Transceivers
- 1 512MB HP MSR 512MB SDRAM Included
- 1 256MB HP X600 256M Compact Flash Card Included
- 2 fixed Gigabit Ethernet SFP ports
- 2 ESM Slots
- 1 VCPM slot
- 3 VPM slots
- DC Power Supply included

HP MSR30-60 Router

- 2-1000BASE-T ports
- 4 SIC module slots
- 6 MIM module slots
- min=0 \ max=2 SFP Transceivers
- 1 512MB HP MSR 512MB SDRAM Included
- 1 256MB HP X600 256M Compact Flash Card Included
- 2 fixed Gigabit Ethernet SFP ports
- 2 ESM Slots
- 1 VCPM slot
- 3 VPM slots
- AC Power Supply included

HP MSR30-60 PoE Router

- 2 -1000BASE-T ports
- 4 SIC module slots
- 6 MIM module slots
- min=0 \ max=2 SFP Transceivers
- 1 512MB HP MSR 512MB SDRAM Included
- 1 256MB HP X600 256M Compact Flash Card Included
- 2 fixed Gigabit Ethernet SFP ports
- 2 ESM Slots
- 1 VCPM slot



JF803A See Configuration Note: 1,9

JF287A See Configuration Note: 1

JF230A See Configuration Note: 1,9

JF804A See Configuration Note: 1,9

Configuration

HP MSR30-60 I 2 -1000 4 - SIC m 6 - MIM n min=0 \ 1 - 512M 1 - 256M 2 - fixed 2 - ESM 9 1 - VCPM 3 - VPM 9	er Supply included DC Router BASE-T ports nodule slots module slots max=2 SFP Transceivers 4B HP MSR 512MB SDRAM Included 4B HP X600 256M Compact Flash Card Included I Gigabit Ethernet SFP ports Slots 4 slot	JF801A See Configuration Note: 1
Configuration F	Rules:	
Note 1	The following Transceivers install into this Router:	
	HP X120 1G SFP LC SX Transceiver	JD118B
	HP X120 1G SFP LC LX Transceiver	JD119B
	HP X125 1G SFP LC LH40 1310nm Transceiver	JD061A

Note 9

Configuration Information - Factory Integrated Models - CTO

HP X120 1G SFP LC LH40 1550nm Transceiver

Localization required. (See Localization Menu)

HP X125 1G SFP LC LH70 Transceiver

HP MSR30-10 2 FE /2 SIC /1 MIM MS Rtr 2 autosensing 10/100 WAN ports 2 - SIC module slots 1 - MIM module slot 1 - HP MSR 256MB SDRAM Included 1 - ESM Slot 0 - VCPM slots 1 - VPM slot AC Power Supply included	JF816A See Configuration Note: 2,9,11
HP MSR30-11E Router 2 autosensing 10/100 WAN ports 24 RJ-45 autosensing 10/100 LAN ports 2 - SIC module slots 1 - MIM module slot 1 - HP MSR 256MB SDRAM Included 1 - ESM Slots 0 - VCPM slot 0 - VPM slots	JG182A See Configuration Note: 2,9,11
 AC Power Supply included HP MSR30-11F Router 2 autosensing 10/100 WAN ports 24 RJ-45 autosensing 10/100 LAN ports 	JG183A See Configuration Note: 2,9,11

JD062A

JD063B

Configuration

- 2 SIC module slots
- 1 MIM module slot
- 1 HP MSR 256MB SDRAM Included
- 1 ESM Slots
- 0 VCPM slot
- 0 VPM slots
- AC Power Supply included
- HP MSR30-16 Router
 - 2 autosensing 10/100 WAN ports
 - 4 SIC module slots
 - 1 MIM module slot
 - 1 HP MSR 256MB SDRAM Included
 - 2 ESM Slots
 - 1 VCPM slot
 - 2 VPM slots
 - AC Power Supply included

HP MSR30-20 Router

- 2 autosensing 10/100 WAN ports
- 4 SIC module slots
- 2 MIM module slots
- 1 512MB HP MSR 512MB SDRAM Included
- 1 256MB HP X600 256M Compact Flash Card Included
- 2 ESM Slots
- 1 VCPM slot
- 2 VPM slots
- AC Power Supply included

HP MSR30-20 DC Router

- 2 autosensing 10/100 WAN ports
- 4 SIC module slots
- 2 MIM module slots
- 1 512MB HP MSR 512MB SDRAM Included
- 1 256MB HP X600 256M Compact Flash Card Included
- 2 ESM Slots
- 1 VCPM slot
- 2 VPM slot
- DC Power Supply included

HP MSR30-40 Router

- 2-1000BASE-T ports
- 4 SIC module slots
- 4 MIM module slots
- min=0 \ max=2 SFP Transceivers
- 1 512MB HP MSR 512MB SDRAM Included
- 1 256MB HP X600 256M Compact Flash Card Included
- 2 fixed Gigabit Ethernet SFP ports
- 2 ESM Slots
- 1 VCPM slot
- 3 VPM slot
- AC Power Supply included

HP MSR30-60 Router

• 2-1000BASE-T ports

JF233A See Configuration Note: 2,9,11

JF284A See Configuration Note: 2,9,11

JF235A See Configuration Note: 1,2,11

JF229A See Configuration Note: 1,2,9,11

JF230A See Configuration



Configuration

Configuration		
 4 - SIC module slots 6 - MIM module slots min=0 \ max=2 SFP Transceivers 		
• 1 - 512MB	HP MSR 512MB SDRAM Included	
• 1 - 256MB	HP X600 256M Compact Flash Card Included	
	gabit Ethernet SFP ports	
 2 - ESM Slo 	-	
 1 - VCPM sl 		
 3 - VPM slo 		
AC Power Supply included		
Note 1	HP X120 1G SFP LC SX Transceiver	JD118B
	HP X120 1G SFP LC LX Transceiver	JD119B
	HP X125 1G SFP LC LH40 1310nm Transceiver	JD061A
	HP X120 1G SFP LC LH40 1550nm Transceiver	JD062A
	HP X125 1G SFP LC LH70 Transceiver	JD063B
Note 2	If this Switch is selected integrated to the CTO Switch Solution, Then a Minimum of 1 factory in must be ordered and integrated to CTO chassis. See Menu below, option must have a #0D1 to b CTO Chassis.	-
Note 9	Localization required. (See Localization Menu)	
Note 10	This HPN CTO switch cannot be factory racked. (Future Release)	
Note 11	If the Router Chassis is to be Box Level Factory Integrated (CTO), Then the #0D1 is required on a and integrated to the JG500A - HP MSR CTO Enablement. (Min 1/Max 1 Router per SSP)	the Router Chassis

Enter the following menu selections as integrated to the CTO Model X server above if order is factory built.

Modules

SIC Modules	s JF816A, JG184A, JG182A, and JG183A Only System (std 0 // max 2) User Selection (min 0 // max 2) per enclosu JF233A, JF284A, JF229A, JF230A, JF235A, JF287A, JF801A, JF234A, JF802A, JF803A, and JF804A Only	
	HP MSR 4-port 10/100 SIC Module	JD573B
	HP MSR 9-port 10/100 DSIC Module	See Configuration Note: 14, 16, 19 JD574B
		See Configuration Note: 2, 3, 15, 19, 20
	HP A-MSR 4-port 10/100Base-T PoE Switch SIC Module	JD620A
		See Configuration Note: 3, 15, 19, 20
	HP A-MSR 9-port 10/100Base-T PoE Switch DSIC Module	JD621A
		See Configuration Note: 2, 3, 15, 19, 20
	HP MSR 1-port 10/100 SIC Module	JD545B
		See Configuration Note: 3, 16, 19
	HP 1-port 100Mbt SFP SIC Router Module	JF280A



 min=0 \ max=1 SFP Transceivers 	See Configuration
	Note: 4, 14, 16, 19
HP MSR 1-port 10/100/1000 SIC Module	JD572A
 min=0 \ max=1 SFP Transceivers 	See Configuration
	Note: 5, 14, 16, 19
HP MSR 2-port FXO SIC Module	JD558A
HP MSR 1-port FXO SIC Module	JD559A
HP MSR 2-port FXS SIC Module	JD560A
HP MSR 1-port FXS SIC Module	JD561A
HP MSR 1-port E1-Voice SIC Module	JD575A
 min=0 \ max=1 E1 Cable 	See Configuration
	Note: 6, 11, 14, 15
HP MSR 1-port T1-Voice SIC Module	JD576A
 min=0 \ max=1 E1 Cable 	See Configuration
	Note: 7, 14, 15
HP 2p ISDN-S/T Voice Interface SIC Mod	JF821A
	See Configuration
	Note: 3, 16
HP MSR 2FXS + 1FXO Voice Intfc SIC Mod	JD632A
	See Configuration
	Note: 3
HP MSR 1-port Fractional E1 SIC Module	JD634B
min=0 \ max=1 E1 Cable	See Configuration
	Note: 3, 6
HP MSR 1-port Fractional SIC Module	JD538A
min=0 \ max=1 E1 Cable	See Configuration
	Note: 3, 7, 16, 21
HP MSR 2-port Fractional E1 SIC Module	JF842A
min=0 \ max=1 2E1 Cable	See Configuration
	Note: 3, 10, 21
HP MSR 1-port Enhanced Serial SIC Mod	JD557A
 min=0 \ max=1 Serial Port Cable 	See Configuration
	Note: 3, 8
HP A-MSR 1-port ADSL over POTS SIC Module	JD537A
•	See Configuration
	Note: 14, 16, 19
HP MSR 1-port ISDN-S/T SIC Module	JD571A
	See Configuration
	Note: 3, 16
HP A-MSR 8-port Async Serial SIC Module	JF281A
 Must select 1 8AS Communication Cable (min=1 \ max=1 cable) 	See Configuration
	Note: 3, 9
HP 802.11b/g/n Wireless AP SIC Module	JF819A
	See Configuration
	Note: 14, 16, 19,
	20
HP MSR 802.11b/g/n Wless AP SIC Mod (NA)	JG211A



	See Configuration Note: 14, 16, 19, 20
HP MSR 1p 8-wire G.SHDSL (RJ45) DSIC Mod	JG191A
	See Configuration Note: 2, 3, 15
HP MSR 1-port ADSL over ISDN SIC Module	JG056B
	See Configuration Note: 14, 16, 19
HP MSR 16-port Async Serial SIC Module	JG186A
 Must select 4 HP X260 mini D-28/4-RJ45 0.3m Rtr Cables (min=4 \ max=4 cables) 	See Configuration Note: 3, 10
HP A-MSR 4-port FXS/1-port FXO DSIC Mod	JG189A
	See Configuration Note: 2, 3, 15
HP A-MSR HSPA/WCDMA SIC Module	JG187A
	See Configuration Note: 14, 16, 19, 20
HP MSR 1-port E1/CE1/PRI SIC Module	JF253B
	See Configuration Note: 14, 16
Configuration Rules	
Note 2 This Module takes up two slots.	

configuration	hates		
Note 2	This Module takes up two slots.		
Note 3	These Modules are NOT supported on the following routers:		
	HP MSR30-10 2 FE /2 SIC /1 MIM MS Rtr	JF816A	
	HP MSR30-10 DC Router	JG184A	
Note 4 The following Transceivers install into this Module: (Use #0D1 if ro - if applicable))	
	HP X110 100M SFP LC LH40 Transceiver	JD090A	
	HP X110 100M SFP LC LH80 Transceiver	JD091A	
	HP X110 100M SFP LC FX Transceiver	JD102B	
	HP X110 100M SFP LC LX Transceiver	JD120B	
Note 5The following Transceivers install into this Module: (Use #0D1 if re - if applicable))	
	HP X125 1G SFP LC LH70 Transceiver	JD063B	
	HP X120 1G SFP LC LH40 1550nm Transceiver	JD062A	
	HP X125 1G SFP LC LH40 1310nm Transceiver	JD061A	
	HP X120 1G SFP LC BX 10-U Transceiver	JD098B	
	HP X120 1G SFP LC BX 10-D Transceiver	JD099B	
	HP X120 1G SFP LC LH100 Transceiver	JD103A	
	HP X120 1G SFP LC SX Transceiver	JD118B	
	HP X120 1G SFP LC LX Transceiver	JD119B	
Note 6	The following E1 Cables install into this Module:		



		HP X260 E1 (2) BNC 75 ohm 3m Rtr Cable	JD175A
		HP X260 E1 BNC 20m Router Cable	JD514A
		HP X260 E1/2 BNC 75 ohm 40m Router Cable	JD516A
	Note 7	The following T1 Cables install into this Module:	
		T1 Cable RJ45/RJ45-3m	JD518A
	Note 8	The following Cables install into this Module:	
		V.24 Serial Port Cable, DTE, 3m	JD519A
		V.24 Serial Port Cable, DCE, 3m	JD521A
		V.35 Serial Port Cable, DTE, 3m	JD523A
		V.35 Serial Port Cable, DCE, 3m	JD525A
		X.21 Serial Port Cable, DTE, 3m	JD527A
		X.21 Serial Port Cable, DCE, 3m	JD529A
		RS449 Serial Port Cable, DTE, 3m	JF825A
		RS449 Serial Port Cable, DCE, 3m	JF826A
		RS530 Serial Port Cable, DTE, 3m	JF827A
		RS530 Serial Port Cable, DCE, 3m	JF828A
	Note 9	If this module is selected Then 1 JD642A - HP X260 SIC-8AS RJ45 0.28m Router Cable is required.	
	Note 10	If this module is selected Then 4 - JG263A HP X260 mini D-28/4-RJ45 0.3m l	Rtr
		Cable are required to be on the same order.	
	Note 11	The following E1 Cables install into this Module:	
		HP X260 E1 RJ45 3m Router Cable	JD509A
		HP X260 E1 RJ45 20m Router Cable	JD517A
	Note 12	The following 2E1 Cables install into this Module:	
		HP X260 2E1 BNC 3m Router Cable	JD643A
	Note 14	If these Modules are added to the following routers Then the Module Max =	1:
		HP MSR30-10 2 FE /2 SIC /1 MIM MS Rtr	JF816A
		HP MSR30-10 DC Router	JG184A
	Note 15	These Modules are NOT supported on the following routers:	
		HP MSR30-11 Router	JF800A
		HP MSR30-11E Router	JG182A
		HP MSR30-11F Router	JG183A
	Note 16	If these Modules are added to the following routers Then the Module Max =	
		HP MSR30-11 Router	JF800A
		HP MSR30-11E Router	JG182A
		HP MSR30-11F Router	JG183A
	Note 19	If this module is selected in the JF233A, JF284A, JF229A, JF230A, Then the Module Max = 2.	50105/1
	Note 21	If this module is selected in the JG182A, JG183A, Then the Module Max = 1.	
MIM Modules	JF284A, JF23 JF229A, JF28	34A, JG182A, JG183A, JF233A, JF234A, System (std 0 // max 1) User Selection (r 35A, JF802A System (std 0 // max 2) User Selection (min 0 // max 2) 37A, JF803A System (std 0 // max 4) User Selection (min 0 // max 4) 11A, and JF804A System (std 0 // max 6) User Selection (min 0 // max 6)	nin 0 // max 1)
	HP MSK 2-DO	rt 10/100 MIM Module	JD613A



Configuration

HP MSR 4-port 10/100BASE-TX Module	JD551A
HP MSR 2-port Gig-T MIM Module	JD548A
HP MSR 24-port 10/100 DMIM Module	JD564A
 min=0 \ max=2 SFP Transceivers 	See Configuration
	Note: 2, 3, 4, 5, 13
HP MSR 16-port 10/100 XMIM Module	JF279A
	See Configuration Note: 1
HP MSR 24-port 10/100 XMIM Module	JF276A
	See Configuration Note: 1
HP MSR 16-port 10/100 PoE MIM Module	JD618A
HP MSR 24-port 10/100 PoE DMIM Module	JD619A
 min=0 \ max=2 SFP Transceivers 	See Configuration
	Note: 2, 3, 4, 5, 13
HP MSR 2-port Enhanced Serial MIM Mod	JD540A
 min=0 \ max=2 Serial Port Cable 	See Configuration
	Note: 6
HP MSR 4-port Enhanced Serial MIM Module	JD541A
 min=0 \ max=4 Serial Port Cable 	See Configuration Note: 6
HP MSR 8p Sync/Async Interface Enh Mod	JD552A
 min=0 \ max=8 Serial Port Cable 	See Configuration Note: 6
HP MSR 8p Async Serial Intrfc MIM Module	JF840A
 min=0 \ max=8 AUX Cables 	See Configuration Note: 7
HP MSR 2-port FXO MIM Module	JD543A
HP MSR 4-port FXO MIM Module	JD542A
HP MSR 4-port FXS MIM Module	JD553A
HP MSR 1-port E1 Voice MIM Module	JD565A
 min=0 \ max=1 E1 Cable 	See Configuration
	Note: 14
HP MSR 1-port T1 Voice MIM Module	JD566A
 min=0 \ max=1 E1 Cable 	See Configuration
	Note: 8
HP MSR 2-port E1-Voice MIM Module	JD567A
 min=0 \ max=2 E1 Cable 	See Configuration
	Note: 14
HP MSR 2-port T1 Voice MIM Module	JD568A
 min=0 \ max=2 E1 Cable 	See Configuration Note: 8
HP 16p FXS Voice Interface MIM Module	JF822A
HP 4p ISDN BRI S/T Voice Intrfc MIM Mod	JF837A
HP MSR 4-port Voice E and M MIM Module	JD539A



HP MSR 2-port CE1/PRI MIM Module

JD544A

• min=0) \ max=2 E1 Cable	See Configuration Note: 14
HP MSR 2-DO	ort FT1/CT1 PRI MIM Module	JD549A
-) \ max=2 T1 Cable	See Configuration
		Note: 8
	ort CE1/PRI MIM Module	JD550A
• min=0) \ max=4 E1 Cable	See Configuration Note: 14
HP MSR 8-po	ort E1/CE1/PRI (75ohm) MIM Mod	JD563A
• min=1	\Max=1 8-port E1 Cable	See Configuration Note: 9
HP A-MSR 8-	port E1/Fractional E1 (75ohm) MIM Module	JF255A
• min=1	\Max=1 8-port E1 Cable	See Configuration Note: 9
HP MSR 1-pc	ort FT3/CT3 MIM Module	JD628A
• min=0) \ max=2 E3/T3 Cable	See Configuration
		Note: 11
•	ort FE3/CE3 MIM Module	JD630A
• min=0) \ max=2 E3/T3 Cable	See Configuration Note: 11
HP MSR 1-po	ort OC-3 ATM MIM Module	JD624A
• min=0) \ max=1 SFP Modules	See Configuration Note: 12
HP MSR 1-pc	ort OC-3c/STM-1c POS MIM Mod	JG193A
• min=0) \ max=1 SFP Modules	See Configuration Note: 12
HP A-MSR 8-	p E1 IMA (75ohm) MIM Module	JD555B
• min=1	\Max=1 8-port E1 Cable	See Configuration Note: 9
HP A-MSR 4-	port E1/Fractional E1 MIM Mod	JF257B
• min=0) \ max=4 E1 Cable	See Configuration Note: 14
HP A-MSR 4-	port T1/Fractional T1 MIM Mod	JF254B
• min=0) \ max=4 E1 Cable	See Configuration Note: 8
HP MSR OAP	MIM Mod w/VMware vSphere	JG532A
HP MSR SSB	Com MIM Mod pwrby Msft Lync	JG587A
		See Configuration Note: 15, 16, 17
HP MSR MSB	Com MIM Mod pwrby Msft Lync	JG588A
		See Configuration Note: 15, 16
Configuratio	on Rules	, -
Note 1	These Modules are ONLY supported on the following routers:	
	HP MSR30-10 2 FE /2 SIC /1 MIM MS Rtr	JF816A
	HP MSR30-10 DC Router	JG184A
Note 2	HP A-MSR30-40 Router	JF229A



Configuration

HP A-MSR30-40 DC Router **JF287A** HP A-MSR30-40 PoE Router JF803A HP A-MSR30-60 Router JF230A HP A-MSR30-60 DC Router **JF801A** HP A-MSR30-60 PoE Router JF804A Note 3 If these Modules are installed on the following routers Then the Max =2: HP MSR30-40 Router **JF229A** HP MSR30-40 DC Router **JF287A** HP MSR30-40 PoE Router JF803A Note 4 If these Modules are installed on the following routers Then the Max =3: HP MSR30-60 Router JF230A HP MSR30-60 DC Router **JF801A** HP MSR30-60 PoE Router JF804A Note 5 This Module takes up two slots. Note 6 The following Cables install into this Module: V.24 Serial Port Cable, DTE, 3m JD519A V.24 Serial Port Cable, DCE, 3m JD521A V.35 Serial Port Cable, DTE, 3m JD523A V.35 Serial Port Cable, DCE, 3m JD525A X.21 Serial Port Cable, DTE, 3m JD527A X.21 Serial Port Cable, DCE, 3m JD529A JF825A RS449 Serial Port Cable, DTE, 3m RS449 Serial Port Cable, DCE, 3m JF826A RS530 Serial Port Cable, DTE, 3m JF827A RS530 Serial Port Cable, DCE, 3m **JF828A** Note 7 The following AUX Cables and Transit Cables install into this Module: Aux Cable-3m (D25 Male) JD508A Single Cable, Transit Plug, D25F, MP8(S)-? JD636A Single Cable, Transit Cable, 0.5m (RJ45) JD641A Note 8 The following T1 Cable and Connector install into this Module: T1 Cable RJ45/RJ45-3m JD518A Note 9 The following Cable install into this Module: 8-port E1 Cable, 16 BNC, 3m, 75ohm JD512A The following Cable install into this Module: 8-port T1 Cable, 8 RJ45, 3m JD639A Note 10 The following Cable install into this Module: 8-port T1 Cable, 8 RJ45, 3m JD639A The following E3/T3 Cable and Connector install into this Module: Note 11 HP X260 E3-30 E3/T3 Router Cable JD533A HP X260 T3/E3 Router Cable JD531A Note 12 The following Transceivers install into this Module: (Use #0D1 if router is CTO) - if applicable HP X110 100M SFP LC LH80 Transceiver **JD091A** HP X110 100M SFP LC FX Transceiver JD102B HP X110 100M SFP LC LX Transceiver JD120B



Configuration

	Note 13 The following Transceivers install into this Module: (Use #0D1 if router is CTO) - if applicable		
		HP X125 1G SFP LC LH70 Transceiver	JD063B
		HP X120 1G SFP LC LH40 1550nm Transceiver	JD062A
		HP X125 1G SFP LC LH40 1310nm Transceiver	JD061A
		HP X120 1G SFP LC BX 10-U Transceiver	JD098B
		HP X120 1G SFP LC BX 10-D Transceiver	JD099B
		HP X120 1G SFP LC LH100 Transceiver	JD103A
		HP X120 1G SFP LC SX Transceiver	JD118B
		HP X120 1G SFP LC LX Transceiver	JD119B
	Note 14	The following E1 Cables install into this Module:	
		HP X260 E1 (2) BNC 75 ohm 3m Rtr Cable	JD175A
		HP X260 E1 BNC 20m Router Cable	JD514A
		HP X260 E1/2 BNC 75 ohm 40m Router Cable	JD516A
		HP X260 E1 RJ45 3m Router Cable	JD509A
		HP X260 E1 RJ45 20m Router Cable	JD517A
	Note 15	These Modules are ONLY supported on the following routers:	
		System (std 0 // max 1) User Selection (min 0 // max 1)	
		HP MSR30-16 Router	JF233A
		HP MSR30-16 PoE Router	JF234A
	Note 16	These Modules are ONLY supported on the following routers: System (std 0 // max 2) User Selection (min 0 // max 2)	
		HP MSR30-20 Router	JF284A
		HP MSR30-20 PoE Router	JF802A
		HP MSR30-20 DC Router	JF235A
		HP MSR30-40 Router	JF229A
		HP MSR30-40 PoE Router	JF803A
		HP MSR30-40 DC Router	JF287A
		HP MSR30-60 Router	JF230A
		HP MSR30-60 PoE Router	JF804A
		HP MSR30-60 DC Router	JF801A
	Note 17	These Modules are ONLY supported on the following routers: System (std 0 // max 1) User Selection (min 0 // max 1)	
		HP MSR30-10 2 FE/2 SIC/1 MIM MS Rtr	JF816A
		HP MSR30-10 DC Router	JG184A
		HP MSR30-11E Router	JG182A
		HP MSR30-11F Router	JG183A
ESM Modules		84A, JG182A, and JG183A Only System (std 0 // max 1) User Selection (mi ers Only System (std 0 // max 4) User Selection (min 0 // max 2) per enclo	-
	HP MSR Encry	yption Accelerator Adv Mod	JD608A
	HP MSR Std E	ncryption Accelerator Mod	JD609A
Voice Co-	JF816A, JG18	84A, JG182A, and JG183A Only - Not Supported	
Processing Modules		34A, JF284A, JF802A, JF235A, JF229A, JF803A, JF287A, JF230A, JF804A, J er Selection (min 0 // max 1) per enclosure	F801A Only - System (std O
	HP MSR Voice	e Co-processor Module	JD610A



Configuration

Voice Processin	g JF816A and JG184A Only - System (std 0 // max 1) User Selection (min 0 // ma	x 1) per enclosure		
Modules	JG182A, and JG183A Only - Not Supported JF233A, JF234A, JF284A, JF235A, and JF802A System (std 0 // max 2) User Selection (min 0 // max 2) per			
	enclosure	-		
	JF229A, JF230A, JF287A, JF801A, JF234A, JF803A, JF801A, and JF804A System	n (std 0 // max 3) User Selection		
	(min 0 // max 3) per enclosure			
	HP MSR 32-channel Voice Processor Module	JD598A		
	HP MSR 24-channel Voice Processor Module	JD599A		
	HP MSR 16-channel Voice Processor Module	JD600A		
	HP MSR 8-channel Voice Processor Module	JD601A		
Transceive	rs			
	HP X115 100M SFP LC FX Transceiver	JD102B		
	HP X110 100M SFP LC LX Transceiver	JD120B		
	HP X110 100M SFP LC LH80 Transceiver	JD091A		
	HP X120 1G SFP LC SX Transceiver	JD118B		
	HP X120 1G SFP LC LX Transceiver	JD119B		
	HP X120 1G SFP LC LH40 1550nm XCVR	JD062A		
	HP X110 100M SFP LC LH40 Transceiver	JD090A		
	HP X125 1G SFP LC LH40 1310nm XCVR	JD061A		
	HP X125 1G SFP LC LH70 Transceiver	JD063B		
	HP X120 1G SFP LC BX 10-D Transceiver	JD099B		
	HP X120 1G SFP LC BX 10-U Transceiver	JD098B		
Cables				
	HP X260 mini D-28/4-RJ45 0.3m Rtr Cable	JG263A		
	HP X200 V.24 DTE 3m Serial Port Cable	JD519A		
	HP X200 V.24 DCE 3m Serial Port Cable	JD521A		
	HP X200 V.35 DTE 3m Serial Port Cable	JD523A		
	HP X200 V.35 DCE 3m Serial Port Cable	JD525A		
	HP X200 X.21 DTE 3m Serial Port Cable	JD527A		
	HP X200 X.21 DCE 3m Serial Port Cable	JD529A		
	HP X260 RS449 3m DTE Serial Port Cable	JF825A		
	HP X260 RS449 3m DCE Serial Port Cable	JF826A		
	HP X260 RS530 3m DTE Serial Port Cable	JF827A		
	HP X260 RS530 3m DCE Serial Port Cable	JF828A		
	HP X260 Auxiliary Router Cable	JD508A		
	HP X260 E1 RJ45 3m Router Cable	JD509A		
	HP X260 E1 RJ45 20m Router Cable	JD517A		
	HP X260 E1 (2) BNC 75 ohm 3m Rtr Cable	JD175A		
	HP X260 E1 BNC 20m Router Cable	JD514A		
	HP X260 E1/2 BNC 75 ohm 40m Router Cable	JD516A		
	HP X260 E1 RJ45 BNC 75-120 ohm Conversion Router Cable	JD511A		
	HP X260 2E1 BNC 3m Router Cable	JD643A		



HP X260 T1 Router Cable

JD518A

			IDEDEA
		Voice Router Cable 'E3 Router Cable	JD535A
	-	JD531A	
	HP X260 E3-	JD533A JD638A	
	HP X260 E1 HP X260 8E ²	JD658A JD512A	
		JD642A	
		-8AS RJ45 0.28m Router Cable	JD642A JD636A
		nsit Plug D25F MP8(S) Single Cable nsit Cable RJ45 0.5m Single Cable	JD636A JD641A
		I RJ45 3m Router Cable	
		I RJ45 3m Router Cable	JD639A
	HP X200 81	RJ45 SIII ROULEI CADLE	JD639A
Remarks	The followin	g cable is used for RJ45 BNC Conversion:	
	HP X260 E1	RJ45 BNC 75-120 ohm Conversion Router Cable	JD511A
	The followin	g Connector is used to extend E1/T1 Cables:	
	HP X500 T1/	'E1 Voice RJ45 Interface Connector	JD535A
	_		
Router Spec	-		
System (std 1 // 1	max <mark>2) U</mark> ser Se	lection (min 0 // max 1)	
SDRAM	HP MSR 256	MB SDRAM	JD647A
	HP MSR 512	MB SDRAM	JD648A
Configuration Ru	les		
These Memory M	odules are sur	ported on the following routers only:	
	Note 1	HP A-MSR30-20 Router	JF284A
		HP A-MSR30-40 Router	JF229A
		HP A-MSR30-60 Router	JF230A
		HP A-MSR30-20 DC Router	JF235A
		HP A-MSR30-40 DC Router	JF287A
		HP A-MSR30-60 DC Router	JF801A
		HP A-MSR30-20 PoE Router	JF802A
		HP A-MSR30-40 PoE Router	JF803A
		HP A-MSR30-60 PoE Router	JF804A
Compact Flash	Suctom (ctd	0 // max 1) User Selection (min 0 // max 1)	
cards	-	Compact Flash Card	JC684A
Carus		2M Compact Flash Card	JC685A
		5M Compact Flash Card	JC685A JC686A
Configuration Ru		Sh compact i tash cara	JCOODA
-		n the following routers only:	
mese er eurus u	Note 1	HP A-MSR30-20 Router	JF284A
	note i	HP A-MSR30-40 Router	JF229A
		HP A-MSR30-60 Router	JF230A
		HP A-MSR30-20 DC Router	JF235A
		HP A-MSR30-20 DC Router	JF235A JF287A
		HP A-MSR30-40 DC Router	JF287A JF801A
		HP A-MSR30-16 PoE Router	JF234A



Configuration	า		
		HP A-MSR30-20 PoE Router	JF802A
		HP A-MSR30-40 PoE Router	JF803A
		HP A-MSR30-60 PoE Router	JF804A
External	-	0 // max 1) User Selection (min 0 // max 1)	
Redundant Pow Supplies	er HP RPS 800 I	Redundant Power Supply	JD183A
	Note 1	These power supplies are supported on the following routers only:	
		HP A-MSR30-20 Router	JF284A
		HP A-MSR30-40 Router	JF229A
		HP A-MSR30-60 Router	JF230A
		HP A-MSR30-20 DC Router	JF235A
		HP A-MSR30-40 DC Router	JF287A
		HP A-MSR30-60 DC Router	JF801A
		HP A-MSR30-16 PoE Router	JF234A
		HP A-MSR30-20 PoE Router	JF802A
		HP A-MSR30-40 PoE Router	JF803A
		HP A-MSR30-60 PoE Router	JF804A
	Note 2	Localization required. (See Localization Menu for list.)	
	Note 3	JD637 - HP X290 MSR30 1m RPS Cable is required if power supply is select	ed.

HP X290 MSR30 1m RPS Cable

JD637A



HP MSR30-10 Router (JF8	16A)	
Ports	2 SIC slots 1 MIM slot 2 autosensing 10/100 WAN ports (IEEE 802.3 Type 10BASE-T, IEEE 802.3u Type 100BASE-TX); Duplex: half or full	
Physical characteristics	Dimensions	17.4(w) x 14.17(d) x 1.74(h) in (44.2 x 36 x 4.42 cm) (1U height)
	Weight	10.58 lb (4.8 kg)
Memory and processor	Processor	RISC @ 333 MHz, 256 MB DDR SDRAM, 256 MB flash
Mounting	Mounts in an EIA-standard	
Performance	Throughput	220 Kpps (64-byte packets)
	Routing table size	30000 entries (IPv4), 30000 entries (IPv6)
Environment	Operating temperature	32°F to 104°F (0°C to 40°C)
	Operating relative humidity	5% to 90%, noncondensing
	Nonoperating/Storage temperature	-40°F to 158°F (-40°C to 70°C)
	Nonoperating/Storage relative humidity	5% to 90%, noncondensing
Electrical characteristics	Maximum heat dissipation	113 BTU/hr (119.21 kJ/hr)
	Voltage	100-240 VAC
	Maximum power rating	54 W
	Frequency	50/60 Hz
	Notes	Maximum power rating and maximum heat dissipation are the worst-case theoretical maximum numbers provided for planning the infrastructure with fully loaded PoE (if equipped), 100% traffic, all ports plugged in, and all modules populated.
Safety		D; EN 60825-1 Safety of Laser Products-Part 1; EN 60825-2 Safety of Laser D-1; CAN/CSA-C22.2 No. 60950-1-03; EN 60950-1/A11; FDA 21 CFR Subchapter J
Emissions	EN 55022 Class A ICES-003 Class A ANSI C63.4 2003 ETSI EN 300 386 V1.3.3 AS/NZS CISPR 22 Class A EN 61000-4-2 EN 61000-4-3 EN 61000-4-4 EN 61000-4-5 EN 61000-4-5 EN 61000-3-2:2006 EN 61000-3-2:2006 EN 61000-3-3:1995 +A1:20 EMC Directive 2004/108/Et FCC (CFR 47, Part 15) Class EN 55024:1998+ A1:2001	C A



	EN 61000-4-11:2004 EN 61000-4-8:2001
Telecom	FCC part 68
Management	IMC - Intelligent Management Center; command-line interface; Web browser; SNMP Manager; Telnet; RMON1; FTP; IEEE 802.3 Ethernet MIB
Notes	The HP 3G Wireless GSM/WCDMA WAN SIC Module (JF820A) is not approved for use in the same chassis as a Wi-Fi interface (802.11b/g, 802.11b/g/n, etc.) in the European Union.
Services	 3-year, parts only, global next-day advance exchange (UX150E) 3-year, 4-hour onsite, 13x5 coverage for hardware (UX151E) 3-year, 4-hour onsite, 24x7 coverage for hardware (UX154E) 3-year, 4-hour onsite, 24x7 coverage for hardware, 24x7 SW phone support and SW updates (UX157E) 3-year, 24x7 SW phone support, software updates (UX160E) 1-year, post-warranty, 4-hour onsite, 13x5 coverage for hardware (HR549E) 4-year, 4-hour onsite, 13x5 coverage for hardware (UX152E) 4-year, 4-hour onsite, 24x7 coverage for hardware (UX155E) 4-year, 4-hour onsite, 24x7 coverage for hardware (UX155E) 4-year, 4-hour onsite, 24x7 coverage for hardware, 24x7 software phone (UX158E) 4-year, 4-hour onsite, 24x7 coverage for hardware (UX150E) 5-year, 24x7 SW phone support, software updates (UX162E) 3 Yr 6 hr Call-to-Repair Onsite (UX163E) 4 Yr 6 hr Call-to-Repair Onsite (UX163E) 4 Yr 6 hr Call-to-Repair Onsite (UX165E) 1-year, 6 hour Call-To-Repair Onsite for hardware (HR550E) 1-year, 4-hour onsite, 24x7 coverage for hardware (HR552E) 1-year, 4-hour onsite, 24x7 coverage for hardw

Ports	2 SIC slots 1 MIM slot 2 autosensing 10/100 WAN or full	N ports (IEEE 802.3 Type 10BASE-T, IEEE 802.3u Type 100BASE-TX); Duplex: half
Physical characteristics	Dimensions	17.4(w) x 14.17(d) x 1.74(h) in (44.2 x 35.99 x 4.42 cm) (1U height)
	Weight	10.58 lb (4.8 kg)
Memory and processor	Processor	RISC @ 333 MHz, 256 MB DDR SDRAM, 256 MB flash
Mounting	Mounts in an EIA-standard	19 in. telco rack
Performance	Throughput	220 Kpps (64-byte packets)
	Routing table size	30000 entries
Environment	Operating temperature	32°F to 104°F (0°C to 40°C)





	Operating relative humidity	5% to 90%, noncondensing
	Nonoperating/Storage temperature	-40°F to 158°F (-40°C to 70°C)
	Nonoperating/Storage relative humidity	5% to 90%, noncondensing
Electrical characteristics	Maximum heat dissipation	113 BTU/hr (119.21 kJ/hr)
	DC Voltage	-48 to -60 VDC, rated
	Maximum power rating	54 W
	Notes	Maximum power rating and maximum heat dissipation are the worst-case theoretical maximum numbers provided for planning the infrastructure with fully loaded PoE (if equipped), 100% traffic, all ports plugged in, and all modules populated.
Safety		0; EN 60825-1 Safety of Laser Products-Part 1; EN 60825-2 Safety of Laser 0-1; CAN/CSA-C22.2 No. 60950-1-03; EN 60950-1/A11; FDA 21 CFR Subchapter J
Emissions	EN 55022 Class A ICES-003 Class A ANSI C63.4 2003 ETSI EN 300 386 V1.3.3 AS/NZS CISPR 22 Class A EN 61000-4-2 EN 61000-4-3 EN 61000-4-5 EN 61000-4-5 EN 61000-4-6 EN 61000-3-2:2006 EN 61000-3-2:2006 EN 61000-3-3:1995 +A1:2001+A2:2005 EMC Directive 2004/108/EC FCC (CFR 47, Part 15) Class A EN 55024:1998+ A1:2001 + A2:2003 EN 61000-4-11:2004 EN 61000-4-8:2001	
Telecom	FCC part 68	
Management	IMC - Intelligent Managem RMON1; FTP; IEEE 802.3 Et	ent Center; command-line interface; Web browser; SNMP Manager; Telnet; hernet MIB
Notes		/CDMA WAN SIC Module (JF820A) is not approved for use in the same chassis as a , 802.11b/g/n, etc.) in the European Union.
Services	3-year, parts only, global next-day advance exchange (UX150E) 3-year, 4-hour onsite, 13x5 coverage for hardware (UX151E) 3-year, 4-hour onsite, 24x7 coverage for hardware (UX154E) 3-year, 4-hour onsite, 24x7 coverage for hardware, 24x7 SW phone support and SW updates (UX157E) 3-year, 24x7 SW phone support, software updates (UX160E) 1-year, post-warranty, 4-hour onsite, 13x5 coverage for hardware (HR549E) 4-year, 4-hour onsite, 13x5 coverage for hardware (UX152E) 4-year, 4-hour onsite, 24x7 coverage for hardware (UX155E) 4-year, 4-hour onsite, 24x7 coverage for hardware (UX155E)	



Technical Specifications

- 4-year, 24x7 SW phone support, software updates (UX161E)
- 5-year, 4-hour onsite, 13x5 coverage for hardware (UX153E)
- 5-year, 4-hour onsite, 24x7 coverage for hardware (UX156E)
- 5-year, 4-hour onsite, 24x7 coverage for hardware, 24x7 software phone (UX159E)
- 5-year, 24x7 SW phone support, software updates (UX162E)
- 3 Yr 6 hr Call-to-Repair Onsite (UX163E)
- 4 Yr 6 hr Call-to-Repair Onsite (UX164E)
- 5 Yr 6 hr Call-to-Repair Onsite (UX165E)
- 1-year, 4-hour onsite, 24x7 coverage for hardware (HR550E)
- 1-year, 6 hour Call-To-Repair Onsite for hardware (HR553E)
- 1-year, 24x7 software phone support, software updates (HR552E)

1-year, 4-hour onsite, 24x7 coverage for hardware, 24x7 software phone support and software updates (HR551E)

Refer to the HP website at: www.hp.com/networking/services for details on the service-level descriptions and product numbers. For details about services and response times in your area, please contact your local HP sales office.

HP MSR30-11E Router (JG	182A)	
Ports	2 SIC slots 1 MIM slot 2 autosensing 10/100 WAN ports (IEEE 802.3 Type 10BASE-T, IEEE 802.3u Type 100BASE-TX); Duplex: half or full 24 RJ-45 autosensing 10/100 LAN ports (IEEE 802.3 Type 10BASE-T, IEEE 802.3u Type 100BASE-TX); Duplex: half or full	
Physical characteristics	Dimensions	17.4(w) x 14.17(d) x 1.74(h) in (44.2 x 35.99 x 4.42 cm) (1U height)
	Weight	9.92 lb (4.5 kg)
Memory and processor	Processor	RISC @ 333 MHz, 256 MB DDR SDRAM, 256 MB flash
Mounting	Mounts in an EIA-standard	19 in. telco rack
Performance	Throughput	220 Kpps (64-byte packets)
	Routing table size	30000 entries (IPv4), 30000 entries (IPv6)
Environment	Operating temperature	32°F to 104°F (0°C to 40°C)
	Operating relative humidity	5% to 90%, noncondensing
	Nonoperating/Storage temperature	-40°F to 158°F (-40°C to 70°C)
	Nonoperating/Storage relative humidity	5% to 90%, noncondensing
Electrical characteristics	Maximum heat dissipation	113 BTU/hr (119.21 kJ/hr)
	Voltage	100-240 VAC
	Maximum power rating	54 W
	Frequency	50/60 Hz



Technical Specifications

Notes	Maximum power rating and maximum heat dissipation are the worst-case theoretical maximum numbers provided for planning the infrastructure with fully loaded PoE (if equipped), 100% traffic, all ports plugged in, and all modules populated.
	; EN 60825-1 Safety of Laser Products-Part 1; EN 60825-2 Safety of Laser ·1; CAN/CSA-C22.2 No. 60950-1-03; EN 60950-1/A11; FDA 21 CFR Subchapter J
EN 55022 Class A ICES-003 Class A ANSI C63.4 2003 ETSI EN 300 386 V1.3.3 AS/NZS CISPR 22 Class A EN 61000-4-2 EN 61000-4-3 EN 61000-4-4 EN 61000-4-5 EN 61000-3-2:2006 EN 61000-3-2:2006 EN 61000-3-3:1995 +A1:20 EMC Directive 2004/108/EC FCC (CFR 47, Part 15) Class A EN 55024:1998 + A1:2001 + EN 61000-4-8:2001	4
FCC part 68	
IMC - Intelligent Managemer RMON1; FTP; IEEE 802.3 Eth	nt Center; command-line interface; Web browser; SNMP Manager; Telnet; Iernet MIB
	CDMA WAN SIC Module (JF820A) is not approved for use in the same chassis as a 802.11b/g/n, etc.) in the European Union.
3-year, 4-hour onsite, 13x5 3-year, 4-hour onsite, 24x7 3-year, 4-hour onsite, 24x7 3-year, 24x7 SW phone sup 4-year, 4-hour onsite, 13x5 4-year, 4-hour onsite, 24x7 4-year, 24x7 SW phone sup 5-year, 4-hour onsite, 13x5 5-year, 4-hour onsite, 24x7 5-year, 4-hour onsite, 24x7 5-year, 24x7 SW phone sup 3 Yr 6 hr Call-to-Repair Onsi 4 Yr 6 hr Call-to-Repair Onsi 5 Yr 6 hr Call-to-Repair Onsi	ite (UX164E)
	UL 60950-1; AS/NZS 60950 Products-Part 2; IEC 60950- EN 55022 Class A ICES-003 Class A ANSI C63.4 2003 ETSI EN 300 386 V1.3.3 AS/NZS CISPR 22 Class A EN 61000-4-2 EN 61000-4-3 EN 61000-4-5 EN 61000-4-6 EN 61000-3-2:2006 EN 61000-3-2:2006 EN 61000-3-2:2006 EN 61000-3-3:1995 +A1:20 EMC Directive 2004/108/EC FCC (CFR 47, Part 15) Class A EN 55024:1998+ A1:2001 + EN 61000-4-11:2004 EN 61000-4-8:2001 FCC part 68 IMC - Intelligent Manageme RMON1; FTP; IEEE 802.3 Eth The HP 3G Wireless GSM/WC Wi-Fi interface (802.11b/g, 3-year, parts only, global ne 3-year, 4-hour onsite, 13x5 3-year, 4-hour onsite, 24x7 3-year, 4-hour onsite, 24x7 3-year, 4-hour onsite, 24x7 4-year, 4-hour onsite, 24x7 4-year, 4-hour onsite, 24x7 4-year, 4-hour onsite, 24x7 4-year, 4-hour onsite, 24x7 5-year, 24x7 SW phone sup 5-year, 4-hour onsite, 24x7 5-year, 24x7 SW phone sup 5-year, 4-hour onsite, 24x7 5-year, 24x7 SW phone sup 3 Yr 6 hr Call-to-Repair Onsi 4 Yr 6 hr Call-to-Repair Onsi

Refer to the HP website at: www.hp.com/networking/services for details on the service-level descriptions and product numbers. For details about services and response times in your area, please contact your local HP sales office.



HP MSR30-11F Router (JG	183A)	
Ports	2 SIC slots 1 MIM slot 2 autosensing 10/100 WAN ports (IEEE 802.3 Type 10BASE-T, IEEE 802.3u Type 100BASE-TX); Duplex: half or full 48 RJ-45 autosensing 10/100 LAN ports (IEEE 802.3 Type 10BASE-T, IEEE 802.3u Type 100BASE-TX); Duplex: half or full	
Physical characteristics	Dimensions	17.4(w) x 14.17(d) x 1.74(h) in (44.2 x 35.99 x 4.42 cm) (1U height)
	Weight	10.58 lb (4.8 kg)
Memory and processor	Processor	RISC @ 333 MHz, 256 MB DDR SDRAM, 256 MB flash
Mounting	Mounts in an EIA-standard	19 in. telco rack
Performance	Throughput	220 Kpps (64-byte packets)
	Routing table size	30000 entries (IPv4), 30000 entries (IPv6)
Environment	Operating temperature	32°F to 104°F (0°C to 40°C)
	Operating relative humidity	5% to 90%, noncondensing
	Nonoperating/Storage temperature	-40°F to 158°F (-40°C to 70°C)
	Nonoperating/Storage relative humidity	5% to 90%, noncondensing
Electrical characteristics	Maximum heat dissipation	113 BTU/hr (119.21 kJ/hr)
	Voltage	100-240 VAC
	Maximum power rating	54 W
	Frequency	50/60 Hz
	Notes	Maximum power rating and maximum heat dissipation are the worst-case theoretical maximum numbers provided for planning the infrastructure with fully loaded PoE (if equipped), 100% traffic, all ports plugged in, and all modules populated.
Safety		0; EN 60825-1 Safety of Laser Products-Part 1; EN 60825-2 Safety of Laser D-1; CAN/CSA-C22.2 No. 60950-1-03; EN 60950-1/A11; FDA 21 CFR Subchapter J
Emissions	EN 55022 Class A ICES-003 Class A ANSI C63.4 2003 ETSI EN 300 386 V1.3.3 AS/NZS CISPR 22 Class A EN 61000-4-2 EN 61000-4-3 EN 61000-4-4 EN 61000-4-5 EN 61000-4-5 EN 61000-3-2:2006 EN 61000-3-3:1995 +A1:2 EMC Directive 2004/108/E FCC (CFR 47, Part 15) Class	С



HP MSR30 Series

Technical Specifications

	EN 55024:1998+ A1:2001 + A2:2003 EN 61000-4-11:2004 EN 61000-4-8:2001
Telecom	FCC part 68
Management	IMC - Intelligent Management Center; command-line interface; Web browser; SNMP Manager; Telnet; RMON1; FTP; IEEE 802.3 Ethernet MIB
Notes	The HP 3G Wireless GSM/WCDMA WAN SIC Module (JF820A) is not approved for use in the same chassis as a Wi-Fi interface (802.11b/g, 802.11b/g/n, etc.) in the European Union.
Services	3-year, parts only, global next-day advance exchange (UX150E) 3-year, 4-hour onsite, 13x5 coverage for hardware (UX151E) 3-year, 4-hour onsite, 24x7 coverage for hardware (UX154E) 3-year, 4-hour onsite, 24x7 coverage for hardware, 24x7 SW phone support and SW updates (UX157E) 3-year, 24x7 SW phone support, software updates (UX160E) 4-year, 4-hour onsite, 13x5 coverage for hardware (UX152E) 4-year, 4-hour onsite, 24x7 coverage for hardware (UX155E) 4-year, 4-hour onsite, 24x7 coverage for hardware, 24x7 software phone (UX158E) 4-year, 24x7 SW phone support, software updates (UX161E) 5-year, 4-hour onsite, 13x5 coverage for hardware (UX153E) 5-year, 4-hour onsite, 24x7 coverage for hardware (UX153E) 5-year, 4-hour onsite, 24x7 coverage for hardware (UX156E) 5-year, 4-hour onsite, 24x7 coverage for hardware (UX156E) 5-year, 4-hour onsite, 24x7 coverage for hardware (UX156E) 5-year, 4-hour onsite, 24x7 coverage for hardware, 24x7 software phone (UX159E) 5-year, 24x7 SW phone support, software updates (UX162E) 3 Yr 6 hr Call-to-Repair Onsite (UX163E) 4 Yr 6 hr Call-to-Repair Onsite (UX164E) 5 Yr 6 hr Call-to-Repair Onsite (UX165E) Refer to the HP website at: www.hp.com/networking/services for details on the service-level descriptions

Refer to the HP website at: www.hp.com/networking/services for details on the service-level descriptions and product numbers. For details about services and response times in your area, please contact your local HP sales office.

HP MSR30-16 Router (JF2	33A)	
Ports	4 SIC slots 1 MIM slot 2 autosensing 10/100 WAN ports (IEEE 802.3 Type 10BASE-T, IEEE 802.3u Type 100BASE-TX); Duplex: half or full	
Physical characteristics	Dimensions	17.4(w) x 17.39(d) x 1.74(h) in (44.2 x 44.18 x 4.42 cm) (1U height)
	Weight	13.23 lb. (6 kg)
Memory and processor	Processor	RISC @ 400 MHz, 256 MB DDR SDRAM, 256 MB compact flash
Mounting	Mounts in an EIA-standard 19 in. telco rack	
Performance	Throughput	220 Kpps (64-byte packets)
	Routing table size	30000 entries (IPv4), 30000 entries (IPv6)
Environment	Operating temperature	32°F to 104°F (0°C to 40°C)
	Operating relative humidity	5% to 90%, noncondensing
	Nonoperating/Storage temperature	-40°F to 158°F (-40°C to 70°C)



HP MSR30 Series

	Nonoperating/Storage	5% to 90%, noncondensing
	relative humidity	
Electrical characteristics	Maximum heat dissipation	341 BTU/hr (359.76 kJ/hr)
	Voltage	100-240 VAC
	Maximum power rating	100 W
	Frequency	50/60 Hz
	Notes	Maximum power rating and maximum heat dissipation are the worst-case theoretical maximum numbers provided for planning the infrastructure with fully loaded PoE (if equipped), 100% traffic, all ports plugged in, and all modules populated.
Safety	UL 60950-1; AS/NZS 60950; EN 60825-1 Safety of Laser Products-Part 1; EN 60825-2 Safety of Laser Products-Part 2; IEC 60950-1; CAN/CSA-C22.2 No. 60950-1-03; EN 60950-1/A11; FDA 21 CFR Subchapter J	
Emissions	EN 55022 Class A ICES-003 Class A ANSI C63.4 2003 ETSI EN 300 386 V1.3.3 AS/NZS CISPR 22 Class A EN 61000-4-2 EN 61000-4-3 EN 61000-4-5 EN 61000-4-5 EN 61000-3-2:2006 EN 61000-3-2:2006 EN 61000-3-3:1995 +A1:2001+A2:2005 EMC Directive 2004/108/EC FCC (CFR 47, Part 15) Class A EN 55024:1998+ A1:2001 + A2:2003 EN 61000-4-11:2004 EN 61000-4-8:2001	
Telecom	FCC part 68	
Management	IMC - Intelligent Management Center; command-line interface; Web browser; SNMP Manager; Telnet; RMON1; FTP; IEEE 802.3 Ethernet MIB	
Notes	The HP 3G Wireless GSM/WCDMA WAN SIC Module (JF820A) is not approved for use in the same chassis as a Wi-Fi interface (802.11b/g, 802.11b/g/n, etc.) in the European Union.	
Services	 3-year, parts only, global next-day advance exchange (UX150E) 3-year, 4-hour onsite, 13x5 coverage for hardware (UX151E) 3-year, 4-hour onsite, 24x7 coverage for hardware (UX154E) 3-year, 4-hour onsite, 24x7 coverage for hardware, 24x7 SW phone support and SW updates (UX157E) 3-year, 24x7 SW phone support, software updates (UX160E) 1-year, post-warranty, 4-hour onsite, 13x5 coverage for hardware (HR549E) 4-year, 4-hour onsite, 13x5 coverage for hardware (UX152E) 4-year, 4-hour onsite, 24x7 coverage for hardware (UX155E) 4-year, 4-hour onsite, 24x7 coverage for hardware, 24x7 software phone (UX158E) 4-year, 24x7 SW phone support, software updates (UX161E) 5-year, 4-hour onsite, 13x5 coverage for hardware (UX153E) 5-year, 4-hour onsite, 24x7 coverage for hardware (UX153E) 	



	 5-year, 24x7 SW phone support, software updates (UX162E) 3 Yr 6 hr Call-to-Repair Onsite (UX163E) 4 Yr 6 hr Call-to-Repair Onsite (UX164E) 5 Yr 6 hr Call-to-Repair Onsite (UX165E) 1-year, 4-hour onsite, 24x7 coverage for hardware (HR550E) 1-year, 6 hour Call-To-Repair Onsite for hardware (HR553E) 1-year, 24x7 software phone support, software updates (HR552E) 1-year, 4-hour onsite, 24x7 coverage for hardware, 24x7 software phone support and software updates (HR551E) Refer to the HP website at: www.hp.com/networking/services for details on the service-level descriptions and product numbers. For details about services and response times in your area, please contact your local HP sales office. 		
HP MSR30-16 PoE Router	(JF234A)		
Ports	4 SIC slots		
	1 MIM slot 2 autosensing 10/100 WAN ports (IEEE 802.3 Type 10BASE-T, IEEE 802.3u Type 100BASE-TX); Duplex: half or full		
Physical characteristics	Dimensions	17.4(w) x 17.39(d) x 1.74(h) in (44.2 x 44.18 x 4.42 cm) (1U height)	
	Weight	13.23 lb. (6 kg)	
Memory and processor	Processor	RISC @ 400 MHz, 256 MB DDR SDRAM, 256 MB compact flash	
Mounting	Mounts in an EIA-standard	19 in. telco rack	
Performance	Throughput	240 Kpps (64-byte packets)	
	Routing table size	30000 entries (IPv4), 30000 entries (IPv6)	
Environment	Operating temperature	32°F to 104°F (0°C to 40°C)	
	Operating relative humidity	5% to 90%, noncondensing	
	Nonoperating/Storage temperature	-40°F to 158°F (-40°C to 70°C)	
	Nonoperating/Storage relative humidity	5% to 90%, noncondensing	
Electrical characteristics	Maximum heat dissipation	341 BTU/hr (359.76 kJ/hr)	
	Voltage	100-240 VAC	
	Maximum power rating	100 W	
	PoE power	150 W	
	Frequency	50/60 Hz	
	Notes	Maximum power rating and maximum heat dissipation are the worst-case theoretical maximum numbers provided for planning the infrastructure with fully loaded PoE (if equipped), 100% traffic, all ports plugged in, and all modules populated. PoE power is the power supplied by the internal power supply. It is dependent on the type and quantity of power supplies and may be supplemented with the use of an external power supply (EPS).	



Technical Specifications

Safety	UL 60950-1; AS/NZS 60950; EN 60825-1 Safety of Laser Products-Part 1; EN 60825-2 Safety of Laser Products-Part 2; IEC 60950-1; CAN/CSA-C22.2 No. 60950-1-03; EN 60950-1/A11; FDA 21 CFR Subchapter J		
Emissions	EN 55022 Class A ICES-003 Class A ANSI C63.4 2003 ETSI EN 300 386 V1.3.3 AS/NZS CISPR 22 Class A EN 61000-4-2 EN 61000-4-3 EN 61000-4-4 EN 61000-4-5 EN 61000-4-5 EN 61000-3-2:2006 EN 61000-3-2:2006 EN 61000-3-3:1995 +A1:2001+A2:2005 EMC Directive 2004/108/EC FCC (CFR 47, Part 15) Class A EN 55024:1998+ A1:2001 + A2:2003 EN 61000-4-11:2004 EN 61000-4-8:2001		
Telecom	FCC part 68		
Management	IMC - Intelligent Management Center; command-line interface; Web browser; SNMP Manager; Telnet; RMON1; FTP; IEEE 802.3 Ethernet MIB		
Notes	The HP 3G Wireless GSM/WCDMA WAN SIC Module (JF820A) is not approved for use in the same chassis as a Wi-Fi interface (802.11b/g, 802.11b/g/n, etc.) in the European Union.		
Services	3-year, parts only, global next-day advance exchange (UX150E) 3-year, 4-hour onsite, 13x5 coverage for hardware (UX151E) 3-year, 4-hour onsite, 24x7 coverage for hardware (UX154E) 3-year, 4-hour onsite, 24x7 coverage for hardware, 24x7 SW phone support and SW updates (UX157E) 3-year, 24x7 SW phone support, software updates (UX160E) 1-year, post-warranty, 4-hour onsite, 13x5 coverage for hardware (HR549E) 4-year, 4-hour onsite, 24x7 coverage for hardware (UX152E) 4-year, 4-hour onsite, 24x7 coverage for hardware (UX155E) 4-year, 4-hour onsite, 24x7 coverage for hardware (UX155E) 4-year, 24x7 SW phone support, software updates (UX161E) 5-year, 4-hour onsite, 13x5 coverage for hardware (UX153E) 5-year, 4-hour onsite, 24x7 coverage for hardware, 24x7 software phone (UX159E) 5-year, 4-hour onsite, 24x7 coverage for hardware, 24x7 software phone (UX159E) 5-year, 24x7 SW phone support, software updates (UX162E) 3 Yr 6 hr Call-to-Repair Onsite (UX163E) 4 Yr 6 hr Call-to-Repair Onsite (UX163E) 1-year, 4-hour onsite, 24x7 coverage for hardware (HR550E) 1-year, 24x7 software phone support, software updates (HR552E) 1-year, 24x7 software phone support, software updates (HR552E) 1-year, 4-hour onsite, 24x7 coverage for hardware (HR552E) 1-		

Refer to the HP website at: www.hp.com/networking/services for details on the service-level descriptions and product numbers. For details about services and response times in your area, please contact your local HP sales office.

HP MSR30-20 Router (JF284A)		
Ports	4 SIC slots 2 MIM slots 2 autosensing 10/100/1000 ports (IEEE 802.3 Type 10BASE-T, IEEE 802.3u Type 100BASE-TX, IEEE 802.3ab Type 1000BASE-T); Duplex: 10BASE-T/100BASE-TX: half or full; 1000BASE-T: full only	
Physical characteristics	Dimensions	17.4(w) x 17.39(d) x 1.74(h) in (44.2 x 44.18 x 4.42 cm) (1U height)
	Weight	15.21 lb (6.9 kg)
Memory and processor	Processor	RISC @ 533 MHz, 512 MB DDR SDRAM, 256 MB compact flash
Mounting	Mounts in an EIA-standard 19 in. telco rack	
Performance	Throughput	300 Kpps (64-byte packets)
	Routing table size	30000 entries (IPv4), 30000 entries (IPv6)
Environment	Operating temperature	32°F to 104°F (0°C to 40°C)
	Operating relative humidity	5% to 90%, noncondensing
	Nonoperating/Storage temperature	-40°F to 158°F (-40°C to 70°C)
	Nonoperating/Storage relative humidity	5% to 90%, noncondensing
Electrical characteristics	Maximum heat dissipation	426 BTU/hr (449.43 kJ/hr)
	Voltage	100-240 VAC
	Maximum power rating	125 W
	Frequency	50/60 Hz
	Notes	Maximum power rating and maximum heat dissipation are the worst-case theoretical maximum numbers provided for planning the infrastructure with fully loaded PoE (if equipped), 100% traffic, all ports plugged in, and all modules populated.
Safety	UL 60950-1; AS/NZS 60950; EN 60825-1 Safety of Laser Products-Part 1; EN 60825-2 Safety of Laser Products-Part 2; IEC 60950-1; CAN/CSA-C22.2 No. 60950-1-03; EN 60950-1/A11; FDA 21 CFR Subchapter J	
Emissions	EN 55022 Class A ICES-003 Class A ANSI C63.4 2003 ETSI EN 300 386 V1.3.3 AS/NZS CISPR 22 Class A EN 61000-4-2 EN 61000-4-3 EN 61000-4-5 EN 61000-4-5 EN 61000-4-6 EN 61000-3-2:2006 EN 61000-3-3:1995 +A1:20 EMC Directive 2004/108/E0 FCC (CFR 47, Part 15) Class	



HP MSR30 Series

Technical Specifications

	EN 55024:1998+ A1:2001 + A2:2003 EN 61000-4-11:2004 EN 61000-4-8:2001	
Telecom	FCC part 68	
Management	IMC - Intelligent Management Center; command-line interface; Web browser; SNMP Manager; Telnet; RMON1; FTP; IEEE 802.3 Ethernet MIB	
Notes	The HP 3G Wireless GSM/WCDMA WAN SIC Module (JF820A) is not approved for use in the same chassis as a Wi-Fi interface (802.11b/g, 802.11b/g/n, etc.) in the European Union.	
Services		

HP sales office.

HP MSR30-20 POE ROUTEr (JF802A)		
Ports	4 SIC slots 2 MIM slots 2 autosensing 10/100/1000 ports (IEEE 802.3 Type 10BASE-T, IEEE 802.3u Type 100BASE-TX, IEEE 802.3ab Type 1000BASE-T); Duplex: 10BASE-T/100BASE-TX: half or full; 1000BASE-T: full only	
Physical characteristics	Dimensions	17.4(w) x 17.39(d) x 1.74(h) in (44.2 x 44.18 x 4.42 cm) (1U height)
	Weight	15.21 lb (6.9 kg)
Memory and processor	Processor	RISC @ 533 MHz, 512 MB DDR SDRAM, 256 MB compact flash
Mounting	Mounts in an EIA-standard 19 in. telco rack	
Performance	Throughput	300 Kpps (64-byte packets)
	Routing table size	30000 entries (IPv4), 30000 entries (IPv6)

HP MSR30-20 PoE Router (JF802A)



Environment	Operating temperature	32°F to 104°F (0°C to 40°C)
Livitoninent	Operating relative	5% to 90%, noncondensing
	humidity	5% to 90%, noncondensing
	Nonoperating/Storage temperature	-40°F to 158°F (-40°C to 70°C)
	Nonoperating/Storage relative humidity	5% to 90%, noncondensing
Electrical characteristics	Maximum heat dissipation	426 BTU/hr (449.43 kJ/hr)
	Voltage	100-240 VAC
	Maximum power rating	125 W
	PoE power	150 W
	Frequency	50/60 Hz
	Notes	Maximum power rating and maximum heat dissipation are the worst-case theoretical maximum numbers provided for planning the infrastructure with fully loaded PoE (if equipped), 100% traffic, all ports plugged in, and all modules populated. PoE power is the power supplied by the internal power supply. It is dependent on the type and quantity of power supplies and may be supplemented with the use of an external power supply (EPS).
Safety	UL 60950-1; AS/NZS 60950; EN 60825-1 Safety of Laser Products-Part 1; EN 60825-2 Safety of Laser Products-Part 2; IEC 60950-1; CAN/CSA-C22.2 No. 60950-1-03; EN 60950-1/A11; FDA 21 CFR Subchapter J	
Emissions	EN 55022 Class A ICES-003 Class A ANSI C63.4 2003 ETSI EN 300 386 V1.3.3 AS/NZS CISPR 22 Class A EN 61000-4-2 EN 61000-4-3 EN 61000-4-4 EN 61000-4-5 EN 61000-4-5 EN 61000-3-2:2006 EN 61000-3-2:2006 EN 61000-3-3:1995 +A1:2001+A2:2005 EMC Directive 2004/108/EC FCC (CFR 47, Part 15) Class A EN 55024:1998+ A1:2001 + A2:2003 EN 61000-4-11:2004 EN 61000-4-8:2001	
Telecom	FCC part 68	
Management	IMC - Intelligent Management Center; command-line interface; Web browser; SNMP Manager; Telnet; RMON1; FTP; IEEE 802.3 Ethernet MIB	
Notes	The HP 3G Wireless GSM/WCDMA WAN SIC Module (JF820A) is not approved for use in the same chassis as a Wi-Fi interface (802.11b/g, 802.11b/g/n, etc.) in the European Union.	
Services		next-day advance exchange (UX150E) 5 coverage for hardware (UX151E)



Technical Specifications

-year, 4-hour onsite, 24x7 coverage for hardware, 24x7 SW phone support and SW updates (UX157E)
-year, 24x7 SW phone support, software updates (UX160E)
-year, post-warranty, 4-hour onsite, 13x5 coverage for hardware (HR549E)
-year, 4-hour onsite, 13x5 coverage for hardware (UX152E)
-year, 4-hour onsite, 24x7 coverage for hardware (UX155E)
-year, 4-hour onsite, 24x7 coverage for hardware, 24x7 software phone (UX158E)
-year, 24x7 SW phone support, software updates (UX161E)
-year, 4-hour onsite, 13x5 coverage for hardware (UX153E)
-year, 4-hour onsite, 24x7 coverage for hardware (UX156E)
-year, 4-hour onsite, 24x7 coverage for hardware, 24x7 software phone (UX159E)
-year, 24x7 SW phone support, software updates (UX162E)
Yr 6 hr Call-to-Repair Onsite (UX163E)
Yr 6 hr Call-to-Repair Onsite (UX164E)
Yr 6 hr Call-to-Repair Onsite (UX165E)
-year, 4-hour onsite, 24x7 coverage for hardware (HR550E)
-year, 6 hour Call-To-Repair Onsite for hardware (HR553E)
-year, 24x7 software phone support, software updates (HR552E)
-year, 4-hour onsite, 24x7 coverage for hardware, 24x7 software phone support and software updates IR551E)

Refer to the HP website at: www.hp.com/networking/services for details on the service-level descriptions and product numbers. For details about services and response times in your area, please contact your local HP sales office.

HP MSR30-20 DC Router (JF235A)		
Ports	4 SIC slots 2 MIM slots 2 autosensing 10/100/1000 ports (IEEE 802.3 Type 10BASE-T, IEEE 802.3u Type 100BASE-TX, IEEE 802.3ab Type 1000BASE-T); Duplex: 10BASE-T/100BASE-TX: half or full; 1000BASE-T: full only	
Physical characteristics	Dimensions	17.4(w) x 17.39(d) x 1.74(h) in (44.2 x 44.18 x 4.42 cm) (1U height)
	Weight	15.21 lb (6.9 kg)
Memory and processor	Processor	RISC @ 533 MHz, 512 MB DDR SDRAM, 256 MB compact flash
Mounting	Mounts in an EIA-standard	19 in. telco rack
Performance	Throughput	300 Kpps (64-byte packets)
	Routing table size	30000 entries (IPv4), 30000 entries (IPv6)
Environment	Operating temperature	32°F to 104°F (0°C to 40°C)
	Operating relative humidity	5% to 90%, noncondensing
	Nonoperating/Storage temperature	-40°F to 158°F (-40°C to 70°C)
	Nonoperating/Storage relative humidity	5% to 90%, noncondensing
Electrical characteristics	Maximum heat dissipation	426 BTU/hr (449.43 kJ/hr)



	DC Voltage	-48 to -60 VDC, rated
	Maximum power rating	125 W
	Notes	Maximum power rating and maximum heat dissipation are the worst-case theoretical maximum numbers provided for planning the infrastructure with fully loaded PoE (if equipped), 100% traffic, all ports plugged in, and all modules populated.
Safety	UL 60950-1; AS/NZS 60950; EN 60825-1 Safety of Laser Products-Part 1; EN 60825-2 Safety of Laser Products-Part 2; IEC 60950-1; CAN/CSA-C22.2 No. 60950-1-03; EN 60950-1/A11; FDA 21 CFR Subchapter J	
Emissions	EN 55022 Class A ICES-003 Class A ANSI C63.4 2003 ETSI EN 300 386 V1.3.3 AS/NZS CISPR 22 Class A EN 61000-4-2 EN 61000-4-3 EN 61000-4-4 EN 61000-4-5 EN 61000-4-5 EN 61000-3-2:2006 EN 61000-3-3:1995 +A1:20 EMC Directive 2004/108/Et FCC (CFR 47, Part 15) Class EN 55024:1998+ A1:2001 EN 61000-4-8:2001	C A
Telecom	FCC part 68	
Management	IMC - Intelligent Manageme RMON1; FTP; IEEE 802.3 Et	ent Center; command-line interface; Web browser; SNMP Manager; Telnet; hernet MIB
Notes		CDMA WAN SIC Module (JF820A) is not approved for use in the same chassis as a , 802.11b/g/n, etc.) in the European Union.
Services	 3-year, parts only, global next-day advance exchange (UX150E) 3-year, 4-hour onsite, 13x5 coverage for hardware (UX151E) 3-year, 4-hour onsite, 24x7 coverage for hardware (UX154E) 3-year, 4-hour onsite, 24x7 coverage for hardware, 24x7 SW phone support and SW updates (UX157E) 3-year, 24x7 SW phone support, software updates (UX160E) 1-year, post-warranty, 4-hour onsite, 13x5 coverage for hardware (HR549E) 4-year, 4-hour onsite, 13x5 coverage for hardware (UX152E) 4-year, 4-hour onsite, 24x7 coverage for hardware (UX155E) 4-year, 4-hour onsite, 24x7 coverage for hardware (UX155E) 4-year, 4-hour onsite, 24x7 coverage for hardware, 24x7 software phone (UX158E) 4-year, 24x7 SW phone support, software updates (UX161E) 5-year, 4-hour onsite, 13x5 coverage for hardware (UX153E) 5-year, 4-hour onsite, 24x7 coverage for hardware (UX153E) 5-year, 4-hour onsite, 24x7 coverage for hardware (UX155E) 5-year, 4-hour onsite, 24x7 coverage for hardware (UX153E) 5-year, 4-hour onsite, 24x7 coverage for hardware (UX155E) 5-year, 24x7 SW phone support, software updates (UX162E) 3 Yr 6 hr Call-to-Repair Onsite (UX163E) 4 Yr 6 hr Call-to-Repair Onsite (UX164E) 5 Yr 6 hr Call-to-Repair Onsite (UX165E) 1-year, 4-hour onsite, 24x7 coverage for hardware (HR550E) 1-year, 6 hour Call-To-Repair Onsite for hardware (HR553E) 	



Technical Specifications

1-year, 24x7 software phone support, software updates (HR552E) 1-year, 4-hour onsite, 24x7 coverage for hardware, 24x7 software phone support and software updates (HR551E)

Refer to the HP website at: www.hp.com/networking/services for details on the service-level descriptions and product numbers. For details about services and response times in your area, please contact your local HP sales office.

HP MSR30-40 Router (JF2)	29A)	
Ports	4 SIC slots 4 MIM slots 2 1000BASE-T ports (IEEE 802.3ab Type 1000BASE-T) 2 fixed Gigabit Ethernet SFP ports	
Physical characteristics	Dimensions	17.4(w) x 16.63(d) x 3.47(h) in (44.2 x 42.23 x 8.82 cm) (2U height)
	Weight	26.23 lb (11.9 kg)
Memory and processor	Processor	RISC @ 533 MHz, 512 MB DDR SDRAM, 256 MB compact flash
Mounting	Mounts in an EIA-standard	19 in. telco rack
Performance	Throughput	360 Kpps (64-byte packets)
	Routing table size	30000 entries (IPv4), 30000 entries (IPv6)
Environment	Operating temperature	32°F to 104°F (0°C to 40°C)
	Operating relative humidity	5% to 90%, noncondensing
	Nonoperating/Storage temperature	-40°F to 158°F (-40°C to 70°C)
	Nonoperating/Storage relative humidity	5% to 90%, noncondensing
Electrical characteristics	Maximum heat dissipation	717 BTU/hr (756.44 kJ/hr)
	Voltage	100-240 VAC
	Maximum power rating	210 W
	Frequency	50/60 Hz
	Notes	Maximum power rating and maximum heat dissipation are the worst-case theoretical maximum numbers provided for planning the infrastructure with fully loaded PoE (if equipped), 100% traffic, all ports plugged in, and all modules populated.
Safety		0; EN 60825-1 Safety of Laser Products-Part 1; EN 60825-2 Safety of Laser D-1; CAN/CSA-C22.2 No. 60950-1-03; EN 60950-1/A11; FDA 21 CFR Subchapter J
Emissions	EN 55022 Class A ICES-003 Class A ANSI C63.4 2003 ETSI EN 300 386 V1.3.3 AS/NZS CISPR 22 Class A EN 61000-4-2 EN 61000-4-3	



Technical Specifications

	EN 61000-4-4 EN 61000-4-5 EN 61000-4-6 EN 61000-3-2:2006 EN 61000-3-3:1995 +A1:2001+A2:2005 EMC Directive 2004/108/EC FCC (CFR 47, Part 15) Class A EN 55024:1998+ A1:2001 + A2:2003 EN 61000-4-11:2004 EN 61000-4-8:2001
Telecom	FCC part 68
Management	IMC - Intelligent Management Center; command-line interface; Web browser; SNMP Manager; Telnet; RMON1; FTP; IEEE 802.3 Ethernet MIB
Notes	The HP 3G Wireless GSM/WCDMA WAN SIC Module (JF820A) is not approved for use in the same chassis as a Wi-Fi interface (802.11b/g, 802.11b/g/n, etc.) in the European Union.
Services	 3-year, parts only, global next-day advance exchange (UX150E) 3-year, 4-hour onsite, 13x5 coverage for hardware (UX151E) 3-year, 4-hour onsite, 24x7 coverage for hardware, 24x7 SW phone support and SW updates (UX157E) 3-year, 4-hour onsite, 24x7 coverage for hardware, 24x7 SW phone support and SW updates (UX157E) 3-year, 4-hour onsite, 13x5 coverage for hardware (UX152E) 4-year, 4-hour onsite, 24x7 coverage for hardware (UX155E) 4-year, 4-hour onsite, 24x7 coverage for hardware (UX155E) 4-year, 4-hour onsite, 24x7 coverage for hardware, 24x7 software phone (UX158E) 4-year, 24x7 SW phone support, software updates (UX161E) 5-year, 4-hour onsite, 13x5 coverage for hardware (UX153E) 5-year, 4-hour onsite, 24x7 coverage for hardware (UX153E) 5-year, 4-hour onsite, 24x7 coverage for hardware (UX156E) 5-year, 4-hour onsite, 24x7 coverage for hardware, 24x7 software phone (UX159E) 5-year, 4-hour onsite, 24x7 coverage for hardware, 24x7 software phone (UX159E) 5-year, 4-hour onsite, 24x7 coverage for hardware (UX156E) 5-year, 24x7 SW phone support, software updates (UX162E) 3 Yr 6 hr Call-to-Repair Onsite (UX163E) 4 Yr 6 hr Call-to-Repair Onsite (UX163E) 4 Yr 6 hr Call-to-Repair Onsite (UX165E) Refer to the HP website at: www.hp.com/networking/services for details on the service-level descriptions and product numbers. For details about services and response times in your area, please contact your local HP sales office.

HP MSR30-40 PoE Router (JF803A)

Ports	4 SIC slots 4 MIM slots 2 1000BASE-T ports (IEEE 802.3ab Type 1000BASE-T) 2 fixed Gigabit Ethernet SFP ports	
Physical characteristics	Dimensions	17.4(w) x 16.63(d) x 3.47(h) in (44.2 x 42.23 x 8.82 cm) (2U height)
	Weight	26.23 lb (11.9 kg)
Memory and processor	Processor	RISC @ 533 MHz, 512 MB DDR SDRAM, 256 MB compact flash
Mounting	Mounts in an EIA-standard 19 in. telco rack	



Performance	Throughput	360 Kpps (64-byte packets)
	Routing table size	30000 entries (IPv4), 30000 entries (IPv6)
Environment	Operating temperature	32°F to 104°F (0°C to 40°C)
	Operating relative humidity	5% to 90%, noncondensing
	Nonoperating/Storage temperature	-40°F to 158°F (-40°C to 70°C)
	Nonoperating/Storage relative humidity	5% to 90%, noncondensing
Electrical characteristics	Maximum heat dissipation	717 BTU/hr (756.44 kJ/hr)
	Voltage	100-240 VAC
	Maximum power rating	210 W
	PoE power	375 W
	Frequency	50/60 Hz
	Notes	Maximum power rating and maximum heat dissipation are the worst-case theoretical maximum numbers provided for planning the infrastructure with fully loaded PoE (if equipped), 100% traffic, all ports plugged in, and all modules populated. PoE power is the power supplied by the internal power supply. It is dependent on the type and quantity of power supplies and may be supplemented with the use of an external power supply (EPS).
Safety	UL 60950-1; AS/NZS 60950; EN 60825-1 Safety of Laser Products-Part 1; EN 60825-2 Safety of Laser Products-Part 2; IEC 60950-1; CAN/CSA-C22.2 No. 60950-1-03; EN 60950-1/A11; FDA 21 CFR Subchapter J	
Emissions	EN 55022 Class A ICES-003 Class A ANSI C63.4 2003 ETSI EN 300 386 V1.3.3 AS/NZS CISPR 22 Class A EN 61000-4-2 EN 61000-4-3 EN 61000-4-4 EN 61000-4-5 EN 61000-4-6 EN 61000-3-2:2006 EN 61000-3-2:2006 EN 61000-3-3:1995 +A1:2001+A2:2005 EMC Directive 2004/108/EC FCC (CFR 47, Part 15) Class A EN 55024:1998+ A1:2001 + A2:2003 EN 61000-4-11:2004	
Telecom	EN 61000-4-8:2001 FCC part 68	
Management	IMC - Intelligent Management Center; command-line interface; Web browser; SNMP Manager; Telnet; RMON1; FTP; IEEE 802.3 Ethernet MIB	
Notes	The HP 3G Wireless GSM/WCDMA WAN SIC Module (JF820A) is not approved for use in the same chassis as a Wi-Fi interface (802.11b/g, 802.11b/g/n, etc.) in the European Union.	



Technical Specifications

-		
50	rvi	res
36		

Services	 3-year, parts only, global next-day advance exchange (UX150E) 3-year, 4-hour onsite, 13x5 coverage for hardware (UX151E) 3-year, 4-hour onsite, 24x7 coverage for hardware (UX154E) 3-year, 4-hour onsite, 24x7 coverage for hardware, 24x7 SW phone support and SW updates (UX157E) 3-year, 24x7 SW phone support, software updates (UX160E) 1-year, post-warranty, 4-hour onsite, 13x5 coverage for hardware (HR549E) 4-year, 4-hour onsite, 13x5 coverage for hardware (UX152E) 4-year, 4-hour onsite, 24x7 coverage for hardware (UX155E) 4-year, 4-hour onsite, 24x7 coverage for hardware (UX155E) 4-year, 4-hour onsite, 24x7 coverage for hardware, 24x7 software phone (UX158E) 4-year, 24x7 SW phone support, software updates (UX161E) 5-year, 4-hour onsite, 13x5 coverage for hardware (UX153E) 5-year, 4-hour onsite, 24x7 coverage for hardware (UX153E) 5-year, 4-hour onsite, 24x7 coverage for hardware (UX153E) 5-year, 4-hour onsite, 24x7 coverage for hardware (UX156E) 5-year, 4-hour onsite, 24x7 coverage for hardware (UX156E) 5-year, 4-hour onsite, 24x7 coverage for hardware, 24x7 software phone (UX159E) 5-year, 24x7 SW phone support, software updates (UX162E) 3 Yr 6 hr Call-to-Repair Onsite (UX163E) 4 Yr 6 hr Call-to-Repair Onsite (UX165E) 1-year, 4-hour onsite, 24x7 coverage for hardware (HR550E) 1-year, 4-hour onsite, 24x7 coverage for hardware (HR550E) 1-year, 6 hour Call-To-Repair Onsite for hardware (HR553E) 1-year, 6 hour call-To-Repair Onsite for hardware (HR553E) 1-year, 4-hour onsite, 24x7 coverage for hardware (HR553E) 1-year, 4
	Refer to the HP website at: www.hp.com/networking/services for details on the service-level descriptions

and product numbers. For details about services and response times in your area, please contact your local HP sales office.

HP MSR30-40 DC Router (J	F287A)	
Ports	4 SIC slots 4 MIM slots 2 1000BASE-T ports (IEEE 802.3ab Type 1000BASE-T) 2 fixed Gigabit Ethernet SFP ports	
Physical characteristics	Dimensions	17.4(w) x 16.63(d) x 3.47(h) in (44.2 x 42.23 x 8.82 cm) (2U height)
	Weight	26.23 lb (11.9 kg)
Memory and processor	Processor	RISC @ 533 MHz, 512 MB DDR SDRAM, 256 MB compact flash
Mounting	Mounts in an EIA-standard 19 in. telco rack	
Performance	Throughput	360 Kpps (64-byte packets)
	Routing table size	30000 entries (IPv4), 30000 entries (IPv6)
Environment	Operating temperature	32°F to 104°F (0°C to 40°C)
	Operating relative humidity	5% to 90%, noncondensing
	Nonoperating/Storage temperature	-40°F to 158°F (-40°C to 70°C)
	Nonoperating/Storage relative humidity	5% to 90%, noncondensing
Electrical characteristics	Maximum heat	717 BTU/hr (756.44 kJ/hr)



	dissipation	
	DC Voltage	-48 to -60 VDC, rated
	Maximum power rating	210 W
	Notes	Maximum power rating and maximum heat dissipation are the worst-case theoretical maximum numbers provided for planning the infrastructure with fully loaded PoE (if equipped), 100% traffic, all ports plugged in, and all modules populated.
Safety	UL 60950-1; AS/NZS 60950; EN 60825-1 Safety of Laser Products-Part 1; EN 60825-2 Safety of Laser Products-Part 2; IEC 60950-1; CAN/CSA-C22.2 No. 60950-1-03; EN 60950-1/A11; FDA 21 CFR Subchapter J	
Emissions	EN 55022 Class A ICES-003 Class A ANSI C63.4 2003 ETSI EN 300 386 V1.3.3 AS/NZS CISPR 22 Class A EN 61000-4-2 EN 61000-4-3 EN 61000-4-4 EN 61000-4-5 EN 61000-3-2:2006 EN 61000-3-2:2006 EN 61000-3-3:1995 +A1:2001+A2:2005 EMC Directive 2004/108/EC FCC (CFR 47, Part 15) Class A EN 55024:1998 + A1:2001 + A2:2003 EN 61000-4-11:2004 EN 61000-4-8:2001	
Telecom	FCC part 68	
Management	IMC - Intelligent Management Center; command-line interface; Web browser; SNMP Manager; Telnet; RMON1; FTP; IEEE 802.3 Ethernet MIB	
Notes		CDMA WAN SIC Module (JF820A) is not approved for use in the same chassis as a .802.11b/g/n, etc.) in the European Union.
Services	 3-year, parts only, global next-day advance exchange (UX150E) 3-year, 4-hour onsite, 13x5 coverage for hardware (UX151E) 3-year, 4-hour onsite, 24x7 coverage for hardware (UX154E) 3-year, 4-hour onsite, 24x7 coverage for hardware, 24x7 SW phone support and SW updates (UX157E) 3-year, 24x7 SW phone support, software updates (UX160E) 1-year, post-warranty, 4-hour onsite, 13x5 coverage for hardware (HR549E) 4-year, 4-hour onsite, 13x5 coverage for hardware (UX152E) 4-year, 4-hour onsite, 24x7 coverage for hardware (UX155E) 4-year, 4-hour onsite, 24x7 coverage for hardware (UX155E) 4-year, 4-hour onsite, 24x7 coverage for hardware, 24x7 software phone (UX158E) 4-year, 4-hour onsite, 13x5 coverage for hardware (UX151E) 5-year, 4-hour onsite, 13x5 coverage for hardware (UX151E) 5-year, 4-hour onsite, 24x7 coverage for hardware (UX153E) 5-year, 4-hour onsite, 24x7 coverage for hardware (UX156E) 5-year, 4-hour onsite, 24x7 coverage for hardware (UX156E) 5-year, 24x7 SW phone support, software updates (UX162E) 3 Yr 6 hr Call-to-Repair Onsite (UX163E) 4 Yr 6 hr Call-to-Repair Onsite (UX165E) 5 Yr 6 hr Call-to-Repair Onsite (UX165E) 1-year, 4-hour onsite, 24x7 coverage for hardware (HR550E) 	



HP MSR30 Series

Technical Specifications

1-year, 6 hour Call-To-Repair Onsite for hardware (HR553E) 1-year, 24x7 software phone support, software updates (HR552E) 1-year, 4-hour onsite, 24x7 coverage for hardware, 24x7 software phone support and software updates (HR551E)

Refer to the HP website at: www.hp.com/networking/services for details on the service-level descriptions and product numbers. For details about services and response times in your area, please contact your local HP sales office.

HP MSR30-60 Router (JF230A)			
Ports	4 SIC slots 6 MIM slots 2 1000BASE-T ports (IEEE 802.3ab Type 1000BASE-T) 2 fixed Gigabit Ethernet SFP ports		
Physical characteristics	Dimensions	17.4(w) x 16.61(d) x 5.2(h) in (44.2 x 42.18 x 13.2 cm) (3U height)	
	Weight	29.98 lb (13.6 kg)	
Memory and processor	Processor	RISC @ 533 MHz, 512 MB DDR SDRAM, 256 MB compact flash	
Mounting	Mounts in an EIA-standard	19 in. telco rack	
Performance	Throughput	360 Kpps (64-byte packets)	
	Routing table size	30000 entries (IPv4), 30000 entries (IPv6)	
Environment	Operating temperature	32°F to 104°F (0°C to 40°C)	
	Operating relative humidity	5% to 90%, noncondensing	
	Nonoperating/Storage temperature	-40°F to 158°F (-40°C to 70°C)	
	Nonoperating/Storage relative humidity	5% to 90%, noncondensing	
Electrical characteristics	Maximum heat dissipation	717 BTU/hr (756.44 kJ/hr)	
	Voltage	100-240 VAC	
	Maximum power rating	210 W	
	Frequency	50/60 Hz	
	Notes	Maximum power rating and maximum heat dissipation are the worst-case theoretical maximum numbers provided for planning the infrastructure with fully loaded PoE (if equipped), 100% traffic, all ports plugged in, and all modules populated.	
Safety		0; EN 60825-1 Safety of Laser Products-Part 1; EN 60825-2 Safety of Laser D-1; CAN/CSA-C22.2 No. 60950-1-03; EN 60950-1/A11; FDA 21 CFR Subchapter J	
Emissions	EN 55022 Class A ICES-003 Class A ANSI C63.4 2003 ETSI EN 300 386 V1.3.3 AS/NZS CISPR 22 Class A EN 61000-4-2		



	EN 61000-4-3
	EN 61000-4-4 EN 61000-4-5
	EN 61000-4-5 EN 61000-4-6
	EN 61000-3-2:2006
	EN 61000-3-3:1995 +A1:2001+A2:2005
	EMC Directive 2004/108/EC
	FCC (CFR 47, Part 15) Class A
	EN 55024:1998+ A1:2001 + A2:2003
	EN 61000-4-11:2004
	EN 61000-4-8:2001
Telecom	FCC part 68
Management	IMC - Intelligent Management Center; command-line interface; Web browser; SNMP Manager; Telnet; RMON1; FTP; IEEE 802.3 Ethernet MIB
Notes	The HP 3G Wireless GSM/WCDMA WAN SIC Module (JF820A) is not approved for use in the same chassis as a Wi-Fi interface (802.11b/g, 802.11b/g/n, etc.) in the European Union.
Services	3-year, parts only, global next-day advance exchange (UX150E)
	3-year, 4-hour onsite, 13x5 coverage for hardware (UX151E)
	3-year, 4-hour onsite, 24x7 coverage for hardware (UX154E)
	3-year, 4-hour onsite, 24x7 coverage for hardware, 24x7 SW phone support and SW updates (UX157E)
	3-year, 24x7 SW phone support, software updates (UX160E)
	1-year, post-warranty, 4-hour onsite, 13x5 coverage for hardware (HR549E)
	4-year, 4-hour onsite, 13x5 coverage for hardware (UX152E) 4-year, 4-hour onsite, 24x7 coverage for hardware (UX155E)
	4-year, 4-hour onsite, 24x7 coverage for hardware, 24x7 software phone (UX158E)
	4-year, 24x7 SW phone support, software updates (UX161E)
	5-year, 4-hour onsite, 13x5 coverage for hardware (UX153E)
	5-year, 4-hour onsite, 24x7 coverage for hardware (UX156E)
	5-year, 4-hour onsite, 24x7 coverage for hardware, 24x7 software phone (UX159E)
	5-year, 24x7 SW phone support, software updates (UX162E)
	3 Yr 6 hr Call-to-Repair Onsite (UX163E)
	4 Yr 6 hr Call-to-Repair Onsite (UX164E)
	5 Yr 6 hr Call-to-Repair Onsite (UX165E)
	1-year, 4-hour onsite, 24x7 coverage for hardware (HR550E)
	1-year, 6 hour Call-To-Repair Onsite for hardware (HR553E)
	1-year, 24x7 software phone support, software updates (HR552E)
	1-year, 4-hour onsite, 24x7 coverage for hardware, 24x7 software phone support and software updates (HR551E)
	Refer to the HP website at: www.hp.com/networking/services for details on the service-level descriptions and product numbers. For details about services and response times in your area, please contact your local HP sales office.
HP MSR30-60 PoE R	outer (JE804A)
Ports	4 SIC slots

4 SIC slots
6 MIM slots
2 1000BASE-T ports (IEEE 802.3ab Type 1000BASE-T)
2 fixed Gigabit Ethernet SFP ports



Physical characteristics	Dimensions	17.4(w) x 16.61(d) x 5.2(h) in (44.2 x 42.18 x 13.2 cm) (3U height)
	Weight	29.98 lb (13.6 kg)
Memory and processor	or Processor RISC @ 533 MHz, 512 MB DDR SDRAM, 256 MB compact flash	
Mounting	Mounts in an EIA-standard	19 in. telco rack
Performance	Throughput	360 Kpps (64-byte packets)
	Routing table size	30000 entries (IPv4), 30000 entries (IPv6)
Environment	Operating temperature	32°F to 104°F (0°C to 40°C)
	Operating relative humidity	5% to 90%, noncondensing
	Nonoperating/Storage temperature	-40°F to 158°F (-40°C to 70°C)
	Nonoperating/Storage relative humidity	5% to 90%, noncondensing
Electrical characteristics	Maximum heat dissipation	717 BTU/hr (756.44 kJ/hr)
	Voltage	100-240 VAC
	Maximum power rating	210 W
	PoE power	375 W
	Frequency	50/60 Hz
	Notes	Maximum power rating and maximum heat dissipation are the worst-case theoretical maximum numbers provided for planning the infrastructure with fully loaded PoE (if equipped), 100% traffic, all ports plugged in, and all modules populated. PoE power is the power supplied by the internal power supply. It is dependent on the type and quantity of power supplies and may be supplemented with the use of an external power supply (EPS).
Safety	UL 60950-1; AS/NZS 60950; EN 60825-1 Safety of Laser Products-Part 1; EN 60825-2 Safety of Laser Products-Part 2; IEC 60950-1; CAN/CSA-C22.2 No. 60950-1-03; EN 60950-1/A11; FDA 21 CFR Subchapter J	
Emissions	EN 55022 Class A ICES-003 Class A ANSI C63.4 2003 ETSI EN 300 386 V1.3.3 AS/NZS CISPR 22 Class A EN 61000-4-2 EN 61000-4-3 EN 61000-4-3 EN 61000-4-5 EN 61000-4-6 EN 61000-3-2:2006 EN 61000-3-3:1995 +A1:2001+A2:2005 EMC Directive 2004/108/EC FCC (CFR 47, Part 15) Class A EN 55024:1998+ A1:2001 + A2:2003 EN 61000-4-11:2004 EN 61000-4-8:2001	



Technical Specifications

Telecom	FCC part 68		
Management	IMC - Intelligent Management Center; command-line interface; Web browser; SNMP Manager; Telnet; RMON1; FTP; IEEE 802.3 Ethernet MIB		
Notes	The HP 3G Wireless GSM/WCDMA WAN SIC Module (JF820A) is not approved for use in the same chassis as a Wi-Fi interface (802.11b/g, 802.11b/g/n, etc.) in the European Union.		
Services	3-year, parts only, global next-day advance exchange (UX150E) 3-year, 4-hour onsite, 13x5 coverage for hardware (UX151E) 3-year, 4-hour onsite, 24x7 coverage for hardware (UX154E) 3-year, 4-hour onsite, 24x7 coverage for hardware, 24x7 SW phone support and SW updates (UX157E) 3-year, 24x7 SW phone support, software updates (UX160E) 1-year, post-warranty, 4-hour onsite, 13x5 coverage for hardware (HR549E) 4-year, 4-hour onsite, 24x7 coverage for hardware (UX152E) 4-year, 4-hour onsite, 24x7 coverage for hardware (UX152E) 4-year, 4-hour onsite, 24x7 coverage for hardware (UX155E) 4-year, 4-hour onsite, 24x7 coverage for hardware (UX155E) 4-year, 24x7 SW phone support, software updates (UX161E) 5-year, 4-hour onsite, 13x5 coverage for hardware (UX153E) 5-year, 4-hour onsite, 24x7 coverage for hardware (UX153E) 5-year, 4-hour onsite, 24x7 coverage for hardware (UX153E) 5-year, 4-hour onsite, 24x7 coverage for hardware (UX156E) 5-year, 4-hour onsite, 24x7 coverage for hardware (UX156E) 5-year, 24x7 SW phone support, software updates (UX162E) 3 Yr 6 hr Call-to-Repair Onsite (UX163E) 4 Yr 6 hr Call-to-Repair Onsite (UX163E) 1-year, 4-hour onsite, 24x7 coverage for hardware (HR550E) 1-year, 4-hour onsite, 24x7 coverage for hardware (HR552E) 1-year, 4-hour onsite, 24x7 coverage for hardware (HR552E) 1-year, 4-hour onsite, 24x7 coverage for hardware (HR552E) 1-year, 4-hour onsite, 24x7 coverage for hardware, 24x7 software phone support and software updates (HR551E) Refer to the HP website at: www bn com/networking/services for details on the service-level descriptions		

Refer to the HP website at: www.hp.com/networking/services for details on the service-level descriptions and product numbers. For details about services and response times in your area, please contact your local HP sales office.

HP MSR30-60 DC Router (JF801A)		
Ports	4 SIC slots 6 MIM slots 2 1000BASE-T ports (IEEE 802.3ab Type 1000BASE-T) 2 fixed Gigabit Ethernet SFP ports	
Physical characteristics	Dimensions	17.4(w) x 16.61(d) x 5.2(h) in (44.2 x 42.18 x 13.2 cm) (3U height)
	Weight	29.98 lb (13.6 kg)
Memory and processor	Processor	RISC @ 533 MHz, 512 MB DDR SDRAM, 256 MB compact flash
Mounting	Mounts in an EIA-standard 19 in. telco rack	
Performance	Throughput360 Kpps (64-byte packets)	
	Routing table size	30000 entries (IPv4), 30000 entries (IPv6)
Environment	Operating temperature	32°F to 104°F (0°C to 40°C)
	Operating relative humidity	5% to 90%, noncondensing



•		
	Nonoperating/Storage temperature	-40°F to 158°F (-40°C to 70°C)
	Nonoperating/Storage relative humidity	5% to 90%, noncondensing
Electrical characteristics	Maximum heat dissipation	717 BTU/hr (756.44 kJ/hr)
	DC Voltage	-48 to -60 VDC, rated
	Maximum power rating	210 W
	Notes	Maximum power rating and maximum heat dissipation are the worst-case theoretical maximum numbers provided for planning the infrastructure with fully loaded PoE (if equipped), 100% traffic, all ports plugged in, and all modules populated.
Safety		0; EN 60825-1 Safety of Laser Products-Part 1; EN 60825-2 Safety of Laser)-1; CAN/CSA-C22.2 No. 60950-1-03; EN 60950-1/A11; FDA 21 CFR Subchapter J
Emissions	EN 55022 Class A ICES-003 Class A ANSI C63.4 2003 ETSI EN 300 386 V1.3.3 AS/NZS CISPR 22 Class A EN 61000-4-2 EN 61000-4-3 EN 61000-4-4 EN 61000-4-5 EN 61000-4-5 EN 61000-3-2:2006 EN 61000-3-2:2006 EN 61000-3-3:1995 +A1:2001+A2:2005 EMC Directive 2004/108/EC FCC (CFR 47, Part 15) Class A EN 55024:1998+ A1:2001 + A2:2003 EN 61000-4-11:2004 EN 61000-4-8:2001	
Telecom	FCC part 68	
Management	IMC - Intelligent Management Center; command-line interface; Web browser; SNMP Manager; Telnet; RMON1; FTP; IEEE 802.3 Ethernet MIB	
Notes	The HP 3G Wireless GSM/WCDMA WAN SIC Module (JF820A) is not approved for use in the same chassis as a Wi-Fi interface (802.11b/g, 802.11b/g/n, etc.) in the European Union.	
Services	 3-year, parts only, global next-day advance exchange (UX150E) 3-year, 4-hour onsite, 13x5 coverage for hardware (UX151E) 3-year, 4-hour onsite, 24x7 coverage for hardware (UX154E) 3-year, 4-hour onsite, 24x7 coverage for hardware, 24x7 SW phone support and SW updates (UX157E) 3-year, 24x7 SW phone support, software updates (UX160E) 1-year, post-warranty, 4-hour onsite, 13x5 coverage for hardware (HR549E) 4-year, 4-hour onsite, 24x7 coverage for hardware (UX152E) 4-year, 4-hour onsite, 24x7 coverage for hardware (UX155E) 4-year, 4-hour onsite, 24x7 coverage for hardware (UX155E) 4-year, 4-hour onsite, 24x7 coverage for hardware, 24x7 software phone (UX158E) 4-year, 24x7 SW phone support, software updates (UX161E) 5-year, 4-hour onsite, 13x5 coverage for hardware (UX153E) 5-year, 4-hour onsite, 24x7 coverage for hardware (UX156E) 	



Technical Specifications

5-year, 4-hour onsite, 24x7 coverage for hardware, 24x7 software phone (UX159E)
5-year, 24x7 SW phone support, software updates (UX162E)
3 Yr 6 hr Call-to-Repair Onsite (UX163E)
4 Yr 6 hr Call-to-Repair Onsite (UX164E)
5 Yr 6 hr Call-to-Repair Onsite (UX165E)
1-year, 4-hour onsite, 24x7 coverage for hardware (HR550E)
1-year, 6 hour Call-To-Repair Onsite for hardware (HR553E)
1-year, 24x7 software phone support, software updates (HR552E)
1-year, 4-hour onsite, 24x7 coverage for hardware, 24x7 software phone support and software updates (HR551E)

Refer to the HP website at: www.hp.com/networking/services for details on the service-level descriptions and product numbers. For details about services and response times in your area, please contact your local HP sales office.

RFC 3215 LDP State Machine

Standards and protocols BGP

(applies to all products in series)

DIS	DUP	RFC 3215 LDP State Machine
in	RFC 1163 Border Gateway Protocol (BGP)	RFC 3246 Expedited Forwarding PHB
	RFC 1267 Border Gateway Protocol 3 (BGP-3)	RFC 3268 Advanced Encryption Standard (AES)
	RFC 1657 Definitions of Managed Objects for	Ciphersuites for Transport Layer Security (TLS)
	BGPv4	RFC 3277 IS-IS Transient Blackhole Avoidance
	RFC 1771 BGPv4	RFC 3279 Algorithms and Identifiers for the Internet
	RFC 1772 Application of the BGP	X.509 Public Key Infrastructure Certificate and
	RFC 1773 Experience with the BGP-4 Protocol	Certificate Revocation List (CRL) Profile
	RFC 1774 BGP-4 Protocol Analysis	RFC 3280 Internet X.509 Public Key Infrastructure
	RFC 1965 BGP4 confederations	Certificate and Certificate Revocation List (CRL)
	RFC 1997 BGP Communities Attribute	Profile
	RFC 1998 PPP Gandalf FZA Compression Protocol	RFC 3392 Support BGP capabilities advertisement
	RFC 2385 BGP Session Protection via TCP MD5	RFC 3479 Fault Tolerance for the Label Distribution
	RFC 2439 BGP Route Flap Damping	Protocol (LDP)
		RFC 3564 Requirements for Support of
	Denial of service protection	Differentiated Services-aware MPLS Traffic
	CPU DoS Protection	Engineering
	Rate Limiting by ACLs	RFC 3602 The AES-CBC Cipher Algorithm and Its Use
		with IPsec
	Device management	RFC 3706 A Traffic-Based Method of Detecting Dead
	RFC 1305 NTPv3	Internet Key Exchange (IKE) Peers
	RFC 1945 Hypertext Transfer Protocol HTTP/1.0	RFC 3784 ISIS TE support
	RFC 2271 FrameWork	RFC 3786 Extending the Number of IS-IS LSP
	RFC 2452 MIB for TCP6	Fragments Beyond the 256 Limit
	RFC 2454 MIB for UDP6	RFC 3811 Definitions of Textual Conventions (TCs)
		for Multiprotocol Label Switching (MPLS)
	General protocols	Management
	IEEE 802.1D MAC Bridges	RFC 3812 Multiprotocol Label Switching (MPLS)
	IEEE 802.1p Priority	Traffic Engineering (TE) Management Information
	IEEE 802.1Q VLANs	Base (MIB)
	IEEE 802.1s Multiple Spanning Trees	RFC 3847 Restart signaling for IS-IS
	IEEE 802.1w Rapid Reconfiguration of Spanning Tree	
	RFC 768 UDP	Implementation Agreement - July 2000
	RFC 783 TFTP Protocol (revision 2)	FRF.11.1 Voice over Frame Relay Implementation
	RFC 793 IF IP Protocol (revision 2)	Agreement - May 1997 - Annex J added March 1999
	RFC 791 IP RFC 792 ICMP	FRF.12 Frame Relay Fragmentation Implementation
	גרנ זשב ונויוד	

Technical Specifications

RFC 793 TCP RFC 826 ARP **RFC 854 TELNET RFC 855 Telnet Option Specification RFC 856 TELNET RFC 858 Telnet Suppress Go Ahead Option** RFC 894 IP over Ethernet **RFC 925 Multi-LAN Address Resolution RFC 950 Internet Standard Subnetting Procedure** RFC 959 File Transfer Protocol (FTP) RFC 1006 ISO transport services on top of the TCP: Version 3 RFC 1027 Proxy ARP **RFC 1034 Domain Concepts and Facilities RFC 1035 Domain Implementation and Specification RFC 1042 IP Datagrams** RFC 1058 RIPv1 **RFC 1071 Computing the Internet Checksum** RFC 1091 Telnet Terminal-Type Option **RFC 1122 Host Requirements** RFC 1141 Incremental updating of the Internet checksum RFC 1142 OSI IS-IS Intra-domain Routing Protocol RFC 1144 Compressing TCP/IP headers for lowspeed serial links RFC 1195 OSI ISIS for IP and Dual Environments RFC 1256 ICMP Router Discovery Protocol (IRDP) **RFC 1293 Inverse Address Resolution Protocol** RFC 1315 Management Information Base for Frame Relay DTEs RFC 1332 The PPP Internet Protocol Control Protocol (IPCP) RFC 1333 PPP Link Quality Monitoring RFC 1334 PPP Authentication Protocols (PAP) RFC 1349 Type of Service RFC 1350 TFTP Protocol (revision 2) RFC 1377 The PPP OSI Network Layer Control Protocol (OSINLCP) RFC 1381 SNMP MIB Extension for X.25 LAPB RFC 1471 The Definitions of Managed Objects for the and Routers Link Control Protocol of the Point-to-Point Protocol RFC 1472 The Definitions of Managed Objects for the Clouds Security Protocols of the Point-to-Point Protocol RFC 1490 Multiprotocol Interconnect over Frame Relav RFC 1519 CIDR **RFC 1534 DHCP/BOOTP Interoperation** RFC 1542 Clarifications and Extensions for the **Bootstrap Protocol** RFC 1552 The PPP Internetworking Packet Exchange RFC 1493 Bridge MIB Control Protocol (IPXCP)

Agreement - December 1997 FRF.16.1 Multilink Frame Relay UNI/NNI Implementation Agreement - May 2002 FRF.2.2 Frame Relay Network-to-Network Interface (NNI) Implementation Agreement - March 2002 FRF.20 Frame Relay IP Header Compression Implementation Agreement - June 2001 FRF.3.2 Frame Relay Multiprotocol Encapsulation Implementation Agreement - April 2000 FRF.7 Frame Relay PVC Multicast Service and Protocol Description - October 1994 FRF.9 Data Compression Over Frame Relay Implementation Agreement - January 1996

IP multicast

RFC 1112 IGMP RFC 2236 IGMPv2 RFC 2283 Multiprotocol Extensions for BGP-4 RFC 2362 PIM Sparse Mode RFC 2934 Protocol Independent Multicast MIB for IPv4 **RFC 3376 IGMPv3**

IPv6

RFC 1981 IPv6 Path MTU Discovery RFC 2080 RIPng for IPv6 RFC 2292 Advanced Sockets API for IPv6 RFC 2461 IPv6 Neighbor Discovery RFC 2462 IPv6 Stateless Address Auto-configuration RFC 2463 ICMPv6 RFC 2464 Transmission of IPv6 over Ethernet Networks RFC 2472 IP Version 6 over PPP RFC 2473 Generic Packet Tunneling in IPv6 RFC 2529 Transmission of IPv6 Packets over IPv4 RFC 2545 Use of MP-BGP-4 for IPv6 RFC 2553 Basic Socket Interface Extensions for IPv6 RFC 2740 OSPFv3 for IPv6 RFC 2893 Transition Mechanisms for IPv6 Hosts RFC 3056 Connection of IPv6 Domains via IPv4 RFC 3513 IPv6 Addressing Architecture RFC 3596 DNS Extension for IPv6

MIBs

RFC 1213 MIB II RFC 1229 Interface MIB Extensions RFC 1286 Bridge MIB RFC 1573 SNMP MIB II



Technical Specifications

RFC 1577 Classical IP and ARP over ATM RFC 1613 Cisco Systems X.25 over TCP (XOT) **RFC 1624 Incremental Internet Checksum** RFC 1631 NAT RFC 1638 PPP Bridging Control Protocol (BCP) RFC 1661 The Point-to-Point Protocol (PPP) RFC 1662 PPP in HDLC-like Framing RFC 1695 Definitions of Managed Objects for ATM Management Version 8.0 using SMIv2 RFC 1701 Generic Routing Encapsulation RFC 1702 Generic Routing Encapsulation over IPv4 networks RFC 1721 RIP-2 Analysis RFC 1722 RIP-2 Applicability RFC 1723 RIP v2 RFC 1795 Data Link Switching: Switch-to-Switch Protocol AIW DLSw RIG: DLSw Closed Pages, DLSw Standard Version 1 RFC 1812 IPv4 Routing RFC 1829 The ESP DES-CBC Transform **RFC 1877 PPP Internet Protocol Control Protocol Extensions for Name Server Addresses** RFC 1944 Benchmarking Methodology for Network Interconnect Devices **RFC 1973 PPP in Frame Relay RFC 1974 PPP Stac LZS Compression Protocol** RFC 1990 The PPP Multilink Protocol (MP) **RFC 1994 PPP Challenge Handshake Authentication** Protocol (CHAP) RFC 2091 Trigger RIP RFC 2131 DHCP RFC 2132 DHCP Options and BOOTP Vendor Extensions RFC 2166 APPN Implementer's Workshop Closed Pages Document DLSw v2.0 Enhancements RFC 2205 Resource ReSerVation Protocol (RSVP) -Version 1 Functional Specification **RFC 2280 Routing Policy Specification Language** (RPSL) RFC 2284 EAP over LAN RFC 2338 VRRP RFC 2364 PPP Over AAL5 RFC 2374 An Aggregatable Global Unicast Address Format RFC 2451 The ESP CBC-Mode Cipher Algorithms **RFC 2453 RIPv2** RFC 2510 Internet X.509 Public Key Infrastructure Certificate Management Protocols RFC 2511 Internet X.509 Certificate Request Message Format RFC 2516 A Method for Transmitting PPP Over

RFC 1724 RIPv2 MIB **RFC 1757 Remote Network Monitoring MIB** RFC 1850 OSPFv2 MIB RFC 2011 SNMPv2 MIB for IP RFC 2012 SNMPv2 MIB for TCP RFC 2013 SNMPv2 MIB for UDP **RFC 2233 Interfaces MIB** RFC 2454 IPV6-UDP-MIB RFC 2465 IPv6 MIB RFC 2466 ICMPv6 MIB **RFC 2618 RADIUS Client MIB RFC 2620 RADIUS Accounting MIB** RFC 2674 802.1p and IEEE 802.1Q Bridge MIB RFC 2737 Entity MIB (Version 2) RFC 2863 The Interfaces Group MIB RFC 2933 IGMP MIB RFC 3813 MPLS LSR MIB

Network management

IEEE 802.1D (STP) RFC 1155 Structure of Management Information RFC 1157 SNMPv1 RFC 1905 SNMPv2 Protocol Operations RFC 2272 SNMPv3 Management Protocol RFC 2273 SNMPv3 Applications RFC 2274 USM for SNMPv3 RFC 2275 VACM for SNMPv3 RFC 2575 SNMPv3 View-based Access Control Model (VACM) RFC 3164 BSD syslog Protocol

OSPF

RFC 1245 OSPF protocol analysis RFC 1246 Experience with OSPF RFC 1587 OSPF NSSA RFC 1765 OSPF Database Overflow RFC 1850 OSPFv2 Management Information Base (MIB), traps RFC 2328 OSPFv2 RFC 2370 OSPF Opaque LSA Option RFC 3101 OSPF NSSA

QoS/CoS

IEEE 802.1P (CoS) RFC 2474 DS Field in the IPv4 and IPv6 Headers RFC 2475 DiffServ Architecture RFC 2597 DiffServ Assured Forwarding (AF) RFC 2598 DiffServ Expedited Forwarding (EF) RFC 3168 The Addition of Explicit Congestion Notification (ECN) to IP



HP MSR30 Series

Technical Specifications

Ethernet (PPPoE) **RFC 2644 Directed Broadcast Control** RFC 2661 L2TP RFC 2663 NAT Terminology and Considerations **RFC 2684 Multiprotocol Encapsulation over ATM** Adaptation Layer 5 RFC 2694 DNS extensions to Network Address Translators (DNS ALG) **RFC 2702 Requirements for Traffic Engineering Over** MPLS **RFC 2747 RSVP Cryptographic Authentication** RFC 2763 Dynamic Name-to-System ID mapping support RFC 2765 Stateless IP/ICMP Translation Algorithm (SIIT) RFC 2766 Network Address Translation - Protocol Translation (NAT-PT) RFC 2784 Generic Routing Encapsulation (GRE) RFC 2787 Definitions of Managed Objects for VRRP RFC 2961 RSVP Refresh Overhead Reduction Extensions RFC 2966 Domain-wide Prefix Distribution with Two-Level IS-IS RFC 2973 IS-IS Mesh Groups **RFC 2993 Architectural Implications of NAT** RFC 3022 Traditional IP Network Address Translator (Traditional NAT) RFC 3027 Protocol Complications with the IP Network Address Translator RFC 3031 Multiprotocol Label Switching Architecture RFC 3032 MPLS Label Stack Encoding **RFC 3036 LDP Specification RFC 3046 DHCP Relay Agent Information Option RFC 3063 MPLS Loop Prevention Mechanism RFC 3065 Support AS confederation** RFC 3137 OSPF Stub Router Advertisement RFC 3209 RSVP-TE Extensions to RSVP for LSP Tunnels RFC 3210 Applicability Statement for Extensions to **RSVP** for LSP-Tunnels RFC 3212 Constraint-Based LSP setup using LDP (CR-LDP) RFC 3214 LSP Modification Using CR-LDP

Security

IEEE 802.1X Port Based Network Access Control RFC 1321 The MD5 Message-Digest Algorithm RFC 2082 RIP-2 MD5 Authentication RFC 2104 Keyed-Hashing for Message Authentication RFC 2138 RADIUS Authentication RFC 2209 RSVP-Message Processing RFC 2246 Transport Layer Security (TLS) RFC 2716 PPP EAP TLS Authentication Protocol RFC 2865 RADIUS Authentication RFC 2866 RADIUS Accounting RFC 3567 Intermediate System (IS) to IS Cryptographic Authentication

VPN

RFC 2403 - HMAC-MD5-96 RFC 2404 - HMAC-SHA1-96 RFC 2405 - DES-CBC Cipher algorithm RFC 2547 BGP/MPLS VPNs RFC 2796 BGP Route Reflection - An Alternative to Full Mesh IBGP RFC 2842 Capabilities Advertisement with BGP-4 RFC 2858 Multiprotocol Extensions for BGP-4 RFC 2918 Route Refresh Capability for BGP-4 RFC 3107 Carrying Label Information in BGP-4

IPsec

RFC 1828 IP Authentication using Keyed MD5 RFC 2401 IP Security Architecture RFC 2402 IP Authentication Header RFC 2406 IP Encapsulating Security Payload RFC 2407 - Domain of interpretation RFC 2410 - The NULL Encryption Algorithm and its use with IPsec RFC 2411 IP Security Document Roadmap RFC 2412 – OAKLEY RFC 2865 - Remote Authentication Dial In User Service (RADIUS)

IKEv1

RFC 2865 - Remote Authentication Dial In User Service (RADIUS) RFC 3748 - Extensible Authentication Protocol (EAP)



HP MSR30 Series

QuickSpecs

Transceivers

HP MSR30 Series	
accessories	

Transceivers	
HP X110 100M SFP LC FX Transceiver	JD102B
HP X110 100M SFP LC LX Transceiver	JD120B
HP X110 100M SFP LC LH40 Transceiver	JD090A
HP X110 100M SFP LC LH80 Transceiver	JD091A
HP X120 1G SFP LC SX Transceiver	JD118B
HP X120 1G SFP LC LX Transceiver	JD119B
HP X124 1G SFP LC LH40 1310nm Transceiver	JD061A
HP X120 1G SFP LC LH40 1550nm Transceiver	JD062A
HP X125 1G SFP LC LH70 Transceiver	JD063B
HP X120 1G SFP LC LH100 Transceiver	JD103A
HP X120 1G SFP LC BX 10-U Transceiver	JD098B
HP X120 1G SFP LC BX 10-D Transceiver	JD099B
Cables	
HP X200 V.24 DTE 3m Serial Port Cable	JD519A
HP X200 V.24 DCE 3m Serial Port Cable	JD521A
HP X200 V.35 DTE 3m Serial Port Cable	JD523A
HP X200 V.35 DCE 3m Serial Port Cable	JD525A
HP X200 X.21 DTE 3m Serial Port Cable	JD527A
HP X200 X.21 DCE 3m Serial Port Cable	JD529A
HP X260 RS449 3m DTE Serial Port Cable	JF825A
HP X260 RS449 3m DCE Serial Port Cable	JF826A
HP X260 RS530 3m DTE Serial Port Cable	JF827A
HP X260 RS530 3m DCE Serial Port Cable	JF828A
HP X260 Auxiliary Router Cable	JD508A
HP X260 E1 RJ45 3m Router Cable	JD509A
HP X260 E1 RJ45 20m Router Cable	JD517A
HP X260 E1 BNC 75 ohm 3m Router Cable	JD175A
HP X260 E1 BNC 20m Router Cable	JD514A
HP X260 E1 BNC 75 ohm 40m Router Cable	JD516A
HP X260 E1 RJ45 BNC 75-120 ohm Conversion Router Cable	JD511A
HP X260 2E1 BNC 3m Router Cable	JD643A
HP X260 T1 Router Cable	JD518A
HP X260 T1 Voice Router Cable	JD535A
HP X260 8T1 RJ45 3m Router Cable	JD639A
HP X260 T3/E3 Router Cable	JD531A
HP X260 E3-30 E3/T3 Router Cable	JD533A
HP X260 E1 4-port IMA Router Cable	JD638A
HP CAB-75ohm 8E1-3m-BNC-IMA	JD927A
HP X260 8E1 BNC 75 ohm 3m Router Cable	JD512A



Accessories

HP MSR30 Series

HP X260 SIC-8AS RJ45 0.28m Router Cable	JD642A
HP X200 Transit Plug D25F MP8(S) Single Cable	JD636A
HP X200 Transit Cable RJ45 0.5m Single Cable	JD641A
HP X260 mini D-28 to 4-RJ45 0.3m Router Cable	JG263A
Power Supply	
HP RPS 800 Redundant Power Supply	JD183A
Router Modules	
HP MSR Encryption Accelerator Advanced Module	JD608A
HP MSR Standard Encryption Accelerator Module	JD609A
HP MSR Voice Co-processor Module	JD610A
HP MSR 32-channel Voice Processor Module	JD598A
HP MSR 24-channel Voice Processor Module	JD599A
HP MSR 16-channel Voice Processor Module	JD600A
HP MSR 8-channel Voice Processor Module	JD601A
HP MSR 9-port 10/100Base-T PoE Switch DSIC Module	JD574B
HP MSR 9-port 10/100Base-T PoE Switch DSIC Module	JD621A
HP MSR 4-port 10/100Base-T Switch SIC Module	JD573B
HP MSR 4-port 10/100Base-T PoE Switch SIC Module	JD620A
HP MSR 1-port 10/100Base-T SIC Module	JD545B
HP MSR 1-port 100Mbt SFP SIC Router Module	JF280A
HP MSR 1-port 10/100/1000 SIC MSR Module	JD572A
HP MSR 2-port FXO SIC MSR Module	JD558A
HP MSR 1-port FXO SIC MSR Module	JD559A
HP MSR 2-port FXS SIC MSR Module	JD560A
HP MSR 1-port FXS SIC MSR Module	JD561A
HP MSR 2-port ISDN-S/T Voice Interface SIC Module	JF821A
HP MSR 2FXS+1FXO Voice Interface SIC MSR Module	JD632A
HP MSR 1-port E1-Voice SIC MSR Module	JD575A
HP MSR 1-port T1-Voice SIC MSR Module	JD576A
HP MSR 1-Port Fractional E1 SIC MSR Module	JD634B
HP MSR 2-port E1/Fractional E1 (75ohm) SIC Module	JF842A
HP MSR 1-port Fractional SIC MSR Module	JD538A
HP MSR 1-port Analog Modem SIC MSR Module	JD536A
HP MSR 1-port ADSL2+ SIC MSR Module	JD537A
HP MSR 1-port ADSL over ISDN SIC Module	JG056B
HP MSR 1-port 8-wire G.SHDSL (RJ45) DSIC Module	JG191A
HP MSR 1-port Enhanced Serial SIC MSR Module	JD557A
HP MSR 1-port ISDN-S/T SIC MSR Module	JD571A
HP MSR 8-port Asynchronous Serial SIC Module	JF281A
HP MSR 16-port Async Serial SIC Module	JG186A
HP MSR 802.11b/g/n Wireless Access Point SIC Module	JF819A



HP MSR 802.11b/g/n Wireless Access Point SIC Module (NA)	JG211A
HP MSR 2-port 10/100 MIM MSR Module	JD613A
HP MSR 4-Port 10/100Base-TX MSR Module	JD551A
HP MSR 2-port 10/100/1000BASE-T MIM MSR Module	JD548A
HP MSR 16-port 10/100 MIM MSR Module	JD569A
HP MSR 16-port 10/100 PoE MIM MSR Module	JD618A
HP MSR 24-Port 10/100 DMIM MSR Module	JD564A
HP MSR 24-port 10/100 PoE DMIM MSR Module	JD619A
HP MSR 2-port Enhanced Serial MIM MSR Module	JD540A
HP MSR 4-port Enhanced Serial MIM MSR Module	JD541A
HP MSR 8-port Enhanced Sync/Async Interface MSR Module	JD552A
HP MSR 8p Async Serial Intrfc MIM MSR Module	JF840A
HP MSR 16p Async Serial Intrfc MIM MSR Module	JF841A
HP MSR 4-port FXO MIM MSR Module	JD542A
HP MSR 2-port FXO MIM MSR Module	JD543A
HP MSR 4-port FXS MIM MSR Module	JD553A
HP MSR 16-port FXS Voice Interface MIM Module	JF822A
HP MSR 4-port ISDN BRI S/T Voice Interface MIM Module	JF837A
HP MSR 4-port Voice E/M MIM MSR Module	JD539A
HP MSR 1-Port E1 Voice MIM MSR Module	JD565A
HP MSR 2-port E1-Voice MIM MSR Module	JD567A
HP MSR 1-port T1 Voice MIM MSR Module	JD566A
HP MSR 2-port T1-Voice MIM MSR Module	JD568A
HP MSR 2-port CE1/PRI MIM MSR Module	JD544A
HP MSR 2-port T1/CT1/PRI MIM Module	JD549A
HP MSR 4-port E1/CE1/PRI MIM Module	JD550A
HP MSR 8-port E1/CE1/PRI (750hm) MIM Module	JD563A
HP MSR 8-port E1/Fractional E1 (750hm) MIM Module	JF255A
HP MSR 4-port T1 IMA MIM Module	JD556A
HP MSR 1-port T3/CT3/FT3 MIM Module	JD628A
HP MSR 1-port E3/CE3/FE3 MIM Module	JD630A
HP MSR 1-port 4-Wire G.SHDSL MIM Module	JD547A
HP MSR 1-port OC-3c/STM-1c ATM SFP MIM Module	JD624A
HP MSR 1-port OC-3c/STM-1c POS MIM Module	JG193A
HP MSR 4-port T1/Fractional T1 MIM Module	JF254B
HP MSR 8-port E1 IMA (750hm) MIM Module	JD555B
HP MSR 1-port E1/CE1/PRI SIC Module	JF253B
HP MSR 4-port E1/Fractional E1 MIM Module	JF257B
HP MSR 4-port FXS/1-port FXO DSIC Module	JG189A
HP MSR HSPA/WCDMA SIC Module	JG187A
NEW HP MSR Open Application Platform (OAP) with VMware vSphere MIM Module	JG532A



Power cords	
HP X290 MSR30 1m RPS Cable	JD637A
Memory	
HP MSR 256MB SDRAM	JD647A
HP MSR 512MB SDRAM	JD648A
Telephony modules	
NEW HP MSR Small Survivable Branch Communication MIM Module pwrd by Microsoft Lync	JG587A
NEW HP MSR Medium Survivable Branch Communication MIM Module pwrd by Microsoft Lync	JG588A
HP MSR30-10 Router (JF816A)	
HP MSR 16-port 10/100Base-T Switch XMIM Module	JF279A
HP MSR 24-port 10/100Base-T Switch XMIM Module	JF276A
HP MSR30-10 DC Router (JG184A)	
HP MSR 16-port 10/100Base-T Switch XMIM Module	JF279A
HP MSR 24-port 10/100Base-T Switch XMIM Module	JF276A
HP MSR30-16 Router (JF233A)	
HP X600 1G Compact Flash Card	JC684A
HP X600 512M Compact Flash Card	JC685A
HP X600 256M Compact Flash Card	JC686A
HP MSR30-16 PoE Router (JF234A)	
HP X600 1G Compact Flash Card	JC684A
HP X600 512M Compact Flash Card	JC685A
HP X600 256M Compact Flash Card	JC686A
HP MSR30-20 Router (JF284A)	
HP X600 1G Compact Flash Card	JC684A
HP X600 512M Compact Flash Card	JC685A
HP X600 256M Compact Flash Card	JC686A
HP MSR30-20 PoE Router (JF802A)	
HP X600 1G Compact Flash Card	JC684A
HP X600 512M Compact Flash Card	JC685A
HP X600 256M Compact Flash Card	JC686A
HP MSR30-20 DC Router (JF235A)	
HP X600 1G Compact Flash Card	JC684A
HP X600 512M Compact Flash Card	JC685A
HP X600 256M Compact Flash Card	JC686A
HP MSR30-40 Router (JF229A)	
HP X600 1G Compact Flash Card	JC684A
HP X600 512M Compact Flash Card	JC685A
HP X600 256M Compact Flash Card	JC686A



HP MSR30-40 PoE Router (JF803A)	
HP X600 1G Compact Flash Card	JC684A
HP X600 512M Compact Flash Card	JC685A
HP X600 256M Compact Flash Card	JC686A
HP MSR30-40 DC Router (JF287A)	
HP X600 1G Compact Flash Card	JC684A
HP X600 512M Compact Flash Card	JC685A
HP X600 256M Compact Flash Card	JC686A
HP MSR30-60 Router (JF230A)	
HP X600 1G Compact Flash Card	JC684A
HP X600 512M Compact Flash Card	JC685A
HP X600 256M Compact Flash Card	JC686A
HP MSR30-60 PoE Router (JF804A)	
HP X600 1G Compact Flash Card	JC684A
HP X600 512M Compact Flash Card	JC685A
HP X600 256M Compact Flash Card	JC686A
HP MSR30-60 DC Router (JF801A)	
HP X600 1G Compact Flash Card	JC684A
HP X600 512M Compact Flash Card	JC685A
HP X600 256M Compact Flash Card	JC686A

Accessory Product Details

NOTE: Details are not available for all accessories. The following specifications were available at the time of publication.

HP X120 1G SFP LC SX	Ports	1 LC 1000BASE-SX port	
Transceiver (JD118B)	Connectivity	Connector type	LC
A small form-factor		Wavelength	850 nm
pluggable (SFP) Gigabit SX transceiver that provides a	Physical characteristics	Dimensions	2.17(d) x 0.6(w) x 0.46(h) in. (5.51 x 1.52 x 1.17 cm)
full-duplex Gigabit solution		Full configuration weight	0.04 lb. (0.02 kg)
up to 550m on a Multimode fiber.	Electrical characteristics	Power consumption typical	0.8 W
		Power consumption maximum	1.0 W
	Cabling	Maximum distance: • FDDI Grade distance = 220 • OM1 = 275m • OM2 = 500m • OM3 = Not Specified by st	
		Cable length	up to 550m
		Fiber type	Multi Mode
	Services	the service-level descriptio	www.hp.com/networking/services for details on ns and product numbers. For details about services area, please contact your local HP sales office.
		1 SFP 1000BASE-LX port (IEEE 802.3z Type 1000BASE-LX)	
HP X120 1G SFP LC LX	Ports	1 SFP 1000BASE-LX port (IE	EEE 802.3z Type 1000BASE-LX)
HP X120 1G SFP LC LX Transceiver (JD119B)	Ports Connectivity	1 SFP 1000BASE-LX port (IE Connector type	EEE 802.3z Type 1000BASE-LX) LC
		•	
Transceiver (JD119B) A small form-factor pluggable (SFP) Gigabig LX transceiver that provides a	Connectivity	Connector type	LC
Transceiver (JD119B) A small form-factor pluggable (SFP) Gigabig LX transceiver that provides a full duplex Gigabit solution	Connectivity	Connector type Wavelength	LC 1300 nm 2.17(d) x 0.6(w) x 0.46(h) in. (5.51 x 1.52 x 1.17 cm)
Transceiver (JD119B) A small form-factor pluggable (SFP) Gigabig LX transceiver that provides a	Connectivity	Connector type Wavelength Dimensions Full configuration weight	LC 1300 nm 2.17(d) x 0.6(w) x 0.46(h) in. (5.51 x 1.52 x 1.17 cm)
Transceiver (JD119B) A small form-factor pluggable (SFP) Gigabig LX transceiver that provides a full duplex Gigabit solution up to 550m on MMF or	Connectivity Physical characteristics	Connector type Wavelength Dimensions Full configuration weight Power consumption	LC 1300 nm 2.17(d) x 0.6(w) x 0.46(h) in. (5.51 x 1.52 x 1.17 cm) 0.04 lb. (0.02 kg)
Transceiver (JD119B) A small form-factor pluggable (SFP) Gigabig LX transceiver that provides a full duplex Gigabit solution up to 550m on MMF or	Connectivity Physical characteristics	Connector type Wavelength Dimensions Full configuration weight Power consumption typical Power consumption	LC 1300 nm 2.17(d) x 0.6(w) x 0.46(h) in. (5.51 x 1.52 x 1.17 cm) 0.04 lb. (0.02 kg) 0.8 W 1.0 W
Transceiver (JD119B) A small form-factor pluggable (SFP) Gigabig LX transceiver that provides a full duplex Gigabit solution up to 550m on MMF or	Connectivity Physical characteristics Electrical characteristics	Connector type Wavelength Dimensions Full configuration weight Power consumption typical Power consumption maximum Cable type:	LC 1300 nm 2.17(d) x 0.6(w) x 0.46(h) in. (5.51 x 1.52 x 1.17 cm) 0.04 lb. (0.02 kg) 0.8 W 1.0 W
Transceiver (JD119B) A small form-factor pluggable (SFP) Gigabig LX transceiver that provides a full duplex Gigabit solution up to 550m on MMF or	Connectivity Physical characteristics Electrical characteristics	Connector type Wavelength Dimensions Full configuration weight Power consumption typical Power consumption maximum Cable type: Either single mode or multi Maximum distance: • 550m for Multimode	LC 1300 nm 2.17(d) x 0.6(w) x 0.46(h) in. (5.51 x 1.52 x 1.17 cm) 0.04 lb. (0.02 kg) 0.8 W 1.0 W



Accessory Product Details

HP X125 1G SFP LC LH40	Ports	1 LC 1000Base-LH port (no IEEE standard exists for 1550 nm optics)		
1310nm Transceiver	Connectivity	Connector type LC		
(JD061A)	connectivity	Wavelength	1310 nm	
A small form-factor pluggable SFP Gigabit LH4C	Physical characteristics	Dimensions	2.17(d) x 0.6(w) x 0.46(h) in. (5.51 x 1.52 x 1.17 cm)	
		Full configuration weight	0.04 lb. (0.02 kg)	
transceiver that provides a full duplex Gigabit solution	Electrical characteristics		-	
up to 40km on a single- mode fiber.		Power consumption maximum	1.0 W	
mode noen.	Cabling	Cable type:		
		Single-mode fiber optic, co	mplying with ITU-T G.652;	
		Maximum distance:		
		• 40km distance		
		Fiber type	Single Mode	
	Services	Refer to the HP website at www.hp.com/networking/services for det the service-level descriptions and product numbers. For details about and response times in your area, please contact your local HP sales o		
HP X120 1G SFP LC LH40	Ports	1 LC 1000BASE-LH port (no IEEE standard exists for 1550 nm optics)		
1550nm Transceiver	Connectivity	Connector type	LC	
(JD062A)		Wavelength	1550 nm	
A small form-factor	Physical characteristics	Dimensions	2.17(d) x 0.6(w) x 0.46(h) in. (5.51 x 1.52 x 1.17 cm)	
pluggable (SFP) Gigabit LH40 transceiver that		Full configuration weight	0.04 lb. (0.02 kg)	
provides a full-duplex	Electrical characteristics	Power consumption typical	l 0.8 W	
Gigabit solution up to 40 km on a single mode fiber.		Power consumption maximum	1.0 W	
	Cabling	Cable type:		
		Single-mode fiber optic, complying with ITU-T G.652; Maximum distance:		
		• 40km distance		
		Fiber type	Single Mode	
	Services	Refer to the HP website at www.hp.com/networking/services for details the service-level descriptions and product numbers. For details about se and response times in your area, please contact your local HP sales offic		



Accessory Product Details

HP X125 1G SFP LC LH70	Ports	1 LC 1000BASE-LH port (no IEEE standard exists for 1550 nm optics)		
Transceiver (JD063B)	Connectivity	Connector type	LC	
A small form-factor		Wavelength	1550 nm	
pluggable (SFP) Gigabit LH70 transceiver that provides a full-duplex Gigabit solution up to 70km on a single-mode fiber.	Physical characteristics	Dimensions	2.17(d) x 0.6(w) x 0.46(h) in. (5.51 x 1.52 x 1.17 cm)	
		Full configuration weight	0.04 lb. (0.02 kg)	
	Electrical characteristics	Power consumption typical	0.8 W	
		Power consumption maximum	1.0 W	
	Cabling	Cable type: Single-mode fiber optic, co	mplying with ITU-T G.652;	
		Maximum distance: • 70km		
		Fiber type	Single Mode	
	Services	Refer to the HP website at www.hp.com/networking/services for details on the service-level descriptions and product numbers. For details about service and response times in your area, please contact your local HP sales office.		
HP MSR 1-port ADSL over ISDN SIC Module (JG056B)	Physical characteristics	Dimensions	12.8(d) x 8.3(w) x 4.2(h) in. (32.51 x 21.08 x 10.67 cm)	
		Weight	1.41 lb. (0.64 kg)	
	Notes	this module only provide ISDN U interface		
	Services	Refer to the HP website at: www.hp.com/networking/services for details on the service-level descriptions and product numbers. For details about services and response times in your area, please contact your local HP sales office.		
HP MSR 1-port 8-wire G.SHDSL (RJ45) DSIC	Physical characteristics	Dimensions	12.8(d) x 8.3(w) x 4.2(h) in. (32.51 x 21.08 x 10.67 cm)	
Module (JG191A)		Weight	0.99 lb. (0.45 kg)	
	Services	Refer to the HP website at: www.hp.com/networking/services for details of the service-level descriptions and product numbers. For details about serv and response times in your area, please contact your local HP sales office.		
HP MSR 8-port Async	Connectivity	Bit rate	115.2Kbps	
Serial SIC Module (JF281A)		Interface	RS232	
	Services	Refer to the HP website at: www.hp.com/networking/services for details on the service-level descriptions and product numbers. For details about services and response times in your area, please contact your local HP sales office.		



Accessory Product De	tails			
HP MSR 16-port Async Serial SIC Module (JG186A)	Physical characteristics	Dimensions	12.8(d) x 8.3(w) x 4.2(h) in. (32.51 x 21.08 x 10.67 cm)	
		Weight	0.99 lb. (0.45 kg)	
	Services	Refer to the HP website at: www.hp.com/networking/services for details on the service-level descriptions and product numbers. For details about services and response times in your area, please contact your local HP sales office.		
HP MSR 802.11b/g/n Wireless Access Point SIC	Physical characteristics	Dimensions	12.8(d) x 8.3(w) x 4.2(h) in. (32.51 x 21.08 x 10.67 cm)	
Module (NA) (JG211A)		Weight	1.1 lb. (0.5 kg)	
	Services	Refer to the HP website at: www.hp.com/networking/services for details on the service-level descriptions and product numbers. For details about service and response times in your area, please contact your local HP sales office.		
HP MSR 4-port	Connectivity	Interface	4*RJ45	
T1/Fractional T1 MIM Module (JF254B)	Physical characteristics	Dimensions	13.4(d) x 9.4(w) x 4.5(h) in. (34.04 x 23.88 x 11.43 cm)	
		Weight	1.7 lb. (0.77 kg)	
	Services	Refer to the HP website at: www.hp.com/networking/services for details on the service-level descriptions and product numbers. For details about services and response times in your area, please contact your local HP sales office.		
HP MSR 8-port E1 IMA	Connectivity	E1: 2.048 Mbps		
(75ohm) MIM Module		Interface	D68, ITU-G.703, ITU-G.704	
(JD555B)	Physical characteristics	Dimensions	13.4(d) x 9.4(w) x 4.5(h) in. (34.04 x 23.88 x 11.43 cm)	
		Weight	2.91 lb. (1.32 kg)	
	Services	Refer to the HP website at: www.hp.com/networking/services for details or the service-level descriptions and product numbers. For details about servic and response times in your area, please contact your local HP sales office.		
HP MSR 1-port E1/CE1/PRI	Connectivity	E1: 2.048 Mbps		
SIC Module (JF253B)		Interface	D15	
	Physical characteristics	Dimensions	12.8(d) x 8.3(w) x 4.2(h) in. (32.51 x 21.08 x 10.67 cm)	
		Weight	1.1 lb. (0.5 kg)	
	Notes	support 75ohm cable direct connection, can support 1200hm connection but need to JD511A (75-120 ohm convertor)		
	Services	Refer to the HP website at: www.hp.com/networking/services for details on the service-level descriptions and product numbers. For details about service and response times in your area, please contact your local HP sales office.		



Accessory Product De	etails			
HP MSR 4-port	Connectivity	E1: 2.048 Mbps		
E1/Fractional E1 MIM Module (JF257B)		Interface	one D25 connector	
	Physical characteristics	Dimensions	13.4(d) x 9.4(w) x 4.5(h) in. (34.04 x 23.88 x 11.43 cm)	
		Weight	2.91 lb. (1.32 kg)	
	Services	Refer to the HP website at: www.hp.com/networking/services for details or the service-level descriptions and product numbers. For details about servic and response times in your area, please contact your local HP sales office.		
HP MSR 4-port FXS / 1-	Connectivity	Interface	5*RJ11	
port FXO DSIC Module (JG189A)	Physical characteristics	Dimensions	12.8(d) x 8.3(w) x 4.2(h) in. (32.51 x 21.08 x 10.67 cm)	
		Weight	1.19 lb. (0.54 kg)	
	Services	Refer to the HP website at: www.hp.com/networking/services for deta the service-level descriptions and product numbers. For details about and response times in your area, please contact your local HP sales of		
HP MSR HSPA/WCDMA SIC	Connectivity	Interface	2*TNC RF, 1*RJ45	
Module (JG187A)	Physical characteristics	Dimensions	12.8(d) x 8.3(w) x 4.2(h) in. (32.51 x 21.08 x 10.67 cm)	
		Weight	1.41 lb. (0.64 kg)	
	Services	Refer to the HP website at: www.hp.com/networking/services for details on the service-level descriptions and product numbers. For details about service and response times in your area, please contact your local HP sales office.		
HP X600 1G Compact Flash Card (JC684A)	Physical characteristics	Dimensions	4.96(d) x 8.82(w) x 2.56(h) in. (12.6 x 22.4 x 6.5 cm)	
		Weight	0.33 lb. (0.15 kg)	
	Services	Refer to the HP website at: www.hp.com/networking/services for details o the service-level descriptions and product numbers. For details about servi and response times in your area, please contact your local HP sales office.		
HP X600 512M Compact Flash Card (JC685A)	Physical characteristics	Dimensions	4.96(d) x 8.82(w) x 2.56(h) in. (12.6 x 22.4 x 6.5 cm)	
		Weight	0.33 lb. (0.15 kg)	
	Services	Refer to the HP website at: www.hp.com/networking/services for details on the service-level descriptions and product numbers. For details about services and response times in your area, please contact your local HP sales office.		



Accessory Product Details

HP X600 256M Compact Flash Card (JC686A)	Physical characteristics	Dimensions	4.96(d) x 8.82(w) x 2.56(h) in. (12.6 x 22.4 x 6.5 cm)
		Weight	0.33 lb. (0.15 kg)
	Services	the service-level description	: www.hp.com/networking/services for details on ons and product numbers. For details about services r area, please contact your local HP sales office.

To learn more, visit: www.hp.com/networking

© Copyright 2013 Hewlett-Packard Development Company, L.P. The information contained herein is subject to change without notice. The only warranties for HP products and services are set forth in the express warranty statements accompanying such products and services. Nothing herein should be construed as constituting an additional warranty. HP shall not be liable for technical or editorial errors or omissions contained herein.

