

2006-07 Tiger Men s Basketball

November

13	Hart ford	7:00
16	Samford	7:00
19	@ Kansas #	8:00
21	@ Western Kentucky #	7:00
24	Tennessee Chattanooga ##	8:00
25	Tennessee State/Prairie View ##	2:30/5:00
Dece	ember	
1	Vermont	7:00
5	@ William & Mary *	8:00
16	Temple	2:00
20	@ Georgetown (Verizon Center)	7:30
29	W inston-Salem	7:00
Janu	ary	
3	Virginia Commonwealth *	7:00
6	@ Georgia State *	2:00
8	@ Delaware *	7:00
11	George Mason *	7:00
13	@ Virginia Commonwealth *	7:30

16	Temple	2:00
20	@ Georgetown (Verizon Center)	7:30
29	W inston-Salem	7:00
Janu	ary	
3	Virginia Commonwealth *	7:00
6	@ Georgia State *	2:00
8	@ Delaware *	7:00
		T . 00

7:00

7:00

2:00

7:00

4:00

7:00

7:00

@ Loyola * 15

- 18 @ Hofstra *
- 20 UNC Wilmington *
- 24 Delaware *
- Hofstra * 27
- @James Madison * 29 31 Northeastern *

Fobruary

reor	Tuary	
3	@ Drexel *	4:00
7	@ Northeastern *	7:00
10	Georgia State *	2:00
14	James Madison *	7:00
17	@ Bracket Buster	TBD
21	@ Old Dominion *	7:00
24	Drexel *	Noon

March

2-5 @ CAA Tournament (Richmond Colesium)

All Game Times Are Eastern Standard Time

First and Second Rounds, Findlay Toyota Las Vegas Invitational ## Championship Round, Findlay Toyota Las Vegas Invitational @ Orleans Arena

* Colonial Athletic Association games

Plack





TULISO

TOUGOUS MEN'S BASKEtball Guide

MUSON

ONTOTY.

Lund



ar

Sonior Guard



Dennard Abraha

Fonward

Unstonn **Tubbs**

Senior Forward



ташерия 33



1000

Junior Forward

Gean Raboin

Marc **Pratt**i


Forward


TOLEON


USDA

unior Forward












Senior · Forward





Sophomore - Forward







Senior - Guard






Senior · Forward








Jonathan H

Junior · Forward











Player Propies

Towson University

Touson

Junior Forward Sean Raboin

Dennard Abraham

Senior Forward $\,\cdot\,$ 6-8, 245 lbs. Owings Mills, Md. $\,\cdot\,$ Notre Dame Academy $\,\cdot\,$ Sport Studies Major

Towson's big force underneath ... one of the Tigers' captains this season ... showed marked improvement as his junior year progressed.

2005-2006 Season: Played a major role in what went on underneath the basket for the Tigers ... a starter in 27 of 28 games ... 3rd leading scorer with a 12.0 average ... registered his career high of 27 points to show the way in the home win over Virginia Commonwealth ... previous career high was 21 in win at Delaware ... second leading rebounder (6.3) ... scored in double figures 18 times ... had his first double-double (10 boards, 13 points) in the victory over UMBC ... had his second double-double (11 points, 10 boards) in loss to ODU ... 3rd doubledouble came at George Mason (17 points, 11 rebounds) ... 4th was in the regular season finale against Northeastern (23 points, 11 boards) ... his play picked up as the season progressed ... in the final 6 games of the regular season he averaged 17.7 ppg, 8.7 rpg, 37.2 minutes per game, shot .522 from the floor and sank 9 treys ... likes to shoot the long ball and made 21 of 71 attempts from beyond the arc.

At South Plains College: Dennard transferred from South Plains College in Levelland, Texas where he was a first team and honorable mention All-Western Junior College Athletic Conference selection ... in his freshman year he started 10 of 32 games, averaging 11.4 points and 5.5 rebounds ... in 2004-05 he started 20 of 28 games, leading the Texans in scoring with a 17.4 average, and in rebounding with a 7.7 clip ... in two years Dennard scored 850 points (14.2 avg.) and collected 391 rebounds (6.5 avg.) in leading the Texans to a 45-18 record ... iGuys like this donit come along very often,î said South Plains coach Steve Green. iHe's got excellent skills for a player his size. He can shoot the three as good as he can take the ball to the basket.î In High School: Dennard attended Franklin and Owings Mills H.S. in Baltimore County before finishing his prep career at Notre Dame Academy in Middleburg, Va., the same school attended by Towson's recent 1,000-career point scorer, Jamaal Gilchrist (2002-04) ... he averaged 15.0 points, 10.0 rebounds and 3.0 blocks in helping the Dragons to a league championship ... he was a first team All-Conference selection while at Notre Dame Academy.

Background/Personal: Surname is Dennard John Abraham ... played on the same AAU Baltimore Select team as Carmello Anthony (Syracuse/Denver Nuggets), Todd Galloway (Florida State), Jai Lewis (George Mason) and Kenny Minor (Manhattan) ... his brother, Dwayne, enjoyed a stellar two years at Howard (Tex.) College ... that 6-8, 240-pounder is now attending Florida Southern and majoring in graphic design ... Dennard and Dwayne went headto-head in the Western Junior College Athletic Conference four times ... Dennardís South Plains squad won the first three ... Dwayne's Howard team won the final encounter 65-58 ... Dennard works part-time as a sheet rocker and mowing grass during the summer months for his older brother, Manson ... the person he most admires is his mom ... hobbies include ipopping tagsi or shopping ... shares a birthday with Towson teammate Velmar Coleman ... favorite athlete is Michael Jordan ... favorite actor is Denzel Washington ... most memorable experience to date was sinking a three pointer at the buzzer to beat Woodlawn High School 57-54 ... his ambition is to play professional basketball ... son of Patricia Abraham ... born February 22, 1984 in Baltimore.



Dennard's Career Highs

Points: 27, vs. VCU, 2/15/2006 23, vs. Northeastern, 2/25/2006

Rebounds: 11, Many Times

FGM: 10, Many Times

FGA: 22, vs. Northeastern, 2/25/2006

3 Pt.-FGM: 3, vs. VCU, 2/15/2006

3 Pt.-FGA: 8, vs. Northeastern, 2/25/2006

FTM: 4, Many Times

FTA: 8, vs. Loyola, 11/19/2005

Assists: 4, vs. Morgan State, 11/28/2005

Blocks: 2, Many Times

Steals: 2, @ George Mason, 2/11/2006

Turnovers: 3, vs. Many Times

Minutes: 38, Many Times



Trevan Jackson

Senior Guard · 6-0, 182 lbs. Fort Washington, Md. · Friendly H.S. · Graphic Design Major

Fourth year with the program ... plays the off guard mostly but also sees duty at the point ... contributes off the bench.

2005-2006 Season: A starter in 3 consecutive games against William & Mary, Northeastern and American University ... scored his season high at American University, netting 10 points ... played a season high 28 minutes at AU and also in the home victory over William & Mary ... after the AU game he came off the bench, scoring just 5 points the rest of the way ... averaged 23.7 minutes as a starter and 6.15 minutes as a sub.


2004-2005 Season: The first guard off the bench ... started 8 games, averaging 16.1 minutes per game ... started the last 3 games of the season ... scored in double figures 4 times, hitting his season high of 12 points at UMBC ... he matched that in the regular season finale at home against Drexel ... played a career high 39 minutes at VMI, scoring 11 points, grabbing 4 rebounds and registering a career high 7 assists ... netted 10 points in the home victory over James Madison ... did not play in the Norfolk State game.

2003-2004 Season: A starter in 9 games during the first half of the season when the Tigers were starting an all freshman backcourt ... averaged over 22 minutes and 7.3 points per game in the first 12 games, averaged half that (11 minutes, 3.5 points) the rest of the way ... registered a number of his career highs in a home game against Virginia Tech ... had career high points (22), rebounds (7) and assists (3) against the Hokies ... also played a career high 34 minutes in that contest before fouling out late ... garnered the only weekly honor for Tiger Basketball in 2003-04 when he was named CAA Rookie of the Week for helping Towson beat Loyola ... Trevan scored 13 of his 15 points in the second half ... that win over the Greyhounds snapped a 12-game road losing streak for the Tigers ... his best showing late in the year came at Drexel when he tallied a team high 16 points, making 8 of 10 free throws.

At Friendly H.S.: Trevan averaged 17.6 points, 6.0 rebounds, 7.0 assists and 4.0 steals per game for the Friendly Patriots ... helped team win the Maryland State Class AAA championship with a 25-1 record, beating opponents by an average of 22 points per game Ö the Patriotsí lone loss was a forfeited victory over DuVal for a team infraction Ö Friendly beat

Chopticon High School 66-57 for the state 3A title with Trevan playing against current Towson teammate Jonathan Pease, who started at forward for the Braves Ö Trevan had 18 points in the win, Jonathan 12 points in the loss Ö the Patriots were ranked first in Prince George's County, second in the state and 18th nationally by Hoops USA Ö Trevan shot 60 percent from the floor including a .400 clip from 3point range Ö his career high was 30 points in a victory over Forestville Ö Trevan was a two-year starter for Friendly and a three-year member of its varsity that compiled a 62-12 record during that period Ö a first team All-Metro and All-County selection and a second team All-State pick, he started at guard for the Blue Team in the 30th Anniversary Jordan Capital Classic Regional Game in the MCI Center last March

Background/Personal: Began his playing career at age 8 in the Allentown Boys and Girls Club Ö played for a Maryland under 17 AAU team, the Bullets Ö a member of his high school's National Honor Society, he was vice-president of Friendly's Student Government Association and a member of its Sankofa Mentor program Ö also a member of Friendly's Future Business Leaders of America club Ö he was listed in Whois Who Among American Scholars Ö the person he admires most is his dad Ö has an older brother and an older sister Ö his favorite athlete is Steve Francis Ö hobbies include drawing and painting Ö a Washington, D.C. clothing store accepted one of his designs for its logo Ö he also helped paint a mural on a SGA wall depicting hands of many cultures unified in an effort to help with world issues Ö his ambition is to pursue a career as a graphic artist and eventually have his own design business Ö his favorite meal is pizza Ö enjoys Play Station 2ís ìGrand Theft Auto Vice Cityî game Ö most memorable experiences have been winning the state championship and being selected to play in the Capital Classic all-star game Ö his dad is an electricianís supervisor and his mom works for the Smithsonian Institute Ö surname is Trevan Aaron Jackson Ö son of Aaron and Sheila Jackson ... born May 17, 1985 in Fort Washington, Md.



Trevan's Career Highs

Points: 22, vs. Virginia Tech, 12/20/2003

Rebounds:

7, vs. Virginia Tech, 12/20/2003 7, vs. William & Mary, 2/26/2005

FGM: 6, vs. Virginia Tech, 12/20/2003

FGA: 13, vs. Virginia Tech, 12/20/2003

3 Pt.-FGM: 4, vs. vs. Virginia Tech,

12/20/2003

3 Pt.-FGA: 8, @ UMBC, 12/20/2004

FTM: 8, at Drexel, 2/21/2004

FTA: 11, vs. Virginia Tech, 12/20/2003

Assists: 7, @ VMI, 12/11/2004

Blocks: 1, Many Times

Steals: 4, vs. George Mason 2/9/2005

Turnovers:

5, vs. Delaware, 3/4/2005 5, @ Geo. Washington, 12/18/2004

Minutes: 39, @ VMI, 12/11/2004

💐 ТошsonTigers.com



Season	GP/GS	Min/Avg. FG-FGA	Pct.	3PG-3PA	Pct.	FT- FTA	Pct.	Reb./Avg.	PF-FO	Asst.	то	BLK	ST Pts/Avg.
2003-04	28/9	424/15.1 48-144	.333	17-63	.270	25-47	.532	49/1.8	34-1	26	24	0	17 138/4.9
2004-05	28/8	452/16.1 44-146	.301	24-74	.324	20-35	.571	59/2.1	41-0	33	38	1	15 132/4.7
2005-06	22/3	188/8.5 11-41	.268	4-21	.190	3-6	.500	22/1.0	25-0	13	13	1	12 29/1.3
CAREER	78/20	1064/13.6103-331	.311	45-158	.285	48-88	.545	130/1.7	100-1	72	75	2	44 299/3.8

Contraction University

Gary Neal

Senior Guard · 6-4, 200 lbs. Aberdeen, Md. · Calvert Hall H.S. · History Major

The leading returner scorer in NCAA Division I with a 26.1 average last year ... should be a leading candidate for All-CAA honors including Player of the Year ... picked as the third best shooting guard in the nation by Sporting Newsí College Basketball Preview 2006-07 ... Selected Pre-Season First Team All-CAA ... Ranked as the 46th best college player in collegehoops.net CHN Top 100 ... co-captain this season along with Dennard Abraham.

2005-2006 Season: Named Second Team All-CAA despite missing 11 of Towson's 28 games because of the NCAA transfer rule and a foot injury late in the year ... he still managed to lead the Tigers in scoring ... in his 17 appearances he scored a team high 444 points for a 26.1 average ... he averaged a team high 35.3 minutes per game ... he was impressive outside the three-point arc where he connected on a team high 62 of 153 attempts ... he led Towson at the free throw line with an .803 clip (106-132) ... in the final 4:00 of games, he shot 51 of 54 (.944) from the charity stripe ... a transfer from La Salle University ... due to NCAA transfer rule he did not become eligible at Towson until December 21 when the Tigers met VMI ... scored 1,041 points in two seasons at LaSalle ... debuted at Towson with a game high 28 points, scoring 14 points in his first 5:24 off the bench ... tied a Towson single game record by hitting 6 three-pointers in his debut ... accomplished that again in the win over Hofstra ... he later broke that record twice with 7 treys made back-to-back at Drexel and at Hofstra ... also added a career high 8 assists in his TU debut ... the Tigersí top scorer in every game he played for Towson with the exception of the last game when he came off a 20-day layoff ... was sidelined the last four games of the regular season with a foot injury he sustained against Drexel ... he played the entire 40 minutes 5 days later, hobbling through the game but still managed 21 points against James Madison ... scored over 25 points in 11 of his 17 games ... netted 40 points against JMU, the first 40-point game of his career ... he was the only player in the CAA to have a 40-point game in 2005-06 ... his 40point effort was the 5th highest single game total in Towson history ... scored the go ahead basket with 14 seconds left in 69-66 victory at Lehigh that ended a 14-game losing streak ... led the Tigers to an 86-75 win at the College of Charleston by scoring 30 points including 20 in the second half to hand the Cougars just their 2nd loss in the last 20 home games ... scored a game high 34 points, including 12 points in the last 2:09, in a 94-91 win over Hofstra ... tallied a team high 27 points including 18 in the second half as the

Tigers beat Delaware 96-92 in Newark where Towson won for just the 4th time in 16 trips to the Bob Carpenter Center ... broke the school record with 7 threepointers in a 31-point effort at Drexel ... was named CAA Player of the Week three times.

2003-04 Season: *At La Salle:* Led La Salle in scoring for a second straight year with a 17.9 average ... earned second team All-Atlantic 10 honors ... the Explorers' top scorer in 15 games ... shot 33.9 per cent from three-point range ... his 32 points against Villanova were a personal and team season high ... led the team in free throw shooting again with a .847 mark, making 111 of 131 attempts ... scored 30 or more points five times ... had 30 points in Explorers' 71-65 win over Chattanooga In the championship game of the Chattanooga Dr. Pepper Classic, earning all-tournament honors.

2002-03 Season: *At La Salle:* Earned Atlantic 10 Rookie of the Year and second team All A-10 honors for leading the Explorers in scoring with an 18.6 average ... registered his career high of 37 points against Xavier ... had 33-point games against Rutgers and Dayton ... starter in 22 of 29 games ... was the Explorers' leading scorer in 17 games ... shot a team high .817 from the free throw line, hitting 116 of 142 attempts ... named as Atlantic 10 Rookie of the Week five times.

Background/Personal: A second team All-Metro choice his junior year ... played two years at Aberdeen High School and one year at Calvert Hall High School ... averaged 21 points, 10.0 assists and 11.0 rebounds per game as a junior leading Aberdeen to a 21-4 record and a Maryland State Class A championship ... scored the game-winning basket in Aberdeen's state championship game victory ... played on the same Aberdeen team as Jai Lewis who helped George Mason to a Final Four appearance in last year's NCAA Men's Championship Basketball Tournament ... helped Calvert Hall post a 22-9 record as a senior by averaging 23.0 points, 5.0 rebounds and 3.0 assists ... ambition is to teach history in a high school ... the people he most admires are his parents ... favorite athlete is Ray Allen ... favorite actor is Denzel Washington ... favorite musician is Jay-Z ... favorite meal is a cheeseburger at TGI Friday ... most memorable experience to date was winning the Class A state championship while at Aberdeen High ... the youngest of three boys in the family ... son of Gordon and Janet Neal ... born October 3, 1984 in Cleveland, Ohio.



Gary's Career Highs

Points:

40, @ James Madison, 1/7/2006 37, @ Havier, 2003 36, @ VCU, 2/2/2006 36, @ Hofstra, 1/26/2006

Rebounds:

11, vs. Duquesne, 2003

FGM: 13, @ James Madison, 1/7/2006 13, @ Xavier, 2003

FGA: 24, @ Xavier, 2003

3 Pt. FGM: 7, (twice at Towson) 4 Times

3 Pt. FGA: 14, @ Drexel, 1/23/2006 14, vs. Xavier, 2003

FTM: 12, @ Duquesne, 2003

FTR: 13, vs. Hofstra, 1/12/2006 13, @ Duquesne, 2003

Assists: 8, vs. VMI, 12/21/2005

Blocks: 2, vs. VMI, 12/21/2005

Steals: 5, vs. Duquesne, 2004

Turnovers: 8, vs. Syracuse, 12/27/2005

Minutes: 40, vs. James Madison, 2/9/2006 40 @ Drexel, 1/23/2006

ConsonTigers.com



Gary's Career Statistics

<u>at la sa</u>	LLE														
Season	GP/GS	Min/Avg.	FG-FGA	Pct.	3PG-3PA	Pct.	FT- FTA	Pct.	Reb./Avg.	PF-FO	Asst.	то	BLK	ST	Pts/Avg.
2002-03	3 29/22	930/32.1	169-423	.400	86-230	.374	116-142	.817	122/4.2	67-1	47	63	1	18	540/18.6
2003-04	128/24	919/32.8	163-396	.412	64-189	.339	111-131	.847	90/3.2	50-0	67	73	1	35	501/17.9
AT TOWS	<u>on</u>														
Season	GP/GS	Min/Avg.	FG-FGA	Pct.	3PG-3PA	Pct.	FT- FTA	Pct.	Reb./Avg.	PF-FO	Asst.	то	BLK	ST	Pts/Avg.
2005-06	17/14	600/35.3	138-310	.445	62-153	.405	106-132	.803	66/3.9	48-0	49	60	З	30	444/26.1
ALL YEAR	<u>IS</u>														
CAREER	74/60	2449/33.1	470-1129	.416	212-572	.371	333-405	.822	278/3.8	165-1	163	196	5	83	1485/20.1

Contraction University

Holden Plack

Senior Forward $\,\cdot\,$ 6-8, 225 lbs. Timonium, Md. $\,\cdot\,$ St. Paul's School $\,\cdot\,$ Industrial Design Major

Playing time dipped in his junior year ... hopeful of bringing his numbers up in his final season.

2005-2006 Season: Played sparingly, appearing in 8 games for a total of 27 minutes ... his only points in the season came in the win over Drexel ... good work ethic ... excellent student who was named to the Colonial Athletic Association Commissioneris List.

2004-2005 Season: Holden went from a bench sub in his freshman year to a starter his sophomore season ... as a freshman he played a total of 251 minutes (11.4 per game), the least of anyone on the squad ... in 2004-05, in 27 games, he played 667 minutes (23.8 per game) with 21 starts ... scored in double figures 7 times ... registered at least two points in 26 of his 28 games ... hit his career high of 19 points in the road win at VMI, going 8 of 12 from the field while collecting 8 rebounds ... grabbed a career and game high 11 rebounds at Old Dominion ... a good outside shooter for a big guy, he led the Tigers with a .417 clip from beyond the arc.

2003-2004 Season: Gave the Tigers valuable minutes off the bench ... he was the only player on the squad without a start but he made 22 appearances, averaging 11.4 minutes per game ... scored a career high 9 points at George Washington ... grabbed a career high 6 rebounds against George Mason ... scored in 14 of his games.

At St. Paul's School: Holden is the first player in St. Paul's school history to receive a Division I basketball scholarship Ö a three-year starter for coach Jack MacMullan's Crusaders, he was the last man on the jayvee squad as a freshman but improved where he earned a starting position on the varsity as a sophomore Ö credits the many late night hours he spent working under his dadis tutelage for his impressive jump from jayvee scrub to varsity starter in one year Ö helped St. Paul's to a 22-5 record in his senior year and a runner up spot in the Maryland Interscholastic Athletic Association iBî Conference championship tournament, averaging 17.9 points and 10.5 rebounds ... over Holden's junior and senior years the Crusaders won 34 straight league games Ö

he was a first team All-League selection, a second team All-Metro pick and a second team All City/County choice in his senior year Ö selected to the Baltimore All Star team for the Charm City Challenge ... he was the recipient of St. Paulis Stephen H. Stoeling Memorial Basketball Award Ö finished his career with 1,030 points Ö he is St. Paulis alltime leading shot blocker and among its top five in both scoring and rebounding Ö scored a career high 35 points in his senior year against St. Maryís of Annapolis Ö in his junior year the Crusaders were 19-5 and conference champions ... Holden was named twice to the All-Peddie School Tournament team.

Background/Personal: He is one of four children in the family Ö his dad, who is a cardiologist, attended Johns Hopkins and played basketball for the Blue Jays from 1976-78 Ö his mom attended Vermont College Ö his ambition is to be an actor and industrial designer Ö for his senior year project at St. Paulís he worked in New York with Carlos Alberto, a fashion designer, and designed his own pants Ö recipient of St. Paulís Visual Arts Award his senior year Ö his works were selected in his junior and senior years for the AIMS (Maryland High School) Art Show Ö his hobbies include drawing and computer art Ö Kevin Garnett is his favorite athlete Ö his favorite book is Catcher in the Rye Ö enjoys playing the card game hearts and the board game monopoly Ö has worked as a lifeguard and a bus boy during the summer months Ö his most memorable moment was signing his Letter of Intent to attend Towson Ö favorite movie is One Flew Over the Cuckoois Nest starring his favorite actor, Jack Nicholson Ö his favorite meal is a platter of his mom and dadís crab cakes ithe best in all of Maryland.î Ö favorite restaurant is Mortonís Steak House near Oriole Park at Camden Yards Ö surname is Holden Thomas Plack Ö son of Raymond and Lynn Plack Ö born on September 22, 1984 in Baltimore, Md.



Holden's Career Highs

Points: 19, @ VMI, 12/11/2004

Rebounds: 11, vs. Old Dominion, 1/12/2005

FGM: 8, @ VMI, 12/11/2004

FGA: 12, @ VMI, 12/11/2004

3 PT. FGM: 2, @ James Madison, 2/23/2005

3 PT. FGA: 4, @ Geo. Washington, 12/18/2004

FTM: 5, vs. James Madison, 1/19/2005

FTA: 9, @ Geo. Washington, 12/18/2004

Assists: 2, Many Times

Steals:

2, vs. James Madison, 1/19/2005

Blocks:

2, vs. Delaware, 3/4/2005

Turnovers:

5, @ Delaware, 2/12/2005

Minutes:

33, vs. George Mason, 2/9/2005



Holden's Career Statistics

Season	GP/GS	Min/Avg.	FG-FGA	Pct.	3PG-3PA	Pct.	FT- FTA	Pct.	Reb./Avg.	PF-FO	Asst.	то	BLK	ST	Pts/Avg.
2003-04	22/0	251/11.4	20-56	.357	0-0	.000	20-32	.625	42/1.9	18-0	5	13	4	4	60/2.7
2004-05	28/21	667/23.8	63-148	.426	10-24	.417	40-64	.625	113/4.0	77-4	13	39	14	7	176/6.3
2005-06	8/0	27/3.4	1-4	.250	0-0	.000	0-0	.000	2/0.3	4-0	1	1	0	1	2/0.3
CAREER	58/21	945/16.3	84-208	.404	10-24	.417	60-96	.625	157/2.7	99-4	19	53	18	12	238/4.1

Marc Pratt

Senior Forward $\,\cdot\,$ 6-3, 198 lbs. London, England $\,\cdot\,$ Modesto Christiian H.S. $\,\cdot\,$ Mass Communication Major


Started most of last season and is expected to contribute much again this season ... perhaps the quickest of the Tigers ... gets up and down the floor in a hurry.

2005-2006 Season: Transferred from Salt Lake Community College ... a starter at the small forward in 21 games ... had his break out game at American University where he scored a career high 18 points, going 4 for 5 from beyond the arc ... played a career high 34 minutes in win at Charleston when he had 10 points, the only other double digit game for him ... grabbed a career high 6 rebounds in the 76-45 win over William & Mary.

At Salt Lake Community College: A two-year starter for the SLCC Bruins, Marc played on a junior college team that sent five of its players to Division I schools (Kentucky, Hawaii, Utah State and Montana) ... he averaged 10.2 points for the 27-6 Bruins who got off to a school record 13-0 start in Marcís sophomore year before suffering their first lost in an overtimer ... he hit his career high of 26 points against Eastern Utah, going 11 of 14 from the field and four of six from beyond the arc ... Marc led the Scenic West Athletic Conference (SWAC) in three-point shooting with a .427 clip ... during his two years with SLCC, the Bruins posted a combined 49-16 record ... "Marc still has some untapped potential," said Bruin coach Norm Parrish. "When he takes good shots he usually makes them and he usually takes good shots. He's going to continue to get better. And, he's as good a person as he is a player."

At Modesto Christian H.S.: In his two years at Modesto Christian the Crusaders were 68-6 and ranked as high as 12th in the national prep polls ... in his first year the Crusaders were runners up in the state after winning the Nor Cal regional championship ... Marc averaged 16.0 points and 8.0 rebounds in his final season ... iMarc is extremely athletic and a quick jumper," said Modesto coach Gary Porter. "He's an outstanding athlete who played on a very talented team." ... a high school teammate of Kentucky All-American Chuck Hayes ... Marc also played soccer for one year at Modesto, leading the Crusaders in scoring with 13 goals.

Background/Personal: Surname is Marc Solomon Pratt ... a native of London, England, Marc, who is one of almost 400 foreign players competing at NCAA Division I schools, began playing basketball when he was 10-years-old for various clubs, most notably Crystal Palace and London Towers ... one of his London Towers teammates was Pops Mensah-Bonsu of George Washington University ... it was his LT coach, Joe White, who steered him to Modesto Christian ... two years ago Marc played for Great Britain in the World University Games held in Turkey ... GB went 4-3 finishing 21st in the menis basketball competition ... Marc appeared in 5 games, averaging 5.4 points ... grabbed a game high 9 rebounds in a loss to Iran ... his .462 field goal percentage was tops for GB ... one of his teammates was Nick George who had an outstanding career at Virginia Commonwealth ... Marc and Nick have been friends/opponents for years while competing for different clubs in England ... Marc is the second Englishman to play basketball at TU ... Jason Crump of Manchester was a two-year center for coach Terry Truax who helped the Tigers to a 21-9 record that included a 66-65 upset of St. Johnís in the Pre-Season NIT to begin the 1993-94 campaign ... he most admires his mum and close friend, James ... Michael Jordan and Ray Allen are his favorite athletes ... favorite food is Chinese food ... has two brothers and a sister ... son of Sybil Pratt ... born December 1, 1982 in London.



Marc's Career Highs

Points: 18, @ American Univ. , 12/10/2005 10, @ Col. of Charleston, 1/2/2006

Rebounds: 6, vs. William & Mary , 12/3/2005

FGM: 6, @ American Univ., 12/10/2005

FGA: 10, @ American Univ., 12/10/2005

3 Pt.-FGM: 4, @ American Univ. ,

12/10/2005 **3 Pt.-FGA**:

5, @ American Univ. , 12/10/2005

FTM:

3, vs. Northeastern, 2/25/2006

FTA:

4, vs. Northeastern, 2/25/2006

Assists:

3, Many Times


Blocks: 2, @ American Univ., 12/10/2005

12/10/20

Steals: 3, vs. Drexel, 2/4/2006

Turnovers: 5, vs. Morgan State, 11/28/2005

Minutes: 34, @ Col. of Charleston, 1/2/2006



Towson University

Winstonn Tubbs

Senior Forward · 6-6, 215 Marietta, Ga. · Marietta H.S. · Business Administration Major

The Tigers will be counting on his leadership and play underneath ... the coaching staff is hoping this will be his break out year.

2005-06 Season: First big guy off the bench ... appeared in every game with 2 starts ... scored his season high of 8 points in wins over Morgan, Delaware and Georgia State ... had 8 points in loss at UNCW also ... grabbed a team high 9 rebounds and had 2 blocks in the win at Charleston ... collected 9 rebounds against Drexel and Old Dominion too ... second on the team with 13 blocks and third in rebounding.

2004-05 Season: Made tremendous strides from his freshman year, working his way into the starting line up ... a starter in 21 games ... played in spurts and showed flashes of being an outstanding player ... logged the 4th most minutes on the squad, averaging 23.6 minutes per game ... he averaged 11.9 minutes per game as a freshman ... 2nd leading shot blocker with 20 blocked shots ... he had 3 blocks as a freshman ... a good free throw shooter too ... scored 46 points and grabbed 32 rebounds in his first 4 games ... then cooled off until later in the season ... was more consistent down the stretch ... scored in double digits in 7 games ... led Towson in scoring once, netting a career high 15 points at Morgan State where he played the entire 40 minutes ... registered his career high in rebounds with 10 against Ohio State in the season opener ... did not play in the game at VMI, marking the only time in his first two years he did not appear in a game.

2003-04 Season: Started the first 8 games of the season, averaging 20 minutes and 5.4 points per game as a starter ... appeared in all 29 games ... scored a career and team high 11 points for the Tigers at Norfolk State ... played his most minutes (29) in the game at Norfolk too ... had 9-point games against UMBC and against William & Mary ... collected a career high 7 rebounds against UMBC in the Battle of Baltimore championship game ... jumped center four times to start the game, going 2-2 on those taps.

At Marietta H.S.: Winstonn averaged a doubledouble during his senior year at Marietta Ö in 2002-03 Marietta was 17-9 ... National Honor Society member named to Whois Who In American High Schools ... averaged 16.0 points and 11.9 rebounds (leading the county in that category), recording career game highs of 27 points and 21 rebounds Ö during his two seasons on the squad the Blue Devils compiled a 47-10 record in the very competitive Region 6 AAAAA ... in his junior year the Blue Devils were 30-1, not losing until their last game of the season which occurred in the state tournament guarterfinals ... Marietta was ranked number one in Georgia for most of the year and climbed as high as 5th nationally ... while at Marietta Winstonnis teammates included Patrick Ewing, Jr. (Indiana), Chris Ellis (Wake Forest) and Keyon Boyd (Tennessee Tech) Ö Winstonn, who started every game for the Blue Devils, averaged 10.0 points and 8.0 rebounds that season Ö attended Gainesville High School in Florida his freshman and sophomore years Ö ran cross country at Gainesville and was named Most Improved

Background/Personal: Helped the Georgia Stars to a third place finish in the 17-under AAU Final Four in Orlando, Fla. Ö most admires his older brother, Erik, who played basketball in his first year at Florida A&M Ö ambition is to join his brothers in business Ö favorite movie is He Got Game Ö lists Charles Barkley as his favorite sportscaster Ö summer jobs have including working a register in his father's golf shop and as a waiter Ö this past summer he interened in Towsonís Athletic Marketing and Promotions Department ... has been involved in community service projects by reading to kids and being involved with Habitat for Humanity Ö favorite athletes are Paul Pierce and Kobe Bryant Ö his dad, a college professor who teaches graduate school at Kennesaw State University, attended the University of Akron Ö his mother, employed by IBM in marketing, attended Kent State Ö surname is Winstonn Marcellus Tubbs Ö son of Dr. J. Eric and Patricia Tubbs Ö born August 15, 1985 in Katy, Texas.



Winstonn's Career Highs

Points:

15, vs. Morgan State, 11/16/2004 11, vs. Norfolk State, 12/19/2003

Rebounds: 10, @ Ohio State,

11/15/2004

FGM: 5, @ Norfolk State, 12/6/2003

FGA: 12, @ Old Dominion, 2/2/2005

3 PT. FGM:

2, @ William & Mary, 2/18/2004

3 PT. FGA:

5, vs. Norfolk State, 11/19/2004

FTM:

6, @ Delaware, 2/12/2005 6, vs. UNC Wilmington,

1/31/2005

FTA:

8, @ Delaware, 2/12/2005

8, vs. UNC Wilmington, 1/31/2005

Assists:

4, vs. NorfolkState, 11/19/2004

Steals:

2, vs. William & Mary, 3/5/2004

Blocks: 3, Many Times

Turnovers: 4, Many Times

Minutes: 44, vs. Morgan State, 11/16/2004



winatu			131103													
Season	GP/GS	Min/Avg.	FG-FGA	Pct.	3PG-3PA	Pct.	FT- FTA	Pct.	Reb./Avg.	PF-FO	Asst.	то	BLK	ST	Pts/Avg.	
2003-04	29/8	345/11.9	26-99	.263	4-19	.211	19-31	.613	68/2.3	42-0	11	31	З	5	75/2.6	
2004-05	28/21	662/23.6	58-148	.392	12-40	.300	46-66	.697	110/3.9	77-2	23	45	20	15	174/6.2	
2005-06	28/2	422/15.1	46-87	.529	1-3	.333	21-37	.568	107/3.8	52-1	12	31	13	10	114/4.1	
CAREER	85/31	1429/16.8	130-334	.389	17-62	.274	86-134	.642	285/3.4	171-3	46	107	36	30	363/4.3	

Contraction University

Jonathan Pease

Junior Forward · 6-6, 190 Mechanicsville, Md. · Chopticon H.S. · Special Education Major

Jonathan is returning to the lineup after sitting out the entire 2005-06 season following knee surgery ... his outside scoring abilities give the Tigers a real boost.

2004-2005 Season: The Tigers top outside threat ... missed 8 games after undergoing surgery to remove a damaged meniscus in his right knee ... he re-injured it in the closing minutes of the Tigersí 86-69 victory over JMU ... in the summer Jonathan underwent surgery to repair the same torn meniscus ... he returned to the lineup on Feb. 16, playing 28 minutes at Hofstra ... a starter in 7 games before his injury ... in his first first start of the season Jonathan scored a career high 25 points in a road victory at VMI ... that was a single game high for a Towson player in 2004-05 ... as a starter he averaged 12.6 ppg ... scored in double figures in 10 games ... had 3 double-doubles ... his .342 from beyond the arc led the Tigers ... a good free throw shooter, he made 22 of 31 attempts.

2003-2004 Season: Came into his own the latter part of the season ... suffered a severe ankle sprain in late December and sat out the Virginia Tech and UMES games ... was averaging 22 minutes and 6.9 points per game before the injury ... took him some time to get back into the flow ... started the last 6 games of the season, averaging 25.3 minutes and 8.0 points ... hit 12 of his 20 three-pointers in the last 8 games, shooting .462 from beyond the arc during that time ... played a season high 34 minutes in the season finale against VCU in the CAA Tournament quarterfinals, scoring 9 points and grabbing a team and career high 8 rebounds ... took more charges than any other player on the team and he had the bruises to prove it ... netted a career high 13 points and grabbed 6 boards at George Washington ... the month of January was a slow one for him as he played a total of 87 minutes ... he played 192 minutes (24.0 average) in February when he scored 65 of his seasonís 149 points ... scored in double figures 3 of the last 5 regular season games ... started on a wing the last 6 games ... 9 of his 14 made field goals the last 6 games were treys ... a good free throw shooter too, he led the team with a .745 percentage ... as a starter he made 11 of 12 from the charity stripe ... he was 5-5 in the CAA Tournament.

At Chopticon H.S.: A three-year starter at a wing spot for coach Rich OíDonnell ... he was instrumental in Chopticonís 63-11 record his last three years that included two trips to the Maryland State AAA Final Four ... the Braves were 42-6 in the Southern

ConsonTigers.com

Maryland Athletic Conference (SMAC) over the span ... they were 22-3 overall his senior year, bowing 66-57 to a Friendly team led by current Towson teammate Trevan Jackson in the Maryland State 3A championship game Ö Jonathan scored 12 points Ö the Braves became the first SMAC team to reach a state title game since 1990 Ö Chopticon was 24-1 in 2001-02 with its only loss coming in the Maryland State 3A Semifinals to Douglass High School of Baltimore ... a two-time All-Extra and All-SMAC pick, Jonathan led the league with a 58% shooting percentage from the floor ... he averaged 15.1 points, 8.1 rebounds and 3.1 assists for the Braves ... he scored a season high 29 points in the season opener against Southern Maryland Christian Ö his career high was 38 points against Leonardtown H.S. in a 2002 postseason regional game.

Background/Personal: Once poured in 38 points for Team Baltimore in an AAU Under 17 game Ö competed in the Maryland/Pennsylvania All-Star Game Ö a high school teammate, guard T.J. Carter, is a senior guard at UNC-Wilmington Ö named the United States Navy Scholar-Athlete of the Year for Chopticon, symbolic of the schoolís senior scholarathlete for the 2002-03 year Ö he was a member of Chopticonís Student Government Association, SADD and Best Buddies, volunteering his time at Special Olympics events Ö is currently taking part in Towson University's Best Buddies program Ö he was honored by the state Board of Education with a Student Star Service Award for his work with special education students Ö considering a career as a special education teacher Ö his favorite athlete is Cal Ripken Ö has worked as a stockman at Wal-Mart and in a Subway during the summer Ö also worked in an apple orchard after school picking apples Ö favorite actor is Adam Sandler Ö says his favorite sportscaster is not Dick Vitale Ö favors his momís cooking over any restaurant Ö lists his mother as the person he most admires Ö he is the second oldest of four boys in the family Ö getting a second chance at a state high school title is his most memorable experience Ö surname is Jonathan David Pease Ö son of Jerry and Kimberly Pease Ö born on June 9, 1985 in Mechanicsville, Md.



Jonathan's Career Highs

Points: 25, @ VMI, 12/11/2004

Rebounds: 14, vs. Delaware, 1/5/2005

FGM: 9, @ VMI, 12/11/2004

FGA: 23, vs. Delaware, 3/4/22005

3 PT. FGM: 5, @ VMI, 12/11/2004

3 PT. FGA: 14, vs. Delaware, 3/4/2005

FTM:

5, vs. Coppin, 11/21/2003 5, @ UNC Wilmington, 1/15/2005

FTA:

7, vs. Coppin, 11/21/2003

Assists: 5, vs. VCU, 1/7/2005

Steals: 4, @ VMI, 12/11/2004

Blocks: 4, vs. Drexel, 2/28/2005

Turnovers: 6, vs. Hofstra,

2/16/2005

Minutes: 37, vs. Old Dominion, 1/12/2005

2006-07 Tiger Men's Basketball Plauers 32



Jonathan's Career Statistics

Season	GP/GS	Min/Avg.	FG-FGA	Pct.	3PG-3PA	Pct.	FT- FTA	Pct.	Reb./Avg.	PF-FO	Asst.	то	BLK	ST	Pts/Avg.
2003-04	26/6	487/18.7	47-113	.416	20-53	.377	35-47	.745	75/2.9	37-1	24	31	0	16	149/5.7
2004-05	21/10	519/24.7	68-169	.402	38-111	.342	22-31	.710	93/4.4	50-3	26	31	12	14	196/9.3
CAREER	47/16	1006/21.4	115-282	.408	58-164	.354	57-78	.731	168/3.6	87-4	50	62	12	30	345/7.3

Contraction University

Sean Raboin

Junior Forward · 6-7, 210 lbs. Columbia, Mo. · Mexico H.S. · Business Administration Major

Continues to work hard and improve ... should be in a position to contribute more this season.

2005-2006 Season: Played 215 minutes in 15 appearances, more than doubling his playing time in his freshman year ... he averaged 14.3 minutes per game after only 5.9 minutes per game the year before ... scored 28 points as a freshman, netted 52 in his sophomore season ... scored his career high of 9 points twice, against William & Mary and at Northeastern when he played a season high 26 minutes ... good free throw shooter, having made 10 of 12 ... has made 20 of 25 on his career

2004-2005 Season: Played sparingly, appearing in 22 games, all in relief with no starts ... averaged six minutes an appearance ... scored a career high 6 points against the College of Charleston in a home game in the Towson Center ... tallied 5 points at Virginia Commonwealth ... a good free throw shooter, he made 10 of 13 attempts last season.

At Mexico H.S.: Spent the 2003-04 season at New Hampton Prep after graduating from Mexico High School near Columbia, Missouri ... scored 1,390 points in high school for the Bulldogs ... a three-year starter on the varsity ... the Bulldogs were 40-15 his final two seasons with a District Championship his senior year ... averaged 22.2 points and 11.1 rebounds his final year ... also led the team in assists, steals and blocks ... scored 30 or more points five times ... grabbed 14 or more rebounds five times ... named first team All-State Class 4A, All-District and All-Conference ...

Background/Personal: Sean was a McDonaldís All-American nominee as well as an invitee to the Nike Hoop Jamboree and the Addidas Camp ... played three years of AAU ball with the St. Louis Eagles and a year with the Fort Sooy No Limit team where he averaged double points and rebounds ... was a teammate of Shaun Livingston who was taken by the Los Angeles Clippers as the No. 4 pick in the 2004 NBA draft ... an honor student, Sean then attended New Hampton Prep in New Hampton, N.H. where he averaged 15.8 points and 9.4 rebounds for the Huskies ... left NHP with a 3.4 grade point average ... played power forward, wing and point guard for the Huskies ... lists both of his parents as the people he admires the most ... says Kobe Bryant is his favorite athlete ... favorite book is the Count of Monte Cristo ... Russell Crow and Al Pacino are his favorite actors ... his most memorable experience yet was winning the district championship in his senior year at Mexico when the Bulldogs were seeded 4th ... latest summer job was assembling furniture ... his dad works in cattle management ... his mom, a graduate of the University of Missouri, is a nurse specialist ... Sean represents Towson on the CAA Student Athleteís Advisory Committee ... son of Garry and Veneta Raboin Ö born on July 3, 1984 in Mexico, Mo.



Sean's Career Highs

Points:

9, @ Northeastern, 12/7/2005 9, vs. William & Mary, 12/3/2005

Rebounds:

5, @ George Mason, 2/11/2006 5, @ Northeastern,

12/7/2005

FGM:

3, Many Times

FGA:

8, vs. William & Mary, 12/3/2005

3 Pt.-FG: 1, Many Times

3 Pt.-FGA:

5, vs. William & Mary, 12/3/2005

FTM:

3, @ Ohio State, 11/15/2004

FTA:

3, @ Ohio State, 11/15/2004 3, @ Norfolk State, 11/30/2005

Assists:

4, vs. VMI, 12/21/2005

Blocks:

1, Many Times

2, vs. Charleston, 11/29/2004


Turnovers

4, @ Norfolk State, 11/30/2005

Minutes:

26, @ Northeastern, 12/7/2005





Towson University

Rocky Coleman

Junior Guard · 6-3, 185 lbs. Baltimore, Md. · Walbrook H.S. · Undeclared Major

Towson's best player in transition ... likes to run and break with the ball ... quick and athletic.

2005-2006 Season: Had an immediate impact on the squad in his freshman year as a swing guard ... has an excellent feel for the game ... Towson's best player in transition ... made 18 starts ... tallied 16 points in his college debut against Loyola in the season opener ... scored a career and team high 20 points and dished out 8 assists in leading Towson to a 70-69 win at Georgia State ... grabbed a career high 9 rebounds against Hofstra ... 22 of his 77 turnovers came in 3 games, 16 of those boots in his first two games of the season ... second on the team with 103 assists ... he dished out 9 assists in only 16 minutes on the floor against William & Mary ... scored 13 points in the win at Lehigh ... had 12 points in 13 minutes off the bench against ODU ... played a season-high 39 minutes in wins over Georgia State and VCU.

At Walbrook H.S.: Led the Warriors to a 26-2 record and the Baltimore area's number one high school ranking in 2004-05 ... helped Walbrook close out its best season ever with 17 straight wins as the Warriors captured city, regional and state championships - all firsts for the program ... Rocky averaged 16.7 points, 9.2 rebounds, 6.4 assists and 2.3 steals per game for the top-ranked Warriors ... a first team All-Metro selection, Rocky enjoyed a terrific post-season ... he averaged 15.1 points and 8.0 rebounds while shooting 10 of 20 from the field as Walbrook beat Old Mill 51-41 in the MPSSAA semifinals and then Blake 45-38 for the state championship ... he then paced the Baltimore All-Stars to a 110-107 victory over the U.S. All-Stars, earning Most Valuable Player honors in the Charm City Challenge with 11 points, seven rebounds and eight assists ... iVelmarís terrific basketball IQ is whatís going to make him able to compete right away,î said Walbrook coach Kelvin Bridgers. iHis decision making on the court as a player, understanding not only the situation, but his role and his capabilities, are extraordinary.î

Background/Personal: Surname is Velmar Rosheem Coleman ... his friends and teammates call him iRockvî ... in addition to his high school basketball, Rocky played six years for the Cecil Kirk AAU team and was a teammate to Rudy Gay (Connecticut), Paris Carter (Harford) and Chester Frazier (Illinois) ... his most memorable experience to date was winning the Main Event Championship in Las Vegas, Nev. ... favorite athlete is Tracy McGrady ... the person he most admires is his Uncle Mack ... has worked at the Bentalou Basketball Camp during the summer months ... a member of Black Men of America while at Walbrook ... favorite academic subject is English ... earned a spot on the honor roll while at Walbrook ... attended the same high school as Devin Boyd, Towson University's all-time leading scorer with 2,000 career points ... his former Walbrook teammate, Rodney Spruill, has joined him on Towson's squad ... shares a birthday with Tiger teammate Dennard Abraham ... Rocky is the youngest of three children in the family ... son of Albert Draughn and Renell Coleman ... born February 22, 1986 in Baltimore.



Rocky's Career Highs

Points: 20, @ Georgia State, 2/23/2006 16 vs. Loyola, 11/19/2005

Rebounds: 9, @ Georgia State, 2/23/2006

FGM: 7, @ Georgia State, 2/23/2006

FGA: 11, Many Times

3 Pt.-FG: 4, @ Georgia State, 2/23/2006

3 Pt.-FGA: 6, @ Georgia State, 2/23/2006

FTM: 5, vs. Old Dominion, 1/5/2006

FTR: 7, vs. Old Dominion, 1/5/2006 7, vs. UMBC, 11/22/2005

Assists:

9, vs. William & Mary, 12/3/2005


Blocks: 1, Many Times

Steals: 3, Many Times

Turnovers 9, vs. Loyola, 11/19/2005

Minutes: 39, @ Georgia State, 2/23/2006 39, vs. VCU, 2/15/06

💐 ТошsonTigers.com



Tim Crossin

Sophomore Guard · 6-2, 170 lbs. Trucksville, Pa. · Bishop O'Reilly H.S. · Undeclared Major

Very steady, consistent player who can play both point guard and shooting guard ... an excellent shooter with good accuracy beyond the arc.

2005-2006 Season: Named to the CAAis All-Rookie Team and a strong contender for Rookie of the Year honors ... an excellent shooter who handled the ball well as Towson's point guard ... averaged 34.2 minutes per game ... played a team high 955 minutes ... played the entire 40 minutes twice (Morgan State and Northeastern at home) ... a starter in every game during his 4 year H.S. career (126) and college career to date (28) ... Tim was the only player to have started all 28 games for the Tigers ... finished his freshman year as Towson's 4th leading scorer with an 8.9 average ... led Towson in assists (139) and steals (52) ... finished 3rd in the CAA in assists ... 53 of his 75 made field goals were 3-pointers ... scored in double figures 12 times ... registered his career high of 19 points in the win over William & Mary, making 7 of 8 field goals including a 5-6 showing from behind the arc ... named CAA Rookie of Week three times ... led TU to a 2-1 record as Towson beat Morgan and William & Mary ... in those 3 games, he averaged 14.3 points, shot 12-for-25 from the floor and 10 of 20 from three-point range ... later cited again by the CAA for posting a 19-0 assist-to-turnover ratio in wins over Hofstra and at Delaware ... helped Towson to a 59-57 firstever win over VCU with 13 points and a game high 8 assists ... had his 1st career double-double in Hofstra win with 10 points and 10 assists ... recorded 9 assists twice - both times on the road - at Delaware and at Drexel ... assist-to-turnovers on the year: 139-73 ... at one point he played 75 minutes without a turnover in back-to-back wins over Hofstra and Delaware ... handed out a career high 11 assists in the win against Drexel ... good free throw shooter (43-53 for .811) ... made all 9 FT attempts in the Morgan win ... made 16 of his last 17 FT's ... led the Tigers in scoring twice, at Norfolk (12 pts.) and at George Mason (18 pts.) ... hit the game winning basket in Towson's 70-69 road win at Georgia State.

At Bishop O'Reilly: Started all 126 varsity games for the Queensmen over his four-year career ... The Queensmen won 100 games with him in the lineup ... That record includes includes two PIAA Class A championships and three District 2 titles ... a prolific scorer, the 2005 Associated Press Class A Player of the Year closed out his high school career with 1,857 points ... in 2004-05 Tim scored over 600 points for the 30-4 Queensmen ... in the district title game and the first two contests of the state tournament he pumped in 35, 33 and 24 points ... in the semifinals he registered 27 points in three quarters, including seven three-pointers, as Bishop O'Reilly downed Lebanon Catholic 90-50 ... in the 65-61 victory over Kennedy Catholic for the state title, he hit for a game high 27 points ... he averaged 29.2 points per game in those five post-season contests ... In addition to his Player of the Year honor, Tim was named first team All-State Class A for a second consecutive year ... his coach, Mark Belenski, was selected PIAA Single A Coach of the Year ... "Tim's a super kid; very low ego," Belenski said of his first player to sign with a Division I school. "He can run the team with the ball in his hands. He's a very good shooter and that's going to be his asset. He'll be on the floor with four other great athletes. If opponents forget about him, he'll make them pay for it."

Background/Personal: Surname is Timothy James Crossin ... the oldest of three children in the family ... two younger sisters both attend Bishop OiReilly and play basketball ... Tim also played golf for the Queensman, fluctuating between number one and two ... carries an eight-handicap ... he was a member of the Spanish Club ... he was the Homecoming King and Queensman of the Year (senior athlete of the year) ... hobbies include fishing and chess ... works as a delivery man for his father's dealership ... favorite athlete is Allen Iverson ... favorite movie is He Got Game. favorite actor is Will Smith ... favorite restaurant is Pizza Bella ... the person he admires most is his dad ... his dad, Thomas Crossin, is a graduate of Villanova and played golf for the Wildcats ... Timís great uncle, Frank Crossin, played for the NBA Philadelphia Warriors from 1947-50, averaging 4.7 points per game over a 147-game career son of Thomas and Eileen Crossin ... born on May 29, 1987 in Wilkes-Barre, Pa.



Tim's Career Highs

Points: 19, vs. William & Mary, 12/3/2005 18, @ George Mason, 2/11/2006

Rebounds: 6, Many Times

o, mang

FGM: 7, vs. William & Mary, 12/3/2005

FGA: 15, @ George Mason, 2/11/2006

3 Pt.-FG: 5, vs. William & Mary,

12/3/2005 **3 Pt.-FGA:**

 Norfolk State, 11/30/2005

FTM: 9, vs. Morgan State, 11/28/2005

FTA: 9, vs. Morgan State, 11/28/2005

Assists: 11, vs. Drexel, 2/4/2006

Blocks: 1, Many Times

Steals: 6, vs. William & Mary, 12/3/2005

Turnovers 6, @ Hofstra, 1/26/2006 6, @ Lehigh, 12/30/2005

Minutes:

40, vs. Northeastern, 2/25/2006 40, vs. Morgan State, 11/28/2005

Contraction Tigers.com





Expected to play a major role in the middle for the Tigers with his rebounding, shot blocking and defense ... will join the basketball team after he completes his duty as wide receiver on the Towson football squad.

At Blinn Junior College: Tommy is a transfer from Blinn Junior College in Brenham, Texas where he was a two-sport athlete ... he was a wide receiver on the football team and a center on the Buccaneersí basketball squad ... he red shirted the 2004 football season but was a starter on Blinnís run-oriented 2005 team ... he caught two passes for 15 yards including a nine-yard touchdown reception ... played two seasons of basketball, averaging 9.6 points and an impressive 11.3 rebounds per game over his junior college career ... his sophomore year was his best when he averaged 10.6 points and 13.4 rebounds to lead Region XIV ... his .734 field goal percentage would have been a regional best but he fell short of the minimum 140 attempts to be ranked ... over his two-year career at Blinn he shot .603 from the field.

At Randallstown High School: Lettered in football, basketball and track at Randallstown ... averaged 12 points, eight rebounds and three blocks on the basketball court for the Rams ... played in the 2003 Charm City All-Star game ... caught 32 passes for 632 yards and nine touchdowns during his high school football career ... collected two gold medals at the Maryland Class 3A state championships by winning the 200-meter dash in 21.94 seconds and triple jump with a leap of 46 feet, 1 inch ... he swept the triple jump, registering a mark of 46-6 at the Baltimore County championships and a leap of 43-7 at the Class 3A North region meet ... he was third in the 400 at the state championships but took home gold medals from the region meet in both the 200 and the 400.

Background/Personal: Surname is Thomas P. Breaux ... the oldest of three children in the family ... his brother, Terrance, is a starting wide receiver at the University of Buffalo ... his sister, Tyra, is an up and coming basketball player at New Town H.S. ... he enjoys playing video games ... has held summer jobs working at football camps ... favorite athletes are Michael Jordan and Randy Moss ... favorite actor is Omar Epps ... favorite meal is fried shrimp ... winning the state track and field championship while at Randallstown still tops his most memorable experience list ... both parents are graduates of Grambling ... his mother played softball for those Tigers ... Tommy's great grandmother is a first cousin to baseball Hall of Famer Ernie Banks ... son of Thomas and Gwen Breaux ... born June 18, 1984 in New Orleans.



C.C. Williams

Junior Guard 6-1, 170 lbs. Clinton, N.C. Clinton H.S. Physical Education Major

Transfer from Brunswick (N.C.) Community College ... expected to challenge for a starting role at guard, especially at the point.

At Brunswick Community College: Second time was a charm for C.C. ... after a tryout session he was discouraged by the Brunswick coaching staff from coming out for the Dolphinsí team ... C.C. spent the next two years working as a short order cook while he honed his game ... during a iBattle of Weekend Warriorsî Tournament in his hometown the Dolphinsí staff re-evaluated his ability and encouraged him to attend Brunswick ... C.C. went on to lead the Dolphins to a two year 49-19 record that included the 2005 NJCAA Region 10 Division I championship ... during that time he became Brunswickís all-time scoring leader with 1,106 points, averaging a career leading 17.2 points per game ... he netted a school record 654 points his sophomore season, shooting 52.2% from the floor ... he was the 13th leading scoring at the NJCAA's Division I level ... he shot 71.0% from the free throw line, making a school record 142 shots from the charity stripe in 2005-06 ... C.C. closed out his career as the Dolphins' alltime assist leader with 295 for a 4.6 average, and as Brunswick's career leader in steals with 184 for a 2.87 average ... he was 6th among the NJCAA national leaders in assists in 2005-06 when he scored his single game career high of 38 points against Cape Fear Community College ... he was named first team All-Conference and was runner up Player of the Year ... he was also named as a NJCAA Third Team All-American ... "This kid's going to shock a lot of people," said Brunswick head coach, Walter Shaw of the Dolphins' all-time leading scorer. "He's not coming into the program at Towson with a lot of fanfare, but he can play. The Towson coaching staff recognized how good he is. He's played under the radar so credit Coach Kennedy and his staff for finding him."

At Clinton H.S.: C.C. was a two-sport athlete for the Dark Horses ... in addition to his play on the basketball squad he went both ways at cornerback and wide receiver on the football team ... in his last two years on the prep court he averaged 14.0 points, earning team MVP and All-Conference honors.

Background/Personal: Surname is Curtis Carroll Williams, but prefers ìC.C.î ... the person he admires most is Michael Jordan ... his favorite athlete is Pittsburgh Steeler running back Willie Parker who has been a close friend to C.C. throughout the years ... C.C. credits Parker's counsel and influence as a role model for his returning to school and continuing with his basketball ... C.C.'s favorite movie is Friday Night Lights ... his favorite actor is Denzel Washington ... favorite meal is fried chicken and macaroni ... his most memorable experience to date was helping Brunswick capture the Region 10 Division I title ... has twin sisters ... son of Curtis Satchell and Jeannette Williams ... born July 11, 1983 in Clinton, N.C.



Anthony **4** Fair

Sophomore Forward 6-6, 245 lbs. Columbia, Md. · Mt. St. Joseph H.S. Journalism Major

A walk-on who adds good depth to Towson's front line ... won't join the team until after the season begins because of his commitment to football ... plays tight end on Towson's football team ... sat out last year after transferring from Delaware State.

At Delaware State: Anthony appeared in five games and scored one point during the 2004-05 season when the Hornets were 19-14 overall and MEAC champions ... Del Stateís season ended with a 57-46 loss to Duke in a NCAA Tournament first round game.

At Mt. St. Joseph H.S.: Played on the same high school team with George Mason's Will Thomas ... those two led the Gaels to the 2003 Baltimore Catholic League championship and the school's first ever MIAA title ... Anthony played for the city team in the 2003 Charm City Challenge All-Star game ... he also played football in high school until a knee injury hindered his playing time ... upon graduating from Mt. St. Joseph he spent a year at Notre Dame Prep in Massachusetts, helping the Crusaders to a 28-2 record by averaging 9.0 points and 10.0 rebounds.

Background/Personal: Surname is Anthony George Fair ... has one younger brother, Eric, a 6-4, 290 lb. sophomore who starts at offensive tackle for Morgan Stateis football team ... a Deanis List student, Anthony is carrying a 3.4 GPA ... plans to pursue a career in journalism or as an author writing fiction ... has worked as a fitness instructor at an athletic club in the summer ... favorite actor is Al Pacino ... favorite author is Ernest Hemingway ... he most admires his grandparents ... favorite athlete is Michael Jordan ... his dad is a graduate of Virginia Union where he played football ... his mom, a business analyst, is a graduate of Norfolk State ... son of Tony and Donna Fair ... born March 8, 1985 in Richmond, Va.



Rodney Spruill

Freshman Forward · 6-4, 218 lbs. Baltimore, Md. Walbrook H.S. Undeclared Major

The only freshman signed by the Tigers last year ... should see considerable playing time in his first season ... joins former high school teammate Rocky Coleman ... those two led Walbrook High School to its only state championship in 2005.

At Walbrook: As a junior Rodney had a breakout season in leading the 26-2 Warriors to their first city, regional and state titles in the school's 35-year history ... he averaged 16.9 points and 12.1 rebounds ... he also floated around the perimeter, shooting a team high 42 percent from three-point range ... one of his top performances came in No. 1 Walbrook's 65-63 win over No. 3 Dunbar in the city championship game when Rodney scored a game high 27 points and collected 10 rebounds ... "With most teams doubling up on veteran Velmar Coleman, Spruill became the go-to player and at times was unstoppable," wrote the Baltimore Sun when naming the junior lefthander as its Player of the Year ... "I knew what we had at certain positions and what certain people could do, but what I didn't know who were the hidden ingredients, like Rodney Spruill," Walbrook coach Kelvin Bridgers told The Sun. "I didn't know that Rodney would flourish the way he did" ... Rodney increased his production his senior year, upping his averages to 22.0 points, 13.0 rebounds, 4.0 assists and 3.0 blocks ... he was a repeat on the All-Metro first team ... he scored his career high of 43 points, hauled in 13 rebounds and blocked three shots in a 72-68 victory over Baltimore rival Southwestern on December 16, 2005 ... played for the Baltimore All-Stars in the 6th Annual Charm City Challenge, tying for scoring honors with 19 points, going 6 of 9 from the floor and 2 of 2 from beyond the arc ... he is the third All-Metro first team guard from Walbrook to play at Towson ... in addition to Rocky Coleman, Devin Boyd, a 1988 Walbrook graduate, was a four-year starter who became Towson's all-time leading scorer with 2,000 career points and directed the Tigers to NCAA Basketball Tournament appearances in 1990 and 1991.

Background/Personal: The person he most admires is his mother ... has one younger brother, Brandon, a 6-2 freshman guard playing basketball at Harford Community College ... Rodney and his brother were teammates at Walbrook ... his favorite athlete is Baron Davis ... favorite movie is He Got Game ... Rodney has served as a volunteer at the Easterwood recreation center ... favorite food is any seafood ... his mom attended Coppin State ... son of Rodney Spruill and Sonya Lawson ... born July 15, 1987 in Baltimore.



Junior Hairston

Junior Forward 6-8, 195 lbs. Salisbury, N.C. · West Rowan H.S. Mass Communication Major

A transfer from the College of Charleston who, due to the NCAA transfer rule, will red shirt the 2006-07 season.

At the College of Charleston: Was a reserve for the Cougars for two years ... appeared in 50 games, averaging 9.2 minutes per game ... did not play against the Tigers in 2005-06 but had nine rebounds and two points in six minutes against Towson in the Cougars' 78-58 win in the Towson Center in 2004-05 ... scored a career high 10 points against Auburn in 2004 ... that's been the only double digit game of his collegiate career thus far ... collected a career high 12 rebounds against Coastal Carolina in 2004 also.

At West Rowan: Played four years of varsity basketball ... scored his career high of 55 points in his freshman year ... scored 1,870 points over his high school career and grabbed 1,000 rebounds ... the Falcons were a perfect 61-0 in his final two years, winning back-to-back North Carolina state championships ... MVP of the 2002-03 AAA state championshipp game and of the Western Regionals ... Rowan County Player of the Year that season ... runner up for the North Carolina AAA Mr. Basketball award in 2002-03 ... a second team All-State choice too ... twice named to the Sam Moir Christmas All-Tournament team ... attended prep school for a year before enrolling at Charleston.

Background/Personal: Ambition is to be a sports commentator ... has worked summer basketball camps ...volunteers at his local Boys & Girls Club where he coaches his youngest sister's team ... has two younger sisters ... enjoys cooking down home style dishes ... favorite actor is Mike Epps ... the father of a two-year-old son, Quintin James Hairston ... Junior is the son of Mack Hairston ... his mother, Gigi Vinson, is deceased ... cites his mother as the person me admires the most ... surname is James Matthew Hairston, Jr. ... born December 18, 1984 in Salisbury, N.C.




Sean Goodrich

Freshman Forward · 6-4, 195 lbs. Westford, Mass. Westford Academy Undeclared Major

Made the Tigers' squad as a walk-on ... attended Kent School for a year between graduating from Westford Academy and enrolling at Towson.

At Westford: The team MVP for the Grey Ghosts in his senior year when he averaged 18.0 points and 2.4 blocks ... recognized as the team's Most Improved Player in his junior season ... named to the All-County team ... also played wide receiver on the football team in his senior year after playing two years of volleyball ... played one year at prep school, helping Kent to a 15-5 record.

Background/Personal: A younger brother, Mark, is a freshman lacrosse player at Johns Hopkins ... an older sister is a junior lacrosse player at Eastern University ... favorite book is the Bible ... favorite movies are Top Gun, Gladiator and Brave Heart ... in the Spring, '06 he worked in Mississippi for a week as a volunteer to help with the Katrina hurricane relief ... summer jobs have included working in a welding shop and Home Depot ... favorite food is Italian ... his dad is a Virginia grad, his mother a UMass Amherst grad ... surname is Sean Michael Goodrich ... son of Scott and Kate Goodrich ... born June 10, 1986 in Weserly, R.I.





44

₹@TowsonTigers.com



Head Coach John Shulman Alma Mater: East Tennessee State, 189 Career Record: 39-24 (2 Yrs.)


Record at UTC: 39-24 (2 Yrs.) Ass't Coaches:


David Conrady, Brent Jolly, Rodney English


Tennessee Chattanooga

November 24, 2006 - 5:00 (EST) Orleans Arena - Las Vegas, Nev.

Location: Chattanooga, Tenn. 37403 Enrollment: 8,653 Colors: Navy, Old Gold and Silver Nickname: 1Mocs1 Conference: Southern Home Court: The McKenzie Arena Capacity: 11,218 In the Series: First Meeting Basketball Contact: Owen Seaton E-mail: owen-seaton@utc.com Office Phone: (423) 425-2212 Web Site: www.gomocs.com







Contraction University

2006-07 Opponents



Head Coach John Thompson II Alma Mater: Princeton, 188 Career Record: 110-65 (6 Yrs.) Record at Georgetown: 42-23 (2 Yrs.) Ass't Coaches: Robert Broadus, Sydney Johnson

December 20, 2006

Universi

Geo

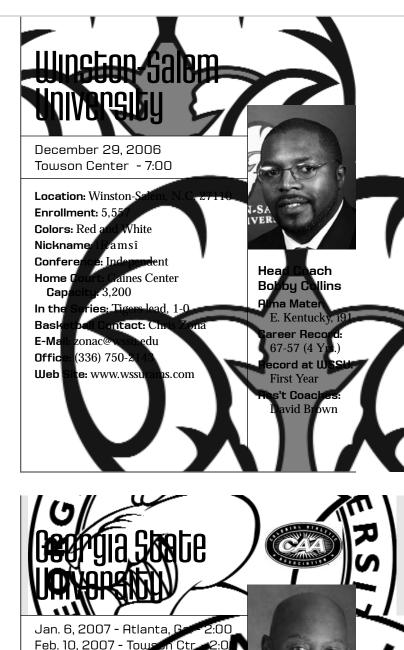
Washington, D.C. - 7:30

Location: Washington, D.C. 20057

Colors: Blue and Gray Nickname: 1H o yasi Conference: Big East Home Court: Verizon Ga Capacity: 20,600

In the Series: Georgetown leads, 2-Basketball Contact: Bill Shapland E-Mail: shaplanw@georgetown.edu Office: (202) 687-2492 Web Site: www.guhoyas.com





Location: Atlanta, Ga. 20303 Enrollment: 66,000 Colors: Blue and White Nickname: iPenthersî Conference: MA Home Court: GoUsports Arena Conacing: 4550

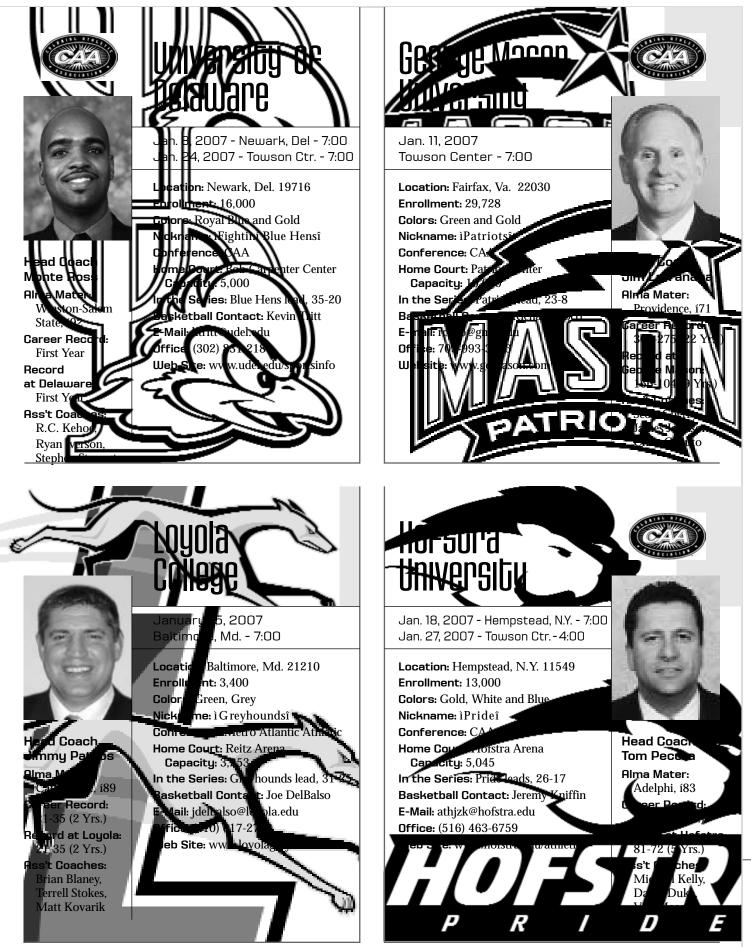
In the Series: Tigers lead 2-Biske that Concact: Charlie Taylor F Mail: Staylor & gen.eta hone: (404) 251,2071

Jeh Sie: y www.georgiastatesports.co

Head Coach Michael Perry Hima Mater: Richmond, i81 Career Record: 51-55 (4 Yrs.) Record at GSU: 51-55 (4 Yrs.) Ass't Coaches: Drew Catlett, Mark Macon,


lark Dann

boff




4 2006-07 Opponents

Towson University



ConsonTigers.com





2007 BracketBusters February 16-17

A total of an event-record 102 teams ñ representing 16 collegiate athletic conferences ñ will compete in the two-day event (February 16-17), with the entire ESPN BracketBusters slate of matchups to be announced in late January. Delaware, George Mason, Georgia State, Hofstra, Northeastern and VCU will serve as host schools, while Drexel, James Madison, UNC Wilmington, Old Dominion, Towson and William & Mary will play on the road. Of the 51 games, a total of 13 will be televised, with six contests on ESPN2. An additional five games will be aired on ESPNU and two will be televised on ESPN360 ñ ESPNis broadband service. Please consult your local listings for start times.

The CAA has posted a three-year record of 8-4 in Bracket-Busters, including a perfect 4-0 mark in games that were part of the event's television package. Last season the CAA went 6-2 overall, with George Mason beating Wichita State, Old Dominion downing Marist and VCU edging Albany in contests that were televised nationally.



Travel Plans / Nickname

Tigers' Road Trip Headquarters

Kansas

November 19, 2006

Hampton Inn 2300 W. 6th Street Lawrence, Ks. 66049 (785) 841-4994 *Check in 11/18 Check out 11/20*

Western Kentucky November 21, 2006

Holiday Inn University Plaza 1021 Wilkinson Trace Bowling Green, Ky. 42103 (270) 393-8671 *Check in 11/20 Check out 11/22*

Las Vegas Invitational Tenn.-Chattanooga Tenn. State/Prairie View November 24-25, 2006

Rio All-Suites Hotel & Casino 3700 W. Flamingo Road Las Vegas, Nv. 89103 (702) 777-6711 *Check in 11/22 Check out 11/26*

William & Mary December 5, 2006

Embassy Suites 3006 Mooretown Road Williamsburg, Va. 23185 (757) 345-7606 *Check in 12/4 Check out 12/5*

Georgia State January 6, 2007

Marriott Marquis 265 Peachtree Center Ave. Atlanta, Ga. 30303 (404) 521-0000 *Check in 1/5 Check out 1/6*

Va. Commonwealth January 13, 2007

Richmond Marriott 500 East Broad Street Richmond, Va. 23219 (804) 643-3400 *Check in 1/12 Check out 1/13*

Hofstra January 18, 2007

Long Island Marriott 101 James Doolittle Blvd. Uniondale, N.Y. 11553 (516) 794-3800 *Check in 1/17 Check out 1/18*

James Madison January 29, 2007

Courtyard Harrisonburg 1890 Evelyn Byrd Ave. Harrisonburg, Va. 22801 (540) 432-3031 *Check in 1/28 Check out 1/29*

Northeastern February 7, 2007

The Colonnade Hotel 120 Huntington Ave. Boston, Mass. 02116 (617) 424-7000 Check in 2/6 Check out 2/7

Old Dominion February 21, 2007

Sheraton Norfolk Waterside 777 Waterside Drive Norfolk, Va. 23510 (757) 622-4571 *Check in 2/20 Check out 2/21*

CAA Tournament March 2-5, 2007

Richmond Marriott 500 East Broad Street Richmond, Va. 23219 (804) 643-3400 *Check in 3/1 Check out TBD* Towson University is one of many NCAA member institutions using the nickname iTigers.î The tiger is the most popular mascot among American colleges and universities.

However, its obvious popularity was not the real reason the Tiger was selected to represent Towson.

When Towson was a two-year normal school the Baltimore media referred to its teams as the *iTeachers.î* As the school expanded to three and four year programs, the newspapers granted Towson student athletes tenure, calling them the *iProfessorsî* and even shortening it to *iProfs.î* Later, it was changed again to the *iSchoolmasters.î*

The iIndiansî and iGolden Knightsî were other nicknames used over the years. But as the tale goes, the moniker was finally decided after a soccer match.

One autumn afternoon a sportswriter was covering the Towson soccer team in an uphill struggle. The next day the writer wrote that although the team had lost the game, iÖthey played like tigers.î

The soccer team appreciated the comment and adopted iTigersî as its nickname. Enthusiasm for it spread throughout the campus and the tiger eventually became the official designated mascot.

The Towson Tiger logo has also experienced change. The current design was adopted in 2002 to reflect a program on the move. Previously aistylisticî tiger replaced an upright caricature that had been used since the mid-80ís. That took the place of a block tiger which served as the logo from 1979.

The Towson logo is registered. Approval for its use commercially is required. For color reproduction purposes, please contact the Towson University Office of Athletic Media Relations for separation instructions.


Other schools across the country who are also members of the iTigerî fraternity include Auburn, Bishop, Clemson, Colorado College, DePauw, Doane, Grambling, Hampden-Sydney, Jackson State, Lincoln (Mo.), Livingston, LSU, Memphis, Missouri, Morehouse, Occidental, Pacific, Princeton, Rochester Tech, St. Paulís, Savannah State, Sewanee, Tennessee State, Texas Southern, Trinity (Tex.), Tuskegee and Wittenberg.

According to the NCAA, Tiger is the most popular nickname (28) among its member institutions, followed by Bears (16), Wildcats (12) and Eagles (12).

2006-07 Tiger Men's Basketball

50

Contraction Tigers.com



Towson University



Quick Facts

Internet Address: www.TowsonTigers.com Mailing Address: 8000 York Rd., Towson, Md. 21252 Founded: 1866 Enrollment: 18,011 Nickname: "Tigers" Colors: Gold, White & Black **Conference:** Colonial Athletic Association President: Dr. Robert Caret **Director of Athletics:** Mike Hermann Faculty Rep.: Dr. Gail Gasparich Top Majors: Business, Mass Comm., Elementary Education, Psychology, Biology Home Court: Towson Center (5,000) Head Coach: Pat Kennedy (King's College of Pennsylvania, '75) **Assistant Coaches:** Eric Skeeters (Coppin State, '97) Jay Eck (Xavier, '76) Jim Meil (Lehigh, '82) Shaun Morris (Lycoming, '05) Basketball Phone: 410-704-3173 Official Scorer: Bob Clark P.A. Announcer: Tom Judd Basketball Started at Towson: 1921 All-Time Record: 526-688 (Since 1958) All-Time Division I Record: 309-457 NCAA Tournament Appearances: 1990, 1991

Table of Contents

Quick Facts
2006-07 Outlook
2006-07 Roster
Coaching Staff 9-18
Player Profiles 19-42
2006-07 Opponents 43-49
Travel Plans
Nickname
2005-06 Review 51-64
The Towson Center 65-70
Colonial Athletic Association 71-76
Men's Basketball History
Men's Basketball History All-Time Individual Records 77-79
All-Time Individual Records 77-79
All-Time Individual Records 77-79 Single Season Highs
All-Time Individual Records77-79Single Season Highs80Career Leaders81
All-Time Individual Records77-79Single Season Highs.80Career Leaders81Top Individual Games82-84
All-Time Individual Records77-79Single Season Highs.80Career Leaders81Top Individual Games82-84Team Leaders by Season85
All-Time Individual Records77-79Single Season Highs.80Career Leaders81Top Individual Games82-84Team Leaders by Season85Team Records86
All-Time Individual Records77-79Single Season Highs.80Career Leaders81Top Individual Games82-84Team Leaders by Season85Team Records861,000 Point Scorers87-93

Year-by-Year
All-Time Roster 106-108
100-Point Games 109
1990 NCAA Tournament 110
1991 NCAA Tournament 111
Tigers in Division I 112-114
Tigers A-Z 115-116
Towson University
Administration
Discover Towson
Getting to TU
Directory
Athletic Success
Alumni in Sports Media
Academic Support 132-133
Student-Athlete Advisory Council. 133
Sports Medicine
Strength & Conditioning 135
Follow the Tigers 136-137
Media Information
At a Glance Inside Back Cover
Schedule
Scheudie Dack Cover


2006-07 Men's Basketball Media Guide

Telephone Numbers

- Director of Athletic Media Relations Peter Schlehr: 410-704-2232
- Men's Basketball Contact Peter Schlehr: 410-704-2232 Schlehr's Cell Phone: 410-916-5090 Schlehr's e-mail: pschlehr@towson.edu
- Associate Director of Athletic Media Relations Dan O'Connell: 410-704-3102
- Sports Line: 410-704-2200 Game Phone: 410-704-3286 Administrative Assistant Tom Judd: 410-704-6270 Athletic Media Relations Fax: 410-704-3861 Basketball Office: 410-704-3173 Basketball Fax: 410-704-3748

The 2006-07 Towson University men's basketball guide is published by the Towson University Department of Athletics. It is written and edited by Peter Schlehr, Dan O'Connell, Eric Rhew and Tom Judd of the Towson Office of Athletic Media Relations. Photography by Kanji Takeno, Larry French, Rob Brown and Scott Thornton. The guide is designed and produced by the University's Design Center. It is printed by PS Graphics.





Towson's talent level is up and to the relier or head coach Pat Kennedy, it arrives just in the nick or time as the Tigers prepare to race perhaps their toughest schedule ever. The Tigers are ...

As if the Tigers' non-conference schedule that includes Kansas, Georgetown and Temple isn't enough of a concern to Coach Kennedy, Towson's Colonial Athletic Association slate poses another huge challenge, a fact highlighted by George Mason's NCAA Final Four appearance last year.

"Our goal all along has been to get into our league's upper group," says Kennedy, who enters his 3rd season at Towson and his 27th year as a Division I head coach with a 433-351 record. *"When we get to the top of the CAA we'll put ourselves among the nation's elite."*

2006-07 Outlook

All-American Candidate Gary Neal

Towson made significant progress toward achieving its goal last year, posting a 12-16 record after a 5-24 mark the previous season. In fact, the Tigers were the most improved team in the CAA through the 2005-06 regular season. Their 8-10 league record was their best ever in five CAA seasons.

"If we can stay healthy and come together as a team we'll be in the thick of things around tournament time," says Kennedy.

With six of their top seven players returning to mix with several impressive newcomers, 2006-07 could be an exciting year for the Tigers.

Backcourt

Towson hasn't had a backcourt like this since 1989-91 when Devin Boyd (2,000-point career scorer) and Kurk Lee (New Jersey Nets) led the Tigers to the school's only two NCAA tournament appearances. This year's edition features the top returning scorer in Division I, two talented sophomores with 46 starts between them as freshmen, and a NJCAA 3rd Team All-American.

Senior off guard **Gary Neal** (6-4, 200) is the group's headliner. After averaging 26.1 points per game he is the returning Division I scoring leader. A transfer from La Salle, Gary played in only 17 games last year after joining the squad in late December and then missing four games in February due to an injury. He wasn't listed among the NCAA statistical leaders since he failed to compete in at least 75% of Towson's games.

Despite the abbreviated season the league

coaches realized Gary's impact and named him to the CAA 2nd Team.

"He's the purest scorer I've ever had," says Kennedy. "He can score long, mid-range, going to the basket. He can play the lead guard spot as well."

Sophomores **Tim Crossin** (6-2, 170) and **Rocky Coleman** (6-3, 185) are back too.

Crossin, an All-CAA Rookie Team selection last year, was the only

player to start all 28 games when he logged a team high 955 minutes at point guard. He's a natural wing where the Tigers hope to take advantage of his shot. Tim averaged 8.9 points per game with 53 of his 75 made field goals coming from beyond the arc. He is the CAA assist leader among all returning players.

Coleman made 18 starts last year as a swing guard, averaging 6.1 points. Very quick and athletic, Rocky is Towson's best player in transition. Kennedy is impressed with the progress he has made in the off-season. Neal, Crossin and Coleman combine to rank third nationally among returning Division I three-man backcourts, averaging 41.1 points per game.

In the mix is junior college transfer **C.C. Williams** (6-1, 180) who the Tigers are counting on to pick up the pace at both ends of the floor.

"We knew we had to improve on the defensive end and C.C. really helps us there," says Kennedy. "He adds a dimension that our team needs in terms of a true point guard with great speed and quickness. He's going to make a tremendous difference in our team in several different areas."

In addition to putting pressure on the ball, C.C. is no slouch when it comes to offense. The all-time leading scoring at Brunswick (N.C.) Community College, Williams led the Carolinas Junior College (Division I Level)

"The Tigers defied predictions last season by climbing to seventh place in the standings. Now Towson is better prepared to compete in this league than at any time in recent memory." *SportingNews College Basketball Preview 2006-07.*

Conference last season with a 21.8 scoring average. He's also BCC's all-time assist leader.

Experience is always a plus and that's what senior **Trevan Jackson** (6-0, 182) offers as a veteran off the bench.

Both Rocky and Tim could wind up playing some lead guard too.

2006-07 Outlook



Frontcourt

With its numerous possibilities, the small forward spot is the most competitive position on the team. Returning starter senior **Marc Pratt** (6-3, 198) is going to be pushed by junior **Jonathan Pease** (6-6, 190) and freshman **Rodney Spruill** (6-4, 218). All three have a legitimate claim to the spot as does Neal who could see duty there when the Tigers go to a three-guard set.

Pratt, the quickest of all the big men, started 21 games last year on the wing but he'll need to score more (4.2 ppg) if he hopes to hold off Pease and Spruill.

"Marc gives us tremendous depth on the perimeter;" says Kennedy. "Consistency will be a key for him."

Pease sat out last year after undergoing knee surgery. As the Tigers' top outside threat in 2004-05 Jonathan worked his way into the starting lineup only to have his season interrupted by a knee injury. In his first start he scored a career high 25 points at VMI. That proved to be Towson's single game high for the year.

"Jonathan has had some great moments but because of all the surgery it's a wait-andsee thing with him," says Kennedy.

Spruill brings impressive credentials with him. A high school teammate of Coleman's at Walbrook and the Baltimore City Player of the Year as a junior, Rodney averaged 22.0 points, 13.0 rebounds, 4.0 assists and 3.0 blocks as a senior. A two-time first team All-Metro selection he helped Walbrook to a two-year 47-7 record that included two city championships and one Maryland state title.

"Rodney is a player with great promise," says Kennedy. "He does a number of different things well."

Freshman walk-on **Sean Goodrich** (6-4, 195) brings quickness and figures to add depth.

The biggest task up front is to replace power forward Lawrence Hamm who departed the program as Towson's 13th alltime leading scorer (1,318 points) and 4th leading rebounder (788).

Preseason in the CAA

The Tigers are picked to finish seventh in this year's Colonial Athletic Association men's basketball race, according to a pre-season poll compiled by the league's head coaches, sports information directors and media. Hofstra is seen as the early favorite. The seventh place is the highest pre-season ranking by Towson, now in its sixth year in the CAA.

CAA Men's Basketball Pre-Season Order of Finish

- 1. Hofstra
- 2. George Mason
- 3. Drexel
- 4. Old Dominion
- 5. UNC Wilmington
- 6. VCU
- 7. Towson
- 8. Georgia State
- 9. Northeastern
- 10. James Madison
- 11. William & Mary
- 12. Delaware

Pre-Season All-CAA Teams

First Team

Antoine Agudio, Hofstra T.J. Carter, UNC Wilmington Dominick Mejia, Drexel

Gary Neal, Towson

Loren Stokes, Hofstra Will Thomas, George Mason

Second Team

Folarin Campbell, George Mason Arnaud Dahi, Old Dominion Juwann James, James Madison Bashir Mason, Drexel B.A. Walker, VCU

Player of the Year: Loren Stokes, Hofstra

2006-07 Outlook

Kennedy hopes senior Winstonn Tubbs (6-6, 210), who was the first big guy off the bench last year, steps up. Winstonn has 31 career starts under his belt.

"It's his spot to lose," the coach says. "Lawrence had a break out season his senior year. We hope Winstonn duplicates that."

Junior Sean Raboin (6-7, 204) has been moved down to the post area from the wing where he spent his first two years playing sparingly. Kennedy likes Sean's tenacity and toughness.

Sophomore walk-on Anthony Fair (6-6, 230), a transfer from Delaware State, adds depth.


The other post spot is well manned by seniors Dennard Abraham (6-8, 245) and Holden Plack (6-8, 225) plus junior college transfer Tommy Breaux (6-9, 210).

Dennard is the returning starter. "I've never coached anyone who grew as a player like Dennard did at the end of last year," says Kennedy. He was Towson's third leading scorer last year with a 12.0 clip. In the final six games he averaged 17.7 points, 8.7 rebounds. 37.2 minutes and shot .522 from the floor.

Holden's playing time plummeted to 27 total minutes in eight games last year from an average of 23.8 in 2004-05 as a starter. His academic schedule kept him from making practice. The Tigers hope he returns to form this season.

Breaux led the Region 14 conference in rebounding (13.4 rpg) at Blinn Junior College while averaging 10.6 points. If he develops it would give the Tigers another boost. Both Breaux and Fair are also Towson football players and won't join the team until after the 2006 season is complete.

"Tommy obviously will give us a bigger presence underneath, both offensively and defensively," says Kennedy.



AIIFINNK

2006-07 Roster

Towson Alphabetically

No.	Name	Pos.	CI.	Hgt.	Wgt.	Hometown/High School
22	Dennard Abraham *	F	Sr.	6-8	245	Reisterstown, Md./Notre Dame Academy
12	Tommy Breaux	F	Jr.	6-9	210	Randallstown, Md./Randallstown H.S.
4	Rocky Coleman *	G	So.	6-3	185	Baltimore, Md./Walbrook H.S.
З	Tim Crossin *	G	So.	6-1	161	Trucksville, Pa./Bishop O'Reilly H.S.
45	Anthony Fair	F	So.	6-6	230	Columbia, Md./Mt. St. Joseph H.S.
32	Sean Goodrich	G	Fr.	6-4	195	Westford, Mass/Westford Academy
2	Trevan Jackson ***	G	Sr.	6-0	182	Ft. Washington, Md./Friendly H.S.
14	Gary Neal *	G	Sr.	6-4	200	Aberdeen, Md./Calvert Hall H.S.
33	Jonathan Pease **	F	Jr.	6-6	190	Mechanicsville, Md./Chopticon H.S.
50	Holden Plack ***	F	Sr.	6-8	225	Timonium, Md./St. Paul's School
00	Marc Pratt *	F	Sr.	6-3	198	London, England/Modesto Christian H.S.
34	Sean Raboin **	F	Jr.	6-7	210	Columbia, Mo./Mexico H.S.
21	Rodney Spruill	F	Fr.	6-4	210	Baltimore, Md./Walbrook H.S.
25	Winstonn Tubbs **	F	Sr.	6-6	220	Marietta, Ga./Marietta H.S.
1	C.C. Williams	G	Jr.	6-1	170	Clinton, N.C./Clinton H.S.

Towson Numerically

No.	Name	Pos.	CI.	Hgt.	Wgt.	Hometown/High School
00	Marc Pratt *	F	Sr.	6-3	198	London, England/Modesto Christian H.S.
1	C.C. Williams	G	Jr.	6-1	170	Clinton, N.C./Clinton H.S.
2	Trevan Jackson ***	G	Sr.	6-0	182	Ft. Washington, Md./Friendly H.S.
З	Tim Crossin *	G	So.	6-1	161	Trucksville, Pa./Bishop O'Reilly H.S.
4	Rocky Coleman *	G	So.	6-3	185	Baltimore, Md./Walbrook H.S.
12	Tommy Breaux	F	Jr.	6-9	210	Randallstown, Md./Randallstown H.S.
14	Gary Neal *	G	Sr.	6-4	200	Aberdeen, Md./Calvert Hall H.S.
21	Rodney Spruill	F	Fr.	6-4	210	Baltimore, Md./Walbrook H.S.
22	Dennard Abraham *	F	Sr.	6-8	245	Reisterstown, Md./Notre Dame Academy
25	Winstonn Tubbs **	F	Sr.	6-6	220	Marietta, Ga./Marietta H.S.
32	Sean Goodrich	G	Fr.	6-4	195	Westford, Mass/Westford Academy
33	Jonathan Pease **	F	Jr.	6-6	190	Mechanicsville, Md./Chopticon H.S.
34	Sean Raboin **	F	Jr.	6-7	210	Columbia, Mo./Mexico H.S.
45	Anthony Fair	F	So.	6-6	230	Columbia, Md./Mt. St. Joseph H.S.
50	Holden Plack ***	F	Sr.	6-8	225	Timonium, Md./St. Paul's School

* Letters earned at Towson

Head Coach: Pat Kennedy - 3rd Year at Towson, 27th Year Overall (King's College of Pennsylvania, '75)

Assistant Coaches: Eric Skeeters - 3rd Year (Coppin State, '97), Jay Eck - 3rd Year (Xavier, '73) Jim Meil - 1st Year (Lehigh, '82)

Coordinator of Basketball Operations: Shaun Morris - 2nd Year (Lycoming, '05),


Breaking Down the 2006-07 Tigers' Roster

By State		By Country		By Class		By Position	
Maryland	10	United States	14	Seniors	5	Forwards	6
Pennsylvania	1	England	1	Juniors	5	Guards	9
Missouri	1			Sophomores	З		
Georgia	1			Freshmen	2		
Massachusetts	1						
North Carolina	1						



Pronounciations

Dennard Abraham .	Den-ard Abraham
	Tommy Bro
	Anthony Fair
	Sean Goodrich
	Trev - in Jax - sun
	Gary Neal
	Jon - uh - thin Peeze
Holden Plack	
	Marc Pratt
	Sean Rah-boin (like coin)
C.C. Williams	CeeCee Williams
	Pat Kennedy
-	Eric Skeet-errs
	Jay Eck
	Jim Meal



The scale of the s

King's College (Pa.), '75 3rd Season at Towson 27th Overall



Pat Kennedy didn't receive any consideration for the 2006 National Coach of the Year award. But had there been voting for Coach of the Most Improved Program, his name surely would have been at the top of the list.

This is Pat's third year at rebuilding Towson's program. The progress has been impressive.

His first season at Towson was a bust in terms of the record - a career low 5 wins against a career high 24 losses. Despite the dismal win/loss results, however, Pat and his staff were scoring big off the court.

Those behind-the-scene efforts paid huge dividends in year two. The Tigers rose from the ashes of the Colonial Athletic Association's last place to finish seventh in a league that expanded to 12 schools and sent four of its teams (two to the NCAA, two to the NIT) into post-season play. Towson was the most improved team in the CAA for the 2005-06 regular season with a plus seven.

This is year number three for him. Expectations are high because Kennedy, through recruiting and aggressive scheduling, has created an exciting atmosphere for basketball at Towson. With Kennedy at the controls it promises to be an interesting campaign.

Most coaches go through an extensive development stage, serving apprenticeships as assistants before landing a head job, or they work in the Division III and II ranks prior to moving up. Not so for Kennedy. After two years as an assistant to the legendary Jim Valvano, he was hired as a Division I head coach. Pat has never been anything but a Division I head coach since.

Kennedy continues to rank among the top 25 active winningest Division I coaches with his 434 career victories. His previous 26 years have been more kind to him than not, leaving him with much success and little disappointment.

Each of Pat's prior coaching assignments presented him with different challenges. He hurdled over all of them at Iona, Florida State, DePaul and Montana, leading his teams to eight NCAA Tournament appearances and five National Invitation Tournaments.

At Florida State, he reached the NCAA's Elite Eight in 1993 and the NIT championship game in 1987. Eleven of his former players have gone to the NBA, including Sam Cassell, a local Baltimore product from the storied Dunbar High School program. A number of his former assistants are now head coaches themselves, perhaps most notable among them Tim Welsh at Providence College.

Kennedy is experienced. There isn't a level of Division I college basketball he hasn't coached on, from the MAAC while at Iona, to the Metro Conference and Atlantic Coast Conference at Florida State, through Conference USA at DePaul to the Big Sky at Montana.

Now the task he has accepted is to raise the Tigers to a competitive level in the Colonial Athletic Association where Towson's conference record is 22-68 after six years in the league. Eight of those wins were earned last year.

The 2004-05 season was Pat's first at Towson. And, it was his most dismal ever. The Tigers struggled to a 5-24 record, their second worst in 25 seasons as a Division I school.

Because he wasn't hired until the spring, Pat was able to bring in just two recruits, a junior college transfer point guard that started 23 of 28 games, and a freshman wing who averaged just 5.9 minutes in 22 games. Three of the returning veterans, with a combined 94 career starts, were sidelined with knee injuries. One of those vets was a 6-10 center who was a member of the CAA's All-Defensive Team after leading the league in blocked shots the year before. That trio played a total of 205 minutes of the entire 2004-05 season.

Midway in the season a fourth player who was starting on the wing went down with a knee injury, missing eight games and forcing Kennedy to play a walk-on in his stead. The Tigers never recovered from that final blow, losing the last 13 games of the season.

But if one factor has loomed larger than any other in Pat's career, it has been his ability to recruit. His last two incoming groups are testimony to that fact.

Included among his Towson recruits is a 6-8 forward rated the 10th highest junior college prospect in the nation two years ago, a Pennsylvania state player of the year, a firstteam all-metro wing who led his high school team to its first state championship, a NJCAA third team All-American and a former Baltimore Metro Player of the Year.

Kennedy was introduced to coaching by Ed Donohue while he was an undergraduate attending King's College of Pa. on a basketball scholarship. After two years on the

Kennedy Assistants as Head Coaches and in the NBA

Tim Welsh	Head Coach, Providence College
Larry Harrison	Scout, Washington Wizards
Dave Magarity	Head Coach, U.S. Military Academy
Michael Hunt	Head Coach, Towson University
Kenny Williamso	on Chief Scout, Charlotte Bobcats
Jim Todd	Assistant Coach, Milwaukee Bucks
Tracy Dildy	Associate Head Coach, University of Alabama-Birmingham
Wayne Tinkle	Head Coach University of Montana

Towson University

Pat Kennedy

Monarchs' squad, Donohue coaxed Pat out of his uniform to coach King's junior varsity, which he did to a 17-4 record. In his senior year Kennedy was elevated to the top assistant on the varsity. From that point on Pat knew what he wanted to do in his life - coach college basketball.

After graduating from King's in 1975, Kennedy took a similar position at Lehigh for one year. Then the Keyport, N.J. native joined the late Jim Valvano's staff at Iona College in New Rochelle, N.Y. He served two years as Valvano's assistant. After the 1979-80 season Valvano moved on to North Carolina State. Kennedy moved up and became the Gaels' head coach at the age of 28. In six seasons at Iona, Pat led the Gaels to a 124-60 record, two trips to the NCAA Tournament and two NIT appearances. His very first career victory, an upset over South Carolina, was an indication of what was ahead for the Gaels.

Iona posted a 15-14 record in Kennedy's first year. The next four were all 20 plus win seasons and included two NIT appearances plus two trips to the NCAA tournament. He became just the fourth coach in NCAA Division I history to win 100 games in his first five seasons as a head coach.

One of his finest teams was the 1983-84 squad that posted a 23-8 record. That performance put him into the NCAA Tourna-

ame

Pat Kennedy's Career Coaching Record

	0	5		
Season 1980-81 1981-82 1982-83 1983-84 1983-84 1984-85 1985-86 Iona Totals:	School Iona Iona Iona Iona Iona	W-L 15-14 24-9 22-9 23-8 26-5 14-15 124-60	Pct. .517 .727 .710 .742 .839 .482 .674	N.I.T. 1st Round N.I.T. 2nd Round NCAA 1st Round NCAA 1st Round
1986-87 1987-88 1988-89 1989-90 1990-91 1991-92 1992-93 1993-94 1994-95 1995-96 1996-97 Florida State	Florida State Florida State	19-11 19-11 22-8 16-15 21-11 22-10 25-10 13-14 12-15 13-14 20-12 202-131	.633 .633 .733 .516 .656 .687 .714 .481 .444 .481 .625 .607	N.I.T. 2nd Round NCAA 1st Round NCAA 1st Round NCAA 2nd Round NCAA Sweet 16 NCAA Elite Eight N.I.T. Championship Ga
1997-98 1998-99 1999-2000 2000-01 2001-02 DePaul Total 2002-03 2003-04 Montana Tot 2004-05 2005-06	Montana Montana	7-23 18-13 21-12 12-18 9-19 67-85 13-17 10-18 23-35 6-23* 12-16	.233 .580 .636 .400 .321 .441 .433 .357 .397 .206 .428	N.I.T. 2nd Round NCAA 1st Round
Kennedy	All-Time	434-350	.554	

* includes forfeit win over Lehigh



ment for the first time as a head coach. It also earned him his first recognition when he was selected the New York Metro Area Coach of the Year. The following year his Gaels were 26-5 and made another trip to the NCAA Tournament.

Kennedy was a Heineken Award recipient, an honor symbolic of excellence in college coaching. He followed Valvano, St. John's Lou Carnesseca and North Carolina's Dean Smith as an honoree of the prestigious award.

Over 95 percent of his recruits at Iona graduated. USAToday cited Kennedy's program at Iona as having one of the most outstanding graduation rates in college athletics.

While at Iona, Pat developed a penchant for administration, serving five years in the dual role of head basketball coach and associate athletics director. He was also president of the MAAC Coaches' Association and a member of the NCAA Tournament Selection Committee for the Eastern Region.

Kennedy resigned his position at Iona following the 1985-86 season to accept the head coach's job at Florida State. Prior to his arrival, the Seminoles had made only four trips to the NCAA tournament in the previous 39 seasons. During Kennedy's 11 years at the Tallahassee school, FSU appeared in the NCAA tournament five times, reaching the Sweet Sixteen in 1992 and the Elite Eight in 1993.

The NIT figured into FSU's post-season history as well while Kennedy was at the Coach Kennedy and the late Jim Valvano, his predecessor at Iona.

helm. In his first season Florida State advanced to the NIT second round. In his last season the Seminoles were 20-12. They reached the NIT finals where they eventually bowed to Michigan.

Up until Kennedy's arrival at Florida State, the Seminoles had never won a conference championship - regular season or postseason. In 1990-91, FSU's last year in the Metro Conference, the Seminoles cleared that hurdle by winning the school's first post-season tournament with a stunning comeback victory against Louisville.

During his tenure at FSU, Kennedy engineered the Seminoles' transition from the Metro Conference to the Atlantic Coast Conference. In 1992 the Seminoles made their ACC debut, finishing with an impressive 22-10 record that included an 11-5 league mark, good enough for a second place finish behind eventual national champion Duke. FSU went to the NCAA tournament where it beat Montana and Georgetown before falling to Indiana in the Sweet Sixteen.

The following year, Kennedy's seventh with the Seminoles, Florida State won a school record 25 games. The 11th-ranked Seminoles (they had been ranked as high as 6th) beat Evansville, Tulane and Western Kentucky to advance to the NCAA regional championship

Winningest Active

NCAA Division I Coaches

(PI		asuni	
1. 2. 3. 4. 5. 6. 7. 8. 9. 10. 11. 12. 13.	Bob Knight, Texas Tech Lute Olson, Arizona Mike Krzyzewski, Duke Jim Calhoun, Connecticut Jim Boeheim, Syracuse Tom Davis, Drake Tom Penders, Houston Gary Williams, Maryland Homer Drew, Valparaiso Larry Hunter, W. Carolina Ben Braun, California Bo Ryan, Wisconsin Rick Byrd, Belmont Roy Williams, UNC Rick Pitino, Louisville	869-350 761-269 753-250 733-314 726-253 580-341 566-385 560-319 555-347 522-241 519-356 495-152 493-284 493-124 493-124	40 yrs 33 yrs 31 yrs 34 yrs 30 yrs 31 yrs 32 yrs 28 yrs 29 yrs 29 yrs 29 yrs 29 yrs 29 yrs 29 yrs 20 yrs 20 yrs
	Kelvin Sampson, Indiana	455-257	23 yrs
	John Beilein, WVA	449-266	24 yrs
18.	Pat Kennedy, Towson	434-350	26 yr:
19.	Dave Bike, Sacred Heart	427-387	28 yrs
20	. Don Maestri, Troy	411-277	24 yrs



Kennedy's Milestone Wins

1	lona 79, South Carolina 69	11/29/80	
50	lona 77, Army 66	1/15/83	
100	lona 52, St. Peter's 48	1/26/85	
150	Florida State 87, Jacksonville 63	1/6/88	
200	Florida State 79, South Carolina 70	3/3/90	
250	Florida State 109, Maryland-Baltimore County 80	12/28/92	
300	Florida State 80, Maryland Baltimore County 56	12/28/95	
350	DePaul 95, Tulane 59	3/3/99	
400	Montana 61, Portland State 49	1/11/03	

where the best season in Florida State history ended with a loss to Kentucky.

After compiling a 202-131 record at Florida State, Kennedy left to accept the task of rebuilding the basketball program at DePaul. The year before he arrived (1996-97) the Blue Demons were 3-23.

The 1997-98 season was dismal as the Blue Demons were 7-23. But they opened the campaign with a victory that stopped a 13-game DePaul losing streak. They also beat Memphis and UAB, which were the first and second place finishers in the National Division of Conference USA, on the road.

The following year Kennedy rallied the Blue Demons to the biggest one-season turnaround in DePaul history. They finished with an 18-13 record and participated in the NIT, downing Northwestern before bowing to California in a one-point loss.

The turnaround continued in 1999-2000 when the Blue Demons posted a 21-12 record. They returned to the NCAA tournament for the first time in eight years where they were beaten in overtime by Kansas.

Over a two year period Kennedy was faced with a situation he had never experienced - players leaving early for the NBA. Five of his Blue Demons opted to end their college careers for the professional ranks, including first round picks Quentin Richardson and Steven Hunter. Additionally, high school star Eddy Curry, who had made a verbal commitment to DePaul, opted to enter the draft and was selected fourth overall.

In his final season at the Chicago school, he suspended three of his team's top four scorers for academic reasons. They were eligible by DePaul and NCAA standards, but not by Kennedy's.

After the 2001-02 season, Kennedy resigned from DePaul with a 67-85 record and moved to the Big Sky country, accepting the head coach's job at Montana.

Kennedy coached the Grizzlies to a twoyear record of 23-35. He picked up his 400th career victory when Montana downed Portland State 61-49 on January 11, 2003. Montana finished third in the Big Sky Conference in 2004-05 year but won the league's tournament title to earn its sixth appearance in the NCAA Tournament. Four of the five starters for the Grizzlies were Kennedy's recruits. The Grizzlies returned to the NCAA Tournament last year.

Pat has never restricted his work in college basketball to coaching. For over a decade he has served on the National Association of Basketball Coaches board of directors. He served as the NABC's president during the 2004-05 year. He has another year remaining on the board as a past president.

Pat was honored by the Metropolitan

Contraction University

Pat Kennedy

Kennedy Players in the NBA

Iona College:

Steve Burtt Gary Springer Phoenix Suns Philadelphia 76ers

Florida State:

George McCloud Irv Thomas Tony Dawson Randy Allen Doug Edwards Charlie Ward Bob Sura Sam Cassell

Indiana Pacers Los Angeles Lakers Denver Nuggets Houston Rockets Atlanta Hawks Houston Rockets Houston Rockets Los Angeles Clippers

DePaul:


Quentin RichardsonNew York KnicksBobby SimmonsMilwaukee BucksSteve HunterPhiladelphia 76ers

Intercollegiate Basketball Association with its prestigious 2004 NIT-NABC Coaches Award, presented in conjunction with the National Invitation Tournament.

Kennedy is the son of an immigrant father, Joseph William Kennedy who came to this country from Tralee, Ireland. Pat has never forgotten those roots. He was one of several coaches who raised money for former NBA commissioner Walter Kennedy to build the first basketball arena in Dublin, Ireland. Pat has done three tours of basketball clinics and has lectured throughout Ireland during his coaching career. He was also one of the owners of the Burger Land Team of Cork, one of Ireland's first professional teams.

Pat attended Red Bank (N.J.) Catholic High School, home of the Fighting Caseys. He completed his undergraduate education at King's College in Wilkes-Barre, Pa., a sister school to the University of Notre Dame in South Bend, Ind.

Pat and his wife, Jeannie, are the parents of a son, Joey, who is a senior guard for the Northwestern Wildcats, and two daughters, Kimberly and Kathryn.





1/11



Bobby Simmans

Coaching Staff 14

Eric Skeeters

Assistant Coach Coppin State, '97 · 3rd Season

When head coach Pat Kennedy began filling his staff positions, Baltimore native son Eric Skeeters was his first hire.

Skeets' background stretches from the Catonsville Midget League to the Atlantic Coast Conference.

"Eric brings a wealth of quality experience to our program," says Kennedy. "We must build bridges with the Baltimore basketball community and I know that Skeets can do an outstanding job in this area. He's a quality coach and a quality person."

Skeets came to Towson from Virginia Tech where he was an assistant under Seth Greenberg for the 2003-04 season as the Hokies enjoyed their first winning record (15-14) in four years. He left the Blacksburg, Va. school just as it finished recruiting for its first ACC season. The Hokies' incoming class was rated 23rd by Rivals Hoop. Skeets' top recruit, Deron Washington, was named to the ACC All-Rookie team that year.

A 1986 graduate of Woodlawn High School, Skeets got his start as the junior varsity coach and assistant varsity coach at Baltimore's St. Frances Academy from 1992-96 under coach William Wells. While there he coached Mark Karcher, a former standout at Temple who was a 1997 USA TODAY first team All- American, a McDonald's All-American and a two-time Baltimore Sun Player of the Year. In Skeets' final season at St. Frances, the team was 30- 4 and ranked 14th nationally in the USA TODAY final poll. The ball-boy for the Panthers that year was Carmelo Anthony, the 2003 Big East Rookie of the Year and the third pick in the 2003 NBA Draft.

From 1992-96 Skeets served three seasons as an assistant coach to Ron "Fang" Mitchell at Coppin State. With the Eagles, Skeets assisted in all areas for the team and served as Coppin State's chief recruiter. While at Coppin State, Skeets helped the Eagles to a three-year record of 58-30 and three Mid-Eastern Athletic Conference regular-season championships. In 1997, Coppin State earned a bid to the NCAA Tournament where the Eagles scored a huge upset, beating second-seed South Carolina 78-65.

Skeets left Coppin for Youngstown State where he contributed immediately to the Penguins' recruiting. He was responsible for signing Doug Underwood out of Meade High School. Underwood was named to the Horizon League All-Rookie Team and then first team All-Conference.

In 1994 Skeets directed a team called Baltimore's Best to a 56-team tournament championship, the Midwest Future Showdown & Shootout in Columbus, Ohio. His squad beat defending champion New York Riverside, 65-59 for the title. Members of Baltimore's Best included Shawnta Rogers of Lake Clifton, Alphonso Jones of Douglass, Guy Butler of Woodlawn, Tommy Polley of Dunbar (now a linebacker with the New Orleans Saints), Colin Jones of Patterson and Marvis Thornton of Dunbar plus a St. Frances Academy contingent of Karcher, Keon Chavez, Greg Billups and Tavares Graham.

Skeets was awarded a bachelor's in management science from Coppin State in 1997. He earned an associate's degree in 1991 from Catonsville Community College. At Catonsville, he played lacrosse and basketball for two seasons where he led his region in assists in 1990. He was a

standout point guard in basketball and midfielder in lacrosse at Woodlawn High School, earning All-County honors in lacrosse. Skeets played both basketball and lacrosse throughout his competitive career that began as a youngster at St. Mark's School in the Catonsville Midget League. A knee injury that he suffered while at Catonsville C.C. eventually ended his playing career.

Eric and his wife, Marie, a University of Maryland graduate, have two sons, Evan and Miles.



Jay Eck

Assistant Coach Xavier, '73 · 3rd Season

A former head coach at the college and professional levels, Jay Eck is in his third year on the Towson University staff.

"Jay brings a wealth of experience to our program," said Towson head coach Pat Kennedy. "He has a very strong background in every aspect of this business. As both a head coach and as an assistant coach, he has always been extremely successful. We're very happy to have him."

A native of Madison, Wis., Jay is a graduate of Xavier University. He started his coaching career as an assistant at Bradley from 1979 to 1983. In four years with the Braves, he helped Coach Dick Versace win two Missouri Valley Conference championships as Bradley compiled an 83-42 record. In 1980, Bradley played in the NCAA Division I Tournament. The 1982 Braves had a 26-10 overall record and won the National Invitational Tournament championship.

From 1983 to 1985, Jay worked as an assistant coach at Pittsburgh under Roy Chipman. In 1983-84, the Panthers were 18-13 and earned a berth in the NIT. In 1984-85, Pitt posted a 17-12 record and advanced to the NCAA Tournament. During his tenure at Pittsburgh, he coached All-Americans Charles Smith and Jerome Lane.

Jay became a collegiate head coach for the first time in 1985 when he was appointed at Wisconsin-Stevens Point. In his two years at UWSP, the Pointers were one of the top teams in NCAA Division III with a 45-13 record. They won back-to-back Wisconsin Intercollegiate Athletic Conference championships. Jay was honored as the WIAC Coach of the Year in 1986.

In 1987, Jay was named as the head coach at the University of Toledo. In four years at Toledo, he compiled a 62-57 record with three winning seasons. During his tenure, the Rockets earned victories over Minnesota, Pittsburgh, Houston and Cincinnati. In 1991, the Rockets were runners-up in the Mid-American Conference Tournament, losing to Eastern Michigan in the championship game, 67-66.

In six seasons as a collegiate head coach, Jay was 107-70.

In 1991, he became vice-president of basketball operations for the Louisville Shooters of the Global Basketball Association. He also spent one season as the coach of the South Georgia Blues.

In addition to his basketball coaching experience, Jay has an extensive background in broadcasting. He founded his own production company in 1991 called "Championship Coach's Corner." Over the years, he has been part of national and regional broadcasts and has done a variety of sports, ranging from college basketball to major league baseball. His programs have been broadcast on Fox Sportsnet, Comcast and WGN-Radio in Chicago.

In 1995, Eck returned to college basketball coaching when he joined Ken Burmeister's staff at Loyola University in Chicago. He spent four seasons with the Ramblers and played a major role in the rebuilding of Loyola's program.

He began his association with Coach Kennedy in 1999 at DePaul. Jay was the Director of Basketball Camps at DePaul while handling the Blue Demons' television and radio shows.

Coach Eck and his wife, Mary Beth, are the parents of four children. Their oldest son, Jason, is a 2000 graduate of the University of Wisconsin and a former football player for the Badgers. He is currently the tight ends coach at the University of Idaho on Dennis Erickson's staff.

Their second son, Brian, is an elementary school teacher and high school basketball coach in the Chicago area. A recent graduate of DePaul, he served as Coach Kennedy's basketball manager as an undergraduate. Their oldest daughter, Jenny, is a graduate of the University of Notre Dame while their youngest daughter, Meggie, is a senior basketball player and team captain at Eastern Illinois University.



Contraction Tigers.com

Jim Meil

Assistant Coach Lehigh '82 · 16th Season

Jim Meil, an assistant coach at Towson University for 15 years before continuing his career at the University of Miami and Wagner College, is returning to the Tigers' basketball staff.

"Jim's overall background and success make him a great addition to an already strong coaching staff," says head coach Pat Kennedy. "He also gives us another very familiar face in the metropolitan Baltimore area. Jim was successful at Towson earlier because of his many local connections. He continued to maintain that presence here while at Miami and Wagner."

A Baltimore native, Jim is a 1978 graduate of The McDonogh School where he was a four-year starter and 1,000-point career scorer for the Eagles under Paul Smith. He was an assistant coach at Towson from 1982 to 1997. He began his stint under Vince Angotti and remained with the program when Terry Truax was hired in 1983.



From 1988 to 1994 Towson posted six straight winning seasons with a record of 112-65 (.633) that included three consecutive East Coast Conference championships, a school record 22-game home win streak and the Tigers' only two trips to the NCAA Division I Tournament.

The success coincided with the appearance of local Baltimore products Kurk Lee, Devin Boyd, Kelly Williamson, Kennell Jones and Terrance Jacobs, among many others, whom Jim was instrumental in recruiting.

Boyd ended his career as Towson's all-time leading scorer with 2,000 points. Lee went on to play in the NBA with the New Jersey Nets before enjoying a lengthy professional career in Finland. Jones was named the ECC's 1990 Scholar-Athlete of the Year for men's basketball. Boyd, Lee and Jacobs, another European leaguer, each won the ECC Player of the Year award during their careers. Boyd and Lee are Towson's only Division I players to receive All-American honors.

Towson finished the 1993-94 seasons with a 21-9 record, the Tigers' only 20-win season thus far on the Division I level. In 1995-96 the Tigers were 16-12 to mark the only winning record for Towson in the last 11 seasons.

In 1997, Jim joined Leonard Hamilton's Hurricanes staff as an administrative assistant while earning a Master's degree in sports administration at Miami. The Hurricanes went to the NCAA Tournament both years he was associated with the program.

In 1999, Meil moved on to Wagner where he has served on the staff for the past seven years, four as an assistant coach and the last three as associate head coach. He was an assistant coach for Dereck Whittenburg for four seasons and Mike Deane for three years. Meil helped the Seahawks win three straight Northeast Conference scoring titles, along with three straight winning seasons, a 2002 NIT berth and the school's first-ever NCAA Tournament appearance in 2003.

Jim is a 1982 graduate of Lehigh where he earned a degree in marketing. He actually got his start in coaching while an undergraduate. After his freshman year, Jim became a student assistant under Brian Hill, currently the head coach of the NBA's Orlando Magic. As a senior, he was named head jayvee coach and directed the Engineers to a 12-6 record that year.



🍣 Towson University



Shaun Morris

Coord. of Basketball Operations Lycoming, '05 · 2nd Season

Shaun was appointed Coordinator of Basketball Operations this past Sep-

tember by head coach Pat Kennedy.

"Shaun has developed an outstanding foundation and background for the game of basketball through his years at Trinity High School and as a student-athlete for his college career at Lycoming College," says Kennedy. "He is in a long line of young assistant coaches who have come through our program. He has true promise to become an outstanding Division I assistant coach."

Shauns hails from a basketball family. His dad, John Morris, was a two-year starter at nearby Loyola College. Shaun's three brothers each helped Trinity H.S. to a Pennsylvania State Class AA championship, and were 1,000-point career scorers in high school. All are currently playing college basketball. John is a 6-2 senior shooting guard at Old Dominion, Kevin is a 6-6 junior small forward at Lycoming and Brian is a 6-6 freshman point guard at Richmond.

Shaun was captain of Trinity's 29-4 team that won the 2001 state title, averaging 13.0 points, 7.0 assists and 5.0 rebounds. He was named to the All-Conference and All-District teams. On its way to the state title that year, Trinity beat a Gerry McNamara led Bishop Hannan squad in the Eastern Finals. John, as a junior, was the Shamrocks' leading scorer. Kevin was a freshman member of that team as well.

After a freshman year at Wheeling Jesuit University, Shaun transferred to Lycoming where he was a three-year starter, helping the Warriors to a 53-27 record, a MAC Freedom Conference championship and a trip to the 2004 NCAA Tournament. He finished his college career as the Warriors' all-time career assist leader with 355. His 154 assists in 2004-05 are a single season program record. He also holds the school mark for assists in a game with 12 against Delaware Valley.

Shaun was a captain in his senior year at Lycoming when he received the school's Academic Achievement Award for Men's Basketball. In his junior year the marketing major was the Dutch Burch Award winner. A Dean's List student, he was also an active member of the Institute of Management Studies.



Brian Bradshaw

Athletic Trainer Salisbury, '02 · 3rd Season

Brian's year consists of assisting with football and then heading up the sports medicine coverage of the Tigers' men's basketball program.

Brian came to Towson from the Baltimore Orioles Baseball Club. He was employed as a trainer at the Orioles' spring training facility in Sarasota, Fla. where he was primarily responsible for long term rehabilitation and post-surgical care of the players in the organization.

In 2003 Brian was assigned by Orioles owner Peter Angelos to serve as the head athletic trainer for the Greek Olympic Baseball Team during the Athens Games. Angelos was the principal organizer and chief financial supporter for the Greek team.

A 2002 graduate of Salisbury University (Dean's List student) with a BS in Athletic Training, Brian went on to earn a Master of Science in Education with a concentration in Health Promotions at Virginia Tech. As a sports medicine graduate assistant he was assigned to the Virginia Tech football training staff.

In addition to his teaching experience ("Shoulder: Anatomy, Related Injuries, Assessments and Treatments") Brian has lectured at symposiums for various athletic trainers associations. His area of concentration has been the shoulder.

Brian is certified by the National Athletic Trainers Association, the Commonwealth of Virginia, the State of Florida and the American Heart Association Health Care Provider.

His association with Towson began long before he arrived on campus to join the athletic training staff. Both of Brian's parents, who continue to teach in Baltimore County middle schools, are Towson graduates. His sister, Megan, a Boston University graduate, served a one-year internship in Towson's athletic media relations office covering volleyball, women's basketball and women's lacrosse. After a year at Villanova, Megan has returned to BU as the Men's Basketball contact.

Student Managers


From left to right: Michelle Dodd, Mike Hollis, Joanna Katz, Frank Kearney, Chelsea Brown, Adam Beissel



Josh Hutchinson

Administrative Assistant/ Video Coordinator





With a seating capacity of 5,000 for basketball, the Towson Center is the official home of the Towson University Tigers.

In its 30th season of hosting college basketball games, the Towson Center has experienced a few changes. Most noticeably, a portable wooden floor was placed over the Towson Center's Versturf surface nine years ago.

The Towson Center arena is part of a complex which is situated on 24 picturesque acres of ground. It was opened for use in October, 1976. Since then, the Tigers have a 226-139 record in it, including a 111-73 mark over the last 14 years.

The entire complex includes the arena, 11,000-seat Johnny Unitas Stadium, ten tennis courts (five lighted for evening play), and separate fields for football, lacrosse, soccer, field hockey and softball.

Inside the arena, which has 165,000 square feet of floor space, there are six classrooms, a research lab, a curriculum center, a fitness center, varsity and other weight rooms, a training room, a gymnastics room, plus 16 locker rooms, six racquetball courts and six squash courts. The main arena is sufficiently lighted for television. The facility houses nearly 75 faculty and staff members.

Along the west side of the arena is a 60foot long elevated press box with sliding glass windows which can seat a dozen writers, facilitates two radio stations and a camera crew. The arena has built-in concession areas, ticket booths, a large four-faced scoreboard suspended over the basketball court, a message board, arena-size rest rooms and numerous auxiliary rooms.

The floor of the main arena is designed to accomodate basketball, gymnastics, indoor track, tennis and volleyball. Two large carpeted platform risers with armed chairback seating sections weighing 35 tons each, are unique features. Fully-mechanized, they are among the largest of their kind in the world. There is also additional bleacher seating on the floor and concourse levels.

Over the years, the Towson Center has played host to numerous conference basketball tournaments. From 1984 to 1991, the Towson Center played host to the East Coast Conference Tournament. Hosting the ECC Tournament provided the Towson Center with national exposure as ESPN televised the 1988, 1989, 1990 and 1991 cham-

1000000

pionship games live.

In addition, it has hosted the NCAA Division II South Atlantic tournaments in 1977 and 1978, and the NCAA Southeast regional gymnastics meet in 1995.

Through the years, the Towson Center has been a popular venue for numerous high school basketball tournament, including the Charm City Classic.

Tigers' Top Towson Center Crowds

5,086

Towson vs. Michigan, Nov. 24, 1997

5,079

Towson vs. U. of Baltimore, Feb. 5, 1977

4,950

Towson vs. U. of Baltimore, Feb. 26, 1977 Mason-Dixon Conference Championship Game

4,435

Towson vs. Lehigh, Mar. 6, 1990 East Coast Conference Championship Game

4,419

Towson vs. U. of Baltimore, Mar. 5, 1977 NCAA Division II Regional Championship Game

4,281

Towson vs. Louisville, Jan. 30, 1995

4,271

Towson vs. Lehigh, Mar. 8, 1988 - East Coast Conference Championship Game


In the 2006-07 season, the Tigers will be playing their 30th season in the Towson Center this year. In honor of the Towson Center's 30th anniversary, here is a list of the top 30 (or so) moments in the last 30 years, listed chronologically.

October 15, 1976: A National Basketball Association exhibition game between the Washington Bullets and the New York Knicks officially opens the Towson Center.

December II, 1976 - *Towson 101, C.W. Post* 72: The Tigers make their Towson Center debut with a convincing 101-72 win over C.W. Posr as Roger Dickens scores 20 points. Savia Sharp had the honor of scoring the first basket in the Towson Center.

February 5, 1977 - Towson 68, Baltimore 65: A sell-out crowd of 5,079 watches the 3rdranked Tigers edge 4th-ranked Baltimore in a battle between top of the top teams in NCAA Division II. Brian Matthews leads the Tigers to the win with 18 points and 11 rebounds.

February 26, 1977 - Baltimore 100, Towson 96: In the Mason-Dixon Conference championship game, Baltimore hands the Tigers their first-ever Towson Center loss with a thrilling 100-96 win before a crowd of 4,950. The Tigers' Pat McKinley is named



as the tournament MVP as he scores 21 points with 14 rebounds and four blocked shots.

March 5, 1977 - Towson 92, Baltimore 87 (OT): Led by a 35-point performance by Roger Dickens, the Tigers edge Baltimore in the NCAA Division II South Atlantic regional championship game. After rallying from a 78-72 deficit in the final minute to force overtime, the Tigers use eight overtime points by Dickens to win the title. Brian Matthews adds 28 points and 15 rebounds before a crowd of 4,419.

February 18, 1978 - Touson 80, Cheyney 78: Ranked 2nd in NCAA Division II, the Tigers received a 25-point effort from Brian Matthews as they edged 4th-ranked Cheyney, 80-78. Coached by John Chaney, Cheyney went on to win the NCAA Division II national championship.

February 25, 1978 - Touson 74, Mount St. Mary's 66: In the Mason-Dixon Conference championship game, the Tigers won their first Mason-Dixon title with a 74-66 win over Mount St. Mary's. Roger Dickens scored 22 points and was named as the tournament's MVP.

March 4, 1978 - Elizabeth City 84, Touson 73: Hosting the NCAA Division II South Atlantic regional for the second year in a row, the Tigers lost to Elizabeth City in the finals, 84-73. Tom Blue of Elizabeth City was the tournament MVP as he scored 13 points with 13 rebounds. Brian Matthews led the Tigers with 22 points and 10 rebounds.

December 1, 1979 - American 66, Touson 63: In their debut as an NCAA Division I program, the Tigers fell to Coach Gary Williams and American University, 66-63. All-American Boo Bowers led the Eagles with 33 points and ten rebounds while Mike Lyles scored 16 points for the Tigers.

February 13, 1980 - Towson 74, Baltimore 69: Led by a career high 18-point, 12rebound performance from Joe Miller, the Tigers beat the University of Baltimore, 74-69, to present Coach Vince Angotti with his 200th career victory. The winningest coach in Towson basketball history, Angotti finished his career with 231 wins in 16 seasons. **December 14, 1981 - Villanova 85, Towson 55:** Before a crowd of 3,442 that was held down because of a snow storm, the Tigers

Glenn Dieter makes a jump shot over All-American John Pinone in the Tigers' 1981 game against Villanova hosted their first major college program in the Towson Center as they faced Villanova. Led by All-Americans Ed Pinckney and John Pinone, the Wildcats shot 61.7 per cent from the floor as they handed the Tigers their worst-ever Towson Center loss, 85-55. A future NBA star, Pinckney shot 11-for-11 from the floor and scored 22 points while Pinone had 25 points. The nucleus of the Villanova team that played in the Towson Center went on to win a national championship in 1985.

HANFAI

January 8, 1983 - Towson 55, Bucknell 54: In their first season as members of the East Coast Conference, the Tigers earned their first-ever ECC win as they rallied from a 12-point deficit in the final ten minutes to edge Bucknell, 55-54. Donald Leslie led the Tigers with 14 points while James Bruce scored 13 points with seven assists.

February 11, 1984 - Towson 71, American 62 (2 OT): Freshman guard Bill Leonard scored a game high 20 points and hit a 30-bank shot to send the game to a second overtime period as the Tigers earned their first-ever win over American University. Leonard's desparation shot at the end of the first overtime banked in and tied the game at 58-58. In the second overtime, the Tigers went on a 13-4 spurt to earn their first win over the Eagles in 19 meetings.

March 10, 1984 - Rider 73, Bucknell 71 (OT): In the first of eight consecutive East Coast Conference Tournaments played in the Towson Center, senior Kevin Thomas scored 31 points to lead Rider to a 73-71 upset win over Bucknell in the championship game. On his way to a 31-point effort, Thomas made 15 of 16 free throws and was named as the tournament's MVP. Bucknell ended the season with a 24-5 record.

March 7, 1987 - ECC Semi-Finals Doubleheader - Bucknell 103, Lehigh 100 (2 0T); Towson 70, Lafayette 66: Bucknell and Towson advanced to the East Coast Conference championship game by winning thrilling semi-final contests. In the first semi-final, Bucknell overcame a Towson Center record scoring performance by Lehigh's Daren Queenan to pull out a 103-100 win in double overtime. Queenan scored 49 points in the game as he made 17 of 31 shots from the floor. The game featured 31 lead changes and

🍣 Towson Tigers.com

16 ties before Ted Aceto scored five points in the final 37 seconds to clinch the win. In the second semi-final, junior guard Marty Johnson scored a career high 24 points to lead the Tigers to an upset win over Lafayette. With the win, the Tigers ended a seven-game losing streak to the Leopards and reached the ECC championship game for the first time. Michael Fink added 18 points for the Tigers.

March 8, 1987 - Bucknell 86, Touson 74: Despite a career high 27 points from senior guard Bill Leonard, the Tigers dropped an 86-74 decision to Bucknell in the East Coast Conference championship game. The loss ended the Tigers' improbable march to the finals as the sixth-seeded Tigers defeated third-seeded Rider and second-seeded Lafayette in the first two rounds. Chris Seneca of Bucknell was the tournament MVP after scoring 14 points with eight assists in the finals.

December 5, 1987 - Touson 76, Loyola College 60: In the first college basketball game televised from the Towson Center, the Tigers edged local rival Loyola College. The Tigers' home opener was televised locally on WBAL-TV with Vince Bagli and Chris Thomas handling the broadcast. A crowd of 3,485 saw the Tigers jump out to a 15-3 lead and never look back. Led by Adrian Basey, who scored 12 points, the Tigers shot 51 per cent from the floor.

March 8, 1988 - Lehigh 84, Touson 78: With a crowd of 4,271 and a national ESPN audience watching, the Tigers lost to Lehigh in the first East Coast Conference Tournament championship game televised by ESPN. Daren Queenan led Lehigh with 37 points while Marty Johnson and Tommy Jones each scored 19 points for the Tigers, who finished as ECC runners-up for the second year in a row.

December 7, 1988 - Touson 74, Navy 69: Playing in just his second Towson Center game, junior guard Kurk Lee exploded for 36 points as the Tigers ruined Navy's first trip to Towson with a 74-69 win. Lee made 12 of 22 shots from the floor, including six three-pointers.

February I, 1989 - Towson 101, Lehigh 77: In a rematch of the 1988 East Coast Conference championship game, the Tigers rolled to a 101-77 win over Lehigh. Six Tigers scored in double figures, led by Kurk Lee, who had 24 points. The win over Lehigh was one of six times the Tigers scored 100 or more points in the 1988-89 season.

ConsonTigers.com

February 26, 1990 - Towson 92, Lehigh 82: In their final regular season home game, the Tigers raced to a 40-24 halftime lead and cruised to a 92-82 win over Lehigh to clinch the East Coast Conference regular season championship for the first time ever. Kurk Lee led Towson with 31 points as the Tigers protected their lead by making 31 of 36 free throws in the second half.

March 6, 1990 - Touson 73, Lehigh 60: Led by East Coast Conference Tournament MVP Kurk Lee and his 22 points, the Tigers earned their first ECC championship and a berth in the NCAA Tournament with a 73-60 win over Lehigh. Although the Tigers never trailed in the second half, they did not have a comfortable lead until a three-point play by Lee with 3:40 remaining made it a 60-51 game. Sophomore Devin Boyd scored 13 points and was named to the all-tournament team. The Tigers won the first of their three straight ECC championships in front of a crowd of 4,435 and a national ESPN audience.

December 1, 1990 - Towson 62, Loyola 60: Junior guard Devin Boyd scored 18 points as the Tigers defeated Loyola, 62-60, to win their second straight Baltimore Beltway Classic championship. Boyd was the tournament MVP. William Griffin added 16 poinst and was named to the all-tournament team, along with Chuck Lightening.

January 16, 1991 - Towson 75, Rider 71: In a bizarre atmosphere created by the pregame news that Desert Storm had begun, junior guard Devin Boyd scored a career high 32 points as the Tigers edged Rider, 75-71. Boyd, who made 10 of 16 shots from the floor, scored the 1,000th point of his college career with 12:51 remaining as he became the 14th player in Towson history with 1,000 career points.

March 5, 1991 - Towson 69, Rider 63: Appearing on ESPN in the East Coast Conference championship game for the third time in four years, the Tigers used last minute heroics to hold off Rider's upset bid and earn their second straight trip to the NCAA Division I Tournament. With the Tigers trailing by 61-59 and 1:06 left, Devin Boyd hit a short jumper, was fouled and made the free throw to put the Tigers ahead to stay. With 45 seconds left, Chuck Lightening made a steal and a breakaway slam dunk to ignite the crowd of 3,425 and send the Tigers on to victory. Boyd and Lightening were named to the all-tournament team, along with junior Terrance Jacobs.

February 15, 1992 - Towson 113, UMBC 103: In the highest-scoring game ever played in the Towson Center, the Tigers outscored UMBC, 113-103. The Tigers, who shot 56.1 per cent from the floor, were led by senior Terrance Jacobs, who scored 39 points to set a record for the most points scored by a Tiger player in the Towson Center. Included among T.J.'s 39 points was the 1,000th point of his career at Towson. For UMBC, Derell Thompson set a school record with 43 points.

February 15, 1993 - Towson 75, Liberty 69: Playing their final home game of the season, the Tigers clinched the Big South Conference regular season title with a 75-69 win

Many if the 4,435 fans in attendance stormed the court after the Tigers won the East Coast Conference in 1990



68

over Liberty. The win upped the Tigers' Big South record to 11-2 and marked their eighth straight win at home. Scooter Alexander scored 23 points to lead the Tigers.

February 21, 1994 - Towson 75, UNC Greensboro 74: In their final home game of the season, the Tigers won their 19th consecutive home game with a 75-74 win over North Carolina Greensboro. The victory also put the Tigers in position to win their second straight Big South regular season title and enabled the Tigers to finish the season with an 11-0 record at home. Ralph Blalock led the Tigers by scoring 26 points on 12-for-13 shooting from the floor.

December 17, 1994 - Towson 84, Delaware 83: For the third time in three weeks, Ralph Blalock connected on a gamewinning three-point basket in the final seconds to lead the Tigers to their 21st straight Towson Center win, an 84-73 victory over Delaware. Blalock, who also hit gamewinning shots against Mount St. Mary's and West Virginia, drilled a 23-foot shot with four seconds left to lift the Tigers past the Blue Hens. The home court winning streak would reach 22 games before the Tigers lost to Radford on January 7, 1995.

January 30, 1995 - Touson 81, Louisville 69: In what was considered one of the biggest upsets of the 1994-95 college basketball season, the Tigers stunned Louisville, 81-69, before a delirious crowd of 4,281. The Tigers rallied from an 11-point first half deficit to pull away down the stretch. Trailing by 59-55 with 9:16 remaining, the Tigers outscored the Cardinals by 26-10 the rest of the way. In the final 1:36, the Tigers made nine of ten free throws. Ralph Blalock led the Tigers with 26 points and five steals while DeRon Robinson scored 20 points off the bench.

February 16, 1997 - Towson 80, Maine 70: Led by a 21-point performance from Ralph Biggs, the Tigers edged Maine to present Coach Terry Truax with his 200th career victory. The Tigers' coach for 14 seasons, he compiled a record of 202-203 and led Towson to two NCAA Tournament appearances and three conference championships.

November 24, 1997 - Michigan 75, Towson 72: Before a record crowd of 5,086 and playing on their new portable wooden floor for the first time, the Tigers nearly pulled off a major upset as they dropped a 75-72 heart-breaker to Michigan in the final minute. The Tigers entertained the sellout crowd and a local TV audience on WMAR by grabbing a 37-32 lead at halftime. A three-pointer by Derrick Newton with 2:57 left gave the Tigers a 66-65 lead before the Wolverines scored seven straight points to make it a 72-66 edge. However, a Marlin Wise three-pointer cut the lead to 73-72 with eight seconds left. Robbie Reid made two free throws for Michigan with five seconds left to clinch the win. Led by Raul DePablo, the Tigers made 13 of 25 shots from three-point range. DePablo led the Tigers with 18 points.

December 1, 2001 - Towson 60, Rider 58: In Coach Michael Hunt's home debut as the Tiger coach, the Tigers erased a 31-11 first half deficit to edge Rider, 60-58. After trailing by 20 points with 5:21 left in the first half, the Tigers cut the margin to 37-23 at halftime. Sam Sutton, who scored a game high 25 points, hit a jumper with 1:55 remaining to put the Tigers up by 58-56 and they went to win.

January 12, 2002 - Towson 68, Drexel 62: Playing their first-ever Colonial Athletic Association game in the Towson Center, the Tigers shot 59.2 per cent from the floor and led for all 40 minutes in a 68-62 win over Drexel. The victory ended Towson's 15-game losing streak against Drexel, a streak that dated back to January 23, 1991. Brian Allen led the Tigers to their first CAA victory by scoring 15 points with eight assists.

January 19, 2004 - Towson 57, UNC Wilmington 55: A rebound basket by Derrick Goode as time expired lifted the Tigers to a stunning 57-55 upset win over two-time defending Colonial Athletic Association champion UNC Wilmington. The Seahawks, who came into the game with a 9-5 overall record and a CAA-leading 4-1 mark. Lawrence Hamm led the Tigers with 24 points and 11 rebounds as the Tigers ended a fivegame losing streak against UNCW.

November 19, 2004 - Towson 69, Norfolk State 58: In Coach Pat Kennedy's home debut as the Tigers' coach, Lawrence Hamm



and Cantrell Fletcher each scored17 points to lead the Tigers to a win over Norfolk State. The victory was the Tigers' seventh straight win in a home opener. Playing all 40 minutes, Hamm shot 6-for-11 from the floor and grabbed nine rebounds.

January 5, 2005 - Towson 86, Delaware 66: In their Colonial Athletic Association home opener, the Tigers used an early 17-0 run to hand rival Delaware a decisive 86-66 loss. The margin of victory was Towson's largest in 51 games against the Blue Hens. Mike Green scored 16 of his 20 points in the first half as the Tigers took a 49-32 lead at intermission. Lawrence Hamm added 23 points while Jonathan Pease scored 15 points with 14 rebounds.

December 3, 2005 - Towson 76, William & Mary 45: Senior Lawrence Hamm scored a career high 29 points on 13-for-15 shooting from the floor to lead the Tigers to a 76-45 win over William & Mary in their Colonial Athletic Association opener. Freshman guard Tim Crossin added 19 points and seven assists for the Tigers, who led by 42-20 at halftime.

January 12, 2006 - Towson 94, Hofstra 91: Led by the heroics of Gary Neal, the Tigers pulled off a thrilling 94-91 Colonial Athletic Association win over Hofstra. Neal scored 34 points as he nailed six of eight three-point attempts. He scored 12 points in the final 2:09 to lead the Tigers to the win. After giving Towson an 84-80 lead on a threepointer with 2:09 left, he made 9 of 10 free throws the rest of the way. Freshman Tim Crossin added 10 points and 10 assists as the Tigers overcame a school record three-point shooting effort (15-for-27) by Hofstra. Hofstra went on to post a final record of 26-7 and advance to the NIT quarter-finals.

Contraction Tigers.com

69

The Towson Center Records

Single Game Player Records at the Towson Center

Points:	49
Points by a Towson Player:	39
Field Goals Attempted:	33
Field Goals Made:	17
3-Point Field Goals Attempted:	16
3-Point Field Goals Made:	6

Free Throws Attempted:	23
Free Throws Made:	18
Most Consecutive Free Throws Made:	15
Field Goal Pct. (10 made):1.00	(וו-וו) כ
Free Throw Pct. (10 made):	(12-12)

Rebounds:	21
Assists:	14

	14
Assists by a Towson Player:	. 13
Blocked Shots:	9
Steals:	11
Turnovers:	. 12
Points in a Half:	. 29
Points in Overtime:	8

Single Game Team Records

Most Points:		E
Most Points by Towson:		Т
Margin of Win by Towson:	45	T
Worst Loss by Towson:		١
Most Field Goals Attempted:		T
Most Field Goals Made:	53	T
Highest Field Goal Pct70.	5 % (31-44)	T
Lowest Field Goal Pct.:		Ν
Most 3-Point Field Goal Attts:		Т
Most 3-Point Field Goals Made:	15	H
Most Points in Half:	70	١
Fewest Points in Half:	6	S
Most Points in Overtime:		Ε
Most Points-2 Teams:		T
Fewest Points Scored:		Ν
Fewest Points-2 Teams:		T
Rebounds:		T
Fewest Rebounds:		T
Assists:		T
Fewest Assists:	0	C
Turnovers:		ι
Blocked Shots:		T
Steals:	25	T
Personal Fouls:		Ν
Fewest Personal Fouls:	9	T
	9	T
Most Fouled Out:	4	E
	4	Ν
	4	١
Most Free Throw Attempts:	50	T
Most Free Throws Made:	42	T
High Free Throw Pct.:	1.000 (11-11)	T
0	1.000 (7-7)	T
	1.000 (7-7)	Т
Fewest Free Throw Attempts:		Т
·		Т
Lowest Free Throw Pct	.333 (4-12)	C
Longest Towson Win Streak:		J
Longest Towson Losing Streak:		L
0 0	6	J
Largest Attendace:	5,086	Т
5		

Terrance Jacobs, Towson vs. UMBC, 1992 Eric Evans, Morgan State vs. Towson, 1977 Daren Queenan, Lehigh vs. Bucknell, 1987 Doug Day, Radford vs. Towson, 1993 Lamar Butler, George Mason vs. Towson, 2002 Devin Boyd, Towson vs. Winthrop, 1993; Kurk Lee, Towson vs. Navy, 1989; Raul de Pablo, Towson vs. Michigan, 1997; Carmen Maciariello, New Hampshire vs. Towson, 1998 Maurice Ingram, Coastal Carolina vs. Towson, 1995 Oscar Jones, Delaware vs. Towson, 1986 Oscar Jones, Delaware vs. Towson, 1986 Ed Pinckney, Villanova vs. Towson, 1981 Kurk Lee, Towson vs. Drexel, 1989; Mel Edwards, Rider vs. Towson, 1989 Brian Matthews, Towson vs. Albany State, 1977 Gordon Austin, American vs. Towson, 1983; Greg McNair, Baltimore vs. Towson, 1980 Rodney Norris, Towson vs. St. Thomas Aquinas, 1977 Pat McKinley, Towson vs. St. Thomas Aquinas, 1977 Marty Johnson, Towson vs. Bucknell, 1988 Tracy Bergan, Loyola vs. Towson, 1991 Demetrius Dudley, Hofstra vs. Towson, 1992 Roger Dickens, Towson vs. Balt., 1977

Daren Queenan, Lehigh vs. Bucknell, 1987

Baltimore vs. Virginia Union, 1977 Towson vs. Gettysburg, 1986 Towson (115) vs. Gettysburg (70), 1988 Virginia Commonwealth (82) vs. Towson (47), 2003 Towson vs. St. Thomas Aquinas, 1977 Towson vs. Salisbury, 1977 Towson vs. Northeastern, 2001 Maryland Eastern Shore vs. Towson, 2002 Towson vs. Lafayette, 1998 Hofstra vs. Towson, 2006 Virginia Union vs. Winston-Salem, 1977 St. Peter's vs. Loyola, 1977 Baltimore vs. UNC Wilmington, 1980 Towson (113) vs. UMBC (103), 1992 Maryland Eastern Shore (40) vs. Towson (65), 2002 Towson (47) vs. Randolph-Macon (43), 1978 Towson vs. St. Thomas Aquinas, 1977 Towson vs. UNC Greensboro, 1994 Towson vs. St. Thomas Aquinas, 1977 George Washington vs. Towson, 1984 UMBC vs. Towson, 1977 Towson vs. St. Thomas Aquinas, 1977 Towson vs. Gettysburg, 1988 Morgan State vs. Towson, 2001 Towson vs. Vermont, 2001 Towson vs. Virginia Commonwealth. 2006 Drexel vs. Rider, 1984 Morgan State vs. Towson, 2001 Virginia Tech vs. Towson, 2003 Towson vs. Lehigh, 1990; Towson vs. Rider, 1989 Towson vs. Lehigh, 1990 Towson vs. Drexel, 1985 Towson vs, Virginia Commonwealth, 2003 Towson vs. William & Mary, 2005 Towson vs. Philadelphia Textile, 1979; Towson vs. Randolph-Macon, 1978 Campbell vs. Towson, 1982 Jan. 11, 1993 to Jan. 3, 1995 Jan. 29, 2003 to Feb. 28, 2004 Jan. 29, 2005 to Nov. 19, 2005 Towson vs. Michigan, Nov. 24, 1997

Terrance Jacobs scored 39 points against UMBC on February 15, 1992.


Top Scoring Games in the Towson Center

49 Daren Queenan, Lehigh vs. Bucknell, 3/7/87
43 Derell Thompson, UMBC vs. Towson, 2/15/92
42 Mike Polaha, Lehigh vs. Drexel, 3/6/87
39Terrance Jacobs, Towson vs. UMBC, 2/15/92
Darrick Suber, Rider vs. Towson, 2/29/92
38Tom Bock, William & Mary vs. Towson, 1/16/89
Devin Boyd, Towson vs. Delaware, 1/30/91
Erik Harris, Navy vs. Towson, 12/7/90
37 Tony Odrick, Towson vs. Long Island, 1/23/82
Daren Queenan, Lehigh vs. Towson, 3/8/88
Demetrius Dudley, Hofstra vs. Towson, 2/6/92
36 Kurk Lee, Towson vs. Navy, 12/7/88
John Rankin, Drexel vs. Delaware, 3/1/86
Ronald Smith, Baltimore vs. Virginia Union, 3/4/77
35 Roger Dickens, Towson vs. Baltimore, 3/5/77
Mike Polaha, Lehigh vs. Lafayette, 3/6/88

70

The Towson Center

Contraction Tigers.com



TowsonTigers.com

The Colonial Athletic Association

Coming off one of the most successful seasons in its 21-year history, the Colonial Athletic Association continues to enhance its reputation as one of the nation's top collegiate conferences.

With a geographic footprint that stretch from Boston to Atlanta, the CAA encompass five of the nation's nine largest metropolita areas. On the playing field, the conference has produced 16 national team champions in five different sports, 33 individual national champions, 12 national players of the year, 11 national coaches of the year and 12 Honda Award winners. Even more impressive, however, are the honors accumu lated away from competition, which inclu five Rhodes Scholars and 19 NCAA post-gra uate scholars. In 2005-06, the CAA had 11 ESPN the Magazaine Academic All-Americans and more than 1,500 of our 4,000 student-athletes posted at least a 3.2 grade point average while lettering in a varsity sport and received the CAA Commissioner's Academic Award.

The landscape of the conference stretches along the majority of the East Coast, and includes six of the nation's top 25 media markets - New York (1), Philadelphia (4), Boston (5), Washington, D.C. (8), Atlanta (9) and Baltimore (23). The number of television homes in the CAA market exceeds 19 million.

The CAA conducts championships in 21 sports. Male athletes compete for championships in baseball, basketball, cross country, golf, lacrosse, soccer, swimming & diving, tennis, track & field and wrestling. Female athletes battle for conference titles in basketball, cross country, field hockey, golf, lacrosse, soccer, softball, swimming & diving, tennis, track & field and volleyball. The CAA will also begin sponsorship of a 12-team Division I-AA football league in the fall of 2007.

The conference made its presence known nationally in men's basketball, with four teams advancing to post-season play for the second year in a row. George Mason became the first mid-major program since 1979 to reach the Final Four, knocking off powerhouses Michigan State, North Carolina, Wichita State and Connecticut along the way. The Patriots were ranked #8 in the final ESPN/USA Today Top 25 poll, which was the highest ever for a CAA team. UNC Wilmington claimed its third league title in the past five years before dropping an overtime decision in the NCAA Tournament. Old Dominion became the first conference team to reach the final four of the NIT, defeating league member Hofstra in the quarterfinals. Drexel was the first CAA squad to



make the final four of the NIT Pre-Season Tip-Off Tournament, where it dropped close decisions to national powers Duke and UCLA. The CAA was ranked eighth out of 31 conferences in the final RPI with six teams among the top 88 in the country.

In women's basketball, the CAA had a league-record four teams earn post-season berths and was ranked #8 in the final RPI. Perennial power Old Dominion, which claimed its 15th consecutive conference title, has a storied history that includes three national championships (1979, 1980, 1985) and a national runner-up finish in 1997. Delaware, James Madison and Hofstra received berths in the 2006 WNIT.

The conference also excels in many other sports. CAA squads have won 10 field hockey national titles since the championship began in 1981 and Old Dominion advanced to the national semifinals in 2005. In baseball, James Madison's Kellen Kulbacki was chosen as the Co-National Player of the Year and the league had 28 players chosen in the 2006 Major League Baseball draft. The CAA is annually ranked among the nation's top 10 conferences in men's and women's soccer, and traditionally sends multiple teams to the NCAA Tournament. Hofstra's men's lacrosse team was ranked #2 in the nation last season and tied an NCAA record with 17 victories while CAA women's tennis players Megan Moulton-Levy of William & Mary and Tatsiana Uvarova of VCU both earned All-America honors after facing off in the quarterfinals of the NCAA Championship. In 2005-06, 21 league teams earned NCAA Tournament berths in 16

sports. There were 37 CAA student-athletes who earned All-America honors.

CAA member institutions are committed to excellence in the classroom. The Colonial Academic Alliance was created in 2002 by the ague's presidents with a goal of expanding neir partnership to all aspects of university fe outside of intercollegiate athletics. Among the programs already established are an undergraduate research conference, coordination of study abroad programs and granting visiting academic status to studentathletes traveling to an away contest so that they have access to libraries, academic esource centers and computer labs.

In 2002, two faculty members from CAA stitutions were awarded academia's most coveted distinction - the Nobel Prize. John B. Fenn, a research professor in the Department of Chemistry at Virginia Commonwealth University, received the Nobel Prize for chemistry, and Vernon Smith, a professor of economics and law at George Mason University, shared the Nobel Prize in economic sciences.

Commissioner Thomas E. Yeager has guided the CAA since its inception. Long-time members George Mason University, James Madison University, the University of North Carolina at Wilmington, Old Dominion University, Virginia Commonwealth University and the College of William & Mary were joined by the University of Delaware, Drexel University, Hofstra University and Towson University in 2001. Georgia State University and Northeastern University became members of the conference on July 1, 2005.

The CAA traces its roots back to 1983 when three of its current members- George Mason, James Madison, and William and Mary - were aligned with East Carolina University, the United States Naval Academy and the University of Richmond as a basketball league (ECAC South). During the next two years, the league added 11 sports, acquired two new members (UNC Wilmington and American University) and decided to form a new association. The transformation from ECAC South to CAA took place on June 6, 1985. Old Dominion became a member of the CAA in 1991-92 and VCU joined the conference prior to the 1995-96 season.

From all-star athletes to Nobel Prize winning faculty, the CAA takes great pride in producing performers who stand out both on the playing field and in the classroom.

CAA Statistics for 2005-06

2005-06	CAA	Stand	lings			٥	verall		
School	W-L	Pct.	Home	Away	W-L	Pct.	Home	Away	Neu
George Mason (NCAA)	15-3	.833	9-0	6-3	27-8	.771	12-1	8-5	7-2
UNC Wilmington * (NCAA)	15-3	.833	9-0	6-3	25-8	.758	12-1	8-6	5-1
Hofstra (NIT)	14-4	.778	9-0	5-4	26-7	.788	14-1	9-5	3-1
Old Dominion (NIT)	13-5	.722	8-1	5-4	24-10	.706	14-1	8-6	2-3
Northeastern	12-6	.667	8-1	4-5	19-11	.633	10-2	5-8	4-1
Virginia Commonwealth	11-7	.611	7-2	4-5	19-10	.655	12-2	6-7	1-1
Towson	8-10	.444	5-4	3-6	12-16	.429	7-6	5-8	0-2
Drexel	8-10	.444	7-2	1-8	15-16	.484	11-3	4-9	0-4
Delaware	4-14	.222	2-7	2-7	9-21	.300	4-8	2-12	3-1
William & Mary	3-15	.167	2-7	1-8	8-20	.286	5-8	3-11	0-0
Georgia State	3-15	.167	2-7	1-8	7-22	.241	3-9	3-11	1-2
James Madison	2-16	.111	1-8	1-8	5-23	.179	3-11	1-11	1-1
* CAA Champions NCAA -	NCAA To	ournam	ent tear	ms N	IT - NIT tear	ns			

Scoring (Must play in 75% of games)

Scoring (Must play in 75% of game	es)					
Name, Team	G	FG	3FG	FT	Pts.	Avg.
Juan Jose Barea, Northeastern	29	209	66	126	610	21.0
Harding Nana, Delaware	30	200	46	123	569	19.0
Loren Stokes, Hofstra	33	233	27	81	574	17.4
Antoine Agudio, Hofstra	33	194	91	87	566	17.2
Nick George, Virginia Commonwealth	29	167	52	105	491	16.9
Lawrence Hamm, Towson	28	167	8	94	436	15.6
Dominick Mejia, Drexel	31	152	92	78	474	15.3
Isaiah Hunter, Old Dominion	32	148	57	104	457	14.3
Jai Lewis, George Mason	35	182	16	99	479	13.7
T.J. Carter, UNC Wilmington	32	154	53	75	436	13.6
Alex Loughton, Old Dominion	34	162	13	121	458	13.5
Juwann James, James Madison	27	143	0	56	342	12.7
Tony Skinn, George Mason	34	134	56	105	429	12.6
Herman Favors, Georgia State	28	113	53	70	349	12.5
Shawn James, Northeastern	30	140	24	67	371	12.4
Dennard Abraham, Towson	28	136	21	42	335	12.0
Arnaud Dahi, Old Dominion	34	138	23	107	406	11.9
Lamar Butler, George Mason	35	149	73	44	415	11.9
Field Goal Percentage (Minimum 3.	0 FG mad	e per gan	ne)			
Name, Team	G	FG	FGA.	FG	%	
Will Thomas, George Mason	35	174	300	.58	0	
Lawrence Hamm, Towson	28	167	291	.57	4	
Corey Cofield, William & Mary	28	112	202	.55	4	
Shawn James, Northeastern	30	140	265	.52	8	
Jai Lewis, George Mason	35	182	348	.52	3	
Loren Stokes. Hofstra	33	233	474	.49	2	
Juwann James, James Madison	27	143	294	.486		
<u>3-Point Field Goal Percentage (Min</u>	imum 1.0	made per	game)			
Name, Team	G	ЗFG	3FGA	3FG	6%	
Nick George, Virginia Commonwealth	29	52	111	.46	8	
Antoine Agudio, Hofstra	33	91	216	.42	21	
Nathan Mann, William & Mary	28	51	124	.41	1	
Rulon Washington, Delaware	28	53	134	.39	6	
Malcolm Manier, Georgia State	28	67	174	.38	5	
Free Throw Percentage (minimum	2.0 FT ma	ade per ga	ame)			
Name, Team	G	FT	FTA	FT		
T.J. Carter, UNC Wilmington	32	75	87	.86		
Dominick Mejia, Drexel	31	78	93	.83		
Tony Skinn, George Mason	34	105	131	.80		
Arnaud Dahi, Old Dominion	34	107	137	.78		
Shawn James, Northeastern	30	67	87	.77		
Lawrence Hamm, Towson	28	94	123	.76	-	
Jose Juan Barea, Northeastern	29	126	165	.76		
Folarin Campbell, George Mason	35	86	113	.76		
Todd Hendley, UNC Wilmington	33	70	92	.76	-	
Isaiah Hunter, Old Dominion	32	104	138	.75	4	

Rebounding Name, Team G No. Avg. Harding Nana, Delaware 30 326 10.9 28 256 9.1 Lawrence Hamm, Towson Shawn James, Northeastern 30 237 7.9 Jai Lewis, George Mason 35 274 7.8 29 226 7.8 Adrian Uter, Hofstra Alex Loughton, Old Dominion 34 262 7.7 Chaz Crawford, Drexel 31 235 7.6 Aurimas Kieza, Hofstra 33 241 73 252 7.2 Will Thomas, George Mason 35 Juwann James, JMU 27 191 7.1 Bennet Davis, Northeastern 30 204 6.8 Frank Elegar, Drexel 30 203 6.8 Dennard Abraham, Towson 28 175 6.3 Kenell Sanchez, Drexel 31 184 5.9 Janon Cole. Northeastern 30 168 5.6 Blocked Shots No. Avg. Name, Team G Shawn James, Northeastern 30 196 6.53 Chaz Crawford, Drexel 31 86 2.77 2.28 Adrian Uter, Hofstra 29 66 Deven Dickersen, Georgia St. 1.59 29 46 Frank Elegar, Drexel 30 38 1.27 Harding Nana, Delaware 30 127 38 Aurimas Kieza, Hofstra 33 36 1.09 Lawrence Hamm, Towson 28 29 1.04 Arnaud Dahi, Old Dominion 34 34 1.00 Bennet Davis, Northeastern 30 28 0.93 Assists Name, Team G No. Avg. Jose Juan Barea, NE 29 244 8.41 John Goldsberry, UNCW 33 172 5.21 Tim Crossin, Towson 28 139 4.96 Drew Williamson, ODU 162 4.76 34 Bashir Mason, Drexel 31 133 4.29 Rocky Coleman, Towson 27 103 3.81 Zaire Taylor, Delaware 30 112 3.73 Boyd Copeland, Georgia State 29 105 3.62 Calvin Baker, W & M 28 100 3.57 Carlos Rivera, Hofstra 33 117 3.55 Steals G Name, Team No. Avg. Zaire Taylor, Delaware 30 68 2.27 John Goldsberry, UNCW 33 67 2.03 Tim Crossin, Towson 28 52 1.86 Jesse Pellot-Rosa, VCU 29 48 1.66 Drew Williamson, ODU 34 56 1.65 Tony Skinn, George Mason 34 55 162 Bashir Mason, Drexel 31 50 1.61 Adam Payton, W&M 28 45 1.61 Herman Favors, Georgia St. 28 45 1.61 Loren Stokes, Hofstra 33 52 1.58

Contraction Tigers.com

73

CAA Seeking To Build on Last Years Success

Coming off the most memorable season in the conference's 21-year history, the CAA enters the upcoming campaign with excitement and high expectations. Consider the number of milestones reached a year ago:

Highest RPI Ranking: The CAA was the 8th-ranked Division I conference in the final RPI last season, which

2005-06 Top-Ranked Conferences By RPI

- 1. SEC
- 2. Big Ten
- 3. Big East
- 4. ACC
- 5. Big 12
- 6. Missouri Valley
- 7. Pac-10
- 8. CAA
- 9. Mountain West
- 10. WAC
- 11. Atlantic 10 12. Illest Coast
- 13. Metro Atlantic
- 14 Conference USA
- 15. Horizon
- was the best in the league's 21-year history. Six of the CAA's 12 teams were ranked in the top 88 of the RPI (George Mason - 15, Hofstra -30, UNC Wilmington -31, Old Dominion -52, VCU - 80, Northeastern - 88).

Final Four Again And Again And Again: The CAA was the only conference to have a team in the Final Four of the NCAA Tournament (George Mason), the

post-season NIT (Old Dominion) and the pre-season NIT (Drexel) in 2005-06.

George Mason Makes Historic Run To The Final Four: George Mason became the first CAA team to reach the Final Four and the first "mid-major" squad to advance to the Final Four since 1979. The 11th-seeded Patriots joined the 1986 LSU team as the lowest seeds in NCAA Tournament history to make the Final Four.

Knocking Out The Champs: George Mason became the first team in NCAA Tournament history to eliminate the past two national champions in the same year when it defeated Connecticut (86-84 in ot) in the regional finals and North Carolina (65-60) in the second round. If you add in Mason's first round win over 2000 champ Michigan State (75-65) and UConn's 1999 title, the Patriots beat programs that had captured four of the previous seven national crowns.

Four CAA Teams Earn Post-Season Berths: A league record four CAA teams participated in post-season play for the second year in a row, including two squads making the NCAA Tournament field for the first time since 1986. CAA champion UNC Wilmington earned its fourth NCAA trip in the past seven years, while regularseason cochamp George Mason was in the field of 65 for the third time in eight seasons. Old Dominion became the first CAA team to reach the semifinals of the NIT, while Hofstra advanced to the NIT quarterfinals after winning its first two post-season games ever at the Division I level.

IOO+ Wins For Top Four Teams: The CAA was the only conference in the nation to have four teams with 24 or more wins last season. NCAA Tournament participants George Mason (27-8) and UNC Wilmington (25-8) set new school records for victories, while Hofstra (26-7) tied its school record for wins. NIT semifinalist Old Dominion went 24-10 on the heels of a school-record 28-6 mark in 2004-05. Two other conference teams - Northeastern (19-11) and VCU (19-10) - won 19 games giving the CAA six squads with 19 or more victories for the first time in league history.

Non-Conference Success: CAA teams combined to win nearly 60% (76-52) of their non-conference contests last season. Making the mark even more impressive is that 60% of those games were played either on the road or on neutral courts. That success continued in the post-season when the league went 8-3 versus non-conference opponents, which was the second-highest winning percentage of any Division I conference. CAA teams defeated entries from the ACC (North Carolina), Big 10 (Michigan State), Big East (Connecticut), Big 12 (Colorado and Nebraska), Missouri Valley (Wichita State), Atlantic 10 (Saint Joseph's) and MAAC (Manhattan).

On Guard: Five players who earned all-conference honors a year ago return to the CAA this season, and all are guards. Hofstra senior Loren Stokes was a first-team All-CAA selection for the second year in a row after ranking among the league's top 20 in scoring (17.4 ppg/3rd), rebounding (5.1 rpg/20th), assists (2.8 apg/14th) and steals (1.6 spg/10th). Returning from the All-CAA second team are Towson senior Gary Neal, who averaged a sensational 26.1 ppg but didn't qualify for NCAA or league statistical rankings after playing in only 17 contests, and Hofstra junior Antoine Agudio, who netted 17.2 ppg and drained a school-record 91 three-pointers.



Gary Neal is the top returning scorer in NCAA Division I.

Back from the All-CAA third team are UNC Wilmington senior T.J. Carter (13.6 ppg), who was also the MVP of the CAA Tournament, and Drexel senior Dominick Mejia (15.3 ppg), who buried a league-best 92 treys.

Neal Leads All Returning Scorers: Towson senior guard Gary Neal is the top returning scorer in Division I after averaging 26.1 points per game last season. Neal played in 17 games last season, but isn't listed among the NCAA's statistical leaders because he failed to compete in 75% of the Tigers' contests. The La Salle transfer joined the squad in late December and then missed four games in February due to a foot injury. A second-team All-CAA pick, Neal scored 25 or more points 11 times and topped the 30-point plateau in seven games. He shot 40.5% from beyond the arc, hitting 60-of-148 threepointers.

CAA Teams Featured 56 Times On Television: CAA teams appeared on television a league-record 56 times in 2005-06, including 18 national telecasts. ESPN featured CAA teams on 12 occasions, including the popular BracketBuster series and the pre- and postseason NIT championships. UNCW and George Mason showcased their talents nationally on six CBS telecasts during the NCAA championship. Nearly 40 CAA matchups aired on the Comcast regional networks and numerous other outlets.

74

🍣 Towson Tigers.com

Hofstra, Towson Feature 2 of Nation's Highest-Scoring Backcourts: Both Hofstra and Towson have two of the three highest-scoring three-man backcourts in NCAA Division I this season. Senior Loren Stokes (17.4 ppg), junior Antoine Agudio (17.2 ppg) and senior Carlos Rivera (11.7 ppg)are back for Hofstra after combining for 46.3 points per game in 2005-06. The Tigers return the third highest-scoring backcourt trio at 41.1 ppg with senior Gary Neal (26.1 ppg) and sophomores Tim Crossin (8.9 ppg) and Rocky Coleman (6.1 ppg).

Tigers Were CAA's Most Improved: Entering last March's CAA Tournament in Richmond, the Tigers were the most improved team in the CAA. The Tigers finished their CAA schedule with eight wins, a dramatic increase from the previous season when they earned only one CAA victory. The Tigers finished seventh in the CAA with an 8-10 record as they tied for seventh place with Drexel. The Tigers' eight CAA wins were more than than they had in their three previous CAA seasons when they were 7-47. The Tigers became known as a dangerous team last year as they upset CAA finalist Hofstra and edged Virginia Commonwealth, damaging the playoff hopes of both teams.

Gary Neal Honored As CAA Player of the Week Three Times: The Tigers' Gary Neal made quite a name for himself in CAA circles last season as he earned CAA Player of the Week honors three times. He earned the award for the first time on January 9 after



Top Scoring 3-Man Backcourts Returning In Division I

Hofstra	(Loren Stokes, Antoine Agudio, Carlos Rivera)	46.3 ppg
Loyola-Chicago	(Blake Schilb, Majak Kou, J.R. Blount)	43.2 ppg
Towson	(Gary Neal, Tim Crossin, Rocky Coleman)	41.1 ppg
Virginia	(Sean Singletary, J.R. Reynolds, Mamadi Diane)	40.7 ppg
IUPUI	(George Hill, David Barlow, Matt Burks)	37.7 ppg
Liberty	(Larry Blair, Anthony Smith, Evan Risher)	37.2 ppg
Boise State	(Coby Karl, Eric Lane, Matt Bauscher)	37.1 ppg
Fresno	(JaVance Coleman, Dwight O'Neill, Kevin Bell)	37.0 ppg
Florida	(Taurean Green, Corey Brewer, Lee Humphrey)	36.9 ppg

leading the Tigers to wins over the College of Charleston and James Madison. He scored 30 points at Charleston and a career high 40 at JMU. On January 16, he was honored for the second straight week after scoring a total of 61 points in back-to-back wins over Hofstra and Delaware. On February 6, he averaged 34.5 points per game in two contests, a loss at Virginia Commonwealth and win over Drexel. Prior to last season, only one Tiger had been named as CAA Player of the Week in four years.

Tim Crossin Named As CAA Rookie of the Week Twice: The Tigers' Tim Crossin was named as the CAA Rookie of the Week twice last season. Crossin earned the award for the first time on December 5 after the Tigers won two of three games. In his threegame week, Tim averaged 14.3 points and 5.3 assists per game as the Tigers beat Morgan State and William & Mary. Tim earned his second Rookie of the Week award in mid-January after helping the Tigers post back-to-back wins over Hofstra and Delaware. In the Tigers' win over Hofstra, he scored 10 points and had 10 assists. In a win at Delaware, he had five points and nine assists. In the two games, he played 76 minutes and did not commit a turnover.

All-CAR Honors: In their first four seasons in the CAA, the Tigers did not have anyone selected for any of the All-CAA teams. Last season, two Tigers, Gary Neal and Lawrence Hamm, were honored. Neal was named second team All-CAA while Hamm was a third team All-CAA pick. In addition, freshman guard Tim Crossin was named to the CAA's All-Rookie team. Crossin was the first Tiger to be named to the All-Rookie team since Hamm earned the honor as a freshman.

Long-Range Bombers: Led by Gary Neal, the Tigers set school records for three-point field goals made and attempted in a season. The Tigers made 185 three-pointers in 543 attempts for a .341 percentage. Neal led the way by making 60 of 148 attempts. (.405). Gary also set the school record for threepointers made in a game as he hit seven threepointers in a game twice. **Offensive Explosion:** In the Tigers' 99-84 win at James Madison on January 7, the Tigers recorded their highest point total since a 105-86 win over Washington College in 1995. It was also the Tigers' third-highest point total in a road game. Gary Neal and Lawrence Hamm led the way as they combined for 69 points. Neal scored a career high 40 points for the Tigers' first 40-point outing in 13 years. Neal's 40-point outing was the 12th 40-point game in CAA history and a CAA high for the season. Hamm matched his career high with 29 points.



ESPN BracketBusters: All 12 of the CAA schools will participate in the 2007 ESPN BracketBusters series on February 16-17, 2007. This year's event will include a pool of 102 teams representing 16 different conferences. Now in its fifth year, BracketBusters is an ESPN television property that provides NCAA Tournament-caliber teams the opportunity to face off in a two-day, 51-game event. A total of 13 games will be televised. While teams have already been pre-designated as being at home or away, the pairings won't take place until January 29. Eight CAA teams participated in BracketBusters last year and the CAA had a 6-2 record. The CAA earned national attention by winning all three nationally televised games as VCU edged Albany 70-67, Old Dominion beat Marist 84-71 and George Mason nipped Wichita State 70-67. The first BracketBusters in 2003 featured 18 teams and the 2004 event grew to 46 teams, including 2003 CAA champion UNC Wilmington. Three CAA teams, Drexel, George Mason and VCU, were among 64 participating teams in 2005.

Contraction Tigers.com

CAA Composite Schedule

November

10	Monmouth at ODU	
	(Cox Classic)	
11	Charleston at Georgia St	
	GMU at Cleveland State	
	Hofstra at UNC Charlotte	
	W&M at Kansas State	
	JMU at Wake Forest	.2:00
	Arkansas State at ODU	0.00
10	(Cox Classic)	
12	Clemson at ODU	400
13	(Cox Classic) Hartford at Towson	
10	VCU at Longwood	
	UNCW vs. Belmont	/ .00
	(NIT at Nashville, Tenn)	TBA
14	JMU at Mount St. Mary's	
	Marist at Delaware	
	UNCW vs. Tennessee/Fordham	
	(NIT at Nashville, Tenn.)	TBA
15	Northeastern at Syracuse	
		7:30
16	Samford at Towson	
	Georgia St. at Georgia Tech	.8:00
17	Florida Atlantic at ODU	
	Delaware at Albany	/:00
	Northeastern at Pittsburgh (Colonial Classic)	TDO
	VCU vs. Xavier	
	(Virgin Islands Paradise Jam)	6.00
18	Wichita State at GMU (ESPN2)	
	Drexel at Vermont	
	Hofstra at Manhattan	
	Northeastern vs. Oakland	
	(Colonial Classic)	TBA
	VCU vs. Villanova/Charleston	
10	(Virgin Islands Paradise Jam)	
19	ODU at Georgetown	
	Winston-Salem at Georgia St Northeastern vs. Massachusett	
	(Colonial Classic)	
	Towson at Kansas	
	(Findlay Toyota Las Vegas Inv.)	.8:00
20	Wagner at W&M	
	UNCW at Campbell	7:00
	VCU vs. TBA	
~ •	(Virgin Islands Paradise Jam)	
21	Rider at Delaware	
	Boston U. at Northeastern	
	Alabama State at Georgia St GMU at Hampton	
	Drexel at Pennsylvania	
	Towson at Western Kentucky	
	(Findlay Toyota Las Vegas Inv.) .	7:00
22	Virginia Mil. Inst. at JMU	
	UNCW at NIT Semi-Finals	TBA
23	Hofstra vs. Hawaii	
	(Great Alaska Shootout)	.9:30
24	Towson vs. Tennessee-Chatt.	
	(Findlay Toyota Las Vegas Inv.) . Hofstra vs. Marshall/California	.5:00
	(Great Alaska Shootout)	TDO
	UNCW at NIT Finals at MSG	
25	GMU at Creighton	
	Northeastern at Rider	
	Georgia St. at Charlotte	
	Hampton at VCU	
	W&M at Holy Cross	1:00
	Towson vs. Tenn. St./Prairie Vieu	
	(Findlay Toyota Las Vegas Inv.) .	TBA
	Hofstra vs. TBA	тро
	(Great Alaska Shootout) Wofford at JMU	

Contraction Tigers.com

26	Richmond at ODU
20	UNCW at College of Charleston .2:00
27	Florida International at GMU
	Drexel at Rider
28	W&M at Navy
	VCU at Elon
	Eastern Kentucky at JMU
29	Delaware at Loyola
	ODU at Marist
	Hofstra at Siena
	Colorado at UNCW
	Toledo at Drexel
30	Savannah State at Georgia St

December

1	W&M vs. Jacksonville State
	(W&M Tipoff Classic)
	Vermont at Towson
2	W&M vs. Cornell or VMI
	(W&M Tipoff Classic)TBA
	*JMU at ODU7:00
	*UNCW at Northeastern
	*Georgia St. at Hofstra
	Houston at VCU7:30
	Drexel vs. St. Joseph's (Palestra) TBA
З	GMU vs. Bucknell (BB&T Classic) .TBA
	Vermont at Delaware1:00
5	*Towson at W&M8:00
	JMU at Georgetown
	Hofstra at Stony Brook
	East Carolina at UNCW
	Fairleigh Dickinson at Drexel7:30
6	GMU at Radford7:00
	Delaware at Central Conn
	VCU at Albany7:00
	Northeastern at Connecticut7:30
	ODU at Virginia Tech
7	Florida State at Georgia St7:00
8	North Florida at W&M7:00
9	GMU at Duke (ESPN)12 noon
	VCU at RichmondTBA
	Drexel at VillanovaTBA
	Missouri State at UNCW
10	Dartmouth at JMU2:00
12	St. Francis (NY) at Hofstra8:00
16	Temple at Towson
	Georgia St. at Alabama State8:00
	UAB at VCU
	South Carolina State at ODU
10	UNCW at ToledoTBA
18	UAB at ODU
19	N. Hampshire at Northeastern
19	Drexel at Syracuse
20	Towson at Georgetown
20	*Delaware at VCU
	Georgia St. at Iowa
21	GMU at Holy Cross
22	UMBC at W&M
22	Hofstra at Syracuse
	Drexel at Temple
	Northeastern at Detroit
23	Delaware at UNC Greensboro
27	Northeastern at Louisville
28	*GMU at Drexel
20	Hampton at W&M
	Hofstra vs. Saint Joseph
	(Panasonic Holiday Festival)TBA
	Delaware vs. Niagara
	(LaSalle Holiday Classic)
29	JMU vs. Texas Pan American
-0	(UCF Holiday Classic)TBA
	Hofstra vs. St. John's/Boston U.

	(Panasonic Holiday Festival)TBA Delaware at LaSalle
	(LaSalle Holiday Classic)5:00
	Winthrop at ODU
	Winston-Salem at Towson
30	Mississippi State at GMU4:00
	UNCW at NC State
	Appalachian State at VCU7:30
	Delaware vs. Holy Cross
	(LaSalle Holiday Classic)
	JMU vs. Central Florida or NJIT
	(UCF Holiday Classic)TBA
31	Richmond at W&M2:00
	Georgia State at Clemson2:00
	Northeastern at Boston Coll4:00

January

Ja	nuary	
3	*W&M at GMU	7:00
0	*Delaware at JMU	
	*ODU at Northeastern	
	*Hofstra at UNCW	
	*VCU at Towson	
	*Drexel at Georgia St.	
6	*Towson at Georgia St.	
U	*Northeastern at W&M	
	*Delaware at Hofstra	
	*UNCW at Drexel	
	*GMU at ODU	
8	*VCU at JMU *W&M at Georgia St	
0	0	
	*UNCW at GMU	
	*Drexel at JMU	
	*ODU at Hofstra	
	*Towson at Delaware	
10	*Northeastern at VCU	
10	*VCU at W&M	
	*Georgia St. at Northeastern .	
	*JMU at UNCW	
	*Delaware at ODU	
	*Hofstra at Drexel	
11	*GMU at Towson	
13	*Hofstra at Northeastern	
	*JMU at GMU	
	*W&M at Delaware	
	*Drexel at ODU	
	*Georgia St. at UNCW	
	*Towson at VCU	
15	Towson at Loyola	
17	*GMU at W&M	
	*Georgia St. at Delaware	
	*ODU at JMU	
	*UNCW at VCU	
	*Northeastern at Drexel	
18	*Towson at Hofstra	
20	*JMU at Georgia St	
	*Northeastern at GMU	
	*W&M at Hofstra	
	*UNCW at Towson	
	*Drexel at Delaware	
	*ODU at VCU	
24	*VCU at GMU	
	*W&M at ODU	
	*Hofstra at Georgia St	
	Delaware at Towson	
	*JMU at Northeastern	
	*Drexel at UNCW	
27	*Delaware at Northeastern	
	*VCU at Drexel	
	*Hofstra at Towson	
	*GMU at JMU	7:00

*Georgia St. at W&M7:00

February

З	*Towson at Drexel	4:00
	*ODU at GMU	4:00
	*Northeastern at Hofstra	4:00
	*UNCW at W&M	7:00
	*JMU at Delaware	7:00
	*Georgia St. at VCU	7:30
7	*Drexel at Hofstra	7:00
	*W&M at JMU	
	*UNCW at Delaware	
	*Towson at Northeastern	
	*Georgia St. at ODU	
	*GMU at VCU	
10	*Hofstra at GMU (ESPN2)	
	*Georgia St. at Towson	
	*Delaware at Drexel	
	*W&M at UNCW	
	*Northeastern at JMU	
	*VCU at ODU	
14	*GMU at Delaware	
	*Drexel at W&M	
	*JMU at Towson	
	*Hofstra at ODU	
	*VCU at UNCW	
10.1-	*Northeastern at Georgia St	/:UU
10-17	7 ESPN BracketBusters	_
	Delaware, GMU, Georgia St., Hof Northeastern, VCU - Home	
	Drexel, JMU, UNCW, ODU, Towso	
	W&M - Away	
21	*Georgia St. at GMU	
	*Northeastern at Delaware	
	*Towson at ODU	
	*W&M at Drexel	
	*JMU at VCU	
	*UNCW at Hofstra	
24	*GMU at Northeastern	
	*VCU at Georgia St	
	*ODU at W&M	2:00
	*Drexel at Towson	.Noon
	*Hofstra at JMU	
	*Delaware at UNCW	7:00

March

2-5 CAA Championship (Richmond Coliseum)TBA

The Colonial Athletic Association

TIGER BAGKETDALL HIGTOPY

All-Time Individual Records

Points

Game:	Larry Witherspoon, at American University, 1973
Overtime:	Devin Boyd, at UMBC, 1993
Season:805	Kurk Lee, 1989-90
Career:	Devin Boyd, 1988-93

Field Goals Attempted

Game:	38 Larry Witherspoon vs. American University, 1973
Season:5	99 Kurk Lee, 1989-90
Career:	37 Pat McKinley, 1973-77

Field Goals Made

Game:	Larry Witherspoon, at American Univ., 1973
Cons. FGs Made:14	Marc Boyle, at Lehigh, Lafayette, 1989
Season:	Larry Witherspoon, 1972-73
Career:	Pat McKinley, 1973-77

Field Goal Percentage


Game:1.000	(11-11) Michael Fink, at Drexel, 1986
	(10-10) Chuck Lightening, at Hofstra, 1991
Season (150 FGA):589	(99-168) Kennell Jones, 1988-89
Career:	(211-362) Kennell Jones, 1988-90

Free Throws Attempted

Game:	Devin Boyd, at UMBC, 1993
Season:	Devin Boyd, 1992-93
Career:	Devin Boyd, 1988-93

Free Throws Made

Game:	Devin Boyd, at UMBC, 1993
Consecutive FTs Made:37	Kurk Lee, 1988-89
Season:	Devin Boyd, 1992-93
Career:	Devin Boyd, 1988-93





Larry Witherspoon holds the single game scoring record with 51 points against AU in 1973

Free Throw Percentage

Game:	
Season (75 FTA):	896 Art St. Martin, 1963-64
Career:	851 (342-402) Kurk Lee, 1988-90

3-Point Field Goals Attempted

Game:	Kurk Lee, vs. North Carolina, 1988
Season:	Kurk Lee, 1988-89
Career:	Kurk Lee, 1988-90

3-Point Field Goals Made

Game:7	Gary Neal at Drexel, 2006
	Gary Neal at Hofstra, 2006
Consecutive FG's Made:7	Raul dePablo, 2000
Season:	Kurk Lee, 1989-90
Career:	Raul dePablo, 1996-2000

3-Point Field Goal Percentage

Game (5 made):1.000	(6-6) Raul de Pablo at Delaware, 2000
Season:	(71-132) John Bays, 1988-89
Career:	(88-171) John Bays, 1985-89

Rebounds

Game:	Pat McKinley, vs. Roanoke College, 1975
Season:	Dan Roberts, 1968-69
Career:1,421	Pat McKinley, 1973-77

Assists

Game:13	Rodney Harris, vs. St. Thomas Aquinas, 1976
	Brian Allen, vs. Drexel, 2002
Season:	Roger Dickens, 1977-78
Career:	Devin Boyd, 1988-93

Blocked Shots

Game:9	Pat McKinley, vs. St. Thomas Aquinas, 1976
Season:	Pat McKinley, 1976-77
Career:	John James, 1990-94

20 Tiger Men's Basketball History

Individual Records

Rebounding Average

Points Scored by a Freshman

Points Scored by a Sophomore

Points Scored by a Junior

Game:51	Larry Witherspoon, at American, 1973
Season:	Kurk Lee, 1988-89

Points Scored by a Senior

Games Played

Season:	Kurk Lee, Kennell Jones, Chuck Lightening, 1989-90
	Lewis Waller, William Griffin, 1989-90
Career:	Devin Boud. 1988-93: Matt Campbell. 1990-94

Games Started

Season:	31 Kurk Lee, Kennell Jones, 1989-90
Career:	113 Devin Boyd, 1988-93;

Minutes Played



Marty Johnson holds Tiger single game and season records for most steals

Steals

Turnovers

Game:	Brian Allen, at New Hampshire, 2001
Season:	Brian Allen, 2001-02
Career:	Devin Boud. 1988-93

Personal Fouls

Season:	Greg McClinton, 1985-86
Career:	Steffan Bunsavage, 1982-86

Most Disqualifications

Season:11	Greg McClinton, 1985-86
Career:	Steffan Bunsavage, 1982-86

Scoring Average

> John James holds the school record with 244 career blocked shots


Single-Season Highs

500 or More Points in a Season

805	Kurk Lee, 1989-90
736	Kurk Lee, 1988-89
692	Terrance Jacobs, 1991-92
687	Larry Witherspoon, 1972-73
622	Devin Boyd, 1992-93
565	Brian Matthews, 1977-78
561	Roger Dickens, 1977-78
	Chuck Lightening, 1991-92
553	
552	Larry Witherspoon, 1973-74
549	Devin Boyd, 1990-91
539	Brian Matthews, 1976-77
528	Marty Johnson, 1987-88
526	
522	Scooter Alexander, 1992-93
516	
508	Pat McKinley, 1976-77
	Mark Cooley, 1982-83
504	Scooter Alexander, 1993-94

20-Point Scoring Averages

Kurk Lee, 1989-90
Larry Witherspoon, 1972-73
Kurk Lee, 1988-89
Dan Roberts, 1968-69
Terrance Jacobs, 1991-92
Devin Boyd, 1992-93
Dave Possinger, 1965-66
Larry Witherspoon, 1973-74
Fred Arnold, 1959-60
Devin Boyd, 1990-91
Pat McKinley, 1974-75
f 28 games



Single Season Field Goal Pct. (Min. .530)

.589 (99-168) .	Kennell Jones, 1988-89
.585 (79-135)	
.577 (112-194) .	
.574 (167-291)	Lawrence Hamm, 2005-06
.570 (215-377)	Tony Odrick, 1981-82
.570 (167-293)	S. Bunsavage, 1985-86
.560 (153-273)	Tony Odrick, 1980-81
.559 (222-397)	Pat McKinley, 1976-77
.557 (181-325)	Ralph Blalock, 1993-94
.553 (130-235)	Greg McClinton, 1985-86
.539 (185-343)	Brian Barber, 1999-2000
.530 (171-323)	Ralph Biggs, 1997-98

Single Season Free Throw Pct. (Min. .850)

.896	Art St. Martin, 1963-64
.887	Damon Cason, 1999-2000
.882	Bill Silverthorne, 1960-61
.881	Kurk Lee, 1988-89
.862	
.862	Charles Lawler, 1982-82
.852	Marlin Wise, 1997-98

Single Season Rebounders (Min. 350)

396	Dan Roberts, 1968-69
381.	Pat McKinley, 1976-77
367.	Pat McKinley, 1974-75

Single Season Assists (Min. 135)

152	Roger Dickens, 1977-78
151	.Marty Johnson, 1987-88
151	Rica Page, 1981-82
147	Roger Dickens, 1976-77
147	Brian Allen, 2001-02
139	Devin Boyd, 1988-89
139	Tim Crossin, 2005-06

Single Season Steals (Min. 80)

124	Marty Johnson, 1987-88
98	Kurk Lee, 1988-89
91	Brian Matthews, 1977-78
84	Devin Boyd, 1990-91
84	Kurk Lee, 1989-90

Single Season Blocks (Min. 60)

86	Pat McKinley, 1976-77
82	John James, 1993-94
81	Tony Dixon, 2002-03
63	John James, 1992-93

Y

TOWSON

All-American Brian Matthews scored 565 points as a senior.

Career Leaders

Career Scoring Avg. (Min. 16.0)

25.7	Kurk Lee, 1988-90
20.6	Fred Arnold, 1959-61
19.8	Larry Witherspoon, 1971-74
19.5	Terrance Jacobs, 1991-92
17.2	Devin Boyd, 1988-93
17.2	Roger Dickens, 1976-78
16.6	Pat McKinley, 1973-77
16.2	Marty Johnson, 1986-88

Career Rebounds (Min. 500)

1,421	Pat McKinley, 1973-77
1,062	Brian Matthews, 1974-78
970	Bobby Washington, 1974-78
788	Lawrence Hamm, 2002-06
594	Steffan Bunsavage, 1982-86
540	Stevie Thomas, 1992-96
501	Brian Barber, 1997-2001



Career Assists (Min. 300)

438	Devin Boyd, 1988-93
389	Brian Allen, 1999-2003
366	Bill Leonard, 1983-87
360	Michael Keyes, 1993-97
352	Rica Page, 1982-85
321	Damon Cason, 1995-2000
312	

Career Steals (Min. 150)

269	Brian Matthews, 1974-78
264	Devin Boyd, 1988-93
219	Bill Leonard, 1983-87
199	Marty Johnson, 1987-89
195	Brian Allen, 1999-2002
194	Scooter Alexander, 1991-96
182	Kurk Lee, 1988-90
177	Sam Sutton, 1997-2002
155	Roger Dickens, 1976-78

Career Blocked Shots (Min. 80)

244	John James, 1990-94
229	
143	Tony Dixon, 2001-2005
126	Bobby Washington, 1974-78
97 Gre	eg McClinton, 1981-82, 1983-86
80	Lawrence Hamm, 2002-06

Leaders in Games Played (Min. 110)

116	Devin Boyd, 1988-93
116	Matt Campbell, 1990-94
115	John James, 1990-94
114	Brian Matthews, 1974-78
114	Bobby Washington, 1974-78
114	Lawrence Hamm, 2002-06
113	Damon Cason, 1995-2000
112	Bill Leonard, 1983-87
112	John Bays, 1985-89
112	Scooter Alexander, 1991-96
112	Michael Keyes, 1993-97
111	
110	Pat McKinley, 1973-77

Career Field Goal Pct. (Min. .500)

.583 (211-362)	Kennell Jones, 1988-90
.568 (167-294)	Glenn Dieter, 1981-85
.566 (368-650)	Tony Odrick, 1980-82
.534 (491-920)	Ralph Biggs, 1994-98
.514 (484-941)	Brian Barber, 1997-2001
.502 (565-1125)	Ralph Blalock, 1992-96

Career Free Throw Pct. Leaders (Min. .800)

.851	Kurk Lee, 1988-90
.841	John Bays, 1985-89
.833	Damon Cason, 1995-2000
.831	Michael Fink, 1984-88
.827	Charles Lawler, 1976-81
.810	
.803	Mark Cooley, 1979-83
.802	Brian Pinheiro, 1969-71

John Bays, 89 had an .841 free throw percentage in his college career.

Bill Leonard, '87 is third on the Tigers' career list of assist leaders,

Matt Campbell, '94 played in 116 career games to tie the school record,


TOWSO



erformances

Top Individual Performances

Top Scoring Games (30 more points)		
51	Larry Witherspoon, at American Feb. 17, 1973	
46	Devin Boyd, at UMBC, Feb. 27, 1993	
44	Kurk Lee, vs. UMBC at Mount St. Mary's, Dec. 8, 1989	
41	Kurk Lee, at Drexel, Feb. 10, 1990	
40		
39	Terrance Jacobs, vs. UMBC, Feb. 15, 1992	
39.	Kurk Lee, at Delaware, Feb, 15, 1989	
38	Devin Boyd, vs. Delaware, Jan. 30, 1991	
38	Kurk Lee, at Bucknell, Feb. 18, 1989	
38	Larry Witherspoon, Feb. 28, 1974	
38	Dan Roberts, vs. Catholic, 1968	
37	Devin Boyd, at Liberty, Feb. 11, 1993	



game twice and went on to play for the New Jersey Nets.

37	Tony Odrick, vs. Long Island, Jan. 23, 1982
	Dan Roberts, vs. Western Maryland, 1967
36	
	Kurk Lee, vs. Navy, Dec. 7, 1988
	Dan Roberts, vs. Bloomsburg State, 1968
	Fred Arnold, vs. Johns Hopkins, 1960
	Larry Witherspoon, vs. Pitt-Johnstown, Feb. 10, 1973
	Chuck Lightening, vs. Mount St. Mary's, Jan. 27, 1992
	Kurk Lee, vs. Lafayette, Feb. 11, 1989
34	Fred Arnold, vs. Johns Hopkins, 1959
33	Gary Neal, vs. Drexel, Feb. 4, 2006
	Pete Mauro, vs. Maine, Jan. 24, 1999
	Steffan Bunsavage, vs. St. Francis, Pa., Feb. 3, 1986
33	Dave Eden, vs. Western Maryland, 1957
	Jamaal Gilchrist, vs. William & Mary, Mar. 5, 2004
	Ralph Biggs, at Vermont, Jan. 29, 1998
	Ralph Biggs, vs. Vermont, Jan. 10, 1997
32	Devin Boyd, at Lehigh, Feb. 8, 1993
32	Devin Boyd, vs. UMBC, Feb. 3, 1993
	Terrance Jacobs, at Rider, Feb. 11, 1992
32	Devin Boyd, vs. Rider, Jan. 16, 1991
32	Kurk Lee, vs. Rider, March 3, 1990
32	
	Kurk Lee, at Lehigh, Feb. 25, 1989
	Kurk Lee, vs. William & Mary, Jan. 16, 1989
	Kurk Lee, at Loyola, Jan. 6, 1989
	Brian Matthews, vs. UMBC, Feb. 11, 1978
	Kurk Lee, at Syracuse, Dec. 16, 1989
31	
	Brian Barber, at Michigan, Dec. 28, 1999
	Devin Boyd, at Coastal Carolina, Jan. 16, 1993
	Kurk Lee, vs. Oklahoma, March 15, 1990 (NCAA Tour.)
	Кигк Lee, vs. Drexel, Jan. 17, 1990
	Donald Leslie, at Richmond, Feb. 31, 1980
	Kurk Lee, at Hofstra, Jan. 28, 1989
	Mark Cooley, vs. James Madison, Jan. 19, 1983
	Brian Matthews, vs. Albany State, March 3, 1978
30	Brian Matthews, vs. Morgan State, Jan. 25, 1978.

Top Individual Performances

Top Rebounding Games (15 or more rebounds)

30	Pat McKinley, vs. Roanoke, Feb. 3, 1975
	Pat McKinley, vs. Randolph-Macon, Feb. 22, 1974
24	Larry Witherspoon, vs. U. of Baltimore, Feb. 9, 1993
23	Pat McKinley, at Frostburg State, Feb. 22, 1975
23	Pat McKinley, vs. York College, Feb. 6, 1975
	Pat McKinley, at George Mason, Dec. 12, 1974
	Brian Matthews, vs. Albany State, March 3, 1978
21	Pat McKinley, vs. Catholic, Feb. 26, 1976
	Pat McKinley, vs. Salisbury State, Feb. 28, 1974
	Larry Witherspoon, vs. Loyola College, Jan. 24, 1973
20	Lawrence Hamm, vs. Georgia State, Jan. 21, 2006
	Alphonso Hawes, at Hartford, Jan. 14, 1999
	Pat McKinley, vs. Point Park, Jan. 31, 1977
18	Pat McKinley, vs. Winston-Salem, March 4, 1977
17	Lawrence Hamm vs. George Mason, Feb. 9, 2005
17	Joe Miller, at Long Island, Dec. 29, 1979
	Pat McKinley, vs. U. of Baltimore, March 5, 1977
17	Brian Matthews, vs. George Mason, Dec. 11, 1975
16	Alphonso Hawes, vs. Boston Univ., Jan. 3, 1999
16	Terrance Jacobs, vs. Mount St. Mary's, Jan. 27, 1992



16	Brian Matthews, at C.W. Post, Dec. 10, 1977
16	Brian Matthews, at Bridgeport, Dec. 7, 1977
16	Pat McKinley, vs. UMBC, Feb. 25, 1977
16	Pat McKinley, vs. U. of Baltimore, Dec. 3, 1976
16	Pat McKinley, vs. Mt. St. Mary's, Feb. 27, 1976
16	Pat McKinley, at George Mason, Feb. 12, 1976
16	Brian Matthews, at UMBC, Feb. 21, 1976
16	Pat McKinley, vs. Morgan State, Dec. 5, 1975
	Lawrence Hamm, at VMI, Dec. 11, 2004
15	Sam Sutton, at Drexel, Feb. 23, 2002
15	Sam Sutton, at Long Island, Dec. 4, 2000
15	Brian Barber, at Delaware, Jan. 23, 2000
15	Brian Matthews, vs. Mount St. Mary's, Feb. 15, 1977

Top Assist Games (11 or more assists)

13	Brian Allen, at Drexel, Feb. 23, 2002
13	
12	Tommy Jones, vs. Bucknell, Feb. 5, 1986
12	Chuck Blue, vs. Salisbury State, Feb. 26, 1972
12	Ed Weibel, vs. Shepherd College, 1968
11	Tim Crossin, vs. Drexel, Feb. 4, 2006
11	Michael Keyes, at Winthrop, Jan. 16, 1995
11	Devin Boyd, vs. Rider, Mar. 3, 1990
11	Devin Boyd, vs. William & Mary, Jan. 16, 1989
11	Marty Johnson, vs. Caldwell, Dec. 19, 1988
11	
11	Leo McGainey, vs. Northeastern, Jan. 2, 1981
11	Leo McGainey, vs. Campbell, Dec. 4, 1980
11	
11	
11	Jim Hubbard, vs. Millersville, 1970

Most Steals (9 or more steals)

11	
10	Roger Dickens, vs. U. of Baltimore, March 5, 1977
9	
9	Chuck Lightening, at George Mason, Jan. 8, 1992
9	Brian Matthews, vs. Morgan State, Dec. 2, 1977

Most Field Goals Made (14 or more field goals made)

24-38	Larry Witherspoon, at American Univ., Feb. 17, 1973
15-20	Brian Matthews, vs. UMBC, Feb. 11, 1978
15-18	
15-24	Terrance Jacobs, vs. UMBC, Feb. 15, 1992
14-22	Chuck Lightening, vs. Syracuse (Hershey), Dec. 20, 1990
14-24	Chuck Lightening, vs. Mount St. Mary's, Jan. 27, 1992

Most Free Throws Made (14 or more free throws made)

22-26	Devin Boyd, at UMBC, Feb. 29, 1992
18-20	
18-21	Terrance Jacobs, at Rider, Feb. 11, 1992
17-21	Devin Boyd, at Liberty, Feb. 11, 1993
16-19	Devin Boyd, vs. Delaware, Jan. 30, 1991
16-21	Kurk Lee, vs. UMBC at Mount St. Mary's, Dec. 8, 1989
15-15	Devin Boyd, at Howard, Dec. 18, 1991
15-16	

Lawrence Hamm, '06 had 20 rebounds against Georgia State



Top Individual Performances

Most 3-Point Baskets (6 or more 3-point baskets)

MUSE 3-POINT DASHEES (0 01 MOI & 3-point Dashees)	
7-12Gary Neal, at Hofstra, Jan. 26, 2006	3
7-14Gary Neal, at Drexel, Jan. 23, 2006	3
6-13Gary Neal, vs. Virginia Military Institute, Dec. 21, 2005	5
6-8Gary Neal, vs. Hofstra, Jan. 12, 2006	3
6-9Brian Allen, vs. UMBC, Nov. 23, 2002	2
6-6Raul dePablo, at Delaware, Jan. 22, 2000	כ
6-10Raul dePablo, vs. James Madison, Feb. 21, 2000	כ
6-7John Bays, at Virginia, Dec. 3, 1988	3
6-7Raul dePablo, vs. Michigan, Nov. 24, 199	7
6-8Devin Boyd, at Colorado, Nov. 25, 199	1
6-13Kurk Lee, vs. Navy, Dec. 7, 1988	3
6-13 Kurk Lee, vs. William & Mary, Jan. 16, 1989	3
6-13Devin Boyd, Winthrop, Jan. 23, 1993	3

Most Blocked Shots (6 or more blocked shots)

9Pat McKinley, vs. St. Thomas Aquinas, Jan. 4, 1977
8 & Mary, Feb. 12, 2003
8 Tony Dixon, vs. Norfolk State, Dec. 14, 2002
7John James, vs. American U., Jan. 4, 1994
6 Tony Dixon, vs. William & Mary, Jan. 14, 2004
6 Tony Dixon, at Hofstra, Feb. 26, 2003
6John James, vs. Charleston Southern, Jan. 17, 1994
6John James, at Liberty, Feb. 11, 1993
6John James, vs. Lehigh, Dec. 9, 1993
6
6Joe Miller, vs. St. Mary's College, Dec. 10, 1980
6Bobby Washington, vs. Bridgeport, Dec. 7, 1977

KACOPIC

Most Points Scored by An Opponent (35 or more points)

n, UMBC, Feb. 15, 1992
er, Rider, Feb. 29, 1992
elaware, Jan. 14, 2006
ris, Navy, Dec. 5, 1990
& Mary, Jan. 16, 1989
, Hofstra, Feb. 6, 1992
Lehigh, March 8, 1988
niversity, Feb. 8, 2001
St. Mary's, Dec. 7, 1991
s College, Jan. 9, 1980
j, Maine, Jan. 25, 2001
aryland, Dec. 23, 1993
ıs, Rider, Feb. 20, 1988
, Lehigh, Feb. 24, 1988

Raul dePablo, 'OO made all six three-point field goal tries at Delaware.

Ralph Biggs, '98 went 18-for-20 at the foul line against New Hampshire in 1996.

Contraction Tigers.com

Team Leaders by Season

Scoring

	Gary Neal, 444 (26.1)
	Lawrence Hamm, 347 (12.0)
2003-04	Jamaal Gilchrist, 355 (12.2)
2002-03	Jamaal Gilchrist, 297 (10.6)
	Brian Barber, 401 (13.8)
	Brian Barber, 475 (17.0)
	Brian Barber, 343 (12.3)
1995-96	
1994-95	
	Scooter Alexander, 504 (17.4)
	Devin Boyd, 622 (23.0)
	Terrance Jacobs, 692 (23.1)
	Devin Boyd, 599 (20.7)
1989-90	Kurk Lee, 805 (26.0)
	Kurk Lee, 736 (25.4)
1987-88	Marty Johnson, 528 (17.6)
1986-87	Bill Leonard, 446 (14.9)
1985-86	Steffan Bunsavage, 428 (15.3)
	Bill Leonard, 318 (11.8)
	Steffan Bunsavage, 335 (12.4)
	Tony Odrick, 482 (17.9)
	Tony Odrick, 360 (13.3)
1979-80	Michael Sharpe, 355 (13.7)
1978-79	Michael Dukes, 327 (12.6)
1977-78	Brian Matthews, 565 (18.8)
1976-77	Brian Matthews, 539 (17.9)
1975-76	Pat McKinley, 508 (17.5)
1975-76 1974-75	Pat McKinley, 508 (17.5) Pat McKinley, 485 (20.2)
1975-76 1974-75 1973-74	Pat McKinley, 508 (17.5) Pat McKinley, 485 (20.2) Larry Witherspoon, 552 (21.2)
1975-76 1974-75 1973-74 1972-73	
1975-76 1974-75 1973-74 1972-73 1971-72	
1975-76 1974-75 1973-74 1972-73 1971-72	
1975-76 1974-75 1973-74 1972-73 1971-72 1970-71	
1975-76 1974-75 1973-74 1972-73 1971-72 1970-71	
1975-76 1974-75 1973-74 1972-73 1971-72 1970-71 2005-06	
1975-76 1974-75 1973-74 1972-73 1971-72 1970-71 2005-06	Pat McKinley, 508 (17.5) Pat McKinley, 485 (20.2) Larry Witherspoon, 552 (21.2) Larry Witherspoon, 687 (25.4)
1975-76 1974-75 1973-74 1972-73 1971-72 1970-71 2005-06 2004-05	
1975-76 1974-75 1973-74 1972-73 1971-72 1970-71 1970-71 2005-06 2004-05 2003-04	
1975-76 1974-75 1973-74 1972-73 1971-72 1970-71 1970-71 2005-06 2004-05 2003-04 2002-03	
1975-76 1974-75 1973-74 1972-73 1971-72 1970-71 1970-71 2005-06 2004-05 2003-04 2002-03 2001-02	
1975-76 1974-75 1973-74 1972-73 1971-72 1970-71 1970-71 2005-06 2004-05 2003-04 2002-03 2001-02 2000-01	
1975-76 1974-75 1973-74 1972-73 1971-72 1970-71 1970-71 2005-06 2004-05 2002-03 2001-02 2000-01 1999-2000	
1975-76 1974-75 1973-74 1972-73 1971-72 1970-71 1970-71 2005-06 2004-05 2002-03 2001-02 2000-01 1999-2000 1998-99	
1975-76 1974-75 1973-74 1972-73 1971-72 1970-71 1970-71 2005-06 2004-05 2002-03 2000-01 1999-2000 1999-98	
1975-76 1974-75 1973-74 1972-73 1971-72 1970-71 1970-71 2005-06 2004-05 2002-03 2000-01 1999-2000 1999-98	
1975-76 1974-75 1973-74 1972-73 1971-72 1970-71 2005-06 2004-05 2002-03 2000-01 1999-2000 1999-98 1996-97	
1975-76 1974-75 1973-74 1972-73 1971-72 1970-71 1970-71 2005-06 2004-05 2002-03 2000-01 1999-2000 1997-98 1995-96	
1975-76 1974-75 1973-74 1972-73 1971-72 1970-71 2005-06 2004-05 2002-03 2001-02 2000-01 1999-2000 1999-98 1995-96 1994-95	
1975-76 1974-75 1973-74 1971-72 1970-71 1970-71 2005-06 2004-05 2002-03 2001-02 2000-01 1999-2000 1998-99 1995-96 1994-95 1993-94	
1975-76 1974-75 1973-74 1972-73 1971-72 1970-71 1970-71 2005-06 2004-05 2002-03 2001-02 2000-01 1999-2000 1998-99 1995-96 1993-94 1992-93	
1975-76 1974-75 1973-74 1972-73 1971-72 1970-71 1970-71 2005-06 2004-05 2002-03 2001-02 2000-01 1998-99 1997-98 1995-96 1994-95 1993-94 1992-93 1991-92	
1975-76 1974-75 1973-74 1972-73 1971-72 1970-71 1970-71 2005-06 2004-05 2002-03 2001-02 2000-01 1998-99 1997-98 1995-96 1994-95 1993-94 1992-93 1991-92	
1975-76 1974-75 1973-74 1971-72 1970-71 1970-71 2005-06 2004-05 2002-03 2000-01 1999-2000 1998-99 1995-96 1995-96 1994-95 1993-94 1991-92 1990-91 1989-90	
1975-76 1974-75 1973-74 1971-72 1970-71 1970-71 1970-71 2005-06 2004-05 2002-03 2001-02 2000-01 1999-2000 1998-99 1995-96 1993-94 1993-94 1992-93 1991-92 1993-94 1992-93 1993-94 1993-94 1993-94 1993-90 1988-89	
1975-76 1974-75 1973-74 1971-72 1970-71 1970-71 1970-71 2005-06 2004-05 2002-03 2001-02 2000-01 1999-2000 1998-99 1995-96 1993-94 1993-94 1992-93 1991-92 1993-94 1992-93 1993-94 1993-94 1993-94 1993-90 1988-89	
1975-76 1974-75 1973-74 1972-73 1971-72 1970-71 1970-71 2005-06 2004-05 2002-03 2001-02 2000-01 1999-2000 1998-99 1995-96 1993-94 1992-93 1993-94 1993-94 1999-91 1988-89 1988-89 1988-89 1988-89 1987-88	
1975-76 1974-75 1973-74 1971-72 1970-71 1970-71 1970-71 1970-71 2005-06 2002-03 2001-02 2000-01 1999-2000 1999-2000 1999-98 1995-96 1993-94 1992-93 1999-91 1998-90 1989-90 1987-88 1986-87	

1984-85Steffan Bunsavage, 140 (5.2) 1983-84Steffan Bunsavage, 157 (5.8)

1982-83	Mark Cooley, 162 (5.8)
1981-82	Tony Odrick, 173 (6.4)
1980-81	
1979-80	Joe Miller, 244 (9.4)
1978-79	Lloyd Tucker, 129 (5.0)
1977-78	Brian Matthews, 334 (11.1)
1976-77	
1975-76	
1974-75	
1973-74	
1972-73	.Larry Witherspoon, 296 (11.0)
1971-72	Larry Purdie, 250 (10.0)
1970-71	Jim Hubbard, 240 (10.2)

Assists

2005-06	
2004-05	Mike Green, 125 (4.3)
2003-04	Mike Green, 127 (4.4)
	Jamaal Gilchrist, 94 (3.2)
2001-02	Brian Allen, 147 (5.3)
2000-01	
1999-2000	Damon Cason, 119 (4.3)
1998-99	Marlin Wise, 94 (5.2)
1997-98	Marlin Wise, 81 (3.0)
	Michael Keyes, 85 (3.1)
1995-96	Michael Keyes, 112 (4.0)
	Michael Keyes, 105 (3.9)
1993-94	
1992-93	D. Boyd, S. Alexander, 80 (3.0)
	Terrance Jacobs, 84 (2.8)
	Devin Boyd, 99 (3.4)
1989-90	Devin Boyd, 118 (3.9)
1988-89	Devin Boyd, 139 (4.8)
1987-88	
	Michael Fink, 103 (3.8)
	Bill Leonard, 117 (4.3)
	Rica Page, 111 (4.1)
1982-83	James Bruce, 94 (3.4)
	Rica Page, 151 (5.6)
	Leo McGainey, 130 (5.2)
	Joe Miller, 80 (3.1)
1978-79	
	Roger Dickens, 147 (4.9)
	Mike Jeffers, 122 (4.2)
	Gus Jones, 90 (3.6)
1973-74	Larry Witherspoon, 82 (3.2)

Steals

2005-06	Tim Crossin, 52
2004-05	Cantrell Fletcher, 41
2003-04	Mike Green, 50
2002-03	Brian Allen, 44
2001-02	Brian Allen, 67
2000-01	Brian Allen, 67
1999-2000	Damon Cason, 43
1998-99	Marlin Wise, 47
1997-98	Marlin Wise, 49
1996-97	Michael Keyes, Ralph Biggs, 36
1995-96	Michael Keyes, 53
1994-95	Ralph Blalock, 60

1993-94	Ralph Blalock 58
1992-93	Devin Boyd, 69
1991-92	Terrance Jacobs, 69
1990-91	Devin Boyd, 84
1989-90	Kurk Lee, 84
1988-89	Kurk Lee, 98
1987-88	Marty Johnson, 124
1986-87	Marty Johnson, 70
1985-86	Bill Leonard, 48
1984-85	Bill Leonard, 52
1983-84	Bill Leonard, 49
1982-83	James Bruce, 36
1981-82 Dona	ald Leslie, Dwayne Henry, 36
1980-81	Leo McGainey, 52
1979-80Mic	chael Sharpe, Mike Lyles, 43
1978-79	Bill Sudler, 37
1977-78	Brian Matthews, 91
1976-77	

Blocked Shots

_	
2005-06	Lawrence Hamm, 29
2004-05	L. Hamm, Winstonn Tubbs, 20
2003-04	
2002-03	Tony Dixon, 81
2001-02	Sam Sutton, 24
2000-01	Shaun Holtz, 22
1999-2000	Shaun Holtz, 36
	Shaun Holtz, 15
1997-98	Ryan Lexer, 16
1996-97	Davon Harp, Ryan Lexer, 12
	Stevie Thomas, 34
	Stevie Thomas, 43
1993-94	John James, 82
	John James, 63
	John James, 49
	John James, 50
	William Griffin, 26
	Stephen Dorsey, 20
	Marty Johnson, 15
	Roddy Kirk, 15
	Greg McClinton, 54
	Greg McClinton, 29
	Ken Gorham, 18
	Dereck Hendricks, 50
	Tony Odrick, 17
	Tony Odrick, 46
	Joe Miller, 19
	Lloyd Tucker, 18
	Bobby Washington, 48
1976-77	Pat McKinley, 86

🛱 🛛 Tiger Men's Basketball History

TowsonTigers.com

Team Records

Points Scored

Game:	122 vs. Buffalo, 1992
Season:	

Points Allowed

Game:	120 vs. Maryland, 1994
Season:	

Fewest Points Scored

Game: .	
Season:	

Fewest Points Allowed

Game: 8 vs. Wilson Teachers' College, 1933 Season:1,116, 1960-61

Most Points Combined

Game:	
Season:	4,913 TU 2,479, Op. 2,434, 1989-90

Fewest Points Combined

Game:	33 Towson 17, Gallaudet 16, 1934
Season:	1,965 TU 822, Opp. 1,143, 1961-62

Largest Victory Margins

by Towson:	64 - TOW 122, Buffalo 58, 1992
vs. Towson:	63 - W & Mary 94, TU 31, 1948

Field Goals Attempted

Game:	
Season	

Field Goals Made

Game:	
Season:	

High Field Goal Percentage

3-Point Field Goal Attempts

	33 vs. Lafayette, 1999	
Season:		
3-Point Field Goals Made		
Game:	13 vs. Michigan, 1997	
Season:		
High 3-Point Field Goal Pct.		
Game:	0 (6-8) at Colorado, 1991	
Season:	393 (171-435), 1988-89	

Free Throw Attempts

Game:	
Season:	

Free Throws Made

Game:	42 vs. Lehigh, 1990
Most Consecutive Made:	.23, Dec. 14-22, 2003
Season:	

The 1990-91 Tigers won their second straight ECC championship.

Contraction Tracks Com

High Free Throw Pct.

Game:1.000 (15-15) vs. Ohio State, 2004

Rebounds

Assists

Game:	 . 31 vs. York College, 1975
Season:	

Blocked Shots

Game:	13 vs. George Mason, 1977
Season:	

Steals

Game:	
Season:	
Turnove	rs
Game:	
Season:	

Personal Fouls

Game:	
vs. Drexel, 1996	
Season:	


Most Players Fouled Out

Game:	4 vs. Virginia Tech, 2003
Season:	

Miscellaneous Records

Consecutive Towson Center Losses:

.....6, Jan. 29, 2003 to Feb. 28, 2003



Devin Boyd (1988-1993)

Guard, Walbrook H.S. Baltimore, Md.

Only player in Towson history to score 2,000 points in college career ... four-year starter in the Tiger backcourt ... East Coast Conference Player of the Year in 1991 ... ECC Rookie of the Year as a freshman in 1989 ... named first team All-ECC in 1991

... named first team All-Big South Conference in 1993 ... key performer for Tigers' NCAA Tournament teams in 1990 and 1991 ... named to all-tournament teams at 1990 and 1991 ECC Championships, helping Tigers win back-to-back titles ... finished career as Tigers' all-time leader with 438 assists ... scored 46 points in win at UMBC in 1993, second highest scoring total in school history ... team captain three years ... played in just one game in 1991-92, fracturing elbow in season opener at Colorado ... MVP at 1990 Baltimore Beltway Classic ... honorable mention All-American as a senior ... recent inductee into Towson Athletic Hall of Fame.

 GP-GS
 FG-FGA (Pct.)
 3PFGA-FGA (Pct.)
 FT-FTA (Pct.)
 Assts.
 Pts./Avg.

 116-113
 590-1379 (.428)
 135-414 (.326)
 685-859 (.797)
 438
 2000/17.2

Pat McKinley (1973-1977)

Center, City College H.S. Baltimore, Md.

Four-year starter in the Tiger front court ... finished career as the Tigers' all-time scoring leader with 1,832 points ... Tigers' all-time rebounding leader with 1,421 rebounds ... had 229 blocked shots in career, second on the all-time list ... led Tigers in rebounding



four straight years ... team's leading scorer as a sophomore and junior ... holds school record with 30 rebounds in one game against Roanoke in 1975 ... also holds school record with nine blocked shots in a game against St. Thomas Aquinas in 1977 ... earned All-American first team honors as a senior in 1977 ... named first team All-Mason-Dixon Conference three years in a row ... led Tigers to 27-3 record and number one ranking in NCAA Division II as a senior ... named as Mason-Dixon Conference Tournament Most Valuable Player in 1977 ... also guided the Tigers to the 1977 NCAA South Atlantic Regional championship ... drafted by the NBA's Washington Bullets in the eighth round of the 1977 NBA draft ... inducted into Towson's Hall of Fame in 1993.

GP-GS	FG-FGA (Pct.)	FT-FTA (Pct.)	Rebs.	BS	Pts./Avg.
110-106	811-1637 (.495)	210-431 (.487)	1421	229	1832/16.7

Scooter Alexander (1991-1996)

Guard, Dunbar H.S. Baltimore, Md.

Starter in the Tiger backcourt for four seasons ... third-leading scorer in school history with 1,778 points ... honored as the East Coast Conference Rookie of the Year as a freshman ... honored as ECC Rookie



of the Week six times as a freshman ... led 1992 Tigers to ECC championship and was named as the tournament's Most Valuable Player ... named first team All-Big South Conference as a sophomore and junior ... averaged 17.4 points per game as a junior to lead the team ... set Towson single season scoring records for points as a freshman and points as a sophomore ... led Tigers to Pre-Season NIT Tournament win over St. John's in 1993 ... member of Tigers' Big South regular season championship teams in 1993 and 1994 ... had 194 steals in career, sixth on Tigers' career list.

 GP-GS
 FG-FGA (Pct.)
 3PFGA-FGA (Pct.)
 FT-FTA (Pct.)
 Assts.
 Pts./Avg.

 112-102
 744-1636 (.455)
 20-84 (.238)
 270-398 (.678)
 296
 1778/15.9

Brian Matthews (1974-1978)

Fwd.-Guard, City College H.S. Baltimore, Md.

Four-year starter who played forward and guard ... led Tigers in scoring as a junior and senior ... named first team All-American as a senior at College Division level ... named first team All-Mason-Dixon Con-



ference as a junior and senior ... helped Tigers to a 53-7 record and back-to-back NCAA Tournament bids in 1977 and 1978 ... key performer for the Tigers' 1976-77 team which posted a 27-3 record and was ranked number one in NCAA Division II at the end of the regular season ... averaged team high 18.8 points per game as a senior ... Tigers' top rebounder with an 11.1 average ... named to NCAA Division II South Atlantic Regional all-tournament team twice ... set Towson career record with 269 steals ... second-leading rebounder in school history with 1,062 rebounds ... captain of Tigers' Mason-Dixon Conference championship team as a senior.

GP-GS	FG-FGA (Pct.)	FT-FTA (Pct.)	Rebs.	Assts. Pts./Avg.
114-112	710-1428 (.497)	245-322 (.761)	1062	244 1665/14.6



Larry Witherspoon (1971-1974)

Forward, City College H.S. Baltimore, Md.

Three-year starter who ended career as Tigers' all-time scoring leader with 1,546 points ... finished career as the Tigers' alltime rebounding leader (694) ... led the Tigers in scoring as a junior and senior ...


set Towson single game record with 51 points at American in 1973, a record that still stands ... averaged 25.4 points per game as a junior , 16th in NCAA Division II ... two-time All-Mason-Dixon Conference first team pick ... led the conference in scoring twice ... also led the Mason-Dixon with 9.5 rebounds per game ... first Tiger drafted by the NBA ... tenth round draft pick by Philadelphia 76ers in 1974.

GP-GS	FG-FGA (Pct.)	FT-FTA (Pct.)	Rebs.	Pts./Avg.	
78-73	678-1408 (.482)	190-280 (.679)	694	1546/19.8	

Kurk Lee (1988-1990)

Guard, Dunbar H.S., Baltimore, Md.

Honorable mention All-American who scored 1,541 points in two seasons as a Tiger ... played one season in NBA with New Jersey Nets ... East Coast Conference Player of the Year as a junior and senior ... first team All-ECC twice ... led ECC in scoring and steals twice ... ECC Player of



the Week nine times ... led ECC in free throw percentage (.881) as a junior ... averaged 25.4 ppg as a junior and 26.0 ppg as a senior ... led Tigers to 1990 ECC championship and berth in NCAA Tournament ... ECC Tournament's MVP in 1990 ... scored 30 points in NCAA Tournament against Oklahoma ... owns Towson record with 25.7 career scoring average ... set school record with 805 points and 26.0 scoring average in single season ... inducted into Towson Athletic Hall of Fame in 2001.

 GP-GS
 FG-FGA (Pct.)
 3PFGA-FGA (Pct.)
 FT-FTA (Pct.)
 Assts
 Pts./Avg.

 60-57
 528-1158 (.456)
 143-415 (.345)
 342-402 (.851)
 142
 1541/25.7

 122-67
 585-1313 (.446)
 157-445 (.353)
 393-473 (.831)
 148
 1720/14.1*

* 4-year college totals - includes 2 years at Western Kentucky

George "Bucky" Kimmett (1947-1951)

Forward, Poly H.S. Baltimore, Md.

First Towson player to score 1,000 career points ... four-year starter who averaged 18.6 points per game as a senior ... scored school record 503 points in senior season ... very successful high school basketball




coach in Baltimore City for 31 seasons ... also played four years of college baseball and two years of soccer at Towson ... compiled a 333-313 record as the head coach at Baltimore's Poly High School ... coached Poly to the 1995 Maryland state basketball championship ... one of the first inductees into Towson Athletic Hall of Fame.

GP	FG	FT-FTA (Pct.)	Pts.	Avg.	
97	555	308-462 (.666)	1418	14.6	

Ralph Blalock (1992-1996)

Fwd.-Guard, Sanford Academy Claymont, Del.

Three-time all-conference pick in two leagues ... named 1st team All-Big South Conference as a junior and 2nd team All-Big South as a sophomore ... led Tigers to a 21-9 record and Big South regular season



title as sophomore ... named second team All-North Atlantic Conference as senior ... scored 26 points in Tigers' upset win over Louisville in 1995 ... hit game-winning three-pointer at buzzer in 81-78 win over West Virginia ... Tigers' top scorer as a junior with a 17.3 average ... scored a team high 17.1 points per game as a senior ... finished career with a .502 field goal percentage to rank sixth on Tigers' career list.

 GP-GS
 FG-FGA (Pct.)
 3PFGA-FGA (Pct.)
 FT-FTA (Pct.)
 Assts.
 Pts./Avg.

 108-79
 565-1125 (.502)
 108-272 (.397)
 260-339 (.767)
 239
 1498/13.9

Gary Neal (2002-present)

Guard, Calvert Hall H.S. Aberdeen, Md.

Transfer from LaSalle ... scored 1,041 points in two years at LaSalle ... played in 17 games for the Tigers in 2005-06 and averaged 26.1 points per game ... named second team All-Colonial Athletic Association in 2006 ... named as CAA Player of

the Week three times ... scored career high 40 points in win at James Madison ... broke Towson single game record with seven three-point baskets made in a game twice ... named as Atlantic 10 Rookie of the Year in 2003 ... named second team All-Atlantic 10 twice.

GP-GS	FG-FGA (Pct.)	3PFGA-FGA (Pct.)	FT-FTA (Pct.)	Assts.	Pts./Avg.
17-14	138-310 (.445)	62-153 (.405)	106-132 (.803)	49	444/26.1
74-60	470-1129 (.416)	212-572 (.371)	333-405 (.822)	163	1485/20.1*

* 3-year college totals - includes 2 years at LaSalle

Bobby Washington (1974-1978)

Forward, Northwestern H.S. Suitland, Md.

Four-year starter at forward and center ... named All-Mason-Dixon Conference four times ... second team All-Mason-Dixon as a junior and senior ... honorable mention



All-MD twice ... led Tigers to a 53-7 record and two NCAA Tournament bids as a junior and senior ... Tigers' third-leading rebounder with 970 ... third on Tigers' all-time list of blocked shot leaders ...Tigers' second-leading scorer as a freshman and sophomore ... cocaptain Mason-Dixon championship team as a senior ... inducted into Towson's Athletic Hall of Fame in 2001.

GP-GS	FG-FGA (Pct.)	FT-FTA (Pct.)	Rebs.	BS	Pts./Avg.
114-112	639-1038 (.489)	159-245 (.649)	970	126	1437/12.6

Bill Leonard (1983-1987)

Guard, McKeesport Area H.S. McKeesport, Pa.

Four-year starter ... named 2nd team All-East Coast Conference as a sophomore and senior ... Tiger captain as a junior and senior ... ended career with 1,469 points as Towson's all-time Division I scoring leader ... ECC Rookie of the Year as a fresh-

man ... ECC Rookie of the Veek five times ... ended career with 366 assists, a Towson record ... had career high 27 points in final college game, the 1987 ECC Championship Game ... Towson's Senior Athlete of the Year in 1987 ... scored team high 14.9 points per game as a senior ... led team in steals three times ... had 219 career steals, third on all-time list ... assistant basketball coach at Towson for two years ... good free throw shooter with a .766 career mark ... inducted into Towson's Athletic Hall of Fame in 1998.

GP-GS	FG-FGA (Pct.)	3PFGA-FGA (Pct.)	FT-FTA (Pct.)	Assts.	Pts./Avg.
112-109	562-1214 (.463)	30-92 (.326)	315-411 (.766)	366	1469/13.1

Ralph Biggs (1994-1998)

Forward, Washington H.S. Washington, N.C.

Two-year starter at forward ... named to America East all-league third team as a senior ... averaged 18.4 points per game as a senior, 3rd in America East ... ranked 4th in America East with a .529 field goal percentage in 1998 ... selected to compete in

Slam Dunk Competition at 1998 Final Four ... named to all-tournament team at 1997 America East Tournament after scoring 43 points in two games ... third-leading scorer in America East as a junior with an 18.8 ... named to Big South Conference All-Rookie team as a freshman ... named as Towson's Male Athlete of the Year in 1997 and 1998.

GP-GS	FG-FGA (Pct.) 3	3PFGA-FGA (Pct.)	FT-FTA (Pct.)	Rebs.	Pts./Avg.
111-73	491-920 (.534)	57-144 (.396)	348-475 (.733)	475	1387/12.5

Sam Sutton (1997-2002)

Forward-Guard, William Penn H.S. York, Pa.

Two-year starter at swingman ... transfer from St. Francis of Pa. where he played for two years ... named to America East allleague second team as a junior ... averaged 13.6 points per game as a junior ... named as America East Player of the Week twice



in 2001 ... led Tigers in scoring (12.6) and rebounding (6.1) as a senior... earned all-tournament honors at the Battle of Baltimore in 2001 ... had five "double doubles" as a senior ... Tiger co-captain as a junior and senior.

GP-GS	FG-FGA (Pct.)	3PFGA-FGA (Pct.)	FT-FTA (Pct.)	Rebs.	Pts./Avg.
58-57	296-619 (.478)	43-141 (.305)	124-247 (.502)	357	759/13.1
108-100	506-1113 (.455)	83-276 (.301)	234-422 (.555)	565	1329/12.3*

*includes two seasons at St. Francis, Pa.

Lawrence Hamm (2002-2006)

Forward, Harrisburg H.S. Harrisburg, Pa.

Four-year starter at forward ... named third team All-Colonial Athletic Association as a senior ... 6th-leading scorer in the CAA with a 15.6 average ... 2nd-leading rebounder (9.1) in CAA ... ranked 2nd in CAA in field goal percentage (.574) ...

played in all 114 games in four-year career ... started 109 games ... four-year team captain ... member of CAA's All-Rookie team as a freshman ... CAA Rookie of the Week three times ... Tigers' top rebounder all four years ... set Towson Division I record with 20 rebounds against Georgia State as a senior ... set school record with 3,705 career minutes played ... 4th-leading career rebounder ... named as Towson University's Senior Male Athlete of the Year ... served as president of Kappa Alpha Psi Fraternity.

GP-GS	FG-FGA (Pct.)	3PFGA-FGA (Pct.)	FT-FTA (Pct.)	Rebs.	Pts./Avg.
114-109	505-1047 (.482)	41-145 (.283)	267-365 (.732)	788	1318/11.6

Terrance Jacobs (1990-1992)

versity Hall of Fame.

91-63 513-1198 (.428)

Guard, Southern H.S. Baltimore, Md.

Honored as East Coast Conference Player of the Year as a senior ... led ECC in scoring with a 23.1 ... also led the ECC with a 7.9 rebounding mark ... helped Tigers win two 003

straight ECC championships ... earned all-tournament honors at ECC Championship twice ... named second team All-ECAC in 1992 ... scored 39 points in win over UMBC to set Towson Center record for points scored by a Tiger ... averaged 15.9 points per game as a junior ... transferred to Towson from Allegany J.C. ... played one year at Old Dominion.

Chuck Lightening

Named first team All-East Coast Confer-

ence as a junior and senior ... key performer

for the Tigers' three straight ECC championship teams ... named to all-tournament

team at ECC Tournament as a junior and

senior ... averaged 16.1 points per game as

a junior, 6th in the ECC ... honored as Chevrolet Player of the Game by CBS after scoring game high 26 points with six rebounds against

Ohio State in 1991 NCAA Tournament ... averaged 18.1 points per

game as a senior ... led Tigers to third straight ECC title by scoring

65 points in three games ... had a game high 22 points in championship game win over Hofstra ... recent inductee into Towson Uni-

GP-GS FG-FGA (Pct.) 3PFGA-FGA (Pct.) FT-FTA (Pct.) Rebs. Pts./Avq.

29-79 (.367) 250-371 (.674) 445 1305/14.3

Forward, Springbrook H.S.

(1989 - 1992)

Silver Spring, Md.

GP-GS	FG-FGA (Pct.)	3PFGA-FGA (Pct.)	FT-FTA (Pct.)	Rebs.	Pts./Avg.
60-51	432-890 (.485)	41-127 (.323)	265-393 (.674)	395	1170/19.5
87-55	466-980 (.476)	41-129 (.318)	287-435 (.660)	451	1260/14.5*

*includes one season at Old Dominion



Brian Barber (1997-2001)

Forward, Annapolis H.S. Annapolis, Md.

Three-year starter at forward ... led the Tigers in scoring three years in a row ... two-time selection to AMERICA EAST allleague team ... named second team allleague as a junior and third team all-league as a senior ... averaged 17.0 points per game

as a junior, fourth in AMERICA EAST ... also second in AMERICA EAST with a .539 field goal percentage as a junior ... team captain as a senior ... talented singer who sang the National Anthem before a number of Tiger basketball games ... led Tigers in rebounding as a junior with a 6.7 average ... winner of the Doc Minnegan Scholarship presented by the Towson Athletic Hall of Fame.

GP-GS	FG-FGA (Pct.)	3PFGA-FGA (Pct.)	FT-FTA (Pct.)	Rebs.	Pts./Avg.
104-87	484-941 (.514)	0-15 (.000)	291-399 (.729)	239	1259/12.1

Jamaal Gilchrist (2002-2004)

Guard, Notre Dame Academy Washington, D.C.

Two-year starter at point guard ... transfer from Texas A&M where he was a two-year starter ... led Tigers in scoring as a junior and senior ... ranked fourth in Colonial Ath-



letic Association with an .800 free throw percentage as a junior ... ranked among CAA leaders in scoring (12.2 ppg), assists and steals as a senior ... earned all-tournament honors at the Battle of Baltimore in 2003 ... hit game-winning basket in final seconds of 70-68 win over Delaware ... scored 15 points with six assists against the Blue Hens ... led Tigers to 70-65 win over William & Mary in first round of 2004 CAA Tournament by scoring career high 32 points.

GP-GS	FG-FGA (Pct.)	3PFGA-FGA (Pct.)	FT-FTA (Pct.)	Assts.	Pts./Avg.
57-49	218-510 (.427)	81-224 (.362)	135-175 (.771)	183	652/11.4
115-86	368-908 (.405)	107-334 (.320)	302-395 (.765)	366	1145/10.0*

4-year college total - includes 2 seasons at Texas A&M

Steffan Bunsavage (1982-1986)

Forward, Douglas Freeman H.S. Richmond, Va.

Three-year starter at forward ... led the Tigers in scoring as a senior with a 15.3 average ... 9th-leading scorer in the East Coast Conference in 1986 who led the ECC

in rebounding (7.9) and field goal percentage (.570) ... named second team All-ECC as a senior ... Tigers' leading rebounder three years in a row ... named as Most Valuable Player at the 1983 Olde Fayet-teville Classic ... scored career high 33 points against St. Francis (Pa.) as a senior ... honored as ECC Rookie of the Week as a freshman ... recorded 11 "double doubles" as a senior ... ranks fifth on Tigers' career rebounding list with 594 rebounds.

GP-GS	FG-FGA (Pct.)	FT-FTA (Pct.)	Rebs.	Pts./Avg.	
108-88	459-914 (.502)	237-329 (.720)	594	1155/10.7	

Mel Land (1969-1972)

Guard, City College H.S. Baltimore, Md.

Three-year starter at guard ... led the Tigers in scoring as a junior and senior ... two-time All-Mason Dixon Conference selection ... led the Tigers to a 15-10 record as a senior and the semi-finals of the Mason-Dixon Conference Tournament ... averaged a team

high 16.4 points per game in 1972 ... team captain as a senior ... averaged 16.8 points per game as a junior ... second player in school history to score 1,000 points.

GP	FG	FT	Pts./Avg.
73	417	247	1081/14.8





Roger Dickens (1976-1978)

Guard, City College H.S. Baltimore, Md.

Two-year starter at guard who led the Tigers to a 53-7 record in his two seasons ... transfer from Baltimore City Community College ... honored as third team All-American by BASKETBALL WEEKLY in 1978 ... earned first team All-Mason-Dixon

Conference honors as a junior and senior ... led Tigers to 1978 Mason-Dixon title and was named as tournament MVP ... NBA draft pick by Washington Bullets in the 5th round of 1978 draft ... scored a career high 35 points in 1977 NCAA Division II South Atlantic regional championship game ... averaged 17.6 points and 5.0 assists per game as a Tiger ... helped Tigers earn back-to-back appearances in the NCAA Division II Tournament ... Tiger co-captain as a senior.

GP-GS	FG-FGA (Pct.)	FT-FTA (Pct.)	Assts.	Pts./Avg.	
60-59	439-1038 (.423)	179-226 (.792)	299	1057/17.6	

Donald Leslie (1979-1983)

Guard, Douglas H.S. Baltimore, Md.

Three-year starter at guard who averaged 11.2 points and 2.9 assists per game in career ... scored a career high 30 points to lead Tigers to a win at Richmond in freshman season ... very good clutch free throw shooter who made 21 free throws in a row

as a sophomore ... led Tigers to 70-69 win at Long Island by making two game-winning free throws with three seconds remaining ... nailed game-winning jumper with 14 seconds left in 53-52 win over Mount St. Mary's in 1981 ... named as Most Valuable Player at 1982 Crab Cake Festival Tournament after scoring 33 points in wins over Campbell and UNC Wilmington ... first Tiger to be named as East Coast Conference Player of the Week, earning award in January, 1982.

GP-GS	FG-FGA (Pct.)	FT-FTA (Pct.)	Assts.	Pts./Avg.
92-78	397-895 (.444)	237-333 (.712)	265	1031/11.2



Guard, Woodward H.S. Kensington, Md.

Very good outside shooter ... three-year starter who played forward and guard during college career ... became 12th member of Tigers' 1,000-point club when he scored his 1,000th point during the 1988 East Coast Conference Tournament ... Tiger




co-captain as a senior ... helped Tigers reach the 1988 ECC Championship Game ... scored 51 points in three ECC Tournament games as a junior, helping Tigers reach finals ... honored as ECC Player of the Week as a sophomore when he made 13 consecutive field goal attempts in two games ... finished career as the Tigers' career leader in free throw percentage with an .831 mark.

GP-GS	FG-FGA (Pct.)	3PFGA-FGA (Pct.)	FT-FTA (Pct.)	Asts.	Pts./Avg.
98-87	382-871 (.439)	58-169 (.343)	207-249 (.831)	263	1029/10.5

Mark Cooley (1979-1983)

Forward, Edmondson H.S. Baltimore, Md.

Three-year starter at forward who led the East Coast Conference in scoring as a senior ... led ECC with an 18.1 average ... named first team All-ECC as a senior ... scored career high 34 points in final game of career, an ECC Tournament loss at Drexel ... scored



506 points as a senior after scoring 505 points in first three seasons \dots team co-captain as a senior \dots led the Tigers in rebounding as a senior with a 5.8 average.

GP-GS	FG-FGA (Pct.)	FT-FTA (Pct.)	Rebs.	Pts./Avg.	
105-68	424-943 (.450)	163-203 (.803)	421	1011/9.6	

Marty Johnson (1986-1988)

Guard, Cardinal Gibbons H.S. Baltimore, Md.

Two-year starter in the Tiger backcourt ... transfer from the University of Richmond where he played for two seasons ... named as the East Coast Conference Defensive

Player of the Year in 1988 ... earned second team All-ECC honors as a senior ... named second team NABC All-District ... averaged 17.6 points per game as a senior, sixth in the ECC ... set school record with 124 steals in 1987-88 when he was second in NCAA Division I in steals behind Mookie Blaylock of Oklahoma ... led ECC in steals as



a senior and was fifth in assists ... also school record with 11 steals in one game ... earned all-tournament honors at 1988 ECC Tournament as he scored 67 points in three games and led Tigers to the ECC Championship Game ... also named to all-tournament team at the 1987 ECC Tournament, leading the Tigers to the championship game for the first time ... set Towson single season record with 149 free throws made as a junior ... averaged 20.7 points and 4.5 assists per game in six ECC Tournament games in career ... Tiger co-captain as a senior ... starter in 58 of 60 games in two-year career ... had 199 steals and 263 assists in two seasons as a Tiger ... ranks fourth on Towson's list of career leaders in steals.

Uninf

GP-GS	FG-FGA (Pct.)	3PFGA-FGA (Pct.)	FT-FTA (Pct.)	Asts.	Pts./Avg.
60-58	325-724 (.449)	36-113 (.319)	285-374 (.762)	278	971/16.2
99-58	332-756 (.439)	36-113 (.319)	311-415 (.749)	305	1011/10.2*

* 4-Year College totals which include 2 years at the University of Richmond

TOWSON UNIVERSITY'S ALL-TIME SCORING LEADERS

Player	Years	GP	FG-FGA	Pct.	3PFG-3PA	Pct.	FT-FTA	Pct.	Pts.	Avg.
Devin Boyd	1988-1993	116	590-1379	.428	135-414	.326	685-859	.797	2000	17.2
Pat McKinley	1973-1977	110	811-1637	.495			210-431	.487	1832	16.7
Scooter Alexander	1991-1996	112	744-1636	.455	20-84	.238	270-398	.678	1778	15.9
Brian Matthews	1974-1978	114	710-1428	.497			245-322	.761	1665	14.6
Larry Witherspoon	1971-1974	78	678-1408	.482			190-280	.679	1546	19.8
Kurk Lee	1988-1990	60	528-1158	.456	143-415	.345	342-402	.851	1541	25.7
Ralph Blalock	1992-1996	108	565-1125	.502	108-272	.397	260-339	.767	1498	13.9
Bill Leonard	1983-1987	112	562-1214	.463	30-92	.326	315-411	.766	1469	13.1
Bobby Washington	1974-1978	114	639-1038	.489			159-245	.649	1437	12.6
Bucky Kimmett	1947-1951	97	555				308-462	.666	1418	14.6
Ralph Biggs	1994-1998	111	491-920	.534	57-144	.396	348-475	.733	1387	12.5
Lawrence Hamm	2002-2006	114	505-1047	.482	41-145	.283	267-365	.732	1318	11.6
Chuck Lightening	1989-1992	91	513-1198	.428	29-79	.367	250-371	.674	1305	14.3
Brian Barber	1997-2001	104	484-941	.514	0-15	.000	291-399	.729	1259	12.1
Terrance Jacobs	1990-1992	60	432-890	.485	41-127	.323	265-393	.674	1170	19.5
Steffan Bunsavage	1982-1986	108	459-914	.502			237-329	.720	1155	10.7
Mel Land	1969-1972	73	417				247		1081	14.8
Roger Dickens	1976-1978	60	439-1038	.423			179-226	.792	1057	17.6
Donald Leslie	1979-1983	92	397-895	.444			237-333	.712	1031	11.2
Michael Fink	1984-1988	98	382-871	.439	58-169	.343	207-249	.831	1029	10.5
Mark Cooley	1979-1983	105	424-943	.450			163-203	.803	1011	9.6

Tiger Men's Basketball Honors

Division I All-Americans

1990-91: Devin Boyd, G, Hon. Mention (The Sporting News, Basketball Times)
1989-90:..... Kurk Lee, G, Hon. Mention (AP, Sporting News, Basketball Times)
1988-89: Kurk Lee, G, All-East Third Team

(Eastern Basketball Magazine)

Division II All-Americans

19//-/8:	Roger Dickens, G
	(Basketball Weekly)
	Brian Matthews, G (NABC)
1976-77:	Pat McKinley, C
	(Basketball Weekly)



Colonial Athletic Association

All-CAA Team

All-Academic Team

2004-05: Holden Plack, C

All-Rookie Team

2002-03:	Lawrence Hamm, F
2005-06:	Tim Crossin, G

All-Defensive Team

2003-04:	Tony Dixon, C
2001-02:	Brian Allen, G

America East

All-League



2000-2001: ... Sam Sutton, Jr. F - 2nd team 2000-2001:... Brian Barber, Sr. F - 3rd team 1999-2000:... Brian Barber, Jr. F - 2nd team 1995-1996:... Ralph Blalock, Sr. F - 2nd team

All-Tournament

1997:	Ralph Biggs, Jr. F
1996:	Ralph Blalock, Sr. G

Big South Conference



All-League

1994-95:..... Ralph Blalock, Jr. G (1st team) 1993-94: Scooter Alexander, Jr. G (1st team) Ralph Blalock, So. G (2nd team) 1992-1993: Devin Boyd, Sr. G - 1st team Scooter Alexander, So. G - 1st team

Big South Coach of the Year

1993-1994:	Terry Tr	uax
1992-1993:	Terry Tr	uax

Big SouthAll-Rookie Team

1994-1995:	Ralph Biggs, Fr. F
1993-1994:	Michael Keyes, Fr. G

Kurk Lee, '90 was named as the East Coast Conference Player of the Year twice.



East Coast Conference



All-Conference

1991-1992: . Terrance Jacobs, Sr. G -1st team
Chuck Lightening, Sr. F - 1st team
1990-1991: Devin Boyd, Jr. G - 1st team
Chuck Lightening, Jr. F-1st team
1989-1990: Kurk Lee, Sr. G -1st team
1988-1989: Kurk Lee, Jr. G - 1st team
1987-1988:. Marty Johnson, Sr. G - 2nd team
1986-1987: Bill Leonard, Sr. G - 2nd team
1985-86: Steffan Bunsavage, Sr. F-2ndteam
1984-1985: Bill Leonard, So. G - 2nd team
1982-1983: Mark Cooley, Sr. F - 1st team

ECC Player of Year

1991-1992: Terra	ance Jacobs, Sr. Guard
1990-1991:	. Devin Boyd, Jr. Guard
1989-1990:	Kurk Lee, Sr. Guard
1988-1989:	Kurk Lee, Jr. Guard

ECC Defensive Player of the Year

1991-92:	Terrance Jacobs, G
1987-88:	Marty Johnson, G

ECC Rookie of the Year

1991-92:	. Scooter Alexander, G
1988-89:	Devin Boyd, G
1983-84:	Bill Leonard, G

ECC Coach of the Year

1990-91:	Terry Trua	ан
1988-89:	Terry Trua	ах

ECC All-Rookie Team

1991-92:	. Terrance Alexander, G
1990-91:	John James, C
1990-91:	Matt Campbell, F
1989-90:	Chuck Lightening, F
1988-89:	Devin Boyd, G
1985-86:	John Bays, F
1983-84:	Bill Leonard, G

ECC Scholar-Athlete

ECC All-Tournament Team

1992: Terrance Alexander, G (MVP);
Terrance Jacobs, G; Chuck Lightening, F
1991: Devin Boyd, G;
Chuck Lightening, F; Terrance Jacobs, G
1990: Kurk Lee, G (MVP); Devin Boyd, G;
1988: Marty Johnson, G; Tommy, Jones, G;
1987: Marty Johnson, G

AII-ECAC

1992: Terrance Jacobs, G (2nd team)

CoSIDA Academic All-Americans

1992:	Craig Valentine, G (University Division District 2)
1983:	
1976:	

CBS-TV Player of the Game

1991: Chuck Lightening, F (NCAA Midwest Regional vs. Ohio State)

NBA Draft Selections

1978:.....Roger Dickens, G (Washington Bullets, 5th Round) 1977:..... Pat McKinley, C (Washington Bullets, 8th Round) 1974: Larry Witherspoon, F (Philadelphia 76ers, 10th Round)

National Basketball Association Players

1990-91:	Kurk Lee, G (New J	Jersey Nets)
----------	--------------------	--------------

Final Four Slam Dunk Classic

1997-98:	. Ralph Biggs, F (4th place)
----------	------------------------------

Mason-Dixon All-Tournament

1978:	Roger Dickens, G - Most Valuable Player
1978:	Charles Lawler, F
1977:	Pat McKinley, C - Most Valuable Player
1977:	Brian Matthews, G
1976:	Pat McKinley, C
1976:	

NCAA Regionals All-Tournament Team

1978:	Brian Matthews, G
1977:	Brian Matthews, G

Towson University Award Winners

J
2006: Lawrence Hamm, F - Senior Male Athlete of Year
2000:Brian Barber, F - Doc Minnegan Award Winner
1998: Ralph Biggs, F - Male Athlete of Year, Sr. Male Athlete of Year
1997:
1994:John James, C - Unsung Hero
1993: Devin Boyd, G - Male Athlete of the Year
1992: G - Souris Award
1991:
1991:Devin Boyd, G - Male Athlete of the Year
1991: Coach of the Year
1990: Kurk Lee, G - Male Athlete of the Year
1989:
1989: Coach of the Year
1988: Marty Johnson, G - Senior Athlete of the Year
1988:
1987:
1984: Tom Speicher, F - Alumni Academic Acheivement Award
1982:
1978:
1977: Pat McKinley, C - Athlete of the Year

Bobby Washington was named All-Mason Dixon Conference four times

All-Mason-Dixon Conference (Division II)

1977-78:

Roger Dickens, G (1st team) Brian Matthews, G (1st team) Bobby Washington, F (2nd team) Charles Lawler, F (Honorable Mention) 1976-77: Brian Matthews. G (1st team) Pat McKinley, C (1st team) Roger Dickens, G (1st team) Bobby Washington, F (Honorable Mention) Savia Sharp, F (Honorable Mention) 1975-76: Pat McKinley, F (1st team) Bobby Washington, F (2nd team) 1974-75: Pat McKinley, F (1st team) Brian Matthews, G (Honorable Mention) Bobby Washington, F (Honorable Mention)

1973-74: Larry Witherspoon, F (2nd team) 1972-73:

HONDIG

Larry Witherspoon, F (1st team)

1971-72:

Mel Land, G (1st team) Larry Purdie, F (Honorable Mention) Chuck Blue, F (Honorable Mention) 1970-71:

Mel Land. G (2nd team)

1968-69: Dan Roberts, F (1st team) Mike Parker, G (Honorable Mention) 1967-68:

Ed Wiebel, F

(Honorable Mention)



Tiger Basketball Annual Records

Records

Saacon	W-L	Pct.	Conference	Coach	Cantaine	
Season					Captains	
2005-2006	12-16	.429	8-10, 7th place	Pat Kenned	0	
2004-2005	6-23	.207	2-16, 9th place	Pat Kenned	0	
2003-2004	8-21	.276	4-14, 8th place	Michael Hu		First CAA Tournament victory
2002-2003	4-24	.143	1-17, 10th place	Michael Hu		
2001-2002	11-18	.379	7-11, 6th place	Michael Hunt Mike Shin, Sam Sutton, Kerry F		lugustus First CAA season
America E	ast Se	asons				
Season	W-L	Pct.	Conference	Coach	Captains	
2000-2001	12-17	.414	7-11, 8th place	Mike Jaskulski	Brian Barber, Sam Sutton	
1999-2000	11-17	.393	7-11, 6th place	Mike Jaskulski	Raul dePablo, Torin Ragin	
1998-1999	6-22	.214	4-14, 9th place	Mike Jaskulski	Raul dePablo, Torin Ragin, Alphonso H	lawes
1997-1998	8-20	.286	4-14, 9th place	Mike Jaskulski	Ralph Biggs	
1996-1997	9-19	.321	5-13, 9th place	Terry Truax	Michael Keyes, Florian Schneider	
1995-1996	16-12	.571	11-7, 3rd place	Terry Truax	Scooter Alexander, Ralph Blalock	America East Semi-Finalists
Big South	Confer	ence S	Seasons			
Season	W-L	Pct.	Conference	Coach	Captains	
1994-1995	12-15	.444	6-10, 7th place	Terry Truax	Jason Crump, Ralph Blalock	Wins over West Virginia, Louisville
1993-1994	21-9	.700	15-3, 1st place	Terry Truax	John James, Matt Campbell	Big South Regular Season Champs
1992-1993	18-9	.667	14-2, 1st place	Terry Truax	D. Boyd, W. Griffin, L. Brown, C. Valentine	Big South Regular Season Champs
East Coas	t Confe	erence	Seasons			
Season	W-L	Pct.	Conference	Coach	Captains	
1991-1992	17-13	.567	9-3, 2nd place	Terry Truax	Devin Boyd, Chuck Lightening	East Coast Conf. Champs
1990-1991	19-11	.633	10-2, 1st place	Terry Truax	Devin Boyd, Lewis Waller	East Coast Conf. Champs, NCAA Tour
1989-1990	18-13	.581	8-6, 1st place	Terry Truax	K.Jones, K. Lee, K. Williamson	East Coast Conf. Champs, NCAA Tour
1988-1989	19-10	.655	10-4, 2nd place	Terry Truax	John Bays, Stephen Dorsey	East Coast Conf. Semi-Finalists
1987-1988	14-16	.467	4-10, 7th place	Terry Truax	Marty Johnson, Michael Fink	East Coast Conference Runners-Up
1986-1987	14-16	.467	5-9, 6th place	Terry Truax	Bill Leonard, Roddy Kirk	East Coast Conference Runners-Up
1985-1986	8-20	.286	5-9, 6th place	Terry Truax	Bill Leonard, Greg McClinton	
1984-1985	7-21	.250	5-9, 7th place	Terry Truax	Glenn Dieter	
				Terry Truax	Devialet January Tenny Origitals and	
1983-1984	10-19	.345	5-11, 7th place		Donald Jones, Tom Speicher	
1983-1984 1982-1983	10-19 7-21	.345 .250	5-11, 7th place 2-7, 5th place	Vince Angotti	Donaid Jones, 10m Speicher Mark Cooley, Tom Speicher	
1982-1983	7-21	.250		Vince Angotti		
1982-1983 ECAC Met i Season	7-21 ro Sout W-L	.250 :h Conf Pct.	2-7, 5th place	Vince Angotti ns Coach	Mark Cooley, Tom Speicher Captains	
1982-1983 ECAC Met i	7-21 ro Sout W-L 10-17	.250 :h Conf Pct. .371	2-7, 5th place Ference Seaso	Vince Angotti ns	Mark Cooley, Tom Speicher	
1982-1983 ECAC Met i Season	7-21 ro Sout W-L	.250 :h Conf Pct.	2-7, 5th place Ference Seaso	Vince Angotti ns Coach	Mark Cooley, Tom Speicher Captains	
1982-1983 ECAC Meti Season 1981-1982	7-21 ro Sout W-L 10-17	.250 :h Conf Pct. .371	2-7, 5th place Ference Seaso	Vince Angotti ns Coach Vince Angotti	Mark Cooley, Tom Speicher Captains Tony Odrick, Tom Speicher	
1982-1983 ECAC Metu Season 1981-1982 1980-1981 1979-1980	7-21 ro Sout W-L 10-17 13-14 10-16	.250 :h Conf Pct. .371 .481 .385	2-7, 5th place Ference Seaso	Vince Angotti DS Coach Vince Angotti Vince Angotti Vince Angotti	Mark Cooley, Tom Speicher Captains Tony Odrick, Tom Speicher Joe Miller	
1982-1983 ECAC Metu Season 1981-1982 1980-1981 1979-1980 Division II 1 Season	7-21 ro Sout U-L 10-17 13-14 10-16 Seasor W-L	.250 h Conf Pct. .371 .481 .385 ns - Ma Pct.	2-7, 5th place ference Seaso Conference	Vince Angotti ns Coach Vince Angotti Vince Angotti Vince Angotti Iference Coach	Mark Cooley, Tom Speicher Captains Tony Odrick, Tom Speicher Joe Miller Michael Dukes Captains	
1982-1983 ECAC Metr Season 1981-1982 1980-1981 1979-1980 Division II Season 1978-1979	7-21 W-L 10-17 13-14 10-16 Seasor W-L 5-21	.250 h Conf Pct. .371 .481 .385 ns - Ma Pct. .192	2-7, 5th place ference Seaso Conference son-Dixon Con Conference	Vince Angotti Descent Vince Angotti Vince Angotti Vince Angotti Vince Angotti Iference Coach Mike Radabaugh	Mark Cooley, Tom Speicher Captains Tony Odrick, Tom Speicher Joe Miller Michael Dukes Captains Mike Dukes, Lloyd Jones	
1982-1983 ECAC Metu Season 1981-1982 1980-1981 1979-1980 Division II Season 1978-1979 1977-1978	7-21 W-L 10-17 13-14 10-16 Seasor W-L 5-21 26-4	.250 Pct. .371 .481 .385 ns - Ma Pct. .192 .867	2-7, 5th place ference Seaso Conference ason-Dixon Con Conference 10-0, 1st place	Vince Angotti Desch Vince Angotti Vince Angotti Vince Angotti Iference Coach Mike Radabaugł Vince Angotti	Mark Cooley, Tom Speicher Captains Tony Odrick, Tom Speicher Joe Miller Michael Dukes Captains Mike Dukes, Lloyd Jones B. Washington, Brian Matthews	Mason-Dixon Champs, NCAA Regionals
1982-1983 ECAC Metr Season 1981-1982 1980-1981 1979-1980 Division II Season 1978-1979 1977-1978 1976-1977	7-21 W-L 10-17 13-14 10-16 Seasor W-L 5-21 26-4 27-3	.250 .250 .371 .481 .385 .392 .385 .392 .385 .392 .392 .395	2-7, 5th place ference Seaso Conference ason-Dixon Con Conference 10-0, 1st place 10-0, 1st place 10-0, 1st place	Vince Angotti Doach Vince Angotti Vince Angotti Vince Angotti Iference Coach Mike Radabaugh Vince Angotti Vince Angotti	Mark Cooley, Tom Speicher Captains Tony Odrick, Tom Speicher Joe Miller Michael Dukes Captains Mike Dukes, Lloyd Jones B. Washington, Brian Matthews Pat McKinley, Pat Britton	Mason-Dixon Champs, NCAA Regionals NCAA Regional Champs, Ranked No. 1
1982-1983 ECAC Metr Season 1981-1982 1980-1981 1979-1980 Division II Season 1978-1979 1977-1978 1976-1977 1975-1976	7-21 W-L 10-17 13-14 10-16 Seeasor W-L 5-21 26-4 27-3 19-10	.250 h Conf Pct. .371 .481 .385 hs - Ma Pct. .192 .867 .900 .655	2-7, 5th place ference Seaso Conference ason-Dixon Con Conference 10-0, 1st place 10-0, 1st place 8-6, 4th place	Vince Angotti Doach Vince Angotti Vince Angotti Vince Angotti Iference Coach Mike Radabaugh Vince Angotti Vince Angotti Vince Angotti	Mark Cooley, Tom Speicher Captains Tony Odrick, Tom Speicher Joe Miller Michael Dukes Captains Mike Dukes, Lloyd Jones B. Washington, Brian Matthews Pat McKinley, Pat Britton Pat McKinley, Ray Tannahill	1 4 8
1982-1983 ECAC Metri Season 1981-1982 1980-1981 1979-1980 Division II Season 1978-1979 1977-1978 1976-1977 1975-1976 1974-1975	7-21 W-L 10-17 13-14 10-16 Seasor W-L 5-21 26-4 27-3 19-10 14-11	.250 Pct. .371 .481 .385 ns - Ma Pct. .192 .867 .900 .655 .560	2-7, 5th place ference Seaso Conference ason-Dixon Con Conference 10-0, 1st place 10-0, 1st place 8-6, 4th place 7-7, 5th place	Vince Angotti Doach Vince Angotti Vince Angotti Vince Angotti iference Coach Mike Radabaugh Vince Angotti Vince Angotti Vince Angotti Vince Angotti Vince Angotti	Mark Cooley, Tom Speicher Captains Tony Odrick, Tom Speicher Joe Miller Michael Dukes Captains Mike Dukes, Lloyd Jones B. Washington, Brian Matthews Pat McKinley, Pat Britton Pat McKinley, Ray Tannahill Gus Jones, Ray Tannahill	1 4 8
1982-1983 ECAC Metri Season 1981-1982 1980-1981 1979-1980 Division II 978-1979 1978-1979 1977-1978 1976-1977 1975-1976 1974-1975 1973-1974	7-21 W-L 10-17 13-14 10-16 Seasor W-L 5-21 26-4 27-3 19-10 14-11 15-11	.250 Pct. .371 .481 .385 ns - Ma Pct. .192 .867 .900 .655 .560 .577	2-7, 5th place ference Seaso Conference ason-Dixon Con Conference 10-0, 1st place 10-0, 1st place 8-6, 4th place 7-7, 5th place 4-7, 7th place	Vince Angotti Doach Vince Angotti Vince Angotti Vince Angotti iference Coach Mike Radabaugł Vince Angotti Vince Angotti Vince Angotti Vince Angotti Vince Angotti Vince Angotti Vince Angotti	Mark Cooley, Tom Speicher Captains Tony Odrick, Tom Speicher Joe Miller Michael Dukes Mike Dukes, Lloyd Jones B. Washington, Brian Matthews Pat McKinley, Pat Britton Pat McKinley, Ray Tannahill Gus Jones, Ray Tannahill Larry Witherspoon, Walt Meyers	1 4 8
1982-1983 ECAC Metu Season 1981-1982 1980-1981 1979-1980 Division II Season 1978-1979 1975-1978 1975-1976 1975-1976 1974-1975 1973-1974 1972-1973	7-21 W-L 10-17 13-14 10-16 Seasor Seasor W-L 5-21 26-4 27-3 19-10 14-11 15-11 17-10	.250 	2-7, 5th place ference Seaso Conference ason-Dixon Con Conference 10-0, 1st place 10-0, 1st place 8-6, 4th place 7-7, 5th place 4-7, 7th place 6-6, 4th place	Vince Angotti Doach Vince Angotti Vince Angotti Vince Angotti Iference Coach Mike Radabaugh Vince Angotti Vince Angotti Vince Angotti Vince Angotti Vince Angotti Vince Angotti Vince Angotti Vince Angotti	Mark Cooley, Tom Speicher Captains Tony Odrick, Tom Speicher Joe Miller Michael Dukes Mike Dukes, Lloyd Jones B. Washington, Brian Matthews Pat McKinley, Pat Britton Pat McKinley, Ray Tannahill Gus Jones, Ray Tannahill Larry Witherspoon, Walt Meyers Steve Feldman, Chuck Blue	1 4 8
1982-1983 ECAC Metri Season 1981-1982 1980-1981 1979-1980 Division II Season 1978-1979 1977-1978 1975-1976 1974-1975 1973-1974 1972-1973 1971-1972	7-21 W-L 10-17 13-14 10-16 Seasor Seasor W-L 5-21 26-4 27-3 19-10 14-11 15-11 17-10 15-10	.250 	2-7, 5th place ference Seaso Conference ason-Dixon Con Conference 10-0, 1st place 10-0, 1st place 8-6, 4th place 7-7, 5th place 4-7, 7th place 6-6, 4th place 5-4, 4th place	Vince Angotti Coach Vince Angotti Vince Angotti Vince Angotti Vince Angotti ference Coach Mike Radabaugł Vince Angotti	Mark Cooley, Tom Speicher Captains Tony Odrick, Tom Speicher Joe Miller Michael Dukes Mike Dukes, Lloyd Jones B. Washington, Brian Matthews Pat McKinley, Pat Britton Pat McKinley, Ray Tannahill Gus Jones, Ray Tannahill Larry Witherspoon, Walt Meyers	1 4 8
1982-1983 ECAC Metri Season 1981-1982 1980-1981 1979-1980 Division II Season 1978-1979 1977-1978 1976-1977 1975-1976 1974-1975 1973-1974 1972-1973 1971-1972 1970-1971	7-21 W-L 10-17 13-14 10-16 Seasor Seasor W-L 5-21 26-4 27-3 19-10 14-11 15-10 15-10 15-10 8-16	.250 .250 .271 .371 .481 .385 .385 .385 .385 .900 .655 .560 .577 .630 .600 .333	2-7, 5th place ference Seaso Conference ason-Dixon Con Conference 10-0, 1st place 10-0, 1st place 8-6, 4th place 7-7, 5th place 4-7, 7th place 6-6, 4th place 5-4, 4th place 6-7, 6th place	Vince Angotti Coach Vince Angotti Vince Angotti Vince Angotti Vince Angotti ference Coach Mike Radabaugf Vince Angotti Vin	Mark Cooley, Tom Speicher Captains Tony Odrick, Tom Speicher Joe Miller Michael Dukes Mike Dukes, Lloyd Jones B. Washington, Brian Matthews Pat McKinley, Pat Britton Pat McKinley, Ray Tannahill Gus Jones, Ray Tannahill Larry Witherspoon, Walt Meyers Steve Feldman, Chuck Blue	1 4 8
1982-1983 ECAC Metri Season 1981-1982 1980-1981 1979-1980 Division II Season 1978-1979 1977-1978 1975-1976 1974-1975 1973-1974 1972-1973 1971-1972	7-21 W-L 10-17 13-14 10-16 Seasor Seasor W-L 5-21 26-4 27-3 19-10 14-11 15-11 17-10 15-10	.250 	2-7, 5th place ference Seaso Conference ason-Dixon Con Conference 10-0, 1st place 10-0, 1st place 8-6, 4th place 7-7, 5th place 4-7, 7th place 6-6, 4th place 5-4, 4th place 5-4, 4th place 5-4, 4th place 5-8, 6th place	Vince Angotti Coach Vince Angotti Vince Angotti Vince Angotti Vince Angotti ference Coach Mike Radabaugł Vince Angotti	Mark Cooley, Tom Speicher Captains Tony Odrick, Tom Speicher Joe Miller Michael Dukes Mike Dukes, Lloyd Jones B. Washington, Brian Matthews Pat McKinley, Pat Britton Pat McKinley, Ray Tannahill Gus Jones, Ray Tannahill Gus Jones, Ray Tannahill Larry Witherspoon, Walt Meyers Steve Feldman, Chuck Blue Mel Land	NCAA Regional Champs, Ranked No. 1
1982-1983 ECAC Metri Season 1981-1982 1980-1981 1979-1980 Division II Season 1978-1979 1977-1978 1976-1977 1975-1976 1974-1975 1973-1974 1972-1973 1971-1972 1970-1971	7-21 W-L 10-17 13-14 10-16 Seasor Seasor W-L 5-21 26-4 27-3 19-10 14-11 15-10 15-10 15-10 8-16	.250 .250 .271 .371 .481 .385 .385 .385 .385 .900 .655 .560 .577 .630 .600 .333	2-7, 5th place ference Seaso Conference ason-Dixon Con Conference 10-0, 1st place 10-0, 1st place 8-6, 4th place 7-7, 5th place 4-7, 7th place 6-6, 4th place 5-4, 4th place 6-7, 6th place	Vince Angotti Coach Vince Angotti Vince Angotti Vince Angotti Vince Angotti ference Coach Mike Radabaugf Vince Angotti Vin	Mark Cooley, Tom Speicher Captains Tony Odrick, Tom Speicher Joe Miller Michael Dukes Mike Dukes, Lloyd Jones B. Washington, Brian Matthews Pat McKinley, Pat Britton Pat McKinley, Ray Tannahill Gus Jones, Ray Tannahill Larry Witherspoon, Walt Meyers Steve Feldman, Chuck Blue	NCAA Regional Champs, Ranked No. 1
1982-1983 ECAC Metu Season 1981-1982 1980-1981 1979-1980 Division II Season 1978-1979 1975-1976 1974-1975 1973-1974 1972-1973 1972-1973 1972-1973 1970-1971 1969-1970	7-21 W-L 10-17 13-14 10-16 Seeasor W-L 5-21 26-4 27-3 19-10 14-11 15-10 15-10 8-16 16-9	.250 .250 .271 .371 .481 .385 .385 .385 .385 .385 .385 .385 .385 .385 .385 .900 .655 .560 .577 .630 .600 .333 .640	2-7, 5th place ference Seaso Conference ason-Dixon Con Conference 10-0, 1st place 10-0, 1st place 8-6, 4th place 7-7, 5th place 4-7, 7th place 6-6, 4th place 5-4, 4th place 5-4, 4th place 5-4, 4th place 5-8, 6th place	Vince Angotti Desci Vince Angotti Vince Angotti Vince Angotti Vince Angotti ference Coach Mike Radabaugh Vince Angotti Vince Angotti	Mark Cooley, Tom Speicher Captains Tony Odrick, Tom Speicher Joe Miller Michael Dukes Mike Dukes, Lloyd Jones B. Washington, Brian Matthews Pat McKinley, Pat Britton Pat McKinley, Ray Tannahill Gus Jones, Ray Tannahill Larry Witherspoon, Walt Meyers Steve Feldman, Chuck Blue Mel Land Tiger Coaches' Reco	NCAA Regional Champs, Ranked No. 1
1982-1983 ECAC Metu Season 1981-1982 1980-1981 1979-1980 Division II Season 1978-1979 1977-1978 1976-1977 1975-1976 1974-1975 1973-1974 1972-1973 1972-1973 1972-1973 1970-1971 1969-1970 1968-1969	7-21 W-L 10-17 13-14 10-16 Seasor W-L 5-21 26-4 27-3 19-10 14-11 15-10 15-10 8-16 16-9 14-8	.250 Pct. .371 .481 .385 Pct. .192 .867 .900 .655 .560 .577 .630 .600 .333 .640 .636	2-7, 5th place ference Seaso Conference ason-Dixon Con Conference 10-0, 1st place 10-0, 1st place 10-0, 1st place 8-6, 4th place 7-7, 5th place 4-7, 7th place 6-6, 4th place 5-4, 4th place 5-8, 6th place 5-8, 6th place 5-8, 6th place 5-8, 6th place 5-8, 6th place	Vince Angotti Desci Vince Angotti Vince Angotti Vince Angotti Vince Angotti ference Coach Mike Radabaugh Vince Angotti Vince Angotti	Mark Cooley, Tom Speicher Captains Tony Odrick, Tom Speicher Joe Miller Michael Dukes Mike Dukes, Lloyd Jones B. Washington, Brian Matthews Pat McKinley, Pat Britton Pat McKinley, Ray Tannahill Gus Jones, Ray Tannahill Larry Witherspoon, Walt Meyers Steve Feldman, Chuck Blue Mel Land Tiger Coaches' Reco	NCAR Regional Champs, Ranked No. 1 Ords easons W-L (Pct.)
1982-1983 ECAC Metu Season 1981-1982 1980-1981 1979-1980 Division II Season 1978-1979 1977-1978 1976-1977 1975-1976 1974-1975 1973-1974 1972-1973 1972-1973 1972-1971 1969-1970 1968-1969 1967-1968	7-21 TO Sout 10-17 13-14 10-16 Seasor W-L 5-21 26-4 27-3 19-10 14-11 15-11 17-10 15-10 15-10 14-8 16-9 14-8 11-8 9-9	.250 Pct. .371 .481 .385 Pct. .192 .867 .900 .655 .560 .577 .630 .630 .630 .333 .640 .636 .579 .500	2-7, 5th place Ference Seaso Conference ason-Dixon Con Conference 10-0, 1st place 10-0, 1st place 10-0, 1st place 8-6, 4th place 7-7, 5th place 4-7, 7th place 6-6, 4th place 5-4, 4th place 5-8, 6th place 5-8, 6th place 7-4, 4th place 5-8, 6th place 7-6, 5th place 6-5, 4th place 7-6, 5th place	Vince Angotti Doach Vince Angotti Vince Angotti Vince Angotti Iference Coach Mike Radabaugł Vince Angotti Vince Angotti	Mark Cooley, Tom Speicher Captains Tony Odrick, Tom Speicher Joe Miller Michael Dukes Mike Dukes, Lloyd Jones B. Washington, Brian Matthews Pat McKinley, Pat Britton Pat McKinley, Ray Tannahill Gus Jones, Ray Tannahill Larry Witherspoon, Walt Meyers Steve Feldman, Chuck Blue Mel Land Tiger Coaches' Reco Coach Se Vince Angotti 1966-78	NCAA Regional Champs, Ranked No. 1 ords easons W-L (Pct.) 3, 1979-83 (16) 231-167 (.580)
1982-1983 ECAC Metri Season 1981-1982 1980-1981 1979-1980 Division II Season 1978-1979 1975-1976 1975-1976 1975-1976 1975-1976 1972-1973 1972-1973 1971-1972 1968-1969 1966-1967 1966-1967	7-21 W-L 10-17 13-14 10-16 Seasor Seasor W-L 5-21 26-4 27-3 19-10 14-11 15-11 17-10 15-10 8-16 16-9 14-8 11-8 9-9 4-13	.250 	2-7, 5th place ference Seaso Conference ason-Dixon Con Conference 10-0, 1st place 10-0, 1st place 8-6, 4th place 3-7, 5th place 4-7, 7th place 6-6, 4th place 5-4, 4th place 5-4, 4th place 5-8, 6th place 5-8, 6th place 5-8, 5th place 5-6, 5th place 6-5, 4th place 3-9, 7th place	Vince Angotti Coach Vince Angotti	Mark Cooley, Tom Speicher Captains Tony Odrick, Tom Speicher Joe Miller Michael Dukes Mike Dukes, Lloyd Jones B. Washington, Brian Matthews Pat McKinley, Pat Britton Pat McKinley, Ray Tannahill Gus Jones, Ray Tannahill Larry Witherspoon, Walt Meyers Steve Feldman, Chuck Blue Mel Land Tiger Coaches' Recu Coach Se Vince Angotti 1966-78 Michael Hunt 200	NCAA Regional Champs, Ranked No. 1 Ords easons U-L (Pct.) 3, 1979-83 (16) 231-167 (.580) D1-04 (3) 23-63 (.269)
1982-1983 ECAC Metri Season 1981-1982 1980-1981 1979-1980 Division II Season 1978-1979 1977-1978 1976-1977 1975-1976 1974-1975 1974-1975 1974-1975 1974-1975 1974-1975 1974-1975 1974-1975 1968-1969 1966-1967 1965-1966 1964-1965	7-21 W-L 10-17 13-14 10-16 Seasor Seasor W-L 5-21 26-4 27-3 19-10 14-11 15-11 17-10 15-10 8-16 16-9 14-8 19-9 4-13 8-7	.250 .250 .271 .371 .481 .385 .385 .385 .192 .867 .905 .660 .577 .630 .600 .577 .630 .600 .533 .640 .636 .579 .500 .235 .533	2-7, 5th place Ference Seaso Conference ason-Dixon Con conference 10-0, 1st place 10-0, 1st place 8-6, 4th place 7-7, 5th place 6-6, 4th place 5-4, 4th place 5-4, 4th place 5-8, 6th place 5-8, 6th place 5-8, 6th place 5-6, 5th place 5-6, 5th place 3-9, 7th place 3-9, 7th place	Vince Angotti Coach Vince Angotti Vince Angotti Vince Angotti Vince Angotti Vince Angotti Coach Mike Radabaugł Vince Angotti Vince Sachs Ross Sachs	Mark Cooley, Tom Speicher Captains Tony Odrick, Tom Speicher Joe Miller Michael Dukes Mike Dukes, Lloyd Jones B. Washington, Brian Matthews Pat McKinley, Pat Britton Pat McKinley, Ray Tannahill Gus Jones, Ray Tannahill Larry Witherspoon, Walt Meyers Steve Feldman, Chuck Blue Mel Land Tiger Coaches' Recu Coach Se Vince Angotti 1966-78 Michael Hunt 200	NCAA Regional Champs, Ranked No. 1 ords easons W-L (Pct.) 3, 1979-83 (16) 231-167 (.580)
1982-1983 ECAC Metri Season 1981-1982 1980-1981 1979-1980 Division II Season 1978-1979 1975-1976 1975-1976 1974-1975 1974-1975 1974-1975 1974-1975 1974-1975 1974-1975 1974-1975 1974-1975 1968-1969 1966-1967 1966-1967 1966-1965 1964-1965	7-21 W-L 10-17 13-14 10-16 Seasor W-L 5-21 26-4 27-3 19-10 14-11 17-10 15-10 8-16 16-9 14-8 11-8 11-8 19-9 4-13 8-7 1-15	.250 Pet. .371 .481 .385 is - Ma Pet. .192 .867 .900 .655 .560 .577 .630 .600 .333 .640 .636 .577 .636 .577 .530 .636 .577 .533 .006	2-7, 5th place ference Seaso Conference ason-Dixon Con Conference 10-0, 1st place 10-0, 1st place 8-6, 4th place 7-7, 5th place 4-7, 7th place 6-6, 4th place 5-4, 4th place 5-8, 6th place 5-8, 6th place 7-4, 4th place 5-8, 6th place 7-4, 4th place 5-8, 6th place 7-4, 4th place 5-8, 7th place 6-5, 4th place 7-4, 4th place 7-6, 5th place 3-9, 7th place 6-5, 4th place 7-6, 5th place 6-5, 4th place 7-9, 7th place 7-9,	Vince Angotti Descent Vince Angotti Vince Sachs Ross Sachs Ross Sachs	Mark Cooley, Tom Speicher Captains Tony Odrick, Tom Speicher Joe Miller Michael Dukes Nike Dukes, Lloyd Jones B. Washington, Brian Matthews Pat McKinley, Pat Britton Pat McKinley, Ray Tannahill Gus Jones, Ray Tannahill Larry Witherspoon, Walt Meyers Steve Feldman, Chuck Blue Mel Land Tiger Coaches' Recu Coach Se Vince Angotti 1966-78 Michael Hunt 200 Mike Jaskulski 1997	NCAA Regional Champs, Ranked No. 1 Ords easons U-L (Pct.) 3, 1979-83 (16) 231-167 (.580) D1-04 (3) 23-63 (.269)
1982-1983 ECAC Metri Season 1981-1982 1980-1981 1979-1980 Division II Season 1978-1979 1975-1976 1974-1975 1974-1975 1973-1974 1972-1973 1971-1972 1970-1971 1969-1970 1968-1969 1966-1967 1965-1966 1964-1965 1963-1964 1962-1963	7-21 W-L 10-17 13-14 10-16 Seasor W-L 5-21 26-4 27-3 19-10 14-11 17-10 15-10 8-16 16-9 14-8 11-8 9-9 4-13 8-7 1-15 1-15	.250 Pct. .371 .481 .385 ns - Ma Pct. .192 .867 .900 .655 .560 .577 .630 .600 .333 .640 .636 .579 .533 .006 .006	2-7, 5th place Ference Seaso Conference ID-0, 1st place 10-0, 1st place 10-0, 1st place 8-6, 4th place 7-7, 5th place 4-7, 7th place 5-8, 6th place 5-9, 4th place 5-9, 7th place 6-5, 4th place 3-9, 7th place 6-5, 4th place 6-6, 5, 4th place 6-7, 6th place 6-7, 6th place 6-7, 7th place 6-7, 6th place 6-7, 7th place 6-7, 7th place 6-7, 7th place 6-7, 6th place 6-7, 7th place 6-7, 7th place 6-7, 7th place 6-7, 7th place 6-7, 7th place 6-7, 7th place 6-7, 6th place 6-7, 7th place 6-7, 7th place 6-7, 7th place 6-7, 6th place 6-7, 7th place 7, 7th place 7	Vince Angotti Descent Vince Angotti Vince Sachs Ross Sachs Earl Killian	Mark Cooley, Tom Speicher Captains Tony Odrick, Tom Speicher Joe Miller Michael Dukes Nike Dukes, Lloyd Jones B. Washington, Brian Matthews Pat McKinley, Pat Britton Pat McKinley, Ray Tannahill Gus Jones, Ray Tannahill Larry Witherspoon, Walt Meyers Steve Feldman, Chuck Blue Mel Land Tiger Coaches' Rec Coach Se Vince Angotti 1966-78 Michael Hunt 200 Mike Jaskulski 1997 Pat Kennedy 2004	NCAA Regional Champs, Ranked No. 1 Ords asons U-L (Pct.) 3, 1979-83 (16) 231-167 (.580) D1-04 (3) 23-63 (.269) 7-2001 (4) 37-76 (.327) 4-2006 (2) 18-39 (.316)
1982-1983 ECAC Metri Season 1981-1982 1980-1981 1979-1980 Division II Season 1978-1979 1975-1976 1974-1975 1973-1974 1972-1973 1971-1972 1970-1971 1969-1970 1968-1969 1967-1968 1966-1967 1965-1966 1964-1965 1963-1964 1962-1963 1961-1962	7-21 W-L 10-17 13-14 10-16 Seasor W-L 5-21 26-4 27-3 19-10 14-11 17-10 15-10 8-16 16-9 14-8 11-8 9-9 4-13 8-7 1-15 1-15 1-15	.250 Pct. .371 .481 .385 ns - Ma Pct. .192 .867 .900 .655 .560 .577 .630 .600 .333 .640 .636 .579 .505 .235 .533 .006 .006 .006	2-7, 5th place Ference Seaso Conference ason-Dixon Con Conference 10-0, 1st place 10-0, 1st place 8-6, 4th place 7-7, 5th place 4-7, 7th place 6-6, 4th place 5-4, 4th place 5-8, 6th place 5-9, 7th place 3-9, 7th place 3-9, 7th place 0-14, 10th place 0-12, 10th place	Vince Angotti Description Coach Vince Angotti Vince Angotti Vince Angotti Iference Coach Mike Radabaugf Vince Angotti Vince Sachs Ross Sachs Earl Killian Earl Killian	Mark Cooley, Tom Speicher Captains Tony Odrick, Tom Speicher Joe Miller Michael Dukes Nike Dukes, Lloyd Jones B. Washington, Brian Matthews Pat McKinley, Pat Britton Pat McKinley, Ray Tannahill Gus Jones, Ray Tannahill Larry Witherspoon, Walt Meyers Steve Feldman, Chuck Blue Mel Land Tiger Coaches' Rect Coach Se Vince Angotti 1966-78 Michael Hunt 2004 Mike Jaskulski 1997 Pat Kennedy 2004 Earl Killian 195	NCAA Regional Champs, Ranked No. 1 ords asons U-L (Pct.) 3, 1979-83 (16) 231-167 (.580) 01-04 (3) 23-63 (.269) 7-2001 (4) 37-76 (.327) 4-2006 (2) 18-39 (.316) 58-62 (5) 9-91 (.099)
1982-1983 ECAC Metu Season 1981-1982 1980-1981 1979-1980 Division II Season 1978-1979 1977-1978 1976-1977 1975-1976 1973-1974 1972-1973 1972-1973 1972-1973 1972-1973 1972-1973 1972-1973 1972-1973 1972-1968 1966-1967 1968-1969 1965-1966 1964-1965 1964-1965 1962-1963 1961-1962 1960-1961	7-21 W-L 10-17 13-14 10-16 Seasor W-L 5-21 26-4 27-3 19-10 14-11 15-10 8-16 16-9 14-8 11-8 9-9 14-8 11-8 9-9 4-13 8-7 1-15 1-15 1-15 3-12	.250 Pct. .371 .481 .385 ns - Ma Pct. .192 .867 .900 .655 .560 .570 .630 .600 .333 .640 .636 .579 .500 .235 .500 .235 .500 .235 .500 .235 .500 .235 .500 .235 .500 .235 .500 .235 .500 .235 .500 .206 .006 .006 .006 .200	2-7, 5th place Ference Seaso Conference ason-Dixon Con Conference 10-0, 1st place 10-0, 1st place 10-0, 1st place 8-6, 4th place 7-7, 5th place 4-7, 7th place 6-6, 4th place 5-4, 4th place 5-4, 4th place 5-8, 6th place 5-9, 7th place 3-9, 7th place 4-7, 6th place 0-14, 10th place 0-12, 10th place 1-10, 10th place	Vince Angotti Description Coach Vince Angotti Vince Angotti Vince Angotti ference Coach Mike Radabaugł Vince Angotti Vince Angotti Sachs Ross Sachs Ross Sachs Earl Killian Earl Killian	Mark Cooley, Tom Speicher Captains Tony Odrick, Tom Speicher Joe Miller Michael Dukes Nike Dukes, Lloyd Jones B. Washington, Brian Matthews Pat McKinley, Pat Britton Pat McKinley, Ray Tannahill Gus Jones, Ray Tannahill Larry Witherspoon, Walt Meyers Steve Feldman, Chuck Blue Mel Land Tiger Coaches' Rect Coach Se Vince Angotti 1966-78 Michael Hunt 2004 Pat Kennedy 2004 Earl Killian 195 Mike Radabaugh 197	NCAA Regional Champs, Ranked No. 1 ords asons U-L (Pct.) 1, 1979-83 (16) 231-167 (.580) 01-04 (3) 23-63 (.269) 7-2001 (4) 37-76 (.327) 4-2006 (2) 18-39 (.316) 58-62 (5) 9-91 (.099) 78-79 (1) 5-21 (.192)
1982-1983 ECAC Metri Season 1981-1982 1980-1981 1979-1980 Division II Season 1978-1979 1975-1976 1974-1975 1973-1974 1972-1973 1971-1972 1970-1971 1969-1970 1968-1969 1967-1968 1966-1967 1965-1966 1964-1965 1963-1964 1962-1963 1961-1962	7-21 W-L 10-17 13-14 10-16 Seasor W-L 5-21 26-4 27-3 19-10 14-11 17-10 15-10 8-16 16-9 14-8 11-8 9-9 4-13 8-7 1-15 1-15 1-15	.250 Pct. .371 .481 .385 ns - Ma Pct. .192 .867 .900 .655 .560 .577 .630 .600 .333 .640 .636 .579 .505 .235 .533 .006 .006 .006	2-7, 5th place Ference Seaso Conference ason-Dixon Con Conference 10-0, 1st place 10-0, 1st place 8-6, 4th place 7-7, 5th place 4-7, 7th place 6-6, 4th place 5-4, 4th place 5-8, 6th place 5-9, 7th place 3-9, 7th place 3-9, 7th place 0-14, 10th place 0-12, 10th place	Vince Angotti Description Coach Vince Angotti Vince Angotti Vince Angotti Iference Coach Mike Radabaugf Vince Angotti Vince Sachs Ross Sachs Earl Killian Earl Killian	Mark Cooley, Tom Speicher Captains Tony Odrick, Tom Speicher Joe Miller Michael Dukes Nike Dukes, Lloyd Jones B. Washington, Brian Matthews Pat McKinley, Pat Britton Pat McKinley, Ray Tannahill Gus Jones, Ray Tannahill Gus Jones, Ray Tannahill Larry Witherspoon, Walt Meyers Steve Feldman, Chuck Blue Mel Land Tiger Coaches' Rect Coach Vince Angotti 1966-78 Michael Hunt 2004 Earl Killian 1957 Pat Kennedy 2004 Earl Killian 1956 Mike Radabaugh 197 Ross Sachs 196	NCAA Regional Champs, Ranked No. 1 ords asons U-L (Pct.) 3, 1979-83 (16) 231-167 (.580) 01-04 (3) 23-63 (.269) 7-2001 (4) 37-76 (.327) 4-2006 (2) 18-39 (.316) 58-62 (5) 9-91 (.099)

TowsonTigers.com

Tigers vs. Opponents

W-L

Oppoport

Opponent

Adelphi	
Hueipi II	1-0
Alabama	
Albany (Ga.) State	
American University	
Arizona	
Auburn	
U. of Baltimore	
Bethune-Cookman	
Biscayne	
Bloomsburg State	
Bluefield State	
Boston University	
Bridgeport	
Bridgewater	
Brooklyn	
Bucknell	
Buffalo State	
Campbell	
Catholic University	
Central Connecticut	
Central Florida	U-I
Charleston Southern	5-2
Cheyney State	5-2 1-1
Cheyney State	5-2 1-1 0-1
Cheyney State Clemson Cleveland State	5-2 1-1 0-1 0-3
Cheyney State Clemson Cleveland State Coastal Carolina	5-2 1-1 0-1 0-3 4-2
Cheyney State Clemson Cleveland State Coastal Carolina College of Charleston	5-2 0-1 0-3 4-2 1-1
Cheyney State Clemson Cleveland State Coastal Carolina College of Charleston Colorado	5-2 0-1 0-3 4-2 1-1 0-1
Cheyney State Clemson Cleveland State Coastal Carolina College of Charleston Colorado Connecticut	5-2 0-1 0-3 4-2 1-1 0-1 0-2
Cheyney State Clemson Cleveland State Coastal Carolina College of Charleston Colorado Connecticut Coppin State	5-2 0-1 0-3 4-2 1-1 0-1 0-2 5-3
Cheyney State Clemson Cleveland State Coastal Carolina College of Charleston Colorado Connecticut Coppin State Creighton	5-2 1-1 0-1 0-3 4-2 1-1 0-1 0-2 5-3 0-2
Cheyney State Clemson Cleveland State Coastal Carolina College of Charleston Colorado Connecticut Coppin State	5-2 1-1 0-1 0-3 4-2 1-1 0-1 0-2 5-3 0-2
Cheyney State Clemson Cleveland State Coastal Carolina College of Charleston Colorado Connecticut Coppin State Creighton	5-2 0-1 0-3 4-2 1-1 0-1 0-2 5-3 0-2 1-3
Cheyney State Clemson Cleveland State Coastal Carolina College of Charleston Colorado Connecticut Coppin State Creighton Dayton	5-2 0-1 0-3 4-2 1-1 0-1 0-2 5-3 0-2 1-3 20-35
Cheyney State Clemson Cleveland State Coastal Carolina College of Charleston Colorado Connecticut Coppin State Creighton Dayton Delaware Delaware State Drexel	5-2 1-1 0-3 4-2 1-1 0-1 0-2 5-3 0-2 1-3 20-35 2-1 11-34
Cheyney State Clemson Cleveland State Coastal Carolina College of Charleston Colorado Connecticut Coppin State Creighton Dayton Delaware Delaware State	5-2 1-1 0-3 4-2 1-1 0-1 0-2 5-3 0-2 1-3 20-35 2-1 11-34
Cheyney State Clemson Cleveland State Coastal Carolina College of Charleston Colorado Connecticut Coppin State Creighton Dayton Delaware Delaware State Drexel	5-2 1-1 0-1 0-3 4-2 1-1 0-1 0-2 5-3 0-2 1-3 20-35 2-1 .11-34 0-1
Cheyney State	5-2 1-1 0-1 0-3 4-2 1-1 0-1 0-2 5-3 0-2 1-3 20-35 2-1 2-1 0-1 0-1 0-1 0-1
Cheyney State Clemson Cleveland State Coastal Carolina College of Charleston Colorado Connecticut Coppin State Creighton Dayton Delaware Delaware State Drexel Eastern Illinois East Stroudsburg	5-2 1-1 0-1 0-3 4-2 1-1 0-1 0-2 5-3 0-2 1-3 20-35 2-1 2-1 0-1 0-1 0-1 0-1
Cheyney State	5-2 1-1 0-1 0-3 4-2 1-1 0-1 0-2 5-3 0-2 1-3 20-35 20-35 2-1 0-1 0-1

Opponent	W-L
Fairleigh-Dickinson	1-2
Florida Southern	
Florida	
Florida Tech	
Fort Lauderdale	
Frostburg State	19-11
George Mason	8-23
George Washington	1-7
Georgetown	0-2
Georgia	0-1
Georgia State	2-1
Gettysburg	
Hampden-Sydney	
Hartford	
Hofstra	
Johns Hopkins	
Howard	
Jacksonville	
Kansas	
Kent State	
Lafayette College	
LaSalle	
Lebanon Valley	
Lehigh	
Liberty	
Long Island	
Louisville Louisiana State	
Louisiana State	
Lynchburg	
James Madison	
Maine	
Marist College	
Maryland	
Md. Balt. County	
Maryland East. Shore	
Massachusetts	
Miami (Fla.).	
Michigan	
Millersville	
Monmouth	

.....

Oppoport	
Opponent	W-L
Morgan State	11-11
Robert Morris	4-2
Mount St. Mary's	20-24
Mount Union	1-0
Murray State	1-1
Navy	5-1
New Hampshire	9-4
New Мехісо	0-1
Norfolk State	2-2
North Carolina	
North Carolina-Asheville	
North Carolina-Greensboro	
North Carolina State	
North Carolina Wilm	
Northeastern	
Northern Illinois	
Ohio State	
Old Dominion	
Oklahoma	
Pennsylvania	
Pepperdine	
Philadelphia Pharmacy	
Philadelphia Textile	
Pittsburgh-Johnstown	
Point Park	
C.W. Post	
Purdue	
Queens	
Radford	
Ramapo	
Richmond	
Rider	
Roanoke	
Sacred Heart	
Salisbury State	
Samford	
St. Francis (NY)	
St. Francis (Pa.)	
St. John's (NY)	
St. Leo's	
St. Mary's (Md.)	
U .	

Opponent W-L St. Thomas Aquinas1-0 Siena 0-1 South Carolina 0-2 Southern Methodist0-2 Southwest Missouri 0-1 Stetson0-1 Syracuse0-3 Susquehanna1-0 Temple 0-0 Tennessee-Chatt. 0-0 Tennessee State.....0-2 Villanova 0-3 Virginia.....0-4 Virginia Commonwealth....1-10 Virginia Military Institute 2-2 Virginia Tech0-2 Wagner1-0 Univ. of Washington. 0-1 Washington College 11-26 Washington & Lee.....2-2 West Chester 2-0 West Liberty 1-0 West Virginia1-2 West Virginia Wesleyan1-0 Western Kentucky 0-0 Wheeling1-2 William & Mary 6-9 Wilmington (Del.) College 2-0 Winston-Salem.....1-0 Winthrop5-4 Wisconsin-Green Bay.....0-1 Wisconsin-Milwaukee 0-1 Youngstown State 2-0

Tigers vs. Colonial Athletic Association Opponents

Opponent	W-L	First Played	Streak	CAA Record	CAA Tour.	Most Recent
Delaware	20-35	1970-71	Lost 1	5-6	0-1	Delaware, 76-61
Drexel	11-34	1969-70	Won 1	3-7		Towson, 84-80
Hofstra	17-26	1982-83	Lost 1	3-8	0-1	Hofstra, 82-70
James Madison	5-19	1978-79	Lost 1	3-7		JMU, 76-68
George Mason	8-23	1975-76	Lost 9	0-9		GMU, 65-53
Georgia State	2-1	2005-06	Lost 1	2-1	0-1	GSU, 72-64 (CAA Tour.)
UNC-Wilmington	5-11	1978-79	Lost 4	1-7		UNCW, 78-46
Northeastern	8-8	1980-81	Lost 2	0-2		Northeastern, 86-70
Old Dominion	1-13	1965-66	Lost 7	1-8		ODU, 85-71
Va. Commonwealth	1-10	2001-02	Won 1	1-10	0-1	Towson, 59-57
William & Mary	6-9	1958-59	Won 1	4-6	1-0	Towson, 76-45

TowsonTigers.com

Year-by-Year Results

Division II Years



Coach Earl Killian 1958-63

1958-59 (1-17) Coach Earl Killian

-	
Gallaudet	L, 65-95
Johns Hopkins	L, 58-82
Catholic University	L, 55-82
Randolph-Macon	L, 55-93
Old Dominion	
Western Maryland	
Gallaudet	
Queens College	
Washington College	L, 38-72
Salisbury State	W, 64-47
Catholic University	L, 43-77
U. Of Baltimore	L, 40-85
Johns Hopkins	L, 66-90
Lynchburg	L, 50-69
American University	
Lynchburg	
Bridgewater	
-	

PF: 980 (54.5) PA: 1,444 (80.2)

1959-60 (3-17) Coach Earl Killian

1960-61 (3-12) Coach Earl Killian

GUACH EALI NIIIAH	
Newark State	
Johns Hopkins Frostburg State	L, 59-84
Johns Hopkins	
Salisbury State	
Loyola College	
Western Maryland	
Queens College	W, 96-59
Gallaudet	
Roanoke College	
Washington College	
Washington College	
Washington College	
PF: 905 (60.3) PA: 1,116 (74.4	

1961-62 (1-15) Coach Earl Killian

Salisbury State	L, 55-63
Johns Hopkins	L, 41-69
Frostburg State	L, 56-72
Lynchburg College	
Catholic University	L, 31-59
Gallaudet	
Washington College	L, 46-85
Newark State	
Salisbury State	W, 74-61
Western Maryland	L, 54-85
Johns Hopkins	L, 33-68
Gallaudet	L, 46-72
Bridgewater	L, 64-90
Western Maryland	
PF: 822 (51,4) PA: 1,143 (71,4)	

1962-63 (1-15) Coach Earl Killian

Salisbury State	W, 62-54
Western Maryland	. L, 52-88
Johns Hopkins	. L, 53-76
Bridgewater	. L, 54-74
Salisbury State	. L, 70-83
Gallaudet	. L, 49-68
Newark State	. L, 72-82
Loyola College	. L, 66-90
Western Maryland	L, 72-76
Washington College	. L, 44-65
Roanoke College	. L, 42-83
Catholic University	. L, 60 - 76
U. Of Baltimore	. L, 38-59
Gallaudet	. L, 56-58
Washington College	L, 75-91
Mt. St. Mary's	. L, 58-89
PF: 923 (57.5) PA: 1,212 (75.8)	



Coach Ross Sachs 1963-1966

1963-64 (1-15) Coach Ross Sachs

Newark State	L, 64-93
Gallaudet	L, 71-83
Frostburg State	L, 60-72
Western Maryland	L, 68-90
Salisbury State	W, 86-59
Johns Hopkins	L, 47-71
Bridgewater	L, 51-65
Loyola College	L, 62-81
Washington College	L, 76-107
Catholic University	L, 48-86
Roanoke College	L, 61-98
Bridgewater	L, 51-76
Gallaudet	L, 56-64
U. Of Baltimore	L, 57-70
Washington College	L, 87-88
Frostburg State	L, 60 - 76
PF: 1,005 (62.8) PA: 1,279 (79.9)

1964-65 (8-7) Coach Ross Sachs

Roanoke College Frostburg State	
Western Maryland	L, 90-110
Salisbury State	W, 71 - 70
Washington & Lee	W, 96-90
Western Maryland	L, 72-97
Catholic University	
Gallaudet	L, 54-76
U. Of Baltimore	W, 81-75
Johns Hopkins	W, 82-59
Gallaudet	W, 84 - 75
Frostburg State	W, 79-67
U. Of Baltimore	
Washington College	W, 97-88
Loyola College	L, 77-84
PF: 1,184 (78.9) PA: 1,224 (81	1.6)

1965-66 (4-13) Coach Ross Sachs

Gallaudet	W, 74-73
Western Maryland	W, 103-95
Old Dominion	L, 71-103
Washington College	
Western Maryland	
Salisbury State	
Loyola College	
Johns Hopkins	
Frostburg State	
U. Of Baltimore	
Catholic University	
Washington & Lee	
Roanoke College	
U. Of Baltimore	
Frostburg State	
Mt. St. Mary's	
Gallaudet	

PF: 1,242 (73.5) PA: 1,475 (86.8)



Coach Vince Angotti 1966- 1983

1966-67 (9-9) Coach Vince Angotti

Frostburg State	
Western Maryland	W, 69-59
U. Of Baltimore	L, 52-63
Old Dominion	L, 63-104
Howard	L, 50-86
Washington College	L, 69-83
Salisbury State	W, 78 - 54
Catholic University	L, 66-84
Western Maryland	W, 82-81
Mt. St. Mary's	L, 61-84
Gallaudet	W, 63-55
Shepherd	L, 66-73
Johns Hopkins	W, 84 - 83
Roanoke College	W, 92-73
Frostburg State	W, 94-92
Shepherd	L, 95-99
Loyola College	L, 64-86
Gallaudet	W, 95-67
PF: 1,323 (73.5) PA: 1,37	'8 (76.6)



1967-68 (11-8) Coach Vince Angotti

Catholic University	L, 51-97
Western Maryland	
Salisbury State	
Washington College	
Howard University	W, 85-83
Loyola College	W, 74-72
Gallaudet	W, 102-75
Western Maryland	W, 110-94
U. Of Baltimore	L, 83-86
Frostburg State	W, 88-60
Randolph-Macon	L, 58-65
Roanoke College	L, 77-96
Johns Hopkins	W, 82-76
Morgan State	L, 92-99
Frostburg State	L, 62-73
Shepherd	W, 97-72
Mt. St. Mary's	L, 76-104
Gallaudet	W, 89-58
Roanoke College	L, 72-90
DE 1552 (017) DO 1505	(70.2)

PF: 1,552 (81.7) PA: 1,505 (79.2)

1968-69 (14-8) Coach Vince Angotti

Salisbury State	W, 93-62
Catholic University	W, 91-82
Washington College	W, 74-72
Western Maryland	W, 96-75
Morgan State	
Western Maryland	W, 49-43
Frostburg State	W, 76-60
Susquehanna	
Bloomsburg	
Bloomsburg	
Frostburg State	
Gallaudet	W, 101-59
Shepherd	L, 104-110
Randolph-Macon	W, 95-81
Johns Hopkins	
Queens College	
Loyola College	
Roanoke College	
Shepherd College	W, 108-88
Mt. St. Mary's	
U. Of Baltimore	
Old Dominion	L, 57-75

PF: 1,887 (85.8) PA: 1,728 (78.5)

1969-70 (16-9) Coach Vince Angotti

Shippensburg	W, 85-56
Catholic University	L, 55-7
Frostburg	. W, 91-58
Morgan State	W, 63-53
Washington CollegeI	JJ, 103-55
Gallaudet	W, 96-48
Mt. St. Mary's	L, 87-9
Mt. Union	W, 75-7
Lebanon Valley	W, 75-64
Drexel	
Bloomsburg	. L, 59-72
Millersville	
Western Maryland	. W, 71-64
Frostburg State	. W, 31-24
Salisbury State	. W, 85-6
Johns Hopkins	W, 76-54
U. of Baltimore	. L, 83-89
Loyola College	. L, 56-60
Bridgewater	
Roanoke College	L, 71-82
UMBC	W, 89-60
Randolph-Macon	. L, 58-74
U. of Baltimore	L, 72-79
Randolph-Macon	. L, 53-69
PF: 1.878 (75.1) PA: 1.693 (67.7)	

1970-71 (8-16) Coach Vince Angotti

Shippensburg	
Catholic University	L, 61-63
Johns Hopkins	W, 78-70
U. of Baltimore	W, 84-65
U. of Delaware	L, 65-86
Drexel	
Maryland Eastern Shore	L, 57-73
Millersville	L, 71-79
Morgan State	L, 75-82
Western Maryland	W, 71-63
Gallaudet	W, 80-60
Frostburg State	L, 43-49
Point Park	L, 62-67
U. of Baltimore	L, 55-61
Loyola College	L, 70-82
Mount St. Mary's	L, 59-65
Roanoke College	L, 61-89
UMBC	W, 55-43
Randolph-Macon	L, 58-60
Frostburg State	L, 34-36
Washington College	W, 74-70
Salisbury State	L, 60-62
Point Park	W, 80-64
Roanoke College	
PF: 1,545 (64.4) PA: 1,586	(66.1)

1971-72 (15-10) Coach Vince Angotti

Johns Hopkins	W, 74-66
Morgan State	
Loyola College	
Catholic Univ	
Mount St. Mary's	
Morgan State	
U. of Delaware	
Maryland Eastern Shore	
Millersville	
American University	
Florida Tech	
Fort Lauderdale	
Biscayne College	
St. Leo's	
Frostburg State	W, 74-70
Johns Hopkins	
Hampden-Sydney	
U. of Baltimore	
Roanoke College	L, 73-89
Loyola College	
UMBC	
Salisbury State	W, 96 - 72
Randolph-Macon	W, 63-51
Catholic University	W, 89 - 73
Roanoke College	L, 61-72
PF: 1,901 (76.1) PA: 1,788 (71.5	5)
Captain: Mel Land	

1972-73 (17-10) Coach Vince Angotti

W, 75-55
W, 108-75
W, 60 - 57
W, 72-61
L, 62-63
W, 91-78
W, 66-64
L, 58-69
L, 76-80
W, 70-58
W, 74-64
L, 58-76
W, 82-78
L, 69-97
W, 68-48
W, 77-74
W, 84-77
L, 78-79
W, 80-74
W, 85-80
L, 66-71
L, 89-107
L, 81-90
W, 74-62
W, 109-89
W, 73-70
L, 59-60
(72.4)

Captains: Steve Feldman, Chuck Blue

1973-74 (15-11) Coach Vince Angotti

<u></u>	
UMBC	W, 62-55
Coppin State	
Morgan State	L, 65 - 79
George Mason	L, 73-74
York College	W, 90 - 74
Lebanon Valley	W, 85-61
VMI	W, 66-65
U. of Baltimore	
Fort Lauderdale	
Eckerd College	
Bethune Cookman	
Washington & Lee	
Catholic University	
Roanoke College	
Johns Hopkins	
Mount St. Mary's	
Hampden-Sydney	
U. of Baltimore	
Pitt-Johnstown	
UMBC	
Frostburg State	
Loyola College	
Wheeling College	
Randolph-Macon	
Salisbury State	
Randolph-Macon	L, 79-106
PF: 1,987 (76.4) PA: 1,963 (75	5.5)
# Forfeit win for Towson	
Captains: Larry Witherspool	n,
Walt Meyers	
5	

1974-75 (14-11) Coach Vince Angotti

RACING

J	
Coppin State	W, 82-65
U. of Baltimore	L, 53-77
Loyola College	. L, 58-64
C.W. Post	
George Mason	. L, 80-84
U. of Baltimore	. W, 74-68
Delaware	W, 82-71
St. Mary's	
Catholic University	
VMI	
UMBC	
Lebanon Valley	
Salisbury State	
Hampden-Sydney	
Loyola College	
Roanoke College	
York College	
U. of Baltimore	
Mount St. Mary's	
Catholic University	
Loyola College	
Johns Hopkins	
Salisbury State	
Frostburg State	
U. of Baltimore	
PF: 1.967 (78.7) PA: 1.774 (71.0)	
Captains: Gus Jones. Rau Tanr	nahill

1975-76 (19-10) Coach Vince Angotti

Loyola College	
Luguia cullege	W, 61-45
U. of Baltimore	W, 77-72
Morgan St	L, 64-70
C.W. Post	L, 64-75
George Mason	W, 81-62
/ork College	W, 96-74
Bridgewater	W, 74-63
/ork College	W, 77-65
Wilmington College	W, 79-49
Uheeling College	L, 86-90
St. Mary's	W, 109-73
J. of Baltimore	L, 57-60
Loyola College	L, 67-75
JMBC	W, 80-64
Catholic Un	W, 73-64
Salisbury St	W, 90-88
_oyola College	W, 50-40
Randolph-Macon	W, 80-74
Nt. St. Mary's	W, 70-63
J. of Baltimore	L, 59-76
Catholic Univ	L, 60-64
George Mason	L, 76-98
Randolph-Macon	W, 59-5
Mt. St. Maru's	L, 68-78
Salisbury St	W, 77-75
UMBC	W, 63-48
Catholic Univ	
Mt. St. Mary's	W, 87-7
J. of Baltimore	L, 63-6
PF: 2.126 (73.3) PA: 1.917 ((68.0)
Captains: Pat McKinley, R	

Men's Basketball Year-by-Year Records

1976-77 (27-3) Coach Vince Angotti

NCAA Division II Poll Champions NCAA Regional Champions Mason-Dixon Conf. Champions

Mason Diron Conf. Champic	5118
UMBC	. W, 87-70
U. of Baltimore	. W, 74-73
Coppin St	
George Mason	
C.W. Post	
Phila. Pharmacy	
West Chester	
St. Thomas Aquinas	
U. of Baltimore	W, 67-66
Randolph-Macon	
Loyola College	
Frostburg St	W, 84-63
UMBC	
Randolph-Macon	
Point Park	W, 82-79
Salisbury State	
Point Park	
U. of Baltimore	W, 68-65
Frostburg State	
Loyola College	
UMBC	W, 84 - 58
Mt. St. Mary's	
Salisbury State	
George Mason	W, 110-72
Mt. St. Mary's	W, 96-85
UMBC	
U. of Baltimore	L, 96-100
*Winston-Saleml	
*U. of Baltimore	W, 92-87
*Sacred Heart	. L, 82-85
PF: 2,590 (86.3) A: 2,215 (73.8,)

* NCAA Division II Tournament Captains: Pat McKinley, Pat Britton


1977-78 (26-4) Coach Vince Angotti

Mason-Dixon Conf. Champions NCAA Div. II Regional Runners-Up

-	
West Liberty	W, 76-61
Wheeling	
St. Mary's	
Johns Hopkins	
Morgan State	
UMBC	
Bridgeport	
C.W. Post	
George Mason	
Adelphi	W, 81-70
U. of Baltimore	W, 86-77
Randolph-Macon	W, 47-43
N.Y. Tech	
Frostburg State	
UMBC	
Philadelphia Textile	
Morgan State	
Mt. St. Mary's	
George Mason	
U. of Baltimore	
Mt. St. Mary's	
George Mason	
U. of Baltimore	
Mt. St. Mary's	
UMBC	
Frostburg State	
Eastern Illinois	
Cheyney St	
Loyola College	W, 71-63
UMBC	W, 75-72
Mt. St. Mary's	W, 74-66
*Albany, Ga	
*Elizabeth City	L, 73-84
PF: 2,330 (77.7) PA: 2,03	
Pr: 2,000 (77.7) PH: 2,00	0 (07.9)

* NCAA Division II Tournament Captains: Bobby Washington, Brian Matthews





Coach Mike Radabaugh 1978-1979

1978-79 (5-21) Coach Mike Radabaugh

Fairleigh-Dickinson	L, 85-94
St. Mary's	L, 81-87
Loyola College	
Johns Hopkins	
Maryland Eastern Shore	W, 88-86
Maine	
U. of Baltimore	L, 54-64
Bluefield	L, 94-110
Lincoln	L, 87-88
James Madison	L, 67-86
Randolph-Macon	L, 71-75
George Mason	L, 64-87
Philadelphia Textile	L, 49-68
Buffalo St	
East Stroudsburg	W, 63-61
UNC-Wilmington	L, 65 - 77
Mt. St. Mary's	L, 65-85
George Mason	L, 59-66
Morgan St	L, 58-74
UMBC	L, 64-76
U. of Baltimore	L, 73-84
Frostburg State	
Mt. St. Mary's	
Loyola College	
Cheyney State	L, 52-92
UMBC	L, 57-70
DE: 1797 (691) DA: 2037 (78	3,3)

PF: 1,797 (69.1) PA: 2,037 (78.3) Captains: Mike Dukes, Lloyd Jones

Division I Seasons 1979-80 (10-16)

Coach Vince Angotti

KACUPI G

American Univ	L, 63-66
UNC-Wilmington	W, 64-62
Fairleigh-Dickinson	
@ Kent State	#L, 67-74
@ Murray State	L, 59-70
@ Long Island	
Maine	
@ N.C. State	L, 63-95
James Madison	L, 66-80
@ Robert Morris	L, 66-94
Tennessee State	L, 61-71
@ Northern Illinois	L, 56-71
@ Wisconsin-Milwaukee	L, 59-72
@ James Madison	L, 57-63
@ St. Francis, Pa	L, 59-77
Howard Univ.	L, 57-69
@ Richmond	W, 88-83
Robert Morris	W, 80-70
@ Fairfield U	W, 54-52
Mt. St. Mary's	W, 53-52
@ Cleveland St	L, 71-95
@ George Washington	L, 85-98
U. of Baltimore	W, 74-69
Delaware St	W, 85-72
Loyola College	L, 62-63
@ Tennessee State	L, 58-105
# Game later forfeited to Tou	uson
PF: 1,716 (66.0) PA: 1,946 (74	
Captain: Michael Dukes	
,	

1980-81 (13-14) Coach Vince Angotti

@ Auburn	L, 63-87
Campbell	W. 69-61
UNC-Wilmington	
West Chester	
St. Mary's College	
@ Vermont	
Northeastern*	
Rider*	
Murray St	
@ Long Island	
@ Maine	
Cleveland St	
St. Francis, Pa	L, 69-76
@ Villanova	
@ Robert Morris	
@ Boston Univ	
George Mason	
U. of Baltimore	
James Madison	
Robert Morris	W, 78-59
Wisconsin-Green Bay	
@ U. of Baltimore	
@ Howard Univ	W, 84-61
@ American U	
St. Francis, N.Y	
Geo. Washington	W, 57-56
@ James Madison	
* Fairfield University Tourna	ment
PF: 1,889 (70.3) PA: 1,948 (
Captain: Joe Miller	·,
Suprairi. 000 Millor	


In 1990, the Tigers won the first of three straight East Coast Conference championships for Coach Terry Truax.

1981-82 (10-17) Coach Vince Angotti

	000
St. Mary's	
Campbell	
@ UNC-Wilmington	
@ Maryland	
Villanova	L, 55-85
Howard Univ	W, 70-66
@ Geo. Washington	L, 64-65
Maine	L, 66-72
@ St. Francis, Pa	L, 70-73
Robert Morris	W, 63-52
@ James Madison	L, 48-76
U. of Baltimore	W, 66-61
Long Island Univ	W, 106-89
@ Robert Morris	W, 61-53
@ U. of Baltimore	L, 51-52
Siena	
@ George Mason	
Vermont	
Loyola College	
Marist	L, 65-70
American U	L. 73-81
St. Francis, Pa	
@ Fairleigh-Dickinson	
@ St. Francis, N.Y	
@ Loyola College	
@ Wagner	
@ U. Of Baltimore *	
PF: 1.793 (66.4) PA: 1.853	
* ECAC Metro-South Tourn	
Captains: Tony Odrick, Ton	
Capcains: Tony OurICK, TON	горекле

1982-83 (7-21) Coach Vince Angotti

@ Geo. Washington	L, 77-80
Drexel *	
Campbell	W, 49-46
UNC-Wilmington	
@ American U.*	
@ Howard Univ	L, 71-83
@ Maryland	L, 56-66
@ Delaware	
@ Central Florida	L, 57-80
@ Rider *	L, 62-76
Bucknell	
@ LaSalle *	L, 78-79
Boston U	L, 77-82
James Madison	
@ Cleveland State	
U. of Baltimore	L, 72-78
@ Lehigh *	
Delaware *	W, 65-56
Monmouth	W, 76-59
@ Hofstra *	L, 71-86
Loyola College	W, 63-61
@ Bucknell *	L, 73-85
George Mason	L, 83-92
@ U. of Baltimore	L, 76-81
American U. *	L, 71-83
@ Loyola College	L, 84-92
@ Lafayette *	W, 71-68
@ Drexel **	L, 67-88
* East Coast Conference q	ames
** ECC Tournament	
PF: 1.931 (69.0) PA: 2.085	(74.5)
Captains: Mark Cooley, To	. ,





Coach Terry Truax 1983-1997

1983-84 (10-19) Coach Terry Truax

@ Virginia Tech	
UNC-Wilmington	
@ Campbell	L, 60-81
@ American U. *	L, 56-71
Howard	
Bucknell *	
@ N.C. State	
@ William & Mary	L, 45-63
@ Rider *	
Washington Col	
Lafayette *	
Drexel *	L, 57-69
@ Bucknell *	L, 48-63
Rider *	L, 63-71
Loyola College	L, 51-69
Lehigh *	
@ George Mason	L, 66-92
@ Delaware *	L, 56-57
@ Hofstra *	L, 61-69
American U. *	
@ James Madison	L, 39-53
@ Drexel *	L, 56-71
Delaware *	
Hofstra *	
@ Lehigh *	W, 61-52
@ Lafayette *	L, 61-77
Lehigh **	W, 62 - 60
Bucknell **	L, 42-64
* East Coast Conference g	ames
** ECC Tournament at Tows	
PF: 1,693 (58.4) PA: 1,952	(67.3)
Captains: Donald Jones, To	om Speicher
,	-1 -1 -1

Pat McKinley, '77 led the Tigers to a 27-3 record in 1977.

1984-85 (7-21) Coach Terry Truax

REALE

Frostburg St	W, 104-67
Loyola College	L, 73-81
@ South Carolina	L, 68 - 79
@ St. Francis, Pa	L, 86-90
@ Howard	L, 60-67
Shepherd College	W, 75-64
Geo. Washington	L, 50-53
Hofstra *	W, 86 - 78
@ Bucknell *	
@ Drexel *	L, 76-93
Lafayette *	L, 59-75
Lehigh *	W, 72-69
@ Dayton	
Delaware *	
@ American U	L, 69-85
Washington Col	L, 74-80
@ Rider *	L, 63-75
@ Hofstra *	L, 65-67
Bucknell *	
Drexel *	
Rider *	W, 78-77
@ Lafayette *	
@ Lehigh *	W, 64-62
Geo. Mason	
@ Maryland	
@ Delaware *	
@ Loyola College	(ot) L, 56-58
Bucknell **	(ot) L, 77-79
* East Coast Conference o	ames
** ECC Tournament at Tou	
PF: 1,880 (67.1) PA: 2,057	(73.5)
Captain: Glenn Dieter	
1985-86 (8-20)	

1985-86 (8-20) Coach Terry Truax

William & Mary	
@ Virginia #	
UNC-Wilmington #	
James Madison	
Howard Univ	L, 51-53
@ Maryland	L, 58-91
Loyola College	L, 87-98
@ Geo. Mason	L, 56-68
Bucknell *	. (ot) W, 84-74
@ Stetson	L, 60-61
@ Miami, Fla	L, 66-71
Rider *	W, 73-62
Lehigh *	L, 69 - 70
@ West Virginia	L, 62-76
@ Lafayette *	L, 61-70
@ Hofstra *	
Drexel *	L, 63-72
@ Delaware *	L, 53-57
St. Francis, Pa.	W, 107-84
Bucknell *	W, 81-64
@ Rider *	L, 49-66
@ Lehigh *	L, 54-71
Lafayette *	
American U	L, 66-80
Hofstra *	
@ Drexel *	
Delaware *	
Bucknell **	
# Virginia Tournament	

Virginia Tournament * East Coast Conference games * ECC Tournament at Towson PF: 1,829 (65.3) PA: 1,981 (70.8) Captains: Bill Leonard, Greg McClinton

TowsonTigers.com

Men's Basketball **Year-by-Year Records**

1986-87 (14-16) Coach Terry Truax at Can . .

East Coast Conference Runners-Up	
East Coast Conference Runners-Up Liberty W, 83-67 Winthrop W, 80-46 George Mason L, 45-48 Shepherd W, 93-74 © LMBC W, 59-52 © Loyola College W, 98-82 Southern Methodist # L, 56-79 Purdue # L, 58-94 Ramapo, NJ W, 98-70 @ Maryland L, 71-79 William & Mary L, 52-63 UMBC W, 37-66 © Delaware * W, 62-52 Bucknell * L, 67-74 @ Lehigh * L, 75-77 Lafayette * L, 48-66 Hofstra * W, 72-69 © Drewel * L, 51-54 Delaware * W, 72-61 © Drewel * L, 66-75 Rider * L, 83-78 Drewel * L, 81-94 Lehigh * L, 76-83 @ Lafayette * L, 81-94 Selafytte * L, 58-73 @ Hofstra * W, 78-61 @ Dayton L, 62-76	
Image: Constraint of the system L, 51-54 Delaware * U, 75-61 Image: Constraint of the system L, 66-75 Rider * U, 83-78 Drexel * L, 81-94 Lehigh * L, 76-83 Image: Constra * L, 76-83 Image: Constra * L, 76-83 Image: Constra * L, 74-87 Image: Constra * U, 83-79 Rider ** U, 80-79 Lafayette ** U, 70-66 Bucknell ** L, 74-86 # Dallas Morning-News Classic	
* East Coast Conference games ** ECC Tournament at Towson PF: 2,108 (70.3) PA: 2,131 (71.0) Captains: Bill Leonard, Roddy Kirk	

1987-88 (14-16) Coach Terry Truax

East Coast Conference Runners-Up

(a) Ulinthrop (b) (c) (
at Palestra, Philadelphia * East Coast Conference games ** ECC Tournament at Towson PF: 2,178 (72.6) PA: 2,188 (72.9) Captains: Marty Johnson, Michael Fink
Suprains. Waity SonnSon, Wichden Inn

1988-89 (19-10) Coach Terry Truax

- 2	seach leng haa	••
0	UMBC	
G	ettysburg	W, 115-70
6	Virginia	L, 79-87
6	Liberty	W, 81 - 67
N	avy	W, 74-69
6	Mt. St. Mary's	W, 79-70
u	Jest Va. Wesleyan	W, 105-78
	orth Carolina ##	
	N.C. State	
	Loyola \$	
	MBC \$	
	ider *	
	Drexel #	
U	Jilliam & Mary	W, 98-78
0	Lafayette *	L, 58-59
	elaware *	W, 88-74
В	ucknell *	L, 72-77
	Hofstra *	
	ehigh *	
	Rider *	
	rexel *	W, 106-72
L	afayette *	W, 99-66
0	Delaware * Bucknell *	L, /4-/6
(a		(ot) W, 93-83
L	oyola College	W, 104-69
	ofstra *	
	Lehigh *	
	ehigh **	
	afayette **	. (ot) L, 79-80
	at Palestra, Philadelphia	
	# at Hershey, Pa.	
	Baltimore Beltway	
	ournament at Loyola	
	East Coast Conference ga	
	ECC Tournament at Tows	
	F: 2,444 (84.3) PA: 2,174 (
C	aptains: John Bays, Steph	nen Dorsey

Scooter Alexander helped the Tigers beat St. John's in the 1993 Pre-Season NIT.

1989-90 (18-13) Coach Terry Truax

NCAA Tournament East Coast Conference Champi- ons NCAA Midwest Regionals
ons NCAA Miduest Regionals Baltimore Beltway Champions Howard
% NCAA Midwest Regionals at Texas PF: 2,479 (80.0) PA: 2,434 (78.5) Captains: Kennell Jones, Kurk Lee, Kelly Williamson

1990-91 (19-11) Coach Terry Truax

RACING

oodon icing indun
NCAA Tournament East Coast Conference Champions NCAA Midwest Regionals Baltimore Beltway Champions



1991-92 (17-13) **Coach Terry Truax**

East Coast Conference Champions
@ ColoradoL, 83-93
@ North Carolina L, 88-98
Lehigh
UMBC \$ L, 83-93
Mt. St. Mary's \$ L, 77-91
Washington Coll
@ Maryland L, 76-83
@ Southern MethodistL, 66-85
@ Howard L, 69-74
@ Youngstown State W, 67-52
@ TennesseeL, 70-77
@ George Mason L, 75-89
@ DelawareL, 69-90
@ Buffalo *
 Bucknell L, 72-85 Central Conn.* W, 93-54
@ Central Conn. *
Mt. St. Mary's W, 103-76
Brooklyn *
@ Loyola College
Hofstra *
Central Conn.*
@ Rider *
UMBC *
Buffalo *
@ Brooklyn *
@ Hofstra * L, 87-89
Rider * L, 78-79
Buffalo **
Rider **
Hofstra ** W, 69-61
\$ Baltimore Beltway Tournament at UMBC
* East Coast Conference games
** ECC Tournament at UMBC
PF: 2,501 (83.4) PA: 2,285 (76.2)
Captains: Devin Boyd, Chuck Lightening

1992-93 (18-9) **Coach Terry Truax**

Big South Conference

Regular Season Champions ala Colle

negular beason onam	piono
Loyola College	
@ SW Missouri	
Coppin St.	
@ Maryland	
Bridgeport #	
Connecticut #	
George Mason	
Delaware	L, 69-76
UNC-Asheville *	W, 85-64
Campbell *	W, 61-56
@ Coastal Carolina *	
@ Charleston Southern *	
Winthrop *	
Charleston Southern *	
@ Winthrop *	
@ Campbell *	
UMBC * Coastal Carolina *	
 Lehigh	
Radford *	
Liberty *	
@ UNC-Asheville *	III 75-60
@ Radford *	III 81-70
@ UMBC *	
Winthrop **	
# UConn Holiday Classic	

* Big South Conference games * Big South Conference games ** Big South Tournament at Charleston, S.C. Captains: Devin Boyd, Larry Brown, William Griffin, Craig Valentine

1993-94 (21-9) **Coach Terry Truax**

Pre-Season NIT	
Big South Conference Regular Season Champi	ions
St. John's, NY # Massachusetts # Connecticut % Loyola College Dayton Lehigh Coppin St Maryland (Balt. Arena) American U Radford * Coastal Carolina * Chas. Southern * UNC-Greensboro * Winthop * Radford * ibBcr y * Coastal Carolina * Coastal Carolina * UNC-Greensboro * Winthop * Coastal Carolina * Coastal Carolina * Coastal Carolina * UNC-Greensboro * WINC-Mathematical Provided Formation * Coastal Carolina * UNBC * UNC-Greensboro * UNC-Greensboro * UNC-Greensboro *	, W, 66-65 , L, 55-82 , 67-102 , 67-102 , 72-70 , 77-63 , 63-76 , 71-109 , 71-109 , 71-109 , 71-63 , 58-82 , 56-82 , 80-74 , 80-74 , 80-74 , 84-76 , 84-76 , 55-76 , 84-55 , 84-56 , 104-87 , 73-63 , 89-78 , 89-78 , 89-78 , 89-105 , 89-105 , 86-77 , 89-105 , 89-72 , 86-77 , 86-79 , 86-77 , 86-79 , 87-72 , 87-72
 Winthrop * UNC-Asheville * 	W, 82-68
UNC-Asheville ** Liberty **	W, 64-56
# Pre-Season NIT % HersheyPark Arena * Big South Conference gan * Big South Tournament at C PF: 2,205 (73.5) PF: 2,204 Captains: John James, Mat	harleston, S.C. (74.8)

1994-95 (12-15) **Coach Terry Truax**

bouon reng naan
@ Old DominionL, 75-93
@ Mt. St. Mary's W, 69-68
@ VirginiaL, 66-94
West Virginia #
Loyola College
@ MarylandL, 73-120
Delaware
Howard
Radford *L, 68-71
Liberty * L, 59-72 @ Coastal Carolina * L, 87-89
@ Coastal Carolina * L, 87-89
@ Chas. Southern *
@ UMBC * L, 77-78
UNC-Greensboro *
@ Winthrop * L, 93-97
@ UNC-Asheville * (ot) L, 79-84
Louisville
@ Radford * L, 62-76
@ Liberty *
Coastal Carolina * W. 92-69
Chas. Southern * L, 83-86
UMBC * L, 69-77
@ UNC-Greensboro * L, 61-77
Winthrop *
UNC-Asheville *
@ Tennessee L, 60-77
Chas. Southern ** L, 55-85
at Shepherdstown, W. Va.
* Big South Conference games
** Big South Tournament at Charleston, S.C.
PF: 2,010 (74.4) PA: 2,134 (79.0)

Captains: Jason Crump, Ralph Blalock

1995-96 (16-12) **Coach Terry Truax**

<u></u>	
Maryland (Balt. Arena)	L, 67-70
@ Navy	W, 74-60
@ Loyola College	
Pennsylvania	L, 61-67
@ Arizona	
Washington College	W, 105-86
@ James Madison	
@ Louisville	L, 72-96
@ New Hampshire *	
@ Maine *	L, 72-85
Northeastern *	
Boston University *	
@ Vermont *	
@ Hartford *	
Hofstra *	
Vermont *	
Hartford *	
@ Northeastern *	
@ Boston U. *	
@ Drexel *	
New Hampshire *	W, 79-70
Maine *	
Drexel *	
@ Hofstra *	
@ Delaware *	
Delaware *	
@ Delaware **	
Drexel **	L, 74-84
* AMERICA FAST names	

* AMERICA EAST games ** AMERICA EAST Tournament at Delaware PF: 2,102 (75.1) PA: 2,065 (73.8) Captains: Ralph Blalock, Scooter Alexander

1996-97 (9-19) Coach Terry Truax

Old Dominion	L, 82-84
Navy	
@ UMBC	W, 75-60
@ Maryland	L, 76-93
@ Pennsylvania	L, 74-80
Boston U. *	L, 63-81
Northeastern *	L, 74-77
Loyola College	W, 89-84
James Madison	L, 75-83
@ Delaware *	L, 63-104
@ Drexel *	
Vermont *	
Hartford *	
@ Maine *	
@ New Hampshire *	
Hofstra *	
@ Northeastern *	
@ Boston U. *	
@ Hofstra *	
Drexel *	
Ø Vermont *	
@ Hartford *	(ot) L, 78-81
New Hampshire *	W, 71-65
Maine *	
@ West Virginia	
Delaware *	W, 86-79
Northeastern **	W, 72-69
Drexel **	L, /5-/8
* AMERICA EAST games	

* HMEHIUH EHST games ** AMERICA EAST Tournament at Delaware PF: 2,085 (74.5) PA: 2,210 (78.9) Captains: Michael Keyes, Florian Schneider



Coach Mike Jaskulski 1997-2001

1997-98 (8-20) Coach Mike Jaskulski

Seden mine dae	
@ American University	W, 51-48
Michigan	L, 72-75
Morgan State	W, 62-48
Hofstra *	L, 56-64
Drexel *	L, 60-65
Delaware *	(ot) L, 63-68
@ Loyola	L, 71-73
@ James Madison	L, 62-76
Creighton	
@ South Carolina	L, 55-65
@ New Hampshire *	L, 56-64
@ Hofstra *	L, 60-64
Vermont *	L, 45-55
Hartford *	W, 75-68
Boston U	
Northeastern *	W, 63-52
@ Vermont *	
@ Hartford *	
vs. Maine * @ UNH	W, 81-57
@ Drexel *	
Maine *	
New Hampshire *	
@ Delaware *	(ot) L, 68-71
UMBC	
@ Boston U. *	
Ø Northeastern *	
vs. New Hampshire **	
vs. Delaware **	L, 60-80
* AMERICA EAST games	
** AMERICA EAST Tournam	ent at Delaware
PF: 1.784 (63.7) PA: 1.848	
Captain: Ralph Biggs	
, ,	

Tiger Men's Basketball History

Men's Basketball Year-by-Year Records

1998-99 (6-22) Coach Mike Jaskulski

@ Creighton	L, 48-93
Morgan State #	W, 69-65
Loyola #	L, 67 - 76
@ Michigan	L, 45-60
@ Louisville	L, 73-106
Hofstra *	L, 55-68
@ UMBC	L, 41-65
Lafayette	
American Univ	
Boston U. *	
Northeastern *	
@ Delaware *	
@ Hartford *	
@ Vermont *	
Drexel *	
New Hampshire *	
Maine *	
@ Hofstra *	
@ Boston U. *	,
@ Northeastern *	
Delaware *	
@ Drexel *	
Hartford *	
Vermont *	
@ New Hampshire *	
@ Maine *	
Boston U. **	
Delaware **	L, 63-83
# Battle of Baltimore	

Battle of Baltimore * AMERICA EAST games ** AMERICA EAST Tourn. at Delaware PF: 1,663 (59.4) PA: 1,937 (69.2) Captain: Raul de Pablo, Alfonso Hawes, Torin Ragin

1999-2000 (11-17) Coach Mike Jaskulski

Loyola #	
@ Coppin State #	
@ Morgan State	
Long Island	
@ Liberty	(ot) L, 74-82
@ Lafayette	W, 59-57
Hartford *	W, 72-58
UMBC	L, 56-64
@ Michigan	L, 84-98
@ New Hampshire *	W, 73-66
@ Maine *	L, 80-89
Drexel *	(ot) L, 61-64
Hofstra *	L, 70-84
@ Northeastern *	W, 60-56
Boston University *	(ot) W, 54-52
Vermont *	
@ Delaware *	
Maine *	
New Hampshire *	
@ Hofstra *	
@ Drexel *	
Northeastern*	'
Boston University *	
Delaware *	
James Madison	
@ Hartford *	
@ Vermont *	
Delaware **	

Battle of Baltimore * AMERICA EAST games ** AMERICA EAST Tournament at Delaware PF: 1,901 (67.9) PA: 1,937 (69.2) Captains: Raul dePablo, Torin Ragin

2000-01 (12-17) Coach Mike Jaskulski

UUACIT MINE UASP	IUISHI
@ UMBC # Morgan State #	
@ Villanova	
Maryland Eastern Shore	
Loyola College	
@ Long Island	
Maine *	
New Hampshire *	
@ Delaware State	
Liberty	
@ Drexel *	'
@ Michigan	
@ Hofstra *	
@ Vermont *	
@ Hartford *	
Boston University *	W, 66-63
Northeastern *	
Delaware *	
@ Maine *	
@ New Hampshire *	
Hofstra *	
Drexel *	
Boston University *	
@ Northeastern *	
@ Delaware *	L, 63-77
Hartford *	
Vermont *	L, 72-77
Hartford **	W, 65-62
Delaware **	L, 51-66
# Battle of Baltimore	
* AMERICA EAST games	
** AMERICA EAST Tourname	nt at Delaware
PF: 1997 (68.9) PA: 2,089	(72.0)
Captains: Brian Barber, Sa	m Sutton





Coach Michael Hunt 2001-2004 **2001-02 (11-18)**

Coach Michael Hunt

oodoff Milonaol Ha	
Coppin State #	
UMBC #	
@ Georgetown	
@ LSU	L, 46-83
Rider	. W, 60 - 58
@ Virginia Commonwealth *	L, 68-91
Morgan State	W, 67-62
@ UMES	L, 78-93
Howard (MCI Center)	L, 57-77
@ UMBC	
@ UNC-Wilmington *	L, 37-76
Delaware State	. W, 64 - 57
@ George Mason *	
Drexel *	. W, 68-62
Old Dominion *	L, 53-66
George Mason *	L, 52-64
@ Delaware *	
@ James Madison *	
UNC-Wilmington *	
Hofstra *	
@ William & Mary *	
@ Old Dominion *	. W, 67-55
William & Mary *	
Delaware *	
Virginia Commonwealth *	
James Madison *	
@ Drexel *	
@ Hofstra *	W, 61-60
Hofstra **	L, 52-72
# Battle of Baltimore	
* CAA games	
** CAA Tournament in Richmor	nd
PF: 1,694 (58.4) PA: 1,983 (68	
Captains: Kerry Augustus, Mi	

Lewis Waller was a captain of the Tigers' 1990-91 East Coast Conference championship team.

' Sam Sutton

2002-03 (4-24) Coach Michael Hunt

UMBC #	
Morgan State #	
@ Georgetown (MCI Center)	L, 52-81
@ Rider	L, 56-68
Maryland E. Shore	. W, 65-40
Norfolk State	. W, 53-50
@ Morgan State	L, 59-62
George Washington	
@ Virginia Tech	
@ Old Dominion *	
@ William & Mary *	
James Madison *	
George Mason *	
Hofstra *	
@ Drexel *	
@ UNC Wilmington *	
@ Delaware *	L, 60 - 74
Va. Commonwealth *	L, 47-82
@ George Mason *	
Ø Virginia Commuealth *	
Drexel *	
William & Mary *	
Old Dominion *	
@ James Madison *	
UNC Wilmington *	
@ Hofstra *	
Delaware *	L, 69 - 74
James Madison **	L, 61-72
# Battle of Baltimore	
* CAA games	
** CAA Tournament in Richmon	nd
PF: 1,694 (58.4) PA: 1,983 (68	3.4)

2003-04 (8-21) Coach Michael Hunt

Cousil Internation	•
Coppin State #	. W, 57-54
UMBC #	
@ Loyola	W, 66-62
@ Georgia	L, 51-81
@ Norfolk State	. L, 50-54
@ George Washington	L, 57-76
ИМВС	. L, 56-64
Virginia Tech	L, 67-74
@ Maryland Eastern Shore	
@ George Mason *	
@ Hofstra *	
Delaware *	
William & Mary *	
@ James Madison *	
UNC Wilmington *	
Drexel *	1 82-88
Old Dominion *	
@ Virginia Commonwealth *	
Old Dominion *	1 62-88
George Mason *	
@ Delaware *L,	
@ UNC Wilmington *	
Virginia Commonwealth *	
@ William & Mary *	
@ Drexel *	
Hofstra *	L 61-67
James Madison *	L, 01-07
William & Mary **	. W, 74-04
Virginia Commonwealth **	
0	. L, UU-U/
# Battle of Baltimore	
* CAA games	
** CAA Tournament in Richmon	d
PF: 1,772 (61.1) PA: 2,015 (69.5)	
Captain: Lawrence Hamm	

ConsonTigers.com

Records

Тошьо



Coach Pat Kennedy 2004-Present

2004-05 (5-24) Coach Pat Kennedy

@ Ohio St. (Guardians Cl.) L, 53-74
vs. Morgan (Guardians Cl.) . (ot) W, 71-69
Norfolk State W, 69-58
@ Morgan State L, 51-54
College of Charleston L, 58-78
@ George Mason * L, 61-79
@ UMBC L, 61-63
American Univ L, 64-75
@ Virginia Mllitary Inst
@ George Washington L, 69-85
Lehigh L, 61-64
Delaware * W, 86-66
Virginia Commonwealth*L, 58-70
Old Dominion *L, 56-65
@ UNC Wilmington * L, 59-77
James Madison *
@ Drexel * L, 55-76
@ William & Mary * L, 65-83
Hofstra * L, 64-84
UNC Wilmington * L, 57-61
@ Old Dominion *L, 59-70
@ Virginia Commonwealth * L, 61-84
George Mason * L, 57-62
@ Delaware *L, 55-65
@ Hofstra *L, 59-68
@ James Madison * L, 58-68
William & Mary **L, 50-57
Drexel * L, 60-66
vs. Delaware ** L, 56-76
* CAA games
** CAA Tournament in Dichmond

** CAA Tournament in Richmond PF: 1,803 (62.2) PA: 2,035 (70.2) Captain: Lawrence Hamm



2005-06 (12-16) Coach Pat Kennedy

Loyola	L. 67-80
ИМВС	
Morgan State	W, 71-66
@ Norfolk State	
William & Mary *	W, 76-45
Ø Northeastern *	L, 67-89
@ American U	L, 70-74
VIRGINIA MILITARY INST	
Syracuse (Wilkes-Barre)	
@ Lehigh	W, 69-66
@ College of Charleston	W, 86-75
Old Dominion *	
@ James Madison *	
Hofstra *	
@ Delaware *	
@ UNC Wilmington *	
Georgia State *	
@ Drexel *	L, 61-69
@ Hofstra *	
Delaware *	
@ Virginia Commonwealth *	
Drexel *	
James Madison *	
@ George Mason *	
Virginia Commonwealth *	
@ Georgia State *	
Northeastern *	
Georgia State **	L, 64-72
* CAA games	
** CAA Tournament in Richmo	ond

PF: 1,952 (69.7) PA: 2,099 (75.0) Captain: Lawrence Hamm

> Cantrell Fletcher averaged 9.5 points and 3.1 assists per game in 2004-05.

Lawrence Hamm, 'O6 was a 4-year starter for the Tigers.

All-Time Roster

н
Aaron, Sid 1938-39
Aaronson, Phil
Abraham, Dennard 2005-06
Alexander, Scooter 1991-94, 95-96
Allen, Brian 1999-2003
Allen, Dave
Anatasi, Rob 1958-61
Anderson, Josh 1993-97
Appel, Tom 1969-70
Arnold, Fred 1956-57, 1959-61
August, Herb 1950-51
Augustus, Kerry 1998-2002
Austerlitz, Denny 1936-38
Ayers, Jerry 1967-68

0

В	
Bader, William	1927-28
Banks, Kemp	1984-85
Barb, Kenny	
Barber, Brian	. 1997-2001
Barlow, Joseph	1927-29
Barnes, Ken	1961-62
Basey, Adrian	
Baugh, Herbert	1968-70
Bays, John	
Beers, Edward	
Berg, J. Smith	
Berlin, Herman	
Biggs, Ralph	
Binder, Bill	
Blakesly, Art	
Blalock, Ralph	
Blanks, Keon	
Blue, Chuck	
Blum, Sidney	
Bohrer, Abraham	
Bond, Korb	
Boniface, Casper	
Bonner, David	
Boyd, Devin	
Boyle, Marc	
Bradshaw, Bruce	
Brilliant, Oscar	
Britton, Pat	
Brooks, Paul	
Brose, Irwin	
Brown, Rick	
Brown, Gary Brown, Larry	
Brown, Joe	
Brown, Jeff	
Bruce, James	
Bull, Carl	
Bunsavage, Steffan	
Burger, Amon	
Burgess, Bob	
Burroughs, Eugene	
Byer, Henry	
Byers, Dave	1967-69
Byrd, Ricky	

0	
Caldwell, Tom	1990-94
Callahan, Tom	
Campbell, Matt	1990-94
Casey, Tim	1964-66
Cason, Damon	1995-00
Chernack, Sidney	
Chilcoat, Charles	
Clay, Francis	1974-76
Clayman, Yale	1931-32
Coard, Curley	1972-73
Cohen, Sid	1929-31
Cohen, Louis	1937-39
Cohen, Sol	1937-39
Colburn, Bob	1951-52
Colclough, Mike	1985-90
Cole, Mel	1934-36
Coleman, Terry	1965-66
Coleman, Art	1976-77
Coleman, Richard	1940-41
Coleman, Rocky	. 2005-06
Comeaux, Chris	
Cooley, Mark	1979-83
Cooper, Everett	1987-88
Corbill, Steve	
Corbin, Lee	
Cox, Robert	
Cox, Luther	1937-40
Creslak, Clayton	1961-63
Crippen, Myron	1997-79
Crossin, Tim	. 2005-06
Crump, Jason	1993-95
Curland, Bob	1936-37
Curley, Tom	1964-65
D Daleu Macco	
 Daley, Macco	1964-66
<u> </u>	

C

Daley, Macco	1964-66
Davalli, Josh	1998-00
Davidson, David	1929-31
Deerr, Richie	1976-79
Dellinger, Matt	1995-96
Dempsey, Tom	1979-80
Denaburg, Jerry	1928-30
dePablo, Raul	1996-00
Dickens, Roger	1976-78
Dieter, Glenn	1981-85
Dixon, Tony	2001-05
Dorn, Frank	
Dorsey, Stephen	1987-89
Dotson, Calvin	2001-03
Dougherty, Ronald	1962-64
Downs, Jack	1950-53
Dublin, Lafayette	2004-06
Dugan, Raymond	
Duhan, Duke	
Dukes, Michael	
Durrant, Gary	1994-95
Durry, John	1925-26
Dzambo, Ron	1967-69

Е

Earl, Derrick	1995-97
Eastham, Dick	1967-69
Eden, Dave	1956-59
Edwards, Mark	1989-90
Elliott, Dan	1958-61
Ellis, Mike	1974-75
Evans, Butch	1984-85

F

F	
Fabiszak, Russ	1962-65
Feldman, Skip	1956-60
Feldman, Steve	1970-73
Fields, Victor	1977-78
Fink, Michael	1984-88
Fischer, John	1928-30
Fletcher, Cantrell	2004-05
Flook, Howard	1927-28
Fofana, Mohammed	2000-02
Foley, Jim	1952-53
Foster, Al	1951-52
Fowble, Franklin	1928-29
Fowlkes, Charlie	1972-73
France, Menaris	1921-22
Friesland, Max	1953-54
Furlinsky, Ed	1971-72

G

Galaway, Ed	1950-51
Galperin, Harold	1928-29
Gamse, David 1946-4	17, 1953-55
Garber, Jack	1954-56
Gardner, Carroll	1923-24
Gaver, Willard	1941-42
Gemmill, Charley	1964-66
Gentry, Leonard	1927-28
Gerruti, Edward	1931-32
Gettier, Don	1976-78
Gettier, Charles	1965-66
Gilchrist, Jamaal	2002-04
Gill, Dave	1967-68
Glibas, Frank	1947-48
Goldberg, Samuel	1928-29

Goldstein, Edward 1928-30 Goldwin, Richard...... 1946-47 Goodman, Tamir 2000-01 Gordon, Eliezar 1983-85 Gordon, Lenny...... 1973-75 Gordon, Doc 1936-39 Gorham, Kenny 1982-86 Gorman, Milliard..... 1921-23 Goudy, George..... 1958-59 Greenwell, Toby 1959-62 Griffin, William 1989-93 Grumberg, Eran 1983-85

н Hackey, George 1969-71 Hackman, John 1941-42 Haggerty, Joseph 1930-32 Hairston, Ernest...... 1996-98 Halstead, Harry..... 1948-49 Hammond, Alvey..... 1923-24 Harman, Wayne 1956-57 Harp, DaVonn...... 1996-98 Harris, Lee 1997-98 Harris, Joe 1931-32 Harron, Jack 1952-53 Harsh, John..... 1967-68 Hart, Ryan 1950-51 Hartman, Fran 1961-62 Hawes, Alphonso 1997-99 Hawkins, Richard...... 1963-64 Hendricks, Dereck 1981-83 Henry, Wendell 1981-82

0 Tiger Men's Basketball History

B

Jamaal Gilcrest was a two year starter for the Tigers after transferring from Texas A&M

Contraction Tigers.com

<u>Recu</u>

Herbert, Tom	1970-71
Hess, David	1940-41
Hibbert, Hakeem	2005-06
Hicks, Greg	
Hinman, Skip	
Hittleman, John	1925-26
Hogarth, Jim	1964-67
Holtz, Shaun	. 1998-2001
Hoover, Dion	1958-59
Horn, Willie	1980-81
Hottes, Jim	
Hubbard, Jim	1969-71
Huff, Lyman	1928-29
Huff, Parley	1928-29
Hummelfork, Jack	1929-30
Hunt, Bucky	1956-58
Hyle, Tim	
-	

Т

Insinga, Frank	1962-66
Ireton, John	1946-47

1982-83
2003-06
1990-92
1990-94
1930-32
1969-70
1971-73
1951-52
1973-76
1984-85
1980-82
1974-78
1986-88
1957-58
1981-84



Jones, Ed	1967-70
Jones, Gus	1973-75
Jones, Kennell	1988-90
Jones, Lloyd	1978-79
Jones, Tommy	1985-88
Jordan, Greg	1975-77

К

<u> </u>	
Karwacki, Paul	1954-55
Kauffman, Mark	1985-86
Kay, Tom	1982-83
Kearney, Eric	1986-87
Kenah, Peter	1994-98
Kennedy, Phil	1954-56
Kennedy, Mike	1953-57
Keyes, Michael	1993-97
Kimmett, George	1947-51
King, Dave	1956-59
Kinling, Fred	1970-71
Kipe, Ed	1968-70
Kirby, James	1921-23
Kirk, Roddy	1983-87
Klein, Mike	1966-67
Krabbe, Bob	1950-51
Krueger, Archie	1940-42

.

L	
Lamb, Melvin	1972-73
Land, Mel	1969-73
Lane, Bob	1950-51
Lastner, Frank	1952-54
Lawler, Charles	. 1976-79, 80-81
Lawless, Ted	1927-28
Lee, Kurk	1988-90
Lee, Dick	
Leitch, Dick	
Leonard, Billy	1983-87
Leslie, Donald	1979-83
Lester, Lionel	
Levin, Sol	
Lexer, Ryan	
Lichtfuss, Henry	
Lightening, Chuck	
Lipsitz, Morton	
Little, Baynard	
Liverman, Joe	1977-79
Livingston, Reese	
Locke, Burton	
Logan, Ken	1997-98
Lotocki, Chuck	1972-73
Lyles, Mike	
Lynn, Tom	
Lynn, Dennis	1966-67

Μ Maczis, Bill 1951-52, 54-56 Mak 1000 00

Manoney, IIm	1968-69
Mahoney, Bill	. 1925-26
Manley, Ray	1971-73
Manning, Patrick	. 1990-94

Derrick Goode, '05 was the first seven-footer to play for the Tigers.

Manns, Mike	
Martin, Lee	
Martin, Dwayne	
Masemore, Jerry	
Mason, Andrew	
Matthews, Brian	. 1974-78
Mauro, Pete	1998-99
Maxwell, Bryce	. 1921-22
McAuliffe, Tom	1954-58
McCartney, Jake . 2002-0)3, 04-05
McClinton, Greg 1981-8	32, 83-86
McGainey, Leo	. 1980-81
McKinley, Pat	
McSweeney, Cilk 20	02-2003
Meehling, Oscar	. 1931-32
Merritt, Brian	
Meyers, Walt	1971-74
Miller, Bill	. 1950-51
Miller, Isaac	. 1925-26
Miller, Jim	. 1958-61
Miller, Joe	. 1979-81
Miller, Mike	. 1961-62
Miller, Sam	. 1936-38
Miller, Samuel	. 1946-48
Mines, Bill	. 1941-42
Mitchell, Michael	. 1978-79
Mohler, Gary	
Monk, Ben	1971-72
Montgomery, Terrance	. 1986-87
Moody, Quintin	1992-96
Morgan, Orson	1988-89
Morin, Michael 1985-8	36, 88-90
Mudd, Dave	. 1951-52
Muldrow, Walt	1971-72
Muldrow, Ed	. 1987-89
Mullen, Gary	. 1984-85
Murphy, Mike	. 1961-62
Murphy, Greg	
Myers, Cliff	
Myles, Paul	
м	
Ν	

Neal, Gary	.2005-06
Newton, Jim	1964-67
Newton, Derrick	1996-98
Nicodemus, Jesse	1931-32
Nollert, Bill	1951-52
Norris, Rodney	1975-77
Norris, Dick	1967-69
Ω	

0'Brien, Pete 1947-48 0'Brien, Robert 1963-64 Odrick, Tony 1980-82

_

P	
Page, Rica	1981-85
Parker, Mike	1967-69
Pater, Bob	1969-70
Patrick, Al	1961-63
Pearce, Robert	1921-22
Pease, Jonathan	2003-06



Roddy Kirk, '87 was a three-year starter for the Tigers.

Peregoy, Austin	1928-30
Petkunas, Andrius	
Petrovick, Nick	1946-47
Phillips, Dave	1961-62
Piersanti, Ralph	
Pinheiro, Burt	1969-71
Plack, Holden	
Pleet, Jerome	1941-42
Possinger, Dave	1965-67
Powell, Woody	
Prassima, August	1946-48
Pratt, Marc	2005-06
Pulse, Richard	1941-42
Purdie, Larry	
Purnell, Dwayne	

R

Raboin, Sean	2004-06
Ragin, Torin	1998-00
Rankin, Carroll	1927-29
Rathbone, Iven	1951-52
Ray, Myron	1990-92
Reaves, Justin	. 2001-2003
Redman, Tom	1962-64
Reider, Russell	1951-52
Rhenstrom, Charles	1949-50
Rhinehart, Bob	1949-50
Rhodes, Jay	1968-71
Rice, Charles	1952-53
Richardson, Lee	1968-69
Riley, Bob	1964-68
Ritter, Howard	1946-50

TowsonTigers.com

All-Time Roster

Roberts, Dan	1968-69
Robinson, DeRon	1993-96
Rogers, Hobart	1967-68
Rogers, Bob	1963-64
Rosenbaum, Julius	1941-42
Roussey, Mark	1979-81
Rubeling, Al	1931-32
Russell, Harry	1938-40

S	
Saltzman, Mike	1930-32
Sandusky, Gerry	
Sapp, Pressley	1941-42
Scaggs, Dave	1968-69
Schell, Mike	1969-71
Schilling, Jack	
Schilling, Edward	
Schlonen, Issac	
Schneider, Florian	
Schwergarth, Ed	1952-54
Scott, Barry	
Seaman, John	
Seidman, Milton	
Sharp, Savia	
Sharpe, Michael	
Shaub, Mike	
Sherman, Bucky	
Shin, Mike	
Shock, John	
Sigler, Lloyd	
Silbert, Keel	
Silverthorne, Bill	
Simmons, Joseph	
Sitton, Bob	
Smith, Barry	
Smith, Charles	1967-68

 Iger Men's Basket ball History
 Basket ball History

 Iger Men's Pasket ball History
 Basket ball History

Contraction Tigers.com

Smith, Gerald	1946-47
Smith, Jerry	1962-66
Smith, William	1979-80
Smutny, Andy	1953-55
Snyder, Ted	
Sokolowski, Sam	
Spalevic, Marian	
Speer, George	
Speicher, Tom	
Spellman, Oswald	1941-42
Spitnas, Jim	
St. Martin, Art	
Stack, Dick	1959-60
Stallings, Dick	1961-62
Staymates, Jim	
Staymates, Archie	
Steckler, Snicks	
Sterling, Tom	1967-69
Stewart, Stan	
Stottlemyer, Howard	1937-41
Stroh, Warren	1946-50
Sudler, Bill	1977-79
Sussman, Bill	1937-39
Sutton, Sam	2000-02

Т	
Tannahill, Ray	1973-76
Tayman, Joe	1953-55
Terry, Christopher	1962-66
Thomas, Owen	1923-24
Thomas, Stevie	1992-96
Thompson, Eric	1978-79
Thompson, Quintin	1940-42
Tischer, Joe	1956-57
Tolson, Jerry	1988-89
Trupp, Myer	1930-32
Tubbs, Winstonn	2003-06
Tucker, Lloyd	1976-80
Turner, Warren	1952-53

V

Valentine, Craig	1989-93
Van Horn, Bob	1950-51
Van Dyke, Trippe	1962-63
Van Dyke, Roger	1962-64
Vann, Kevin	1977-78
Vavrina, Vernon	1929-31
Venetoulis, Ted	1953-55
Vincent, Lou	1980-82

ພ

Walker, Les	
Walker, Teddy	1973-74
Waller, Lewis	
Ward, Fred	1927-28
Ware, Bob	. 1971-72, 73-74
Warner, Stephen	
Warren, Jeff	1978-79

Brian Allen, '05 was a member of the CAA's All-Defensive Team in 2004.

Y	
Yaffe, Paul	1929-31
Yealy, Ralph	1928-29
Yingling, David	1952-56
Young, Curtis	1974-76
Young, Andy	1966-67
7	

••

	_
Zacharko, Daniel	8
Zenou, Guy 1998-9	9

Thanks to former Tiger basketball players Bill Maczis, '54 and David Yingling, '56 for their assistance in compiling this list.

Head Coaches

Touchton, Maurice	1921-25
Callowhill, Harold	1925-27
Minnegan, Donald	1927-48
Clark, William	1948-50
Killian, Earl	1950-63
Sachs, Ross	1963-66
Angotti, Vince	1978, 79-83
Raudabaugh, Mike	1978-79
Тгиах, Terry	1983-97
Jaskulski, Mike	. 1997-2001
Hunt, Michael	2001-2004
Kennedy, Pat	2004-06

Assistant Coaches

Allen, Julius	. 1999-2001
Angotti, Vince	1965-66
Baker, Steve	1989-93
Brick, Victor	1978-79
Burrows, Bill	1987-88
Cleary, Bill	2002-2003
Dantley, Adrian	1993-96
Degele, Jack	1974-75



HACULU C

Dennis, Pat	1981-82
Dull, Jay	1997-2001
Eck, Jay	2004-06
Field, Charlie	
Franklin, Lamont	2003-04
Gaertner, Bill	
Ginsburg, Adam	1999-2001
Gordy, Len	1983-85
Hall, Ed	1985-87
Henderson, Roy	
Hunt, Michael	
Jay, Joey	1973-75
Lamb. Mike	
Laur, Chuck	1975-76
Lee, Randy	1997-99
Leonard, Bill	1993-95
Lockhart, Lenny	1979-80
Longabardi, Mike	
Meil, Jim	1982-97, 2006
Miss, Steve	
Morris, Shaun	2005-06
Norris, Rob	
Norris, Rod	1984-85
Patterson, Bob	1985-86
Peterson, Dan	1983-84
Powell, Woody	1969-74
Presley, Dino	
Quartlebaum, Fred	1996-97
Raudabaugh, Mike	
Robertson, Doug	1979-83
Searl, Dan	
Senderoff, Rob	
Sheals, Tony	1997-99
Skeeters, Eric	
Strege, Luke	2003-04
Sutton, Gary	
Tannahill, Ray	
Walters, Adrian	
Winfield, Brian	1995-96

100-Point Games

100 Point Games by Towson

vs. Buffalo	122-58	1991-92
vs. Gettysburg		1988-89
vs. Millersville	114-98	1969-70
vs. Salisbury State		1976-77
vs. UMBC	113-103	1991-92
vs. Western Maryland	110-94	1967-68
vs. St.Thomas Aquinas	110-89	1976-77
vs. George Mason	110-72	1976-77
vs. Rider	110-92	1988-89
vs. St. Mary's	109-73	1975-76
vs. Salisbury State	109-89	1972-73
vs. Shepherd	108-88	1968-69
vs. York College	108-75	1972-73
vs. St. Francis, Pa	107-84	1985-86
vs. Albany, Ga	106-89	1977-78
vs. Long Island Univ	106-89	1981-82
vs. Drexel	106-72	1988-89
vs. Washington College	105-86	1995-96
vs. West Va. Wesleyan	105-78	1988-89
vs. Loyola	104-69	1988-89
vs. Susquehanna	104-102	1968-69
vs. Shepherd	104-110	1968-69
vs. Frostburg State	104-67	1984-85
vs. Drexel	104-95	1989-90
vs. Western Maryland		1965-66
vs. Washington College		1969-70
vs. St. Leo's	103-63	1971-72
vs. Mt. St. Mary's	103-76	1991-92
vs. Gallaudet	102-75	1967-68
vs. Winston-Salem	102-83	1976-77
vs. Gettysburg	102-66	1989-90
vs. Rider	102-74	1989-90
vs. Salisbury State	101-41	1959-60
vs. Gallaudet	101-59	1968-69
vs. Wheeling College		1973-74
vs. Salisbury State	101-97	1973-74
vs. CW Post	101-72	1976-77
vs. Lehigh		1988-89
vs. UMBC		1989-90
vs. Florida Tech	100-62	1971-72

Towson's last 100 point game was on December 16, 1995 at home against Washington College when the Tigers won by a 105-86 margin ... In the 1988-89 season, the Tigers cracked the 100-point barrier six times ... In 1992, the Tigers set the school record for points scored when they beat Buffalo by 122-58 in the quarter-finals of the East Coast Conference Tournament at UMBC Field House.

Opponent's 100 Point Games vs. Towson

Maryland	73-120	1994-95
Mt. St. Mary's	59-115	1965-66
Oklahoma	73-115	1992-93
American	69-110	1959-60
Loyola	80-110	1959-60
Western Maryland	90-110	1964-65
Shepherd	104-110	1968-69
Bluefield	94-110	1978-79
Maryland	71-109	1993-94
William & Mary	51-107	1958-59
Washington College	76-107	1963-64
American		1972-73
Louisville	73-106	1998-99
Randolph-Macon	79-106	1973-74
Mt. St. Mary's	61-105	1968-69
Tennessee State	58-105	1979-80
Coastal Carolina	89-105	1993-94
Syracuse	75-105	1989-90
Delaware	63-104	1996-97
Old Dominion	63-104	1966-67
Mt. St. Mary's	76-104	1967-68
UMBC	113-103	1991-92
Old Dominion	71-103	1965-66
Susquehanna	104-102	1968-69
North Carolina	74-102	1988-89
Navy	88-102	1989-90
Connecticut	67-102	1993-94
Drexel		1996-97
Virginia Commonwealth .		2003-04
West Virginia		1996-97
Univ. Of Baltimore	96-100	1976-77

The last opponent to score 100 points on the Tigers was Virginia Commonwealth in a 101-76 victory over the Tigers in Richmond on January 28, 2004 ... With 120 points in one game, Maryland set the record for most points scored against the Tigers when the Terrapins beat Towson by 120-73 at Cole Field House in 1994.

> Lewis Waller was a valuable sixth man for Towson on both of the Tigers' NCAA tournament teams



11

Tiger Men's Basketball History

1990 NCAA Tournament

Since joining the NCAA Division I ranks in 1979-80, the Tigers have made two trips to the "Big Dance," participating in the NCAA Tournament two years in a row.

As East Coast Conference champions, Coach **Terry Truax** and the Tigers qualified for the NCAA Tournament in 1990 and 1991, facing nationally-ranked teams on each occassion. During both seasons, the Tigers won the conference championship in the Towson Center before a large crowd and a national audience on ESPN. In 1990, the Tigers beat Lehigh before a crowd of 4,435 in the Towson Center. In 1991, the Tigers earned their NCAA berth with a win over Rider College before a crowd of 3,425.


On March 14, 1990, the Tigers played number one-ranked Oklahoma at the Erwin Center at the University of Texas. Towson entered the game as a decided underdog to the Sooners, who were 27-4, the top seed in the regional and had a NCAA-leading 101.3 scoring average.

However, the Tigers represented themselves well in their first NCAA Tournament game. Rallying from a 14-point halftime deficit, they cut the lead to two points several times in the final six minutes before the Sooners held on for the win. In his final college game, *Kurk Lee* scored 30 points against the Sooners. Lee, the 13th-leading scorer in Division I, averaged 26.0 points and was the ECC Player of the Year as well as the ECC tourney MVP.

The Tigers' performance impressed Oklahoma's colorful coach, *Billy Tubbs*. After the 77-68 OU victory, he said "they outhustled us, they outfought us, and we were lucky to hang on. Late in the game, I was confused as to who was the number one seed. I thought they had it backward."

The 1990 Tigers were led by Lee, who captained the team along with *Kennell Jones* and *Kelly Williamson.* Jones, who had 11 points and 10 rebounds in the loss to Oklahoma, was the ECC Scholar-Athlete for basketball and averaged 8.7 points with a team high 6.8 rebounds. Williamson averaged 10.9 points while 6-8 Mike Morin averaged 4.0 points.

Sophomore guard *Devin Boyd* was the team's second-leading scorer with an 11.7 average while averaging 2.9 assists and 1.9 steals. Off the bench, sophomore forward



Kurk Lee scored 30 points against Oklahoma in the NCAA Tournament.

Chuck Lightening averaged 8.5 points with a .502 field goal percentage and junior guard *Lewis Waller* was a very valuable "sixth man," averaging 7.1 points.

1989-90 Tigers

Front Row: Assistant Coach Steve Baker, Craig Valentine, Mike Colclough, Kelly Williamson, Kurk Lee, Kennell Jones, Mike Morin, Lewis Waller, Athletics Trainer Terry O'Brien. Back Row: Assistant Coach Jim Meil, Manager Ira Malkin, Assistant Coach Michael Hunt, Mark Edwards, Chuck Lightening, Larry Brown, Scott Heidler, William Griffin, Devin Boyd, Head Coach Terry Truax, Assistant Coach Darrell Bruce, Manager Chris Beal.



1991 NCAA Tournament

Despite the loss of four senior starters, the Tigers returned to the NCAA Tournament in 1991. For the second year in a row, the Tigers won the ECC regular season championship as well as the tournament crown in the Towson Center.

While a trio of seniors led the 1990 Tigers to the NCAA's, it was a trio of juniors that sparked the return trip. *Devin Boyd,* the only returning starter from the first NCAA Tournament team, led Towson and the ECC with a 20.7 scoring average. He was the league's Player of the Year and was named to the ECC Championship all-tournament team for the second straight year. Chuck Lightening was the team's second-leading scorer with a 16.1 average and led the Tigers with 6.3 rebounds. He joined Boyd on the All-ECC first team. Terrance Jacobs, a junior guard who transferred in from Allegany Junior College, earned all-tourney honors and provided outstanding defense while averaging 15.9 points. Coach Terry Truax, the ECC Coach of the Year, also received strong efforts from a pair of freshmen, Matt Campbell and John James. They were each named to the ECC All-Rookie team.

For the second year in a row, the Tigers found themselves matched up with a national power in the NCAA Tournament.

Sent to the Midwest regionals for the second straight year, the Tigers went up against Big Ten Conference champion Ohio State. The Buckeyes were ranked second in the nation behind Nevada-Las Vegas and were led by *Jim Jackson*, a future NBA all-star. On top of that, the game was played in Dayton, Ohio.

But for the second year in a row, the Tigers made an excellent accounting of themselves. The Buckeyes led most of the way, but were hard-pressed to pull out a 97-86 victory. Ohio State led by 45-37 at halftime and opened up a 64-46 lead with 12:36 remaining. But Lightening, who was the high scorer for the game with 26 points, led a 24-11 run that trimmed the Buckeyes' lead to 75-70 with five minutes remaining. However, the Tiger comeback fell short when Boyd fouled out after scoring 17 points in just 21 minutes due to foul trouble. Lightening was named as the CBS-TV Player of the Game while Jacobs chipped in with 22 points.



Chuck Lightening scored 26 points against Ohio State in the NCAA Tourney.

Despite the loss, the Tigers impressed Jackson. He said, "They could have given up when they were down but they really stuck with it. I have a lot of respect for the way they played us and attacked us offensively."

1990-91 Tigers

Front Row: Manager Chris Beal, William Griffin, Andrew Mason, Craig Valentine, Devin Boyd, Lewis Waller, Chuck Lightening, Terrance Jacobs, Myron Ray, Mike Manns, Manager Ira Malkin. Back Row: Assistant Coach Jim Meil, Assistant Coach Michael Hunt, Patrick Manning, Tom Caldwell, John James, Scott Heidler, Larry Brown, Matt Campbell, Head Coach Terry Truax, Assistant Coach Steve Baker, Trainer Gary Horsmon, Manager Brian Winfield.



ConsonTigers.com

Tigers in Division I

This is the 28th season for Towson University as a member of the ranks of NCAA Division I.

Since becoming a Division I program, the Towson basketball team has enjoyed much success that includes seven winning seasons against challenging schedules, five national television appearances, three conference championships, three regular season league titles, two NCAA Tournament bids, a Pre-Season NIT win and some other dramatic moments.

During that time, the Tigers have been affiliated with five different conferences. Three different players were conference players of the year. One of those players went on to compete in the National Basketball Association.

The Tigers have hosted four ESPN telecasts from the Towson Center. They appeared in the first game ever broadcast on ESPN2.

Along the way, the Tigers have thrived in the role as an underdog, and even come out on top once in a while, i.e. wins over St. John's in the Pre-Season NIT, Louisville in the Towson Center and West Virginia. They've fallen short too as they did against top-ranked Oklahoma in the 1990 NCAA Tournament, Syracuse, North Carolina, Virginia, Maryland and Michigan before a record crowd in the Towson Center.

After several seasons at the top of Division II basketball, the Tigers made their Division I debut on December 1, 1979 against American University. Vince Angotti, the winningest coach in Towson history, returned from a sabbatical leave to lead the Tigers. Towson lost its Division I debut to American, 66-63.

In the second season, there was more improvement. Led by Tony Odrick, the Tigers posted a 13-14 record.

After the Tigers' first season in the East Coast Conference, Angotti announced his retirement from coaching. with a 16 year 231-178 career record.

Terry Truax succeeded Angotti as the head coach and set about establishing the Tigers in the ECC. Although Towson struggled to a 10-19 record in his first season, freshman guard Bill Leonard brought hope for the future as he was named ECC Rookie of the Year. Leonard would go on to score 1,469 points in his career and earn all-conference honors twice.

Progress came slowly in Truax's first three

years as head coach. However, in 1986-87, the addition of Marty Johnson, a transfer from the University of Richmond, helped Towson post its best Division I record with a 14-16 mark. The Tigers, who finished sixth in the ECC, came up just short of their first trip to the NCAA Tournament as they beat Rider and Lafayette in the conference tourney. However, Bucknell beat Towson in the championship game.

In 1987-88, Johnson was honored as the ECC Defensive Player of the Year while averaging 17.6 points and 5.0 assists per game. He also led the Tigers to their second straight appearance in the ECC Championship Game. Before a near-sellout crowd and a national audience on ESPN, the Tigers dropped an 84-78 decision to Lehigh as they finished as ECC runners-up for the second year in a row.

The 1988-89 season was pivotal for the Towson basketball program. The addition of transfers Kurk Lee, Kennell Jones and Kelly Williamson, all Baltimore area high school stars who came home, plus freshman guard Devin Boyd enabled Towson to post its first winning season at the Division I level. TU went 19-10 and finished second in the ECC. but an overtime loss to Lafayette in the ECC semi-finals ended it abruptly. Lee was honored as the ECC Player of the Year after leading the conference in scoring with a 25.4 average. Boyd was the ECC Rookie of the Year and Truax was Coach of the Year.

In 1989-90, Towson won its first ECC championship earning its first NCAA Tournament trip. Led by Lee, a repeat selection as ECC Player of the Year, the Tigers rolled through the ECC Tournament, beating Rider, Delaware and Lehigh by a total of 38 points. Lee was the tournament MVP, scoring 83 points in the tournament. Making its first appearance in the NCAA Tournament, Towson was paired with top-ranked Oklahoma. Led by Lee's 30-points, the Tigers gave the Sooners all they could handle before falling 77-68.

The Tigers won their second straight ECC title in 1990-91 led by ECC Player of the Year Devin Boyd and first team All-ECC Chuck Lightening. Towson dropped a 97-86 verdict to Big Ten champion Ohio State despite a 29point performance from Lightening, the CBS-TV Player of the Game.

With the breakup of the ECC, the 1991-92 season found the Tigers in the Big South

Close Calls

March 17, 1990 -Oklahoma 77, Towson 68 (NCAA Midwest Regionals):

Paired with number one-ranked Oklahoma in the first round of the NCAA Midwest Regionals, the Tigers gave the Sooners all they could handle before falling in the final minute. Playing his last game for the Tigers, Kurk Lee turned in a dazzling performance as he scored a game high 30 points with seven rebounds. Senior Kennell Jones, the 1990 ECC's Scholar Athlete of the Year for men's basketball, had a "double double" for the Tigers with 11 points and 10 rebounds. The Tigers trailed by just 70-68 with a minute to go before the Sooners put the game away at the foul line.

Conference. Towson rolled through the regular season and won the regular season title with a 14-2 Big South record as Boyd and sophomore Terrance Alexander were named first team all-conference. However, the Tigers' 18-9 season ended with a shocking loss to eighth-seeded Winthrop in the Big South quarter-finals. Boyd ended his career as Towson's scoring leader with 2,000 points.

Towson further enhanced its improving national image in November of 1993 when the Tigers pulled off a stunning 66-65 upset win at St. John's in the Pre-Season NIT. Towson ended St. John's streak of 23 straight wins in Alumni Hall and its 62-game Alumni Hall winning streak against non-Big East teams. The win earned Towson a trip to the University of Massachusetts for a guarterfinal game against the Minutemen. The game was the first basketball game to be broadcast on the new ESPN2 network. Towson went on to win its second straight Big South regular season title and post only the third 20-win season in school history. But a semifinal loss to Liberty in the Big South Tournament ended that year at 21-9.

In their final Big South season, the Tigers struggled to a 12-15 finish, ending a streak of six straight winning seasons. It was a strange season with wins over West Virginia and Louisville among the dozen victories. The highlight was the 81-69 win over the Cardinals, one of the biggest upsets during the college basketball season.

Towson entered the North Atlantic Conference in 1995-96, posting a 16-12 record that included an 11-7 league mark, good for a third place tie. The Tigers reached the semifinals of the NAC Tournament before losing to Drexel. The NAC became America East

ConsonTigers.com

November 24, 1997 -Michigan 75, Towson 72:

Before a Towson Center record crowd of 5,086 and a regional television audience on WMAR-TV, the Tigers nearly pulled off an upset of the Wolverines. The game marked the Towson Center debut of Coach Mike Jaskulski. In a game which saw 18 ties and eight lead changes, Michigan trailed most of the way before pulling out the win. The Tigers set a school record by making 13 of 25 three-point field goal tries as Raul dePablo led the way with six three-pointers in an 18point effort.

prior the 1996-97 season, Truax's last as the Tiger head coach. Towson had its worst season in 11 years with a 9-19 record.

The 1997-98 season was the first for coach Mike Jaskulski, who debuted with a 51-48 come-from-behind win at American University. Two nights later, Towson battled Michigan to the wire before dropping a 75-72 decision.

In 2001, Towson took another step up in terms of conference affiliation with its move to the Colonial Athletic Association, ending a six-year relationship with America East. The Tigers moved to the new league with long-time rivals Delaware, Drexel and Hofstra.

In May, 2004, the Tigers hired veteran Coach Pat Kennedy to lead them to success in the CAA. Coach Kennedy came to Towson as an experienced Division I coach with more than 400 victories on his resume.

In 24 seasons as a Division I head coach, he worked the sidelines at Iona College, Florida State University, DePaul University and the University of Montana. He led Iona, Florida State and DePaul to the NCAA Tournament.

In their first two seasons under the direction of Coach Kennedy, the Tigers have added some impressive victories to their list, including a 94-91 win over Hofstra and a 59-57 victory over Virginia Commonwealth last season. The Tigers also won four consecutive road games in their second season under his direction.

In fact, the Tigers posted their best record in nearly ten years in Kennedy's second season as coach. The Towson Athletic Media Relations Office has compiled a list of what it considers the 10 most exciting, hard fought and notably significant wins.

Kurk Lee was the MVP of the ECC Tournament in 1990.

1 - March 6, 1990 -Towson 73, Lehigh 60 (ECC Championship Game):

HGFNU

Led by a 22-point effort from Tournament MVP Kurk Lee, the Tigers earned their first NCAA Division I bid by winning the East Coast Conference championship in the Towson Center before a crowd of 4,435 and a nationwide audience on ESPN. The Tigers led most of the way but a three-point play by Lee with 3:40 left gave Towson a 60-51 lead which it never lost.

2 - November 18, 1993 -Towson 66, St. John's 65 (Pre-Season NIT):

Scooter Alexander scored a team high 18 points and Matt Campbell hit a clutch free throw with 35 seconds left as the Tigers stunned St. John's at Alumni Hall. The Tiger win ended St. John's 23-game Alumni Hall win streak as well as its 62-game home win streak against non-Big East teams. In a close game in which neither team ever led by more than six points, the Tigers built a 65-60 lead with 2:44 remaining before St. John's tied the contest at 65, setting the stage for Campbell's go-ahead free throw. Towson stopped St. John's twice in the final 30 seconds to hang on for the win. Stevie Thomas added 10 points for the Tigers. Ralph Blalock had 12 points.

3 - January 30, 1995 -Towson 81, Louisville 69:

Ralph Blalock scored a game high 26 points and the Tigers shot 59 per cent in the second half as they stunned former national champion Louisville before a crowd of 4,281 in the Towson Center. The Tigers overcame an early 27-16 deficit to shock the Cardinals with a second half comeback. Towson took its first lead of the game at 60-59 with 7:32 remaining and never looked back. Over the last ten minutes, the Tigers outscored Louisville 32-14 and hit 14 of their last 16 free throws. DeRon Robinson added 20 points off the bench for the Tigers while Quintin Moody's nine points included two three-point baskets in the last seven minutes.

Contraction Tigers.com

Tigers in Division I

4 - March 5, 1991 -Towson 69, Rider 63 (ECC Championship Game):

Led by a 17-point effort from junior Devin Boyd, the Tigers rallied for a win over Rider to earn their second straight trip to the NCAA Tournament. Boyd's three-point play with 1:06 left in the game gave Towson a 62-61 lead it never lost. A steal and breakaway slam dunk by Chuck Lightening gave Towson a 64-61 lead with 45 seconds remaining. The Tigers to protect their lead by hitting free throws down the stretch. Playing before a crowd of more than 3,300 and national TV audience on ESPN, the Tigers won their ECC championship in a row.

5 - December 5, 1994 -Towson 81, West Virginia 78:

The game was billed as "Gale Catlett Night" as the West Virginia coach "hosted" Towson at Shepherd College However. Ralph Blalock turned it into his night as he scored 20 points and hit a game-winning 30-foot shot at the buzzer. Blalock hit two three-pointers in the last 24 seconds as Towson rallied for the win against the previously undefeated Mountaineers. West Virginia came close to settling the issue early, grabbing a 35-18 lead late in the first half. However, Towson chipped away and took its first lead when Blalock's first three-pointer made it 78-76 with 24 seconds left. WVU tied the game with seven seconds left, setting the stage for Blalock's game-winner. Freshman Ralph Biggs also had a hand in the win, scoring 16 points on 6for-7 shooting from the floor

6 - January 31, 1980 -Towson 88, Richmond 83:

The Tigers pulled off their first Division I road win in the Robins Center. Freshman guard Donald Leslie scored a game high 30 points on 12-for-15 shooting from the floor. It was the best game of his career. Another freshman, forward Michael Sharpe, added 25 points and three steals. Towson used a 56-point second half to pull out the win.

7 - March 9, 1992 -Towson 69, Hofstra 63 (ECC Championship Game):

Overcoming a quick 9-0 deficit, the Tigers made their ECC finale memorable by winning the championship for the third year in a row. The 2nd-seeded Tigers outscored the top-seeded Dutchmen by 31-14 over the last 15 minutes of the first half to take control. After Hofstra closed to within 54-51 in the final six minutes, Towson responded with a 6-0 run to restore its nine-point lead as Chuck Lightening scored all six points. Lightening had a game high 22 points while Terrance Jacobs scored 19 points in his final college game. Freshman Scooter Alexander was named as the tournament MVP as Towson became the first team in ECC history to win three straight titles.

8 - March 2, 1996 -Towson 85, Delaware 78 (AMERICA EAST Tournament):

In their first AMERICA EAST Tournament game, the Tigers stunned host Delaware with a come-from-behind win in the Bob Carpenter Center. In a game that featured nine ties and 11 lead changes, the Tigers avenged two regular season losses to the Blue Hens. Towson used a 14-3 run late in the second half to break away from a 63-63 tie and take a 77-66 edge with 4:54 left. Senior Stevie Thomas and junior Michael Keyes led the Tigers with 17 points each.

9 - December 29, 1987 -Towson 58, Jacksonville 51:

Marty Johnson had eight points, seven assists and six steals as he outdueled future NBA star Dee Brown and led the Tigers to a win in the Jacksonville Coliseum. Towson forced 20 turnovers while committing just five en route to the win. Michael Fink led the Tigers with 14 points while Tommy Jones came off the bench to score ten points.

10 - January 2, 2006 -Towson 86, Col. of Charleston 75:

HAFNPU

Just one game removed from ending a 14game road losing streak, the Tigers stunned the College of Charleston by handing the Cougars a through 86-75 loss at Kresse Arena. The loss was only the Cougars' sixth loss at home in their last 46 games. Charleston came into the game with 18 wins in its last 19 home games. In his fourth game as a Tiger, Gary Neal exploded for 30 points, including 20 points after halftime. The Tigers, who trailed by seven points in the first half, were tied at 35-35 at halftime. All five Tiger starters scored in double figures as Tim Crossin scored 15 points while Lawrence Hamm had 14 points and eight rebounds. Dennard Abraham also scored 14 points as the Tigers shot 53.3 per cent from the floor.



Towson Tigers from A-Z

A is for Angotti.

Vince Angotti is the winningest coach in Towson basketball history. The Tigers' coach from 1966 to 1983, he had a career record of 231-177 and was twice honored as the NCAA regional Coach of the Year. From 1971 to 1978, he led the Tigers to seven consecutive winning seasons.

B is for Boyd.

A four-year starter at guard, Devin Boyd finished his career as TU's all-time leading scorer with 2,000 points. Two-time first team allconference he was the 1991 ECC Player of the Year. He is also TU's career assist leader.

C is for Chuck Lightening.

First team All-ECC as a junior and senior, Chuck scored 1,305 points in his career. He was a key member of the NCAA Tournament teams in 1990 and 1991 and was the CBS Player of the Game after scoring 29 points against Ohio State.

D is for Dantley.

Adrian Dantley, one of the top players in NBA history and a former All-American at Notre Dame, served as an assistant coach at Towson from 1993 to 1996. He scored 23,177 points in a 16-year professional career with seven teams. He spent seven seasons with the Utah Jazz. The NBA Rookie of the Year in 1977, he was the ninth-leading scorer in league history when he retired. He is currently an assistant coach with the Denver Nuggets.

E is for East Coast Conference.

The Tigers' home from 1983 to 1992. TU hosted the ECC Tournament eight years in a row. The Tigers also became the only team in ECC history to win three straight ECC titles in 1990, 1991 and 1992. The ECC folded in 1994.

F is for Fink.

Michael Fink was a cocaptain of the 1987-88 Tigers who finished the season as East Coast Conference runners-up. A solid outside shooter, he finished his career with 1,029 points, 20th on Towson's all-time scoring list.

> Terrance Jacobs, '92 was the East Coast Conference Player of the Year in 1992

G is for George "Bucky" Kimmett.

H G FAPU

George "Bucky" Kimmett was the first player in Towson history to score more than 1,000 points in his college career. A Baltimore native who started for four years, he scored a total of 1,529 points in his career, a 15.8 average. As a senior, he averaged 18.6 points per game, setting a school record. He went on to become an outstanding high school coach in the Baltimore area for 31 years. He compiled a 333-313 record at Poly High School, including the 1995 state championship.

<u>H is for Hamm.</u>

A four-year starter at forward, Lawrence Hamm led the Tigers in rebounding all four years he played at Towson. The fourthleading rebounder in school history, Lawrence was a four-year team captain who finished his career with 1,318 points and 788 rebounds. He was named third team All-Colonial Athletic Association as a senior when he was the CAA's second-leading rebounder with a 9.2 average. He was also second in the CAA with a .574 field goal percentage in his senior season. As a freshman, he was named to the Colonial Athletic Association's All-Rookie team. In his career, he played in 114 games and started 109 of them.

l is for Isaac.

There have been two players in Towson basketball history named Isaac. Isaac Miller played for Towson during the 1925-26 season. Isaac Schlonen was a member of the basketball team from 1940 to 1942.

J is for Jacobs.

Terrance Jacobs was the 1992 East Coast Conference Player of the Year. "T.J." helped the Tigers win back-to-back ECC championships and led the ECC in scoring. He scored 1,170 points in just two seasons as a Tiger and went on to enjoy a successful playing career in Europe.

K is for Kennedy

Coach Pat Kennedy is in his third year as Towson's head coach. Coach Kennedy brought to Towson 24 seasons of NCAA Division I head coaching experience. He has won 433 games as head coach, including 202 wins at Florida State.

Contraction Tigers.com

L is for Lee.

The Tigers' first Division I All-American, Kurk Lee was the ECC Player of the Year in 1989 and 1990. He averaged 25.4 points per game as a junior and 26.0 points as a senior. After spending one year with the New Jersey Nets in the NBA, Kurk went on to enjoy a fine playing career in Finland.

M is for McKinley.

Pat McKinley was a four-year starter for the Tigers from 1973 to 1977. A first team Division II All-American in 1977 and a three-time pick as first team All-Mason-Dixon Conference, he finished his career as Towson's all-time leading scorer (1,832 points) and rebounder (1,421 rebounds). He was an eighth round draft pick by the Washington Bullets in the 1977 NBA draft.

N is for Neal.

Gary Neal joined the Tiger basketball program in December of 2005 and made a tremendous impact in only 17 games.

0 is for Oklahoma and Ohio St.

Oklahoma and Ohio State were the Tigers' first round opponents in their back-to-back NCAA Division I Tournament appearances in 1990 and 1991.

P is for Pre-Season NIT.

The Tigers made their only appearance in the Pre-Season NIT in 1993 and pulled off a major upset, beating St. John's in Alumni Hall.

Q is for Q.D. Thompson.

Q.D. Thompson was one of the Tigers' top players from 1939 to 1942. A member of the Towson Athletic Hall of Fame, he also played baseball and soccer for the Tigers. He was inducted into the Hall of Fame in 1968.

R is for Ralph.

Ralph Blalock and Ralph Biggs were both 1,000-point scorers in their careers. Ralph Blalock was a three-year starter who finished his career with 1,498 points. Ralph Biggs finished his career with 1,387 points. Both Ralphs went on to enjoy successful basketball playing careers in Europe.



S is for Sandusky.

Gerry Sandusky played one year of basketball for the Tigers. He is currently the sports director at WBAL-TV (Channel 11) in Baltimore, a position he has held for 15 years. He is also handling the play-by-play for Towson games broadcast on WBAL-Radio this year.

T is for Truax.

Terry Truax was the coach from 1983 to 1997. In 14 seasons, he compiled a record of 202-203. He coached the Tigers to NCAA Tournament appearances in 1990 and 1991. He was the ECC Coach of the Year in 1989 and 1991 and the Big South Conference Coach of the Year award in 1992 and 1993. "Coach T" was inducted into the Towson Athletic Hall of Fame in October.

U is for Underdog.

Through the years, the Tigers have thrived in the role of underdog. In 1990 and 1991, the Tigers nearly pulled off major upsets in the first round of the NCAA Tournament. In 1993, Towson scored a major upset in the first round of the Pre-Season NIT with a 66-65 win at St. John's. In 1995, Towson shocked national power Louisville, 81-69.

V is for Valentine.

Craig Valentine, a guard who was one of the Tiger co-captains in 1993. An excellent student, Craig was named to the Verizon Academic All-America District 2 team twice.

W is for Witherspoon.

Larry Witherspoon, who finished his career with 1,546 points, was the first Towson basketball player drafted by an NBA team. A Baltimore native, he played for the Tigers from 1971 to 1974. He still holds the Towson single game scoring record with 51 points in one game. A two-time All-Mason-Dixon Conference first team selection, he was tenth round draft pick by the Philadelphia 76ers in 1974.

X is for eXplosive.


The 1976-77 Tigers were the most explosive team in school history. En route to a 27-3 record, they averaged 86.3 points per game while setting a school record with 2,590 points scored. In 1976-77, the Tigers scored more than 100 points in a game five times.

Y is for Yingling.

David Yingling, a member of the Towson Athletic Hall of Fame, was a four-year standout at guard for the Tigers. He was a member of the basketball team from 1952 to 1956.

Z is for Zacharko.

Daniel Zacharko was a member of the Tiger basketball team who played from 1946 to 1948.



2005-06 Player Statistics

Overall

Record: CAA: Non-Conf	erence	:	12-16 8-10 (71 4-6	th)		Hom	ne: 7-6 ne: 5-4 ne: 2-2		Aω	ay: 5- ay: 3- ay: 2-	6		eutra eutra							
Player	GP-GS	Min/Av.	FG-FGA	Pct	3FG-FGA	Pct	FT-FTA	Pct	Off	Def	Tot	Avg.	PF	FO	A	то	Blk	Stl	Pts	Avg
Neal	17-14	600/35.3	138-310	.445	62-153	.405	106-132	.803	12	54	66	3.9	48	0	49	60	З	30	444	26.1
Hamm	28-27	947/33.8	167-291	.574	8-25	.320	94-123	.764	96	160	256	9.1	83	1	49	52	29	25	436	15.6
Abraham	28-27	878/31.4	136-303	.449	21-71	.296	42-84	.500	35	140	175	6.3	85	5	30	42	13	12	335	12.0
Crossin	28-28	955/34.1	75-208	.361	53-152	.349	45-55	.818	6	75	81	2.9	63	1	139	73	2	52	248	8.9
Coleman	27-18	755/28.0	56-146	.384	15-48	.313	38-67	.567	25	68	93	3.4	62	2	103	77	4	26	165	6.1
Pratt	28-21	542/19.4	44-118	.373	17-51	.333	13-17	.765	25	48	73	2.6	41	0	23	46	4	15	118	4.2
Tubbs	28-2	422/15.1	46-87	.529	1-3	.333	21-37	.568	46	61	107	3.8	52	1	12	31	13	10	114	4.1
Raboin	15-0	215/14.3	19-44	.432	4-18	.222	10-12	.833	15	20	35	2.3	22	2	10	14	1	6	52	3.5
Jackson	22-3	188/8.5	11-41	.268	4-21	.190	3-6	.500	6	16	22	1.0	25	0	13	13	1	12	29	1.3
Dublin	8-0	50/6.3	3-12	.250	0-0	.000	3-4	.750	2	З	5	0.6	З	0	2	З	1	0	9	1.1
Plack	8-0	27/3.4	1-4	.250	0-0	.000	0-0	.000	1	1	2	0.3	4	0	1	1	0	1	2	0.3
Barb	5-0	17/3.4	0-1	.000	0-1	.000	0-0	.000	0	2	2	0.4	1	0	1	5	0	0	0	0.0
Hibbert	3-0	4/1.3	0-0	.000	0-0	.000	0-0	.000	0	0	0	0.0	0	0	0	0	0	0	0	0.0
Team									33	38	71	2.5	1			4				
Tigers	28	5600	696-1565	.445	185-543	.341	375-537	.698	302	686	988	35.3	490	12	432	421	71	189	1952	69.7
Opponents	28	5600	734-1712	.429	237-704	.337	394-576	.684	380	653	1033	36.9	495	-	448	361	109	236	2099	75.0

Review

SCORE BY PERIODS:	lst	2nd	OT	Total
Tigers	927	1025	-	1952
Opponents	983	1116	-	2099
DEADBALL REBOUNDS:	Off	Def		Total
Tigers	75	10		85
Opponents	80	5		85

Colonial Athletic Association

Player	GP-GS	Min/Av.	FG-FGA	Pct	3FG-FGA	Pct	FT-FTA	Pct	Off	Def	Tot	Avg.	PF	FO	A	то	Blk	Stl	Pts	Avg
Neal	12-11	440/36.7	100-230	.435	48-115	.417	90-109	.826	7	38	45	3.8	30	0	28	38	1	23	338	28.2
Hamm	18-17	604/33.6	108-194	.557	5-19	.263	58-73	.795	66	103	169	9.4	49	0	28	34	18	16	279	15.5
Abraham	18-17	576/32.0	90-201	.448	16-51	.314	28-52	.538	24	90	114	6.3	53	4	12	26	7	8	224	12.4
Crossin	18-18	620/34.4	47-126	.373	32-91	.352	31-38	.816	З	55	58	3.2	35	0	101	44	0	33	157	8.7
Coleman	17-12	496/29.2	35-94	.372	8-27	.296	22-40	.550	18	48	66	3.9	42	2	71	42	1	14	100	5.9
Raboin	7-0	102/14.6	12-25	.480	2-9	.222	8-8	1.000	10	8	18	2.6	17	2	2	7	1	З	34	4.9
Tubbs	18-2	296/16.4	33-59	.559	1-2	.500	14-26	.538	31	40	71	3.9	36	1	8	17	7	6	81	4.5
Pratt	18-11	313/17.4	20-62	.323	7-28	.250	7-11	.636	16	29	45	2.5	28	0	12	22	2	9	54	3.0
Dublin	5-0	37/7.4	2-10	.200	0-0	.000	3-4	.750	2	З	5	1.0	1	0	1	2	0	0	7	1.4
Jackson	14-2	97/6.9	4-22	.182	2-11	.182	0-0	.000	2	9	11	0.8	15	0	5	7	1	6	10	0.7
Plack	4-0	9/2.3	1-2	.500	0-0	.000	0-0	.000	1	1	2	0.5	2	0	1	0	0	0	2	0.5
Barb	3-0	7/2.3	0-0	.000	0-0	.000	0-0	.000	0	1	1	0.3	0	0	0	2	0	0	0	0.0
Hibbert	2-0	3/1.5	0-0	.000	0-0	.000	0-0	.000	0	0	0	0.0	0	0	0	0	0	0	0	0.0
Team									18	20	38	2.1	1			З				
Tigers	18		452-1025	.441	121-353	.343	261-361	.723	198	445	643	35.7	309	9	269	244	38	118	1286	71.4
Opponents	18		474-1105	.429	161-465	.346	258-369	.699	240	426	666	37.0	326	-	284	219	74	134	1367	75.9

SCORE BY PERIODS:	lst	2nd	Total	DEADBALL REBOUNDS:	OFF	DEF	TOTAL
Towson	619	667	1286	Towson	48	5	53
Opponents	641	726	1367	Opponents	52	1	53

2005-06 Game by Game Statistics

Player Points-Rebounds-Assists

Opponent	P	RATT	JACK	SON C	ROSSIN	I HAN	ім с	oleman	NEAL	BARB	ABF	RAHAN	I TUBE	IS H	IIBBERT	RABO	IN	PLAC	к DU	BLIN
LOYOLA	2	2-3-1	3-0)-0	8-1-4	24-9	-4	16-3-5	DNP	DNP	14	1-6-3	0-2-	1	DNP	0-1-1		DNP) [INP
UMBC	8	3-4-3	0-3	8-2	8-1-4	16-9	-3	4-7-6	DNP	DNP	13	-10-3	4-5-	כ	DNP	7-3-2	2	0-0-0	0 C	INP
MORGAN		7-3-0	3-1		12-1-6	14-11		9-2-1	DNP	DNP		6-9-4	8-7-0		DNP	2-3-1		DNP		INP
at Norfolk		3-2-1	3-4		12-3-3	7-8-		7-5-3	DNP	0-1-1		-3-0	4-2-		DNP	7-4-C		0-0-1		-0-1
M&M		2-6-1	5-2		19-6-7	29-8		2-2-9	DNP	0-1-0		1-5-1	6-4-		0-0-0	9-2-0		0-0-1		-1-0
at N'eastern		3-4-1	0-1		15-4-2	15-8		DNP	DNP	0-0-0		5-2-1	4-1-1		DNP	9-5-2		DNP		-3-1
at AU		8-2-0	10-3		4-3-6	20-7		6-2-2	DNP	DNP		2-8-3	0-0-		DNP	0-1-0		DNP)NP
VMI vs Syracuse)-3-0 5-0-1	DN 0-0		14-1-3 6-3-4	21-12 8-3-		4-1-4 3-1-3	28-5-8 19-7-3	DNP 0-0-0		7-3-1 -3-0	2-3-1 4-4-1		DNP 0-0-0	2-3-4 0-2-0		0-0-l 0-0-l)NP -0-0
at Lehigh		5-2-2	0-0		8-6-4	11-6		13-3-1	19-4-4	DNP		-6-2	6-2-1		DNP	0-2-0		DNP		-0-0
at Charleston)-5-2	0-0		15-2-1	14-8		0-0-2	30-4-4	DNP		4-5-1	3-9-		DNP	DNP		DNP)NP
ODU		2-2-2	0-0		6-2-3	9-11-		12-4-4	25-2-2	DNP		-10-1	4-9-		DNP	DNP		DNP		-1-0
at JMU)-0-0	0-0		7-0-4	29-10		8-4-7	40-4-3	DNP		1-5-1	4-1-0		DNP	DNP		DNP)NP
HOFSTRA)-0-0	0-1		10-6-10	22-7		8-9-5	34-4-4	DNP		5-4-1	5-7-0		DNP	0-0-0		0-0-1		NP
at Delaware		7-0-0	DN		5-5-9	19-6		9-5-5	27-4-3	DNP		1-8-0	8-2-1		DNP	DNP		DNP		NP
at UNCW	C)-3-0	2-0	1-0	10-1-1	6-4-	0	2-7-2	10-4-2	0-0-0	8	3-2-1	8-5-	כ	0-0-0	DNP		0-1-1	I 0-	-0-0
GEO. STATE	Э	3-4-3	0-0)-0	6-4-7	16-20	D -1	3-5-0	26-3-4	DNP	11	-4-2	1-1-C)	DNP	DNP		DNP) [NP
at Drexel	7	7-5-0	DN	IP	9-6-9	2-13	-0	0-2-1	31-6-2	DNP)-3-0	2-4-	1	DNP	DNP		DNP		NP
at Hofstra		2-3-1	0-3		1-1-3	15-11		4-3-2	36-2-0	DNP		7-9-1	5-1-		DNP	DNP		DNP		INP
DELAWARE		D-1-0	0-0		13-5-8	15-7		7-2-5	19-4-2	DNP		-6-0	6-6-		DNP	DNP		DNP		NP
at VCU		1-3-0	0-0		1-1-4	14-5		3-4-3	36-3-1	DNP		3-7-0	4-5-		DNP	DNP		DNP		NP
DREXEL		7-2-1	DN		4-3-11	19-12		5-2-1	33-5-3 21-4-2	DNP		-5-0	6-9-		DNP	DNP		2-1-0)NP
JMU at GMU		5-2-0)-4-1	DN 0-3		4-1-3 18-4-2	18-12 6-6-		4-0-7 8-3-2	21-4-2 DNP	DNP DNP		3-4-3 7-11-0	3-3-1 0-2-1		DNP DNP	DNP 4-5-0		DNP DNP)NP)NP
VCU		3-4-1	0-0		13-1-8	6-10		8-3-2 3-4-6	DNP	DNP		7-7-0	3-2-1		DNP	4-0-0		DNP)NP
at Geo. State		3-1-1	0-1		11-6-2	14-9		20-5-8	DNP	DNP		-11-0	8-3-		DNP	6-2-0		DNP)NP
N'EASTERN		3-1-0	3-0		5-2-8	25-10		2-5-4	DNP	DNP		3-11-0	4-6-		DNP	2-3-0		DNP		-0-0
vs Geo. State		5-4-1	DN		4-2-3	22-14		3-3-5	10-1-2	DNP		3-8-1	2-2-1		DNP	DNP		DNP)NP
_																				
Team																				
Opponent	Date				A Pct3					Off	Def	Tot	Avg	PF	A		lk	Stl	Pts	Avg
LOYOLA	11/19/05	67-80	L	26-55	i .473	5-16	.313	10-21	.476	12	16	28	28.0	20	19	17 2	2	6	67	67.0
LOYOLA UMBC	11/19/05 11/22/05	67-80 60-55	L W	26-55 25-52	.473 .481	5-16 4-14	.313 .286	10-21 6-11	.476 .545	12 8	16 35	28 43	28.0 35.5	20 14	19 23	17 2 19 9	2 5	6 7	67 60	67.0 63.5
Loyola UMBC Morgan	11/19/05 11/22/05 11/28/05	67-80 60-55 71-66	L W W	26-55 25-52 25-52	i .473 .481 .481	5-16 4-14 3-11	.313 .286 .273	10-21 6-11 18-23	.476 .545 .783	12 8 14	16 35 25	28 43 39	28.0 35.5 36.7	20 14 15	19 23 14	17 2 19 5 19	2 5 1	6 7 9	67 60 71	67.0 63.5 66.0
LOYOLA UMBC MORGAN @ Norfolk	11/19/05 11/22/05 11/28/05 11/30/05	67-80 60-55 71-66 49-78	L W W L	26-55 25-52 25-52 17-51	i .473 .481 .481 .333	5-16 4-14 3-11 7-24	.313 .286 .273 .292	10-21 6-11 18-23 8-15	.476 .545 .783 .533	12 8 14 12	16 35 25 25	28 43 39 37	28.0 35.5 36.7 36.8	20 14 15 20	19 23 14 10	17 2 19 5 19 31	2 5 1 1	6 7 9 7	67 60 71 49	67.0 63.5 66.0 61.8
LOYOLA UMBC MORGAN @ Norfolk WM & MARY	11/19/05 11/22/05 11/28/05 11/30/05 12/7/05	67-80 60-55 71-66 49-78 76-45	L W U L W	26-55 25-52 25-52 17-51 31-64	.473 .481 .481 .333 .484	5-16 4-14 3-11 7-24 7-19	.313 .286 .273 .292 .368	10-21 6-11 18-23 8-15 7-7	.476 .545 .783 .533 1.000	12 8 14 12 13	16 35 25 25 27	28 43 39 37 40	28.0 35.5 36.7 36.8 37.4	20 14 15 20 24	19 23 14 10 22	17 2 19 9 19 31 18	2 5 1 1 1	6 7 9 7 19	67 60 71 49 76	67.0 63.5 66.0 61.8 64.6
LOYOLA UMBC MORGAN @ Norfolk WM & MARY @ N'eastern	11/19/05 11/22/05 11/28/05 11/30/05 12/7/05 12/7/05	67-80 60-55 71-66 49-78 76-45 67-89	L W L W L	26-55 25-52 25-52 17-51 31-64 24-61	.473 .481 .481 .333 .484 .393	5-16 4-14 3-11 7-24 7-19 7-18	.313 .286 .273 .292 .368 .389	10-21 6-11 18-23 8-15 7-7 12-14	.476 .545 .783 .533 1.000 .857	12 8 14 12 13 13	16 35 25 25 27 19	28 43 39 37 40 32	28.0 35.5 36.7 36.8 37.4 36.5	20 14 15 20 24 17	19 23 14 10 22 12	17 2 19 9 31 18 20 3	2 5 1 1 1 3	6 7 9 7 19 12	67 60 71 49 76 67	67.0 63.5 66.0 61.8 64.6 65.0
LOYOLA UMBC MORGAN @ Norfolk WM & MARY @ N'eastern @ AU	11/19/05 11/22/05 11/28/05 11/30/05 12/7/05 12/7/05 12/10/05	67-80 60-55 71-66 49-78 76-45 67-89 70-74	L W L U L L	26-55 25-52 25-52 17-51 31-64 24-61 26-55	 .473 .481 .481 .333 .484 .393 .473 	5-16 4-14 3-11 7-24 7-19 7-18 10-22	.313 .286 .273 .292 .368 .389 .455	10-21 6-11 18-23 8-15 7-7 12-14 8-10	.476 .545 .783 .533 1.000 .857 .800	12 8 14 12 13 13 6	16 35 25 25 27 19 22	28 43 39 37 40 32 28	28.0 35.5 36.7 36.8 37.4 36.5 35.3	20 14 15 20 24 17 9	19 23 14 10 22 12 19	17 2 19 9 31 18 20 3 15 9	2 5 1 1 1	6 7 9 7 19 12 12	67 60 71 49 76 67 70	67.0 63.5 66.0 61.8 64.6 65.0 65.7
LOYOLA UMBC MORGAN @ Norfolk WM & MARY @ N'eastern @ AU	11/19/05 11/22/05 11/28/05 11/30/05 12/7/05 12/7/05 12/10/05 12/21/05	67-80 60-55 71-66 49-78 76-45 67-89	L W L U L L L	26-55 25-52 25-52 17-51 31-64 24-61	 .473 .481 .481 .333 .484 .393 .473 .556 	5-16 4-14 3-11 7-24 7-19 7-18	.313 .286 .273 .292 .368 .389	10-21 6-11 18-23 8-15 7-7 12-14	.476 .545 .783 .533 1.000 .857	12 8 14 12 13 13	16 35 25 25 27 19	28 43 39 37 40 32	28.0 35.5 36.7 36.8 37.4 36.5	20 14 15 20 24 17	19 23 14 10 22 12	17 2 19 9 31 18 20 3 15 9 11 4	2 5 1 1 3 9	6 7 9 7 19 12	67 60 71 49 76 67	67.0 63.5 66.0 61.8 64.6 65.0
LOYOLA UMBC MORGAN @ Norfolk WM & MARY @ N'eastern @ AU VMI vs Syracuse	11/19/05 11/22/05 11/28/05 11/30/05 12/7/05 12/7/05 12/10/05 12/21/05 12/27/05	67-80 60-55 71-66 49-78 76-45 67-89 70-74 78-80 52-86	L W L L L L	26-55 25-52 25-52 17-51 31-64 24-61 26-55 30-54	 .473 .481 .481 .333 .484 .393 .473 .556 .352 	5-16 4-14 3-11 7-24 7-19 7-18 10-22 10-26	.313 .286 .273 .292 .368 .389 .455 .385	10-21 6-11 18-23 8-15 7-7 12-14 8-10 8-15	.476 .545 .783 .533 1.000 .857 .800 .533	12 8 14 12 13 13 6 10	16 35 25 25 27 19 22 22	28 43 39 37 40 32 28 32	28.0 35.5 36.7 36.8 37.4 36.5 35.3 34.9	20 14 15 20 24 17 9 18	19 23 14 10 22 12 19 23	17 2 19 9 19 31 18 20 15 9 11 4 22 4	2 5 1 1 3 9 4	6 7 9 7 19 12 12 3	67 60 71 49 76 67 70 78	67.0 63.5 66.0 61.8 64.6 65.0 65.7 67.2
LOYOLA UMBC MORGAN @ Norfolk WM & MARY @ N'eastern @ AU VMI vs Syracuse	11/19/05 11/22/05 11/28/05 11/30/05 12/7/05 12/7/05 12/10/05 12/21/05 12/27/05	67-80 60-55 71-66 49-78 76-45 67-89 70-74 78-80 52-86		26-55 25-52 25-52 17-51 31-64 24-61 26-55 30-54 19-54 23-50 32-60	 .473 .481 .481 .333 .484 .393 .473 .556 .352 .460 .533 	5-16 4-14 3-11 7-24 7-19 7-18 10-22 10-26 7-23 7-17 5-17	.313 .286 .273 .292 .368 .389 .455 .385 .304 .412 .294	10-21 6-11 18-23 8-15 7-7 12-14 8-10 8-15 7-17 16-22 7-21	.476 .545 .783 .533 1.000 .857 .800 .533 .412	12 8 14 12 13 13 6 10 9	16 35 25 27 19 22 23 26 27	28 43 39 37 40 32 28 32 32 32	28.0 35.5 36.7 36.8 37.4 36.5 35.3 34.9 34.6	20 14 15 20 24 17 9 18 22 26 20	19 23 14 10 22 12 19 23 13 14 15	17 2 19 3 18 20 15 9 11 4 22 19 19 14	2 5 1 1 3 9 4 1 5 3	6 7 9 7 19 12 12 3 10 4 6	67 60 71 49 76 67 70 78 52 69 86	67.0 63.5 66.0 61.8 64.6 65.0 65.7 67.2 65.6 65.9 67.7
LOYOLA UMBC MORGAN @ Norfolk UM & MARY @ N'eastern @ AU VMI vs Syracuse @ Lehigh @ Cof C ODU	11/19/05 11/22/05 11/28/05 12/7/05 12/7/05 12/10/05 12/21/05 12/27/05 12/27/05 12/30/05 1/2/06 1/5/05	67-80 60-55 71-66 49-78 76-45 67-89 70-74 78-80 52-86 69-66 86-75 71-85		26-55 25-52 25-52 17-51 31-64 24-61 26-55 30-54 19-54 23-50 32-60 27-67	 .473 .481 .333 .484 .393 .473 .556 .352 .460 .533 .403 	5-16 4-14 3-11 7-24 7-19 7-18 10-22 10-26 7-23 7-17 5-17 7-19	.313 .286 .273 .292 .368 .389 .455 .385 .304 .412 .294 .368	10-21 6-11 18-23 8-15 7-7 12-14 8-10 8-15 7-17 16-22 7-21 10-13	.476 .545 .783 .533 1.000 .857 .800 .533 .412 .727 .810 .769	12 8 14 12 13 6 10 9 6 10 16	16 35 25 27 19 22 23 26 27 25	28 43 39 37 40 32 28 32 32 32 32 37 41	28.0 35.5 36.7 36.8 37.4 36.5 35.3 34.9 34.6 34.3 34.5 35.1	20 14 15 20 24 17 9 18 22 26 20 18	19 23 14 10 22 12 19 23 13 14 15 17	17 2 19 9 31 18 20 3 15 9 21 4 22 19 19 14 19 2	2 5 1 1 3 9 4 1 5 3 2	6 7 9 19 12 12 3 10 4 6 9	67 60 71 49 76 67 70 78 52 69 86 71	67.0 63.5 66.0 61.8 64.6 65.0 65.7 67.2 65.6 65.9 67.7 68.0
LOYOLA UMBC MORGAN @ Norfolk UM & MARY @ N'eastern @ AU VMI vs Syracuse @ Lehigh @ Cof C ODU @ JMU	11/19/05 11/22/05 11/28/05 12/7/05 12/7/05 12/7/05 12/21/05 12/27/05 12/30/05 1/2/06 1/5/05 1/7/06	67-80 60-55 71-66 49-78 76-45 67-89 70-74 78-80 52-86 69-66 86-75 71-85 99-84		26-55 25-52 25-52 17-51 31-64 24-61 26-55 30-54 19-54 23-50 32-60 27-67 35-56	 473 481 333 484 393 473 4556 352 460 533 403 625 	5-16 4-14 3-11 7-24 7-19 7-18 10-22 10-26 7-23 7-17 5-17 7-19 5-13	.313 .286 .273 .292 .368 .389 .455 .385 .304 .412 .294 .368 .385	10-21 6-11 18-23 8-15 7-7 12-14 8-10 8-15 7-17 16-22 7-21 10-13 24-30	.476 .545 .783 .533 1.000 .857 .800 .533 .412 .727 .810 .769 .800	12 8 14 12 13 6 10 9 6 10 16 8	16 35 25 27 19 22 23 26 27 25 21	28 43 39 37 40 32 28 32 32 32 32 37 41 29	28.0 35.5 36.7 36.8 37.4 36.5 35.3 34.9 34.6 34.3 34.5 35.1 34.6	20 14 15 20 24 17 9 18 22 26 20 18 14	19 23 14 10 22 12 19 23 13 14 15 17 15	17 2 19 9 31 18 20 3 15 9 14 3 9 9	2 5 1 1 3 9 4 1 5 3 2 1	6 7 9 7 19 12 12 3 10 4 6 9 7	67 60 71 49 76 67 70 78 52 69 86 71 99	67.0 63.5 66.0 61.8 64.6 65.0 65.7 67.2 65.6 65.9 67.7 68.0 70.4
LOYOLA UMBC MORGAN @ Norfolk UM & MARY @ N'eastern @ AU VMI vs Syracuse @ Lehigh @ Cof C ODU @ JMU HOFSTRA	11/19/05 11/22/05 11/28/05 12/7/05 12/7/05 12/7/05 12/10/05 12/20/05 12/20/05 12/20/05 12/20/05 1/2/06 1/12/06	67-80 60-55 71-66 49-78 76-45 67-89 70-74 78-80 52-86 69-66 86-75 71-85 99-84 94-91		26-55 25-52 17-51 31-64 24-61 26-55 30-54 19-54 23-50 32-60 27-67 35-56 33-58	 4.73 4.81 4.81 3.33 4.84 3.93 4.73 5.56 3.552 4.60 5.53 4.03 6.25 5.69 	5-16 4-14 3-11 7-24 7-19 7-18 10-22 10-26 7-23 7-17 5-17 7-19 5-13 10-16	.313 .286 .273 .292 .368 .389 .455 .385 .304 .412 .294 .368 .385 .625	10-21 6-11 18-23 8-15 7-7 12-14 8-10 8-15 7-17 16-22 7-21 10-13 24-30 18-26	.476 .545 .783 .533 1.000 .857 .800 .533 .412 .727 .810 .769 .800 .692	12 8 14 12 13 6 10 9 6 10 16 8 7	16 35 25 27 19 22 23 26 27 25 21 32	28 43 39 37 40 32 28 32 32 32 32 37 41 29 39	28.0 35.5 36.7 36.8 37.4 36.5 35.3 34.9 34.6 34.3 34.5 35.1 34.6 34.9	20 14 15 20 24 17 9 18 22 26 20 18 14 25	19 23 14 10 22 19 23 13 14 15 17 15 21	17 2 19 3 18 20 15 2 19 1 22 1 19 2 19 2 19 2 19 2 19 2 9 2 9 2	2 5 1 1 3 9 4 1 5 3 2 1 2	6 7 9 7 19 12 12 3 10 4 6 9 7 2	67 60 71 49 76 67 70 78 52 69 86 71 99 94	67.0 63.5 66.0 61.8 64.6 65.0 65.7 67.2 65.6 65.9 67.7 68.0 70.4 72.1
LOYOLA UMBC MORGAN @ Norfolk UM & MARY @ N'eastern @ N'eastern @ N'eastern @ N'eastern @ N'eastern @ Lehigh @ Cof C ODU @ JMU HOFSTRA @ Delaware	11/19/05 11/22/05 11/28/05 12/7/05 12/7/05 12/7/05 12/10/05 12/20/05 12/20/05 12/20/05 12/20/05 1/2/06 1/12/06 1/12/06 1/14/06	67-80 60-55 71-66 49-78 76-45 67-89 70-74 78-80 52-86 69-66 86-75 71-85 99-84 94-91 96-92		26-55 25-52 17-51 31-64 24-61 26-55 30-54 19-54 23-50 32-60 27-67 35-56 33-58 35-65	 4.73 4.81 4.81 3.33 4.84 3.93 4.73 5.56 3.556 4.625 4.625 4.625 5.69 5.538 	5-16 4-14 3-11 7-24 7-19 7-18 10-22 10-26 7-23 7-17 5-17 5-17 5-13 10-16 7-15	.313 .286 .273 .292 .368 .389 .455 .385 .304 .412 .294 .368 .385 .625 .467	10-21 6-11 18-23 8-15 7-7 12-14 8-10 8-15 7-17 16-22 7-21 10-13 24-30 18-26 19-25	.476 .545 .783 .533 1.000 .857 .800 .533 .412 .727 .810 .769 .800 .692 .760	12 8 14 12 13 13 6 10 9 6 10 16 8 7 8	16 35 25 27 19 22 23 26 27 25 21 32 24	28 43 39 37 40 32 28 32 32 32 37 41 29 39 32	28.0 35.5 36.7 36.8 37.4 36.5 35.3 34.6 34.3 34.5 34.5 34.5 34.6 34.9 34.7	20 14 15 20 24 17 9 18 22 26 20 18 14 25 18	19 23 14 10 22 19 23 13 14 15 17 15 21 17	17 2 19 5 19 31 18 20 3 15 9 19 2 19 2 19 2 9 2 9 2	2 5 1 1 3 9 4 1 5 3 2 1 2 2	6 7 9 7 19 12 12 3 10 4 6 9 7 2 7	67 60 71 49 76 67 70 78 52 69 86 71 99 94 96	67.0 63.5 66.0 61.8 64.6 65.0 65.7 67.2 65.9 67.7 65.9 67.7 68.0 70.4 72.1 73.7
LOYOLA UMBC MORGAN @ Norfolk UM & MARY @ N'eastern @ AU VMI vs Syracuse @ Lehigh @ Cof C ODU @ JMU HOFSTRA @ Delaware at UNCW	11/19/05 11/22/05 11/28/05 12/7/05 12/7/05 12/7/05 12/10/05 12/21/05 12/20/05 12/20/05 12/206 1/2/06 1/12/06 1/12/06 1/12/06 1/14/06 1/19/06	67-80 60-55 71-66 49-78 76-45 67-89 70-74 78-80 52-86 69-66 86-75 71-85 99-84 94-91 96-92 46-78		26-55 25-52 25-52 17-51 31-64 24-61 26-55 30-54 19-54 23-50 32-60 32-60 33-58 35-65 33-58 35-65 13-47	 4.73 4.81 4.81 333 4.84 393 4.73 556 352 4.625 4.633 4.03 625 569 538 277 	5-16 4-14 3-11 7-24 7-19 7-18 10-22 10-26 7-23 7-17 5-17 5-17 5-13 10-16 7-15 4-21	.313 .286 .273 .292 .368 .389 .455 .385 .304 .412 .294 .368 .385 .625 .467 .190	10-21 6-11 18-23 8-15 7-7 12-14 8-10 8-15 7-17 16-22 7-21 10-13 24-30 18-26 19-25 16-29	.476 .545 .783 .533 1.000 .857 .800 .533 .412 .727 .810 .769 .800 .692 .760 .552	12 8 14 12 13 13 6 10 9 6 10 16 8 7 8 7	16 35 25 27 19 22 23 26 27 25 21 32 24 25	28 43 39 37 40 32 28 32 32 32 32 37 41 29 39 32 32 32	28.0 35.5 36.7 36.8 37.4 36.5 35.3 34.6 34.3 34.5 34.5 34.5 34.6 34.9 34.7 34.6	20 14 15 20 24 17 9 8 22 26 20 18 14 25 18 3	19 23 14 10 22 12 19 23 13 14 15 17 15 21 17 7	17 2 19 3 18 20 20 3 15 9 14 3 9 3 18 3 19 3 11 4 12 4 13 19 14 3 9 3 18 3 18 3	2 5 1 1 3 9 4 1 5 3 2 1 2 2 2 2	6 7 9 7 19 12 3 10 4 6 9 7 2 7 3	67 60 71 49 76 67 70 78 52 69 86 71 99 94 96 46	67.0 63.5 66.0 61.8 64.6 65.0 65.7 67.2 65.9 67.7 65.9 67.7 68.0 70.4 72.1 73.7 71.9
LOYOLA UMBC MORGAN @ Norfolk UM & MARY @ N'eastern @ AU VMI vs Syracuse @ Lehigh @ Cof C ODU @ JMU HOFSTRA @ Delaware at UNCW GEORGIA ST.	11/19/05 11/22/05 11/28/05 11/28/05 12/7/05 12/7/05 12/7/05 12/27/05 12/21/05 12/20/05 1/2/06 1/5/05 1/12/06 1/12/06 1/19/06 1/21/0	67-80 60-55 71-66 49-78 76-45 67-89 70-74 78-80 52-86 69-66 86-75 71-85 99-84 94-91 96-92 46-78 66-62		26-55 25-52 17-51 31-64 24-61 26-55 30-54 19-54 23-50 32-60 27-67 35-56 33-56 33-56 33-56 13-47 22-54	 4.73 4.81 4.81 3.33 4.84 3.93 4.73 4.84 3.93 4.75 5.56 3.52 4.60 5.53 4.03 5.59 5.598 2.77 4.07 	5-16 4-14 3-11 7-24 7-19 10-22 10-26 7-23 7-17 5-17 7-19 5-17 7-19 5-13 10-16 7-15 4-21 5-20	.313 .286 .273 .368 .389 .455 .385 .304 .412 .294 .368 .385 .625 .467 .190 .250	10-21 6-11 18-23 8-15 7-7 12-14 8-10 8-15 7-17 16-22 7-21 10-13 24-30 18-26 19-25 16-29 17-24	.476 .545 .783 .533 1.000 .857 .800 .533 .412 .727 .810 .769 .800 .692 .760 .552 .708	12 8 14 12 13 6 10 9 6 10 16 8 7 8 7 13	16 35 25 27 19 22 23 26 27 25 21 32 24 25 29	28 43 39 37 40 32 28 32 32 32 37 41 29 32 32 32 32 42	28.0 35.5 36.7 36.8 37.4 36.5 35.3 34.9 34.6 34.9 34.5 34.5 34.9 34.7 34.6 34.9 34.7 34.6 35.0	20 14 15 20 24 17 9 18 22 20 18 20 18 14 25 18 13 16	19 23 14 10 22 12 13 13 14 15 17 15 21 17 7 7 7	17 2 19 9 31 18 20 2 15 2 19 14 19 2 9 2 18 2 9 2 18 2 9 2 9 2 9 2 9 2 9 2 9 2 9 2 9 2 18 2 9 2 18 2 9 2 18 2 9 2 18 2 19 2 10 2 11 3 12 3 13 3 14 3 15 3 16 3 17 3 18 3 17 3 18 3	2 5 1 1 3 9 4 1 5 3 2 1 2 2 2 2 2 2 2	6 7 9 7 19 12 3 10 4 6 9 7 2 7 3 3	67 60 71 49 76 67 70 78 52 69 86 71 99 94 96 46 66	67.0 63.5 66.0 61.8 64.6 65.7 65.7 65.6 65.9 67.7 68.0 70.4 72.1 73.7 71.9 71.6
LOYOLA UMBC MORGAN @ Norfolk UM & MARY @ N'eastern @ AU VMI vs Syracuse @ Lehigh @ Cof C ODU @ JMU HOFSTRA @ Delaware at UNCU GEORGIA ST. @ Drexel	11/19/05 11/22/05 11/28/05 12/7/05 12/7/05 12/7/05 12/2/05 12/21/05 12/21/05 12/21/05 12/206 1/5/05 1/2/06 1/12/06 1/12/06 1/12/06 1/21/0 1/23/06	67-80 60-55 71-66 49-78 76-45 67-89 70-74 78-80 52-86 69-66 86-75 71-85 99-84 94-91 96-92 46-78 66-62 61-69		26-55 25-52 17-51 31-64 24-61 26-55 30-54 23-50 32-60 27-67 35-56 33-58 35-56 35-56 35-56 35-56 35-56 35-56 35-56 35-56 27-67 22-54 22-54	 473 481 481 333 484 393 484 393 556 352 460 553 403 569 569 277 407 386 	5-16 4-14 3-11 7-24 7-19 7-19 10-22 10-22 10-26 7-23 7-17 5-17 7-19 5-13 10-16 7-15 4-21 5-20 12-26	.313 .286 .273 .292 .368 .389 .455 .304 .412 .294 .385 .625 .625 .467 .190 .250 .462	10-21 6-11 18-23 8-15 7-7 12-14 8-10 8-15 7-17 16-22 7-21 10-13 24-30 18-26 19-25 16-29 17-24 5-10	.476 .545 .783 .533 1.000 .857 .850 .533 .412 .727 .810 .769 .802 .769 .802 .552 .708 .500	12 8 14 12 13 6 10 9 6 10 16 8 7 8 7 13 10	16 35 25 27 19 22 23 26 27 25 21 32 24 25 29 34	28 43 39 37 40 32 88 32 32 32 37 41 29 32 32 42 44	28.0 35.5 36.7 36.8 37.4 36.5 35.3 34.9 34.6 34.3 34.5 35.1 34.6 34.9 34.7 34.6 35.0 35.5	20 14 15 20 24 17 9 18 22 20 18 22 20 18 13 16 14	19 23 14 10 22 12 19 23 13 14 15 17 15 21 17 7 17 13	17 2 19 3 19 3 18 20 15 2 19 3 19 3 19 3 19 3 19 3 19 3 19 3 9 3 9 3 9 3 9 3 18 3 9 3 14 4	2 5 1 1 3 9 4 1 5 3 2 1 2 2 2 2 4	6 7 9 7 19 12 3 10 4 6 9 7 2 7 3 3 2	67 60 71 49 76 67 70 78 52 69 86 71 99 94 96 46 66 61	67.0 63.5 66.0 61.8 64.6 65.7 67.2 65.6 65.9 67.7 68.0 70.4 72.1 73.7 71.9 71.6 71.0
LOYOLA UMBC MORGAN @ Norfolk UM & MARY @ N'eastern @ AU VMI vs Syracuse @ Lehigh @ Cof C ODU @ JMU HOFSTRA @ Delaware at UNCU GEORGIA ST. @ Drexel @ Hofstra	11/19/05 11/22/05 11/28/05 11/30/05 12/7/05 12/7/05 12/10/05 12/21/05 12/21/05 12/20 12/20 1/2/06 1/12/06 1/12/06 1/12/06 1/21/0 1/22/06 1/22/06 1/22/06	67-80 60-55 71-66 49-78 76-45 67-89 70-74 78-80 52-86 69-66 86-75 71-85 99-84 94-91 96-92 46-78 66-62 61-69 70-82		26-55 25-52 17-51 31-64 24-61 26-55 30-54 23-50 32-60 27-67 35-56 33-58 35-56 33-58 35-65 13-47 22-54 22-57 21-50	 473 481 481 333 484 393 4556 352 460 553 403 625 569 569 569 569 569 569 407 386 420 	5-16 4-14 3-11 7-24 7-19 7-18 10-22 10-26 7-23 7-17 5-17 7-19 5-13 10-16 7-15 4-21 5-20 12-26 8-22	.313 .286 .273 .292 .368 .389 .455 .304 .455 .304 .412 .294 .368 .385 .625 .467 .190 .250 .462 .364	10-21 6-11 18-23 8-15 7-7 12-14 8-10 8-15 7-17 16-22 7-21 10-13 24-30 18-26 19-25 16-29 17-24 5-10 20-25	.476 .545 .783 .533 1.000 .857 .800 .533 .412 .727 .810 .769 .800 .692 .769 .502 .708 .500 .800	12 8 14 12 13 6 10 6 10 6 10 16 8 7 8 7 13 10 9	16 35 25 27 19 22 23 26 27 25 21 32 24 25 34 26 34 26	28 43 39 37 40 32 82 32 32 32 37 41 29 32 32 42 44 35	28.0 35.5 36.7 36.8 37.4 36.5 35.3 34.9 34.6 34.9 34.5 34.5 34.5 34.5 34.5 34.9 34.5 34.5 34.5 34.5 34.5 34.5 34.5 35.5	20 14 15 20 24 17 9 18 22 20 18 14 25 18 13 16 14 26	19 23 14 10 22 19 23 13 14 15 17 15 21 17 7 17 13 11	17 2 19 9 31 19 32 15 15 9 19 2 19 2 19 2 19 2 19 2 19 2 19 2 9 2 9 2 18 2 14 2 19 2 14 2 19 2 14 2 19 2	2 5 1 1 3 9 4 1 5 3 2 1 2 2 2 2 2 2 2	6 7 9 7 19 12 3 10 4 6 9 7 2 7 3 3 2 7 7	$\begin{array}{c} 67\\ 60\\ 71\\ 49\\ 76\\ 67\\ 70\\ 78\\ 52\\ 69\\ 86\\ 71\\ 99\\ 96\\ 46\\ 66\\ 61\\ 70\\ \end{array}$	67.0 63.5 66.0 61.8 64.6 65.7 67.2 65.6 65.9 67.7 68.0 70.4 72.1 73.7 71.9 71.6 71.0 70.9
LOYOLA UMBC MORGAN @ Norfolk UM & MARY @ N'eastern @ AU VMI vs Syracuse @ Lehigh @ Cof C ODU @ JMU HOFSTRA @ Delaware at UNCU GEORGIA ST. @ Drexel @ Hofstra	11/19/05 11/22/05 11/28/05 11/30/05 12/7/05 12/7/05 12/10/05 12/10/05 12/20/05 12/20/05 1/2/06 1/5/05 1/10/06 1/12/06 1/12/06 1/12/06 1/22/06 1/22/06 1/22/06 1/22/06 1/22/06	67-80 60-55 71-66 49-78 76-45 67-89 70-74 78-80 52-86 69-66 86-75 71-85 99-84 94-91 96-92 46-78 66-62 61-69 70-82 61-76		26-55 25-52 25-52 17-51 31-64 24-61 26-55 30-54 23-50 32-60 27-67 35-56 33-58 35-65 13-47 22-54 22-57 21-50 20-54	 473 481 481 333 484 393 484 393 556 352 460 533 403 625 569 538 277 407 386 420 370 	5-16 4-14 3-11 7-24 7-19 7-18 10-22 10-26 7-23 7-17 5-17 7-19 5-13 10-16 7-15 4-21 5-20 12-26 8-22 5-18	.313 .286 .273 .292 .368 .389 .455 .304 .412 .294 .368 .385 .625 .467 .190 .250 .462 .364 .250	10-21 6-11 18-23 8-15 7-7 12-14 8-10 8-15 7-17 16-22 7-21 10-13 24-30 18-26 19-25 16-29 17-24 5-10 20-25 16-22	.476 .545 .783 .533 1.000 .857 .850 .533 .412 .727 .810 .769 .802 .769 .802 .552 .708 .500	12 8 14 12 13 6 10 6 10 16 8 7 8 7 13 10 9 11	16 35 25 27 19 22 23 26 27 25 21 32 24 25 29 34	28 43 39 37 40 32 88 32 32 32 37 41 29 32 32 42 44	28.0 35.5 36.7 36.8 37.4 36.3 35.3 34.9 34.6 34.9 34.5 34.5 34.5 34.5 34.6 34.7 34.6 35.5 35.5 35.2	20 14 15 20 24 17 9 18 22 20 18 22 20 18 13 16 14	19 23 14 10 22 12 19 23 13 14 15 17 15 21 17 7 17 13	17 2 19 3 18 20 31 3 18 20 15 3 19 3 11 4 22 3 19 3 19 3 19 3 9 3 9 3 18 3 19 4 19 4 19 4 14 4 14 4	2511139415321222401	6 7 9 7 19 12 12 3 10 4 6 9 7 2 7 3 3 2 7 6	67 60 71 49 76 67 70 78 52 69 86 71 99 94 96 46 66 61	67.0 63.5 66.0 61.8 64.6 65.7 67.2 65.6 65.9 67.7 68.0 70.4 72.1 73.7 71.9 71.6 71.0
LOYOLA UMBC MORGAN @ Norfolk UM & MARY @ N'eastern @ AU VMI vs Syracuse @ Lehigh @ Cof C ODU @ JMU HOFSTRA @ Delaware at UNCU GEORGIA ST. @ Drexel @ Hofstra DELAWARE @VCU	11/19/05 11/22/05 11/28/05 11/30/05 12/7/05 12/7/05 12/10/05 12/21/05 12/21/05 12/20 12/20 1/2/06 1/12/06 1/12/06 1/12/06 1/21/0 1/22/06 1/22/06 1/22/06	67-80 60-55 71-66 49-78 76-45 67-89 70-74 78-80 52-86 69-66 86-75 71-85 99-84 94-91 96-92 46-78 66-62 61-69 70-82		26-55 25-52 17-51 31-64 24-61 26-55 30-54 23-50 32-60 27-67 35-56 33-58 35-56 33-58 35-65 13-47 22-54 22-57 21-50	 473 481 481 333 484 393 484 393 556 352 460 533 403 625 569 538 277 386 420 370 435 	5-16 4-14 3-11 7-24 7-19 7-18 10-22 10-26 7-23 7-17 5-17 7-19 5-13 10-16 7-15 4-21 5-20 12-26 8-22	.313 .286 .273 .292 .368 .389 .455 .304 .455 .304 .412 .294 .368 .385 .625 .467 .190 .250 .462 .364	10-21 6-11 18-23 8-15 7-7 12-14 8-10 8-15 7-17 16-22 7-21 10-13 24-30 18-26 19-25 16-29 17-24 5-10 20-25 16-22	.476 .545 .783 .533 1.000 .857 .800 .533 .412 .727 .810 .769 .800 .692 .760 .552 .708 .500 .800 .727	12 8 14 12 13 6 10 6 10 6 10 16 8 7 8 7 13 10 9	16 35 25 27 19 22 23 26 27 25 21 32 24 25 29 34 26 20	28 43 39 37 40 32 82 32 32 32 32 32 41 29 32 32 42 44 35 31	28.0 35.5 36.7 36.8 37.4 36.5 35.3 34.9 34.6 34.9 34.5 34.5 34.5 34.5 34.5 34.9 34.5 34.5 34.5 34.5 34.5 34.5 34.5 35.5	20 14 15 20 24 17 9 82 26 20 8 42 5 18 13 16 14 26 18	19 23 14 10 22 19 23 13 14 15 17 15 21 17 7 17 13 11 17 17	17 2 19 3 19 3 18 20 15 3 15 3 19 3 11 4 12 19 14 3 9 3 14 3 9 3 14 4 19 3 14 4 14 4 14 4 14 4 14 6	251113941532122240	6 7 9 7 19 12 3 10 4 6 9 7 2 7 3 3 2 7 7	67 60 71 49 76 67 70 78 52 69 86 86 86 61 70 61	67.0 63.5 66.0 61.8 64.6 65.7 67.2 65.6 65.9 67.7 68.0 70.4 72.1 73.7 71.9 71.6 71.0 70.9 70.4
LOYOLA UMBC MORGAN @ Norfolk UM & MARY @ N'eastern @ AU VMI vs Syracuse @ Lehigh @ Cof C ODU @ JMU HOFSTRA @ Delaware at UNCW GEORGIA ST. @ Drexel @ Hofstra DELAWARE @VCU DREXEL	11/19/05 11/22/05 11/28/05 12/7/05 12/7/05 12/7/05 12/10/05 12/21/05 12/21/05 12/27/05 12/20/05 1/2/06 1/5/05 1/12/06 1/12/06 1/12/06 1/12/06 1/12/06 1/28/06 2/2/06	67-80 60-55 71-66 49-78 76-45 67-89 70-74 78-80 52-86 86-75 71-85 99-84 94-91 96-92 46-78 66-62 61-69 70-82 61-76 75-81		26-55 25-52 25-52 17-51 31-64 24-61 26-55 30-54 23-50 32-60 27-67 35-56 33-58 35-65 13-47 22-54 22-57 21-50 20-54 27-62	 473 481 481 333 484 393 484 393 484 393 556 352 460 533 403 625 569 538 277 386 420 370 425 483 	5-16 4-14 3-11 7-24 7-19 7-18 10-26 7-23 7-17 5-17 7-19 5-13 10-16 7-15 4-21 5-20 12-26 8-22 5-18 5-20	.313 .286 .273 .292 .368 .389 .455 .385 .304 .412 .294 .368 .385 .625 .467 .190 .250 .462 .364 .278 .250	10-21 6-11 18-23 8-15 7-7 12-14 8-10 8-15 7-17 16-22 7-21 10-13 24-30 18-26 19-25 16-29 17-24 5-10 20-25 16-22 16-22 16-22	.476 .545 .783 .533 1.000 .533 .412 .727 .810 .769 .800 .592 .760 .592 .760 .552 .708 .500 .800 .727 .667	12 8 14 12 13 6 10 9 6 10 16 8 7 8 7 13 0 9 11 12	16 35 25 27 19 22 23 26 27 25 21 32 24 25 29 34 20 17	28 43 39 37 40 32 82 32 32 37 41 29 32 32 42 44 35 31 29	28.0 35.5 36.7 36.8 37.4 36.3 35.3 34.9 34.6 34.3 34.5 34.5 34.5 34.6 34.9 34.5 35.1 34.6 35.5 35.5 35.2 35.0	20 14 15 20 4 17 9 8 22 6 20 8 4 25 18 13 16 14 26 18 15	19 23 14 10 22 19 23 13 14 15 17 15 21 17 7 17 13 11 17 9	17 2 19 3 18 20 15 3 16 22 17 2 19 3 19 3 19 3 19 3 19 3 9 3 14 3 19 4 19 3 14 4 14 3 14 3	25111394153212224010	6 7 9 7 19 12 2 3 10 4 6 9 7 2 7 3 3 2 7 6 6	67 60 71 49 76 67 78 52 69 86 71 99 94 96 66 61 70 61 75	67.0 63.5 66.0 61.8 64.6 65.7 67.2 65.6 65.9 67.7 68.0 70.4 72.1 73.7 71.9 71.6 71.0 70.9 70.4 70.9 70.4 70.7
LOYOLA UMBC MORGAN @ Norfolk UM & MARY @ N'eastern @ AU VMI vs Syracuse @ Lehigh @ Cof C ODU @ JMU HOFSTRA @ Delaware at UNCW GEORGIA ST. @ Drexel @ Hofstra DELAWARE @VCU DREXEL	11/19/05 11/22/05 11/28/05 12/7/05 12/7/05 12/7/05 12/2/105 12/27/05 12/27/05 12/27/05 12/27/05 12/27/05 1/2/06 1/2/06 1/12/06 1/12/06 1/28/06 2/2/06 2/2/06 2/2/06	67-80 60-55 71-66 49-78 76-45 67-89 70-74 78-80 52-86 69-66 86-75 71-85 99-84 94-91 96-92 46-78 66-62 61-69 70-82 61-76 75-81 84-80		26-55 25-52 25-52 17-51 31-64 24-61 26-55 30-54 19-54 23-50 32-60 27-67 35-56 33-58 35-65 13-47 22-54 22-54 21-50 20-54 27-62 28-58	 4.73 4.81 4.81 3.33 4.84 3.93 4.73 4.73 5.562 4.60 5.33 4.03 6.25 5.58 2.77 4.07 3.860 4.07 4.820 4.83 4.60 	5-16 4-14 3-11 7-24 7-19 7-18 10-26 7-23 7-17 5-17 7-19 5-13 10-16 7-15 4-21 5-20 5-18 5-20 5-16	.313 .286 .273 .292 .368 .389 .455 .304 .385 .625 .467 .190 .250 .462 .368 .250 .462 .368 .365 .467 .304 .250 .368 .325 .313 .316 .250 .313 .316 .222	10-21 6-11 18-23 8-15 7-7 12-14 8-10 8-15 7-17 16-22 7-21 10-13 24-30 18-26 19-25 16-29 17-24 5-10 20-25 16-22 16-24 23-31 16-21	.476 .545 .783 .533 1.000 .857 .800 .533 .412 .727 .810 .769 .800 .692 .760 .552 .760 .552 .708 .500 .800 .727 .667 .742	12 8 14 12 13 6 10 9 6 10 16 8 7 8 7 13 10 9 11 12 12	16 35 25 27 19 22 23 26 27 25 21 32 24 25 21 32 24 25 29 34 26 20 17 27	28 43 39 37 40 32 32 32 32 32 32 41 29 32 32 42 43 51 29 39 39	28.0 35.5 36.7 36.8 37.4 36.5 35.3 34.9 34.6 34.9 34.5 34.5 34.5 34.5 34.9 34.5 34.5 35.1 34.6 35.5 35.5 35.5 35.2 35.0 35.1	20 14 15 20 24 17 9 18 22 20 18 14 25 18 13 16 14 26 15 15	19 23 14 10 22 19 23 13 14 15 17 15 21 17 7 17 13 11 17 9 18	17 2 19 3 19 3 18 20 15 2 19 4 19 4 19 4 19 4 19 4 9 2 18 2 9 2 18 2 9 2 14 2 14 4 14 4 14 4 14 5 14 5 11 2	251113941532122240105	6 7 9 7 19 12 2 3 10 4 6 9 7 2 7 3 3 2 7 6 6 9	67 60 71 49 76 67 78 52 86 71 99 86 69 94 96 66 61 70 61 75 84	67.0 63.5 66.0 61.8 64.6 65.0 65.7 67.2 65.6 65.9 67.7 68.0 70.4 72.1 73.7 71.9 71.6 71.0 70.9 70.4 70.7 71.3
LOYOLA UMBC MORGAN @ Norfolk UM & MARY @ N'eastern @ AU VMI vs Syracuse @ Lehigh @ Cof C ODU @ JMU HOFSTRA @ Delaware at UNCU GEORGIA ST. @ Drexel @ Hofstra DELAWARE @VCU DREXEL JMU @ GMU VCU	11/19/05 11/22/05 11/28/05 12/7/05 12/7/05 12/7/05 12/2/05 12/2/05 12/2/05 12/2/06 1/5/06 1/12/06 1/21/0 1/23/06 1/28/06 2/2/06 2/04/06 2/04/06 2/15/06	67-80 60-55 71-66 49-78 76-45 67-89 70-74 78-80 52-86 69-66 86-75 71-85 99-84 94-91 96-92 46-78 66-62 61-76 70-82 61-76 75-81 84-80 68-76 53-65 59-57		26-55 25-52 25-52 17-51 31-64 24-61 26-54 30-54 19-54 23-50 32-60 27-67 35-66 33-58 35-65 33-58 35-65 33-58 35-65 22-54 22-57 21-50 20-54 27-62 28-58 23-50 16-49 20-42	4.73 481 481 481 333 484 393 473 556 352 460 556 352 460 556 556 352 403 556 558 277 407 386 420 435 486 327 460 327 476	$\begin{array}{c} 5-16\\ 4-14\\ 3-11\\ 7-24\\ 7-19\\ 10-22\\ 10-26\\ 7-23\\ 7-17\\ 5-17\\ 5-17\\ 7-19\\ 5-13\\ 10-16\\ 7-15\\ 4-21\\ 5-20\\ 12-26\\ 8-22\\ 5-18\\ 5-20\\ 12-26\\ 8-22\\ 5-18\\ 5-20\\ 12-26\\ 8-22\\ 5-18\\ 5-20\\ 12-26\\ 8-22\\ 5-18\\ 8-19\\ 8-19\\ \end{array}$.313 .286 .273 .368 .389 .385 .304 .455 .304 .412 .294 .385 .625 .625 .625 .625 .467 .250 .462 .364 .278 .250 .313 .316 .222 .421	10-21 6-11 18-23 8-15 7-7 12-14 8-10 8-15 7-17 16-22 7-21 10-13 24-30 18-26 19-25 16-29 17-24 5-10 20-25 16-22 16-22 16-22 16-22 16-24 23-31 16-21 17-21 11-12	.476 .545 .783 .533 1.000 .857 .800 .533 .412 .727 .810 .769 .800 .692 .760 .552 .708 .500 .800 .727 .660 .552 .708 .500 .800 .727 .620 .810 .917	12 8 14 12 13 13 6 10 9 6 10 16 8 7 8 7 13 10 9 11 12 12 6 13 5	16 35 25 27 28 27 28 27 28 27 28 29 34 26 27 24 25 29 34 26 20 32 24 25 29 34 26 20 32 26 27 28 29 34 26 21 26 26	28 43 39 37 40 32 82 32 32 32 32 32 41 29 32 32 42 44 31 29 39 27	28.0 35.5 36.7 36.8 37.4 36.5 35.3 34.9 34.6 34.9 34.6 34.3 34.5 35.1 34.6 34.9 34.7 34.6 35.0 35.5 35.5 35.5 35.2 35.0 35.1 34.8 35.0 34.8	$\begin{array}{c} 20 \\ 14 \\ 52 \\ 24 \\ 17 \\ 9 \\ 18 \\ 22 \\ 26 \\ 20 \\ 18 \\ 14 \\ 25 \\ 18 \\ 13 \\ 16 \\ 14 \\ 26 \\ 18 \\ 15 \\ 16 \\ 18 \\ 9 \end{array}$	19 23 14 10 22 12 19 23 13 14 15 17 15 21 17 7 17 13 11 17 9 18 17 8 16	17 2 19 9 31 19 18 20 15 2 19 2 19 2 19 2 19 2 19 2 9 2 14 2 19 2 14 2 19 2 14 2 14 2 14 2 14 2 14 2 14 2 14 2 14 2 14 2 14 2 12 2	251113941532122240105242	6 7 9 7 19 12 12 3 10 4 6 9 7 6 9 7 6 9 7 6 6	67 60 71 49 76 67 70 78 52 69 86 71 99 46 66 61 70 61 75 84 68 53 59	67.0 63.5 66.0 61.8 64.6 65.7 67.2 65.6 65.9 67.7 68.0 70.4 72.1 73.7 71.9 71.6 71.0 70.9 70.4 70.4 69.9
LOYOLA UMBC MORGAN @ Norfolk UM & MARY @ N'eastern @ AU VMI vs Syracuse @ Lehigh @ Cof C ODU @ JMU HOFSTRA @ Delaware at UNCU GEORGIA ST. @ Drexel @ Hofstra DELAUARE @ VCU DREKEL JMU @ GMU VCU @ Georgia St.	11/19/05 11/22/05 11/28/05 12/7/05 12/7/05 12/7/05 12/2/05 12/2/05 12/20/05 1/2/06 1/2/06 1/2/06 1/12/06 1/12/06 1/21/0 1/23/06 1/26/06 2/206 2/04/06 2/04/06 2/04/06 2/15/06 2/15/06 2/23/06	67-80 60-55 71-66 49-78 76-45 67-89 70-74 78-80 52-86 69-66 86-75 71-85 99-84 94-91 96-92 46-78 66-62 61-69 70-82 61-76 75-81 84-80 68-76 53-65 59-57 70-69		26-55 25-52 25-52 17-51 31-64 24-61 26-54 30-54 23-50 32-60 27-67 35-56 33-56 33-56 33-56 33-56 33-57 22-54 22-57 21-50 20-54 23-50 20-54 23-50 20-54 23-50 20-54 23-50 20-54 23-50 20-54 23-50 20-54 23-50 20-54 23-50 20-54 23-50 20-54 23-50 20-54 23-50 20-54 21-50 21-50 20-54 20-54 20-55 20-54 20-55 20-54 20-55 20-54 20-55 20-54 20-55 20-55 20-56	4.73 481 481 333 484 393 4.84 393 4.84 393 4.84 393 4.556 352 4.60 5.53 4.03 5.59 5.59 2.77 4.07 386 420 435 483 463 3277 4.76 4.76	$\begin{array}{c} 5-16\\ 4-14\\ 3-11\\ 7-24\\ 7-19\\ 7-18\\ 10-22\\ 10-26\\ 7-23\\ 7-17\\ 5-17\\ 5-17\\ 5-17\\ 5-17\\ 5-13\\ 10-16\\ 7-19\\ 5-20\\ 12-26\\ 8-22\\ 5-18\\ 5-20\\ 5-16\\ 8-22\\ 5-18\\ 5-20\\ 5-16\\ 8-22\\ 5-18\\ 8-29\\ 10-26\\ \end{array}$.313 .286 .273 .292 .368 .385 .304 .455 .304 .412 .294 .385 .625 .625 .467 .250 .462 .364 .278 .316 .250 .316 .215 .316 .215 .316 .215 .316 .215 .325 .250 .316 .251 .325 .251 .325 .251 .325 .251 .325 .251 .325 .325 .325 .325 .325 .325 .325 .325	10-21 6-11 18-23 8-15 7-7 12-14 8-10 8-15 7-17 16-22 7-21 10-13 24-30 18-26 19-25 16-29 17-24 5-10 20-25 16-29 17-24 5-10 20-25 16-22 16-24 23-31 16-21 11-12 6-12	.476 .545 .783 .533 1.000 .857 .807 .533 .412 .727 .810 .769 .800 .692 .769 .800 .552 .708 .500 .800 .727 .667 .727 .667 .742 .810 .917 .500	12 8 14 12 13 13 6 10 9 6 10 16 8 7 8 7 13 10 9 11 12 12 6 13 5 13	16 35 25 27 19 22 23 26 27 25 21 22 23 26 27 25 21 22 24 26 20 7 21 26 20 7 21 26 20 22 22 24 26 20 22 22 22 22 22 22 22 22 22 22 22 22	28 43 39 37 40 32 8 22 32 32 37 41 29 32 32 42 44 35 31 29 27 39 27 31 41	28.0 35.5 36.7 36.8 37.4 36.5 35.3 34.9 34.6 34.9 34.6 34.3 34.5 35.1 34.6 34.9 34.7 34.6 35.0 35.5 35.5 35.2 35.2 35.1 34.8 35.0 34.8 35.0 34.8 35.0	20 14 15 20 24 17 9 82 26 20 814 25 83 16 14 26 815 16 18 9 33	19 23 14 10 22 12 19 23 13 14 15 21 17 7 17 13 11 17 9 18 17 8 16 18	17 2 19 3 19 3 18 20 15 3 22 3 19 3 19 3 19 3 19 3 19 3 19 3 19 3 19 3 14 3 19 3 14 4 14 4 14 4 12 3 14 4	2511139415321222401052424	6 7 9 7 19 12 12 3 10 4 6 9 7 6 6 9 7 6 6 3	67 60 71 49 76 67 70 78 52 69 86 71 99 46 66 61 70 61 75 84 68 53 59 70	67.0 63.5 66.0 61.8 64.6 65.7 67.2 65.6 65.9 67.7 68.0 70.4 72.1 73.7 71.9 71.6 71.0 70.9 70.4 70.9 70.4 70.3 71.1 70.4 69.9 69.9
LOYOLA UMBC MORGAN @ Norfolk UM & MARY @ N'eastern @ AU VMI vs Syracuse @ Lehigh @ Cof C ODU @ JMU HOFSTRA @ Delaware at UNCU GEORGIA ST. @ Drexel @ Hofstra DELAWARE @ VCU DREXEL JMU @ GMU VCU @ Georgia St. N'EASTERN	11/19/05 11/22/05 11/28/05 11/30/05 12/7/05 12/7/05 12/10/05 12/21/05 12/20/05 12/20 12/20 1/2/06 1/2/06 1/12/06 1/28/06 1/28/06 2/04/06 2/04/06 2/10/	67-80 60-55 71-66 49-78 76-45 67-89 70-74 78-80 52-86 69-66 86-75 71-85 99-84 94-91 96-92 46-78 66-62 61-69 70-82 61-76 75-81 84-80 68-76 53-65 59-57 70-69 70-86		26-55 25-52 25-52 17-51 31-64 24-61 26-55 30-54 23-50 32-60 27-67 35-56 33-58 35-56 33-58 35-56 33-58 35-56 22-57 21-50 20-54 27-62 28-58 23-50 20-54 27-62 28-59 20-42 27-57 28-74	 473 481 481 333 484 393 4556 352 460 553 403 625 569 386 407 386 420 420 421 483 463 483 466 370 435 483 467 376 474 378 	$\begin{array}{c} 5-16\\ 4-14\\ 3-11\\ 7-24\\ 7-19\\ 7-18\\ 10-22\\ 10-26\\ 7-23\\ 7-17\\ 5-17\\ 7-19\\ 5-13\\ 10-16\\ 7-15\\ 4-21\\ 5-20\\ 12-26\\ 8-22\\ 5-18\\ 5-20\\ 5-16\\ 6-18\\ 8-19\\ 10-26\\ 6-28\\ \end{array}$.313 .286 .273 .292 .368 .389 .455 .304 .455 .304 .455 .385 .625 .467 .294 .250 .462 .364 .278 .364 .250 .313 .316 .222 .385 .221 .385 .221	10-21 6-11 18-23 8-15 7-7 12-14 8-10 8-15 7-17 16-22 7-21 10-13 24-30 18-26 19-25 16-29 17-24 5-10 20-25 16-29 17-24 5-10 20-25 16-29 17-24 5-10 20-25 16-29 17-24 5-10 20-25 16-22 16-24 23-31 16-21 17-21 11-12 6-12 8-15	.476 .545 .783 .533 1.000 .857 .800 .533 .412 .727 .810 .769 .800 .562 .708 .500 .800 .727 .667 .742 .762 .810 .917 .500 .533	12 8 14 12 13 13 6 10 9 6 10 16 8 7 8 7 13 10 9 11 12 12 6 13 5 13 22	16 35 25 27 19 22 23 26 27 25 21 22 23 26 27 25 21 22 24 25 20 17 7 21 26 20 17 7 21 26 20 17 21 22 29 34 26 20 19 22 22 22 23 24 25 25 27 26 27 26 27 27 27 26 27 27 27 27 27 27 27 27 27 27 27 27 27	$\begin{array}{c} 28\\ 43\\ 39\\ 37\\ 40\\ 32\\ 82\\ 32\\ 32\\ 32\\ 32\\ 32\\ 32\\ 32\\ 32\\ 44\\ 35\\ 31\\ 29\\ 39\\ 27\\ 39\\ 27\\ 39\\ 31\\ 41\\ 40\\ \end{array}$	28.0 35.5 36.7 36.8 37.4 36.5 35.3 34.9 34.6 34.9 34.5 35.1 34.6 34.9 34.5 35.1 34.6 34.9 34.7 34.6 35.5 35.5 35.5 35.2 35.0 35.1 34.8 35.0 35.2	20 14 15 20 24 17 9 18 22 62 20 18 14 25 18 13 16 14 26 18 15 15 16 18 9 13 20	19 23 14 10 22 19 23 13 14 15 17 15 21 17 7 17 13 11 17 9 18 17 8 16 18 14	17 2 19 3 19 3 18 20 15 3 12 3 19 3 10 3 11 4 12 3 14 3 19 3 14 3 19 3 14 3 14 3 14 4 11 3 12 3 14 4 11 4 12 4 11 4	25111394153212224010524241	6 7 9 7 19 12 2 3 10 4 6 9 7 2 7 3 3 2 7 6 6 9 7 6 5 3 4	$\begin{array}{c} 67\\ 60\\ 71\\ 49\\ 76\\ 67\\ 70\\ 86\\ 71\\ 99\\ 86\\ 71\\ 99\\ 86\\ 71\\ 99\\ 94\\ 66\\ 61\\ 70\\ 61\\ 75\\ 84\\ 68\\ 53\\ 59\\ 70\\ 70\\ 70\\ \end{array}$	67.0 63.5 66.0 61.8 64.6 65.7 67.2 65.6 65.9 67.7 68.0 70.4 72.1 73.7 71.9 71.6 71.0 70.9 70.4 70.7 71.3 71.1 70.4 69.9 69.9 69.9
LOYOLA UMBC MORGAN @ Norfolk UM & MARY @ N'eastern @ AU VMI vs Syracuse @ Lehigh @ Cof C ODU @ JMU HOFSTRA @ Delaware at UNCW GEORGIA ST. @ Drekel @ Hofstra DELAWARE @VCU DREKEL JMU @ GMU VCU @ Georgia St. N'EASTERN vs. Geo. St.	11/19/05 11/22/05 11/28/05 12/7/05 12/7/05 12/7/05 12/2/05 12/2/05 12/20/05 1/2/06 1/2/06 1/2/06 1/12/06 1/12/06 1/21/0 1/23/06 1/26/06 2/206 2/04/06 2/04/06 2/04/06 2/15/06 2/15/06 2/23/06	67-80 60-55 71-66 49-78 76-45 67-89 70-74 78-80 52-86 69-66 86-75 71-85 99-84 94-91 96-92 46-78 66-62 61-69 70-82 61-76 75-81 84-80 68-76 53-65 59-57 70-69		26-55 25-52 25-52 17-51 31-64 24-61 26-55 30-54 23-50 32-60 27-67 35-56 33-58 35-65 13-47 22-57 21-50 20-54 27-62 28-58 23-50 16-49 20-54 27-57 28-74 21-57	 473 481 333 484 393 484 393 456 352 460 533 403 625 569 366 407 386 407 386 460 327 474 378 378 368 	$\begin{array}{c} 5-16\\ 4-14\\ 3-11\\ 7-24\\ 7-19\\ 7-18\\ 10-22\\ 10-26\\ 7-23\\ 7-17\\ 5-17\\ 7-19\\ 5-17\\ 7-19\\ 5-13\\ 10-16\\ 7-15\\ 4-21\\ 5-20\\ 12-26\\ 8-22\\ 5-18\\ 5-20\\ 5-16\\ 6-19\\ 4-18\\ 8-19\\ 10-26\\ 6-28\\ 6-20\\ \end{array}$.313 .286 .273 .292 .368 .389 .385 .304 .412 .294 .368 .385 .625 .467 .250 .364 .250 .364 .278 .250 .313 .316 .225 .214 .385 .214 .300	10-21 6-11 18-23 8-15 7-7 12-14 8-10 8-15 7-17 16-22 7-21 10-13 24-30 18-26 19-25 16-29 17-24 5-10 20-25 16-29 16-22 16-24 23-31 16-21 11-12 6-12 8-15 16-21	.476 .545 .783 .533 1.000 .857 .800 .533 .412 .727 .810 .769 .800 .692 .760 .500 .800 .727 .667 .742 .800 .727 .667 .742 .800 .533 .762	12 8 14 12 13 13 6 10 9 6 10 16 8 7 8 7 13 10 9 11 12 12 6 13 5 13 22 17	16 35 25 27 19 22 23 26 27 28 29 34 26 27 28 29 34 26 27 28 20 17 216 26 28 18 20	$\begin{array}{c} 28\\ 43\\ 39\\ 37\\ 40\\ 328\\ 32\\ 32\\ 32\\ 32\\ 32\\ 32\\ 32\\ 32\\ 32\\ 44\\ 35\\ 39\\ 27\\ 39\\ 39\\ 27\\ 39\\ 31\\ 40\\ 37\\ \end{array}$	28.0 35.5 36.7 36.8 37.4 35.3 34.9 34.6 34.9 34.5 35.1 34.6 34.5 35.1 34.6 34.7 34.6 35.5 35.5 35.2 35.0 35.1 34.8 35.0 35.2 35.0 34.8 35.0 35.2 35.2 35.2 35.2 35.2 35.2 35.2 35.2	$\begin{array}{c} 20\\ 14\\ 15\\ 20\\ 24\\ 17\\ 9\\ 18\\ 226\\ 20\\ 18\\ 14\\ 25\\ 18\\ 13\\ 16\\ 14\\ 26\\ 18\\ 15\\ 16\\ 18\\ 9\\ 13\\ 20\\ 7\\ \end{array}$	19 23 14 10 22 19 23 13 14 15 17 15 21 17 17 13 11 17 9 18 17 8 10 18 17 8 16 18 14 13	17 2 19 3 18 20 15 3 12 3 14 3 19 3 14 3 9 3 14 3 19 3 14 3 19 3 14 3 14 3 14 3 14 4 11 10	251113941532122240105242412	6 7 9 7 19 12 2 3 10 4 6 9 7 2 7 3 3 2 7 6 6 9 7 6 6 3 4 7	$\begin{array}{c} 67\\ 60\\ 71\\ 49\\ 76\\ 67\\ 78\\ 52\\ 86\\ 71\\ 99\\ 94\\ 66\\ 61\\ 75\\ 84\\ 68\\ 53\\ 59\\ 70\\ 64\\ \end{array}$	67.0 63.5 66.0 61.8 64.6 65.7 67.2 65.6 65.9 67.7 68.0 70.4 72.1 73.7 71.9 71.6 71.0 70.9 71.6 71.0 70.9 70.4 70.7 71.3 71.1 70.9 69.9 69.9 69.9 69.9
LOYOLA UMBC MORGAN @ Norfolk UM & MARY @ N'eastern @ AU VMI vs Syracuse @ Lehigh @ Cof C ODU @ JMU HOFSTRA @ Delaware at UNCU GEORGIA ST. @ Drexel @ Hofstra DELAWARE @ VCU DREXEL JMU @ GMU VCU @ Georgia St. N'EASTERN	11/19/05 11/22/05 11/28/05 11/30/05 12/7/05 12/7/05 12/10/05 12/21/05 12/20/05 12/20 12/20 1/2/06 1/2/06 1/10/06 1/10/06 1/28/06 1/28/06 2/04/06 2/09/06 2/11/06 2/10/06 2/11/06 2/12/	67-80 60-55 71-66 49-78 76-45 67-89 70-74 78-80 52-86 69-66 86-75 71-85 99-84 94-91 96-92 46-78 66-62 61-69 70-82 61-76 75-81 84-80 68-76 53-65 59-57 70-69 70-86		26-55 25-52 25-52 17-51 31-64 24-61 26-55 30-54 23-50 32-60 27-67 35-56 33-58 35-65 33-58 35-65 13-47 22-57 21-50 20-54 27-62 28-58 23-50 16-49 20-54 27-67 28-74 27-57 28-74 21-57	 473 481 481 333 484 393 4556 352 460 553 403 625 569 386 407 386 420 420 421 483 463 483 466 370 435 483 467 376 474 378 	$\begin{array}{c} 5-16\\ 4-14\\ 3-11\\ 7-24\\ 7-19\\ 7-18\\ 10-22\\ 10-26\\ 7-23\\ 7-17\\ 5-17\\ 7-19\\ 5-17\\ 7-19\\ 5-13\\ 10-16\\ 7-15\\ 4-21\\ 5-20\\ 12-26\\ 8-22\\ 5-18\\ 5-20\\ 5-16\\ 6-19\\ 4-18\\ 8-19\\ 10-26\\ 6-28\\ 6-20\\ 185-543\end{array}$.313 .286 .273 .292 .368 .389 .385 .304 .412 .294 .368 .385 .625 .467 .250 .364 .250 .364 .250 .313 .316 .225 .214 .385 .214 .300 .2341	10-21 6-11 18-23 8-15 7-7 12-14 8-10 8-15 7-17 16-22 7-21 10-13 24-30 18-26 19-25 16-29 17-24 5-10 20-25 16-29 17-24 5-10 20-25 16-22 16-24 23-31 16-21 17-21 11-12 6-12 8-15 16-21 375-53	.476 .545 .783 .533 1.000 .857 .800 .533 .412 .727 .810 .769 .800 .552 .760 .500 .800 .727 .667 .742 .762 .810 .917 .500 .533 .762 .708	12 8 14 12 13 6 10 9 6 10 16 8 7 8 7 13 0 9 11 12 12 6 13 5 13 22 17 302	16 35 25 27 19 22 23 26 27 25 21 22 23 26 27 25 21 22 24 25 20 17 7 21 26 20 17 7 21 26 20 17 21 22 29 34 26 20 19 22 22 22 23 24 25 25 27 26 27 26 27 27 27 26 27 27 27 27 27 27 27 27 27 27 27 27 27	$\begin{array}{c} 28\\ 43\\ 39\\ 37\\ 40\\ 32\\ 82\\ 32\\ 32\\ 32\\ 32\\ 32\\ 32\\ 32\\ 32\\ 44\\ 35\\ 31\\ 29\\ 39\\ 27\\ 39\\ 27\\ 39\\ 31\\ 41\\ 40\\ \end{array}$	28.0 35.5 36.7 36.8 37.4 36.5 35.3 34.9 34.6 34.9 34.5 35.1 34.6 34.9 34.5 35.1 34.6 34.9 34.7 34.6 35.5 35.5 35.5 35.2 35.0 35.1 34.8 35.0 35.2	20 14 15 20 24 17 9 18 22 62 20 18 14 25 18 13 16 14 26 18 15 15 16 18 9 13 20	19 23 14 10 22 19 23 13 14 15 17 15 17 17 18 17 8 16 18 14 13 14 15 21 15 21 17 18 17 8 16 18 14 13 14 13	17 2 19 3 19 3 18 22 15 3 12 3 14 3 19 3 14 3 9 3 14 3 19 3 14 3 14 3 14 3 14 3 14 3 14 3 14 3 12 3 14 4 10 3 421 7	25111394153212224010524241	6 7 9 7 19 12 2 3 10 4 6 9 7 6 6 9 7 6 6 9 7 6 6 3 4 7 189	$\begin{array}{c} 67\\ 60\\ 71\\ 49\\ 76\\ 67\\ 70\\ 86\\ 71\\ 99\\ 86\\ 71\\ 99\\ 86\\ 71\\ 99\\ 94\\ 66\\ 61\\ 70\\ 61\\ 75\\ 84\\ 68\\ 53\\ 59\\ 70\\ 70\\ 70\\ \end{array}$	67.0 63.5 66.0 61.8 64.6 65.7 67.2 65.6 65.9 67.7 68.0 70.4 72.1 73.7 71.9 71.6 71.0 70.4 70.7 71.3 71.1 70.4 69.9 69.9 69.9 69.7 69.7

53

Towson University

GAME 1: Loyola Controls Boards, Hands Tigers 80-67 Loss

TOWSON, Md. - Maryland transfer, senior guard Andre Collins, made his first three shots, all from beyond the arc, to give Loyola an early lead it would not relinquish as the Greyhounds went on to down Towson 80-67 in the season opener for both teams.

It was the 56th meeting between the two schools. The win stopped a two-game losing streak for the Greyhounds in the series that Loyola now leads, 31-25. It was Towson's first loss in a home opener since 1997.

While Collins, who scored 19 of his 22 points in the first half, was showing the way for the Greyhounds in the scoring column his teammates were pounding the boards. Loyola out boarded the Tigers 47-28, a figure that included 19 offensive rebounds producing 21 second chance points.

Dennard Abraham gave the Tigers the lead when he scored the game's opening bucket on a short jumper. A minute later freshman guard Tim Crossin put the Tigers on top 5-4 with a threepointer. That was to be Towson's last lead.

Collins then ignited a Loyola run with three consecutive treys to help the Greyhounds to a 15-7 lead. Loyola held the lead the rest of the way despite several Towson rallies that brought the Tigers to within two.

Hamm paced Towson, matching his career high with 24 points. He also led the Tigers with 9 rebounds. Coleman added 16 points and a game high 5 assists. Abraham finished with 14 points and six rebounds.

The crowd of 3,898 for the season opener against Loyola was the largest in the Towson Center since 5,086 showed up to see TU battle Michigan in 1997. TU's bench played a total of 24 minutes against Loyola, scoring 3 points and grabbing 3 rebounds while the LC subs accounted for 50 minutes, 19 points and 16 rebounds.

LOYOLA (1-0) 80

LOYOLA (1-	U) OL	,								
NAME	FG	3FG	FT	O-D-R	PF	ΤР	A	т	в	S MIN
54 Alujevic*	5-7	0-0	3-4	4-0-4	4	13	4	З	Ο	2 31
55 Tuck*	2-5	0-0	4-5	3-8-11	4	8	0	1	0	2 24
2 Collins*	7-18	5-14	3-4	0-2-2	2	22	З	7	0	2 38
3 Stanback		0-5	0-0	5-0-5	З	6	1	З	0	0 27
23 James*	4-5	0-0	4-6	1-6-7	1	12	1	2	0	3 30
4 Hinds	3-5	0-0	2-3	0-4-4	з	8	0	1	2	0 15
5 Sullivan	0-4	0-3	1-2	1-0-1	1	1	0	0	0	0 11
21 Khaleel	0-1	0-0	0-2	2-0-2	0	0	0	1	0	04
24 Wright	3-4	0-0	4-5	2-5-7	3	10	2	0	1	3 19
34 Farrell	0-0	0-0	0-0	0-1-1	0	0	0	1	0	0 1
Team TOTALS	07.00			1-1-2 9-28-47		80	11		~	12200
IUTHLS		22.7%		9-28-4	/ 21	80		19	3	12200
	43.0 /	1 2 2 . 7 /0	07.776							
TIGERS (O-	1) 67									
NAME	FG	ЗFG	FT	O-D-R	PF	ΤР	A	т	в	S MIN
00 Pratt*	1-7	0-2	0-0	0-3-3	1	2	1	1	0	0 28
00 Pratt* 4 Hamm*	1-7 10-14	0-2 0-1	0-0 4-6	0-3-3 5-4-9	1 4	2 24	1 4	1 2	0 1	0 28 1 35
00 Pratt* 4 Hamm* 22 Abraham*	1-7 10-14 5-13	0-2 0-1 0-2	0-0 4-6 4-8	0-3-3 5-4-9 1-5-6	1 4 4	2 24 14	1 4 3	1 2 3	0 1 0	0 28 1 35 0 38
00 Pratt* 4 Hamm* 22 Abraham* 3 Crossin*	1-7 10-14 5-13 3-8	0-2 0-1 0-2 2-5	0-0 4-6 4-8 0-0	0-3-3 5-4-9 1-5-6 1-0-1	1 4 4 5	2 24 14 8	1 4 3 4	1 2 3 1	0 1 0 0	0 28 1 35 0 38 3 39
00 Pratt* 4 Hamm* 22 Abraham' 3 Crossin* 10 Coleman*	1-7 10-14 5-13 3-8 6-11	0-2 0-1 0-2 2-5 2-4	0-0 4-6 4-8 0-0 2-7	0-3-3 5-4-9 1-5-6 1-0-1 2-1-3	1 4 4 5 3	2 24 14 8 16	1 4 3 4 5	1 2 3 1 9	0 1 0 0 1	0 28 1 35 0 38 3 39 1 36
00 Pratt* 4 Hamm* 22 Abraham* 3 Crossin* 10 Coleman* 2 Jackson	1-7 10-14 5-13 3-8 6-11 1-2	0-2 0-1 0-2 2-5 2-4 1-2	0-0 4-6 4-8 0-0 2-7 0-0	0-3-3 5-4-9 1-5-6 1-0-1 2-1-3 0-0-0	1 4 4 5 3 1	2 24 14 8 16 3	1 4 3 4 5 0	1 2 3 1 9 0	0 1 0 0 1 0	0 28 1 35 0 38 3 39 1 36 0 5
00 Pratt* 4 Hamm* 22 Abraham* 3 Crossin* 10 Coleman* 2 Jackson 25 Tubbs	1-7 10-14 5-13 3-8 6-11 1-2 0-0	0-2 0-1 2-5 2-4 1-2 0-0	0-0 4-6 4-8 0-0 2-7 0-0 0-0	0-3-3 5-4-9 1-5-6 1-0-1 2-1-3 0-0-0 1-1-2	1 4 4 5 3 1 1	2 24 14 8 16 3 0	1 3 4 5 0 1	1 2 3 1 9 0 1		0 28 1 35 0 38 3 39 1 36 0 5 1 7
00 Pratt* 4 Hamm* 22 Abraham* 3 Crossin* 10 Coleman* 2 Jackson 25 Tubbs 34 Raboin	1-7 10-14 5-13 3-8 6-11 1-2	0-2 0-1 0-2 2-5 2-4 1-2	0-0 4-6 4-8 0-0 2-7 0-0	0-3-3 5-4-9 1-5-6 1-0-1 2-1-3 0-0-0 1-1-2 0-1-1	1 4 4 5 3 1	2 24 14 8 16 3	1 4 3 4 5 0	1 2 3 1 9 0	0 1 0 0 1 0	0 28 1 35 0 38 3 39 1 36 0 5
00 Pratt* 4 Hamm* 22 Abraham* 3 Crossin* 10 Coleman* 2 Jackson 25 Tubbs 34 Raboin Team	1-7 10-14 5-13 3-8 6-11 1-2 0-0 0-0	0-2 0-1 2-5 2-4 1-2 0-0 0-0	0-0 4-6 4-8 0-0 2-7 0-0 0-0 0-0	0-3-3 5-4-9 1-5-6 1-0-1 2-1-3 0-0-0 1-1-2 0-1-1 2-1-3	1 4 5 3 1 1 0	2 24 14 8 16 3 0	1 4 3 4 5 0 1 1	1 2 3 1 9 0 1 0		0 28 1 35 0 38 3 39 1 36 0 5 1 7 0 12
00 Pratt* 4 Hamm* 22 Abraham* 3 Crossin* 10 Coleman* 2 Jackson 25 Tubbs 34 Raboin Team	1-7 10-14 5-13 3-8 6-11 1-2 0-0 0-0 26-5	0-2 0-1 0-2 2-5 2-4 1-2 0-0 0-0 5 5-16	0-0 4-6 4-8 0-0 2-7 0-0 0-0 0-0 0-0	0-3-3 5-4-9 1-5-6 1-0-1 2-1-3 0-0-0 1-1-2 0-1-1 2-1-3 12-16-21	1 4 5 3 1 1 0	2 24 14 8 16 3 0	1 4 3 4 5 0 1 1	1 2 3 1 9 0 1 0		0 28 1 35 0 38 3 39 1 36 0 5 1 7
00 Pratt* 4 Hamm* 22 Abraham* 3 Crossin* 10 Coleman* 2 Jackson 25 Tubbs 34 Raboin Team TOTALS	1-7 10-14 5-13 3-8 6-11 1-2 0-0 0-0 26-55 47.3%	0-2 0-1 0-2 2-5 2-4 1-2 0-0 0-0 0-0 5 5-16 5 31.3%	0-0 4-6 4-8 0-0 2-7 0-0 0-0 0-0 0-0 0-0 0-0	0-3-3 5-4-9 1-5-6 1-0-1 2-1-3 0-0-0 1-1-2 0-1-1 2-1-3 12-16-21	1 4 5 3 1 1 0	2 24 14 8 16 3 0	1 4 3 4 5 0 1 1	1 2 3 1 9 0 1 0		0 28 1 35 0 38 3 39 1 36 0 5 1 7 0 12
00 Pratt* 4 Hamm* 22 Abraham* 3 Crossin* 10 Coleman* 2 Jackson 25 Tubbs 34 Raboin Team TOTALS SCORE BY PE	1-7 10-14 5-13 3-8 6-11 1-2 0-0 0-0 26-55 47.3%	0-2 0-1 0-2 2-5 2-4 1-2 0-0 0-0 5 5-16 5 31.3% 5 1st	0-0 4-6 4-8 0-0 2-7 0-0 0-0 0-0 0-0 0-0 10-21 0 47.6% 2nd	0-3-3 5-4-9 1-5-6 1-0-1 2-1-3 0-0-0 1-1-2 0-1-1 2-1-3 12-16-29 Total	1 4 5 3 1 1 0	2 24 14 8 16 3 0	1 4 3 4 5 0 1 1	1 2 3 1 9 0 1 0		0 28 1 35 0 38 3 39 1 36 0 5 1 7 0 12
00 Pratt* 4 Hamm* 22 Abraham* 3 Crossin* 10 Coleman* 2 Jackson 25 Tubbs 34 Raboin Team TOTALS SCORE BY PE Loyola	1-7 10-14 5-13 3-8 6-11 1-2 0-0 0-0 26-55 47.3%	0-2 0-1 0-2 2-5 2-4 1-2 0-0 0-0 5 5-16 5 31.3% 5 1st 42	0-0 4-6 4-8 0-0 2-7 0-0 0-0 0-0 0-0 0-0 10-21 0 47.6% 2nd 38	0-3-3 5-4-9 1-5-6 1-0-1 2-1-3 0-0-0 1-1-2 0-1-1 2-1-3 12-16-29 5 Total 80	1 4 5 3 1 1 0	2 24 14 8 16 3 0	1 4 3 4 5 0 1 1	1 2 3 1 9 0 1 0		0 28 1 35 0 38 3 39 1 36 0 5 1 7 0 12
00 Pratt* 4 Hamm* 22 Abraham* 3 Crossin* 10 Coleman* 2 Jackson 25 Tubbs 34 Raboin Team TOTALS SCORE BY PE	1-7 10-14 5-13 3-8 6-11 1-2 0-0 0-0 26-55 47.3%	0-2 0-1 0-2 2-5 2-4 1-2 0-0 0-0 5 5-16 5 31.3% 5 1st	0-0 4-6 4-8 0-0 2-7 0-0 0-0 0-0 0-0 0-0 10-21 0 47.6% 2nd	0-3-3 5-4-9 1-5-6 1-0-1 2-1-3 0-0-0 1-1-2 0-1-1 2-1-3 12-16-29 Total	1 4 5 3 1 1 0	2 24 14 8 16 3 0	1 4 3 4 5 0 1 1	1 2 3 1 9 0 1 0		0 28 1 35 0 38 3 39 1 36 0 5 1 7 0 12

GAME 2: Tigers Hold Off UMBC 60-55 To End Losing Streaks

TOWSON, Md. - Lawrence Hamm scored a game high 16 points to lead Towson to a 60-55 victory over local rival UMBC, ending a nine-game losing streak for the Tigers against the Retrievers.

Towson's victory ended a 14-game losing streak that stretched back into last season. The Tigers' last win was last January when they thumped James Madison 86-69. The win also ended a record six-game losing streak in the Towson Center for the Tigers.

There were three ties and five lead changes before a Tim Crossin three-pointer snapped a 23-23 tie and gave the Tigers a lead they would not relinquish. Towson went on to a five-point lead, 32-27, at the break.

A Jerrell Dinkins layup and a Chris Pugh jumper at the outset of the second half quickly evaporated Towson's lead to one, 32-31. Towson's Marc Pratt, Dennard Abraham and Crossin answered for a 6-0 Tigers' run. By the middle of the second half the Tigers had forged to an 11-point lead. The Retrievers got as close as 59-55 with 16 seconds left but it wasn't enough as Towson hung on.

Hamm showed the way for the Tigers with his 16 points and nine rebounds. Abraham posted the first double-double of his career at Towson with 13 points and 10 boards as the Tigers outrebounded the Retrievers 43-32.

Dinkins led UMBC with a career high 13 points and a team high six rebounds.

The Tigers rebounded from a dismal showing on the boards against Loyola with a 43-32 dominance in the UMBC victory. The Tigers had 19 fast break points against the Retrievers.

UMBC (1-1) 55

NRME 33 Zito* 40 Eshitetdd 11 Dinkins* 12 Pugh* 12 Pugh* 24 Hodges* 2 Greene 15 Bilal 23 Young 44 Housemai 54 Timba Team TOTRLS TIGERS (1-1	6-12 3-8 2-9 2-6 2-4 n 0-0 0-0 20-61 32.8%	3FG 0-1 0-4 1-4 0-5 3-7 2-5 1-3 0-0 0-0 7-29 24.1% 5		0-D-R 3-1-4 1-1-2 2-4-6 0-2-2 2-2-4 0-2-2 1-0-1 0-2-2 0-0-0 1-4-5 10-22-3	PF 3 3 1 2 2 2 1 8	TP 7 13 7 5 9 8 6 0 0 5 5 5	A 2 1 2 3 1 2 0 1 1 0 1 1 3 1 2 0 1 1 0 1 3	T 0 4 2 1 2 1 0 0 1 3	B 0 0 0 0 0 0 0 0 0 0 0 0 0 0 0 0 0 0 0	S MIN 1 37 1 13 1 24 1 32 0 26 1 25 2 13 1 12 0 15 0 3 8 200
NAME OO Pratt* 4 Hamm* 2 Abraham* 3 Crossin* 10 Coleman* 2 Jackson 25 Tubbs 34 Raboin 50 Plack Team	FG 3-9 7-12 6-9 3-5 1-5 0-2 2-5 3-5 0-0 25-52	3FG 0-2 0-0 1-2 2-4 0-2 0-1 0-1 1-2 0-0 : 4-14 28.6%		0-D-R 2-2-4 3-6-9 1-9-10 0-1-1 2-5-7 0-3-3 0-5-5 0-3-3 0-5-5 0-3-3 0-0-0 0-1-1 118-35-4	PF 0 3 4 0 2 1 3 1 0	TP 8 16 13 8 4 0 4 7 0 60	A 33462020 23	T 4 3 1 7 1 1 0 19	0 1 1 0 2 0 0	S MIN 3 23 0 35 1 30 1 36 2 33 0 12 0 14 0 17 0 0+ 7 200
SCORE BY PE UMBC Tigers Attendance - ⁻		lst 27 32	2nd 28 28	Total 55 60						

GAME 3: Tigers Pound Boards, Outmuscle Bears 71-66

TOWSON, Md. - Lawrence Hamm and Dennard Abraham combined for 30 points and 20 rebounds to lead Towson to a 71-66 victory over local rival Morgan State. The win enabled TU to even its series with the Bears, 11-11.

The Tigers flexed their muscles, pounding the ball inside to Hamm and Abraham. Hamm finished the game with 14 points and 11 rebounds, recording his ninth career double-double. Abraham, meanwhile, registered a team high 16 points and grabbled nine boards. Towson outrebounded Morgan 39-19 for the game.

Morgan countered with its backcourt tandem of Timothy Mathis and Joseph McLean. Mathis scored a career high 22 points. McLean pumped in 19. The Bears, were 9 of 21 beyond the arc.

A Mathis three-pointer lifted Morgan to a 28-26 lead with 5:44 left in the first half. That lead ballooned to eight points with 1:41 left before a Trevan Jackson free throw and a Sean Raboin layup cut it to five, 39-34, at intermission.

The Tigers attacked the Bears underneath in the second half. Hamm and Abraham combined for 22 points in the final 20 minutes. A jumper by Hamm put TU on top 48-46 at the 13:30 mark. The Tigers did not give up the lead after that. Morgan tied the game at 52-52 with 8:24 remaining but a Towson basket by Abraham propelled the Tigers to the front again.

Towson led by as much as seven, 66-59 with 3:02 on the clock but the pesky Bears wouldn't go away. It took a pair of free throws by Tim Crossin with three seconds left to really seal the victory. He was a perfect 9-9 from the charity stripe.

Crossin missed his first two attempts at the free throw line as a college player and then came back to hit all nine against Morgan. He became the first TU player in 2005-06 to play 40 minutes.

	כ אחטחו	тате	(0-6) 66							
12 33 1 21 5 32 4 55 Tea	NAME Lee* Berkley* Mathis* Gomes* McLean* Jenkins Warfield Reed McIver	FG 2-6 4-6 8-15 0-6 8-13 1-1 0-0 2-4 1-2	3FG 0-0 4-8 0-5 3-4 0-0 0-0 2-4 0-0	FT 2-4 1-1 2-2 0-0 0-0 0-0 0-0 0-0 0-0 0-0	0-D-R 1-6-7 0-3-3 0-1-1 0-2-2 1-2-3 0-0-0 0-1-1 0-0-0 1-0-1 0-1-1	PF 2 3 1 3 1 0 1 3	TP 6 9 22 0 19 2 0 6 2	A 1 0 6 3 6 0 2 0 0	T 3 1 2 2 0 2 1 0	B 3 0 0 0 0 0	S MIN 2 35 1 34 6 35 1 30 1 37 0 6 0 10 0 8 0 5
	TALS 2	26-53			3-16-19	16	66	18	14	6	11200
тю	BERS (2-1		42.9%	/1.4%							
_	NAME	FG	ЗFG	FT	O-D-R	PF	TP	A	т	в	S MIN
00	Pratt*	3-4	1-1	0-0	1-2-3	1	7	0	5	0	0 15
4	Hamm*	6-12	0-2	2-3	5-6-11	3	14	1	2	1	0 31
22											
	Abraham*	7-14	1-2	1-2	3-6-9	3	16	4	3	0	1 32
З	Crossin*	1-6	1-4	9-9	0-1-1	2	12	6	5	0	4 40
3 10	Crossin* Coleman*	1-6 3-5	1-4 0-0	9-9 3-4	0-1-1 0-2-2	2 1	12 9	6 1	5 0	0	4 40 0 26
З	Crossin*	1-6	1-4	9-9	0-1-1	2	12	6	5	0	4 40
3 10 2	Crossin* Coleman* Jackson	1-6 3-5 1-2	1-4 0-0 0-1	9-9 3-4 1-2	0-1-1 0-2-2 0-1-1	2 1 2	12 9 3	6 1 1	5 0 0	0 0 0	4 40 0 26 3 14
3 10 2 25 34 Tea	Crossin* Coleman* Jackson Tubbs Raboin m	1-6 3-5 1-2 3-5 1-4	1-4 0-0 0-1 0-0 0-1	9-9 3-4 1-2 2-2 0-1	0-1-1 0-2-2 0-1-1 3-4-7 1-2-3 1-1-2	2 1 2 1 2	12 9 3 8 2	6 1 1 0 1	5 0 3 1		4 40 0 26 3 14 0 17 1 25
3 10 2 25 34 Tea	Crossin* Coleman* Jackson Tubbs Raboin m TALS	1-6 3-5 1-2 3-5	1-4 0-0 0-1 0-0 0-1	9-9 3-4 1-2 2-2 0-1	0-1-1 0-2-2 0-1-1 3-4-7 1-2-3 1-1-2	2 1 2 1 2	12 9 3 8 2	6 1 1 0 1	5 0 0 3		4 40 0 26 3 14 0 17
3 10 25 34 Tea TO 1	Crossin* Coleman* Jackson Tubbs Raboin m TALS	1-6 3-5 1-2 3-5 1-4 25-52 48.1%	1-4 0-0 0-1 0-0 0-1 3-11	9-9 3-4 1-2 2-2 0-1 18-23	0-1-1 0-2-2 0-1-1 3-4-7 1-2-3 1-1-2	2 1 2 1 2	12 9 3 8 2	6 1 1 0 1	5 0 3 1		4 40 0 26 3 14 0 17 1 25
3 10 25 34 Tea TO1	Crossin* Coleman* Jackson Tubbs Raboin m FALS CORE BY PEF rgan	1-6 3-5 1-2 3-5 1-4 25-52 48.1%	1-4 0-0 0-1 0-0 0-1 3-11 27.3%	9-9 3-4 1-2 2-2 0-1 18-23 78.3%	0-1-1 0-2-2 0-1-1 3-4-7 1-2-3 1-1-2 814-25-3	2 1 2 1 2	12 9 3 8 2	6 1 1 0 1	5 0 3 1		4 40 0 26 3 14 0 17 1 25

GAME 4: Spartans Steal Home Opener From Tigers 78-49

NORFOLK, Va. - If the Tigers couldn't have played any worse, Norfolk couldn't have played any better as the Spartans beat TU 78-49, coming up with a school record 20 steals to do it.

The loss was Pat Kennedy's worst in his two years as Towson's head coach. It was Norfolk's home opener after four road losses.

Norfolk's stealing, that contributed to 31 Towson turnovers, wasn't the only factor. The Tigers simply went cold, especially early. They didn't score until the game was almost four minutes old when a Marc Pratt three-pointer lit up Towson's side of the scoreboard.

The Tigers never led but tied the score twice in the early going when Norfolk was off to a slow start too. A 10-0 run finally vaulted the Spartans into a 19-7 lead at the 9:36 mark of the first period. Seven minutes later NSU was up by 14. Treys by Tim Crossin and Rocky Coleman helped to thin the Spartan's margin to 11 at the break.

In the second half the Tigers fell ill to the foul bug. By the 10:00 mark starters Crossin, Lawrence Hamm and Dennard Abraham, the guts of the Tigers' offense, were on the bench with four fouls each. Sensing the weakness the Spartans closed in for the kill. It came at the 7:30 mark when Keith Young sank a three-pointer to put NSU up by a dozen. The Spartans outscored Towson 27-10 the rest of the way.

Crossin was the only player in double figures for the Tigers with 12 points, scored by hitting four treys. Towson shot 33 per cent from the floor. Young and Calvin Brown shared game high scoring honors with 15 points each.

TIGERS (2-2) 49

NAME	FG	3FG	FT	0-D-R	PF	TΡ	A	т		S MIN
00 Pratt*	1-3	1-2	0-0	1-1-2	2	з	1	2	0	0 16
4 Hamm*	3-5	0-0	1-2	0-8-8	4	7	0	З	1	2 35
22 Abraham*	3-13	0-2	0-3	0-3-3	5	6	0	2	0	0 27
3 Crossin*	4-11	4-10	0-0	1-2-3	4	12	З	5	0	0 29
10 Coleman*	2-8	1-5	2-2	1-4-5	2	7	З	4	0	2 28
2 Jackson	1-4	0-1	1-2	3-1-4	1	з	1	З	0	1 17
20 Barb	0-1	0-1	0-0	0-1-1	1	0	1	З	0	09
25 Tubbs	1-2	0-0	2-3	2-0-2	0	4	0	4	0	18
34 Raboin	2-4	1-3	2-3	2-2-4	0	7	0	4	0	1 22
50 Plack	0-0	0-0	0-0	0-0-0	1	0	0	1	0	07
54 Dublin	0-0	0-0	0-0	0-0-0	0	0	1	0	0	0 2
Team				2-3-5						
TOTALS	17-51	7-24	8-15	2-25-3	720	49	10	31	1	7 200
	33.3%	29.2%	53.3%	6						
NORFOLK S	STAT	E (1-4) 78							
NAME	FG	3FG	FT	O-D-R	PF	TP	A	т	Б	S MIN
22 Dunkley*	2-9	0-0	2-2	1-4-5	2	6	ï	3	0	4 16
50 Ogunride*		0-0	3-3	4-4-8	3	9	ò	2	ō	0 22
42 Brown*	6-7	0-0	3-4	3-1-4	1	15	n	2	1	2 23
1 Al'Davon*	2-7	1-2	0-0	0-4-4	4	5	6	2	ò	3 27
5 Murphy*	5-17	0-8	2-3	3-5-8	ñ	12	1	2	ō	2 32
2 Young	5-6	2-3	3-4	0-0-0	ĩ	15	2	1	n	3 23
3 Faulcon	1-1	0-0	0-2	0-0-0	i	2	n	i	ō	0 6
10 Cann	0-1	0-0	0-0	0-1-1	n	ō	2	i	n	08
15 Coleman	1-1	0-0	0-0	0-0-0	ī	2	0	Ó	ō	0 3
23 Lyons	0-0	0-0	1-4	0-0-0	Ó	1	ī	ō	ō	1 3
33 Gordon	2-3	1-1	0-0	1-1-2	ī	5	Ó	2	ō	1 11
44 Gary	2-2	0-0	2-2	0-2-2	3	6	ō	1	1	1 13
45 Vickers	0-0	0-0	0-0	0-0-0	ō	ō	ī	Ó	Ó	0 13
Team				1-2-3						
	29-62	4-14	16-25	13-27-4	018	78	18	17	42	20200
		28.6%								
SCORE BY PER		lst	2nd	Total						
Tigers		23	26	49						
Norfolk State		34	44	78						
				. 5						
Attendance - 2	,022									

GAME 5: Hamm Nets Career High As Tribe Falls 76-45

TOWSON, Md. - Lawrence Hamm scored a career high 29 points to lead Towson to a 76-45 victory over William & Mary as the Tigers won their Colonial Athletic Association league opener for the first time.

The 31-point difference was the first 30 point plus margin for Towson since March 7, 1992 when the Tigers beat Buffalo 122-58 in the opening round of the East Coast Conference Tournament. It was the first time the Tigers had allowed less than 50 points in a game since a 60-45 win over UMES on December 12, 2002.

Tim Crossin's first three-pointer put Towson out front 7-4 and started an 18-1 run for a 17-point lead with 11:10 left in the first half. The Tribe cut the lead to 10 points, 24-14, at the 7:58 mark but never got closer the rest of the game.

TU went on to 42-20 halftime lead with Hamm and Crossin combining for 29 points. Hamm's dunk with 4:29 remaining in the game gave Towson's its biggest lead, 34 points (72-38).


The Tigers shot 50 per cent from the field, led by Hamm's 13 of 15 showing. Crossin, who pumped in a career high 19 points, was 7 of 8 from the field including a 5 for 6 effort from beyond the arc. He also dished out 7 assists, collected 6 rebounds and had 6 steals. Hamm grabbed a game high 8 rebounds.

Forward Sean Raboin came off the bench to score a career high nine points. Rocky Coleman recorded a team high nine assists.

WILLIAM & MARY (4-2, 0-2) 45

<u></u>				<u>, o</u>	-, 43							
	NAME	FG	3FG	FT	0-D-R	PF	TP	A	т	в		
13	Kisielius*	2-4	0-2	1-2	0-0-0	0	5	1	4	0		17
45	Cofield*	0-2	0-0	2-4	2-2-4	0	2	0	1	0		4
12	Hutt*	0-0	0-0	4-6	4-0-4	2	4	0	1	1		0
1	Baker*	2-11	2-9	2-4	0-2-2	1	8	2	З	0		23
24	Payton*	2-6	0-0	1-1	2-0-2	2	5	0	З	0		19
00	Loehrke	5-6	0-0	0-0	2-1-3	1	10	1	2	2	0 1	12
з	Trumbowe	r0-3	0-2	0-0	1-1-2	1	0	0	2	0	0	11
4	Smith	1-1	0-0	3-4	1-2-3	1	5	0	0	0	21	15
11	Mann	0-5	0-3	0-0	0-2-2	1	0	0	1	0	1 1	15
15	Stein	0-0	0-0	0-0	1-1-2	0	0	0	З	1	11	12
20	Carrabine	1-5	0-4	0-0	0-1-1	0	2	0	0	0	01	0
21	Smith	0-1	0-1	1-2	0-3-3	0	1	0	2	0	0	6
22	Mokris	0-1	0-1	0-0	0-2-2	1	0	з	0	0	01	15
23	Darnell	0-5	0-3	1-2	0-1-1	0	1	0	1	0	0 1	15
25	Stratton	1-1	0-0	0-0	0-0-0	0	2	0	0	0	1	6
Теа	m				2-2-4							
тот	ALS	14-51	2-25	15-25	i15-20-3	3510	45	7	23	4	72	00
		27.5%	8.0%	60.0%								
	<i>i</i>											
TIC	Bers (3-1	2, 1-0) 76									
	NAME	FG	ЗFG	FT	0-D-R	PF	TΡ	A	т	в	SN	IIN
00	Pratt*	1-8	0-2	0-0	3-3-6	з	2	1	З	Ο	2 2	29

	NAME	FG	3FG	FT	0-D-R	PF	TΡ	A	т	в	s	MIN	
00	Pratt*	1-8	0-2	0-0	3-3-6	з	2	1	З	0	2	29	
4	Hamm*	13-15	0-0	3-3	4-4-8	з	29	2	2	1	4	33	
22	Abraham*	1-8	0-3	2-2	2-3-5	5	4	1	2	0	1	21	
2	Jackson*	2-6	1-2	0-0	0-2-2	з	5	1	2	0	2	28	
з	Crossin*	7-8	5-6	0-0	0-6-6	з	19	7	4	0	6	34	
10	Coleman	1-4	0-1	0-0	1-1-2	0	2	9	0	0	з	16	
20	Barb	0-0	0-0	0-0	0-1-1	0	0	0	0	0	0	2	
25	Tubbs	3-7	0-0	0-0	1-3-4	з	6	1	З	0	1	18	
30	Hibbert	0-0	0-0	0-0	0-0-0	0	0	0	0	0	0	1	
34	Raboin	3-8	1-5	2-2	1-1-2	2	9	0	2	0	0	15	
50	Plack	0-0	0-0	0-0	0-0-0	2	0	0	0	0	0	2	
54	Dublin	0-0	0-0	0-0	0-1-1	0	0	0	0	0	0	1	
Tea	m				1-2-3								
TOT	ALS	31-64	7-19	7-71	3-27-40	24	76	22	18	1	19	200	
		48.4%	36.8%	100%									
SCO	DRE BY PE	RIODS	lst	2nd	Total								
Willi	am & Mary	1	20	25	45								
Tige	rs		42	34	76								
Atte	endance - 1	127											



Did You Know This About Last Season ...

An Even Dozen: 12 wins were the most for Towson in five years.

Most Improved: Towson distinguished itself as the most improved team in the CAA in 2005-06 regular season. The Tigers vaulted from 5-24 in 2004-05 to 12-16, a plus 7.5 difference, tops in the league. Their 8-10 record in league play was the Tigers' best in five years of membership in the CAA. The 8 wins were more than the three previous CAA seasons when Towson was a combined 7-47.

First Honors: Gary Neal and Lawrence Hamm became the first Tigers ever named to en All-CAA post-season basketball team. Neal was selected to the 2nd Team and Hamm to the 3rd Team. Tim Crossin was named to the CAA's All-Rookie team and was given serious consideration for the league's Rookie of the Year award. In the previous five years the only honor earned by a Towson player was Lawrence Hamm's All-Rookie Team selection in 2003.

Players of the Week: The Tigers piled up CAA Player of the Week honors in 2005-06. Heading into the last week of the season Towson's Gary Neal was the only player in the CAA named Player of the Week three times. Tim Crossin was cited twice as Rookie of the Week. The four years prior TU had received just one Player of the Week honor.

Beyond the Arc: The Tigers set program records for 3-point field goals made (185) and attempted (543) in a season. Gary Neal showed the way, shooting .405 (60 of 148) from beyond the arc.

Attendance Records: Pat's Cats caught the fancy of college basketball fans in the area. The Tigers drew 24,626 for the season, a dramatic increase over the 17,091 in the previous year. The crowd of 4,006 for the home finale was the largest Towson Center audience since 1997 when 5,086 fans attended the Towson-Michigan game.

Road Kill: Tigers went from one road victory in 2004-05 to 5 road wins in 2005-06. The 69-66 win at Lehigh ended a 14-game roadlosing streak and marked the 425th victory of coach Pat Kennedy's career. It was one of 3 losses (11 wins) at home for Lehigh last year. **A Rare Loss:** In their very next outing the Tigers upended the College of Charleston 86-75, snapping a 7-game home winning streak in Kresse Arena where they have lost less than 40 games since that facility opened 24 years ago. In the last 4 years the Cougars were 41-5 at home. They were 18-1 the last 2 years.

VCU Stopped: Virginia Commonwealth was the only opponent in the CAA that Towson had never beaten. The Rams entered the February 15th showdown in the Towson Center with a perfect 10-0 record against the Tigers. Dennard Abraham scored a career high 27 points to show the way. VCU's streak ended with a 59-57 Tigers' victory.

Dukes Decked: The Tigers' impressive 99-84 win at JMU stopped a 29-game roadlosing streak against CAA opponents. Gary Neal scored a career high 40 points. It proved to be the only 40-point game in the CAA and the league's single game high for 2005-06, marking the 12th 40-point effort in CAA history. The 99 points were the most allowed by the Dukes all year, and the most points scored by the Tigers in a game since they pounded Washington College 105-86 in 1995.

Pride Hurt: After tagging James Madison, the Tigers returned home to the Towson Center where they stung Hofstra 94-91, ending the Pride's 6-game winning streak it brought into the contest, and halting a 6-game winning streak against TU. Towson was one of just four CAA teams to hand Hofstra a loss, and it was the Pride's worst defeat of the entire year. It was the only time Hofstra gave up 90 or more points in a game all season. It marked the first time since 1991-92 that Towson had scored in the 90's in consecutive games. Hofstra went on to play in the NIT. The Pride's loss to Towson, by the way, probably cost Hofstra the NCAA at-large bid.

Tribe Humbled: The Tigers' 76-45 victory over William & Mary was the first 30-point plus margin of victory for Towson since March 7, 1992 when the Tigers beat the University of Buffalo 122-58 in the opening round of the East Coast Conference Tournament It was the first time the Tigers had allowed less than 50 points in a game since a 60-45 win over UMES on December 12, 2002. Also, it marked the first time Towson had ever won its league opener in CAA play.

GAME 6: High Scoring Huskies Top Tigers 89-67

BOSTON, Mass. - The Tigers squared off with the highest scoring team in the CAA but couldn't slow the Huskies down as Northeastern came away with an 89-67 victory.

It was the Huskies largest margin of victory over Towson in the 15-game series which the Tigers still lead, 8-7.

The Huskies, off to their best start in 23 years, came out running and gunning, jumping off to a 13-0 lead in the first 2:22 of the game. The Tigers trimmed the lead to six, 13-7 but a 10-2 run opened it up again for NU. Towson cut the margin to a single digit, 23-22, with 7:54 to play in the first half but that was as close as the Tigers would get the rest of the way.

The Huskies steadily pulled away in the second half building to their largest lead, 89-63, with 34 seconds left in the game.

The Huskies were led by the CAA's top scorer, senior guard Jose Barea who registered a game high 27 points. He also dished out 11 assists and collected 7 rebounds. His backcourt mate, junior Bobby Kelly, added 18 points, hitting 4 of 5 three pointers.

Dennard Abraham paced the Tigers with 16 points. Lawrence Hamm and Tim Crossin each netted 15. Hamm grabbed a game high 8 rebounds.

Northeastern, the leading field goal shooting team in the CAA with a .514 clip, shot 52.6% from the floor. On the defensive end, the league's top shot blocker, Shawn James, blocked 8 shots.

It was the sixth time in Hamm's career he has played the entire 40 minutes of a game. Rocky Coleman did not make the trip due to academic commitments.

TIGERS (3-3, 1-1) 67

00 4 22 3 20 25 34 54 Tea		FG 1-4 5-14 7-15 5-12 0-3 0-0 2-4 3-4 1-5	3FG 1-2 2-6 2-5 0-2 0-0 1-2 0-0	FT 0-0 4-4 0-0 3-4 0-0 0-0 2-2 3-4	D-D-R 3-1-4 2-6-8 1-1-2 0-4-4 0-1-1 0-0-0 1-0-1 4-1-5 1-2-3 1-3-4	PF 0 2 4 4 0 2 1 1	TP 3 15 16 15 0 4 9 5	A 1 1 2 3 0 1 2 1	T 1 5 1 3 1 1 3 2	B 1 0 0 0 1 0	1 2 1 4 2 0 1 1 0	MIN 15 40 31 36 15 3 9 26 25
TO.		24-61			13-19-3	2 17	67	12	20	з	12	200
		39.3%	38.9%	85./%	0							
NC	RTHEAS	TERN	I (6-1,	2-0)	89							
	NAME	FG	3FG	FT	O-D-R	PF	TP	A	т	в	s	MIN
5	Barea*	9-13	3-7	6-7	2-5-7	З	27	11	6	0	2	33
12	A Davis*	1-6	1-5	0-0	1-3-4	0	з	1	1	0	1	23
14	B Davis*	3-6	2-2	1-2	2-4-6	1	9	0	2	0	2	19
21	James*	4-8	0-1	3-4	2-3-5	1	11	0	4	8	2	30
22	Kelly*	7-10	4-5	0-1	0-4-4	1	18	1	1	0	3	32 9
4	Cyprian Martinez	0-2 0-3	0-1 0-2	0-0 0-0	0-0-0 0-1-1	3 3	0	0 2	1	0	0	9 13
15	Farmer	2-4	1-3	2-2	0-0-0	3	7	2	0	0	U O	7
20	Smith	0-1	0-1	0-0	0-0-0	0	ó	n	0	n	0	í
33	Cole	4-4	0-0	6-6	1-2-3	2	14	n	ō	n	2	24
44	Brickleu	0-0	0-0	0-0	0-0-0	ō	0	1	ō	ō	ō	2
50	Washingto		0-0	0-0	1-1-2	ī	ō	Ó	1	ō	ō	7
Теа					0-1-1							
TO					9-24-3	315	89	16	17	8	12	200
		52.6%	40.7%	81.8%								
SC	ORE BY PER	RIODS	lst	2nd	Total							
Tige			32	35	67							
Nor	theastern		47	42	89							
Att	endance - 3	,155										

Contraction Traces Com

GAME 7: AU Sprays Treys To Beat Tigers 74-70

WASHINGTON, D.C. - American University figured the best way to beat Towson's zone was to shoot its way out and that's exactly what the Eagles did as they drained a school record 15 three pointers to defeat the Tigers 74-70.

The Tigers got off to a great start, jumping out to a 10-0 lead in the first 2:40 of the game. The Eagles then concluded that to score they had to shoot the ball. They inserted Garrison Carr into the game and he immediately began firing threepointers. He didn't stop until he'd scored a career high 25 points.

TU's lead slowly evaporated under the barrage. The Tigers held off the Eagles until the final 12 seconds of the first half. That's when Andre Ingram hit a trey to send AU into the lockeroom with 31-30 lead.

Lawrence Hamm scored the first points of the second half on a putback, giving Towson its final lead of the contest, 32-31. Brayden Billbe got the lead right back for AU with a layup. That ignited a 17-5 run fueled by four three-pointers. By the 10:00 mark of the second half the Eagles were up by their biggest margin, 17 (61-44).

The Tigers then rallied behind Hamm, Dennard Abraham and Marc Pratt who combined for the rest of Towson's points. The Tigers cut AU's lead to two points twice. Abraham's jumper with 1:05 left to play lifted the Tigers to within 72-70. But Billbe got the two points right back for AU when he scored on a layup on a nifty assist from Carr with 32 seconds left.

On their last trip down the floor TU failed to rebound a missed shot with 14 seconds remaining. AU controlled the ball the rest of the way.

Carr led all scorers with a career high 25 points, making 6 of 10 threes. Ingram added 15 points, all from beyond the arc. As a team AU made 27 field goals of which 15 were good from three-point land. Pratt finished with a career high 18 points.

TIGERS (3-4) 70 FT 0-D--R PF TP 2-2 0-2-2 1 18 0-0 3-4-7 3 20 2-2 1-7-8 2 12 1-2 0-3-3 1 4 1-2 1-2-3 2 10 2-2 0-2-2 0 6 NAME 00 Pratt* 4 Hamm* **T B S MIN** 2 2 1 32 2 5 1 37 1 1 0 36 **A** 0 4 3 FG 3FG 6-10 9-13 4-5 2-2 4 22 Abraham* 4-12 2-6 12 4 10 6 0 0 Crossin* Jackson* Coleman 5 0 5 35 2 0 2 28 3 0 3 17 3 2 10 1-8 4-6 1-4 1-2 6 4 2 2-3 0-1 25 Tubbs 34 Raboin n-1 **n-n** 0-0 0-0-0 0 0-0-0 0-1-1 1-1-2 0-2 0-2 0-0 TOTALS 26-5510-22 8-106-22-28 9 70 19 15 9 12200 47.3% 45.5% 80.0% AMERICAN UNIVERSITY (2-6) 74 T B S MIN 3 1 2 29 4 0 0 29 2 0 1 33 2 0 0 18 0 0 1 29 2 0 0 16 1 0 1 21 FT O-D-R PF NAME FG 3FG **TP** 10 2 15 9 **A** 4 6 4 1 4 2 0 4 2-2-4 1-1-2 2-5-7 4 Billbe^{*} 5-10 1-4 0-0 0-0 0-2 5-10 3-7 0-0 1-1-2 0-0 2-5-7 0-0 0-2-2 Mercer 3 Mercer* 1-4 20 Ingram* 5-14 21 Eitutavics* 3-7 5 Carr 8-13 14 Gilmore 0-2 34 Lay 2-8 43 Lekavicius 2-2 0 2 0 0 1 3-3 0-0 0-2 0-2-2 1-2-3 1-4-5 25 0 4 5 6-10 0-1 1-1 0-0 0-0-0 10011 6-2-8 TOTALS 27-65 15-31 5-7 17-24-41 9 74 25 17 2 6200 41.5% 48.4% 71.4% SCORE BY PERIODS 2nd lst 30 40 74 70 Tigers AU 31 43 Attendance - 1,313

GAME 8: Neal Debuts With 28 Points But Keydets Prevail 80-78

TOWSON, Md. – Despite a memorable debut by junior guard Gary Neal, visiting VMI rallied from a 17-point first half deficit to post an 80-78 win.

A transfer from LaSalle Neal scored a game high 28 points in 29 minutes, registering 14 points in his first 5 minutes on the floor. He shot 10-for-18 from the floor, grabbed 5 rebounds and had a career high 8 assists. He also tied TU's single game record with six three-point baskets.

However, Reggie Williams countered with a team high 27 points and nailed four clutch free throws in the final 39 seconds as VMI notched its fifth game in a row, stretching its longest winning streak in nine years.

VMI took the lead for good with 1:14 remaining when Travis Holmes made an acrobatic layup driving down the lane, giving VMI a 73-71 lead. The Keydets were a perfect 9 for 9 from the charity stripe in the final minute of the game.

Led by Neal, the Tigers threatened to blow the game wide open in the first half. Neal entered the game at the 14:42 mark and exploded for 14 points in his first 5:24 as Towson opened up a 28-11 lead. Neal made his first four shots from the floor, including three three-pointers.

However, Williams led a VMI rally as the Keydets closed the half with a 14-2 run to cut the Tigers' lead to 34-32 at halftime. VMI held Towson to one basket in the final eight minutes of the half. Over the final eight minutes of the game, there were 5 ties and 6 lead changes.

Lawrence Hamm was almost overshadowed by Neal's performace. He shot 8-for-10 from the floor.

The Tigers 73.9 per shooting from the floor in the second half was their best half from the field since shooting 72.7% for a 20 minute period at Delaware on December 12, 1993.

VMI (5-4) 80

	11 (5-4) 8	iu ii										
4 22 55 3 24 2 5 12 15 23 34 Tea	NAME Mankewi.* Murrer* Williams C.Holmes* Castleb.* Bell Robinson Christians Beverly T. Holmes McCargo	0-2 0-2 0-2 . 0-0 0-0	3FG 0-0 1-4 3-8 2-7 0-1 0-0 0-2 0-0 0-0 1-7 0-0	FT 4-5 3-3 4-5 5-5 0-0 1-2 0-0 0-0 0-0 0-0 0-1 0-0	D-D-R 1-0-1 7-4-11 2-1-3 0-1-1 2-2-4 2-4-6 0-0-0 0-0-0 0-0-0 1-4-5 0-0-0 1-0-1	PF 5 4 3 1 0 1 0 2 0	TP 12 16 27 15 0 1 0 0 9 0	P 1 3 1 7 3 1 1 0 3 0	T 1 1 3 1 0 0 0 0	B 0 0 0 0 0 0 0 0 0 0		MIN 24 34 39 34 11 18 4 6 4 25 1
			7 00	17 01			~~	~~	-	1	~	200
101		28-63	24.1% 8		16-16-32	210	80	20	'		3	200
			2-4.170 0	1.0 %								
TIC	ers (3-	5) 78										
	NAME	FG	3FG	FT			TD	A	т	-	~	MIN
		FU	эго	FT	0-D-R	PF	TΡ	н		в	S	
00	Pratt*	0-4	0-3	0-0	0-3-3	1	0	0	1	0	0	17
4	Pratt* Hamm*	0-4 8-10	0-3 0-0	0-0 5-6	0-3-3 5-7-12	1 3	0 21	0 3	1 2	0 0	0	17 40
4 22	Pratt* Hamm* Abraham*	0-4 8-10 3-3	0-3 0-0 0-0	0-0 5-6 1-5	0-3-3 5-7-12 0-3-3	1 3 1	0 21 7	0 3 1	1 2 1	0 0 2	0 0 0	17 40 21
4 22 3	Pratt* Hamm* Abraham* Crossin*	0-4 8-10 3-3 5-9	0-3 0-0 0-0 4-8	0-0 5-6 1-5 0-0	0-3-3 5-7-12 0-3-3 1-0-1	1 3 1 4	0 21 7 14	0 3 1 3	1 2 1 1	0 0 2 0	0 0 0 1	17 40 21 37
4 22 3 10	Pratt* Hamm* Abraham* Crossin* Coleman*	0-4 8-10 3-3 5-9 2-5	0-3 0-0 0-0 4-8 0-1	0-0 5-6 1-5 0-0 0-0	0-3-3 5-7-12 0-3-3 1-0-1 0-1-1	1 3 1 4 4	0 21 7 14 4	0 3 1 3 4	1 2 1 1 3	0 2 0 0	0 0 1 1	17 40 21 37 24
4 22 3 10 14	Pratt* Hamm* Abraham* Crossin* Coleman* Neal	0-4 8-10 3-3 5-9 2-5 10-18	0-3 0-0 0-0 4-8 0-1 6-13	0-0 5-6 1-5 0-0 0-0 2-2	0-3-3 5-7-12 0-3-3 1-0-1 0-1-1 1-4-5	1 3 1 4 4 4	0 21 7 14 4 28	0 3 1 3 4 8	1 2 1 1 3 2	0 2 0 2 2	0 0 1 1 0	17 40 21 37 24 29
4 22 3 10 14 25	Pratt* Hamm* Abraham* Crossin* Coleman* Neal Tubbs	0-4 8-10 3-3 5-9 2-5 10-18 1-2	0-3 0-0 4-8 0-1 6-13 0-0	0-0 5-6 1-5 0-0 0-0 2-2 0-2	0-3-3 5-7-12 0-3-3 1-0-1 0-1-1 1-4-5 1-2-3	1 3 1 4 4 4 1	0 21 7 14 4 28 2	0 3 1 3 4 8 0	1 2 1 1 3 2 1	0 2 0 2 0 2 0	0 0 1 1 0 0	17 40 21 37 24 29 10
4 22 3 10 14 25 34	Pratt* Hamm* Abraham* Crossin* Coleman* Neal Tubbs Raboin	0-4 8-10 3-3 5-9 2-5 10-18 1-2 1-2	0-3 0-0 4-8 0-1 6-13 0-0 0-1	0-0 5-6 1-5 0-0 0-0 2-2 0-2 0-2	0-3-3 5-7-12 0-3-3 1-0-1 0-1-1 1-4-5 1-2-3 1-2-3	1 3 1 4 4 4 1 0	0 21 7 14 4 28 2 2	0 3 1 3 4 8 0 4	1 2 1 1 3 2 1 0	020200		17 21 37 24 29 10 14
4 22 3 10 14 25	Pratt* Hamm* Abraham* Crossin* Coleman* Neal Tubbs Raboin Plack	0-4 8-10 3-3 5-9 2-5 10-18 1-2	0-3 0-0 4-8 0-1 6-13 0-0	0-0 5-6 1-5 0-0 0-0 2-2 0-2	0-3-3 5-7-12 0-3-3 1-0-1 0-1-1 1-4-5 1-2-3	1 3 1 4 4 4 1	0 21 7 14 4 28 2	0 3 1 3 4 8 0	1 2 1 1 3 2 1	0 2 0 2 0 2 0	0 0 1 1 0 0	17 40 21 37 24 29 10
4 22 3 10 14 25 34 50 Tea	Pratt* Hamm* Abraham* Crossin* Coleman* Neal Tubbs Raboin Plack m	0-4 8-10 3-3 5-9 2-5 10-18 1-2 1-2 0-1	0-3 0-0 4-8 0-1 6-13 0-0 0-1	0-0 5-6 1-5 0-0 2-2 0-2 0-2 0-0 0-0	0-3-3 5-7-12 0-3-3 1-0-1 0-1-1 1-4-5 1-2-3 1-2-3 0-0-0	1 3 4 4 1 0	0 21 7 14 28 2 2 0	0 3 4 8 0 4 0	1 2 1 3 2 1 0 0	0 2 0 2 0 2 0 0 0		17 21 37 24 29 10 14
4 22 3 10 14 25 34 50 Tea	Pratt* Hamm* Abraham* Crossin* Coleman* Neal Tubbs Raboin Plack m	0-4 8-10 3-3 5-9 2-5 10-18 1-2 1-2 0-1 30-54	0-3 0-0 4-8 0-1 6-13 0-0 0-1 0-1	0-0 5-6 1-5 0-0 2-2 0-2 0-2 0-0 0-0 8-15	0-3-3 5-7-12 0-3-3 1-0-1 0-1-1 1-4-5 1-2-3 1-2-3 0-0-0 1-0-1 0-22-3	1 3 4 4 1 0	0 21 7 14 28 2 2 0	0 3 4 8 0 4 0	1 2 1 3 2 1 0 0	0 2 0 2 0 2 0 0 0		17 40 21 37 24 29 10 14 8
4 22 3 10 14 25 34 50 Tea TO	Pratt* Hamm* Abraham* Crossin* Coleman* Neal Tubbs Raboin Plack m TRLS	0-4 8-10 3-3 5-9 2-5 10-18 1-2 1-2 0-1 30-54 55.6%	0-3 0-0 4-8 0-1 6-13 0-0 0-1 0-0 10-26	0-0 5-6 1-5 0-0 2-2 0-2 0-2 0-0 0-0 8-15	0-3-3 5-7-12 0-3-3 1-0-1 0-1-1 1-4-5 1-2-3 1-2-3 0-0-0 1-0-1 0-22-3	1 3 4 4 1 0	0 21 7 14 28 2 2 0	0 3 4 8 0 4 0	1 2 1 3 2 1 0 0	0 2 0 2 0 2 0 0 0		17 40 21 37 24 29 10 14 8

GAME 9: Tigers Buckle Under Orange Crunch, 86-52

WILKES BARRE, Pa. - Hometown hero Gerry McNamara gave the Wilkes-Barre fans the show they came to see in leading Syracuse to an 86-52 win over the Tigers in a sold-out Wachovia Center as the Orange picked up its 7th win in a row while handing Towson is 4th straight loss.

Towson never led but climbed out of an early hole when a 7-0 run tied the game at 11-11 at the 13:13 mark of the first half. But from there it was all Orange. A 14-0 run near the end of the first half was the killer, vaulting Syracuse to an eventual 42-20 lead at the break.

The Orange kept up the pace in the second half, building to a 37-point lead as their height advantage and quickness proved too much for Towson to handle.

McNamara finished the game with 20 points and 7 assists to the delight of the 8,209 who showed to watch him perform. Demetrius Nichols actually had the game high, 25 points.

Gary Neal, making his first start for Towson, was the only Tiger in double figures, netting 19 points and 7 rebounds. Freshman guard Tim Crossin, the other hometown player in the game, finished with 6 points.

The loss dropped Towson's record against Big East opponents to 2-13. Towson's Big East wins are against St. John's in the 1993 Pre-Season NIT and against West Virginia in 1994 in a game played at Shepherd College on a neutral floor.

TIGERS (3-6) 52

2

NAME	FG	3FG	FT	O-D-R	PF	TΡ	A	TBSMIN	
Pratt*	2-2	2-2	0-0	0-0-0	1	6	1	10119	
Hamm*	2-7	0-0	4-8	0-3-3	2	8	2	3 0 1 39	
Abraham*	2-8	0-2	0-4	0-3-3	4	0	1	0 1 1 26	
Crossin*	2-7	2-6	0-0	0-3-3	4	6	4	3 1 1 27	
Neal*	7-17	3-11	2-3	1-6-7	4	19	З	80433	
Jackson	0-1	0-1	0-0	0-0-0	1	0	0	0006	
Coleman	1-4	0-1	1-2	0-1-1	1	з	З	30117	
Barb	0-0	0-0	0-0	0-0-0	0	0	0	0001	
Tubbs	2-3	0-0	0-0	3-1-4	з	4	0	20010	
Hibbert	0-0	0-0	0-0	0-0-0	0	0	0	0001	
Raboin	0-2	0-0	0-0	1-1-2	1	0	0	10112	
Plack	0-1	0-0	0-0	0-0-0	1	0	0	0003	
Dublin	1-2	0-0	0-0	0-0-0	0	2	0	0006	
m				4-5-9					
ALS	19-54	7-23	7-179	9-23-32	22	52	13	22 1 10200	
	35.2%	30.4%	41.2%						
POCUSE	: (10-2	2) 86							
	Pratt* Hamm* Abraham' Crossin* Neal* Jackson Coleman Barb Tubbs Hibbert Raboin Plack Dublin m FRLS	Pratt* 2-2 Harm 2-7 Harm 2-7 Abraham* 2-8 Crossin* 2-7 Neal* 7-17 Jackson 0-1 Coleman 1-4 Barb 0-0 Tubbs 2-3 Plack 0-1 Dublin 1-2 m 19-54 35.2% 25.2%	Pratt* 2-2 2-2 Harmin* 2-7 2-0 Harmin* 2-7 2-0 Abraham* 2-7 2-0 Crossin* 2-7 2-0 Neal* 7-17 3-11 Jackson 0-1 0-1 Coleman 1-4 0-1 Barb 0-0 0-0 Hubbert 0-0 0-0 Raboin 0-2 0-0 Plack 0-1 0-0 Dublin 1-2 0-0 mr 1-2 0-0 mt 1-2 0-0	Pratt* 2-2 2-2 0-0 Harm 2-7 0-0 4-8 Abraham* 2-8 0-2 0-4 Korsham* 2-7 2-6 0-0 Neal* 7-17 3-11 2-3 Jackson 0-1 0-1 0-0 Coleman 1-4 0-1 1-2 Barb 0-0 0-0 0-0 Hubbert 0-0 0-0 0-0 Rabin 0-2 0-0 0-0 Dublin 1-2 0-0 0-0 Dublin 1-2 0-0 0-0 Mathin 1-2 30.4% 412%	Pratt 2-2 2-2 0-0 0-0-0 Harm 2-7 0-0 4-8 0-3-3 Abraham 2-7 2-6 0-0 0-3-3 Neal 7-17 3-11 2-3 1-6-7 Jackson 0-1 0-0 0-0-0 Cousin Barb 0-0 0-0 0-0 0-0 Cousin Hibbert 0-0 0-0 0-0 0-0 0-0 0-0 Rubbin 0-2 0-0<	Pratt* 2-2 2-2 0-0 0-0-0 1 Harm 2-7 0-0 4-8 0-3-3 2 Abraham* 2-7 2-6 0-0 0-3-3 4 Crossin* 2-7 2-6 0-0 0-3-3 4 Neal* 7-17 3-11 2-7 2-6 0-0 0-3-3 4 Jackson 0-1 0-1 0-0 0-0-0 1 1 Coleman 1-4 0-1 1-2 0-1-1 1 1 Barb 0-0 0-0 0-0 0-0 0 0 0 Hibbert 0-0 0-0 0-0 0-0 0 0 0 Plack 0-1 0-0 0-0 0-0 0 0 0 Plack 1 0-0 0-0 0-0 0 0 Multin 1-2 0-0 0-0 0-0 0 Multin 1-2 <td< td=""><td>Pratt* 2-2 2-2 0-0 0-0-0 1 6 Hamm* 2-7 0-0 4-8 0-3-3 2 8 Borbaham* 2-7 2-6 0-0 0-3-3 4 0 Crossin* 2-7 2-6 0-0 0-3-3 4 0 Neal* 7-17 3-11 2-3 16-7 4 19 Jackson 0-1 0-0 0-0-0 1 0 0 Coleman 1-4 0-1 0-0 0-0-0 0 0 Tubbs 2-3 0-0 0-0 0-0 0 0 0 Rabin 0-2 0-0 0-0 0-0 0 0 0 Plack 0-1 0-0 0-0 0-0 0 2 2 m 4-5-9 7 7 7 2 5 mt 19-54 7-23 3-23-32 2 5 <</td><td>Pratt* 2-2 2-2 0-0 0-0-0 1 6 1 Harm 2-7 0-0 4-8 0-3-3 2 8 2 Abraham* 2-7 0-0 4-8 0-3-3 2 8 2 Moral 7-7 2-6 0-0 0-3-3 4 6 4 Neal* 7-17 3-11 2-3 1-6-7 4 19 3 Jackson 0-1 0-0 0-0-0 1 0</td><td>Pratt* 2-2 2-2 0-0 0-0 1 6 1 0 1 19 Hamm* 2-7 0-0 4-8 0-3-3 2 8 2 3 0 1 39 Abraham* 2-7 2-6 0-0 0-3-3 4 6 4 3 1 12 Neal* 7-17 3-1 2-3 1-6-7 4 19 8 0 4 33 1 17 Neal* 7-17 3-1 2-3 1-6-7 4 19 3 0 1 17 Barb 0-0 0-0 0-0-0 1 0</td></td<>	Pratt* 2-2 2-2 0-0 0-0-0 1 6 Hamm* 2-7 0-0 4-8 0-3-3 2 8 Borbaham* 2-7 2-6 0-0 0-3-3 4 0 Crossin* 2-7 2-6 0-0 0-3-3 4 0 Neal* 7-17 3-11 2-3 16-7 4 19 Jackson 0-1 0-0 0-0-0 1 0 0 Coleman 1-4 0-1 0-0 0-0-0 0 0 Tubbs 2-3 0-0 0-0 0-0 0 0 0 Rabin 0-2 0-0 0-0 0-0 0 0 0 Plack 0-1 0-0 0-0 0-0 0 2 2 m 4-5-9 7 7 7 2 5 mt 19-54 7-23 3-23-32 2 5 <	Pratt* 2-2 2-2 0-0 0-0-0 1 6 1 Harm 2-7 0-0 4-8 0-3-3 2 8 2 Abraham* 2-7 0-0 4-8 0-3-3 2 8 2 Moral 7-7 2-6 0-0 0-3-3 4 6 4 Neal* 7-17 3-11 2-3 1-6-7 4 19 3 Jackson 0-1 0-0 0-0-0 1 0	Pratt* 2-2 2-2 0-0 0-0 1 6 1 0 1 19 Hamm* 2-7 0-0 4-8 0-3-3 2 8 2 3 0 1 39 Abraham* 2-7 2-6 0-0 0-3-3 4 6 4 3 1 12 Neal* 7-17 3-1 2-3 1-6-7 4 19 8 0 4 33 1 17 Neal* 7-17 3-1 2-3 1-6-7 4 19 3 0 1 17 Barb 0-0 0-0 0-0-0 1 0

SY	RACUSE	(10-2	2) 86								
	NAME	FG	ЗFG	FT	O-D-R	PF	TΡ	A	т	в	S MIN
33	Roberts*	3-8	0-1	1-4	3-5-8	1	7	З	1	1	3 26
34	Nichols*	9-11	4-6	3-4	1-4-5	2	25	1	1	З	4 31
13	Watkins*	2-3	0-0	1-2	3-6-9	з	5	0	2	0	1 25
з	McNam.*	6-20	4-12	4-5	2-3-5	0	20	7	2	0	5 36
23	Devendo.*	4-9	0-3	0-0	0-1-1	1	8	6	З	1	3 27
1	Rautins	2-6	1-5	0-0	0-2-2	2	5	2	0	0	0 10
4	Bedle	0-0	0-0	0-0	0-1-1	0	0	0	2	0	01
5	Presutti	0-0	0-0	0-0	1-0-1	0	0	1	0	0	01
11	Burach	0-1	0-0	0-0	0-0-0	0	0	0	0	0	01
21	Onuaku	2-2	0-0	2-5	3-3-6	2	6	0	1	2	1 14
24	Gorman	1-1	0-0	4-4	0-5-5	0	6	0	1	0	0 14
35	DiLiegro	0-0	0-0	0-0	0-0-0	0	0	0	0	0	01
42	McCroske	y2-4	0-1	0-1	3-0-3	1	4	4	2	0	0 13
Tea					1-2-3						
TOT	rals				i17-32-4	1912	86	24	16	7	17200
		47.7%	32.1% 6	30.0%							
SCO	DRE BY PEI	RIODS	lst	2nd	Total						
Tige	ers		20	32	52						
Syr	acuse		42	44	86						
Atte	endance - 8	,209									

🍣 Towson University

GAME 10: Tigers' 69-66 Win At Lehigh Is Kennedy's 425th

BETHLEHEM, Pa. - The Tigers watched an 18point lead disappear and then rallied in the waning moments to down Lehigh 69-66 in the Stabler Center, ending a 14-game road losing streak to present Towson head coach Pat Kennedy with his 425th career coaching victory. The win was the first for Towson on the road since the Tigers slammed VMI in Lexington 84-69 on December 11, 2004

The Tigers never trailed but had to overcome a stubborn Lehigh group who fought back from a 26-8 deficit to tie it twice in the final 5:00

Lehigh scored the game's first points on a threepoint basket by Kyle Neptune. The Tigers then grabbed a lead they would not relinquish with an 11-0 run. Towson increased its lead to 18 points at the 7:13 mark before the Engineers started to hit some shots and close the gap to 11 (33-22) at halftime.

In the second half foul problems piled up (26 for the game, 16 in the second half) and continuously put Lehigh (14 of 20 in 2nd half) on the free throw line, allowing the Engineers to creep back into the race. Greg Page's 3-pointer with 5:10 left to play finally knotted it at 55-55.

From there the Tigers worked to a 5-point lead twice but they couldn't stretch it. Jose Olivero, the Patriot League's second leading scorer, tied it again on a trey at 64-64 with 44 seconds left.

Gary Neal answered for the Tigers with a layup with 14 ticks remaining. Lawrence Hamm then rebounded an Olivero desperation shot and was fouled with 2.6 seconds remaining. He connected on both free throws. A slow clock allowed Lehigh to run the floor and score with 0.4 seconds left. Hamm was fouled on the inbounds and hit the front end of a two-shot foul to end the scoring.

Neal led Towson with 19 points. Rocky Coleman added 13 off the bench. Hamm posted 11 points. Olivero had the game high, 24 points.

TIGERS (4-	6) 69									
NAME	FG	ЗFG	FT	O-D-R	PF	ΤР	A	т	в	S MIN
00 Pratt*	2-6	1-3	0-0	0-2-2	з	5	2	З	0	1 19
4 Hamm*	3-7	0-0	5-7	2-4-6	4	11	1	1	1	1 20
22 Abraham*	3-8	0-0	1-1	1-5-6	2	7	2	1	1	0 34
3 Crossin*	3-10	2-8	0-0	0-6-6	2	8	4	6	0	1 35
4 Neal*	7-13	1-2	4-6	1-3-4	4	19	4	З	0	0 32
2 Jackson	0-1	0-1	0-0	0-0-0	1	0	0	0	0	03
10 Coleman	3-3	3-3	4-6	1-2-3	3	13	1	з	1	1 29
25 Tubbs	2-2	0-0	2-2	0-2-2	4	6	0	1	1	0 20
34 Raboin	0-0	0-0	0-0	0-0-0	1	0	0	0	0	03
54 Dublin	0-0	0-0	0-0	0-0-0	2	0	U	1	1	0 5
Team TOTALS :	23-50	7 17	16 00	1-2-3 1-2-3	226	60	14	10	-	4 200
	2 3-50 46.0%				220	09	14	19	9	4200
	40.0 %	41.2 /0	12.11	3						
LEHIGH (5-	8) 66	i								
NAME	FG	ЗFG	FT	0-D-R	PF	TP	A	т	в	S MIN
5 Neptune*	6-14	3-7	1-4	1-2-3	5	16	2	4	0	2 28
20 White*	1-6	0-0	0-0	0-3-3	0	2	1	1	1	1 20
44 Fischman*	0-2	0-0	2-2	4-3-7	4	2	1	1	2	0 27
13 Olivero*	8-16	2-5	6-10	1-2-3	2	24	З	З	0	2 32
21 Gilfillan*	3-7	2-5	4-5	0-6-6	1	12	2	0	0	1 32
3 Mgebroff	1-5	0-0	2-2	2-2-4	2	4	0	1	0	0 17
23 Page	1-3	1-3	1-2	0-0-0	1	4	1	1	0	1 14
32 Anderson	0-0	0-0	0-0	0-1-1	2	0	0	1	0	19
33 Gourlay	0-0	0-0	0-0	0-0-0	1	0	0	0	0	03
35 Szalachou		0-2	2-2	0-0-0	2	0	0	0	0	1 12
42 Anderson	0-0	0-0	0-0	1-0-1	0	0	0	0	0	06
Team				2-3-5						
	20-56 35.7%			/11-22-3 %	321	66	10	12	з	8200
SCORE BY PER		lst	2nd	Total						
Tigers		33	36	69						
Lehigh		22	44	66						
9 - Attendance	05									
HILEHUANCE - 9	65									

💐 ТошsonTigers.com

GAME 11: Tigers Hand CofC Rare Loss In Kresse Arena, 86-75

CHARLESTON, S.C. - Last year the College of Charleston pounded Towson by 20, 78-58, in the Towson Center. This time around the Tigers exacted revenge, stunning the Cougars 86-75.

The win was the second in a row on the road, enabling the Tigers to equal their victory total for all of last year. The win also snapped a seven-game home winning streak for the Cougars who dropped to 7-5 on the year with the loss.

The Tigers played the Cougars even in the first half. Charleston worked to a seven-point lead three times in the period but Towson managed to battle back each time. Gary Neal's put back with 1:30 left gave the Tigers their only lead, 33-31. Neal scored again with 10 seconds left to send the two teams into the lockeroom deadlocked at 35-35.

But the second half belonged to TU which played stout defense, shot well and took care of the ball.

Neal got Towson going with a three-pointer to start the second half. That got the Tigers off on their way to a nine-point lead, 53-44. The Cougars clawed their way back, tying the score twice. After the last deadlock, 60-60, Neal, Lawrence Hamm and Dennard Abraham took over, combining for 22 of Towson's last 26 points. The Cougars closed to within three points, 66-63, at the 5:20 mark but from there the Tigers went on a 15-3 run to earn the game's largest lead, 14 points (81-67) with 42 seconds remaining.

Towson held the Cougars' high scoring junior guard, Dontaye Draper from Baltimore's Walbrook High School, to 19 points. He scored 17 in the first half. He was 0-10 in the second half, netting just two points on a pair of free throws he made with 10 seconds left in the game.

Charleston is almost unbeatable at home where the Cougars have lost less than 40 home games since the Kresse Arena opened in 1982. They were 18-1 the last 2 years

TICEDS (5-6) 96

110	JEK2 (2-	0) 00	1								
00 4 22 3 14 20 25 Tea	NAME Pratt* Hamm* Abraham* Crossin* Neal* Jackson Coleman Tubbs	FG 4-8 5-7	3FG 0-2 0-0 3-6 2-7 0-1 0-1 0-1	FT 2-2 4-5 2-2 2-2 6-8 0-0 0-0 1-2	0-D-R 3-2-5 1-7-8 0-5-5 0-2-2 2-2-4 0-0-0 0-0-0 4-5-9 0-4-4	PF 2 4 4 3 1 0 2	TP 10 14 15 30 0 3	P 2 1 1 4 0 2 3	T 3 1 0 1 6 2 1	B 0 0 0 0 2	S MIN 0 34 1 37 0 27 1 26 2 37 0 6 0 14 2 19
тот	TALS	32-60	5-17	17-21	10-27-3	720	86	15	14	з	6200
		53.3%	29.4%	81.0%							
CO	LLEGE C	DF CH	ARLE	STO	<u> (7-5)</u>	75					
	NAME	FG	3FG	FT	O-D-R	PF	TΡ	A	т	в	S MIN
14	Dickerson	1* 3-6	0-2	2-2	0-3-3	0	8	З	2	0	0 17
21	Lawrence	* 3-9	1-5	2-5	7-4-11	2	9	2	1	0	2 34
4	Jackson*	4-10	0-0	1-2	2-2-4	2	9	2	З	0	2 21
1	Hall*	4-7	1-4	3-5	0-1-1	4	12	6	2	0	2 36
11	Draper*	6-25	3-11	4-5	2-1-3	4	19	2	4	0	1 35
2	McCandie	s 1-3	0-0	3-4	5-3-8	1	5	0	0	1	1 15
з	Scott	0-0	0-0	0-0	0-0-0	0	0	0	0	0	03
5	Johnson	4-5	0-0	1-3	3-6-9	2	9	0	З	0	0 30
31	Hammond	12-5	0-2	0-0	0-0-0	з	4	1	2	0	09
Tea					2-0-2						
тот	rals				21-20-4	1128	75	16	17	1	8200
		38.6%	20.8%	61.5%							
SCO	DRE BY PE	RIODS	lst	2nd	Total						
Tige	ers		35	51	86						
Coll	ege of Char	leston	35	40	75						
Otte	endance - 1.	372									
	5,133,106 1,										

GAME 12: Defending CAA Champ ODU Roughs Up Tigers, 85-71

TOWSON, Md. - Isaiah Hunter scored a season high 22 points to lead the hot-shooting Monarchs to their 7th straight win over the Tigers, 85-71. The victory marked ODU's 15th win in 16 games against the Tigers. The Monarchs never trailed.

Led by Hunter, the Monarchs raced to a 36-16 lead in the first 11:14 of the game as they made 13 of their first 17 shots from the floor. Hunter, who hit 6 of his first 7 shots after going 0-9 from the field in his game at Towson last year, helped ODU grab the early lead by scoring 15 points in the first 12 minutes of the game.

The Tigers staged a rally late in the first half to cut the deficit to 38-31 with 3:52 left. However, the Monarchs answered by scoring the final 12 points of the half and grabbed a 50-31 lead at intermission. The Monarchs took advantage of 15 Tiger turnovers in the first half and scored 25 points off those turnovers. Old Dominion shot 56.3 per cent from the floor before halftime, hitting 18 of 32 shots.

The Tigers' hopes of a second half comeback were dashed in the opening minute of the half when junior guard Gary Neal was called for his fourth personal foul. He spent the next nine minutes on the bench as ODU built its lead.

In the second half, ODU took advantage of Neal's absence and extended its lead to 76-51 with 6:53 remaining. With Old Dominion leading by 85-64, the Tigers scored the game's final seven points over the last 2:13 to cut the final deficit to 85-71.

Neal led TU by scoring 25 points. Dennard Abraham helped the Tigers outrebound the Monarchs 41-34 as he recorded his second "double double" of the season with 11 points and 10 rebounds. Rocky Coleman added 12 points and 4 assists off the bench in only 13 minutes.

OLD DOMIN	NON (10-4,	3-1) (85						
NAME	FG	3FG	FT	O-D-R	PF	TP	A	т	в	S MIN
40 Loughton	* 8-10	0-0	5-10	2-1-3	0	21	1	1	1	2 28
42 Vasylius*	4-7	1-2	3-4	2-7-9	0	12	1	1	0	1 21
1 Hunter*	9-16	4-8	0-0	0-1-1	1	22	4	1	0	0 27
10 Wmson*	1-4	1-3	0-0	0-1-1	1	з	6	1	0	4 27
20 Henerson	* 1-2	1-2	0-0	0-1-1	4	з	1	0	0	1 11
3 Morris	0-4	0-3	0-0	0-1-1	0	0	З	0	0	1 15
4 Johnson	1-2	1-1	2-2	1-3-4	0	5	з	З	0	0 17
11 Lidonde	2-4	1-3	0-0	0-2-2	0	5	0	0	0	1 13
21 Thompson		0-0	0-0	0-0-0	2	2	0	1	0	04
30 Harris	0-2	0-0	0-0	0-2-2	з	0	1	0	2	06
31 Dahi	5-8	0-1	2-3	3-4-7	З	12	З	5	1	2 21
34 Adams	0-1	0-0	0-0	0-2-2	0	0	0	1	0	08
55 Mrksic	0-0	0-0	0-0	0-0-0	0	0	0	0	0	0 2
Team	~~ ~	~ ~~		0-1-1		~-	~~			
TOTALS	52.5%			8-26-3	4 14	85	23	14	4	13200
	52.5%	39.1%	63.2%							
	710	1 71								
TIGERS (5-	·/, I-2,	1/1								
NAME	-7, 1-∠, FG	3FG	FT	0-D-R	PF	тр	A	т	в	S MIN
NAME 00 Pratt*		3FG 0-1	FT 0-1	2-0-2	2	2	2	3	0	0 18
NAME OO Pratt* 4 Hamm*	FG 1-3 4-8	3FG 0-1 1-1	0-1 0-0	2-0-2 4-7-11	2	2 9	2 3	3 4	0 2	0 18 1 35
NAME OO Pratt* 4 Hamm* 22 Abraham [*]	FG 1-3 4-8 4-13	3FG 0-1 1-1 0-1	0-1 0-0 3-3	2-0-2 4-7-11 3-7-10	2 3 4	2 9 11	2 3 1	3 4 2	0 2 0	0 18 1 35 1 31
NAME 00 Pratt* 4 Hamm* 22 Abraham* 3 Crossin*	FG 1-3 4-8 4-13 2-7	3FG 0-1 1-1 0-1 2-6	0-1 0-0 3-3 0-0	2-0-2 4-7-11 3-7-10 0-2-2	2 3 4 1	2 9 11 6	2 3 1 3	3 4 2 3	0 2 0 0	0 18 1 35 1 31 3 32
NAME OO Pratt* 4 Hamm* 22 Abraham* 3 Crossin* 14 Neal*	FG 1-3 4-8 4-13 2-7 10-22	3FG 0-1 1-1 0-1 2-6 3-8	0-1 0-0 3-3 0-0 2-2	2-0-2 4-7-11 3-7-10 0-2-2 0-2-2	2 3 4 1 4	2 9 11 6 25	2 3 1 3 2	3 4 2 3 4	0 2 0 0	0 18 1 35 1 31 3 32 2 32
NAME 00 Pratt* 4 Hamm* 22 Abraham* 3 Crossin* 14 Neal* 2 Jackson	FG 1-3 4-8 4-13 2-7 10-22 0-1	3FG 0-1 1-1 2-6 3-8 0-0	0-1 0-0 3-3 0-0 2-2 0-0	2-0-2 4-7-11 3-7-10 0-2-2 0-2-2 0-2-2	2 3 4 1 4 0	2 9 11 6 25 0	2 3 1 3 2 0	3 4 2 3 4 0	0 2 0 0 0	0 18 1 35 1 31 3 32 2 32 1 7
NAME 00 Pratt* 4 Hamm* 22 Abraham* 3 Crossin* 14 Neal* 2 Jackson 10 Coleman	FG 1-3 4-8 4-13 2-7 10-22 0-1 3-5	3FG 0-1 1-1 2-6 3-8 0-0 1-2	0-1 0-0 3-3 0-0 2-2 0-0 5-7	2-0-2 4-7-11 3-7-10 0-2-2 0-2-2 0-2-2 0-0-0 1-3-4	2 3 4 1 4 0 2	2 9 11 6 25 0 12	2 3 1 3 2 0 4	3 4 2 3 4 0 2	0 2 0 0 0 0	0 18 1 35 1 31 3 32 2 32 1 7 1 13
NAME OO Pratt* 4 Hamm* 22 Abraham* 3 Crossin* 14 Neal* 2 Jackson 10 Coleman 25 Tubbs	FG 1-3 4-8 4-13 2-7 10-22 0-1 3-5 2-4	3FG 0-1 1-1 2-6 3-8 0-0 1-2 0-0	0-1 0-0 3-3 0-0 2-2 0-0 5-7 0-0	2-0-2 4-7-11 3-7-10 0-2-2 0-2-2 0-2-2 0-0-0 1-3-4 5-4-9	2 3 4 1 4 0 2 2	2 9 11 6 25 0 12 4	2 3 1 2 0 4 2	3 4 2 3 4 0 2 1	0 2 0 0 0 0 0 0	0 18 1 35 1 31 3 32 2 32 1 7 1 13 0 23
NAME 00 Pratt* 4 Hamm* 22 Abraham' 3 Crossin* 14 Neal* 2 Jackson 10 Coleman 25 Tubbs 54 Dublin	FG 1-3 4-8 4-13 2-7 10-22 0-1 3-5	3FG 0-1 1-1 2-6 3-8 0-0 1-2	0-1 0-0 3-3 0-0 2-2 0-0 5-7	2-0-2 4-7-11 3-7-10 0-2-2 0-2-2 0-2-2 0-0-0 1-3-4 5-4-9 1-0-1	2 3 4 1 4 0 2	2 9 11 6 25 0 12	2 3 1 3 2 0 4	3 4 2 3 4 0 2	0 2 0 0 0 0	0 18 1 35 1 31 3 32 2 32 1 7 1 13
NAME 00 Pratt* 4 Hamm* 22 Abraham* 3 Crossin* 14 Neal* 2 Jackson 10 Coleman 25 Tubbs 54 Dublin Team	FG 1-3 4-8 4-13 2-7 10-22 0-1 3-5 2-4 1-4	3FG 0-1 1-1 2-6 3-8 0-0 1-2 0-0 0-0	0-1 0-0 3-3 0-0 2-2 0-0 5-7 0-0 0-0	2-0-2 4-7-11 3-7-10 0-2-2 0-2-2 0-0-0 1-3-4 5-4-9 1-0-1 0-0-0	2 3 4 1 4 0 2 2 0	2 9 11 6 25 0 12 4 2	2 3 2 2 4 2 0 4 2 0	3 4 2 3 4 0 2 1 0	0 2 0 0 0 0 0 0	0 18 1 35 1 31 3 32 2 32 1 7 1 13 0 23 0 9
NAME 00 Pratt* 4 Hamm* 22 Abraham' 3 Crossin* 14 Neal* 2 Jackson 10 Coleman 25 Tubbs 54 Dublin	FG 1-3 4-8 4-13 2-7 10-22 0-1 3-5 2-4 1-4 27-67	3FG 0-1 1-1 2-6 3-8 0-0 1-2 0-0 0-0 7-19	0-1 0-0 3-3 0-0 2-2 0-0 5-7 0-0 0-0 10-13	2-0-2 4-7-11 3-7-10 0-2-2 0-2-2 0-0-0 1-3-4 5-4-9 1-0-1 0-0-0 16-25-4	2 3 4 1 4 0 2 2 0	2 9 11 6 25 0 12 4	2 3 2 2 4 2 0 4 2 0	3 4 2 3 4 0 2 1 0	0 2 0 0 0 0 0 0	0 18 1 35 1 31 3 32 2 32 1 7 1 13 0 23
NAME 00 Pratt* 4 Hamm* 22 Abraham* 3 Crossin* 14 Neal* 2 Jackson 10 Coleman 25 Tubbs 54 Dublin Team	FG 1-3 4-8 4-13 2-7 10-22 0-1 3-5 2-4 1-4	3FG 0-1 1-1 2-6 3-8 0-0 1-2 0-0 0-0 7-19	0-1 0-0 3-3 0-0 2-2 0-0 5-7 0-0 0-0 10-13	2-0-2 4-7-11 3-7-10 0-2-2 0-2-2 0-0-0 1-3-4 5-4-9 1-0-1 0-0-0 16-25-4	2 3 4 1 4 0 2 2 0	2 9 11 6 25 0 12 4 2	2 3 2 2 4 2 0 4 2 0	3 4 2 3 4 0 2 1 0	0 2 0 0 0 0 0 0	0 18 1 35 1 31 3 32 2 32 1 7 1 13 0 23 0 9
NRME D0 Pratt* 4 Hamm* 22 Abraham* 3 Crossin* 14 Neal* 2 Jackson 10 Coleman 25 Tubbs 54 Dublin Team TOTRLS SCORE BY PE	FG 1-3 4-8 4-13 2-7 10-22 0-1 3-5 2-4 1-4 27-67 40.3%	3FG 0-1 1-1 2-6 3-8 0-0 1-2 0-0 0-0 7-19 36.8% 1st	0-1 0-0 3-3 0-0 2-2 0-0 5-7 0-0 0-0 0-0 10-13 76.9% 2nd	2-0-2 4-7-11 3-7-10 0-2-2 0-2-2 0-0-0 1-3-4 5-4-9 1-0-1 0-0-0 16-25-4 5 Total	2 3 4 1 4 0 2 2 0	2 9 11 6 25 0 12 4 2	2 3 2 2 4 2 0 4 2 0	3 4 2 3 4 0 2 1 0	0 2 0 0 0 0 0 0	0 18 1 35 1 31 3 32 2 32 1 7 1 13 0 23 0 9
NRIME 00 Pratt* 4 Hamm* 22 Rbraham* 3 Crossin* 14 Neal* 2 Jackson 10 Coleman 25 Tubbs 54 Dublin Team TOTHLS	FG 1-3 4-8 4-13 2-7 10-22 0-1 3-5 2-4 1-4 27-67 40.3%	3FG 0-1 1-1 2-6 3-8 0-0 1-2 0-0 0-0 7-19 36.8% 1st 50	0-1 0-0 3-3 0-0 2-2 0-0 5-7 0-0 0-0 0-0 10-13 76.9% 2nd 35	2-0-2 4-7-11 3-7-10 0-2-2 0-2-2 0-0-0 1-3-4 5-4-9 1-0-1 0-0-0 16-25-4 5 7 Total 85	2 3 4 1 4 0 2 2 0	2 9 11 6 25 0 12 4 2	2 3 2 2 4 2 0 4 2 0	3 4 2 3 4 0 2 1 0	0 2 0 0 0 0 0 0	0 18 1 35 1 31 3 32 2 32 1 7 1 13 0 23 0 9
NRME D0 Pratt* 4 Hamm* 22 Abraham* 3 Crossin* 14 Neal* 2 Jackson 10 Coleman 25 Tubbs 54 Dublin Team TOTRLS SCORE BY PE	FG 1-3 4-8 4-13 2-7 10-22 0-1 3-5 2-4 1-4 27-67 40.3%	3FG 0-1 1-1 2-6 3-8 0-0 1-2 0-0 0-0 7-19 36.8% 1st	0-1 0-0 3-3 0-0 2-2 0-0 5-7 0-0 0-0 0-0 10-13 76.9% 2nd	2-0-2 4-7-11 3-7-10 0-2-2 0-2-2 0-0-0 1-3-4 5-4-9 1-0-1 0-0-0 16-25-4 5 Total	2 3 4 1 4 0 2 2 0	2 9 11 6 25 0 12 4 2	2 3 2 2 4 2 0 4 2 0	3 4 2 3 4 0 2 1 0	0 2 0 0 0 0 0 0	0 18 1 35 1 31 3 32 2 32 1 7 1 13 0 23 0 9

GAME 13: 28-Game Road Losing Streak Snapped at JMU

HARRISONBURG, Va. – Towson's road success continued in an impressive fashion as the Tigers beat James Madison 99-84 behind career high performances by Gary Neal and Lawrence Hamm to end a 28-game CAA road slide.

The win was the third in a row on the road and the first against a CAA opponent in 29 road games. The Tigers, who shot 62.5 per cent from the floor, scored their most points in a game since they pounded Washington College 105-86 on December 12, 1995.

The victory pushed the Tigers to 6-7 on the year and 2-2 in the league to exceed its victory totals from 2004-05 when the Tigers were 5-24.

Neal finished with a career high 40 points, scoring 27 in the first half. He was 13 of 21 from the floor and 10 of 11 from the free throw line. It was the first 40-point game by a TU player since Devin Boyd got 46 against UMBC in 1993. Hamm took over in the second half when he

Hamm took over in the second half when he scored 23 of his 29 points He also grabbed 10 rebounds to record the 11th double-double of his career, the third this season.

It was close out of the gate with both teams scoring at a furious pace. Neal tallied Towson's first 12 points within the first 3:08 of the contest. There were six ties and eight lead changes in the opening session before Neal converted a fourpoint play with 38 seconds left to send the Tigers into the locker room with a 46-45 lead.

The Dukes tried to wrestle the lead from the Tigers in the early stages of the second half. There were two ties and four lead changes before Towson went on a decisive 13-1 run that vaulted the Tigers to a 74-63 lead at the 8:05 mark. Four minutes later the Tigers had a 13-point lead, 84-71. JMU would get no closer the rest of the way.

The loss negated a career effort by the Dukes' Ray Barbosa who had 28 points, hitting 7 treys. JMU tied its single-game record for three-pointers with 13. They broke the JMU record of 31 three pointers attempted by launching 34.

TIGERS (6-7, 2-2) 99

IIG	ERS (6-	1, 2-2) 99									
	NAME	FG	3FG	FT	O-D-R	PF	ΤР	A	т	в	s	MIN
00	Pratt*	0-0	0-0	0-0	0-0-0	0	0	0	0	0	0	6
4	Hamm*	12-14	0-0	5-6	3-7-10	з	29	0	1	0	0	32
22	Abraham*	5-9	0-0	1-4	1-4-5	З	11	1	1	1	0	31
з	Crossin*	1-3	1-2	4-4	0-0-0		7	4	1	0		38
14	Neal*	13-21	4-9	10-11	0-4-4	1	40	з	2	0	4	39
	Jackson	0-0	0-0	0-0	0-0-0	1	0	0	1	0	0	з
	Coleman	2-5	0-2	4-4	1-3-4		8	7	2	0	1	34
25	Tubbs	2-4	0-0	0-1	1-0-1	1	4	0	1	0	0	17
Tear					2-3-5							
тот)8-21-2	915	99	15	9	1	7	200
		62.5%	38.5%	80.0%	6							
101			N /O		4) 0.4							
JH	Mes Ma	DISU	N (3-	9, U-4	4) 84							
	NAME	FG	3FG	FT	O-D-R		ΤР	A	т			MIN
	James*	7-10	0-0	5-8	9-1-10	4	19	0	2	0	_	28
	Barbosa*	10-21	7-16	1-1	2-1-3	2	28	4	0	1	0	37
	Chami*	1-3	0-0	1-2	1-2-3	2	З	2	2	0	0	10
	Belfor*	0-5	0-4	0-0	1-3-4		0	5	0	1	0	25
	Freeman*		2-5	2-2	1-1-2	2	14	2	2	0	1	23
	Swanston		1-3	0-0	0-4-4		7	0	1	1	0	31
	Clarke	0-0	0-0	0-0	0-0-0	0	0	1	2	0	0	5
	Lampley	2-4	0-0	0-1	1-1-2	3	4	5	1	0	1	13
	Santos	3-8	3-6	0-0	1-2-3	2	9	1	1	0	1	16
	Cathlin	0-0	0-0	0-0	0-2-2	1	0	0	1	0	0	12
Tear	n ALS			0.14	3-1-4 1 9-18-3		~ 4	~~		~	~	
101		43.7%				/ 25	84	20	12	3	3	200
		43.7%	30.27	04.3%								
	RE BY PER	RIODS		lst	2nd	Tota						
Tiger				46	53	99						
Jam	ies Madisor	۱		45	39	84						
Atte	ndance - 3	.920										

GAME 14: Tigers Halt Hofstra's 6-Game Wins Streak, 94-91

TOWSON, *Md.* – Hofstra came roaring into the Towson Center with a 10-2 record, a 6-game winning streak and a 6-game winning streak against the Tigers but Gary Neal scored 12 of the last 13 points in the final 2:09 and a game high 34 to lead TU to a 94-91 stop of the Hofstra train.

Neal, who gave the Tigers an 84-80 lead when he nailed his 6th three-pointer of the game with 2:09 remaining, made 9 of 10 free throws in the final 1:25 as Towson held off the Pride.

With eight seconds remaining, senior Aurimas Kieza canned Hofstra's 15th three-pointer cutting the lead to 92-91. The Tigers were able to inbound and Neal was fouled again. With five seconds left, he hit both free throws for the 94-91 edge.

When Antoine Agudio's long three-point attempt at the buzzer rimmed out, the Tigers clinched their fourth win in the last five games.

The Tigers, who shot 56.9 per cent from the floor, had to overcome foul trouble and a record three-point shooting performance by Hofstra to beat the Pride for the first time in six tries.

While Hofstra set a school record with 15 threepoint baskets in 27 attempts, the Tigers were called for 25 personal fouls. In fact, with 6:56 remaining in the game, four Tigers had four personal fouls. Neal was sidelined for five minutes when he was called for a 4th foul with 9:20 left.

Neal topped the 30-point mark for the third time in the last four games. He shot 9-for-18 from the floor and made six of eight three-point field goal tries. He shot 10-for-13 from the foul line and had four rebounds.

Tim Crossin recorded the first double-double of his career with 10 points and a career high 10 assists. Velmar Coleman added 8 points, a career high 9 rebounds and 5 assists. Agudio and Carlos Rivera had career highs of 29 and 25 points. It was first time TU has scored in the 90's in consecutive games since 1991-92.

HOFSTRA (10-3, 3-2) 91

NAME	FG	3FG	FT	0-D-R	PF	ΤP	A	т	в	S MIN
25 Kieza*	3-6	2-3	2-7	1-9-10	2	10	0	0	1	0 38
45 Davis-Sab	* 0-2	0-0	2-2	2-1-3	з	2	0	0	0	0 13
 Stokes*` 	7-16	1-2	4-8	2-0-2	5	19	5	4	0	1 38
13 Agudio*	8-20	6-13	7-9	0-1-1	2	29	7	1	0	1 39
31 Rivera*	7-16	5-7	6-8	4-1-5	5	25	1	2	0	136
3 Sestokas	1-2	1-2	0-0	0-0-0	0	з	0	0	0	03
5 Lebron	0-0	0-0	0-0	0-0-0	0	0	0	0	0	0 0+
15 Urbutis	0-0	0-0	0-0	0-0-0	0	0	0	0	0	02
20 Johnson	0-0	0-0	0-0	0-0-0	4	0	4	2	0	06
23 Harris	0-0	0-0	0-0	0-0-0	0	0	0	0	0	0 0+
54 Gadley	1-1	0-0	1-2	2-9-11	1	з	2	0	1	0 25
Team				1-0-1						
				612-21-3	322	91	19	9	2	3200
	42.9%	55.6%	61.1%							
TIGERS (7-3	7 3-2) a⊿								
NAME	FG	3FG	FT	0-D-R	PF	TP	A	т	в	S MIN
4 Hamm*	10-15	0-0	2-3	3-4-7	3	22	1	0	2	0 35
4 (10)	10-10	0-0	2-3	0-4-7				U	<u> </u>	
22 Obraham*	6-8	2-2	1-2	$\Pi = A = A$	5	15	1	2	Π	0 27
22 Abraham*		2-2	1-2	0-4-4	5	15 10	1	2	0	027
3 Crossin*	3-7	2-5	2-2	0-6-6	4	10	10	0	0	1 38
3 Crossin* 10 Coleman*	3-7 3-6	2-5 0-1	2-2 2-3	0-6-6 0-9-9	4 2	10 8	10 5	0 2	0 0	1 38 0 37
3 Crossin* 10 Coleman* 14 Neal*	3-7 3-6 9-18	2-5 0-1 6-8	2-2 2-3 10-13	0-6-6 0-9-9 0-4-4	4 2 4	10 8 34	10 5 4	0 2 4	0 0 0	1 38 0 37 0 34
3 Crossin* 10 Coleman* 14 Neal* 00 Pratt	3-7 3-6 9-18 0-0	2-5 0-1 6-8 0-0	2-2 2-3 10-13 0-0	0-6-6 0-9-9 0-4-4 0-0-0	4 2 4 1	10 8	10 5	0 2	0 0 0	1 38 0 37
3 Crossin* 10 Coleman* 14 Neal*	3-7 3-6 9-18	2-5 0-1 6-8 0-0 0-0	2-2 2-3 10-13	0-6-6 0-9-9 0-4-4 0-0-0 0-1-1	4 2 4	10 8 34 0	10 5 4 0	0 2 4 1	0 0 0	1 38 0 37 0 34 0 4
3 Crossin* 10 Coleman* 14 Neal* 00 Pratt 2 Jackson 25 Tubbs	3-7 3-6 9-18 0-0 0-0 2-4	2-5 0-1 6-8 0-0 0-0 0-0	2-2 2-3 10-13 0-0 0-0	0-6-6 0-9-9 0-4-4 0-0-0 0-1-1 4-3-7	4 2 4 1 2	10 8 34 0 0	10 5 4 0	0 2 4 1 0	0 0 0 0	1 38 0 37 0 34 0 4 0 7
 3 Crossin* 10 Coleman* 14 Neal* 00 Pratt 2 Jackson 25 Tubbs 34 Raboin 	3-7 3-6 9-18 0-0 0-0 2-4 0-0	2-5 0-1 6-8 0-0 0-0 0-0 0-0	2-2 2-3 10-13 0-0 0-0 1-3	0-6-6 0-9-9 0-4-4 0-0-0 0-1-1 4-3-7 0-0-0	4 2 4 1 2 4	10 8 34 0 5	10 5 4 0 0	0 2 4 1 0		1 38 0 37 0 34 0 4 0 7 1 17
 3 Crossin* 10 Coleman* 14 Neal* 00 Pratt 2 Jackson 25 Tubbs 34 Raboin 	3-7 3-6 9-18 0-0 0-0 2-4	2-5 0-1 6-8 0-0 0-0 0-0	2-2 2-3 10-13 0-0 0-0 1-3 0-0	0-6-6 0-9-9 0-4-4 0-0-0 0-1-1 4-3-7	4 2 4 1 2 4 0	10 8 34 0 5 0	10 5 4 0 0 0	0 2 4 1 0 0		1 38 0 37 0 34 0 4 0 7 1 17 0 0+
 3 Crossin* 10 Coleman* 14 Neal* 00 Pratt 2 Jackson 25 Tubbs 34 Raboin 50 Plack Team 	3-7 3-6 9-18 0-0 0-0 2-4 0-0 0-0	2-5 0-1 6-8 0-0 0-0 0-0 0-0 0-0	2-2 2-3 10-13 0-0 0-0 1-3 0-0 0-0	0-6-6 0-9-9 0-4-4 0-0-0 0-1-1 4-3-7 0-0-0 0-0-0	4 2 4 1 2 4 0	10 8 34 0 5 0 0	10 5 4 0 0 0 0	0 2 4 1 0 0 0		1 38 0 37 0 34 0 4 0 7 1 17 0 0+ 0 1
 3 Crossin* 10 Coleman* 14 Neal* 00 Pratt 2 Jackson 25 Tubbs 34 Raboin 50 Plack Team TOTALS 	3-7 3-6 9-18 0-0 0-0 2-4 0-0 0-0	2-5 0-1 6-8 0-0 0-0 0-0 0-0 0-0 0-0 10-16	2-2 2-3 10-13 0-0 0-0 1-3 0-0 0-0 18-26	0-6-6 0-9-9 0-4-4 0-0-0 0-1-1 4-3-7 0-0-0 0-0-0 0-1-1 7-32-3	4 2 4 1 2 4 0	10 8 34 0 5 0 0	10 5 4 0 0 0 0	0 2 4 1 0 0 0		1 38 0 37 0 34 0 4 0 7 1 17 0 0+ 0 1
3 Crossin* 10 Coleman* 14 Neal* 10 Pratt 2 Jackson 25 Tubbs 34 Raboin 50 Plack Team TOTALS	3-7 3-6 9-18 0-0 2-4 0-0 2-4 0-0 0-0 33-58 56.9%	2-5 0-1 6-8 0-0 0-0 0-0 0-0 0-0 0-0 0-0 10-16 62.5% 1st	2-2 2-3 10-13 0-0 1-3 0-0 0-0 1-3 0-0 0-0 18-26 69.2% 2nd	0-6-6 0-9-9 0-4-4 0-0-0 0-1-1 4-3-7 0-0-0 0-0-0 0-1-1 7-32-3 5 Total	4 2 4 1 2 4 0	10 8 34 0 5 0 0	10 5 4 0 0 0 0	0 2 4 1 0 0 0		1 38 0 37 0 34 0 4 0 7 1 17 0 0+ 0 1
3 Crossin* 10 Coleman* 14 Neal* 00 Pratt 2 Jackson 25 Tubbs 34 Raboin 50 Plack Team TOTALS SCORE BY PEI Hofstra	3-7 3-6 9-18 0-0 2-4 0-0 2-4 0-0 0-0 33-58 56.9%	2-5 0-1 6-8 0-0 0-0 0-0 0-0 0-0 0-0 0-0 10-16 62.5% 1st 45	2-2 2-3 10-13 0-0 1-3 0-0 0-0 18-26 69.2% 2nd 46	0-6-6 0-9-9 0-4-4 0-0-0 0-1-1 4-3-7 0-0-0 0-0-0 0-1-1 7-32-3 9 Total 91	4 2 4 1 2 4 0	10 8 34 0 5 0 0	10 5 4 0 0 0 0	0 2 4 1 0 0 0		1 38 0 37 0 34 0 4 0 7 1 17 0 0+ 0 1
3 Crossin* 10 Coleman* 14 Neal* 10 Pratt 2 Jackson 25 Tubbs 34 Raboin 50 Plack Team TOTALS	3-7 3-6 9-18 0-0 2-4 0-0 2-4 0-0 0-0 33-58 56.9%	2-5 0-1 6-8 0-0 0-0 0-0 0-0 0-0 0-0 0-0 10-16 62.5% 1st	2-2 2-3 10-13 0-0 1-3 0-0 0-0 1-3 0-0 0-0 18-26 69.2% 2nd	0-6-6 0-9-9 0-4-4 0-0-0 0-1-1 4-3-7 0-0-0 0-0-0 0-1-1 7-32-3 5 Total	4 2 4 1 2 4 0	10 8 34 0 5 0 0	10 5 4 0 0 0 0	0 2 4 1 0 0 0		1 38 0 37 0 34 0 4 0 7 1 17 0 0+ 0 1



827121

GAME 15: Tigers Record Third Straight, 96-92 Over Blue Hens NEWARK, Del. - Towson's road success contin-

ued as the Tigers held off Delaware to notch their third straight win, their fifth in their last six games.

The Tigers never trailed in the first half but brushed off two early ties in building to an 11point lead three times. Delaware's Harding Nana was unstoppable in the first half, scoring 28 points. It was mainly his play that kept things from getting away from the Blue Hens who trailed Towson by just three, 50-47, at halftime.

Delaware continued its assault on Towson's lead in the second half. The Blue Hens earned their only lead of the game on a Raphael Madera putback for a 56-55 advantage at the 15:55 mark. The Tigers, who shot 53.8 per cent from the field for the game, came right back and regained the advantage 22 seconds later on Dennard Abraham's baby hook for a 57-56 lead and never looked back again.

Gary Neal provided the Tigers with the big lift. With Towson clinging to a 67-65 lead, Neal drained three unanswered three-pointers to stretch the Tigers' lead to 76-65. Neal and Abraham combined to score 17 of Towson's last 20 points as Towson held off the stubborn Blue Hens. Delaware's last 12 points came off four three-pointers in the final 39 seconds.

Neal had a team high 27 points. He scored 18 in the second half and 9 in the final 2:09. He was 6 of 21 from the field but sharp at the free throw line where he sunk 11 of 12 attempts.

Abraham finished with a career high 21 points and a team high 8 rebounds. Lawrence Hamm, on 7 of 8 shooting, registered 19 points. Abraham and Hamm combined to shoot 17 of 24 from the field. As a team, the Tigers had just 9 boots. The last time TU topped the 90-point mark in 3 straight games was in 1991-92

The 188 points scored by the two teams were the most points combined in a TU game since the Tigers beat Washington College 105-86 (191 points) 11 years ago.

TIGERS (8-	7, 4-2) 96								
NAME	FG	3FG	FT	O-D-R	PF	TP	A	т	в	S MIN
10 Coleman*	4-9	1-2	0-1	3-2-5	з	9	5	2	0	1 35
4 Hamm*	7-8	0-0	5-8	2-4-6	4	19	0	1	1	1 32
22 Abraham'	10-16	0-0	1-2	0-8-8	з	21	0	2	1	0 36
3 Crossin*	2-5	1-2	0-0	0-5-5	1	5	9	0	0	2 37
14 Neal*	6-21	4-10	11-12	1-3-4	1	27	З	З	0	3 39
00 Pratt	2-2	1-1	2-2	0-0-0	1	7	0	0	0	09
25 Tubbs	4-4	0-0	0-0	1-1-2	5	8	0	1	0	0 12
Team				1-1-2						
TOTALS	35-65			8-24-3	218	96	17	9	2	7200
	53.8%	46.7%	76.0%							
Delawar	F (4-11	0-6	1 92							
NAME	FG	3FG	FT	0-D-R	PF	TP	A	т	в	SMIN
1 Nana*	13-34	3-5	9-14		3	38	3	5	1	1 38
15 Courtney		0-1	2-2	4-2-6	3	8	1	2	ò	0.28
31 Madera*	3-5	0-0	0-0	1-1-2	3	6	'n	1	n	0 14
4 Cannon*	2-7	2-7	0-0	1-0-1	2	6	2	i	ñ	0 27
11 Taylor*	3-5	2-3	0-0	1-1-2	4	8	4	1	ō	1 32
2 Protho	1-1	1-1	0-0	0-1-1	i	3	Ō	1	ō	0 6
12 Washing.	4-11	3-8	0-0	0-2-2	2	11	2	0	Ο	0 19
25 McMahon	1-2	0-1	0-0	0-0-0	0	2	2	1	Ο	0 13
33 Olawoye	2-4	0-0	2-4	3-5-8	2	6	2	2	1	0 17
50 Hewson	1-2	0-0	2-2	0-0-0	0	4	0	0	1	06
Team				0-6-6						
TOTALS				14-26-4	4020	92	16	14	з	2200
	48.5%	42.3%	68.2%							
SCORE BY PE	RIODS	lst	2nd	Total						
Tigers		50	46	96						
Delaware		47	45	92						
Attendance - 3	3,481									

GAME 16: Seahawks Stop Tigers' Win Streak, 78-46

WILMINGTON, N.C. - Towson's 3-game win streak came to a halt in Trask Colesium where UNC Wilmington turned it up defensively to hold the Tigers to a season low, 78-46. UNCW's win also snapped TU's 4-game road winning streak.

UNCW's swarming defense contributed much to Towson's sub par showing. The Seahawks limited TU to a season low 47 shots with the Tigers making just 13 of them from the field, accounting for 27.7 per cent shooting, also a low.

The Seahawks figured the best way to stop the Tigers was to blanket Towson's leading scorer, Gary Neal who entered the game with a 27.8 scoring average. The strategy worked. Neal got off just 12 shots, making one. Eight of his game's 10 points had to come from the free throw line.

UNCW also put pressure on Towson's second leading scorer, Lawrence Hamm who managed just 6 points, marking a season low for him too. He was limited to just 3 shots in the game.

The Tigers, who had averaged 96.3 points in their previous three games, couldn't buy a basket whether it was a 3, 2 or 1 point try. They were 7 of 23 from the field and 10 of 19 from the free throw line in the first half when the Seahawks led by as many as 20 points, eventually taking a 44-26 lead at the break.

Towson led once in the game, pulling ahead 10-9 after a 10-0 run erased a 9-0 start to the game for UNCW.

The Seahawks didn't have the shooting woes that the Tigers had and buoyed by the big lead earned in the first half they were comfortable in hustling to a 31-point lead at the 11:02 mark of the second half. UNCW would lead by as many as 35 points before the final whistle sounded.

The Seahawks preserved their perfect record against TU at Trask where the Tigers are 0-6.

TIGERS (8-8, 4-3) 46

								-	_	-	
	NAME	FG	3FG	FT	0-D-R	PF	TΡ	A	т	в	S MIN
10	Coleman*	1-4	0-1	0-0	2-5-7	1	2	2	6	0	2 29
4	Hamm*	2-3	0-0	2-4	0-4-4	З	6	0	1	0	0 24
22	Abraham*	3-9	1-2	1-5	0-2-2	1	8	1	1	0	0 33
З	Crossin*	3-8	3-7	1-3	0-1-1	4	10	1	4	0	0 28
14	Neal*	1-12	0-8	8-11	0-4-4	З	10	2	4	1	0 32
	Pratt	0-5	0-1	0-0	1-2-3	1	0	0	1	0	0 22
2	Jackson	1-4	0-2	0-0	0-0-0	0	2	0	0	0	05
20	Barb	0-0	0-0	0-0	0-0-0	0	0	0	1	0	02
25	Tubbs	2-2	0-0	4-6	1-4-5	0	8	0	0	1	1 19
30	Hibbert	0-0	0-0	0-0	0-0-0	0	0	0	0	0	02
50	Plack	0-0	0-0	0-0	0-1-1	0	0	1	0	0	02
54	Dublin	0-0	0-0	0-0	0-0-0	0	0	0	0	0	02
Tea					3-2-5						
TOT	rals	13-47			17-25-3	213	46	7	18	2	3200
		27.7%	19.0%	55.2%	6						
		NOT			0) 70						
UN	IC WILM	INGI	JN (IS	3-b, b	1-2) /8						
	NAME	FG	3FG	FT	0-D-R	PF	TΡ	A	т	в	S MIN
34	Laue*	5-5	1-1	2-2	0-3-3	з	13	з	0	0	0 16
42	Wyrick*	2-4	0-1	2-2	1-2-3	з	6	1			2 14
			01	2=2		0			0	0	
41	Hendley*	3-6	0-1	0-0	1-1-2	1	6	2	1	0	0 23
2	Hendley* Carter*	3-6 2-7	0-1 0-2	0-0 1-1	1-1-2 0-3-3	1 4	6 5	2	1 0	0 0	0 23 0 11
2 3		2-7	0-1	0-0	1-1-2	1	6	2 0 3	1	0 0 0	0 23 0 11 2 26
2	Carter*	2-7	0-1 0-2	0-0 1-1	1-1-2 0-3-3	1 4 1 0	6 5 11 8	2 0 3 1	1 0 1 0	0 0 0	0 23 0 11 2 26 1 19
2 3	Carter* Goldsberr	2-7 y*5-12	0-1 0-2 1-6 2-5 2-4	0-0 1-1 0-0 0-0 0-0	1-1-2 0-3-3 0-7-7	1 4 1	6 5 11 8 8	2 0 3 1 3	1 0 1 0 1	0 0 0 0	0 23 0 11 2 26 1 19 0 21
2 3 4 20 22	Carter* Goldsberr Fountain	2-7 y*5-12 3-7	0-1 0-2 1-6 2-5	0-0 1-1 0-0 0-0 0-0 2-2	1-1-2 0-3-3 0-7-7 1-5-6	1 4 1 0 3 0	6 5 11 8 8 7	2 0 3 1 3 5	1 0 1 0 1 2	0 0 0 0 3	0 23 0 11 2 26 1 19 0 21 1 31
2 3 4 20 22 31	Carter* Goldsberr Fountain Lay	2-7 y*5-12 3-7 3-6	0-1 0-2 1-6 2-5 2-4	0-0 1-1 0-0 0-0 0-0	1-1-2 0-3-3 0-7-7 1-5-6 0-2-2	1 4 1 3 0 4	6 5 11 8 7 4	2 0 3 1 3 5 2	1 0 1 0 1 2 0	0 0 0 0 3 0	0 23 0 11 2 26 1 19 0 21 1 31 0 20
2 3 4 20 22	Carter* Goldsberr Fountain Lay Soyebo	2-7 y*5-12 3-7 3-6 2-7	0-1 0-2 1-6 2-5 2-4 1-4	0-0 1-1 0-0 0-0 0-0 2-2	1-1-2 0-3-3 0-7-7 1-5-6 0-2-2 0-5-5	1 4 1 0 3 0	6 5 11 8 8 7	2 0 3 1 3 5	1 0 1 0 1 2	0 0 0 0 3	0 23 0 11 2 26 1 19 0 21 1 31
2 3 4 20 22 31	Carter* Goldsberr Fountain Lay Soyebo Grkovic Kuljannin	2-7 y*5-12 3-7 3-6 2-7 2-5	0-1 0-2 1-6 2-5 2-4 1-4 0-0	0-0 1-1 0-0 0-0 2-2 0-0	1-1-2 0-3-3 0-7-7 1-5-6 0-2-2 0-5-5 0-1-1	1 4 1 3 0 4	6 5 11 8 7 4	2 0 3 1 3 5 2	1 0 1 0 1 2 0		0 23 0 11 2 26 1 19 0 21 1 31 0 20 0 18
2 3 4 20 22 31 32 Tea	Carter* Goldsberr Fountain Lay Soyebo Grkovic Kuljannin m	2-7 y*5-12 3-7 3-6 2-7 2-5	0-1 0-2 1-6 2-5 2-4 1-4 0-0 0-0	0-0 1-1 0-0 0-0 2-2 0-0 2-4	1-1-2 0-3-3 0-7-7 1-5-6 0-2-2 0-5-5 0-1-1 6-3-9	1 1 0 3 0 4 2	6 5 11 8 7 4	2 0 3 1 3 5 2 1	1 0 1 0 1 2 0		0 23 0 11 2 26 1 19 0 21 1 31 0 20
2 3 4 20 22 31 32 Tea	Carter* Goldsberr Fountain Lay Soyebo Grkovic Kuljannin m	2-7 y*5-12 3-7 3-6 2-7 2-5 4-7	0-1 0-2 1-6 2-5 2-4 1-4 0-0 0-0 7-24	0-0 1-1 0-0 0-0 2-2 0-0 2-4 9-111	1-1-2 0-3-3 0-7-7 1-5-6 0-2-2 0-5-5 0-1-1 6-3-9 1-1-2	1 1 0 3 0 4 2	6 5 11 8 7 4 10	2 0 3 1 3 5 2 1	1 0 1 2 0 3		0 23 0 11 2 26 1 19 0 21 1 31 0 20 0 18
2 3 4 20 22 31 32 Tea	Carter* Goldsberr Fountain Lay Soyebo Grkovic Kuljannin m TALS	2-7 y*5-12 3-7 2-7 2-5 4-7 31-66	0-1 0-2 1-6 2-5 2-4 1-4 0-0 0-0 7-24 29.2%	0-0 1-1 0-0 0-0 2-2 0-0 2-4 9-111 81.8%	1-1-2 0-3-3 0-7-7 1-5-6 0-2-2 0-5-5 0-1-1 6-3-9 1-1-2 0-33-4	1 1 0 3 0 4 2	6 5 11 8 7 4 10	2 0 3 1 3 5 2 1	1 0 1 2 0 3		0 23 0 11 2 26 1 19 0 21 1 31 0 20 0 18
2 3 20 22 31 32 Tea TO 1	Carter* Goldsberr Fountain Lay Soyebo Grkovic Kuljannin m TALS	2-7 3-7 3-6 2-7 2-5 4-7 31-66 47.0% 46.3%	0-1 0-2 1-6 2-5 2-4 1-4 0-0 0-0 7-24 29.2% 31.0%	0-0 1-1 0-0 0-0 2-2 0-0 2-4 9-111 81.8% 73.2%	1-1-2 0-3-3 0-7-7 1-5-6 0-2-2 0-5-5 0-1-1 6-3-9 1-1-2 0-33-4	1 1 0 3 0 4 2	6 5 11 8 7 4 10	2 0 3 1 3 5 2 1	1 0 1 2 0 3		0 23 0 11 2 26 1 19 0 21 1 31 0 20 0 18
2 3 4 20 22 31 32 Tea TO1	Carter* Goldsberr Fountain Lay Soyebo Grkovic Kuljannin m TALS	2-7 3-7 3-6 2-7 2-5 4-7 31-66 47.0% 46.3%	0-1 0-2 1-6 2-5 2-4 1-4 0-0 0-0 7-24 29.2%	0-0 1-1 0-0 0-0 2-2 0-0 2-4 9-111 81.8%	1-1-2 0-3-3 0-7-7 1-5-6 0-2-2 0-5-5 0-1-1 6-3-9 1-1-2 0-33-4	1 1 0 3 0 4 2	6 5 11 8 7 4 10	2 0 3 1 3 5 2 1	1 0 1 2 0 3		0 23 0 11 2 26 1 19 0 21 1 31 0 20 0 18
2 3 4 20 22 31 32 Tea To1 SCI Tige	Carter* Goldsberr Fountain Lay Soyebo Grkovic Kuljannin m TRLS	2-7 3-6 2-7 2-5 4-7 31-66 47.0% 46.3% RIODS	0-1 0-2 1-6 2-5 2-4 1-4 0-0 0-0 7-24 29.2% 31.0% Ist	0-0 1-1 0-0 0-0 2-2 0-0 2-4 9-111 81.8% 73.2% 2nd	1-1-2 0-3-3 0-7-7 1-5-6 0-2-2 0-5-5 0-1-1 6-3-9 1-1-2 0-33-4 5 Total	1 1 0 3 0 4 2	6 5 11 8 7 4 10	2 0 3 1 3 5 2 1	1 0 1 2 0 3		0 23 0 11 2 26 1 19 0 21 1 31 0 20 0 18
2 3 4 20 22 31 32 Tea T01 SCI Tige UNI	Carter* Goldsberr Fountain Lay Soyebo Grkovic Kuljannin m FALS DRE BY PEI ers C Wilmingto	2-7 3-6 2-7 2-5 4-7 31-66 47.0% 46.3% RIODS	0-1 0-2 1-6 2-5 2-4 1-4 0-0 0-0 7-24 29.2% 31.0% 1st 26	0-0 1-1 0-0 0-0 2-2 0-0 2-4 9-111 81.8% 73.2% 2nd 20	1-1-2 0-3-3 0-7-7 1-5-6 0-2-2 0-2-2 0-2-5 0-1-1 6-3-9 1-1-2 0-33-4 Total 46	1 1 0 3 0 4 2	6 5 11 8 7 4 10	2 0 3 1 3 5 2 1	1 0 1 2 0 3		0 23 0 11 2 26 1 19 0 21 1 31 0 20 0 18
2 3 4 20 22 31 32 Tea T01 SCI Tige UNI	Carter* Goldsberr Fountain Lay Soyebo Grkovic Kuljannin m TRLS	2-7 3-6 2-7 2-5 4-7 31-66 47.0% 46.3% RIODS	0-1 0-2 1-6 2-5 2-4 1-4 0-0 0-0 7-24 29.2% 31.0% 1st 26	0-0 1-1 0-0 0-0 2-2 0-0 2-4 9-111 81.8% 73.2% 2nd 20	1-1-2 0-3-3 0-7-7 1-5-6 0-2-2 0-2-2 0-2-5 0-1-1 6-3-9 1-1-2 0-33-4 Total 46	1 1 0 3 0 4 2	6 5 11 8 7 4 10	2 0 3 1 3 5 2 1	1 0 1 2 0 3		0 23 0 11 2 26 1 19 0 21 1 31 0 20 0 18

GAME 17: A Tigers' Rally Holds Down Panthers In 1st Meeting

TOWSON, Md. - After being held in check for most of the game, Gary Neal exploded for nine of his game high 26 points in the final two minutes as he led TU to its 6th win in its last 8 games, a 66-62 come-from behind victory over Georgia St.

In a game which saw seven ties and 12 lead changes, the Tigers were behind for most of the second half.

Trailing 58-54 with 1:59 remaining, Neal made a three-point basket to cut the deficit to 58-57. After sophomore Deven Dickerson missed a oneand-one free throw opportunity with 1:37 left, Neal gave the Tigers a 59-58 lead they would not relinquish when he nailed a 12-foot jumper off a drive on the right side with 1:27 left.

The Panthers pulled to within 64-62 with three seconds remaining when Herman Favors drove the length of the court for a virtually uncontested layup. Just one second later, Favors fouled the Tigers' Tim Crossin. Crossin made the first free throw to give the Tigers a 65-62 edge. When he missed the second free throw, senior forward Lawrence Hamm of Towson rebounded and was fouled. He made the second of his two foul shots to clinch the Tigers' 66-62 win.

Neal shot only 8-for-21 from the floor but made his last two attempts in the final minute. He scored more than 25 points in a game for the seventh time this season.

Hamm's 20 rebounds were the most by a Tiger since March 3, 1978 when Brian Matthews had 20 rebounds against Albany St. Hamm is the first player to grab 20 rebounds in a game for TU since the program moved to Division I 27 years ago.

Led by Hamm, the Tigers outrebounded Georgia State by a 42-31 margin.

Dennard Abraham added 11 points and four rebounds for the Tigers.

With nine victories, the Tigers had already posted their highest single season win total in five years. This was the first meeting ever between the Tigers and Panthers.

GEOBGIA STATE (4-12, 2-7) 62

_	URGINS		(- 16	, <u>E</u> -7	/02						
	NAME	FG	3FG	FT	O-D-R	PF	ΤР	A	т	в	S MIN
32	Billingslea'	3-7	0-0	2-4	1-3-4	4	8	1	2	Ο	0 34
44	Dickerson	3-9	0-0	0-3	1-6-7	1	6	1	0	З	0 29
12	Manier*	6-14	4-11	0-0	1-2-3	2	16	1	2	0	0 36
20	Copeland*	1-10	1-6	1-2	1-8-9	з	4	9	4	0	2 37
50	Favors*	7-13	2-6	2-3	2-0-2	4	18	З	1	0	1 29
1	Chase	0-0	0-0	1-2	0-1-1	2	1	1	1	0	1 11
2	Perique	0-0	0-0	0-0	0-1-1	0	0	0	0	0	05
4	Whatley	3-4	3-4	0-0	0-1-1	З	9	1	0	0	0 13
25	Cartwrigh	t O-1	0-0	0-0	1-0-1	2	0	0	0	0	06
Tea					2-0-2					_	
TO			10-27		9-22-31	21	62	17	10	з	4200
		39.7%	37.0%	42.9%							
ти	SERS (9-	2 5-9	aa (s								
		-	-								
	NAME	FG	3FG	FT	O-D-R	PF	TP	A	Т	в	S MIN
10	Coleman*	1-3	0-1	1-2	1-4-5	2	З	0	3	0	0 25
4	Hamm*	7-13	0-0		7-13-20	4	16	1	2	1	0 39
22 3	Abraham* Crossin*	4-11 1-4	0-2 1-4	3-4 3-4	1-3-4 1-3-4	2 0	11 6	2	0	0	132 137
3 14	Urossin" Neal*	8-21	4-13	3-4 6-6	2-1-3	4	26	4	2	U D	1 37
00		1-1	0-0	1-2	0-4-4	2	20	3	1	1	0 19
2			0-0	1-2		<u> </u>	0	э			0 19
		0-0	0-0	0-0	0-0-0	0	0	0	0	Ο	0 2
_	Jackson Tubbo	0-0	0-0	0-0	0-0-0	0	0	0	0	0	02
25	Tubbs	0-0 0-1	0-0 0-0	0-0 1-2	0-1-1	0 2	0 1	0	0	0	02 09
25 Tea	Tubbs m	0-1	0-0	1-2	0-1-1 1-0-1	2	ī	Ō	Ō	ō	0 9
25 Tea	Tubbs m FALS 2	0-1 2 2-54		1-2 17-24	0-1-1 1-0-1 1 3-29-4	2	ī	_	Ō	ō	
25 Tea TO	Tubbs m FALS 2	0-1 22-54 40.7%	0-0 5-20 25.0%	1-2 17-24 70.8%	0-1-1 1-0-1 1 3-29-4	2	ī	Ō	Ō	ō	0 9
25 Tea TO SC	Tubbs m FALS :	0-1 22-54 40.7%	0-0 5-20 25.0% Ist	1-2 17-24 70.8% 2nd	0-1-1 1-0-1 1 3-29-4 5 Total	2	ī	Ō	Ō	ō	0 9
25 Tea TO SC	Tubbs m FALS : DRE BY PEF orgia State	0-1 22-54 40.7%	0-0 5-20 25.0% 1st 30	1-2 17-24 70.8% 2nd 32	0-1-1 1-0-1 1 13-29-4 5 Total 62	2	ī	Ō	Ō	ō	0 9
25 Tea TO SC	Tubbs m FALS : DRE BY PEF orgia State	0-1 22-54 40.7%	0-0 5-20 25.0% Ist	1-2 17-24 70.8% 2nd	0-1-1 1-0-1 1 3-29-4 5 Total	2	ī	Ō	Ō	ō	0 9

GAME 18: Neal Sets 3-Point Record But Dragons Win 69-61

PHILADELPHIA, **Pa**. - In spite of a record-setting shooting performance by Gary Neal that produced a game high 31 points, the Tigers were unable to pull off a road victory at Drexel as the host Dragons rallied for a 69-61 win.

Playing their third game in five nights, both teams got off to sluggish starts. The Dragons broke on top on a 9-0 run but the Tigers shook that off and tied the game at 17-17. A 9-0 Tigers' run down the stretch of the first half, capped by Dennard Abraham's layup with 3 seconds left, sent Towson into the locker room with a 26-24 lead, its first of the game. Drexel was scoreless in the final 5:12 of the half.

Drexel, 0 and 8 when the trailing at the half, put together a 12-0 run early in the second period that vaulted the Dragons to an 8 point lead, 44-36. The Tigers caught them at 56-56 but a subsequent 11-2 run widened the gap again.

Neal provided the Tigers with more than half of their offense. He made 10 of 22 shots from the floor and set a single game record by making seven 3-point baskets in 14 attempts. He also grabbed 6 rebounds. TU outrebounded Drexel, 44-37.

Lawrence Hamm led Towson's efforts on the boards with a game high 13 rebounds. Offensively, the Tigers' second leading scorer was shut down by the Dragons. Hamm, the CAA leader in FG percentage, was 1 of 8 from the field.

The start of the game was delayed 34 minutes when Randy Hampton broke a backboard during warmups while attempting to dunk.

Drexel committed only four turnovers while the Tigers had 14 turnovers.

The Dragons won the game at the foul line where they made 15 of 19 attempts while the Tigers were just 5-for-10.

The victory was Drexel's 7th straight over the Tigers. Towson is 1-10 at Drexel since the series was renewed in 1995-96 when Towson joined the America East conference.

TIGERS (9-9, 5-4) 61

HUERS (9	9, 3-4	+) 01								
NAME 10 Coleman* 4 Hamm*	FG 0-3 1-8	3FG 0-1 0-0	FT 0-2 0-0	0-D-R 1-1-2 4-9-13	PF 1 2	TP 0 2	A 1	т З О	0 1	S MIN 0 18 0 29
22 Abraham 3 Crossin* 14 Neal*	3-7	1-1 3-7	1-1 0-0	0-3-3	5	10 9 31	0 9 2	1 3 5	0	0 29 0 39 1 40
00 Pratt 25 Tubbs	10-22 3-5 0-1	7-14 1-3 0-0	4-7 0-0 1-2	2-4-6 1-4-5 0-1-1	1 2 2	7	0	9 1 0	0	1 40 0 23 0 9
Team TOTALS	22-57		. –	2-3-5 10-34-4	-	61	-	-	-	2200
	38.6%	46.2%	50.0%	6						
DREXEL (1	2-8, 6	-3) 6	9							
NAME	FG	ЗFG	FT	O-D-R	PF	ΤР	A	т	_	S MIN
1 Sanchez*	5-12	1-3	3-4	1-6-7	1	14	З	1	1	1 31
25 Oveneke*		0-0	0-0	0-3-3	0	2	0	0	0	0 15
15 Elegar*	7-13	0-0	6-7	2-5-7	3	20	0	1	0	3 27
5 Mason* 23 Meiia*	5-13 2-10	3-8 2-7	0-1 0-0	2-1-3 0-5-5	5 2	13 6	5 7	1	1	2 33 3 38
23 Mejia* 3 Rodgers	2-10 0-2	2-/ 0-0	4-4	0-0-0	2	4	ó	U O	U O	3 38
20 Crawford		0-0	2-2	2-6-8	3	6	2	1	4	2 27
22 Tillman	0-0	0-0	0-0	0-0-0	ñ	ñ	ō	ò	ō	03
40 Hampton	1-3	0-1	0-1	2-0-2	ĩ	2	1	n	ñ	0 10
44 Stevenso		0-1	0-0	0-0-0	Ó	1	Ó	ō	ō	0 8
Team				0-2-2						
TOTALS		6-20 30.0%		9-28-3	7 15	69	18	4	6	11200
SCORE BY PE	RIODS	lst	2nd	Total						
Tigers Drexel		26 24	35 45	61 69						
Attendance - 2	2,012									

GAME 19: Pride Gets Revenge, Downs Tigers In Rematch 82-70

HEMPSTEAD, N.Y. – Hofstra got revenge for the earlier season loss to the Tigers and stretched its home winning streak to 15 with an 82-70 win in the 43rd meeting between the two schools.

The 13-4 start matches Hofstra's best-ever record through 17 games in its 33 years at the NCAA Division I level.

After the score was knotted at 18-18 the Pride broke to the front and never looked back, building to a 13-point lead late in the period. Hofstra took a 40-31 lead into halftime on the strength of Loren Stokes' 23 first half points.

The second half got ugly for the Tigers who fell behind by as many as 16 (59-43) at the 12:47 mark. But Towson then slowly chipped away at the lead, trimming it to 3, 66-63, on Rocky Coleman's two free throws with 5:07 to play. The Pride got tough again, hitting 3 unanswered treys to quickly go back up by a dozen.

The Tigers couldn't recover as Hofstra played keep away the rest of the way, protecting its lead with a deliberate, slowdown offense. The Tigers were forced to foul, putting the Pride on the charity stripe for 11 attempts in the final 1:23 of the contest.

Stokes finished with 31 points and 11 rebounds but his individual performance was overshadowed by Gary Neal who put up 36 points. Neal tied the Towson single game record for three-pointers made that he had just set the previous game at Drexel when he sank 7 of them.

Lawrence Hamm recorded the 13th doubledouble of his career with 15 points and 11 rebounds.

Neal and Hamm combined to score 51 of Towson's 70 points. It was the Tigers' 4th game in 8 days with 3 of those contests on the road.

TIGERS (9-10, 5-5) 70

-												
	NAME	FG	3FG	FT	O-D-R	PF	TΡ	A	т	в	s	MIN
10	Coleman*	1-4	0-1	2-2	0-3-3	5	4	2	2	0	з	32
4	Hamm*	5-10	1-4	4-4	3-8-11	2	15	З	2	0	1	38
22	Abraham*	2-7	0-2	3-4	2-7-9	4	7	1	2	0	0	29
з	Crossin*	0-1	0-1	1-2	0-1-1	4	1	З	6	0	0	27
14	Neal*	10-19	7-12	9-10	0-2-2	4	36	0	5	Ο	з	39
00	Pratt	1-5	0-2	0-1	1-2-3	2	2	1	1	Ο	0	19
2	Jackson	0-0	0-0	0-0	1-2-3	2	0	0	0	Ο	0	з
25	Tubbs	2-4	0-0	1-2	1-0-1	2	5	1	1	Ο	0	13
Tea	m				1-1-2	1						
TOT	ALS	21-50	8-22	20-25	59-26-3	526	70	11	19	0	7	200
		42.0%	36.4%	80.0%	6							

HOFSTRA	13-4.6-3	82

	FSIRH	(13-4,	0-3)	02							
	NAME	FG	ЗFG	FT	O-D-R	PF	TΡ	A	т	в	S MIN
25	Kieza*	5-8	2-4	0-0	2-3-5	4	12	0	1	1	0 31
33	Uter*	1-2	0-0	0-0	0-2-2	4	2	2	2	2	2 16
1	Stokes*	10-18	0-2	11-17	5-6-11	4	31	2	2	1	4 39
13	Aqudio*	4-15	2-10	1-4	1-2-3	З	11	5	4	Ο	1 34
31	Rivera*	6-12	4-9	3-5	1-4-5	2	19	З	2	Ο	1 26
з	Sestokas	0-0	0-0	0-2	0-0-0	0	0	0	1	Ο	01
12	Johnson	0-0	0-0	0-0	0-0-0	0	0	0	0	Ο	0 2
15	Urbutis	0-0	0-0	0-0	0-0-0	0	0	0	0	Ο	06
20	Johnson	1-2	0-0	0-0	1-1-2	2	2	2	0	Ο	2 19
45	Sabb	0-0	0-0	0-0	0-2-2	0	0	0	0	Ο	03
54	Gadley	2-3	0-0	1-2	1-3-4	З	5	1	1	Ο	1 23
Tea	m				1-0-1						
TOT	TALS	29-60	8-25	16-30	12-23-	3522	82	15	13	4	11200
		48.3%	32.0%	53.3%							
SCO	DRE BY PE	RIODS	lst	2nd	Total						
Tige	ers		31	39	70						
Hof	stra		40	40	82						

Attendance: 2,017

GAME 20: Tigers Run Out Of Gas, Bow to Blue Hens 76-61

TOWSON, Md. – Playing their 5th game in nine days, the Tigers ran into a red-hot Delaware team that used a second half rally to earn its first road win of the season, a 76-61 CAA victory. Rulon Washington led Delaware as he matched his career high by scoring 20 points in the win.

Leading by just 30-29 at halftime, the Blue Hens opened the second half with a 14-4 run to take a 44-33 with 15:55 left in the game.

Led by Harding Nana, who scored 16 of his game high 23 points in the second half, the Blue Hens extended their lead to 56-41 on a Nana three-point basket with 9:50 remaining in the game. The Blue Hens, who shot 69.6% (16-for-23) from the floor in the second half, held off several Tiger surges as they avenged an earlier 96-92 home loss to Towson.

When the Tigers closed to within 72-59 on a three-point basket by Tim Crossin with 1:23 remaining, Washington connected on four straight free throws in the final 58 seconds as UD sealed the win.

As a team, the Blue Hens shot 9-for-18 from three-point range, led by junior guard Calvin Cannon, who was three-for-five. In the second half, Delaware made four of six three-point attempts.

The Blue Hens opened the game with a 14-2 spurt and never trailed. Paced by junior guard Gary Neal, the Tigers ended the first half with a 12-3 run to cut the deficit to 30-29 at halftime.

Lawrence Hamm, who was plagued by foul trouble, added 15 points and a team high 7 rebounds while Crossin scored 13 points with 8 assists.

It was the 54th meeting between the two schools. Between them, Nana and Neal scored 107 points in the two games.

Delaware (6-13, 2-8) 76

	NAME	FG	3FG	FT	O-D-R	PF	ΤР	A	т	в	S MIN
1	Nana*	7-13	2-3	7-9	2-6-8	5	23	З	з	1	2 31
15	Courtney*	2-6	1-2	0-0	1-1-2	4	5	2	0	0	0 25
33	Olawoye*	1-2	0-0	0-2	0-4-4	2	2	1	0	1	0 21
12	Washing.*	5-12	3-7	7-8	1-4-5	2	20	4	2	0	2 36
11	Taylor*	3-6	0-1	0-0	2-3-5	2	6	4	2	1	5 31
4	Cannon	3-7	3-5	0-0	0-1-1	1	9	0	2	0	0 15
25	McMahon	1-1	0-0	0-1	0-1-1	з	2	1	1	0	0 13
31	Madera	3-3	0-0	3-4	1-5-6	2	9	0	2	1	0 26
50	Hewson	0-0	0-0	0-0	1-0-1	2	0	0	2	0	0 2
Tea	m				1-0-1						
TOT	rals :	25-50	9-18	17-24	9-27-36	322	76	15	14	4	9200
		50.0%	50.0%	70.8%							

TIGERS (9-11, 5-6) 61

	NAME	FG	3FG	FT	O-D-R	PF	TΡ	A	т	3 SMIN
10	Coleman*	3-5	0-0	1-3	0-2-2	4	7	5	1 (135
4	Hamm*	4-9	0-1	7-8	4-3-7	з	15	2	1 (0 28
25	Tubbs*	3-5	0-0	0-0	3-3-6	з	6	0	4 (127
з	Crossin*	4-8	3-7	2-2	1-4-5	0	13	8	2 (235
00	Pratt*	0-4	0-1	0-0	1-0-1	1	0	0	1 (0 11
14	Neal	6-16	2-7	5-7	0-4-4	2	19	2	3 (135
2	Jackson	0-0	0-0	0-0	0-0-0	0	0	0	1 (03
22	Abraham	0-7	0-2	1-2	2-4-6	5	1	0	1	1126
Tea	m				0-0-0					
TOT	rals	20-54	5-18	16-22	211-20-3	1 18	61	17	14	6200
		37.0%	27.8%	72.7%	5					
SCO	DRE BY PE	RIODS	lst	2nd	Total					
Dela	aware		31	45	76					

61

siawai e	31	40	
gers	29	32	
tendance -1.856			

Tig At 61

Towson University

GAME 21: VCU Holds Off Tigers To Keep Home Slate Clean

RICHMOND, Va. – B.A. Walker matched his season high with 22 points to lead VCU to an 81-75 over Towson despite another impressive scoring effort by Gary Neal.

Towson jumped to a 10-4 lead before the Rams scored 10 straight points to take a 14-10 advantage, giving VCU a lead it would not relinquish. The Rams led by as many as 16 in the first period before Walker nailed a three-pointer just before the end of the half to give VCU a 42-28 cushion at the break.

VCU maintained a double-figure lead through the first 15 minutes of the second stanza. The Rams pushed their advantage to 21 at 66-45 with 12 minutes left in the contest. VCU had a 68-47 lead before the Tigers put together a 19-4 run to trail 72-66 with 2:45 remaining. The Rams went 8 for 8 from the free throw line in the final two minutes to maintain their lead. Towson closed to within four at 79-75 with 11.8 seconds left before Walker sank two foul shots with 8.5 seconds remaining to make the final 81-75.

Walker hit five field goals, including four threepointers, and was perfect from the line in eight attempts for his 22 points. Alexander Harper had 15 of his season-high 17 points in the second half. He also had seven rebounds and five assists. Nick George left the game early in the second half with a sprained ankle and finished with 12 points.

Neal led all scorers with 36 points, the secondhighest total for an opponent in the seven-year history of the Alltel Pavilion at the Stuart C. Siegel Center. He was 11-22 from the floor, 4-8 from behind the arc and 10-11 from the charity stripe. Lawrence Hamm had 14 points and Dennard Abraham added 13 points for Towson.

VCU outrebounded Towson 39-29, the largest rebounding margin of the season for the Rams.

The victory stretched the Rams' lead to 10-0 in this series. Towson is 2-9 all-time when playing in the city of Richmond (0-5 vs. VCU, 1-4 in the CAA Tournament and 1-0 vs. Richmond Spiders)

TIGERS (9-12, 5-7) 75

TIGERS (9-12, 5-7) 75												
NAME	FG	3FG	FT	O-D-R	PF	ΤР	A	т	в	S MIN		
4 Hamm*	5-11	0-2	4-6	2-3-5	1	14	1	1	Ο	2 38		
22 Abraham	* 6-13	1-4	0-3	1-6-7	1	13	0	2	0	1 34		
3 Crossin*	0-3	0-3	1-2	0-1-1	2	1	4	1	Ο	126		
10 Coleman*	1-5	0-1	1-2	3-1-4	5	з	З	2	0	0 24		
14 Neal*	11-22	4-8	10-11	1-2-3	2	36	1	1	0	2 39		
00 Pratt	2-3	0-1	0-0	2-1-3	з	4	0	0	0	0 17		
2 Jackson	0-2	0-1	0-0	0-0-0	0	0	0	0	0	07		
25 Tubbs	2-3	0-0	0-0	2-3-5	1	4	0	1	0	0 15		
Team				1-0-1								
TOTALS				12-17-2	915	75	9	8	0	6200		
	43.5%	25.0%	66.7%	0								
VIRGINIA (מאחי		EOI T	ч (16-1	5 Q.	-2)	01					
-				-	· ·							
NAME	FG	3FG	FT	O-D-R	PF	TP	A	т	_	S MIN		
21 George*	4-9	2-3	2-2	0-6-6	0	12	4	4	0	0 20		
40 Faulk*	2-2	0-0	1-2	3-6-9	4	5	0	0	0	2 20		
20 Walker* 23 PelRosa	5-13	4-11 1-5	8-8 3-4	2-0-2 3-1-4	0	22 12	2 0	1	0	131 135		
23 PelRosa 25 Harper*	7-9	1-5	2-3	3-1-4	3	12	5	2	U O	1 35		
3 Maynor	2-4	0-1	0-0	1-1-2	1	4	0	0	0	0 9		
4 Andersor		0-1	0-0	0-1-1	3	0	0	1	1	0 21		
31 Davis	0-0	0-0	2-2	0-3-3	3	2	o	2	i	0 20		
32 Shuler	3-7	1-4	0-0	1-1-2	0	7	n	n	ò	0 11		
Team	0,	. 4	00	2-1-3	0	'	0	0	0	0 11		
TOTALS	27-56	9-27	18-21	13-26-3	1918	81	11	13	2	5200		
		33.3%										
SCORE BY PE	RIODS	lst	2nd	Total								
Tigers		28	47	75								
VČU		42	39	81								

GAME 22: Tigers End 7-Game Losing Streak To Drexel

TOWSON, Md. – Gary Neal made two clutch free throws with 5 seconds left as the Tigers held off a Drexel rally to record an 84-80 CAA, snapping a 4-game losing streak to beat the Dragons for the first time since February 23, 2002.

Trailing 82-75 with 20 seconds left, the Dragons cut the lead to 82-78 on a three-point jumper by Dominick Mejia with 12 seconds to go. Senior Kenell Sanchez stole the inbounds pass and scored a layup to pull the Dragons to within 82-80 with nine seconds remaining.

After receiving the inbounds pass, Neal was fouled. When he made both free throws, the Tigers owned an 84-80 lead and held on to win.

The Dragons never led in the game. With 16 minutes left in the game, the Tigers owned a 61-31 lead. Over the next nine minutes, the Dragons held Towson to just one basket and outscored the Tigers by 27-7. When Sanchez hit a free throw with 7:19 left in the game, the Dragons trailed by 68-58.

Neal led the Tigers to a 48-25 halftime lead as he scored 20 points in the first 15 minutes of the game. Neal opened the game by making four consecutive three-point baskets as the Tigers grabbed a 14-8 lead in the first four minutes. He finished the game with 33 points on 10-for-20 shooting from the floor.

Lawrence Hamm recorded his 6th "double double" of the season and the 14th of his career as he scored 19 points with 12 rebounds and four blocked shots. Tim Crossin added a career high 11 assists.

The Dragons outrebounded Towson 45-39. Drexel had 24 offensive rebounds and 25 "second chance" points in the game.

NOTES: It was the 45th meeting between the two teams in basketball with the Dragons way ahead in the series, 34-11. Neal scored 64 points in the 2 games against the Dragons.

DREXEL (12-12, 6-7) 80

			0					
NAME	FG	ЗFG	FT	O-D-R	PF	ΤР	A	твѕми
 Sanchez* 	7-13	1-2	1-2	8-6-14	2	16	З	02131
25 Oveneke*	1-2	0-0	1-2	2-0-2	2	з	0	10113
15 Elegar*	7-15	0-1	4-6	3-3-6	5	18	1	13124
5 Mason*	6-19	6-14	3-4	1-1-2	0	21	6	2 1 1 39
23 Mejia*	3-14	3-10	0-0	3-0-3	з	9	0	20231
00 Hawthorn		0-3	0-0	1-2-3	1	0	2	0019
3 Rodgers	2-6	1-2	4-5	3-7-10	5	9	З	50125
12 Hampton	0-0	0-0	0-0	0-0-0	0	0	0	1002
20 Crawford	1-1	0-0	0-0	2-1-3	5	2	2	2 1 2 12
22 Tillman	0-0	0-0	0-0	1-0-1	0	0	0	1004
44 Stevensor	n 1-3	0-0	0-0	0-1-1	1	2	0	00110
Team				0-0-0				
					1524	80	17	15 7 1120
	36.8%	34.4%	68.4%					
TIGERS (10	-12, 6	-/) 84	4					
NAME	FG	ЗFG	FT	0-D-R	PF	TΡ	A	TBSMI
4 Hamm*	7-12	0-0	5-5	4-8-12	2	19	2	4 4 2 29
4 Hamm* 22 Abraham*	7-12 3-9	0-0 1-2	5-5 1-2	4-8-12 1-4-5	2	19 8	2 0	4 4 2 28
4 Hamm* 22 Abraham* 00 Pratt*	7-12 3-9 3-6	0-0 1-2 0-2	5-5 1-2 1-1	4-8-12 1-4-5 0-2-2	2 3 1	19 8 7	2 0 1	4 4 2 29 2 0 0 28 1 0 3 27
4 Hamm* 22 Abraham* 00 Pratt* 3 Crossin*	7-12 3-9 3-6 1-4	0-0 1-2 0-2 0-3	5-5 1-2 1-1 2-2	4-8-12 1-4-5 0-2-2 0-3-3	2 3 1 4	19 8 7 4	2 0 1 11	4 4 2 29 2 0 0 29 1 0 3 27 3 0 2 36
4 Hamm* 22 Abraham* 00 Pratt* 3 Crossin* 14 Neal*	7-12 3-9 3-6 1-4 10-20	0-0 1-2 0-2 0-3 4-8	5-5 1-2 1-1 2-2 9-11	4-8-12 1-4-5 0-2-2 0-3-3 1-4-5	2 3 1 4 3	19 8 7 4 33	2 0 1 11 3	4 4 2 29 2 0 0 28 1 0 3 27 3 0 2 36 3 0 2 34
4 Hamm* 22 Abraham* 00 Pratt* 3 Crossin* 14 Neal* 10 Coleman	7-12 3-9 3-6 1-4 10-20 2-4	0-0 1-2 0-2 0-3 4-8 0-1	5-5 1-2 1-1 2-2 9-11 1-4	4-8-12 1-4-5 0-2-2 0-3-3 1-4-5 1-1-2	2 3 1 4 3 1	19 8 7 4 33 5	2 0 1 11 3 1	4 4 2 29 2 0 0 28 1 0 3 27 3 0 2 36 3 0 2 34 1 0 0 21
4 Hamm* 22 Abraham* 00 Pratt* 3 Crossin* 14 Neal* 10 Coleman 25 Tubbs	7-12 3-9 3-6 1-4 10-20 2-4 1-1	0-0 1-2 0-2 0-3 4-8 0-1 0-0	5-5 1-2 1-1 2-2 9-11 1-4 4-6	4-8-12 1-4-5 0-2-2 0-3-3 1-4-5 1-1-2 4-5-9	2 3 1 4 3 1 1	19 8 7 4 33 5 6	2 0 1 11 3 1 0	4 4 2 28 2 0 0 28 1 0 3 27 3 0 2 36 3 0 2 34 1 0 0 21 0 1 0 21
4 Hamm* 22 Abraham* 00 Pratt* 3 Crossin* 14 Neal* 10 Coleman 25 Tubbs 50 Plack	7-12 3-9 3-6 1-4 10-20 2-4	0-0 1-2 0-2 0-3 4-8 0-1	5-5 1-2 1-1 2-2 9-11 1-4	4-8-12 1-4-5 0-2-2 0-3-3 1-4-5 1-1-2 4-5-9 1-0-1	2 3 1 4 3 1	19 8 7 4 33 5	2 0 1 11 3 1	4 4 2 29 2 0 0 28 1 0 3 27 3 0 2 36 3 0 2 34 1 0 0 21
4 Hamm* 22 Abraham* 00 Pratt* 3 Crossin* 14 Neal* 10 Coleman 25 Tubbs 50 Plack Team	7-12 3-9 3-6 1-4 10-20 2-4 1-1 1-2	0-0 1-2 0-2 0-3 4-8 0-1 0-0 0-0	5-5 1-2 1-1 2-2 9-11 1-4 4-6 0-0	4-8-12 1-4-5 0-2-2 0-3-3 1-4-5 1-1-2 4-5-9 1-0-1 0-0-0	2 3 1 4 3 1 1 0	19 8 7 4 33 5 6 2	2 0 1 11 3 1 0 0	4 4 2 29 2 0 0 28 1 0 3 27 3 0 2 36 3 0 2 34 1 0 0 21 0 1 0 21 0 0 0 4
4 Hamm* 22 Abraham* 00 Pratt* 3 Crossin* 14 Neal* 10 Coleman 25 Tubbs 50 Plack Team TOTALS	7-12 3-9 3-6 1-4 10-20 2-4 1-1 1-2 28-58	0-0 1-2 0-2 0-3 4-8 0-1 0-0 0-0 5-16	5-5 1-2 1-1 2-2 9-11 1-4 4-6 0-0 23-3	4-8-12 1-4-5 0-2-2 0-3-3 1-4-5 1-1-2 4-5-9 1-0-1 0-0-0 112-27-3	2 3 1 4 3 1 1 0	19 8 7 4 33 5 6 2	2 0 1 11 3 1 0 0	4 4 2 28 2 0 0 28 1 0 3 27 3 0 2 36 3 0 2 34 1 0 0 21 0 1 0 21
4 Hamm* 22 Abraham* 00 Pratt* 3 Crossin* 14 Neal* 10 Coleman 25 Tubbs 50 Plack Team TOTALS	7-12 3-9 3-6 1-4 10-20 2-4 1-1 1-2	0-0 1-2 0-2 0-3 4-8 0-1 0-0 0-0 5-16	5-5 1-2 1-1 2-2 9-11 1-4 4-6 0-0 23-3	4-8-12 1-4-5 0-2-2 0-3-3 1-4-5 1-1-2 4-5-9 1-0-1 0-0-0 112-27-3	2 3 1 4 3 1 1 0	19 8 7 4 33 5 6 2	2 0 1 11 3 1 0 0	4 4 2 29 2 0 0 28 1 0 3 27 3 0 2 36 3 0 2 34 1 0 0 21 0 1 0 21 0 0 0 4
4 Hamm* 22 Abraham* 00 Pratt* 3 Crossin* 14 Neal* 10 Coleman 25 Tubbs 50 Plack Team TOTALS	7-12 3-9 3-6 1-4 10-20 2-4 1-1 1-2 28-58 48.3%	0-0 1-2 0-2 0-3 4-8 0-1 0-0 0-0 5-16	5-5 1-2 1-1 2-2 9-11 1-4 4-6 0-0 23-3	4-8-12 1-4-5 0-2-2 0-3-3 1-4-5 1-1-2 4-5-9 1-0-1 0-0-0 112-27-3	2 3 1 4 3 1 1 0	19 8 7 4 33 5 6 2 84	2 0 1 11 3 1 0 0	4 4 2 29 2 0 0 28 1 0 3 27 3 0 2 36 3 0 2 34 1 0 0 21 0 1 0 21 0 0 0 4
4 Hamm* 22 Abraham* 00 Pratt* 3 Crossin* 14 Neal* 10 Coleman 25 Tubbs 50 Plack Team TOTALS	7-12 3-9 3-6 1-4 10-20 2-4 1-1 1-2 28-58 48.3%	0-0 1-2 0-2 0-3 4-8 0-1 0-0 0-0 5-16	5-5 1-2 1-1 2-2 9-11 1-4 4-6 0-0 23-3 74.2%	4-8-12 1-4-5 0-2-2 0-3-3 1-4-5 1-1-2 4-5-9 1-0-1 0-0-0 112-27-3	2 3 4 3 1 1 0 3915	19 8 7 4 33 5 6 2 84	2 0 1 11 3 1 0 0	4 4 2 29 2 0 0 28 1 0 3 27 3 0 2 36 3 0 2 34 1 0 0 21 0 1 0 21 0 0 0 4
4 Hamm* 22 Abraham* 00 Pratt* 3 Crossin* 14 Neal* 10 Coleman 25 Tubbs 50 Plack Team TOTALS SCORE BY PEI	7-12 3-9 3-6 1-4 10-20 2-4 1-1 1-2 28-58 48.3%	0-0 1-2 0-2 0-3 4-8 0-1 0-0 0-0 5-16	5-5 1-2 1-1 2-2 9-11 1-4 4-6 0-0 23-3 74.2% Ist	4-8-12 1-4-5 0-2-2 0-3-3 1-4-5 1-1-2 4-5-9 1-0-1 0-0-0 102-27-3	2 3 1 4 3 1 0 3915 Tota	19 8 7 4 33 5 6 2 84	2 0 1 11 3 1 0 0	4 4 2 29 2 0 0 28 1 0 3 27 3 0 2 36 3 0 2 34 1 0 0 21 0 1 0 21 0 0 0 4
4 Hamm* 22 Abraham* 20 Pratt* 3 Crossin* 14 Neal* 10 Coleman 25 Tubbs 50 Plack Теат тотяLS SCORE BY PEI Drexel Tigers	7-12 3-9 3-6 1-4 10-20 2-4 1-1 1-2 28-58 48.3%	0-0 1-2 0-2 0-3 4-8 0-1 0-0 0-0 5-16	5-5 1-2 1-1 2-2 9-11 1-4 4-6 0-0 23-3 74.2% 1st 25	4-8-12 1-4-5 0-2-2 0-3-3 1-4-5 1-1-2 4-5-9 1-0-1 0-0-0 112-27-3 5 2nd 55	2 3 1 4 3 1 0 3915 5 505	19 8 7 4 33 5 6 2 84	2 0 1 11 3 1 0 0	4 4 2 29 2 0 0 28 1 0 3 27 3 0 2 36 3 0 2 34 1 0 0 21 0 1 0 21 0 0 0 4
4 Hamm* 22 Abraham* 00 Pratt* 3 Crossin* 14 Neal* 10 Coleman 25 Tubbs 0 Plack Team TOTALS SCORE BY PEI Dreκel	7-12 3-9 3-6 1-4 10-20 2-4 1-1 1-2 28-58 48.3%	0-0 1-2 0-2 0-3 4-8 0-1 0-0 0-0 5-16	5-5 1-2 1-1 2-2 9-11 1-4 4-6 0-0 23-3 74.2% 1st 25	4-8-12 1-4-5 0-2-2 0-3-3 1-4-5 1-1-2 4-5-9 1-0-1 0-0-0 112-27-3 5 2nd 55	2 3 1 4 3 1 0 3915 5 505	19 8 7 4 33 5 6 2 84	2 0 1 11 3 1 0 0	4 4 2 29 2 0 0 28 1 0 3 27 3 0 2 36 3 0 2 34 1 0 0 21 0 1 0 21 0 0 0 4

GAME 23: Tigers' Come Up Short In Rematch With Dukes

TOWSON, Md. – Despite a "double double" performance by Lawrence Hamm, the Tigers couldn't protect a late lead and dropped a 76-68 contest to James Madison, giving the Dukes their second win in a row after snapping a school record 12game losing streak with a victory over Delaware in their previous outing.

Freshman Kyle Swanston scored a career high 18 points and connected on a clutch 3-point basket with 1:15 remaining as the Dukes rallied from a nine-point second half deficit.

The Tigers, who led for most of the game, owned a 68-64 lead with 2:32 remaining when Dennard Abraham scored on an inside layup. Senior guard Daniel Freeman cut the deficit to 68-67 when he nailed a three-pointer with 2:15 remaining.

The Dukes took their first lead since early in the second half when Swanston hit a 3-pointer one minute later as the Dukes went ahead by 70-68. After Gary Neal missed a trey, senior guard Jomo Belfor was fouled and made two free throws with 47 seconds left for a 72-68 lead.

With 23 seconds left, Belfor made two more free throws to put the Dukes up by 74-68. Swanston clinched the win when he made two free throws with 12 seconds left.

The Dukes, who won their first road game of the season, outscored the Tigers by a 12-0 margin over the final 2:15 as they avenged a 99-84 loss to Towson earlier this season.

Bothered by a foot injury. Neal led the Tigers with 21 points but scored only four points in the second half, all at the charity stripe. Hamm shot 6-for-9 from the floor and recorded his 7th "double double" of the season with 18 points and 12 rebounds. It was the 15th "double double" of his career.

The game was tied six times and the lead changed hands nine times. Towson has never swept the Dukes. Neal, who scored 40 points in the first game at JMU, played the entire 40 minutes despite being hobbled by a foot contusion he suffered against Drexel.

JH	James Madison (5-17, 2-12) 76											
	NAME	FG	3FG	FT	O-D-R	PF	ΤP	A	т	в	SMIN	ī
1	Swanston	*5-12	3-8	5-7	1-1-2	1	18	6	З	0	1 32	
33	James*	6-11	0-0	2-5	4-3-7	4	14	1	З	0	1 32	
50	Cathlin*	0-2	0-0	0-0	3-2-5	1	0	0	0	0	0 14	
14	Belfor*	4-10	0-4	4-4	2-2-4	з	12	0	З	0	1 29	
22	Freeman*	7-15	3-7	0-0	1-3-4	з	17	4	2	1	1 34	
2	Cooper	5-12	0-0	0-0	5-6-11	2	10	1	1	0	1 26	
12	Lampley	0-0	0-0	0-0	0-0-0	1	0	1	1	0	1 4	
24	Santos	1-1	1-1	0-0	0-2-2	1	З	1	0	0	0 14	
34	Barbosa	1-4	0-3	0-0	2-3-5	1	2	6	2	0	1 15	
Tea					3-1-4							
тот		29-67			21-23-4	417	76	20	15	1	7 200	נ
		43.3%	30.4%	68.8%								
TIC	SERS (10-	-13, 6	-8) 6	8								
	NAME	FG	3FG			PF	TP	A	-	-		
	NHIVIE	FG	3FG	FT	0-D-R	PF	IP.	н	т	в	S MIN	L
4	Hamm*	FG 6-9	3FG 0-0	FI 6-7	U-D-н 4-8-12	3	18	D	0	1	0 37	1
4 22										_		1
	Hamm*	6-9	0-0	6-7	4-8-12	3	18	0	0	1	0 37	1
22 00 3	Hamm* Abraham* Pratt* Crossin*	6-9 6-9 2-5 1-6	0-0 1-1 1-2 0-4	6-7 0-0 0-0 2-2	4-8-12 0-4-4 0-2-2 0-1-1	3 4 1 1	18 13 5 4	0303	0 1 1 2	1 1 0 0	0 37 0 38 0 16 2 23	1
22 00 3 14	Hamm* Abraham* Pratt*	6-9 6-9 2-5 1-6 6-16	0-0 1-1 1-2 0-4 3-10	6-7 0-0 0-0 2-2 6-8	4-8-12 0-4-4 0-2-2 0-1-1 0-4-4	3 4 1 1 1	18 13 5 4 21	0 3 0 3 2	0 1 1 2 2	1 1 0 0	0 37 0 38 0 16 2 23 4 40	
22 00 3 14 10	Hamm* Abraham* Pratt* Crossin* Neal* Coleman	6-9 6-9 2-5 1-6 6-16 1-3	0-0 1-1 1-2 0-4 3-10 1-2	6-7 0-0 2-2 6-8 1-2	4-8-12 0-4-4 0-2-2 0-1-1 0-4-4 0-0-0	3 4 1 1 1 2	18 13 5 4 21 4	0 3 0 3 2 7	011224		0 37 0 38 0 16 2 23 4 40 1 28	
22 00 3 14	Hamm* Abraham* Pratt* Crossin* Neal*	6-9 6-9 2-5 1-6 6-16	0-0 1-1 1-2 0-4 3-10	6-7 0-0 0-0 2-2 6-8	4-8-12 0-4-4 0-2-2 0-1-1 0-4-4 0-0-0 2-1-3	3 4 1 1 1	18 13 5 4 21	0 3 0 3 2	0 1 1 2 2	1 1 0 0	0 37 0 38 0 16 2 23 4 40	
22 00 3 14 10 25 Tea	Hamm* Abraham* Pratt* Crossin* Neal* Coleman Tubbs m	6-9 6-9 2-5 1-6 6-16 1-3 1-2	0-0 1-1 1-2 0-4 3-10 1-2 0-0	6-7 0-0 2-2 6-8 1-2 1-2	4-8-12 0-4-4 0-2-2 0-1-1 0-4-4 0-0-0 2-1-3 0-1-1	3 4 1 1 2 4	18 13 5 4 21 4 3	0303272	0112241		0 37 0 38 0 16 2 23 4 40 1 28 0 18	
22 00 3 14 10 25 Tea	Hamm* Abraham* Pratt* Crossin* Neal* Coleman Tubbs m TALS	6-9 6-9 2-5 1-6 6-16 1-3 1-2 23-50	0-0 1-1 1-2 0-4 3-10 1-2 0-0 6-19	6-7 0-0 2-2 6-8 1-2 1-2 1-2	4-8-12 0-4-4 0-2-2 0-1-1 0-4-4 0-0-0 2-1-3 0-1-1 6-21-27	3 4 1 1 2 4	18 13 5 4 21 4	0 3 0 3 2 7	0112241		0 37 0 38 0 16 2 23 4 40 1 28	
22 00 3 14 10 25 Tea TO	Hamm* Abraham* Pratt* Crossin* Neal* Coleman Tubbs m TALS	6-9 6-9 2-5 1-6 6-16 1-3 1-2 23-50 46.0%	0-0 1-1 1-2 0-4 3-10 1-2 0-0	6-7 0-0 2-2 6-8 1-2 1-2 1-2 16-21 76.2%	4-8-12 0-4-4 0-2-2 0-1-1 0-4-4 0-0-0 2-1-3 0-1-1 6-21-27	3 4 1 1 2 4 16	18 13 5 4 21 4 3 68	0303272	0112241		0 37 0 38 0 16 2 23 4 40 1 28 0 18	
22 00 3 14 10 25 Tea T01	Hamm* Abraham* Pratt* Crossin* Neal* Coleman Tubbs m TALS	6-9 6-9 2-5 1-6 6-16 1-3 1-2 23-50 46.0% RIODS	0-0 1-1 1-2 0-4 3-10 1-2 0-0 6-19	6-7 0-0 2-2 6-8 1-2 1-2 1-2 16-21 76.2% Ist	4-8-12 0-4-4 0-2-2 0-1-1 0-4-4 0-0-0 2-1-3 0-1-1 6-21-27 6 2nd	3 4 1 1 2 4 16 Tota	18 13 5 4 21 4 3 68	0303272	0112241		0 37 0 38 0 16 2 23 4 40 1 28 0 18	
22 00 3 14 10 25 Tea To 1 SCI Jan	Hamm* Abraham* Pratt* Crossin* Neal* Coleman Tubbs m TALS DRE BY PEI nes Madisor	6-9 6-9 2-5 1-6 6-16 1-3 1-2 23-50 46.0% RIODS	0-0 1-1 1-2 0-4 3-10 1-2 0-0 6-19	6-7 0-0 2-2 6-8 1-2 1-2 1-2 16-21 76.2% 1st 37	4-8-12 0-4-4 0-2-2 0-1-1 0-4-4 0-0-0 2-1-3 0-1-1 6-21-27 2nd 39	3 4 1 1 2 4 16 76	18 13 5 4 21 4 3 68	0303272	0112241		0 37 0 38 0 16 2 23 4 40 1 28 0 18	
22 00 3 14 10 25 Tea T01	Hamm* Abraham* Pratt* Crossin* Neal* Coleman Tubbs m TALS DRE BY PEI nes Madisor	6-9 6-9 2-5 1-6 6-16 1-3 1-2 23-50 46.0% RIODS	0-0 1-1 1-2 0-4 3-10 1-2 0-0 6-19	6-7 0-0 2-2 6-8 1-2 1-2 1-2 16-21 76.2% Ist	4-8-12 0-4-4 0-2-2 0-1-1 0-4-4 0-0-0 2-1-3 0-1-1 6-21-27 6 2nd	3 4 1 1 2 4 16 Tota	18 13 5 4 21 4 3 68	0303272	0112241		0 37 0 38 0 16 2 23 4 40 1 28 0 18	
22 00 3 14 10 25 Tea TO 1 SCI Jan Tige	Hamm* Abraham* Pratt* Crossin* Neal* Coleman Tubbs m TALS DRE BY PEI nes Madisor	6-9 6-9 2-5 1-6 6-16 1-3 1-2 23-50 46.0%	0-0 1-1 1-2 0-4 3-10 1-2 0-0 6-19	6-7 0-0 2-2 6-8 1-2 1-2 1-2 16-21 76.2% 1st 37	4-8-12 0-4-4 0-2-2 0-1-1 0-4-4 0-0-0 2-1-3 0-1-1 6-21-27 2nd 39	3 4 1 1 2 4 16 76	18 13 5 4 21 4 3 68	0303272	0112241		0 37 0 38 0 16 2 23 4 40 1 28 0 18	

💐 ТошsonTigers.com

Senior Fouard Marc Pratt

GAME 24: GMU Turns Back Tigers With Neal On The Bench FAIRFAX, Va. - With their leading scorer on the

bench nursing a foot injury the Tigers lacked firepower but not heart as Towson made George Mason work hard for a 65-53 victory. The win was the 10th straight at home for the Patriots.

Towson was forced to enter the contest without Gary Neal and his hefty 27-point average. Neal didn't dress and was on crutches due to a foot injury.

George Mason tried in the first half to put the game away early but the Tigers showed terrific resilience and were able to stage a couple of mini rallies that kept it from getting out of hand, thanks to Tim Crossin and Dennard Abraham.

Crossin, who has scored only 9 total points in the last 3 games, carried the Tigers in the first half with 13 points. Abraham was impressive too, scoring 11 points and grabbing 7 boards.

After taking a 9-point lead the Patriots failed to score in the final 2:40 of the first half as Crossin and Abraham combined for 5 points to cut George Mason's advantage to 30-26 at the break.

The Patriots raced to a 13-point lead to start the second half but once again the Tigers chipped away at it. Crossin and Velmar Coleman hit backto-back treys that narrowed the gap to 4 points, 45-41 at the 9:27 mark.

After that the game began to slowly slip away for Towson as the Patriots' bench strength began to wear the Tigers down. The key play seem to be Tony Skinn's 3-pointer that put the Patriots up by 9 with 4:36 left to play after the Tigers had worked very hard to close it to 6 points. George Mason's lead increased to 13 inside of a minute as the Patriots held the ball to run clock.

Crossin finished as the game's high scorer with 18 points. Abraham registered his third doubledouble of the season with 17 points and 11 rebounds. Patriots have beaten the Tigers 9 straight times since Towson joined the CAA.

TIGERS (10-14, 6-9) 53											
	NAME	FG	3FG	FT	O-D-R	PF	TP	A	т	в	S MIN
00	Pratt*	0-3	0-2	0-0	2-2-4	2	0	1	2	Ο	2 22
4	Hamm*	1-7	0-1	4-4	2-4-6	4	6	2	2	2	1 31
22	Abraham*	6-14	1-5	4-6	4-7-11	2	17	Ο	1	1	2 38
З	Crossin*	5-15	2-9	6-7	0-4-4	1	18	2	З	0	0 39
10	Coleman*	3-6	1-1	1-2	1-2-3	2	8	2	4	1	0 37
2	Jackson	0-2	0-0	0-0	1-2-3	0	0	1	0	0	14
25	Tubbs	0-0	0-0	0-0	0-2-2	2	0	0	2	0	0 15
34	Raboin	1-2	0-0	2-2	2-3-5	5	4	0	0	0	0 14
Tea					1-0-1						
TOT		16-49			13-26-3	918	53	8	16	4	6200
		32.7%	22.2%	81.0%	5						
GE	ORGE MI	ASON	(10-1	5, 7-7	7) 65						
	NAME	FG	3FG	FT	O-D-R	PF	TΡ	A	т		S MIN
34	Thomas*	3-7	0-0	4-6	3-7-10	1	10	0	З		0 33
42	Campbell*		1-3	3-5	1-3-4	2	14	З	0		2 35
55	Lewis*	5-8	0-1	4-6	5-3-8	4	14	0	0		1 21
1	Skinn*	3-12	3-8	4-4	2-5-7	1	13	1	2		1 30
22	Butler*	1-5	0-4	0-0	0-2-2	3	2	2	1		2 28
2	Carter	1-2	1-2	0-0	0-1-1	0	3 0	0	1		07
3	Konate	0-0	0-0	0-0	0-0-0 2-1-3	2	-	1	0	_	218
12	Burns	2-6	2-5	0-0	2-1-3	2	2	Ó	1		2 18
24	Markings		0-0	0-0	0-0-0	1	0	0	ö	_	01
40	Flemina	0-0	0-0	1-2	1-0-1	2	1	0	0		04
50	Hernandez		0-0	0-0	0-1-1	3	'n	1	0		0 10
Tea		2 0=0	0-0	0-0	0-0-0	э	U		U	U	0 10
		21-57	7-24	16-23	814-23-3	910	65	8	9	з	9200
101			29.2%			5/13	00	0	3	3	5200
SCO	DRE BY PER	RIODS	lst	2nd	Total						
Tige			26	27	53						
Geo	orge Mason		30	35	65						
Atte	endance - 6	,443									

GAME 25: Abraham's 27 Leads Tigers To 1st Win Over VCU

TOWSON, Md. - Dennard Abraham poured in a career high 27 points to lead the Tigers to their first victory ever over Virginia Commonwealth as Towson hung on for a 59-57 win.

The win was the first in 11 tries for the Tigers over the Rams who lead the series 10-1.

The Tigers, who led for the final 31 minutes of the game, were forced to hold off several Ram rallies in the final moments of the game.

With 2:27 remaining, a three-point basket by Abraham gave the Tigers a 55-46 lead. However, the Tigers turned the ball over on three consecutive possessions as the Rams went on an 8-0 run to pull within 55-54 with 1:04 left on a three-point basket by VCU's Jamal Shuler.

With 38 seconds Tim Crossin sank two free throws to up the Tigers' lead to 57-54. On their next possession, the Rams missed three shots as Lawrence Hamm finally grabbed the rebound with eight seconds left. He was fouled immediately and made both free throws to give the Tigers a 59-54 lead.

B.A. Walker kept the Rams' hopes alive when he nailed a three-pointer with two seconds remaining. After a time out by VCU, Walker intercepted the Tigers' length-of-court inbounds pass. However, his 60-footer at the buzzer was off target and the Tigers escaped with the win.

Led by Abraham, who scored 14 points in the first half, the Tigers surged to a 32-18 halftime lead, holding VCU to 25 per cent shooting from the floor.

Abraham, who shot three-for-five from threepoint range and made all four free throw attempts, also had seven rebounds. Crossin added 13 points as he shot three-for-six from three-point range and went four-for-four at the foul line. He also had eight assists and two steals.

The Tigers' 11th win of the season matched their highest single season total since the 2001-02 season when Towson finished 11-18.

\ /IF	RGINIA C		יייואס		'u /1e (0 10	L_C)	57	,		
VII	NAME	FG	3FG	FT	0-D-R	PF	<u>тр</u>	9/ A	т	_	S MIN
21	George*	2-14	2-5	3-4	0-3-3	1	9	D	4	в	0 26
40	Faulk*	1-1	0-0	2-2	4-5-9	3	4	0	1	1	0 26
20	Walker*	3-9	3-8	0-0	4-0-4	2	9	3	i	ò	4 30
23	Pellot-R*	3-9 5-10	2-6	0-0	1-2-3	0	12	1	i	0	1 35
25	Harper*	0-1	0-0	0-0	0-0-0	1	0	5	'n	0	0 20
3	Maynor	2-6	0-2	2-2	0-0-0	2	6	2	1	0	0 17
4	Anderson		0-2	0-0	0-3-3	ĩ	4	ñ	'n	0	1 14
31	Davis	2-3	0-0	0-0	2-2-4	i	4	1	1	1	0 14
32	Shuler	2-6	2-4	3-3	0-2-2	2	9	ż	'n	ò	0 18
Tea		2-0	2-4	0-0	0-2-2	2	9	~	U	U	0 10
		19-55	9-26	10-11	11-17-28	13	57	14	a	2	6200
			34.6%			10	5,		5	-	0200
		0 1.0 /0	0 1.0 /0	00.0 /							
TIC	ERS (11-	14, 7-	9) 59								
	NAME	FG	050					~	-	-	
	NHIVIE	FG	3FG	FT	0-D-R	PF	TΡ	А	т	в	S MIN
4	Hamm*	2-9	0-2	2-2	4-6-10	1	6	1	2	1	2 34
22	Hamm* Abraham*	2-9 10-13	0-2 3-5	2-2 4-4	4-6-10 0-7-7	1	6 27	1 0	2	1 0	2 34 0 37
22 00	Hamm* Abraham* Pratt*	2-9 10-13 1-2	0-2 3-5 1-2	2-2 4-4 0-0	4-6-10 0-7-7 0-4-4	1 0 2	6 27 3	1 0 1	2 1 1	1 0 0	2 34 0 37 0 24
22 00 3	Hamm* Abraham* Pratt* Crossin*	2-9 10-13 1-2 3-8	0-2 3-5 1-2 3-6	2-2 4-4 0-0 4-4	4-6-10 0-7-7 0-4-4 0-1-1	1 0 2 1	6 27 3 13	1 0 1 8	2 1 1 4	1 0 0 0	2 34 0 37 0 24 2 38
22 00 3 10	Hamm* Abraham* Pratt* Crossin* Coleman*	2-9 10-13 1-2 3-8 1-6	0-2 3-5 1-2 3-6 0-2	2-2 4-4 0-0 4-4 1-2	4-6-10 0-7-7 0-4-4 0-1-1 1-3-4	1 0 2 1 3	6 27 3 13 3	1 0 1 8 6	2 1 1 4 2	1 0 0 0	2 34 0 37 0 24 2 38 0 39
22 00 3 10 2	Hamm* Abraham* Pratt* Crossin* Coleman* Jackson	2-9 10-13 1-2 3-8 1-6 0-0	0-2 3-5 1-2 3-6 0-2 0-0	2-2 4-4 0-0 4-4 1-2 0-0	4-6-10 0-7-7 0-4-4 0-1-1 1-3-4 0-0-0	1 2 1 3 0	6 27 3 13 3 0	1 0 1 8 6 0	2 1 1 4 2 0		2 34 0 37 0 24 2 38 0 39 0 3
22 00 3 10 2 25	Hamm* Abraham* Pratt* Crossin* Coleman* Jackson Tubbs	2-9 10-13 1-2 3-8 1-6 0-0 1-2	0-2 3-5 1-2 3-6 0-2 0-0 1-2	2-2 4-4 4-4 1-2 0-0 0-0	4-6-10 0-7-7 0-4-4 0-1-1 1-3-4 0-0-0 0-2-2	1 2 1 3 0	6 27 3 13 3 0 3	1 1 8 6 0	2 1 4 2 0 1		2 34 0 37 0 24 2 38 0 39 0 3 1 9
22 00 3 10 2 25 34	Hamm* Abraham* Pratt* Crossin* Coleman* Jackson Tubbs Raboin	2-9 10-13 1-2 3-8 1-6 0-0	0-2 3-5 1-2 3-6 0-2 0-0	2-2 4-4 0-0 4-4 1-2 0-0	4-6-10 0-7-7 0-4-4 0-1-1 1-3-4 0-0-0 0-2-2 0-1-1	1 2 1 3 0	6 27 3 13 3 0	1 0 1 8 6 0	2 1 1 4 2 0		2 34 0 37 0 24 2 38 0 39 0 3
22 00 3 10 25 34 Tea	Hamm* Abraham* Pratt* Crossin* Coleman* Jackson Tubbs Raboin m	2-9 10-13 1-2 3-8 1-6 0-0 1-2 2-2	0-2 3-5 1-2 3-6 0-2 0-0 1-2 0-0	2-2 4-4 0-0 4-4 1-2 0-0 0-0 0-0	4-6-10 0-7-7 0-4-4 0-1-1 1-3-4 0-0-0 0-2-2 0-1-1 0-2-2	1 2 1 3 0 2	6 27 13 3 0 3 4	1 1 8 6 0 0	2 1 4 2 0 1 1		2 34 0 37 0 24 2 38 0 39 0 3 1 9 1 16
22 00 3 10 25 34 Tea	Hamm* Abraham* Pratt* Crossin* Coleman* Jackson Tubbs Raboin m	2-9 10-13 1-2 3-8 1-6 0-0 1-2 2-2 20-42	0-2 3-5 1-2 3-6 0-2 0-0 1-2 0-0 8-19	2-2 4-4 0-0 4-4 1-2 0-0 0-0 0-0 0-0	4-6-10 0-7-7 0-4-4 0-1-1 1-3-4 0-0-0 0-2-2 0-1-1 0-2-2 5-26-31	1 2 1 3 0 2	6 27 13 3 0 3 4	1 1 8 6 0 0	2 1 4 2 0 1 1		2 34 0 37 0 24 2 38 0 39 0 3 1 9
22 00 3 10 25 34 Tea	Hamm* Abraham* Pratt* Crossin* Coleman* Jackson Tubbs Raboin m	2-9 10-13 1-2 3-8 1-6 0-0 1-2 2-2	0-2 3-5 1-2 3-6 0-2 0-0 1-2 0-0 8-19	2-2 4-4 0-0 4-4 1-2 0-0 0-0 0-0	4-6-10 0-7-7 0-4-4 0-1-1 1-3-4 0-0-0 0-2-2 0-1-1 0-2-2 5-26-31	1 2 1 3 0 2	6 27 13 3 0 3 4	1 1 8 6 0 0	2 1 4 2 0 1 1		2 34 0 37 0 24 2 38 0 39 0 3 1 9 1 16
22 00 3 10 25 34 Tea TO 1	Hamm* Abraham* Pratt* Crossin* Coleman* Jackson Tubbs Raboin m TALS	2-9 10-13 1-2 3-8 1-6 0-0 1-2 2-2 2-2 20-42 47.6%	0-2 3-5 1-2 3-6 0-2 0-0 1-2 0-0 8-19 42.1%	2-2 4-4 0-0 4-4 1-2 0-0 0-0 0-0 11-12 91.7%	4-6-10 0-7-7 0-4-4 0-1-1 1-3-4 0-0-0 0-2-2 0-1-1 0-2-2 5-26-31	1 2 1 3 0 2	6 27 13 3 0 3 4	1 1 8 6 0 0	2 1 4 2 0 1 1		2 34 0 37 0 24 2 38 0 39 0 3 1 9 1 16
22 3 10 25 34 Tea TO ¹	Hamm* Abraham* Pratt* Crossin* Coleman* Jackson Tubbs Raboin m FALS	2-9 10-13 1-2 3-8 1-6 0-0 1-2 2-2 2-2 20-42 47.6%	0-2 3-5 1-2 3-6 0-2 0-0 1-2 0-0 8-19 42.1%	2-2 4-4 0-0 4-4 1-2 0-0 0-0 0-0 11-12 91.7% 2nd	4-6-10 0-7-7 0-4-4 0-1-1 1-3-4 0-0-0 0-2-2 0-1-1 0-2-2 5-26-31	1 2 1 3 0 2	6 27 13 3 0 3 4	1 1 8 6 0 0	2 1 4 2 0 1 1		2 34 0 37 0 24 2 38 0 39 0 3 1 9 1 16
22 00 3 10 25 34 Tea TO1 SCI	Hamm* Abraham* Pratt* Crossin* Coleman* Jackson Tubbs Raboin m FALS	2-9 10-13 1-2 3-8 1-6 0-0 1-2 2-2 2-2 20-42 47.6%	0-2 3-5 1-2 3-6 0-2 0-0 1-2 0-0 8-19 42.1% 1st 18	2-2 4-4 0-0 4-4 1-2 0-0 0-0 0-0 0-0 11-12 91.7% 2nd 39	4-6-10 0-7-7 0-4-4 0-1-1 1-3-4 0-0-0 0-2-2 0-1-1 0-2-2 5-26-31 57	1 2 1 3 0 2	6 27 13 3 0 3 4	1 1 8 6 0 0	2 1 4 2 0 1 1		2 34 0 37 0 24 2 38 0 39 0 3 1 9 1 16
22 3 10 25 34 Tea TO ¹	Hamm* Abraham* Pratt* Crossin* Coleman* Jackson Tubbs Raboin m FALS	2-9 10-13 1-2 3-8 1-6 0-0 1-2 2-2 2-2 20-42 47.6%	0-2 3-5 1-2 3-6 0-2 0-0 1-2 0-0 8-19 42.1%	2-2 4-4 0-0 4-4 1-2 0-0 0-0 0-0 11-12 91.7% 2nd	4-6-10 0-7-7 0-4-4 0-1-1 1-3-4 0-0-0 0-2-2 0-1-1 0-2-2 5-26-31	1 2 1 3 0 2	6 27 13 3 0 3 4	1 1 8 6 0 0	2 1 4 2 0 1 1		2 34 0 37 0 24 2 38 0 39 0 3 1 9 1 16

🍣 Towson University

2005-06 Review

GAME 26: Freshmen Guards Lead The Way In GSU Victory

ATLANTA, Ga. – The Tigers overcame the emotions of senior night at Georgia State, climbed out of a huge hole in the second half by getting veteran play out their two freshmen guards and hung on to beat the Panthers 70-69 in the Sports Arena.

The Tigers' 8th CAA win of the season marked their highest total in a CAA season and their 12 victories are the most in six years.

The Tigers were in command 23-21 when the Panthers caught fire, finishing the half with an 11-4 run sparked by Herman Favors' six points in the final 3:28 of the period as GSU assumed a 32-27 lead at the break.

The hole deepened for TU at the outset of the second period as the GSU raced to a 44-30 lead. After Pat Kennedy picked up a technical for disagreeing with an official the Tigers scratched back with a 10-0 run. Boyd Copeland's 3-pointer stopped the bleeding for the Panthers but the Tigers mounted another attack, led by Rocky Coleman who dropped 4 treys in the final 15:00.

Rocky's 4th 3-pointer put the Tigers out front 58-57 with 6:41 left. Towson would not surrender the lead again, although the score was tied twice before the final whistle.

Winstonn Tubbs, from nearby Marietta, Ga., hit a free throw and scored on a put back for a 67-64 lead with 1:26 on the clock. The Panthers' D'Andre McGrew then answered with a threepointer to tie it up at 67-67 at the 1:09 mark.

The Tigers inbounded the ball quickly. Tim Crossin was all alone in the corner and let fly with a three-pointer that hit with 51 seconds left and a 70-67 lead. With time running down Copeland tallied for the Panthers underneath. Georgia State fouled Dennard Abraham on the inbounds with 2.5 seconds left. Dennard missed the front end of the 1 and 1. The Panthers rebounded but had no chance of making a three-quarter desperation shot at the buzzer.

Coleman led all scorers with a career high 20 points.

TIGERS (12-14, 8-9) 70

110Eh3 (12-	-14, 0	-3/ /(
NAME	FG	3FG	FT	O-D-R	PF	TΡ	A	т	в	S MIN
00 Pratt*	1-3	1-2	0-0	0-1-1	1	З	1	З	0	0 12
25 Tubbs*	3-5	0-0	2-4	2-1-3	1	8	0	0	1	0 21
22 Abraham*	3-9	1-5	1-3	1-10-11	0	8	0	2		0 38
3 Crossin*	4-11	3-8	0-0	0-6-6	0	11	2	4	0	2 37
10 Coleman*	7-11	4-6	2-4	1-4-5	з	20	8	2	0	1 39
2 Jackson	0-1	0-1	0-0	0-1-1	0	0	0	0		04
4 Hamm	6-11	1-2	1-1	6-3-9	з	14	7	2		0 33
34 Raboin	3-6	0-1	0-0	1-2-2	5	6	0	1	0	0 16
Team				2-1-3						
		10-26		13-28-4	1 13	70	18	14	4	3200
	47.4%	38.5%	50.0%	6						
GEORGIA S	TATE	: (6-2	0, 3-1	14) 69						
NAME	FG	3FG	FT	0-D-R	PF	TP	A	т	в	S MIN
32 Billingslea		0-0	0-0	0-3-3	1	6	0	0	2	0 24
44 Dickerson		0-0	1-2	6-3-9	з	7	0	2	З	1 19
12 Manier*	4-14	3-10	0-0	0-2-2	1	11	1	2	0	1 31
20 Copeland*		2-6	1-1	5-7-12	1	17	6	1	1	1 33
50 Favors*	5-16	2-11	4-4	4-0-4	з	16	З	2		3 32
1 Chase	0-2	0-1	0-0	2-2-4	2	0	1	0	0	1 14
2 Perique	0-2	0-0	1-2	1-0-1	0	1	0	1		08
21 Mendez	0-2	0-0	0-0	0-0-0	0	0	0	0	0	06
Team				0-0-0						
TOTALS	26-70			19-20-3	9 11	69	14	8	7	9200
	37.1%	25.8%	75.0%							
SCORE BY PER	RIODS	lst	2nd	Total						
Tigers		27	43	70						
Georgia State		32	37	69						
Attendance 89	7									
HILEHUANCE 85	1/									

GAME 27: Second Half Surge Carries Huskies To 86-70 Win

TOWSON, Md. – Despite a combined 48 points and 21 rebounds from senior Lawrence Hamm and junior Dennard Abraham, the Tigers dropped their regular season finale at the Towson Center as Northeastern rallied for an 86-70 victory. The Tigers finished the regular season with a 12-15 overall record and tied for seventh in the CAA with an 8-10 record.

Sophomore forward Shawn James scored 23 points, grabbed 11 rebounds and blocked six shots to lead the Huskies to the win before a crowd of 4,006 at the Towson Center.

The Huskies, who trailed 37-35 at halftime, used a 12-6 run early in the second half to grab a 56-49 lead. From that point on, the Huskies, who shot 54.2 per cent from the floor in the second half, gradually pulled away. The Huskies, who made 27 of 31 free throws in the win, made their final nine free throws in the last 3:43 of the game.

Senior guard Jose Juan Barea, the leading scorer in the CAA, scored 14 of his 20 points in the second half. He also had nine rebounds and seven assists.

Playing in his final college home game, Hamm posted his 8th double double of the season and the 16th of his career by scoring 25 points with 10 rebounds. Hamm shot 11-for-18 from the floor against the Huskies and had 8 offensive rebounds.

Abraham added 23 points and 11 rebounds for the Tigers.

The Tigers who shot 41% in the first half, made only 35% in the second half. After shooting 6 for 16 from three point range before halftime, the Tigers were 0 for 12 in the second half.

With 8 CAA wins, the Tigers had their highest single season total of CAA wins since joining the CAA five years ago.

Towson had its largest home crowd of the season on hand with 4,006 attending the final home game. The win enabled the Huskies to pull even (8-8) with the Tigers in the series.

NORTHEASTERN (17-10, 12-6) 86

Northeastern (17-10, 12-6) 86											
	NAME	FG	ЗFG	FT	0-D-R	PF	TP	A	TBSMIN		
14	Davis*	2-7	1-2	5-6	4-6-10	1	10	0	52028		
21	James*	8-10	0-1	7-7	5-6-11	1	23	0	06331		
5	Barea*	5-12	2-6	8-10	1-8-9	4	20	7	4 0 0 36		
12	Davis*	4-12	3-10	2-2	0-3-3	1	13	1	10237		
22	Kelly*	3-7	0-3	0-0	0-3-3	2	6	2	10131		
11	Martinez	3-4	3-4	0-0	0-0-0	4	9	2	00016		
33	Cole	0-3	0-0	5-6	2-2-4	4	5	1	10021		
Tea					0-0-0						
тот	TALS				12-28-4	1017	86	13	12 8 6200		
		45.5%	34.6%	87.1%							
тю	GERS (12	15 0	-10) 7	'n							
<u>- 110</u>			-								
	NAME	FG	ЗFG	FT	0-D-R	PF	TΡ	A	TBSMI		
4	Hamm*	11-18	1-5	2-4	8-2-10	2	25	2	4 1 0 37		
22	Abraham'		2-8	1-5	5-6-11	4	23	0	10037		
00	Pratt*	1-3	1-3	3-4	0-1-1	3	6	0	1 0 0 20		
3	Crossin*	2-9	1-6	0-0	1-1-2	1	5	8	10340		
10	Coleman*		0-2	0-0	1-4-5	4	2	4	40034		
2	Jackson	1-3	1-3	0-0	0-0-0	3	3	0	0006		
25 34	Tubbs Raboin	2-4	0-0 0-1	0-0 2-2	3-3-6 2-1-3	1	4	0	00011		
34 54	Dublin	0-3 0-1	0-0	0-0	2-1-3	0	0	0			
Tea		0-1	0-0	0-0	0-0-0	U	U	U	0001		
	TALS	28-74	6-20	0_16	22-18-4	non	70	14	11 1 4 200		
10	INLO	37.8%				020	/0	14	11 1 4200		
					-						
	ORE BY PE	RIODS	lst	2nd	Total						
	theastern		35	51	86						
Tige	ers		37	33	70						
Att	endance: 4,	006									

GAME 28: Towson's Season Ends In CAA Tourney Loss To GSU

RICHMOND, Va. – Eight days prior, the Tigers found themselves trailing Georgia State by 14 points in the second half before coming back to pull out a 70-69 win.

The Panthers owned an identical 14-point second half lead in the first round of the CAA Tournament at Richmond Coliseum. However, the Panthers did not allow a repeat performance by the Tigers as tenth-seeded Georgia State advanced to the quarter-finals of the CAA Tournament with a 72-64 win over Towson.

The loss ended Towson's best season in five years as the Tigers posted a 12-16 overall mark.

The Tigers took the early lead but GSU's Herman Favors started popping three-pointers. His first trey lifted the Panthers to a 5-4 lead. Georgia State never looked back, protecting its lead the rest of the way. Favors hit all five of his game's three-pointers in the first period, helping the Panthers to a 38-29 lead at the break.

GSU improved its lead in the second half, building to a 14 point lead, 53-39, with 14:27 left. TU put forth a great effort to cut the deficit, eventually trimming GSU's lead to three points, 64-61, on two Lawrence Hamm free throws with 3:22 remaining but a 6-0 run punched the lead back to 9 points with 45 ticks left.

Hamm, the Tigers' only senior playing his final game in a Towson uniform, closed out his outstanding college career with a double-double, scoring a game high 22 points and grabbing a game high 14 rebounds.

Dennard Abraham netted 18 points and collected eight boards. Towson's top scorer, Gary Neal who has been sidelined the last 20 days with a foot injury, added 10 points in 29 minutes on the floor. Favors paced the Panthers, who improved to 7-21 with the victory, with 20 points.

NOTES: The Tigers took both regular season games against Georgia State, marking the only sweep for Towson for 2005-06 ... It was the 4th time in 5 years that TU has been beaten in the first round.

GE	orgia s'	TATE	(7-2	1) 72								
	NAME	FG	3FG	FT	O-D-R	PF	TΡ	A	т	в	s	MIN
1	Chase*	1-4	0-0	0-0	2-2-4	5	2	2	З	1	2	24
44	Dickerson'	* 3-4	0-0	4-4	3-4-7	з	10	0	2	4	1	24
12	Manier*	4-11	2-8	1-2	0-1-1	2	11	1	1	0	0	31
21	Mendez*	2-3	0-1	0-0	1-2-3	0	4	2	1	0	0	23
50	Favors*	5-11	5-8	5-8	0-4-4	2	20	7	1	0	1	37
2	Perique	2-4	0-0	3-5	1-5-6	1	7	0	0	0	0	18
20	Copeland	4-9	0-2	2-4	0-2-2	з	10	1	2	1	2	25
22	McGrew	0-0	0-0	0-0	1-0-1	2	0	0	0	0	0	з
32	Billingslea	4-6	0-0	0-0	2-0-2	2	8	0	0	0	0	15
Tea	m				3-0-3							
TOT	TALS 2	25-52	7-19	15-23	13-20-	3320	72	13	10	6	9	200
		48.1% 3	36.8%	65.2%								
тю	EDE (12	16) E	^									

TIC	GERS (12	-16) 6	i4									
	NAME	FG	3FG	FT	O-D-R	PF	TP	A	т	в	S	MIN
4	Hamm*	6-10	1-1	9-10	6-8-14	з	22	1	2	0	2	34
22	Abraham*	7-14	1-4	3-5	4-4-8	з	18	1	1	1	1	31
00	Pratt*	2-3	1-1	0-0	2-2-4	1	5	1	2	0	0	26
з	Crossin*	1-10	0-6	2-2	0-2-2	2	4	з	1	0	2	31
10	Coleman*	1-6	1-3	0-0	1-2-3	4	з	5	1	1	1	35
14	Neal	3-10	2-5	2-4	0-1-1	з	10	2	З	0	1	29
25	Tubbs	1-4	0-0	0-0	1-1-2	1	2	0	0	0	0	14
Tea	m				3-0-3							
TOT	TALS	21-57	6-20	16-21	17-20-3	717	64	13	10	2	71	200
		36.8%	30.0%	76.2%	6							
SCI	DRE BY PE	RIODS	lst	2nd	Total							
Geo	rgia State		38	34	72							
Tige	ers		29	35	64							
Att	endance: N/	A										