

2024 GAME NOTES

Ole Miss Athletics Communications | 908 All-American Drive | Oxford, MS 38655

BSB Contact: Kyle Birnbrauer | Email: kyleb@olemiss.edu | Phone: 662-816-3671

Web: OleMissSports.com/sports/baseball | Twitter: @OleMissBSB | Instagram: @olemissbsb

Facebook: Facebook.com/OleMissBaseball | TikTok: @olemissbsb

WEEK 1 // AT HAWAII FEB. 16-18 // HONOLULU, HAWAII



| ΠΕΑΝ | JUAUN | KEGUKD | ICAN | UIVI KEGUKD | TEA |
|------------------------|----------|----------------------------|---------|-------------|--------------|
| Mike B | ianco | 979-585-1 | 27th | 879-514-1 | 24t |
| | | | | | |
| | | 2024 SC | :HEDULE | | |
| DATE | | ONENT | | RESULT/TIME | (CT) |
| Feb. 16 | at Ha | | | 10:35 | |
| Feb. 17 | at Ha | | | | p.m. |
| Feb. 17 | at Ha | | | | p.m. |
| Feb. 18 | at Ha | | | | p.m. |
| Feb. 21 | | nsas State | | | p.m. |
| Feb. 23 Feb. 24 | | Point | | | p.m. Noon |
| Feb. 25 | | Point Point | | | p.m. |
| Feb. 27 | | Rock | | | p.m. |
| Feb. 28 | | ouri State | | | p.m. |
| Mar. 1 | lowa | | | | p.m. |
| Mar. 2 | lowa | | | | p.m. |
| Mar. 3 | lowa | | | | Noon |
| Mar. 5 | Mem | phis | | 6:30 | p.m. |
| Mar. 8 | | ehead State | | | p.m. |
| Mar. 9 | | ehead State | | | p.m. |
| Mar. 10 | | ehead State | | | p.m. |
| Mar. 12 | at Ul | | | | p.m. |
| Mar. 15 | | h Carolina* | | | p.m. |
| Mar. 16 Mar. 17 | | h Carolina* h Carolina* | | | p.m. |
| Mar. 19 | | hern Miss& | | | p.m. p.m. |
| Mar. 22 | _ | nnessee* | | | p.m. |
| Mar. 23 | | nnessee* | | | p.m. |
| Mar. 24 | _ | nnessee* | | | Noon |
| Mar. 26 | Aust | in Peay | | | p.m. |
| Mar. 29 | Kent | ucky* ์ | | 6:30 | p.m. |
| Mar. 30 | Kent | ucky* | | 1:30 | p.m. |
| Mar. 31 | | ucky* | | | p.m. |
| Apr. 2 | | emphis | | | p.m. |
| Apr. 4 | | kansas* | | | p.m. |
| Apr. 5 | | kansas* | | | p.m. |
| Apr. 6 | | kansas* | | | p.m. |
| Apr. 9 Apr. 12 | | ay State issippi State* | | | p.m. |
| Apr. 13 | | issippi State* | | | p.m. p.m. |
| Apr. 14 | | issippi State* | | | p.m. |
| Apr. 16 | | kansas State | | | p.m. |
| Apr. 19 | _ | eorgia* | | | p.m. |
| Apr. 20 | | eorgia* | | | p.m. |
| Apr. 21 | at Ge | eorgia* | | 1 | Noon |
| Apr. 23 | | h Alabama | | | a.m. |
| Apr. 25 | | ama* | | | p.m. |
| Apr. 26 | | ama* | | _ | p.m. |
| Apr. 27 | | ama* | | | p.m. |
| May 1 | | issippi State& ıburn* | | | p.m. |
| May 3 May 4 | | ıburn* | | _ | p.m. p.m. |
| May 5 | | ıburn* | | | p.m. |
| May 10 | | s A&M* | | | p.m. |
| May 11 | | s A&M* | | | p.m. |
| May 12 | | s A&M* | | 5 | p.m. |
| May 14 | | outhern Miss | | | p.m. |
| May 16 | at LS | | | 7 | p.m. |
| May 17 | at LS | | | | p.m. |
| May 18 | at LS | | ~ | 1 | p.m. |
| May 21-2 | 6 SEC | Baseball Tourr | nament% | | |
| May 31-Jul | n. 3 NCA | A Regionals | nale | | |
| Jun. 7-10 Jun. 14-2 | | A Super Regior | | | |
| Juli. 14-2 | + Colle | ge World Serie | 3 | | |

& - Pearl, Miss. % - Hoover, Alabama

* - Southeastern Conference game

LEADING OFF

- Ole Miss finished the 2023 season with a 25-29 record and a 6-24 record in the SEC, missing the postseason for the first time since 2011.
- The Rebels had four MLB Draft selections in 2023 including the 15th overall pick in shortstop Jacob Gonzalez.
- Kemp Alderman earned the 2023 Ferriss Trophy, becoming the first Rebel to win the award since 2014.
- Alderman was also named an All-American by both the NCBWA and the ABCA.
- Gonzalez, Alderman, and Calvin Harris each earned ABCA All-Region and All-SEC hon-ors.
- Head coach Mike Bianco moved into second place all-time in wins by an SEC head coach with 879 wins as the leader of the Rebels.
- Ole Miss is the only program in the country that has five players on D1Baseball's Top-100 2025 MLB Prospect list.
- Newcomer Treyson Hughes was named a Preseason All-American by the NCRWA
- This is the first time in program history that the Rebels and the Rainbow Warriors have met and the first time that Ole Mis has played in Hawaii.
- Ole Miss will open their home slate next Wednesday against Arkansas State.

GAME INFO

First Pitch (CT): 10:35 p.m. / 5:05

p.m. / 5:05 p.m.

Dates: February 16-18

Location: Honolulu, Hawaii Venue: Les Murakami Stadium Radio: Ole Miss Radio Network

PxP: Eli Savoie

Analyst: Brad Henderson
Live Stats: OleMissStats.com

SERIES HISTORY

All-Time: First Meeting Last Series:

NUMBERS TO KNOW

Mike Bianco needs just 21
wins to reach 1,000 total
for his career. He has 879
wins at Ole Miss and 100
at McNeese State.

There are 23 newcomers on Ole Miss' roster including 12 transfers and 11 freshmen.

| | | | | ŀ | PROJEC | TED ST | ART | IINC | LIN | EUP | 1 | | | | | | | | |
|------|------|--------------------|-----|--------|--------|--------|-----|------|-----|-----|----|-----|------|----|-----|-----|----|-------|--------|
| POS | ITIO | N PLAYERS | | | | | | | | | | | | | | | | | |
| Pos. | No. | Name | Yr. | B/T | GP-GS | Avg. | R | Н | 2B | 3B | HR | RBI | SLG% | В | B H | HBP | S0 | OBP | SB-ATT |
| C | 12 | Campbell Smithwick | Fr. | L/R | | | | | | | | | | | | | | | |
| 1B | 20 | Jackson Ross | Sr. | R/R | | | | | | | | | | | | | | | |
| 2B | 9 | Ethan Lege | Sr. | R/R | | | | | | | | | | | | | | | |
| 3B | 3 | Andrew Fischer | So. | L/R | | | | | | | | | | | | | | | |
| SS | 7 | Luke Hill | So. | R/R | | | | | | | | | | | | | | | |
| LF | 17 | John Kramer | Jr. | L/L | | | | | | | | | | | | | | | |
| CF | 10 | Ethan Groff | Sr. | R/R | | | | | | | | | | | | | | | |
| RF | 1 | Treyson Hughes | Jr. | L/R | | | | | | | | | | | | | | | |
| DH | 35 | Will Furniss | So. | L/R | | | | | | | | | | | | | | | |
| ON | THE | MOUND | | | | | | | | | | | | | | | | | |
| Pos. | No. | Name | Yr. | App-GS | W-L | ERA | IP |) | Н | R | ER | BB | SO . | 2B | 3B | HR | Αv | g. WI | HBP |
| RHP | 21 | JT Quinn | So. | | | | | | | | | | | | | | | | |
| LHP | 32 | Gunnar Dennis | Jr. | | | | | | | | | | | | | | | | |
| RHP | 25 | Grayson Saunier | So. | | | | | | | | | | | | | | | | |
| RHP | 2 | Riley Maddox | Jr. | | | | | | | | | | | | | | | | |

| QUICK FACTS |
|--|
| |
| UNIVERSITY |
| Name |
| LocationOxford, Miss. |
| Founded |
| Enrollment |
| NicknameRebels |
| Colors |
| ConferenceSoutheastern (West) |
| Chancellor |
| Athletics Director |
| Faculty Athletics RepresentativeRon Rychlak |
| raculty Atmetics hepresentativenon hydriak |
| CTARIUM INFO |
| STADIUM INFO |
| Home Stadium Oxford-University Stadium/Swayze Field |
| Capacity |
| Dimensions LF-330, LC -365, CF-390 |
| RC-365, RF-330 |
| |
| COACHING STAFF |
| Head Coach Mike Bianco |
| Alma MaterLSU, 1989 |
| Record at Ole Miss879-514-1 |
| Year at Ole Miss |
| Overall Record (26th Season)979-585-1 |
| |
| Assistant Coach |
| Alma MaterOle Miss, 2004 |
| Year at Ole Miss |
| Assistant Coach Mike Clement |
| Alma MaterMorningside College, 2002 |
| Year at Ole Miss |
| Volunteer Assistant Coach |
| Alma MaterMenlo, 2012 |
| Year at Ole Miss6th |
| |
| PROGRAM HISTORY |
| First Year |
| All-Time Record |
| All-Time SEC Record |
| |
| NCAA National Championships 1 (2022) |
| SEC Regular Season Championships |
| (1959, '64, '69, '72, '77, 2009) |
| SEC Tournament Championships |
| (1977, 2006, '18) |
| SEC West Championships |
| (1954, '56, '59, '60, '63, '64, '67, '69, |
| (1954, '56 <mark>,</mark> '59, '60, '63, '64, '67, '69, '72, '77, '82, 2005, '09, '14, '18) |
| NCAA Tournament Appearances25 |
| NCAA Tournament Record72-54 (.571) |
| NCAA Regional Championships |
| (1956, '64, '69, '72, 2005 |
| '06, '07, '09, '14, '19, '21, '22) |
| NCAA C D |
| NCAA Super Regional Appearances |
| (2005, 06, 07, 09, 14, 19, 21, 22) |
| College World Appearances6 |
| (1956, '64, '69, '72, 2014, '22) |
| All-America Selections |
| All-SEC Selections161 |
| MLB Draft Selections212 |
| |
| TEAM INFORMATION |
| Letterwinners Returning/Lost19/15 |
| Position Starters Returning/Lost3/6 |
| Pitchers Returning/Lost |
| Newsomers 14/6 |

| | | DAILY S | CHEDULE | | |
|----------------------|--------------|-----------------------|---------------------------|--------------------------|--------------------------|
| TUESDAY | WEDNESDAY | THURSDAY | FRIDAY | SATURDAY | SUNDAY |
| • Practice 2:30 p.m. | • Travel day | • Practice 10:30 p.m. | • at Hawaii 10:35 p.m. | • at Hawaii 5:05 p.m. | • at Hawaii 5:05 p.m. |

* All times central and subject to change

ATHLETICS COMMUNICATIONS: Ole Miss Assistant Director of Athletic Communications Kyle Birnbrauer handles all communications duties for the Ole Miss baseball program. For any questions or special requests, contact him on his cell at (662) 816-3671 or reach him by email at kyleb@olemiss.edu.

PRACTICES/INTERVIEWS: The Rebels practice throughout the week at Oxford-University Stadium/Swayze Field, with practice typically occurring from 2-5 p.m. CT. All practices are open to the media. Media wishing to arrange interviews with coaches or players either in person or remotely should contact Assistant Director of Athletic Communications Kyle Birnbrauer. All interview requests must be made at least 24 hours in advance. Media availability for players is subject to the team's time management plan.

CREDENTIALS: Requests for credentials must be sent to Kyle Birnbrauer (kyleb@olemiss.edu) at least 24 hours prior to each game. Please only submit credential requests for games you are sure to attend. Priority will be given to media outlets and members who regularly cover Ole Miss baseball.

CREDENTIAL PICKUP/STADIUM ENTRANCE: Credentials can be picked up on gameday at the Oxford-University Stadium will call window to the left of the main gate. Gates open one hour prior to first pitch for midweek games and two hours prior to weekend games, including Thursday games of weekend series. Outside of ADA considerations, media members are not permitted to utilize the elevator or enter the Diamond Club area. Media members can access the press box using the stairs between Section M and N.

PARKING: Media parking will once again be in Lot A, adjacent to the Main Athletics Building off of Gertrude Ford Blvd. When you are approved for single-game credentials, you will also be added to the pass list for Lot A.

PHOTOGRAPHY/VIDEOGRAPHY: Still photographers may shoot from the film deck behind home plate or inside the camera wells down both base lines. Photographers are not allowed to shoot from within the dugout area. Any photographer not following the guidelines may have their credentials revoked at any time. Credentials must be clearly and properly displayed at all times. To request a credential, please contact Kyle Birnbrauer in the Ole Miss Athletics Communications office.

VISITING RADIO: Please contact the Kyle Birnbrauer in the Ole Miss Athletics Communications Office for credentials. The visiting radio booth is behind home plate on the first base side of the plate. Space for a crew of four is allowed for each broadcasting medium. As required by the SEC, Ole Miss provides phone lines for visiting radio.

POSTGAME MEDIA: Both team locker rooms are <u>CLOSED</u> to the media following the game, by facility policy. Selected players will be brought to the media down the first base line following a 10-minute cooling off period. Ole Miss head coach Mike Bianco will address the media approximately 10 minutes after the game following player interviews. On some occasions, the selected players and coach may also be requested for radio interviews with the Ole Miss Radio Network or national television, and will meet those obligations for interviews first.

TELEVISION INFORMATION: All Ole Miss home games not already scheduled for national television are broadcasted live on SEC Network+ via WatchESPN.com and the ESPN app. Links for these broadcasts are made available on the schedule page at OleMissSports.com, as well as in each week's preview. All other games scheduled on the ESPN family of networks can be found on the schedule page online.

LIVE STATS: Live stats are available for each Ole Miss baseball game. Links to follow will be made available online at OleMissSports. com, and can generally be found specifically in game previews or game notes. For all Rebel home games, live stats are available via StatBroadcast on the schedule page at OleMissSports.com or by visiting olemiss.statbroadcast.com.

FTP: Ole Miss offers free FTP downloads of game highlights and interviews with coaches and players for television stations to use during regularly scheduled news/sportscasts. To access the Ole Miss FTP site, please contact Jake Hromada at 440-242-1262 or jahromad@olemiss.edu. Press conferences, media opportunities, practices and any form of competition may not be broadcast live without prior consent of the athletics department. Content attained via FTP should be credited to Ole Miss Sports Productions.

OLE MISS STYLE GUIDE

NAME

Ole Miss (preferred)
University of Mississippi
Mississippi

NICKNAME Rebels









COLORS Cardinal Red (PMS 186)

Navy Blue (PMS 2767)







2024 ROSTER

| 10. | NAME | POS. | B/T | HT./WT. | YREXP. | HOMETOWN/PREVIOUS SCHOOL |
|-----|--------------------|--------|-----|----------|---------|---|
| 1 | Treyson Hughes | OF | L/R | 6-3/180 | JrTR | Warner Robins, Ga./Mercer |
| 2 | Riley Maddox | RHP | R/R | 6-1/205 | Jr2L | Pearl, Miss./Jackson Prep |
| 3 | Andrew Fischer | IF | L/R | 6-1/205 | SoTR | Manasquan, N.J./Duke |
| 4 | Seth Farni | OF | S/L | 6-0/195 | FrHS | Gulfport, Miss./St. Stanislaus |
| 6 | Reagan Burford | IF | R/R | 6-0/205 | Sr2L | Germantown, Tenn./Northwest Florida State |
| 7 | Luke Hill | IF | R/R | 6-0/195 | SoTR | Baton Rouge, La./Arizona State |
| 8 | Bo Gatlin | IF | R/R | 5-11/185 | Sr1L | Oxford, Miss./Meridian CC |
| 9 | Ethan Lege | IF | R/R | 6-1/215 | Sr1L | Abbeville, La./Delgado CC |
| 10 | Ethan Groff | OF | R/R | 6-0/200 | Sr1L | Orlando, Fla./Tulane |
| 12 | Campbell Smithwick | С | L/R | 6-0/195 | FrHS | Oxford, Miss./Oxford |
| 13 | Kyler Carmack | RHP | R/R | 6-2/180 | SoTR | Cabot, Ark./Arkansas State |
| 14 | Brayden Randle | IF | L/R | 5-9/175 | FrHS | Rockwall, Texas/Rockwall |
| 16 | Drew Markle | IF/OF | R/R | 6-4/170 | FrHS | Katy, Texas/Tompkins |
| 17 | John Kramer | OF | L/L | 6-1/220 | Jr2L | Wildwood, Mo./Lafayette |
| 18 | Mitch Murrell | RHP | R/R | 6-4/210 | Sr4L | Ocean Springs, Miss./Ocean Springs |
| 19 | Liam Doyle | LHP | L/L | 6-2/220 | SoTR | Derry, N.H./Coastal Carolina |
| 20 | Jackson Ross | IF/OF | R/R | 6-2/210 | SrTR | Lakeland, Fla./Florida Atlantic |
| 21 | JT Quinn | RHP | R/R | 6-6/215 | So1L | Tampa, Fla./Berkeley Prep |
| 22 | Connor Spencer | RHP | R/R | 6-2/220 | Sr.*-TR | Hernando, Miss./Southeastern Louisiana |
| 23 | Josh Mallitz | RHP | R/R | 6-3/210 | Jr2L | Tampa, Fla./Tampa Jesuit |
| 24 | Trenton Lyons | C/UT | S/R | 6-3/185 | FrHS | Memphis, Tenn./Christian Brothers |
| 25 | Grayson Saunier | RHP | L/R | 6-4/210 | So1L | Memphis, Tenn./Collierville |
| 26 | Hunter Elliott | LHP | L/L | 6-3/205 | Jr2L | Tupelo, Miss./Tupelo |
| 27 | Judd Utermark | IF | R/R | 6-5/250 | So1L | Charlotte, N.C./Charlotte Christian |
| 28 | Connor Chisolm | OF | L/R | 5-10/175 | JrJC | Madison, Miss./Hinds CC |
| 29 | Ryne Rodriguez | LHP | L/L | 6-2/185 | SoJC | Fort Worth, Texas./Weatherford College |
| 31 | Corey Braun | LHP | L/L | 6-2/195 | JrJC | Seminole, Fla./Santa Fe College |
| 32 | Gunnar Dennis | LHP | L/L | 6-3/220 | JrJC | Pearl, Miss./Meridian CC |
| 33 | Xavier Rivas | LHP | L/L | 6-4/235 | Sr1L | Portage, Ind./Indianapolis |
| 34 | Eli Berch | С | R/R | 6-0/215 | SoJC | Bixby, Okla./Chipola College |
| 35 | Will Furniss | IF | L/R | 6-4/255 | So1L | Nacogdoches, Texas/Nacogdoches |
| 37 | Mason Morris | RHP/IF | R/R | 6-4/220 | So1L | Tupelo, Miss./Tupelo |
| 38 | Patrick Galle | RHP | R/R | 6-2/215 | FrRS | Biloxi, Miss./Biloxi |
| 39 | Gabe Smith | RHP | L/R | 6-5/240 | FrHS | Edwardsville, III./Father McGivney Catholic |
| 40 | Wes Mendes | LHP/OF | R/L | 6-1/195 | FrHS | Tampa, Fla./Tampa Jesuit |
| 43 | Cole Ketchum | RHP | R/R | 6-1/205 | So1L | West Point, Miss./Heritage Academy |
| 44 | Cole Tolbert | RHP | R/R | 6-4/200 | Jr1L | Laurel, Miss./Pearl River CC |
| 45 | Mason Nichols | RHP | R/R | 6-5/220 | Jr2L | Jackson, Miss./Jackson Prep |
| 16 | Brayden Jones | RHP | R/R | 6-0/205 | So1L | Madison, Miss./Madison-Ridgeland Academy |
| 47 | Sam Tookoian | RHP | R/R | 6-5/265 | So1L | Fresno, Calif./Buchanan |
| 50 | Taylor Rabe | RHP | R/R | 6-5/210 | FrHS | Greenville, S.C./Greenville Senior |
| 51 | Hudson Calhoun | RHP | R/R | 6-4/195 | FrHS | Tupelo, Miss./McCallie |
| 52 | Hudson Mattox | RHP/UT | R/R | 6-3/210 | FrHS | Grenada, Miss./Kirk Academy |
| 54 | Austin Simmons | LHP | L/L | 6-2/200 | FrHS | Pinecrest, Fla./Pahokee |

^{* -} Has an additional year of eligibility due to COVID-19 pandemic

COACHING AND SUPPORT STAFF

| NO. | NAME | POSITION | AT OLE MISS | ALMA MATER (YEAR) |
|-----|----------------|---------------------------|-------------|------------------------|
| 5 | Mike Bianco | Head Coach | 24th Season | LSU (1989) |
| 15 | Carl Lafferty | Assistant Coach | 18th Season | Ole Miss (2004) |
| 30 | Mike Clement | Assistant Coach | 10th Season | Morningside (2002) |
| 36 | Chris Cleary | Volunteer Assistant Coach | 6th Season | Menlo (2012) |
| | Sam Slavik | Director of Operations | 4th Season | Cincinnati (2011) |
| | Chris Goudoras | Director of Analytics | 7th Season | Bentley (2015) |
| | Josh Porter | Senior Athletic Trainer | 12th Season | UNCG (2007) |
| | John Carello | Strength and Conditioning | 3rd Season | Kean University (2019) |

| ALI | PHABETICAL | |
|-----|---------------------|----------------|
| NO. | NAME | PRONUNCIATION |
| 34 | Berch, Eli | |
| 5 | Bianco, Mike | BEE-ain-co |
| 31 | Braun, Corey | |
| 6 | Burford, Reagan | |
| 51 | Calhoun, Hudson | |
| 13 | Carmack, Kyler | |
| 28 | Chisolm, Connor | |
| 30 | Clement, Mike | CLEM-et |
| 32 | Dennis, Gunnar | |
| 19 | Doyle, Liam | |
| 26 | Elliott, Hunter | |
| 4 | Farni, Seth | |
| 3 | Fischer, Andrew | "Fisher" |
| 35 | Furniss, Will | |
| 38 | Galle, Patrick | GAL-ay |
| 8 | Gatlin, Bo | · |
| 10 | Groff, Ethan | |
| 7 | Hill, Luke | |
| 1 | Hughes, Treyson | |
| 46 | Jones, Brayden | |
| 43 | Ketchum, Cole | |
| 17 | Kramer, John | |
| 9 | Lege, Ethan | LAY-jay |
| 24 | Lyons, Trenton | |
| 2 | Maddox, Riley | |
| 23 | Mallitz, Josh | MAL-its |
| 16 | Markle, Drew | |
| 52 | Mattox, Hudson | |
| 40 | Mendes, Wes | MEN-dez |
| 37 | Morris, Mason | |
| 18 | Murrell, Mitch | |
| 45 | Nichols, Mason | |
| 21 | Quinn, JT | |
| 50 | Rabe, Taylor | |
| 14 | Randle, Brayden | |
| 33 | Rivas, Xavier | REE-vas |
| 29 | Rodriguez, Ryne | "Ryan" |
| 20 | Ross, Jackson | , |
| 25 | Saunier, Grayson | SAWN-yay |
| 54 | Simmons, Austin | <u> </u> |
| 39 | Smith, Gabe | |
| 12 | Smithwick, Campbell | |
| 22 | Spencer, Connor | |
| 44 | Tolbert, Cole | |
| 47 | Tookoian, Sam | TWO-koy-ahn |
| 27 | Utermark, Judd | YOU-ter-mark |
| | oterman, Judu | 100-ter-illark |

BY STATE NO. STATE NO. STATE Arkansas Missouri California New Hampshire Florida New Jersey Georgia North Carolina Illinois Oklahoma Indiana South Carolina Louisiana Tennessee Mississippi Texas



SCOUTING REPORT

Ranking seventh in wins among active head coaches with an overall record of 1,136-782-4, Rich Hill enters his third season as the head coach of the Hawaii Rainbow Warriors. Last season, he led Hawaii to a 29-20 record, finishing fifth in the Big West standings with an 18-12 conference record. The 'Bows returned a veteran lineup for the 2024 season with six players who started at least 30 games a year ago. In addition, Hawaii is coming off one of its best power-hitting seasons, hitting the most home runs in a season since 2010 with 36 while posting a slugging percentage of .416.

Projected to start on Friday night, Harrison Bodendorf returns for his sophomore season after a successful freshman campaign. Bodendorf earned Freshman All-America honors from Collegiate Baseball and a First Team All-Big West selection after finishing 5-2 with a 3.45 ERA and 66 strikeouts over 57.1 innings pitched with a .239 batting average against.

A veteran arm and projected to start in Game One on Saturday, Randy Abshier enters his fifth collegiate season after spending all of 2023 as Hawaii's Saturday starter, making 15 starts while going 6-3 with a 4.29 ERA and 69 strikeouts over 71.1 innings. A transfer from Arizona, Abshier leads the team with 114.1 career innings pitched and 111 strikeouts and is 11-3 over his career in 55 appearances.

CLASH OF TITANS

Head coaches Mike Bianco and Rich Hill have instilled their names into the record books as two of the most active winning head coaches in the nation. Both coaches have head coach experience at the Division I level for over 25 years. Together they have taken their respective programs to new heights as Hill (1,136-782-4) is ranked as the No. 7 winningest active head coach and Bianco (979-585-1) at No. 11 in the NCAA.

In 23 seasons leading the program, Bianco has delivered 18 postseason appearances, including eight Super Regional berths and a pair of trips to the

College World Series. He has racked up 879 victories, holding a 879-514-1 (.631) record. Those wins are the most in Rebel baseball history and rank second all-time among coaches in the SEC. He also stands as the winningest and longest-active coach in the SEC among the sports of baseball, men's basketball and football.

In the past two seasons with the Rainbow Warriors, Hil has led Hawaii to its first two winning Big West seasons in each of his first two years. Prior to UH, Hill guided the San Diego Toreros to nine NCAA Tournament appearances with a three-year streak (2006-08) and a pair of back-to-back appearances (2002-03; 2012-13).

ALL-AMERICAN IN THE OUTFIELD

Treyson Hughes was named a 2024 Preseason All-American by the NCBWA last week, making the Third Team in the outfield.

Hughes is a junior transfer who played his first two seasons at Mercer where he played in 115 games for the Bears. The Georgia native boasts a career .352 batting average with 105 total RBI and 127 runs scored over two seasons.

Last season, he hit .387 and set a new single-season runs scored record at Mercer, crossing the plate 74 times in 58 games. Hughes led the Southern Conference in on-base percentage and runs scored, earning 2023 First Team All-SoCon and SoCon All-Tournament team honors.

BIG MAL IS BACK

Josh Mallitz was named to the 2024 Stopper of the Year Watch List, opening the season among the nation's best in the bullpen.

Malllitz returns to the mound this season after sitting out the entirety of the 2023 season recovering from injury.

In 2022, the Florida native was an integral part of the

| | THE REBELS' RECORD WHEN | | |
|---|-----------------------------------|---------|-----|
| | Category | Overall | SEC |
| | Overall | 0-0 | 0-0 |
| | Home | 0-0 | 0-0 |
| | Away | 0-0 | 0-0 |
| | Neutral | 0-0 | 0-0 |
| | vs. Ranked teams | 0-0 | 0-0 |
| | vs. natikeu teatiis | 0-0 | 0-0 |
| | Day games | 0-0 | 0-0 |
| | Night (4 p.m. or later) games | 0-0 | 0-0 |
| S | In February | 0-0 | 0-0 |
| | In March | 0-0 | 0-0 |
| | In April | 0-0 | 0-0 |
| | In May | 0-0 | 0-0 |
| | In June | 0-0 | 0-0 |
| | I alk be used a decoderne | 0.0 | 0.0 |
| | vs. Left-handed starters | 0-0 | 0-0 |
| | vs. Right-handed starters | 0-0 | 0-0 |
| | One-run games | 0-0 | 0-0 |
| | Two-run games | 0-0 | 0-0 |
| | 5+ run games | 0-0 | 0-0 |
| | In extra innings | 0-0 | 0-0 |
| | Shutouts | 0-0 | 0-0 |
| | Scoring first | 0-0 | 0-0 |
| | Scoring in 1st inning | 0-0 | 0-0 |
| | Scoring 0-2 runs | 0-0 | 0-0 |
| | Scoring 3-5 runs | 0-0 | 0-0 |
| | Scoring 6-9 runs | 0-0 | 0-0 |
| | Scoring 10 or more runs | 0-0 | 0-0 |
| | scoring to or more runs | 0-0 | 0-0 |
| | Leading after six innings | 0-0 | 0-0 |
| | Tied after six innings | 0-0 | 0-0 |
| ı | Trailing after six innings | 0-0 | 0-0 |
| | Leading after seven innings | 0-0 | 0-0 |
| | Tied after seven innings | 0-0 | 0-0 |
| | Trailing after seven innings | 0-0 | 0-0 |
| | Leading after eight innings | 0-0 | 0-0 |
| | Tied after eight innings | 0-0 | |
| | 3 3 | | 0-0 |
| | Trailing after eight innings | 0-0 | 0-0 |
| | Outhitting the opponent | 0-0 | 0-0 |
| | Outhit by the opponent | 0-0 | 0-0 |
| | Same number of hits as opponent | 0-0 | 0-0 |
| | Hitting a home run | 0-0 | 0-0 |
| | Not hitting a home run | 0-0 | 0-0 |
| | Allowing a home run | 0-0 | 0-0 |
| | Not allowing a home run | 0-0 | 0-0 |
| 9 | Not allowing a nome run | 0-0 | 0-0 |
| | Making no errors | 0-0 | 0-0 |
| | Making one error | 0-0 | 0-0 |
| | Making two or more errors | 0-0 | 0-0 |
| | Opponent makes no errors | 0-0 | 0-0 |
| | Opponent makes one error | 0-0 | 0-0 |
| | Opponent makes two or more errors | 0-0 | 0-0 |
| | In navy jerseys | 0-0 | 0-0 |
| | J J | 0.0 | 0.0 |

THE REREIS' RECORD WHEN



Mike Bianco Mound Visits/Dugout



Carl Lafferty Bullpen/Dugout



Mike Clement 3rd Base/Dugout



Chris Cleary 1st Base/Dugout

In red jerseys

In pinstripe jerseys

In powder blue jerseys

0-0

0-0

0-0

0-0

0-0

team's national championship run, posting a 1.45 ERA over 31 innings of work. He held opponents to a .171 batting average while racking up 48 strikeouts.

Mallitz made five appearances during the team's postseason run, allowing just one run while striking out 18 over 10.2 innings. In game one of the College World Series Final, Mallitz worked two innings and struck out four Sooners.

THE ROAD TO 1,000

Head coach Mike Bianco comes into the 2024 season needing just 21 wins to reach 1,000 for his career. He has 979 career wins, 879 as head coach of the Rebels and 100 from his time at McNeese State.

TRANSFER TO THE SIP

D1Baseball ranked Ole Miss' 2024 transfer class the No. 7 class in the country and No. 5 in the SEC back in January. Five new Rebels were ranked in the top-70 in the publication's 2024 Impact Transfer rankings including Treyson Hughes (No. 11), Andrew Fischer (No. 17), and Luke Hill (No. 20) who were all ranked in the top 20.

Jackson Ross and Kyler Carmack were also included on the list at No. 25 and No. 65 respectfully.

WHAT SOPHOMORE SLUMP?

Ole Miss has five sophomores ranked in D1Baseball's Top-100 2025 MLB Draft Prospects, something that no other program in the country can claim.

JT Quinn leads the way coming in at No. 27, followed by Luke Hill (No. 38), Andrew Fischer (No. 40), Grayson Saunier (No. 57), and Liam Doyle (No. 91).

CONTACT HIGH

Ethan Lege struck out just 16 times in his 181 at bats last season, making him one of the hardest players to strike out in the country. The Rebel infielder only struck out more than once in a game one time (2/24 vs. Maryland) in 51 games and only had eight strikeouts during SEC play.

YOUNG GUNS

220.2 innings (48 percent) of Ole Miss' innings on the mound in 2023 were thrown by freshmen. Seven freshmen pitched at least seven innings and five pitched 25 or more innings. JT Quinn lead the youngsters with 55.1 innings worked, followed by Grayson Saunier who pitched 46.

Both Quinn and Saunier, along with Brayden Jones, Sam Tookoian, and Mason Morris return to the staff this season and will play integral parts on the Rebels' pitching staff.

MISSISSIPPI MADE

Of the 44 players on Ole Miss' roster in 2024, 17 of them hail from the state of Mississippi (38.6 percent). Overall, 16 different states are represented on the roster, ranging from California to New Hampshire.

NEW LOOK SWAYZE

Ole Miss officially announced expansion plans at Oxford-University Stadium that include a new club section, increased entrance to the venue and a plaza to honor the Rebels' first baseball national title team.

The project, which will add approximately 450 premium seats, will begin at the conclusion of the upcoming season and will be in place for the 2026 campaign.

The new club will be erected where the current concessions stand is located at the end of the third base line. Club ticket holders will enjoy covered, reserved seats outdoors, and within the club area, can take advantage of a spacious social area, personal lockers, TVs, private restrooms and complimentary food. In addition, the club features 38 feet of drink rails to compliment the chairback seats.

Adjacent to the new stadium gates, the First Champions Plaza will be erected outside the facility along University Place. The exhibit will feature a statue and visuals that celebrate the Rebels' 2022 national championship.

REBS ON THE NATIONAL STAGE

| REBELS IN 1 | THE SEC/NC | AA | |
|--------------------------------|------------|----------|------|
| TEAM | VALUE | 1 | МСАЛ |
| Base on Balls | | - | |
| Doubles | | | |
| Earned Run Average | | | |
| Hits | | | |
| Hits Allowed Per Nine Innings | | | |
| Home Runs | | | |
| Home Runs Per Game | | | |
| Runs | | | |
| Sacrifice Flies | | | |
| Scoring | | | |
| Shutouts | | | |
| Slugging Percentage | | | |
| Strikeout-to-Walk Ratio | | | |
| Strikeouts Per Nine Innings | | | |
| WHIP | | | |
| W/L Percentage | | | |
| Walks Allowed Per Nine Innings | | | |
| | | | |

INDIVIDUAL

| | | | | | | | RANKIN | GS ROUN | IDUP | | | | | | | | |
|------------------|-----------|---|---|---|---|---|--------|---------|------|---|----|----|----|----|----|----|-------|
| | Preseason | 1 | 2 | 3 | 4 | 5 | 6 | 7 | 8 | 9 | 10 | 11 | 12 | 13 | 14 | 15 | Final |
| Baseball America | | | | | | | | | | | | | | | | | |
| D1Baseball | | | | | | | | | | | | | | | | | |
| NCBWA | | | | | | | | | | | | | | | | | |
| Perfect Game | | | | | | | | | | | | | | | | | |
| USA Today | | | | | | | | | | | | | | | | | |



The Rebels are scheduled to appear on SEC Network eight times, ESPNU twice, and ESPN2 once during the 2024 campaign. Ole Miss' first game on national TV will be March 16 as they host South Carolina for game two of their three game series. The Rebels can then be seen on the national stage five times in April and five times in May.

National TV Games

CT) - ESPNU

March 16 vs. South Carolina (1 p.m. CT) — SEC Network

April 4 at Arkansas (6 p.m. CT) - SEC Network April 12 vs. Mississippi State (7 p.m. CT) - SEC

April 13 vs. Mississippi State (7:30 p.m. CT) – ESPN2 April 25 vs. Alabama (6:30 p.m. CT) - ESPNU April 27 vs. Alabama (2 p.m. CT) — SEC Network May 1 vs. Mississippi State (Governor's Cup) (6 p.m.

May 4 at Auburn (7 p.m. CT) - SEC Network May 5 at Auburn (3 p.m. CT) - SEC Network May 10 vs. Texas A&M (7:30 p.m. CT) - SEC Network May 12 vs. Texas A&M (5 p.m. CT) - SEC Network

SWAYZE CRAZIES

Ole Miss set a new average attendance record at Oxford-University Stadium/Swayze Field last season, averaging 10,095 fans per home game. The Oxford faithful also set a new single-season total attendance record as 323,047 totals fans came through Swayze Field during the 2023 season.

REBEL RECOGNITION

KYLER CARMACK

• D1Baseball 2024 Impact Transfer (65)

LIAM DOYLE

- Perfect Game Top-100 Sophomores (84)
- D1 Baseball Top-100 2025 MLB Draft Prospects (91)

• D1 Baseball Top-200 2024 MLB Draft Prospects (134)

ANDREW FISCHER

- D1Baseball 2024 Impact Transfer (17)
- Perfect Game Top-100 Sophomores (33)
- D1 Baseball Top-100 2025 MLB Draft Prospects (40)

LUKE HILL

- D1Baseball 2024 Impact Transfer (20)
- Perfect Game Top-100 Sophomores (51)
- D1 Baseball Top-100 2025 MLB Draft Prospects (38)

TREYSON HUGHES

- D1Baseball 2024 Impact Transfer (11)
 NCBWA Preseason All-America Third Team
 D1 Baseball Top-200 2024 MLB Draft Prospects (190)

JOSH MALLITZ

• 2024 Stopper of the Year Watch List

WES MENDES

• Perfect Game Top-75 Freshmen (25)

- Perfect Game Top-100 Sophomores (13)
- D1 Baseball Top-100 2025 MLB Draft Prospects (27)

• D1 Baseball Top-200 2024 MLB Draft Prospects (196)

JACKSON ROSS

• D1Baseball 2024 Impact Transfer (25)

- Perfect Game Top-100 Sophomores (44)
- D1 Baseball Top-100 2025 MLB Draft Prospects (57)

CAMPBELL SMITHWICK

• Perfect Game Top-75 Freshmen (18)

| Ole Miss | |
|--|---|
| Shut out an Opponent | February 18, 2023 vs. Delaware, (W, 10-0, 8 inn.) |
| Completed a three-game sweep | March 10-12, 2023 vs. Purdue (W, 15-7, 7-6, 6-1) |
| Swept a Ranked Opponent | May 13-15 2022 at LSU (W, 5-3, 11-1, 8-5) |
| Scored 15+ Runs | |
| Scored 20+ Runs | May 6, 2023 at Missouri (W. 20-14) |
| Scored 25+ Runs | |
| Scored 9 runs in one inning | May 29, 2022 vs. North Alabama (4th inning, 9 runs, W, 20-3) |
| Scored 10 runs in one inning | |
| Had 20+ Hits | June 2, 2019 vs. Jacksonville State (W, 19-4, 20 hits) |
| Hit 2+ home runs in one inning | May 6, 2023 at Missouri (Calvin Harris & Peyton Chatagnier, 9th inning) |
| Defeated a No. 1 ranked team | |
| Defeated a Top 5 ranked team | April 7, 2023 vs. #5 Arkansas (W, 7-4) |
| | June 26, 2022 vs. #4 Oklahoma (W, 4-2) |
| Won a series over a Top 5 ranked team | |
| Won a series over Top 10 ranked team | |
| Every starter recorded at least one hit, one RBI and | one run April 21, 2015 vs. Central Arkansas (W, 18-4) |
| Had a walk-off victory | April 30, 2023 vs. Georgia (W, 8-7, 9 inn.) |
| Rallied from a 5-run deficit for a victory | May 2, 2023 vs. Little Rock (Trailed 7-2, Won 12-10) |
| Rallied in the ninth for a victory | |

| A Rebel |
|---|
| Hit two home runs in a game |
| Hit two home runs in the same inning |
| Hit three home runs in a game |
| Hit a grand slam |
| Teammates hit a grand slam in the same game |
| Hit a lead-off home run to begin the game |
| Hit a pinch-hit home run |
| Had five hits in a game |
| Had six hits in a gameTommy Nichols, April 5, 1967 vs. Delta State |
| Had six RBI in a game |
| Had eight RBI in a game |
| Had 10 RBI in a game |
| Hit back-to-back HRsJacob Gonzalez & Kemp Alderman, March 21, 2023 vs. UAPB |
| Had a walk-off hit/plate appearance |
| Hit a walk-off HR |
| Struck out 10 hitters in a game |
| Struck out 10 hitters in his debut |
| Reliever recorded at least 10 strikeouts |
| Threw a nine-inning complete game |
| Threw a perfect game |
| Threw a no-hitter |
| Threw a one-hitter |
| Threw a two-hitter |
| The wat the fine intermediate in the fine |

AROUND THE SEC SEC STANDINGS (Week 1) East SEC Pct. Overall Pct. Last 10 Streak West SEC Pct. Overall Pct. Last 10 Streak Week 1 PLAYER OF THE WEEK Week 1

FRESHMAN OF THE WEEK

Week 1

MISCELLANEOUS STATS

MIKE BIANCO

Ole Miss named Mike Bianco head coach of the Rebel baseball program on June 7, 2000. Since then, Bianco has become the winningest coach in program history, led the Rebels to the only national championship in program history and established Ole Miss as one of the premier programs in college baseball.

In 23 seasons leading the program, Bianco has delivered 18 postseason appearances, including eight Super Regional berths and a pair of trips to the College World Series. He has racked up 879 victories, holding a 879-514-1 (.631) record. Those wins are the most in Rebel baseball history and rank second all-time among coaches in the SEC. He also stands as the winningest and longestactive coach in the SEC among the sports of baseball, men's basketball and football. The Rebels have reached the 30-win plateau in all but one of Bianco's 22 full seasons, including 10 40-win campaigns, proving that the Rebels don't rebuild under Bianco—they reload.

To become the all-time winningest coach in Ole Miss history, Bianco passed Rebel legend Jake Gibbs with his 486th win on March 9, 2013, against Lipscomb in nonconference action. When his Rebels defeated Texas A&M 13-3 on Friday, April 26, Bianco won his 739th game as the head coach in Oxford, moving him to third all-time in SEC history ahead of South Carolina's Ray Tanner.

A road SEC win at Texas A&M on May 8, 2021 gave Bianco 900 for his career, including 800 in a Rebel uniform to become one of 16 active head coaches with 900 career victories and one of just two in the SEC alongside LSU's Paul Mainieri and Arkansas' Dave Van Horn. The SEC's winningest active coach joined Ron Polk and Skip Bertmans the only coaches in conference history with 800 wins as the only coaches in conference history with 800 wins.

The winning tradition has led to a wealth of success in the nation's strongest baseball conference. Under Bianco, the Rebels have won four SEC Western Division titles, two SEC Tournament titles and one SEC regular-season championship, coming in 2009. Ole Miss captured the SEC Tournament title in 2006 and again in 2018. The Rebels also won the SEC West crown in 2018, becoming just the second in program history to win both a divisional and tournament title in the same season.

National Champion Rebels

In a career that has been filled with memorable seasons, the pinnacle without a doubt came during the 2022 campaign. Once sitting at 7-14 in the SEC and left for dead by fans and media across the country, Bianco's Rebels responded with one of the most miraculous turnarounds in college baseball history to not only right the ship, but finish on top.

Ole Miss finished 7-2 over its last three SEC series, including its first-ever sweep over LSU in Baton Rouge, to bolster its resume and ultimately garner the very last bid into the NCAA Tournament.

Despite Rebel captain Tim Elko's warning of "don't let the Rebs get hot," the college baseball world did just that. Once in the postseason, the Rebels never looked back, cruising through three-straight wins to claim the Coral Gables Regional and topping Southern Miss in the Hattiesburg Super Regional to advance to Omaha for the second time under Bianco.

Even at the College World Series, the Rebels couldn't be cooled down as Ole Miss defeated Auburn and took down Arkansas twice to advance to the championship series against Oklahoma. After Bianco's bunch eased past the Sooners in game one, an eighth-inning rally sealed the deal, securing the program's first national championship.

Following the triumphant season, the longtime Rebel skipper was tabbed the National Coach of the Year by D1Baseball, USA Baseball, the ABCA, and Collegiate Baseball. It was the second season in which Bianco was named the national coach of the year, receiving the honor from Collegiate Baseball after leading Ole Miss to a 16-1 start to the 2020 season prior to the halting of play due to the COVID-19 pandemic.

MLB Rebs

The excellence on the field has not gone unnoticed over the past 22 seasons under Bianco. The Rebels have seen 126 Major League Baseball draft picks in that time, including a combined 27 in the past five seasons.

At least three Rebels have been selected in each of the past 18 full seasons of the Bianco Era. Prior to Bianco's arrival, Ole Miss eclipsed four draftees just three times.

In the Bianco Era, Rebel pitchers have accounted for 71 selections in the MLB Draft, including three first-rounders. Drew Pomeranz was selected fifth overall in 2010, becoming the highest-selected Rebel ever, part of a class becoming the highest-selected Rebel ever, part of a class that featured five Ole Miss pitchers taken in the top 100 picks. Ryan Rolison joined Pomeranz as a first-round selection in 2018 when he was taken 22nd overall by the Colorado Rockies. Gunnar Hoglund became the third Rebel pitcher coached by Bianco selected in the first round, earning the No. 19 pick from the Toronto Blue Jays.

Bianco has also tutored 19 catchers who have gone on to sign professional contracts. In 2018 and 2019, three Rebels were drafted as catchers in the top six rounds. Nick Fortes signed with the Miami Marlins after they chose him in the fourth round in 2018, while Thomas Dillard (5th Round - Milwaukee Brewers) and Cooper Johnson (6th Round - Detroit Tigers) were quickly taken off the board in 2019. Hayden Dunhurst added to the recent run of Rebel backstops drafted highly in 2022, being selected in the sixth round by the Kansas City Royals.

In his 28 years as either an assistant or head coach at Northwestern State, LSU, McNeese State and Ole Miss, Bianco has coached 166 players who have gone on to sign professional contracts. Among those 166 players, 32 have made Major League rosters, including 21 Rebels in the past 22 seasons.

T.J. Beam (New York Yankees) was the first player from the Bianco Era to be called up in 2006, followed by Seth Smith (Colorado) in 2007 and Matt Tolbert (Minnesota) in 2008. Chris Coghlan (Florida) was named the 2009 National League Rookie of the Year, while Matt Maloney (Cincinnati) made his MLB debut that same season. Alex Presley (Pittsburgh) became the sixth Bianco-coached Rebel to get the call to the majors in 2010.

Right-hander Lance Lynn (St. Louis), shortstop Zack Cozart (Cincinnati) and left-hander Drew Pomeranz Cozart (Cincinnati) and left-hander Drew Pomeranz (Colorado) became the next crop of player to make their Major League debuts, getting the call to the big leagues in 2011. Those call ups gave the Rebels eight players active in the Majors in the 2011 season, the second most of any Southeastern Conference team that season. Seven players appeared on Major League rosters in the 2013 season, including the call up of right-hander Phillip Irwin (Pittsburgh) that year. Right-hander Aaron Barrett (Washington) made his Major League debut on March 31, 2014.

Matt Tracy was called up to the big leagues by the New York Yankees, April 11, 2015, and made his debut later that day Just over one month later, another former Rebel pitcher made his Major League debut as David Goforth began pitching out of the bullpen for the Milwaukee Brewers. In 2016, Mike Mayers (St. Louis) became the 14th Bianco-coached Rebel to see his big league dream come true, earning a start for the Cardinals against the Los Angeles Dodgers on Sunday Night Baseball

Johnny Bench Award winner Stuart Turner saw his dream



| | UUICK HIIS |
|-----------------|------------------------|
| POSITION | HEAD COACH |
| HOME TOWN | SEMINOLE, FLA. |
| ALMA MATER | LSU, 1989 |
| CAREER RECORD | 979-585-1 (26 SEASONS) |
| OLE MISS RECORD | 879-514-1 (23 SEASONS) |
| | |

come true when he made the Cincinnati Reds roster to start the 2017 season. Less than a month into the season, the Oakland Athletics called up Bobby Wahl as the next Rebel to make his MLB debut. Braxton Lee earned MLB Reb when he earned a spot on the 2018 Opening Day roster for the Miami Marlins. Two more Rebels added their names to the MLB ranks in 2019 as pitchers Chris Ellis (Kansas City) and Jacob Waguespack (Toronto) toed the rubber in the bigs and former backstop Nick Fortes reached the majors in 2021, clobbering a home run in his debut with the Marlins. Chad Smith became the latest Rebel to make it to the "big leagues" in 2022, debuting for the Colorado Rockies.

Award-Winning Rebels
On the field, Bianco has established a tradition of developing some of the nation's top players, as the Rebels have seen a combined 92 selections to All-America. and Freshman All-America teams over the past 22

Three Rebels received All-American nods during Ole Miss' national championship campaign in 2022. College World Series Most Outstanding Player Dylan DeLucia was named a Third Team All-American by Baseball America, while three-time Rebel captain Tim Elko landed on the NCBWA's Third Team All-America squad. Rookie hurler Hunter Elliott received three different Freshman All-American designations, receiving plaudits from Collegiate Baseball, Perfect Game and D1Baseball.

During the 2021 campaign, Doug Nikhazy became the



program's fourth two-time All-American and its third unanimous All-American. Taylor Broadway and Jacob Gonzalez joined Nikhazy on the All-American teams, Gonzalez being just the second true freshman in program history, alongside Stephen Head, to be named an All-American. Gonzalez was also tabbed as a freshman All-American along with TJ McCants, giving Ole Miss two or more Freshman All-Americans for six consecutive seasons, a total of 14 in that span a total of 14 in that span.

Ole Miss also became the first school to produce two different finalists for the Johnny Bench Award in consecutive seasons when Stuart Turner and Will Allen were named as finalists in 2013 and 2014, respectively. Turner claimed the award in 2013, becoming the first catcher in program history to be tabbed as the national catcher of the year. Nick Fortes and Hayden Dunhurst carried on the tradition in 2018 and 2021, earning Johnny Bench Award semifinalist nods.

Grae Kessinger added to the award-winning tradition in 2019. The Rebel legacy was named the Brooks Wallace Award Winner, given annually to the nation's top shortstop, becoming the first player in program history to win the award.

Another Rebel shortstop made history in 2021 when Jacob Gonzalez became the program's first National Freshman of the Year, bestowed by D1Baseball.

The Rebels have totaled 73 All-SEC nods under Bianco. Most recently, Gonzalez was the shortstop selection on the All-SEC First Team, while Elko's final collegiate season landed him on the All-SEC Second Team. Giving opposing hitters problems from the left side all season long, Hunter Elliott earned a Freshman All-SEC nod.

Bianco's Rebels have brought home a number of awards from the league office as well, including Stephen Head's SEC Player of the Year laurel in 2004, Drew Pomeranz earning SEC Pitcher of the Year honors in 2010 and the Rebels' trio of SEC Freshman of the Year winners: Seth Smith in 2002, Head in 2003 and Jordan Henry in 2007. In 2021, Tim Elko became the program's first SEC Scholar-Athlete of the Year.

Bianco has also coached five C Spire Ferriss Trophy winners, given annually to the best college baseball player in Mississippi. Head won it in 2004, followed by Brian Pettway in 2005, Scott Bittle in 2008, Pomeranz in 2010 and Auston Bousfield in 2014.

The Rebels have also celebrated great academic success under Bianco. Five of his Rebels have been named CoSIDA Academic All-District. The SEC's First-Year Academic Honor Roll has included 93 Bianco-coached Rebels, while 251 student-athletes have been selected to the SEC Academic Honor Roll.

National Treasure

Bianco's on-field accomplishments have been recognized nationally, as the Rebel skipper was tapped as the manager of the USA Collegiate National Team before the start of the 2022 season. Under Bianco, the boys in Red, White and Blue earned the Bronze Medal at Honkbalweek in Haarlem, Netherlands.

Three Rebel players joined Bianco on the Collegiate National Team, with Jacob Gonzalez and Hunter Elliott making the travel squad that competed in The Netherlands and Mason Nichols earning a spot on the initial Collegiate National Team training camp roster that competed in the Stars vs. Stripes intrasquad series in North Carolina.

Ole Miss has a strong history with Team USA. 12 Rebels have competed internationally for USA Baseball in the Bianco Era. Seth Smith and Stephen Head both competed for the 2003 edition of the Collegiate National Team. Zack Cozart made the national squad in 2006, and Cody Satterwhite and Lance Lynn kept that going in 2007.

Drew Pomeranz became the sixth Rebel to sport the American flag uniform in 2009, followed by Bobby Wahl in 2012 and Dallas Woolfolk in 2017. Parker Caracci carried on the tradition in 2018, earning a spot on the Team USA roster, where he posted a perfect 0.00 ERA with two saves and opposing batting average of .094 in 9.2 innings of work. Doug Nikhazy made it three straight seasons with a Rebel arm wearing the Stars and Stripes, earning a spot on the 24-man roster for the 2019 summer.

Top Recruiter

Not only have fans and the media covering college baseball noticed Ole Miss' resurgence under Bianco, some of the top talent in the country is also taking a close look at the Rebels.

Seventeen of Bianco's 22 recruiting classes at Ole Miss have garnered top-20 national rankings, including 10 that have placed in the top-10. His first recruiting class was rated as one of the nation's 10 best by both Collegiate Baseball and Baseball America, including a No. 6 ranking by Collegiate Baseball.

The 2003 recruiting class was ranked No. 10 by Collegiate Baseball, while the 2011 class was ranked third nationally by Collegiate Baseball and fifth by Baseball America. It marked the first top-5 recruiting class for Bianco at Ole Miss. In the fall of 2016, Rebel Baseball earned the No. 1 ranking in national recruiting rankings by both Baseball America and D1Baseball.com. The top ranking was the first No. 1 recruiting class in the history of not only the baseball program but all of Ole Miss athletics.

Just when that 2016 class cycled through, the Rebels reloaded with another elite class. The 2019 Ole Miss class ranked No. 2 in the nation, highlighted by four prospects who were taken in the MLB Draft but chose instead to play in Oxford. The 2019 group included four of Perfect Game's top 50 prospects—the only class in the country of its kind. Bianco brought in another top-five class in 2022 with Perfect Game's No. 4 ranked recruiting class.

Foundation of Success

Bianco's winning ways can be traced back to his playing days. After spending two seasons at Indian River (Fla.) Community College, he played two seasons for Skip Bertman at perennial national-power LSU in 1988 and 1989. He was the starting catcher and team captain for the Tigers' 1989 team that finished third at the College World Series in Omaha, Nebraska. He homered in LSU's 6-3 win over Miami (Fla.) in the 1989 CWS to help advance the Tigers to the semifinals.

While working behind the plate for LSU, Bianco caught major league pitchers Ben McDonald, Russ Springer, Curtis Leskanic, John O'Donoghue, Chad Ogea and Paul

His time behind the plate as a player would later benefit him as he served as LSU's pitching coach during three World Series championship teams in the 1990s. Bianco also worked with the pitchers during his three years as head coach at McNeese State, and continues to serve in that same capacity with the Rebels.

Omaha Experience
Following his playing career, he joined Jim Wells' (former head coach at Alabama) coaching staff at Northwestern State, where he served two seasons from 1991-1992 as a graduate assistant. He helped coach Northwestern State to a 1991 Southland Conference (SLC) championship and an appearance in the 1991 NCAA South I Regional.

He then returned to Baton Rouge where he joined Bertman's staff at LSU. In five seasons at LSU (1993-1997), the Tigers advanced to the College World Series four times and claimed three national championships. LSU also won three Southeastern Conference crowns and two SEC Tournament titles in that five-year span.

After the Tigers' 1997 College World Series title run, Bianco was named the head coach at McNeese State in July of that year.

Bianco Earns Head Coaching Experience

After seven seasons as an assistant at Northwestern (La.) State and LSU, Bianco received his first head coaching opportunity, taking over the reins of McNeese State.

He quickly displayed his abilities to develop a competitive program. In his first season with the Cowboys in 1998, he engineered an 11-game improvement from 1997, posting a 30-26 record - the first of three 30-win seasons. The

1998 season also saw the Cowboys rise to third in the conference standings and qualify for the SLC Tournament.

Following a 31-25 campaign in 1999, Bianco's 2000 team produced one of the most successful seasons in McNeese State history. The Cowboys finished 39-20, including winning a school-record 20 SLC games en route to claiming their first conference title since 1988, and making their third-ever appearance in the NCAN Regionals. In recognition, Bianco was named the SLC's Coach of the

Bianco's 2000 McNeese State team raked in the individual postseason awards. Four Cowboys were named to the SLC's first team, including the conference's Hitter and Newcomer of the Year in Chris Williamson, and the SLC's Pitcher of the Year in Chris Howay.

Power hitting was the Cowboys' trademark under Bianco, as they hit 212 home runs in his three seasons, including a school-record 81 in 1999. His 2000 team batted .305 and set a new school standard for hits in a season with

Personal Background

Bianco, 55, was born May 3, 1967, and is a native of Seminole, Florida. He is married to the former Camille Marguette, and the couple has five children: sons, Michael, Benjamin, Andrew and Samuel, and one daughter, Catherine.

Bianco was inducted into the Indian River Community College Hall of Fame in 2003. He was also named to the All-Alex Box Omaha Era Team by LSU in 2008. In 2010, Bianco was inducted into the Seminole High School Hall of

| | , | YEAR- | BY-YEAR | RECORD | |
|--|---|-------------------|--|--|--|
| Year | School | | W-I | Conf. | NCAA |
| Year 1998 1999 2000 2001 2002 2003 2004 2005 2006 2007 2008 2010 2011 2012 2013 2014 2015 2016 2017 2018 2019 2020 2021 | School McNeese Miss Ole Miss | State | W-L 30-26 31-25 39-20 39-23-1 37-19 35-27 39-21 48-20 44-22 40-25 39-24 30-25 37-26 38-24 48-21 30-25 34-19 32-25 48-17 41-27 16-1 44-20 44-20 44-20 44-20 44-20 | 17-13 14-16 17-13 18-12 18-12 17-13 16-14 15-15 20-10 16-14 13-17 14-16 15-15 19-11 15-14 15-15 19-11 15-14 16-14 0-0 18-12 14-16 | NCAA Regional Regional Regional Super Regional Super Regional Super Regional Super Regional Regional Regional Regional CWS Regional Regional CWS Regional Regional CWS Regional Regional Acuper Regional Super Regional Acuper Regional Super Regional Super Regional N/A Super Regional N/A Super Regional N/A Super Regional N/A |
| 2023 | Ole Miss | | 25-29 | 6-24 | |
| Total | 26 Seas | | 979-585-1 | | |
| | | PATI | 1 TO OLE | MISS | |
| BAS | EBALL | | Miss ad Coad | :h | 2001- |
| <u>}</u> | ** | | leese S ad Coac | | 1998-00 |
| Į | | LSU Ass | istant | Coach | 1993-97 |
| | | | thwesto | | 1991-92 |





JR OF WARNER ROBINS, GA. MERCER

- Runs: --
- Hits: --
- Home Runs: --
- RBI: --
- Walks: --
- Stolen Bases: --
- Assists: --

- ▶ Runs: 5, at Florida A&M (2/21/23)
- ▶ Hits: 5, vs. Wofford (5/23/23)
- ▶ Home Runs: 2, at Georgia State (5/10/22)
- ▶ RBI: 6, at VMI (4/23/23)
- ▶ Walks: 3, 2x, MR at VMI (4/21/23)
- ▶ Stolen Bases: 1, 9x, MR at Wofford (5/13/23)
- Assists: 1, 6x, MR at Georgia State (4/19/23)

| | | | | | | | | | | HU | GHES' | CAREER | STAT | S | | | | | | | | | | | |
|-------|------|-----|-----|-----|-----|-----|----|----|----|-----|-------|--------|------|-----|----|-----|-------------|----|----|----|-----|-----|---|---|-------|
| Year | Avg. | GP | GS | AB | R | Н | 2B | 3B | HR | RBI | TB | SLG% | BB | HBP | SO | GDP | OB % | SF | SH | SB | ATT | PO | A | Е | FLD% |
| 2022 | .317 | 57 | 55 | 224 | 53 | 71 | 12 | 2 | 14 | 53 | 129 | .576 | 28 | 5 | 44 | 3 | .403 | 1 | 2 | 5 | 5 | 95 | 3 | 3 | .970 |
| 2023 | .389 | 52 | 52 | 203 | 69 | 79 | 14 | 0 | 9 | 48 | 134 | .591 | 45 | 5 | 33 | 3 | .506 | 2 | 1 | 9 | 11 | 121 | 3 | 0 | 1.000 |
| 2024 | | | | | | | | | | | | | | | | | | | | | | | | | |
| TOTAL | .351 | 109 | 107 | 427 | 122 | 150 | 26 | 2 | 23 | 101 | 263 | .583 | 73 | 10 | 77 | 6 | .454 | 3 | 3 | 14 | 16 | 216 | 6 | 3 | .987 |



JR RHP PEARL, MISS. JACKSON PREP

- ▶ IP (Start): --
- IP (Relief): --
- Strikeouts: --
- ER Allowed: --
- Runs Allowed: --
- Walks: --
- Hits Allowed: --

CAREER HIGHS

- ▶ IP (Start): --
- ▶ IP (Relief): 2.2, 2x, MR at South Carolina (4/15/22)
- ▶ Strikeouts: 4, 2x, MR vs. Tennessee (3/27/22)
- ▶ ER Allowed: 3, vs. Oral Roberts (3/13/22)
- ▶ Runs Allowed: 3, vs. Oral Robers (3/13/22)
- ▶ Walks: 3, vs. Southern Miss (4/5/22)
- ▶ Hits Allowed: 5, vs. Mississippi State (4/22/22)

| | | | | | | | | | | MAU | DUX.2 | UAKL | ER STAI | 2 | | | | | | | | | | | |
|-------|-------|---|---|-----|----|----|-----|-----|----|------|-------|------|---------|----|----|----|------------|----|-----|-------|----|-----|----|-----|-----|
| Year | ERA | W | L | Арр | GS | CG | SHO | CBO | SV | IP | Н | R | ER | BB | SO | 2B | 3 B | HR | BF | B/Avg | WP | HBP | BK | SFA | SHA |
| 2022 | 5.24 | 2 | 1 | 14 | 0 | 0 | 0 | 0 | 0 | 22.1 | 26 | 13 | 13 | 9 | 16 | 7 | 1 | 1 | 101 | .289 | 2 | 2 | 0 | 0 | 0 |
| 2023 | 39.00 | 0 | 0 | 5 | 0 | 0 | 0 | 0 | 0 | 3.0 | 12 | 14 | 13 | 4 | 3 | 1 | 1 | 2 | 26 | .571 | 1 | 1 | 0 | 0 | 0 |
| 2024 | | | | | | | | | | | | | | | | | | | | | | | | | |
| TOTAL | 9.24 | 2 | 1 | 19 | 0 | 0 | 0 | 0 | 0 | 25.1 | 38 | 27 | 26 | 13 | 19 | 8 | 2 | 3 | 127 | .342 | 3 | 3 | 0 | 0 | 0 |



ANDREW FISCHER

SO IF MANASQUAN, N.J. DUKE

SEASON HIGHS

- ▶ Runs: --
- ▶ Hits: --
- ▶ Home Runs: --
- RBI: --
- Walks: --
- Stolen Bases: --
- Assists: --

- ▶ Runs: 3, 2x, MR at Miami (5/19/23)
- ▶ Hits: 3, 2x, MR at Boston College (4/14/23)
- ▶ Home Runs: 2, vs. Townson (3/21/23)
- ▶ RBI: 4, vs. Townson (3/21/23)
- ▶ Walks: 2, 3x, MR at Miami (5/20/23)
- ▶ Stolen Bases: 1, vs. Princeton (3/4/23)
- Assists: 5, at North Carolina (3/24/23)

| | | | | | | | | | FISC | HER'S | S CAREE | R STA | S | | | | | | | | | | | |
|-------|---------|----|-----|----|----|------------|----|----|------|-------|---------|-------|-----|----|-----|------|----|----|----|-----|----|----|---|------|
| Year | Avg. GP | GS | AB | R | Н | 2 B | 3B | HR | RBI | TB | SLG% | BB | HBP | SO | GDP | OB% | SF | SH | SB | ATT | PO | Α | E | FLD% |
| 2023 | .289 47 | 47 | 173 | 38 | 50 | 12 | 4 | 11 | 33 | 103 | .595 | 29 | 5 | 53 | 2 | .404 | 1 | 0 | 1 | 1 | 20 | 27 | 1 | .979 |
| 2024 | | | | | | | | | | | | | | | | | | | | | | | | |
| TOTAL | .289 47 | 47 | 173 | 38 | 50 | 12 | 4 | 11 | 33 | 103 | .595 | 29 | 5 | 53 | 2 | .404 | 1 | 0 | 1 | 1 | 20 | 27 | 1 | .979 |
| | | | | | | | | | | | | | | | | | | | | | | | | |





FR OF GULFPORT, MISS. ST. STANISLAUS

SEASON HIGHS

- ▶ Runs: --
- ▶ Hits: --
- ▶ Home Runs: --
- RBI: --
- Walks: --
- Stolen Bases: --
- Assists: --

CAREER HIGHS

- ▶ Runs: --
- ▶ Hits: --
- ▶ Home Runs: --
- ▶ RBI: --
- Walks: --
- Stolen Bases: --
- Assists: --

| FΔR | 2'11 | CAR. | FFR | STATS | |
|------|----------|------|-----|-------|--|
| 1.71 | יט ווווו | UHIL | 771 | טוחוט | |

TB SLG% BB Avg. GP GS AB R Н 2B 3**B** HR RBI HBP SO GDP OB% SF SH SB ATT PO E FLD%

2024



SR IF GERMANTOWN, TENN. NORTHWEST FLORIDA

SEASON HIGHS

- ▶ Runs: --
- ▶ Hits: --
- ▶ Home Runs: --
- ▶ RBI: --
- ▶ Walks: --
- Stolen Bases: --

CAREER HIGHS

- ▶ Runs: 3, 2x, MR at Texas A&M (4/1/23)
- ▶ Hits: 3, 2x, MR vs. Memphis (3/23/22)
- ▶ Home Runs: 1, 4x, MR at Texas A&M (4/1/23)
- ▶ RBI: 3, 3x, MR at Texas A&M (4/1/23)
- ▶ Walks: 2, 2x, MR vs. Maryland (2/25/23)
- ▶ Stolen Bases: 1, 3x, MR at Texas A&M (4/1/23)
- ▶ Assists: 4, vs. Alabama (4/10/22)

| | | | | | | | | | | BUR | FORD' | S CAREE | R STA | TS | | | | | | | | | | | |
|-------|------|----|----|-----|----|----|----|----|----|-----|-------|---------|-------|-----|----|-----|-------------|----|----|----|-----|----|----|---------|--|
| Year | Avg. | GP | GS | AB | R | Н | 2B | 3B | HR | RBI | TB | SLG% | BB | HBP | SO | GDP | OB % | SF | SH | SB | ATT | PO | Α | E FLD% | |
| 2022 | .260 | 38 | 30 | 104 | 24 | 27 | 8 | 0 | 3 | 19 | 44 | .423 | 11 | 1 | 30 | 3 | .322 | 5 | 0 | 2 | 3 | 21 | 33 | 11 .831 | |
| 2023 | .180 | 32 | 14 | 59 | 10 | 9 | 3 | 0 | 1 | 7 | 15 | .300 | 6 | 1 | 20 | 1 | .276 | 1 | 1 | 2 | 3 | 3 | 8 | 0 1.000 | |
| 2024 | | | | | | | | | | | | | | | | | | | | | | | | | |
| TOTAL | .234 | 70 | 62 | 135 | 34 | 36 | 11 | 0 | 4 | 26 | 59 | .383 | 17 | 2 | 50 | 4 | .307 | 6 | 1 | 4 | 6 | 24 | 41 | 11 .855 | |



SO | IF | BATON ROUGE, LA. | ARIZONA STATE

SEASON HIGHS

- ▶ Runs: --
- ▶ Hits: --
- ▶ Home Runs: --
- RBI: --
- Walks: --
- Stolen Bases: --
- Assists: --

- ▶ Runs: 4, vs. UC Davis (3/12/23)
- ▶ Hits: 3, 4x, MR vs. Washington State (4/6/23)
- ▶ Home Runs: 1, 6x, MR vs. Stanford (5/6/23)
- ▶ RBI: 5, at Grand Canyon (4/11/23)
- ▶ Walks: 3, at Washington (4/14/23)
- ▶ Stolen Bases: 1, 3x, MR vs. Seattle U (4/4/23)
- ▶ Assists: 7, at Oregon (4/30/23)

| | | | | | | | | | HI | LL'S (| CAREER S | STATS | | | | | | | | | | | | |
|-------|---------|----|----|----|----|------------|------------|----|-----|--------|----------|-------|-----|-----|-----|------|----|----|----|-----|----|-----|----|------|
| Year | Avg. GP | GS | AB | R | Н | 2 B | 3 B | HR | RBI | TB | SLG% | BB | HBP | SO | GDP | OB% | SF | SH | SB | ATT | PO | A | E | FLD% |
| 2023 | .314 54 | 54 | 59 | 43 | 64 | 11 | 0 | 6 | 42 | 93 | .456 | 23 | 4 | 423 | 3 | .389 | 3 | 1 | 3 | 5 | 78 | 148 | 15 | .938 |
| 2024 | | | | | | | | | | | | | | | | | | | | | | | | |
| TOTAL | .314 54 | 54 | 59 | 43 | 64 | 11 | 0 | 6 | 42 | 93 | .456 | 23 | 4 | 423 | 3 | .389 | 3 | 1 | 3 | 5 | 78 | 148 | 15 | .938 |
| | | | | | | | | | | | | | | | | | | | | | | | | |





8 BO GATLIN

SR IF OXFORD, MISS. MERIDIAN CC

SEASON HIGHS

- ▶ Runs: --
- ▶ Hits: --
- ▶ Home Runs: --
- ▶ RBI: --
- Walks: --
- ▶ Stolen Bases: --
- Assists: --

PARFFR HIGHS

- ▶ **Runs**: 2. at Missouri (5/6/23)
- ▶ Hits: 1, 3x, MR vs. Auburn (5/13/23)
- ▶ Home Runs: --
- ▶ **RBI**: 2, vs. Auburn (5/13/23)
- Walks: --
- ▶ Stolen Bases: --
- Assists: --

| | | | | | | | | | | GAT | LIN'S | CAREER | R STAT | 3 | | | | | | | | | | | |
|-------|------|----|----|----|---|---|----|----|----|-----|-------|--------|--------|-----|----|-----|------|----|----|----|-----|----|---|---|------|
| Year | Avg. | GP | GS | AB | R | Н | 2B | 3B | HR | RBI | TB | SLG% | BB | HBP | SO | GDP | OB% | SF | SH | SB | ATT | PO | Α | E | FLD% |
| 2023 | .250 | 8 | 3 | 12 | 4 | 3 | 2 | 0 | 0 | 2 | 5 | .417 | 0 | 3 | 3 | 1 | .400 | 0 | 0 | 0 | 0 | 0 | 0 | 0 | .000 |
| 2024 | | | | | | | | | | | | | | | | | | | | | | | | | |
| TOTAL | .250 | 8 | 3 | 12 | 4 | 3 | 2 | 0 | 0 | 2 | 5 | .417 | 0 | 3 | 3 | 1 | .400 | 0 | 0 | 0 | 0 | 0 | 0 | 0 | .000 |
| | | | | | | | | | | | | | | | | | | | | | | | | | |



9 ETHAN LEGE

SR | IF | ABBEVILLE, LA. | DELGADO CC

SEASON HIGHS

- ▶ Runs: --
- ▶ Hits: --
- ▶ Home Runs: --
- ▶ RBI: --
- Walks: -
- Stolen Bases: --
- Assists: --

CAREER HIGHS

- ▶ Runs: 3, 2x, MR vs. Maryland (2/25/23)
- ▶ Hits: 3, 2x, MR vs. Arkansas (4/8/23)
- ▶ Home Runs: 1, 2x, MR vs. Arkansas (4/7/23)
- ▶ RBI: 4, 2x, MR vs. Arkansas (4/7/23)
- ▶ Walks: 2, vs. Florida (3/26/23)
- ▶ Stolen Bases: 1, 3x, MR vs. Arkansas (4/7/23)
- Assists: 4, 3x, MR vs. Nebraska (3/5/23)

| | | | | | | | | | LE | GE'S (| CAREER | STATS | | | | | | | | | | | | |
|-------|---------|----|-----|----|----|----|----|----|-----|--------|--------|-------|-----|----|-----|-------------|----|----|----|-----|----|----|---|------|
| Year | Avg. GP | GS | AB | R | Н | 2B | 3B | HR | RBI | TB | SLG% | BB | HBP | SO | GDP | OB % | SF | SH | SB | ATT | PO | Α | E | FLD% |
| 2023 | .243 51 | 49 | 181 | 30 | 44 | 10 | 1 | 3 | 20 | 65 | .359 | 12 | 14 | 16 | 4 | .332 | 4 | 0 | 3 | 4 | 35 | 76 | 9 | .925 |
| 2024 | | | | | | | | | | | | | | | | | | | | | | | | |
| TOTAL | .243 51 | 49 | 181 | 30 | 44 | 10 | 1 | 3 | 20 | 65 | .359 | 12 | 14 | 16 | 4 | .332 | 4 | 0 | 3 | 4 | 35 | 76 | 9 | .925 |
| | | | | | | | | | | | | | | | | | | | | | | | | |



10 ETHAN GROFF

SR OF ORLANDO, FLA. TULANE

SEASON HIGHS

- ▶ Runs: --
- ▶ Hits: --
- ▶ Home Runs: --
- ▶ RBI: --
- Walks: -
- Stolen Bases: --
- Assists: --

CAREER HIGHS

- ▶ Runs: 5, 2x, MR at Southern University (4/6/22)
- ▶ Hits: 5, vs. Southeastern (3/1/22)
- ▶ Home Runs: 1, 20x, MR vs. Arkansas (4/7/23)
- ▶ **RBI**: 4, 5x, MR vs. Nebraska (3/5/23)
- ▶ Walks: 3, 2x, MR vs. Purdue (3/10/23)
- ▶ Stolen Bases: 2, 2x, MR vs. Arkansas State (2/21/23)
- Assists: 1, 7x, MR at Vanderbilt (3/17/23)

| | | | | | | | | | | GR | OFF'S | CAREER | STAT | S | | | | | | | | | | | |
|-------|------|-----|-----|-----|-----|-----|----|------------|----|-----|-------|--------|------|-----|-----|-----|-------------|----|----|----|-----|-----|---|---|-------|
| Year | Avg. | GP | GS | AB | R | Н | 2B | 3 B | HR | RBI | TB | SLG% | BB | HBP | SO | GDP | OB % | SF | SH | SB | ATT | P0 | Α | Е | FLD% |
| 2020 | .250 | 13 | 8 | 36 | 5 | 9 | 2 | 1 | 1 | 8 | 16 | .444 | 1 | 0 | 10 | 1 | .263 | 1 | 0 | 0 | 0 | 15 | 0 | 0 | 1.000 |
| 2021 | .190 | 48 | 40 | 147 | 30 | 28 | 6 | 0 | 5 | 17 | 49 | .333 | 15 | 10 | 37 | 4 | .306 | 1 | 3 | 7 | 11 | 79 | 2 | 2 | .976 |
| 2022 | .404 | 41 | 39 | 151 | 49 | 61 | 15 | 2 | 9 | 35 | 107 | .709 | 24 | 8 | 26 | 1 | .503 | 2 | 1 | 7 | 12 | 72 | 4 | 1 | .987 |
| 2023 | .272 | 53 | 53 | 206 | 47 | 56 | 12 | 1 | 6 | 42 | 88 | .427 | 29 | 9 | 36 | 4 | .379 | 4 | 0 | 16 | 19 | 134 | 1 | 1 | .993 |
| 2024 | | | | | | | | | | | | | | | | | | | | | | | | | |
| TOTAL | .388 | 155 | 140 | 540 | 131 | 154 | 35 | 4 | 21 | 102 | 260 | .481 | 69 | 27 | 109 | 10 | .388 | 8 | 4 | 30 | 42 | 300 | 7 | 4 | .987 |

Ole Miss.



12 CAMPBELL SMITHWICK

FR C OXFORD, MISS. OXFORD

SEASON HIGHS

▶ Runs: --

Hits: --

▶ Home Runs: --

▶ RBI: --

Walks: --

> Stolen Bases: --

Assists: --

PARFFR HIGHS

▶ Runs: --

▶ Hits: --

▶ Home Runs: --

▶ RBI: --

Walks: --

▶ Stolen Bases: --

Assists: --

SMITHWICK'S CAREER STATS

Year Avg. GP GS AB R H 2B 3B HR RBI TB SLG% BB HBP SO GDP OB% SF SH SB ATT PO A E FLD%

2024



13 KYLER CARMACK

SO | RHP | CABOT, ARK. | ARKANSAS STATE

SEASON HIGHS

- ▶ IP (Start): --
- ▶ IP (Relief): --
- ▶ Strikeouts: --
- ▶ ER Allowed: --
- Runs Allowed: --
- Walks: --
- ▶ Hits Allowed: --

CAREER HIGHS

- ▶ IP (Start): 6.1, 2x MR vs. Troy (4/8/23)
- ▶ IP (Relief): 2.2, vs. Eastern Illinois (3/11/23)
- ▶ Strikeouts: 7, vs. Old Dominion (5/6/23)
- ▶ **ER Allowed**: 5, at App State (5/13/23)
- ▶ Runs Allowed: 5, 2x, MR at App State (5/13/23)
- ▶ Walks: 6, at Georgia State (4/15/23)
- ▶ Hits Allowed: 8, vs. Old Dominion (5/6/23)

| CARMACK'S CAREER STATS | |
|---|--|
| Year ERA W L App GS CG SHO CBO SV IP H R ER BI | B SO 2B 3B HR BF B/Avg WP HBP BK SFA SHA |
| 2023 3.23 5 3 16 12 0 0 0 0 69.2 63 37 25 33 2024 | 7 60 9 1 5 309 - 7 7 1 4 1 |
| | 7 60 9 1 5 309 - 7 7 1 4 1 |



14 BRAYDEN RANDLE

FR IF ROCKWALL, TEXAS ROCKWALL

SEASON HIGHS

- ▶ Runs: --
- ▶ Hits: --
- ▶ Home Runs: --
- ▶ RBI: --
- Walks: --
- Stolen Bases: --
- Assists: --

CAREER HIGHS

- ▶ Runs: --
- ▶ Hits: --
- ▶ Home Runs: --
- ▶ RBI: --
- Walks: --
- ▶ Stolen Bases: --
- Assists: --

RANDLE'S CAREER STATS

Year Avg. GP GS AB R H 2B 3B HR RBI TB SLG% BB HBP SO GDP OB% SF SH SB ATT PO A E FLD%

2024

WEEK 1 | AT HAWAII **OLEMISSSPORTS.COM**



FR | IF/OF | KATY, TEXAS | TOMPKINS

- Runs: --
- Hits: --
- Home Runs: --
- ▶ RBI: --
- Walks: --
- Stolen Bases: --
- Assists: --

- ▶ Runs: --
- ▶ Hits: --
- ▶ Home Runs: --
- ▶ RBI: --
- Walks: --
- ▶ Stolen Bases: --
- Assists: --

| MA | ľ | ľ | E'S | C | A | R | E | E | R | 8 | 1 | l | U | S | |
|----|---|---|-----|---|---|---|---|---|---|---|---|---|---|---|--|
| | | | | | | | | | | | | | | | |

E FLD% HBP SO GDP OB% SF SH SB ATT PO Year Avg. GP GS R HR RBI TB SLG% BB

2024



JOHN KRAMER

JR OF WILDWOOD, MO. LAFA

- Runs: --
- ▶ Hits: --
- Home Runs: --
- RBI: --
- ▶ Walks: --
- ▶ Stolen Bases: --
- Assists: --

- **CAREER HIGHS**
- ▶ Runs: 1, 4x, MR vs. Delaware (2/18/23)
- ▶ Hits: 1, 5x, MR vs. Memphis (4/11/23)
- ▶ Home Runs: 1, 2x, MR vs. SEMO (4/19/22)
- ▶ RBI: 1, 3x, MR vs. Memphis (4/11/23)
- ▶ Walks: 1, 5x, MR vs. Arkansas (4/7/23)
- ▶ Stolen Bases: --
- Assists: --

| | | | | | | | | | | KRA | MER' | S CAREE | R STA | TS | | | | | | | | | | |
|-------|--------|----|----|----|----|----|----|------------|----|-----|------|---------|-------|-----|----|-----|------|----|----|----|-----|----|---|---------|
| Year | Avg. G | iP | GS | AB | R | Н | 2B | 3 B | HR | RBI | TB | SLG% | BB | HBP | SO | GDP | OB% | SF | SH | SB | ATT | PO | A | E FLD% |
| 2022 | .214 1 | 2 | 2 | 14 | 3 | 3 | 0 | 0 | 2 | 2 | 9 | .643 | 3 | 1 | 6 | 0 | .389 | 0 | 0 | 0 | 0 | 0 | 0 | 0 1.000 |
| 2023 | .265 2 | 24 | 14 | 49 | 8 | 13 | 2 | 0 | 2 | 8 | 21 | .429 | 12 | 1 | 9 | 0 | .419 | 0 | 0 | 0 | 0 | 8 | 2 | 0 1.000 |
| 2024 | | | | | | | | | | | | | | | | | | | | | | | | |
| TOTAL | .254 3 | 6 | 16 | 63 | 11 | 16 | 2 | 0 | 4 | 10 | 30 | .476 | 15 | 2 | 15 | 0 | .413 | 0 | 0 | 0 | 0 | 8 | 2 | 0 1.000 |



MITCH MURRELL

SR RHP OCEAN SPRINGS, MISS. OCEAN SPRINGS

SEASON HIGHS

- ▶ IP (Start): --
- ▶ IP (Relief): --
- ▶ Strikeouts: --
- ER Allowed: --
- Runs Allowed: --
- Walks: --
- ▶ Hits Allowed: --

- ▶ IP (Start): --
- ▶ IP (Relief): 2.1, vs. Maryland (2/26/23)
- ▶ Strikeouts: 4, at Vanderbilt (3/16/23)
- ▶ ER Allowed: 3, vs. Arkansas State (5/4/21)
- ▶ Runs Allowed: 5, at Texas A&M (3/31/23)
- ▶ Walks: 2, 5x, MR vs. Arkansas (4/7/23)
- ▶ Hits Allowed: 4, at Texas A&M (3/31/23)

| | | | | | | | | | | MUR | RELL'S | CARE | ER STAT | TS | | | | | | | | | | | |
|-------|------|---|---|-----|----|----|-----|-----|----|------|--------|------|---------|----|----|----|------------|----|-----|-------|----|-----|----|-----|-----|
| Year | ERA | W | L | Арр | GS | CG | SHO | СВО | SV | IP | Н | R | ER | BB | SO | 2B | 3 B | HR | BF | B/Avg | WP | HBP | BK | SFA | SHA |
| 2020 | 0.00 | 0 | 0 | 1 | 0 | 0 | 0 | 0 | 0 | 1.0 | 1 | 0 | 0 | 0 | 1 | 0 | 0 | 0 | 5 | .250 | 0 | 1 | 0 | 0 | 0 |
| 2021 | 6.35 | 0 | 0 | 5 | 0 | 0 | 0 | 0 | 0 | 5.2 | 3 | 4 | 4 | 4 | 6 | 1 | 0 | 0 | 25 | .143 | 2 | 0 | 1 | 0 | 0 |
| 2022 | 3.52 | 0 | 0 | 9 | 0 | 0 | 0 | 0 | 0 | 7.2 | 8 | 4 | 3 | 5 | 11 | 2 | 0 | 1 | 38 | .276 | 4 | 2 | 0 | 0 | 1 |
| 2023 | 4.64 | 2 | 2 | 22 | 0 | 0 | 0 | 0 | 1 | 33.0 | 28 | 21 | 17 | 15 | 39 | 5 | 0 | 8 | 147 | .222 | 6 | 3 | 0 | 2 | 1 |
| 2024 | | | | | | | | | | | | | | | | | | | | | | | | | |
| TOTAL | 4.56 | 2 | 2 | 37 | 0 | 0 | 0 | 0 | 1 | 47.1 | 40 | 29 | 24 | 24 | 57 | 8 | 0 | 9 | 215 | .222 | 12 | 6 | 1 | 2 | 2 |





SO | LHP | DERRY, N.H. | COASTAL CAROLINA

- ▶ IP (Start): --
- ▶ IP (Relief): --
- Strikeouts: --
- ER Allowed: --Runs Allowed: --
- Walks: --
- Hits Allowed: --

- ▶ IP (Start): 7.0, vs. Marshall (5/19/23)
- ▶ IP (Relief): 4.2, vs. Southern Miss (4/23/23)
- ▶ Strikeouts: 9, vs. Rider (6/2/23)
- ▶ **ER Allowed**: 3, 5x, MR at Duke (6/5/23)
- ▶ Runs Allowed: 4, vs. Creighton (2/26/23)
- ▶ Walks: 3, 2x, MR vs. Georgia State (5/24/23)
- ▶ Hits Allowed: 5, at South Alabama (5/13/23)

| | | | | | | | | | | DOY | LE'S (| CAREEF | R STATS | ; | | | | | | | | | | | |
|-------|------|---|---|-----|----|----|-----|-----|----|------|--------|--------|---------|----|----|----|------------|----|-----|-------|----|-----|----|-----|-----|
| Year | ERA | W | L | App | GS | CG | SHO | CBO | SV | IP | Н | R | ER | BB | SO | 2B | 3 B | HR | BF | B/Avg | WP | HBP | BK | SFA | SHA |
| 2023 | 4.15 | 3 | 1 | 23 | 7 | 0 | 0 | 0 | 1 | 56.1 | 43 | 28 | 26 | 20 | 69 | 11 | 2 | 6 | 236 | .206 | 5 | 7 | 0 | 0 | 0 |
| 2024 | | | | | | | | | | | | | | | | | | | | | | | | | |
| TOTAL | 4.15 | 3 | 1 | 23 | 7 | 0 | 0 | 0 | 1 | 56.1 | 43 | 28 | 26 | 20 | 69 | 11 | 2 | 6 | 236 | .206 | 5 | 7 | 0 | 0 | 0 |



20 JACKSON ROSS SR | IF/OF | LAKELAND, FLA. | FLORIDA ATLANTIC

SEASON HIGHS

- ▶ Runs: --
- ▶ Hits: --
- Home Runs: --
- RBI: --
- Walks: --
- Stolen Bases: --
- Assists: --

CAREER HIGHS

- ▶ Runs: 4, at UCF (2/21/23)
- ▶ Hits: 5, at WKU (4/22/23)
- ▶ Home Runs: 2, at UCF (2/21/23)
- ▶ RBI: 6, 2x, MR vs. FGCU (5/16/23)
- ▶ Walks: 4, vs. Monmouth (2/19/23)
- ▶ Stolen Bases: 1, 3x, MR vs. Dallas Baptist (4/15/23)
- ▶ Assists: 5, 2x, MR at WKU (4/22/23)

| | | | | | | | | | | R | USS' C | AREER S | STATS | | | | | | | | | | | | |
|-------|---------|-------|---|-----|----|-----|----|----|----|-----|--------|---------|-------|-----|----|-----|-------------|----|----|----|-----|-----|-----|----|------|
| Year | Avg. G | P GS | S | AB | R | Н | 2B | 3B | HR | RBI | TB | SLG% | BB | HBP | SO | GDP | OB % | SF | SH | SB | ATT | PO | Α | E | FLD% |
| 2022 | .283 5 | 7 56 | ŝ | 219 | 37 | 62 | 16 | 2 | 7 | 32 | 103 | .470 | 25 | 4 | 49 | 3 | .364 | 2 | 1 | 1 | 2 | 49 | 67 | 5 | .959 |
| 2023 | .345 5 | 9 59 | 9 | 238 | 54 | 82 | 20 | 0 | 14 | 58 | 144 | .605 | 40 | 3 | 28 | 4 | .437 | 5 | 1 | 3 | 3 | 51 | 73 | 7 | .947 |
| 2024 | | | | | | | | | | | | | | | | | | | | | | | | | |
| TOTAL | .315 11 | 16 11 | 5 | 457 | 91 | 144 | 36 | 2 | 21 | 90 | 247 | .540 | 65 | 7 | 77 | 7 | .403 | 7 | 2 | 4 | 5 | 100 | 140 | 12 | .952 |



JT OUINN

SO RHP TAMPA, FLA. BERKELEY PREPATORY

SEASON HIGHS

- ▶ IP (Start): --
- ▶ IP (Relief): --
- ▶ Strikeouts: --
- ER Allowed: --
- Runs Allowed: --Walks: --
- ▶ Hits Allowed: --

- ▶ IP (Start): 5.0, 2x, MR vs. Arkansas (4/8/23)
- ▶ IP (Relief): 1.0, 3x, MR vs. Purdue (3/12/23)
- ▶ Strikeouts: 8, vs. Arkansas (4/8/23)
- ▶ ER Allowed: 4, 2x, MR at Texas A&M (4/2/23)
- ▶ Runs Allowed: 4, 3x, MR at Texas A&M (4/2/23)
- ▶ Walks: 4, vs. Arkansas State (2/21/23)
- ▶ Hits Allowed: 6, at Texas A&M (4/2/23)

| | | | | | | | | | | QUI | NN'S | CAREEI | R STATS | 3 | | | | | | | | | | | |
|-------|------|---|---|-----|----|----|-----|-----|----|------|------|--------|---------|----|----|----|----|----|-----|-------|----|-----|----|-----|-----|
| Year | ERA | W | L | Арр | GS | CG | SHO | CBO | SV | IP | Н | R | ER | BB | SO | 2B | 3B | HR | BF | B/Avg | WP | HBP | BK | SFA | SHA |
| 2023 | 6.83 | 3 | 4 | 17 | 12 | 0 | 0 | 0 | 0 | 55.1 | 62 | 53 | 42 | 36 | 63 | 7 | 2 | 10 | 267 | .281 | 6 | 8 | 0 | 2 | 0 |
| 2024 | | | | | | | | | | | | | | | | | | | | | | | | | |
| TOTAL | 6.83 | 3 | 4 | 17 | 12 | 0 | 0 | 0 | 0 | 55.1 | 62 | 53 | 42 | 36 | 63 | 7 | 2 | 10 | 267 | .281 | 6 | 8 | 0 | 2 | 0 |
| | | | | | | | | | | | | | | | | | | | | | | | | | |



WEEK 1 | AT HAWAII **OLEMISSSPORTS.COM**



SR* RHP HERNANDO, MISS. SOUTHEASTERN LOUISIANA

- ▶ IP (Start): --
- ▶ IP (Relief): --
- ▶ Strikeouts: --
- ER Allowed: --Runs Allowed: --
- Walks: --
- ▶ Hits Allowed: --

- ▶ IP (Start): --
- ▶ IP (Relief): 1.2, 2x, MR at Nicholls (5/7/23)
- ▶ Strikeouts: 3, 2x, MR vs. UIW (3/31/23)
- ▶ ER Allowed: 4, vs. Samford (2/26/23)
- ▶ Runs Allowed: 4, vs. Samford (2/26/23)
- ▶ Walks: 4, at Auburn (3/11/23)
- ▶ Hits Allowed: 5, vs. Samford (2/26/23)

| | | | | | | | | | | SPEN | ICER'S | CARE | ER STA | TS | | | | | | | | | | | |
|-------|------|---|---|-----|----|----|-----|-----|----|------|--------|------|--------|----|----|----|----|----|----|---------|----|-----|----|-----|-----|
| Year | ERA | W | L | Арр | GS | CG | SHO | CBO | SV | IP | Н | R | ER | BB | SO | 2B | 3B | HR | BF | B/Avg V | NP | HBP | BK | SFA | SHA |
| 2023 | 5.65 | 1 | 0 | 14 | 0 | 0 | 0 | 0 | 3 | 14.1 | 13 | 10 | 9 | 10 | 23 | 6 | 0 | 1 | 63 | .250 | 2 | 0 | 0 | 0 | 1 |
| 2024 | | | | | | | | | | | | | | | | | | | | | | | | | |
| TOTAL | 5.65 | 1 | 0 | 14 | 0 | 0 | 0 | 0 | 3 | 14.1 | 13 | 10 | 9 | 10 | 23 | 6 | 0 | 1 | 63 | .250 | 2 | 0 | 0 | 0 | 1 |
| | | | | | | | | | | | | | | | | | | | | | | | | | |



23 JOSH MALLITZ

JR | RHP | TAMPA, FLA. | TAMPA JESUIT

- ▶ IP (Start): --
- ▶ IP (Relief): --
- Strikeouts: --
- ER Allowed: --
- Runs Allowed: --
- Walks: --
- ▶ Hits Allowed: --

CAREER HIGHS

CAREER HIGHS

- ▶ IP (Start): 4.0, 2x, MR vs. La Tech (3/16/21)
- ▶ IP (Relief): 4.2, vs. Alabama (4/8/22)
- ▶ Strikeouts: 7, vs. Alabama (4/8/22)
- ▶ ER Allowed: 5, vs. Arkansas (4/11/21)
- ▶ Runs Allowed: 5, vs. Arkansas (4/11/21)
- ▶ Walks: 4, vs. Alabama (4/8/22)
- ▶ Hits Allowed: 5, 3x, MR vs. Alabama (4/8/22)

| | | | | | | | | | | MAL | LITZ'S | CARE | ER STAT | S | | | | | | | | | | | |
|-------|------|---|---|-----|----|----|-----|-----|----|------|--------|------|---------|----|----|----|------------|----|-----|-------|----|-----|----|-----|-----|
| Year | ERA | W | L | Арр | GS | CG | SHO | СВО | SV | IP | Н | R | ER | BB | SO | 2B | 3 B | HR | BF | B/Avg | WP | HBP | BK | SFA | SHA |
| 2021 | 7.33 | 4 | 1 | 17 | 6 | 0 | 0 | 0 | 0 | 27.0 | 41 | 25 | 22 | 10 | 35 | 10 | 0 | 2 | 125 | .339 | 3 | 0 | 0 | 3 | 1 |
| 2022 | 1.45 | 1 | 0 | 17 | 0 | 0 | 0 | 0 | 2 | 31.0 | 19 | 6 | 5 | 12 | 48 | 3 | 0 | 3 | 124 | .171 | 2 | 1 | 1 | 0 | 0 |
| 2023 | | | | | | | | | | | | | | | | | | | | | | | | | |
| 2024 | | | | | | | | | | | | | | | | | | | | | | | | | |
| TOTAL | 4.19 | 5 | 1 | 34 | 6 | 0 | 0 | 0 | 2 | 58.0 | 60 | 31 | 27 | 22 | 83 | 13 | 0 | 5 | 259 | .259 | 5 | 1 | 1 | 3 | 1 |



24 TRENTON LYONS

FR C/UT MEMPHIS, TENN. CHRISTIAN BROTHERS

SEASON HIGHS

- ▶ Runs: --
- ▶ Hits: --
- ▶ Home Runs: --
- RBI: --
- Walks: -
- Stolen Bases: --
- Assists: --

- ▶ Runs: --
- ▶ Hits: --
- ▶ Home Runs: --
- ▶ RBI: --
- Walks: -
- Stolen Bases: --
- Assists: --

LYONS' CAREER STATS

TB SLG% BB Year Avg. GP GS AB R Н **2B** 3B HR **RBI** HBP SO GDP OB% SF SH SB ATT PO E FLD%

2024



25 GRAYSON SAUNIER

SO RHP MEMPHIS, TENN. COLLIERVILLE

2HQIH NO2A78

- ▶ IP (Start): --
- ▶ IP (Relief): --
- ▶ Strikeouts: --
- ER Allowed: --
- Runs Allowed: -Walks: --
- ▶ Hits Allowed: --

CARFFR HIGHS

- ▶ IP (Start): 5.0, 2x, MR at Memphis (4/4/23)
- ▶ IP (Relief): --
- ▶ Strikeouts: 11, at Minnesota (3/4/23)
- ▶ ER Allowed: 6, vs. Memphis (4/11/23)
- ▶ Runs Allowed: 6, vs. Memphis (4/11/12)
- ▶ Walks: 4, 2x, MR vs. Purdue (3/11/23)
- ▶ Hits Allowed: 9, at Vanderbilt (3/17/23)

| | | | | | | | | | | SAUI | MIFK.? | CAKE | FK 2141 | 12 | | | | | | | | | | | |
|-------|------|---|---|-----|----|----|-----|-----|----|------|--------|------|---------|----|----|----|----|----|-----|-------|----|-----|----|-----|-----|
| Year | ERA | W | L | Арр | GS | CG | SHO | СВО | SV | IP | Н | R | ER | BB | SO | 2B | 3B | HR | BF | B/Avg | WP | HBP | BK | SFA | SHA |
| 2022 | 6.85 | 2 | 4 | 12 | 12 | 0 | 0 | 0 | 0 | 46.0 | 53 | 38 | 35 | 27 | 52 | 11 | 1 | 13 | 221 | .290 | 2 | 9 | 0 | 1 | 1 |
| 2023 | | | | | | | | | | | | | | | | | | | | | | | | | |
| 2024 | | | | | | | | | | | | | | | | | | | | | | | | | |
| TOTAL | 6.85 | 2 | 4 | 12 | 12 | 0 | 0 | 0 | 0 | 46.0 | 53 | 38 | 35 | 27 | 52 | 11 | 1 | 13 | 221 | .290 | 2 | 9 | 0 | 1 | 1 |



26 HUNTER ELLOT

JR LHP TUPELO, MISS. TUPELO

SEASON HIGHS

- ▶ IP (Start): --
- ▶ IP (Relief): --
- ▶ Strikeouts: --
- ▶ ER Allowed: --
- Runs Allowed: --
- Walks: --
- Hits Allowed: --

CAREER HIGHS

- ▶ IP (Start): 7.0, at Southern Miss (6/12/22)
- ▶ IP (Relief): 4.0, vs. Tennessee (3/26/22)
- ▶ Strikeouts: 10, at Southern Miss (6/12/22)
- ▶ ER Allowed: 4, vs. Texas A&M (5/20/22)
- ▶ Runs Allowed: 4, 2x, MR vs. Texas A&M (5/20/22)
- ▶ Walks: 5, 2x, MR at Miami (6/5/22)
- ▶ Hits Allowed: 6, 2x, MR vs. Arkansas (6/20/22)

| | | | | | | | | | | ELLI | OTT'S | CAREE | R STAT | 2 | | | | | | | | | | | |
|-------|-------|---|---|-----|----|----|-----|-----|----|------|-------|-------|--------|----|-----|------------|------------|----|-----|-------|----|-----|----|-----|-----|
| Year | ERA | W | L | Арр | GS | CG | SHO | CBO | SV | IP | Н | R | ER | BB | SO | 2 B | 3 B | HR | BF | B/Avg | WP | HBP | BK | SFA | SHA |
| 2022 | 2.70 | 5 | 3 | 20 | 12 | 0 | 0 | 0 | 0 | 80.0 | 57 | 29 | 24 | 34 | 102 | 10 | 0 | 4 | 332 | .201 | 6 | 10 | 0 | 1 | 4 |
| 2023 | 10.50 | 1 | 1 | 2 | 2 | 0 | 0 | 0 | 0 | 6.0 | 5 | 7 | 7 | 6 | 12 | 0 | 0 | 2 | 29 | .217 | 0 | 0 | 0 | 0 | 0 |
| 2024 | | | | | | | | | | | | | | | | | | | | | | | | | |
| TOTAL | 3.24 | 6 | 4 | 22 | 14 | 0 | 0 | 0 | 0 | 86.0 | 62 | 36 | 31 | 40 | 114 | 10 | 0 | 6 | 361 | .203 | 6 | 10 | 0 | 1 | 4 |



27 JUDD UTERMARK

SO | IF | CHARLOTTE, N.C. | CHARLOTTE CHRISTIAN

SEASON HIGHS

- ▶ Runs: --
- ▶ Hits: --
- ▶ Home Runs: --
- ▶ RBI: --
- Walks: -
- Stolen Bases: --
- Assists: --

- Runs: 2, VS. Nebraska (3/5/23)
- ▶ Hits: 1, 4x, MR at Memphis (4/4/23)
- ▶ Home Runs: 1, vs. Delaware (2/18/23)
- ▶ **RBI**: 3, vs. Delaware (2/18/23)
- ► Walks: 1, vs. Nebraska (3/5/23)
- ► Stolen Bases: 1, at Memphis (4/4/23)
- Assists: --

| | | | | | | | | | | UTERI | MARK | 'S CARE | ER ST | ATS | | | | | | | | | | |
|--------------|------|----|----|----|---|---|----|------------|----|-------|------|---------|-------|-----|----|-----|------|----|----|----|-----|----|---|---------|
| Year | Avg. | GP | GS | AB | R | Н | 2B | 3 B | HR | RBI | TB | SLG% | BB | HBP | SO | GDP | OB% | SF | SH | SB | ATT | PO | A | E FLD% |
| 2023 2024 | .135 | 17 | 9 | 37 | 8 | 5 | 0 | 0 | 2 | 6 | 11 | .297 | 1 | 1 | 17 | 1 | .179 | 0 | 0 | 1 | 1 | 4 | 0 | 0 1.000 |
| TOTAL | .135 | 17 | 9 | 37 | 8 | 5 | 0 | 0 | 2 | 6 | 11 | .297 | 1 | 1 | 17 | 1 | .179 | 0 | 0 | 1 | 1 | 4 | 0 | 0 1.000 |





28 CONNOR CHISOLM

JR OF MADISON, MISS. HINDS CC

2HQIH NO2A72

▶ IP (Start): --

▶ IP (Relief): --

▶ Strikeouts: --

▶ ER Allowed: --

▶ Runs Allowed: --

Walks: --

▶ Hits Allowed: --

CARFFR HIGHS

CAREER HIGHS

▶ IP (Start): --

▶ IP (Relief): --

▶ Strikeouts: --

▶ ER Allowed: --

▶ Runs Allowed: --

Walks: --

▶ Hits Allowed: --

CHISOLM'S CAREER STATS

Year ERA W L App GS CG SHO CBO SV IP H R ER BB SO 2B 3B HR BF B/Avg WP HBP BK SFA SHA

2024 **TOTAL**



29 RYNE RODRIGUEZ

SO LHP FORT WORTH, TEXAS WEATHERFORD COLLEGE

SEASON HIGHS

- ▶ IP (Start): --
- ▶ IP (Relief): --
- ▶ Strikeouts: --
- ▶ ER Allowed: --
- Runs Allowed: --
- Walks: --
- Hits Allowed: --

▶ IP (Start): --

- ▶ IP (Relief): --
- ▶ Strikeouts: --
- ▶ ER Allowed: --
- ▶ Runs Allowed: --
- ▶ Walks: --
- ▶ Hits Allowed: --

RODRIGUEZ'S CAREER STATS

Year ERA W L App GS CG SHO CBO SV IP H R ER BB SO 2B 3B HR BF B/Avg WP HBP BK SFA SHA

2024 **TOTAL**



BI COREY BRAUN

JR LHP SEMINOLE, FLA. SANTA FE COLLEGE

SEASON HIGHS

- ▶ IP (Start): --
- ▶ IP (Relief): --
- Strikeouts: --
- ▶ ER Allowed: --
- ▶ Runs Allowed: --
- Walks: --
- ▶ Hits Allowed: --

CAREER HIGHS

- ▶ IP (Start): --
- ▶ IP (Relief): --
- ▶ Strikeouts: --
- ▶ ER Allowed: --
- ▶ Runs Allowed: --
- ▶ Walks: --
- ▶ Hits Allowed: --

BRAUN'S CAREER STATS

Year ERA W L App GS CG SHO CBO SV IP H R ER BB SO 2B 3B HR BF B/Avg WP HBP BK SFA SHA

2024 **TOTAL**



32 GUNNAR DENNIS

JR LHP PEARL, MISS. MERIDIAN CC

SEASON HIGHS

- ▶ IP (Start): --
- ▶ IP (Relief): --
- ▶ Strikeouts: --
- ▶ ER Allowed: --
- Runs Allowed: --
- Walks: --
- ▶ Hits Allowed: --

CAREER HIGHS

- ▶ IP (Start): --
- ▶ IP (Relief): --
- ▶ Strikeouts: --
- ▶ ER Allowed: --
- ▶ Runs Allowed: --
- ▶ Walks: --
- ▶ Hits Allowed: --

DENNIS' CAREER STATS

Year ERA W L App GS CG SHO CBO SV IP H R ER BB SO 2B 3B HR BF B/Avg WP HBP BK SFA SHA

2024 **TOTAL**



SELUDI DODINGE IND

SR LHP PORTAGE, IND. INDIANAPOLIS


SEASON HIGHS

- ▶ IP (Start): --
- ▶ IP (Relief): --
- ▶ Strikeouts: --
- ▶ ER Allowed: --
- Runs Allowed: --
- Walks: --
- ▶ Hits Allowed: --

CAREER HIGHS

- ▶ IP (Start): 7.0, at Alabama (5/18/23)
- ▶ IP (Relief): --
- ▶ Strikeouts: 12, at Alabama (5/18/23)
- ▶ ER Allowed: 6, 2x, MR vs. Auburn (5/12/23)
- ▶ Runs Allowed: 6, 3x, MR vs. Auburn (5/12/23)
- ▶ Walks: 4, 6x, MR at Alabama (5/18/23)

| | | | | | | | | | | RIV | /AS' C | AREER | STATS | | | | | | | | | | | | |
|---------------|------|---|---|-----|----|----|-----|-----|----|------|--------|-------|-------|----|----|----|------------|----|-----|-------|----|-----|----|-----|-----|
| Year | ERA | W | L | Арр | GS | CG | SHO | СВО | SV | IP | Н | R | ER | BB | SO | 2B | 3 B | HR | BF | B/Avg | WP | HBP | BK | SFA | SHA |
| 2023 | 6.35 | 5 | 5 | 14 | 14 | 0 | 0 | 0 | 0 | 68.0 | 65 | 51 | 48 | 40 | 89 | 11 | 1 | 15 | 316 | .248 | 6 | 9 | 0 | 4 | 1 |
| 2024 TOTAL | 6.35 | 5 | 5 | 14 | 14 | 0 | 0 | 0 | 0 | 68.0 | 65 | 51 | 48 | 40 | 89 | 11 | 1 | 15 | 316 | .248 | 6 | 9 | 0 | 4 | 1 |



34I ELI BERCH

SO C BIXBY, OKLA. CHIPOLA COLLEGE

SEASON HIGHS

- ▶ Runs: --
- ▶ Hits: --
- ▶ Home Runs: --
- ▶ RBI: --
- Walks: --
- ▶ Stolen Bases: --
- Assists: --

CAREER HIGHS

- ▶ Runs: --
- ▶ Hits: --
- ▶ Home Runs: --
- ▶ RBI: --
- Walks: --
- ▶ Stolen Bases: --
- Assists: --

BERCH'S CAREER STATS

Year Avg. GP GS AB R H 2B 3B HR RBI TB SLG% BB HBP SO GDP OB% SF SH SB ATT PO A E FLD%

2024



35 WILL FURNISS

SO IF NACOGDOCHES, TEXAS NACOGDOCHES

2HQIH NN2A72

- ▶ Runs: --
- ▶ Hits: --
- ▶ Home Runs: --
- ▶ RBI: --
- Walks: --
- ▶ Stolen Bases: --
- Assists: --

ARFFR HIGHS

- ▶ Runs: 3, at Missouri (5/6/23)
- ▶ Hits: 3, at Missouri (5/6/23)
- ▶ Home Runs: 1, 3x, MR vs. LSU (4/21/23)
- ▶ **RBI**: 3, 2x, MR vs. Georgia (4/28/23)
- ▶ Walks: 2, 2x, MR at Alabama (5/18/23)
- ▶ Stolen Bases: 1, vs. Delaware (2/19/23)

| | | | | | | | | | | FUR | WI22 | ' CAREEF | R STAT | 2 | | | | | | | | | | | |
|-------|------|----|----|-----|----|----|----|------------|----|-----|------|----------|--------|-----|----|-----|-------------|----|----|----|-----|----|---|-------|-----|
| Year | Avg. | GP | GS | AB | R | Н | 2B | 3 B | HR | RBI | TB | SLG% | BB | HBP | SO | GDP | OB % | SF | SH | SB | ATT | PO | Α | E FLD | 0% |
| 2023 | .298 | 48 | 38 | 131 | 18 | 39 | 4 | 0 | 3 | 15 | 52 | .397 | 13 | 2 | 33 | 4 | .367 | 1 | 0 | 1 | 1 | 35 | 1 | 2 .9 | 947 |
| TOTAL | .298 | 48 | 38 | 131 | 18 | 39 | 4 | 0 | 3 | 15 | 52 | .397 | 13 | 2 | 33 | 4 | .367 | 1 | 0 | 1 | 1 | 35 | 1 | 2 .9 | 47 |



SO RHP/IF TUPELO, MISS. TUPELO

SEASON HIGHS

- ▶ IP (Start): --
- ▶ IP (Relief): --
- ▶ Strikeouts: --
- ▶ ER Allowed: --
- Runs Allowed: --
- Walks: --
- ▶ Hits Allowed: --

CAREER HIGHS

- ▶ IP (Start): --
- ▶ IP (Relief): 2.0, vs. LSU (4/22/23)
- ▶ Strikeouts: 3, vs. LSU (4/22/23)
- ▶ ER Allowed: 2, at Vanderbilt (3/16/23)
- ▶ Runs Allowed: 2, at Vanderbilt (3/16/23)
- ▶ Walks: 3, vs. LSU (4/22/23)
- ▶ Hits Allowed: 3, at Vanderbilt (3/16/23)

| | | | | | | | | | | MO | rris' (| CAREE | R STATS | 3 | | | | | | | | | | | |
|--------------|------|---|---|-----|----|----|-----|-----|----|-----|---------|-------|---------|----|----|----|------------|----|----|-------|----|-----|----|-----|-----|
| Year | ERA | W | L | Арр | GS | CG | SHO | СВО | SV | IP | Н | R | ER | BB | SO | 2B | 3 B | HR | BF | B/Avg | WP | HBP | BK | SFA | SHA |
| 2023 2024 | 5.87 | 0 | 0 | 9 | 0 | 0 | 0 | 0 | 0 | 7.2 | 11 | 5 | 5 | 7 | 8 | 3 | 0 | 1 | 42 | .344 | 2 | 2 | 0 | 1 | 0 |
| TOTAL | 5.87 | 0 | 0 | 9 | 0 | 0 | 0 | 0 | 0 | 7.2 | 11 | 5 | 5 | 7 | 8 | 3 | 0 | 1 | 42 | .344 | 2 | 2 | 0 | 1 | 0 |



38 PATRICK GALLE

FR RHP BILOXI, MISS. BILOXI

SEASON HIGHS

- ▶ IP (Start): --
- ▶ IP (Relief): --
- ▶ Strikeouts: --
- ▶ ER Allowed: --
- ▶ Runs Allowed: --
- Walks: --
- ▶ Hits Allowed: --

CAREER HIGHS

- ▶ IP (Start): --
- ▶ IP (Relief): --
- ▶ Strikeouts: --
- ▶ ER Allowed: --
- ▶ Runs Allowed: --
- ▶ Walks: --
- ▶ Hits Allowed: --

GALLE'S CAREER STATS

Year ERA W L App GS CG SHO CBO SV IP H R ER BB SO 2B 3B HR BF B/Avg WP HBP BK SFA SHA

2024



EDWARDSVILLE, ILL. FATHER McGIVNEY CATHOLIC

SEASON HIGHS

- ▶ IP (Start): --
- ▶ IP (Relief): --
- ▶ Strikeouts: --
- ▶ ER Allowed: --Runs Allowed: --
- Walks: --
- Hits Allowed: -

CAREER HIGHS

- ▶ IP (Start): --
- ▶ IP (Relief): --
- ▶ Strikeouts: --
- ▶ ER Allowed: --
- Runs Allowed: --
- Walks: --
- ▶ Hits Allowed: --

SMITH'S CAREER STATS

ERA W L App GS CG SHO CBO Н R ER BB SO 2B 3B HR BF B/Avg WP HBP BK SFA SHA Year

2024



40 WES MENDES

FR LHP/OF TAMPA, FLA. TAMPA JESUIT

- ▶ IP (Start): --
- ▶ IP (Relief): --
- ▶ Strikeouts: --
- ER Allowed: --
- Runs Allowed: --
- Walks: --
- Hits Allowed: --

CAREER HIGHS

- ▶ IP (Start): --▶ IP (Relief): --
- ▶ Strikeouts: --
- ▶ ER Allowed: --
- ▶ Runs Allowed: --
- ▶ Walks: --
- ▶ Hits Allowed: --

MENDES' CAREER STATS

ERA W SHO CBO SV ER 2B 3B HR BF B/Avg WP HBP BK SFA SHA GS CG BB SO Year

2024



COLE KETCHUM


SO RHP WEST POINT, MISS. HERITAGE ACADEMY

SEASON HIGHS

- ▶ IP (Start): --
- ▶ IP (Relief): --
- ▶ Strikeouts: --
- ER Allowed: --
- Runs Allowed: --
- Walks: --
- Hits Allowed: -

- ▶ IP (Start): --
- ▶ IP (Relief): 3.2, 2x, MR at Alabama (5/19/23)
- ▶ Strikeouts: 3, vs. Little Rock (5/2/23)
- ▶ ER Allowed: 4, 2x, MR vs. Auburn (5/13/23)
- ▶ Runs Allowed: 4, 2x, MR vs. Auburn (5/13/23)
- ▶ Walks: 3, at Alabama (5/19/23)
- ▶ Hits Allowed: 4, 4x, MR vs. Auburn (5/13/23)

| | | | | | | | | | | KETC | HUM'S | CARE | ER STA | TS | | | | | | | | | | | |
|--------------|------|---|---|-----|----|----|-----|-----|----|------|-------|------|--------|----|----|------------|------------|----|----|---------|----|-----|----|-----|-----|
| Year | ERA | W | L | Арр | GS | CG | SHO | СВО | SV | IP | Н | R | ER | BB | SO | 2 B | 3 B | HR | BF | B/Avg V | VP | HBP | BK | SFA | SHA |
| 2023 2024 | 7.11 | 0 | 1 | 15 | 0 | 0 | 0 | 0 | 0 | 19.0 | 28 | 15 | 15 | 9 | 13 | 6 | 1 | 4 | 89 | .359 | 2 | 1 | 0 | 1 | 0 |
| TOTAL | 7.11 | 0 | 1 | 15 | 0 | 0 | 0 | 0 | 0 | 19.0 | 28 | 15 | 15 | 9 | 13 | 6 | 1 | 4 | 89 | .359 | 2 | 1 | 0 | 1 | 0 |



44 COLE TOLBERT

JR RHP LAUREL, MISS. PEARL RIVER CC


SEASON HIGHS

- ▶ IP (Start): --
- ▶ IP (Relief): --
- ▶ Strikeouts: --
- ▶ ER Allowed: --
- Runs Allowed: --
- Walks: -Hits Allowed: --

ARFFR HIGHS

- ▶ IP (Start): --
- ▶ IP (Relief): 3.0, vs. LSU (4/22/23)
- ▶ Strikeouts: 4, 3x, vs. Little Rock (5/2/23)
- ► ER Allowed: 3, at Missouri (5/5/23)
- ▶ Runs Allowed: 3, at Missouri (5/5/23)
- ▶ Walks: 2, 2x, MR vs. Auburn (5/12/23)
- ▶ Hits Allowed: 6, vs. Auburn (5/13/23)

| | | | | | | | | | | IULE | SERT'S | CARE | ER STAI | 2 | | | | | | | | | | | |
|-------|------|---|---|-----|----|----|-----|-----|----|------|--------|------|---------|----|----|----|------------|----|----|-------|----|-----|----|-----|-----|
| Year | ERA | W | L | App | GS | CG | SHO | CBO | SV | IP | Н | R | ER | BB | SO | 2B | 3 B | HR | BF | B/Avg | WP | HBP | BK | SFA | SHA |
| 2023 | 4.73 | 1 | 0 | 10 | 0 | 0 | 0 | 0 | 0 | 13.1 | 19 | 8 | 7 | 6 | 18 | 0 | 0 | 3 | 69 | .317 | 0 | 3 | 0 | 0 | 0 |
| 2024 | | | | | | | | | | | | | | | | | | | | | | | | | |
| TOTAL | 4.73 | 1 | 0 | 10 | 0 | 0 | 0 | 0 | 0 | 13.1 | 19 | 8 | 7 | 6 | 18 | 0 | 0 | 3 | 69 | .317 | 0 | 3 | 0 | 0 | 0 |



JR RHP JACKSON, MISS. JACKSON PREP

SEASON HIGHS

- ▶ IP (Start): --
- ▶ IP (Relief): --
- Strikeouts: --
- ▶ ER Allowed: --
- Runs Allowed: --
- Walks: --
- ▶ Hits Allowed: --

CAREER HIGHS

- ▶ IP (Start): --
- ▶ IP (Relief): 3.0, 5x, MR at Missouri (5/6/23)
- ▶ Strikeouts: 5, 3x, MR at Missouri (5/4/23)
- ▶ ER Allowed: 4, 2x, MR vs. Memphis (4/11/23)
- ▶ Runs Allowed: 4, 2x, MR vs. Memphis (4/11/23)
- ▶ Walks: 3, at Vanderbilt (3/18/23)
- ▶ Hits Allowed: 4, 4x, MR at Missouri (5/6/23)

| | | | | | | | | | | NIC | HOLS' | CAREE | R STAT | S | | | | | | | | | | | |
|-------|------|---|---|-----|----|----|-----|-----|----|------|-------|-------|--------|----|----|----|------------|----|-----|-------|----|-----|----|-----|-----|
| Year | ERA | W | L | Арр | GS | CG | SHO | СВО | SV | IP | Н | R | ER | BB | SO | 2B | 3 B | HR | BF | B/Avg | WP | HBP | BK | SFA | SHA |
| 2022 | 2.84 | 1 | 0 | 21 | 0 | 0 | 0 | 0 | 0 | 31.2 | 22 | 12 | 10 | 12 | 41 | 4 | 0 | 4 | 130 | .193 | 1 | 3 | 1 | 1 | 0 |
| 2023 | 5.45 | 4 | 3 | 23 | 0 | 0 | 0 | 0 | 4 | 38.0 | 35 | 25 | 23 | 16 | 45 | 2 | 1 | 12 | 171 | .236 | 2 | 5 | 0 | 1 | 1 |
| 2024 | | | | | | | | | | | | | | | | | | | | | | | | | |
| TOTAL | 4.26 | 5 | 3 | 44 | 0 | 0 | 0 | 0 | 4 | 69.2 | 57 | 37 | 33 | 28 | 86 | 6 | 1 | 16 | 301 | .218 | 3 | 8 | 1 | 2 | 1 |



45 BRAYDEN MISS MADISON DIDGE

SO RHP MADISON, MISS. MADISON-RIDGELAND ACADEMY

SEASON HIGHS

- ▶ IP (Start): --
- ▶ IP (Relief): --
- ▶ Strikeouts: --
- ▶ ER Allowed: --
- ▶ Runs Allowed: --
- Walks: --
- ▶ Hits Allowed: -

- ▶ IP (Start): --
- ▶ IP (Relief): 4.2, vs. LSU (4/21/23)
- ▶ Strikeouts: 6, vs. LSU (4/21/23)
- ▶ ER Allowed: 4, vs. Little Rock (5/2/23)
- ▶ Runs Allowed: 4, vs. Little Rock (5/2/23)
- ▶ Walks: 2, 7x, MR at Alabama (5/19/23)
- ▶ Hits Allowed: 4, 2x, MR at Mississippi State (4/15/23)

| | | | | | | | | | | MAL | ONE'S | CAREE | R STAT | 3 | | | | | | | | | | | |
|-------|------|---|---|-----|----|----|-----|-----|----|------|-------|-------|--------|----|----|----|----|----|-----|-------|----|-----|----|-----|-----|
| Year | ERA | W | L | Арр | GS | CG | SHO | СВО | SV | IP | Н | R | ER | BB | SO | 2B | 3B | HR | BF | B/Avg | WP | HBP | BK | SFA | SHA |
| 2023 | 4.36 | 1 | 1 | 19 | 0 | 0 | 0 | 0 | 2 | 33.0 | 31 | 17 | 16 | 20 | 29 | 6 | 0 | 3 | 151 | .252 | 8 | 6 | 0 | 1 | 1 |
| 2024 | | | | | | | | | | | | | | | | | | | | | | | | | |
| TOTAL | 4.36 | 1 | 1 | 19 | 0 | 0 | 0 | 0 | 2 | 33.0 | 31 | 17 | 16 | 20 | 29 | 6 | 0 | 3 | 151 | .252 | 8 | 6 | 0 | 1 | 1 |
| | | | | | | | | | | | | | | | | | | | | | | | | | |



AM TOOK

SO RHP FRESNO, CALIF. BUCHANAN

- ▶ IP (Start): --
- ▶ IP (Relief): --
- Strikeouts: --
- ER Allowed: --Runs Allowed: --
- Walks: --
- ▶ Hits Allowed: --

- ▶ IP (Start): --
- ▶ IP (Relief): 3.2, at Vanderbilt (3/17/23)
- ▶ Strikeouts: 5, vs. Maryland (2/25/23)
- ER Allowed: 4, at Vanderbilt (3/17/23)
- ▶ Runs Allowed: 4, at Vanderbilt (3/17/23)
- ▶ Walks: 4, 2x, MR at Vanderbilt (3/17/23)
- ▶ Hits Allowed: 5, vs. Auburn (5/12/23)

| | | | | | | | | | | TOOK | OIAN'S | S CARE | ER STA | TS | | | | | | | | | | | |
|-------|------|---|---|-----|----|----|-----|-----|----|------|--------|--------|--------|----|----|----|----|----|-----|-------|----|-----|----|-----|-----|
| Year | ERA | W | L | Арр | GS | CG | SHO | CBO | SV | IP | Н | R | ER | BB | SO | 2B | 3B | HR | BF | B/Avg | WP | HBP | BK | SFA | SHA |
| 2023 | 4.75 | 1 | 1 | 20 | 0 | 0 | 0 | 0 | 1 | 30.1 | 25 | 18 | 16 | 28 | 44 | 5 | 0 | 4 | 144 | .219 | 6 | 1 | 1 | 0 | 1 |
| 2024 | | | | | | | | | | | | | | | | | | | | | | | | | |
| TOTAL | 4.75 | 1 | 1 | 20 | 0 | 0 | 0 | 0 | 1 | 30.1 | 25 | 18 | 16 | 28 | 44 | 5 | 0 | 4 | 144 | .219 | 6 | 1 | 1 | 0 | 1 |
| | | | | | | | | | | | | | | | | | | | | | | | | | |



50 TAYLOR RABE

FR RHP GREENVILLE, S.C. GREENVILLE SENIOR **CAREER HIGHS**

- ▶ IP (Start): --
- ▶ IP (Relief): --
- ▶ Strikeouts: --
- ER Allowed: --
- Runs Allowed: --
- Walks: --
- Hits Allowed: --

- ▶ IP (Start): --
- ▶ IP (Relief): --
- ▶ Strikeouts: --
- ▶ ER Allowed: --
- ▶ Runs Allowed: --
- ▶ Walks: --
- ▶ Hits Allowed: --

| | | | | | | | | | RA | BE'S C | AREER | R STATS | | | | | | | | | | |
|------|-------|---|-----|----|----|-----|-----|----|----|--------|-------|---------|----|----|----|------------|----|-------------|-----|----|-----|-----|
| Year | ERA W | L | Арр | GS | CG | SHO | СВО | SV | IP | Н | R | ER | BB | SO | 2B | 3 B | HR | BF B/Avg WP | HBP | BK | SFA | SHA |



2024

51 HUDSON CALHOUN

FR RHP TUPELO, MISS. McCALLIE

SEASON HIGHS


- ▶ IP (Start): --
- ▶ IP (Relief): --
- ▶ Strikeouts: --
- ER Allowed: --
- Runs Allowed: --
- Walks: --
- Hits Allowed: -

CAREER HIGHS

- ▶ IP (Start): --
- ▶ IP (Relief): --
- ▶ Strikeouts: --
- ▶ ER Allowed: --
- ▶ Runs Allowed: --
- Walks: --
- ▶ Hits Allowed: --

CALHOUN'S CAREER STATS

CG SHO CBO SV ER BB SO 2B 3B HR BF B/Avg WP HBP BK SFA SHA Year App GS 2024



52 HUDSON MATTOX

FR | RHP/UT | GRENADA, MISS. | KIRK ACADEMY

SEASON HIGHS

- ▶ IP (Start): --
- ▶ IP (Relief): --
- ▶ Strikeouts: --
- ► ER Allowed: -
 ► Runs Allowed: --
- ▶ Walks: --
- ▶ Hits Allowed: --

CAREER HIGHS

CAREER HIGHS

- ▶ IP (Start): --
- ▶ IP (Relief): --
- ▶ Strikeouts: --
- ▶ ER Allowed: --
- ▶ Runs Allowed: --
- Walks: --
- ▶ Hits Allowed: --

MATTOX'S CAREER STATS

Year ERA W L App GS CG SHO CBO SV IP H R ER BB SO 2B 3B HR BF B/Avg WP HBP BK SFA SHA

2024



54 AUSTIN SIMMONS FR LHP PINECREST, FLA. PAHOKEE

SEASON HIGHS

- ▶ IP (Start): --
- ▶ IP (Relief): --
- ▶ Strikeouts: --
- ▶ ER Allowed: --
- Runs Allowed: --
- Walks: --
- ▶ Hits Allowed: --

▶ IP (Start): --

- ▶ IP (Relief): --
- ▶ Strikeouts: --
- ▶ ER Allowed: --
- ▶ Runs Allowed: --
- ▶ Walks: --
- ▶ Hits Allowed: --

Year ERA W L App GS CG SHO CBO SV IP H R ER BB SO 2B 3B HR BF B/Avg WP HBP BK SFA SHA

2024

| | | | GAME-B | Y-GAME STAR | TERS BY POSIT | TON | | | | |
|----------|---|----|--------|-------------|---------------|-----|----|----|----|---|
| Opponent | С | 1B | 2B | 3B | SS | LF | CF | RF | DH | Р |

Feb. 16 - Hawaii Feb. 17 - Hawaii Feb. 17 - Hawaii

Feb. 18 - Hawaii

| | | | GAME-BY-0 | AME STARTE | RS BY BATTING | ORDER | | | | |
|----------|---|---|-----------|------------|---------------|-------|---|---|---|--|
| Opponent | 1 | 2 | 3 | 4 | 5 | 6 | 7 | 8 | 9 | |

Feb. 16 - Hawaii Feb. 17 - Hawaii Feb. 17 - Hawaii Feb. 18 - Hawaii

SEASON STATISTICS



2023 Ole Miss Baseball Overall Statistics for Ole Miss (as of Jan 09, 2024) (All games Sorted by Batting avg)



Record: 25-29 Home: 17-15 Away: 6-13 Neutral: 2-1 SEC: 6-24

| Player | avg | gp-gs | ab | r | h | 2b | 3b | hr | rbi | tb | slg% | bb | hp | so | gdp | ob% | sf | sh | sb-att | ро | а | <u>e</u> | fld% |
|---------------------|------|-------|------|-----|-----|-----|-----|----|-----|-----|------|-----|----|-----|-----|------|----|----|--------|------|-----|----------|-------|
| 12 Kemp Alderman | .376 | 54-54 | 213 | 44 | 80 | 14 | 0 1 | 19 | 61 | 151 | .709 | 26 | 1 | 41 | 3 | .440 | 3 | 0 | 5-6 | 104 | 4 | 0 | 1.000 |
| 7 Jacob Gonzalez | .327 | 54-54 | 202 | 46 | 66 | 18 | 0 1 | 10 | 51 | 114 | .564 | 35 | 9 | 28 | 3 | .435 | 7 | 0 | 0-2 | 61 | 104 | 5 | .971 |
| 2 Calvin Harris | .321 | 54-54 | 209 | 52 | 67 | 14 | 2 1 | 12 | 46 | 121 | .579 | 29 | 1 | 40 | 5 | .398 | 5 | 0 | 2-2 | 467 | 28 | 3 | .994 |
| 35 Will Furniss | .298 | 48-38 | 131 | 18 | 39 | 4 | 0 | 3 | 15 | 52 | .397 | 13 | 2 | 33 | 4 | .367 | 1 | 0 | 1-1 | 35 | 1 | 2 | .947 |
| 20 Anthony Calarco | .274 | 48-48 | 168 | 26 | 46 | 10 | 0 | 5 | 31 | 71 | .423 | 24 | 5 | 42 | 4 | .379 | 1 | 0 | 0-0 | 282 | 24 | 2 | .994 |
| 10 Ethan Groff | .272 | 53-53 | 206 | 47 | 56 | 12 | 1 | 6 | 42 | 88 | .427 | 29 | 9 | 36 | 4 | .379 | 4 | 0 | 16-19 | 134 | 1 | 1 | .993 |
| 1 Peyton Chatagnier | .261 | 51-51 | 176 | 32 | 46 | 7 | 1 1 | 10 | 26 | 85 | .483 | 22 | 1 | 41 | 2 | .343 | 2 | 0 | 2-4 | 84 | 108 | 8 | .960 |
| 9 Ethan Lege | .243 | 51-49 | 181 | 30 | 44 | 10 | 1 | 3 | 20 | 65 | .359 | 12 | 14 | 16 | 4 | .332 | 4 | 0 | 3-4 | 35 | 76 | 9 | .925 |
| 4 TJ McCants | .232 | 47-38 | 142 | 27 | 33 | 3 | 2 | 9 | 27 | 67 | .472 | 14 | 2 | 46 | 3 | .308 | 1 | 0 | 10-10 | 97 | 0 | 1 | .990 |
| | | | • | | | | | | | | | | | | | | | | | | | | |
| 14 Tim Simay | .667 | 4-0 | 3 | 2 | 2 | 0 | 0 | 0 | 0 | 2 | .667 | 0 | 0 | 1 | 0 | .667 | 0 | 0 | 0-0 | 1 | 0 | 0 | 1.000 |
| 40 Garrett Wood | .333 | 20-3 | 15 | 7 | 5 | 0 | 0 | 0 | 5 | 5 | .333 | 3 | 0 | 5 | 0 | .444 | 0 | 0 | 0-0 | 11 | 5 | 0 | 1.000 |
| 16 Will Plattner | .300 | 7-2 | 10 | 4 | 3 | 1 | 0 | 0 | 0 | 4 | .400 | 2 | 0 | 4 | 1 | .417 | 0 | 1 | 0-0 | 29 | 0 | 0 | 1.000 |
| 17 John Kramer | .265 | 24-14 | 49 | 8 | 13 | 2 | 0 | 2 | 8 | 21 | .429 | 12 | 1 | 9 | 0 | .419 | 0 | 0 | 0-0 | 8 | 2 | 0 | 1.000 |
| 8 Bo Gatlin | .250 | 8-3 | 12 | 4 | 3 | 2 | 0 | 0 | 2 | 5 | .417 | 0 | 3 | 3 | 1 | .400 | 0 | 0 | 0-0 | 0 | 0 | 0 | .000 |
| 6 Reagan Burford | .180 | 32-14 | 50 | 10 | 9 | 3 | 0 | 1 | 7 | 15 | .300 | 6 | 1 | 20 | 1 | .276 | 1 | 1 | 2-3 | 3 | 8 | 0 | 1.000 |
| 27 Judd Utermark | .135 | 17-9 | 37 | 8 | 5 | 0 | 0 | 2 | 6 | 11 | .297 | 1 | 1 | 17 | 1 | .179 | 0 | 0 | 1-1 | 4 | 0 | 0 | 1.000 |
| 90 Tywone Malone | .100 | 6-2 | 10 | 3 | 1 | 0 | 0 | 1 | 1 | 4 | .400 | 2 | 0 | 6 | 0 | .250 | 0 | 0 | 0-0 | 0 | 0 | 0 | .000 |
| 37 Mason Morris | .000 | 1-0 | 1 | 0 | 0 | 0 | 0 | 0 | 0 | 0 | .000 | 0 | 0 | 0 | 0 | .000 | 0 | 0 | 0-0 | 1 | 1 | 0 | 1.000 |
| 34 Riley Maddox | .000 | 3-0 | 0 | 2 | 0 | 0 | 0 | 0 | 0 | 0 | .000 | 0 | 0 | 0 | 0 | .000 | 0 | 0 | 0-0 | 0 | 0 | 0 | .000 |
| Totals | .285 | 54 | 1815 | 370 | 518 | 100 | 7 | 83 | 348 | 881 | .485 | 230 | 50 | 388 | 36 | .376 | 29 | 2 | 42-52 | 1379 | 406 | 38 | .979 |
| Opponents | .272 | 54 | 1822 | 362 | 495 | 81 | 8 | 98 | 338 | 886 | .486 | 266 | 59 | 522 | 25 | .379 | 17 | 9 | 61-72 | 1364 | 442 | 44 | .976 |

LOB - Team (392), Opp (432). DPs turned - Team (30), Opp (43).

(All games Sorted by Earned run avg)

| Player | era | w-l | app gs | сg | sho | sv | ip | h | r | er | bb | so | 2b | 3b | hr | b/avg | wp | hp | bk s | sfa s | ha |
|---------------------|-------|-------|--------|----|-----|----|-------|-----|-----|-----|-----|-----|-----|----|----|-------|----|----|------|-------|----|
| 39 Jack Dougherty | 6.27 | 3-4 | 15 9 | 0 | 0/1 | 2 | 60.1 | 63 | 45 | 42 | 22 | 65 | 12 | 0 | 15 | .261 | 2 | 5 | 0 | 1 | 1 |
| 33 Xavier Rivas | 6.35 | 5-5 | 14 14 | 0 | 0/0 | 0 | 68.0 | 65 | 51 | 48 | 40 | 89 | 11 | 1 | 15 | .248 | 6 | 9 | 0 | 4 | 1 |
| 21 JT Quinn | 6.83 | 3-4 | 17 12 | 0 | 0/0 | 0 | 55.1 | 62 | 53 | 42 | 36 | 63 | 7 | 2 | 10 | .281 | 6 | 8 | 0 | 2 | 0 |
| 19 Matt Parenteau | 0.00 | 0-0 | 4 0 | 0 | 0/0 | 0 | 3.0 | 4 | 0 | 0 | 5 | 5 | 0 | 0 | 0 | .308 | 0 | 0 | 0 | 0 | 0 |
| 12 Kemp Alderman | 0.00 | 0-0 | 2 0 | 0 | 0/0 | 0 | 1.2 | 1 | 0 | 0 | 2 | 4 | 0 | 0 | 0 | .167 | 0 | 1 | 0 | 0 | 0 |
| 46 Brayden Jones | 4.36 | 1-1 | 19 0 | 0 | 0/0 | 2 | 33.0 | 31 | 17 | 16 | 20 | 29 | 6 | 0 | 3 | .252 | 8 | 6 | 0 | 1 | 1 |
| 18 Mitch Murrell | 4.64 | 2-2 | 22 0 | 0 | 0/0 | 1 | 33.0 | 28 | 21 | 17 | 15 | 39 | 5 | 0 | 8 | .222 | 6 | 3 | 0 | 2 | 1 |
| 44 Cole Tolbert | 4.72 | 1-0 | 10 0 | 0 | 0/0 | 0 | 13.1 | 19 | 8 | 7 | 6 | 18 | 0 | 0 | 3 | .317 | 0 | 3 | 0 | 0 | 0 |
| 47 Sam Tookoian | 4.75 | 1-1 | 20 0 | 0 | 0/1 | 1 | 30.1 | 25 | 18 | 16 | 28 | 44 | 5 | 0 | 4 | .219 | 6 | 1 | 1 | 0 | 1 |
| 45 Mason Nichols | 5.45 | 4-3 | 23 0 | 0 | 0/0 | 4 | 38.0 | 35 | 25 | 23 | 16 | 45 | 2 | 1 | 12 | .236 | 2 | 5 | 0 | 1 | 1 |
| 37 Mason Morris | 5.87 | 0-0 | 9 0 | 0 | 0/0 | 0 | 7.2 | 11 | 5 | 5 | 7 | 8 | 3 | 0 | 1 | .344 | 2 | 2 | 0 | 1 | 0 |
| 25 Grayson Saunier | 6.85 | 2-4 | 12 12 | 0 | 0/1 | 0 | 46.0 | 53 | 38 | 35 | 27 | 52 | 11 | 1 | 13 | .290 | 2 | 9 | 0 | 1 | 1 |
| 43 Cole Ketchum | 7.11 | 0-1 | 15 0 | 0 | 0/0 | 0 | 19.0 | 28 | 15 | 15 | 9 | 13 | 6 | 1 | 4 | .359 | 2 | 1 | 0 | 1 | 0 |
| 13 Jordan Vera | 8.59 | 2-1 | 13 5 | 0 | 0/0 | 0 | 29.1 | 37 | 31 | 28 | 15 | 22 | 7 | 1 | 4 | .308 | 6 | 5 | 1 | 1 | 2 |
| 24 Jackson Kimbrell | 8.64 | 0-2 | 12 0 | 0 | 0/1 | 0 | 8.1 | 11 | 9 | 8 | 6 | 7 | 3 | 0 | 2 | .333 | 1 | 0 | 0 | 2 | 0 |
| 22 Tommy Henninger | 10.38 | 0-0 | 4 0 | 0 | 0/0 | 0 | 4.1 | 5 | 5 | 5 | 2 | 4 | 2 | 0 | 0 | .278 | 0 | 0 | 0 | 0 | 0 |
| 26 Hunter Elliott | 10.50 | 1-1 | 2 2 | 0 | 0/0 | 0 | 6.0 | 5 | 7 | 7 | 6 | 12 | 0 | 0 | 2 | .217 | 0 | 0 | 0 | 0 | 0 |
| 34 Riley Maddox | 39.00 | 0-0 | 5 0 | 0 | 0/0 | 0 | 3.0 | 12 | 14 | 13 | 4 | 3 | 1 | 1 | 2 | .571 | 1 | 1 | 0 | 0 | 0 |
| Totals | 6.40 | 25-29 | 54 54 | 0 | 1/1 | 10 | 459.2 | 495 | 362 | 327 | 266 | 522 | 81 | 8 | 98 | .272 | 50 | 59 | 2 | 17 | 9 |
| Opponents | 6.73 | 29-25 | 54 54 | 1 | 1/0 | 11 | 454.2 | 518 | 370 | 340 | 230 | 388 | 100 | 7 | 83 | .285 | 48 | 50 | 4 | 29 | 2 |

PB - Team (6), C. Harris 6, Opp (11). Pickoffs - Team (6), J. Quinn 2, X. Rivas 2, J. Vera 1, S. Tookoian 1, Opp (5).



SEASON STATISTICS - SEC ONLY



2023 Ole Miss Baseball Conference statistics for Ole Miss (as of Jan 09, 2024) (SEC games only Sorted by Batting avg)



Record: 6-24 Home: 3-12 Away: 3-12 SEC: 6-24

| Player | avg | gp-gs | ab | r | h | 2b | 3b | hr | rbi | tb | slg% | bb | hp | so | gdp | ob% | sf | sh | sb-att | ро | а | e | fld% |
|---------------------|------|-------|------|-----|-----|----|----|----|-----|-----|------|-----|----|-----|-----|------|----|----|--------|-----|-----|----|-------|
| 12 Kemp Alderman | .352 | 30-30 | 122 | 18 | 43 | 9 | 0 | 8 | 23 | 76 | .623 | 10 | 0 | 27 | 3 | .402 | 0 | 0 | 2-3 | 45 | 0 | 0 | 1.000 |
| 7 Jacob Gonzalez | .325 | 30-30 | 114 | 21 | 37 | 11 | 0 | 7 | 27 | 69 | .605 | 13 | 4 | 17 | 2 | .397 | 5 | 0 | 0-0 | 36 | 66 | 5 | .953 |
| 35 Will Furniss | .315 | 27-21 | 73 | 10 | 23 | 2 | 0 | 1 | 9 | 28 | .384 | 9 | 1 | 18 | 1 | .398 | 0 | 0 | 1-1 | 19 | 0 | 2 | .905 |
| 2 Calvin Harris | .274 | 30-30 | 113 | 23 | 31 | 5 | 1 | 7 | 20 | 59 | .522 | 16 | 1 | 29 | 3 | .364 | 2 | 0 | 2-2 | 275 | 15 | 1 | .997 |
| 9 Ethan Lege | .245 | 29-27 | 102 | 14 | 25 | 8 | 0 | 2 | 9 | 39 | .382 | 6 | 6 | 8 | 4 | .325 | 0 | 0 | 2-2 | 20 | 41 | 4 | .938 |
| 10 Ethan Groff | .214 | 29-29 | 117 | 14 | 25 | 4 | 0 | 1 | 10 | 32 | .274 | 7 | 3 | 23 | 1 | .269 | 3 | 0 | 4-6 | 77 | 1 | 1 | .987 |
| 20 Anthony Calarco | .213 | 26-26 | 89 | 10 | 19 | 6 | 0 | 2 | 10 | 31 | .348 | 13 | 3 | 26 | 2 | .330 | 1 | 0 | 0-0 | 157 | 17 | 1 | .994 |
| 1 Peyton Chatagnier | .188 | 29-29 | 96 | 13 | 18 | 3 | 0 | 4 | 9 | 33 | .344 | 13 | 0 | 24 | 1 | .284 | 0 | 0 | 1-1 | 48 | 59 | 8 | .930 |
| 4 TJ McCants | .154 | 26-22 | 78 | 11 | 12 | 0 | 1 | 1 | 10 | 17 | .218 | 8 | 2 | 27 | 2 | .250 | 0 | 0 | 8-8 | 61 | 0 | 1 | .984 |
| | ı | | ı | | | | | | | | | | | | | | | | | ı | | | |
| 40 Garrett Wood | .500 | 8-1 | 6 | 2 | 3 | 0 | 0 | 0 | 0 | 3 | .500 | 1 | 0 | 2 | 0 | .571 | 0 | 0 | 0-0 | 2 | 2 | 0 | 1.000 |
| 8 Bo Gatlin | .300 | 6-3 | 10 | 4 | 3 | 2 | 0 | 0 | 2 | 5 | .500 | 0 | 3 | 2 | 1 | .462 | 0 | 0 | 0-0 | 0 | 0 | 0 | .000 |
| 17 John Kramer | .267 | 13-9 | 30 | 4 | 8 | 1 | 0 | 1 | 3 | 12 | .400 | 7 | 1 | 4 | 0 | .421 | 0 | 0 | 0-0 | 4 | 2 | 0 | 1.000 |
| 6 Reagan Burford | .194 | 19-10 | 36 | 4 | 7 | 3 | 0 | 1 | 6 | 13 | .361 | 1 | 1 | 14 | 1 | .231 | 1 | 0 | 1-1 | 2 | 6 | 0 | 1.000 |
| 27 Judd Utermark | .067 | 9-3 | 15 | 3 | 1 | 0 | 0 | 1 | 2 | 4 | .267 | 0 | 0 | 8 | 1 | .067 | 0 | 0 | 0-0 | 0 | 0 | 0 | .000 |
| 16 Will Plattner | .000 | 3-0 | 3 | 0 | 0 | 0 | 0 | 0 | 0 | 0 | .000 | 0 | 0 | 1 | 1 | .000 | 0 | 0 | 0-0 | 0 | 0 | 0 | .000 |
| Totals | .254 | 30 | 1004 | 151 | 255 | 54 | 2 | 36 | 140 | 421 | .419 | 104 | 25 | 230 | 23 | .335 | 12 | 0 | 21-24 | 761 | 229 | 28 | .972 |
| Opponents | .299 | 30 | 1040 | 246 | 311 | 42 | 6 | 71 | 230 | 578 | .556 | 160 | 33 | 280 | 16 | .405 | 12 | 5 | 37-44 | 784 | 245 | 23 | .978 |

LOB - Team (210), Opp (243). DPs turned - Team (20), Opp (27).

(SEC games only Sorted by Earned run avg)

| Player | era | w-l | app gs | cg | sho | sv | ip | h | r | er | bb | so | 2b | 3b | hr | b/avg | wp | hp | bk s | sfa s | <u>ha</u> |
|---------------------|-------|------|--------|-----|-----|----|-------|-----|-----|-----|-----|-----|----|----|----|-------|----|----|------|-------|-----------|
| 33 Xavier Rivas | 6.70 | 1-5 | 10 10 | 0 | 0/0 | 0 | 49.2 | 48 | 40 | 37 | 29 | 66 | 9 | 1 | 10 | .249 | 5 | 8 | 0 | 4 | 0 |
| 39 Jack Dougherty | 6.80 | 1-3 | 11 6 | 0 | 0/0 | 1 | 42.1 | 48 | 35 | 32 | 16 | 44 | 8 | 0 | 14 | .276 | 2 | 4 | 0 | 0 | 1 |
| 21 JT Quinn | 8.35 | 0-4 | 10 8 | 0 | 0/0 | 0 | 36.2 | 49 | 44 | 34 | 24 | 43 | 3 | 2 | 10 | .322 | 3 | 7 | 0 | 2 | 0 |
| | i | | | | | | | | | | | | | | | | | | | | |
| 46 Brayden Jones | 4.74 | 1-1 | 8 0 | 0 | 0/0 | 0 | 19.0 | 18 | 10 | 10 | 11 | 19 | 4 | 0 | 2 | .247 | 4 | 2 | 0 | 0 | 1 |
| 37 Mason Morris | 5.40 | 0-0 | 4 0 | 0 | 0/0 | 0 | 3.1 | 4 | 2 | 2 | 5 | 5 | 1 | 0 | 0 | .286 | 2 | 0 | 0 | 0 | 0 |
| 18 Mitch Murrell | 5.49 | 1-2 | 11 0 | 0 | 0/0 | 0 | 19.2 | 15 | 16 | 12 | 11 | 21 | 1 | 0 | 7 | .205 | 2 | 3 | 0 | 1 | 1 |
| 13 Jordan Vera | 6.43 | 0-0 | 3 0 | 0 | 0/0 | 0 | 7.0 | 9 | 7 | 5 | 4 | 5 | 2 | 1 | 0 | .346 | 1 | 2 | 0 | 1 | 1 |
| 45 Mason Nichols | 7.36 | 2-2 | 14 0 | 0 | 0/0 | 1 | 22.0 | 25 | 19 | 18 | 13 | 23 | 2 | 1 | 8 | .278 | 1 | 2 | 0 | 1 | 0 |
| 44 Cole Tolbert | 7.88 | 0-0 | 6 0 | 0 | 0/0 | 0 | 8.0 | 16 | 8 | 7 | 4 | 9 | 0 | 0 | 3 | .390 | 0 | 1 | 0 | 0 | 0 |
| 25 Grayson Saunier | 7.91 | 0-3 | 5 5 | 0 | 0/0 | 0 | 19.1 | 29 | 19 | 17 | 8 | 20 | 6 | 0 | 7 | .349 | 1 | 3 | 0 | 0 | 0 |
| 47 Sam Tookoian | 7.94 | 0-1 | 8 0 | 0 | 0/0 | 0 | 11.1 | 17 | 11 | 10 | 16 | 14 | 2 | 0 | 2 | .354 | 4 | 0 | 1 | 0 | 1 |
| 24 Jackson Kimbrell | 8.31 | 0-1 | 7 0 | 0 | 0/0 | 0 | 4.1 | 4 | 5 | 4 | 3 | 2 | 1 | 0 | 2 | .250 | 0 | 0 | 0 | 2 | 0 |
| 43 Cole Ketchum | 14.14 | 0-1 | 7 0 | 0 | 0/0 | 0 | 7.0 | 15 | 11 | 11 | 7 | 3 | 2 | 0 | 3 | .484 | 2 | 0 | 0 | 1 | 0 |
| 34 Riley Maddox | 39.00 | 0-0 | 5 0 | 0 | 0/0 | 0 | 3.0 | 12 | 14 | 13 | 4 | 3 | 1 | 1 | 2 | .571 | 1 | 1 | 0 | 0 | 0 |
| 26 Hunter Elliott | 45.00 | 0-1 | 1 1 | . 0 | 0/0 | 0 | 1.0 | 2 | 5 | 5 | 5 | 3 | 0 | 0 | 1 | .400 | 0 | 0 | 0 | 0 | 0 |
| Totals | 7.70 | 6-24 | 30 30 | 0 | 0/0 | 2 | 253.2 | 311 | 246 | 217 | 160 | 280 | 42 | 6 | 71 | .299 | 28 | 33 | 1 | 12 | 5 |
| Opponents | 4.86 | 24-6 | 30 30 | 1 | 1/0 | 8 | 261.1 | 255 | 151 | 141 | 104 | 230 | 54 | 2 | 36 | .254 | 20 | 25 | 1 | 12 | 0 |

PB - Team (5), C. Harris 5, Opp (3). Pickoffs - Team (5), J. Quinn 2, X. Rivas 1, J. Vera 1, S. Tookoian 1, Opp (2).



Time Date Opponent Inns Overall SEC Pitcher of record Attend Score Feb 17, 2023 **DELAWARE** 11-2 1-0-0 0-0-0 H. Elliott (W 1-0) 11242 W 9 2:43 **DELAWARE** 10-0 2-0-0 0-0-0 G. Saunier (W 1-0) Feb 18, 2023 W 8 10512 2:45 Feb 19, 2023 **DELAWARE** 14-4 7 3-0-0 0-0-0 X. Rivas (W 1-0) 9983 2:41 W Feb 21, 2023 ARKANSAS STATE w 11 - 34-0-0 0-0-0 J. Quinn (W 1-0) 9799 3:08 2-9 9 0-0-0 J. Dougherty (L 0-1) 9993 Feb 24, 2023 **#13 MARYLAND** 4-1-0 3:03 Feb 25, 2023 #13 MARYLAND 12-6 9 0-0-0 J. Quinn (W 2-0) 10778 5-1-0 3:43 W Feb 26, 2023 18-8 7 0-0-0 X. Rivas (W 2-0) #13 MARYLAND W 6-1-0 10115 3:06 Feb 28, 2023 LOUISIANA TECH L 5-6 9 6-2-0 0-0-0 J. Kimbrell (L 0-1) 10098 2:55 Mar 01, 2023 4-3 7-2-0 0-0-0 LOUISIANA TECH 6 S. Tookoian (W 1-0) 9329 2:28 W Mar 03, 2023 vs #18 Maryland 5-1 8-2-0 0-0-0 J. Dougherty (W 1-1) 550 2:46 W Mar 04, 2023 9-7 9 0-0-0 3888 at Minnesota W 9-2-0 M. Murrell (W 1-0) 3:03 Mar 05, 2023 vs Nebraska 14-5 9 10-2-0 0-0-0 X. Rivas (W 3-0) 2035 3:01 W Mar 07, 2023 #22 SOUTHERN MISS 9 11-2-0 0-0-0 J. Quinn (W 3-0) 10551 W 11-5 3:00 Mar 10, 2023 15-7 12-2-0 0-0-0 **PURDUE** W 9 J. Dougherty (W 2-1) 10337 3:08 Mar 11, 2023 **PURDUE** 7-6 13-2-0 0-0-0 M. Nichols (W 1-0) 9991 (10)3:17 W Mar 12, 2023 0-0-0 X. Rivas (W 4-0) **PURDUE** 6-1 14-2-0 9377 3:24 W at Jacksonville State 9 Mar 14, 2023 6-10 14-3-0 0-0-0 J. Vera (L 0-1) 1322 2:52 8 * Mar 16, 2023 at #6 Vanderbilt 2-12 14-4-0 0-1-0 J. Dougherty (L 2-2) 3802 2:40 L 9 14-5-0 0-2-0 G. Saunier (L 1-1) * Mar 17, 2023 at #6 Vanderbilt 0-8 3802 2:24 * Mar 18, 2023 at #6 Vanderbilt 2-7 9 14-6-0 0-3-0 X. Rivas (L 4-1) 3802 2:20 J. Vera (W 1-1) 9330 7 15-6-0 Mar 21, 2023 ARKANSAS PINE BLUFF 11-1 0-3-0 2:10 W * Mar 25, 2023 #3 FLORIDA-1 7-9 15-7-0 0 - 4 - 0M. Nichols (L 1-1) 11560 3:23 L 9 * Mar 25, 2023 #3 FLORIDA-2 8-12 15-8-0 0-5-0 G. Saunier (L 1-2) 10392 2:43 * Mar 26, 2023 #3 FLORIDA 4-7 9 15-9-0 0-6-0 X. Rivas (L 4-2) 9823 2:56 ı * Mar 31, 2023 6-8 9 15-10-0 0-7-0 at Texas A&M L M. Murrell (L 1-1) 6118 2:43 1-7-0 * Apr 01, 2023 at Texas A&M W 14-7 9 16-10-0 B. Jones (W 1-0) 6096 3:32 * Apr 02, 2023 4-5 9 1-8-0 at Texas A&M 16-11-0 M. Nichols (L 1-2) 5869 2:48 L Apr 04, 2023 7-2 1-8-0 at Memphis 17-11-0 G. Saunier (W 2-2) 1383 2:42 W * Apr 07, 2023 #5 ARKANSAS-1 2-11 9 17-12-0 1-9-0 J. Dougherty (L 2-3) 9578 2:53 X. Rivas (W 5-2) * Apr 07, 2023 7-4 9 2-9-0 9958 #5 ARKANSAS-2 2:46 W 18-12-0 *Apr 08, 2023 4-6 9 #5 ARKANSAS 18-13-0 2-10-0 J. Kimbrell (L 0-2) 10403 2:36 L Apr 11, 2023 **MEMPHIS** L 9-11 9 18-14-0 2-10-0 M. Nichols (L 1-3) 9559 3:06 9443 Apr 12, 2023 ALCORN STATE 13-4 9 19-14-0 2-10-0 J. Vera (W 2-1) 2:30 W * Apr 14, 2023 at Mississippi State 3-2 20-14-0 3-10-0 M. Murrell (W 2-1) 14739 2:33 W * Apr 15, 2023 at Mississippi State 7-8 9 20-15-0 3-11-0 S. Tookoian (L 1-1) 16423 2:51 C. Ketchum (L 0-1) * Apr 16, 2023 3-5 9 3-12-0 12824 2:30 at Mississippi State 20-16-0 Apr 18, 2023 at Arkansas State W 6-3 9 21-16-0 3-12-0 M. Nichols (W 2-3) 1023 3:25 * Apr 21, 2023 #1 LSU 3-7 9 21-17-0 3-13-0 X. Rivas (L 5-3) 10683 2:50 *Apr 22, 2023 4-8 21-18-0 3-14-0 #1 LSU 9 H. Elliott (L 1-1) 11661 2:52 L * Apr 23, 2023 #1 LSU 6-7 21-19-0 3-15-0 M. Murrell (L 2-2) 10557 3:06 L Apr 25, 2023 vs Mississippi State 1-2 9 21-20-0 3-15-0 G. Saunier (L 2-3) 6601 2:46 7-3 9 * Apr 28, 2023 **GEORGIA** w 22-20-0 4 - 15 - 0M. Nichols (W 3-3) 9788 2:56 3-7 9 *Apr 29, 2023 **GEORGIA** 22-21-0 4-16-0 J. Quinn (L 3-1) 9798 2:50 L * Apr 30, 2023 **GEORGIA** W 8-7 9 23-21-0 5-16-0 J. Dougherty (W 3-3) 9532 3:09 May 02, 2023 12-10 9 24-21-0 10514 LITTLE ROCK 5-16-0 C. Tolbert (W 1-0) 3:05 W * May 04, 2023 at Missouri 9-11 24-22-0 5-17-0 J. Dougherty (L 3-4) 1309 2:55 L * May 05, 2023 3-13 7 24-23-0 5-18-0 J. Quinn (L 3-2) 1484 at Missouri 2:16 * May 06, 2023 20-14 25-23-0 6-18-0 M. Nichols (W 4-4) at Missouri W 9 2077 3:36 X. Rivas (L 5-4) * May 12, 2023 #23 AUBURN-1 4-16 8 25-24-0 6-19-0 9280 3:25 L * May 12, 2023 #23 AUBURN-2 2-8 9 25-25-0 6-20-0 J. Quinn (L 3-3) 9357 2:58 3:12 * May 13, 2023 #23 AUBURN 5-13 9 25-26-0 6-21-0 G. Saunier (L 2-4) 9726 L * May 18, 2023 at Alabama 1-4 9 25-27-0 6-22-0 X. Rivas (L 5-5) 2904 2:24 L * May 19, 2023 at Alabama-1 2-12 7 25-28-0 6-23-0 J. Quinn (L 3-4) 2:40 * May 19, 2023 1-5 9 25-29-0 6-24-0 3694 2:08

() extra inning game

at Alabama-2

B. Jones (L 1-1)

TEAM GAME-BY-GAME STATISTICS

2023 Ole Miss Baseball Team Game-by-Game for Ole Miss (as of May 20, 2023) Batting (All games)

| Date | Opponent | ab | r | h | rbi | 2b | 3b | hr | tb | bb | ibb | sb | cs | hbp | sac | sf | gdp | k | ро | а | е | lob | avg |
|---------|-----------------------|------|-----|-----|-----|-----|----|----|-----|-----|-----|----|-----|-----|-----|---------------|-----|----|------|-----|----|-----|------|
| Feb 17 | DELAWARE | 34 | 11 | 13 | 11 | 3 | 0 | 4 | 28 | 6 | 0 | 3 | 1 | 0 | 0 | 1 | 0 | 5 | 27 | 5 | 0 | 6 | .382 |
| Feb 18 | DELAWARE | 32 | 10 | 11 | 10 | 1 | Ŏ | 1 | 15 | 8 | Õ | 3 | Ö | ĭ | Õ | 1 | 2 | 2 | 24 | 3 | Õ | 10 | .364 |
| Feb 19 | DELAWARE | 31 | 14 | 14 | 13 | 2 | 1 | 3 | 27 | 5 | Õ | 0 | Õ | 1 | Õ | 2 | 0 | 1 | 21 | 6 | Õ | 7 | .392 |
| Feb 21 | ARKANSAS STATE | 34 | 11 | 12 | 10 | 5 | Ö | 3 | 26 | 3 | Ŏ | 3 | 2 | 3 | Ŏ | 0 | 1 | 9 | 27 | 9 | Õ | 5 | .382 |
| Feb 24 | MARYLAND | 33 | 2 | 6 | 1 | 1 | Õ | Õ | 7 | Õ | Õ | Õ | 0 | Õ | Õ | Õ | Ò | 12 | 27 | 7 | 1 | 4 | .341 |
| Feb 25 | MARYLAND | 39 | 12 | 14 | 12 | 2 | Õ | 1 | 19 | 8 | 0 | Õ | Ö | 1 | 0 | 0 | Õ | 7 | 27 | Ó | 1 | 12 | .345 |
| Feb 26 | MARYLAND | 30 | 18 | 14 | 18 | 2 | Õ | 6 | 34 | 7 | Ô | Õ | Õ | 2 | Ô | 0 | 1 | 8 | 21 | 6 | 1 | 3 | .361 |
| Feb 28 | LOUISIANA TECH | 37 | 5 | 13 | 5 | 1 | 1 | 0 | 16 | 7 | 0 | 1 | 0 | 1 | 0 | 0 | 2 | 12 | 27 | 8 | Ó | 13 | .359 |
| Mar 01 | LOUISIANA TECH | 23 | 4 | 6 | 4 | ò | ò | 2 | 12 | 6 | Õ | ò | ŏ | Ö | Õ | Õ | 1 | 5 | 18 | 4 | ŏ | 7 | .352 |
| Mar 03 | vs Maryland | 35 | 5 | 9 | 5 | 2 | 0 | 2 | 17 | 2 | 0 | 0 | 1 | 0 | 1 | 0 | Ó | 3 | 27 | 8 | 0 | 6 | .341 |
| Mar 04 | at Minnesota | 37 | 9 | 16 | 9 | 3 | Õ | 1 | 22 | 7 | 1 | 1 | 1 | 1 | Ó | 2 | 2 | 5 | 27 | 8 | 0 | 11 | .351 |
| Mar 05 | vs Nebraska | 38 | 14 | 14 | 13 | 2 | 2 | 0 | 20 | 8 | 1 | 2 | 0 | 4 | 0 | 0 | 0 | 6 | 27 | 11 | 0 | 12 | .352 |
| Mar 07 | SOUTHERN MISS | 34 | 11 | 12 | 10 | 1 | ō | 3 | 22 | 4 | Ó | 0 | 0 | 3 | Ö | 1 | Ö | 6 | 27 | 9 | 2 | 7 | .352 |
| Mar 10 | PURDUE | 38 | 15 | 14 | 15 | 1 | 0 | 3 | 24 | 6 | 0 | 2 | 0 | 1 | 0 | 1 | 0 | 11 | 27 | 8 | 0 | 7 | .354 |
| Mar 11 | PURDUE | 36 | 7 | 9 | 7 | Ó | 0 | 4 | 21 | 4 | 1 | 0 | 0 | Ó | 0 | 0 | 0 | 4 | 30 | 8 | 2 | 6 | .346 |
| Mar 12 | PURDUE | 29 | 6 | 8 | 6 | 1 | 0 | 0 | 9 | 8 | 1 | 1 | 1 | 1 | 0 | 1 | 1 | 2 | 27 | 7 | 1 | 9 | .343 |
| | at Jacksonville State | 35 | 6 | 9 | 6 | 1 | 0 | 0 | 13 | 2 | 0 | 1 | 0 | 1 | 0 | 2 | Ó | 14 | 24 | 9 | | 7 | .337 |
| Mar 14 | | 28 | 2 | 7 | 2 | 4 | 0 | 0 | 8 | | 0 | 1 | 0 | 1 | 0 | 1 | 2 | 6 | 23 | 7 | 0 | 5 | |
| *Mar 16 | at Vanderbilt | | | • | | • | - | - | | 1 | • | 1 | - | | • | | | | | | | | .333 |
| *Mar 17 | at Vanderbilt | 29 | 0 | 2 | 0 | 0 | 0 | 0 | 2 | 1 | 0 | 0 | 0 | 0 | 0 | 0 | 0 | 11 | 24 | 5 | 0 | 3 | .321 |
| *Mar 18 | at Vanderbilt | 30 | 2 | | 2 | • | 0 | 2 | 11 | 2 | 0 | | 0 | 0 | 0 | 0 | - | 6 | 24 | 5 | 0 | 3 | .313 |
| Mar 21 | ARKANSAS PINE BLUF | 30 | 11 | 12 | 11 | 3 | 0 | 5 | 30 | 4 | 0 | 1 | 0 | 0 | 0 | 0 | 0 | 1 | 21 | 10 | 0 | 5 | .316 |
| *Mar 25 | FLORIDA | 36 | 7 | 11 | 7 | 4 | 0 | 0 | 15 | 3 | 0 | 3 | 0 | 3 | 0 | 1 | 0 | 12 | 27 | 8 | 0 | 9 | .316 |
| *Mar 25 | FLORIDA | 37 | 8 | 10 | 7 | 5 | 0 | 1 | 18 | 3 | 0 | 0 | 0 | 1 | 0 | 0 | 1 | 12 | 27 | 7 | 1 | 6 | .314 |
| *Mar 26 | FLORIDA | 31 | 4 | 4 | 2 | 1 | 0 | 0 | 5 | 8 | 0 | 0 | 0 | 0 | 0 | 0 | 3 | 8 | 27 | 9 | 2 | 8 | .307 |
| *Mar 31 | at Texas A&M | 38 | 6 | 11 | 6 | 2 | 0 | 3 | 22 | 3 | 0 | 2 | 0 | 0 | 0 | 0 | 0 | 11 | 24 | 7 | 2 | 8 | .306 |
| *Apr 01 | at Texas A&M | 36 | 14 | 10 | 13 | 3 | 0 | 1 | 16 | 11 | 0 | 3 | 0 | 2 | 0 | 1 | 0 | 10 | 27 | 9 | 1 | 9 | .305 |
| *Apr 02 | at Texas A&M | 31 | 4 | 9 | 4 | 3 | 0 | 1 | 15 | 1 | 0 | 1 | 0 | 2 | 0 | 2 | 2 | 8 | 24 | 9 | 0 | .5 | .304 |
| Apr 04 | at Memphis | 34 | 7 | 8 | 6 | 3 | 0 | 0 | 11 | 7 | 0 | 2 | 0 | 2 | 0 | 1 | 1 | 9 | 27 | 4 | 0 | 10 | .302 |
| *Apr 07 | ARKANSAS | 30 | 2 | 6 | 2 | 0 | 0 | 1 | 9 | 5 | 0 | 0 | 0 | 2 | 0 | 0 | 3 | 6 | 27 | 13 | 1 | 8 | .298 |
| *Apr 07 | ARKANSAS | 31 | 7 | 8 | 6 | 2 | 0 | 2 | 16 | 4 | 0 | 1 | 0 | 1 | 0 | 0 | 1 | 10 | 27 | 8 | 0 | 5 | .297 |
| *Apr 08 | ARKANSAS | 33 | 4 | 10 | 4 | 2 | 0 | 1 | 15 | 3 | 0 | 0 | 0 | 0 | 0 | 0 | 2 | 6 | 27 | 6 | 2 | 5 | .297 |
| Apr 11 | MEMPHIS | 36 | 9 | 9 | 8 | 3 | 0 | 3 | 21 | 3 | 0 | 0 | 1 | 0 | 0 | 1 | 0 | 8 | 27 | 11 | 0 | 4 | .296 |
| Apr 12 | ALCORN STATE | 35 | 13 | 14 | 11 | 6 | 0 | 2 | 26 | 3 | 0 | 1 | 0 | 0 | 0 | 3 | 0 | 5 | 27 | 13 | 0 | 4 | .299 |
| *Apr 14 | at Mississippi State | 38 | 3 | 12 | 3 | 2 | 0 | 2 | 20 | 2 | 0 | 1 | 1 | 0 | 0 | 0 | 0 | 10 | 27 | 7 | 0 | 10 | .300 |
| *Apr 15 | at Mississippi State | 40 | 7 | 12 | 6 | 3 | 1 | 1 | 20 | 2 | 1 | 0 | 0 | 1 | 0 | 0 | 1 | 6 | 25 | 9 | 0 | 9 | .300 |
| *Apr 16 | at Mississippi State | 32 | 3 | 6 | 2 | 2 | 0 | 0 | 8 | 6 | 0 | 0 | 0 | 0 | 0 | 0 | 1 | 9 | 24 | 11 | 0 | 8 | .297 |
| Apr 18 | at Arkansas State | 37 | 6 | 11 | 5 | 0 | 1 | 0 | 13 | 6 | 0 | 0 | 0 | 2 | 1 | 0 | 0 | 8 | 27 | 8 | 1 | 13 | .297 |
| *Apr 21 | LSU | 30 | 3 | 4 | 3 | 2 | 0 | 1 | 9 | 5 | 0 | 0 | 0 | 1 | 0 | 0 | 0 | 14 | 27 | 10 | 3 | 6 | .293 |
| *Apr 22 | LSU | 33 | 4 | 6 | 3 | 1 | 0 | 1 | 10 | 2 | 0 | 0 | 0 | 0 | 0 | 0 | 0 | 8 | 27 | 6 | 1 | 4 | .290 |
| *Apr 23 | LSU | 37 | 6 | 11 | 6 | 4 | 0 | 2 | 21 | 3 | 0 | 1 | 0 | 1 | 0 | 1 | 0 | 4 | 27 | 6 | 0 | 9 | .290 |
| Apr 25 | vs Mississippi State | 30 | 1 | 4 | 1 | 0 | 0 | 0 | 4 | 5 | 0 | 0 | 0 | 1 | 0 | 0 | 1 | 10 | 27 | 8 | 1 | 8 | .287 |
| *Apr 28 | GEORGIA | 29 | 7 | 8 | 7 | 2 | 0 | 1 | 13 | 7 | 1 | 2 | 0 | 0 | 0 | 1 | 2 | 6 | 27 | 8 | 0 | 6 | .287 |
| *Apr 29 | GEORGIA | 35 | 3 | 9 | 3 | 0 | 0 | 2 | 15 | 0 | 0 | 0 | 0 | 1 | 0 | 0 | 1 | 4 | 27 | 8 | 1 | 6 | .286 |
| *Apr 30 | GEORGIA | 36 | 8 | 11 | 8 | 0 | 0 | 3 | 20 | 6 | 2 | 1 | 0 | 2 | 0 | 0 | 1 | 6 | 27 | 7 | 1 | 11 | .286 |
| May 02 | LITTLE ROCK | 34 | 12 | 11 | 11 | 0 | 0 | 4 | 23 | 7 | 0 | 0 | 0 | 0 | 0 | 1 | 1 | 5 | 27 | 7 | 0 | 6 | .287 |
| *May 04 | at Missouri | 35 | 9 | 10 | 7 | 0 | 1 | 3 | 21 | 5 | 0 | 1 | 1 | 1 | 0 | 1 | 0 | 6 | 24 | 8 | 1 | 6 | .287 |
| *May 05 | at Missouri | 33 | 3 | 11 | 3 | 3 | 0 | 0 | 14 | 1 | 0 | 3 | 0 | 0 | 0 | 0 | 0 | 5 | 18 | 4 | 3 | 10 | .288 |
| *May 06 | at Missouri | 43 | 20 | 18 | 19 | 3 | 0 | 6 | 39 | 6 | 0 | 0 | 0 | 3 | 0 | 1 | 1 | 7 | 27 | 5 | 2 | 6 | .292 |
| *May 12 | AUBURN | 36 | 4 | 11 | 4 | 1 | 0 | 0 | 12 | 2 | 0 | 0 | 0 | 2 | 0 | 1 | 0 | 7 | 24 | 8 | 0 | 13 | .292 |
| *May 12 | AUBURN | 30 | 2 | 4 | 2 | 1 | Ō | 0 | 5 | 1 | 0 | Ō | 0 | 0 | Ō | 1 | Ō | 7 | 27 | 6 | 2 | 3 | .289 |
| *May 13 | AUBURN | 37 | 5 | 10 | 5 | 2 | Ō | 1 | 15 | 1 | Ō | Ō | Ō | 1 | Ō | 0 | Ō | 4 | 27 | 11 | 1 | 7 | .289 |
| *May 18 | at Alabama | 32 | 1 | 7 | 1 | 1 | Ö | Ö | 8 | 5 | Ö | Ö | Ö | Ö | Ö | Õ | 2 | 7 | 24 | 5 | Ö | 9 | .287 |
| *May 19 | at Alabama | 26 | 2 | 6 | 2 | 1 | Ŏ | 1 | 10 | 3 | Ŏ | Ŏ | Ŏ | Ŏ | Ŏ | 1 | ō | 5 | 20 | 10 | Ŏ | 7 | .287 |
| *May 19 | at Alabama | 32 | 1 | 7 | 1 | 2 | 0 | 0 | 9 | 2 | 0 | 1 | 1 | Ō | 0 | 0 | Ō | 9 | 24 | 7 | 0 | 6 | .285 |
| Totals | | 1815 | 370 | 518 | 348 | 100 | 7 | 83 | 881 | 230 | 8 | 42 | 10 | 50 | 2 | 29 | 36 | | 1379 | 406 | 38 | 392 | .285 |
| | | | 0.0 | 0.0 | | | • | | ••• | | • | | . • | | _ | | | | | | | | |

RADIO/TV ROSTER



1 • Treyson Hughes Jr. • OF • TR Warner Robins, Ga. Mercer



2 • Riley Maddox Jr. • RHP • 2L Pearl, Miss. Jackson Prep



3 • Andrew Fischer So. • IF • TR Manasquan, N.J. Duke



4 • Seth Farni Fr. • OF • HS Gulfport, Miss. St. Stanislaus



6 • Reagan Burford Sr. • IF • 2L Germantown, Tenn. NW Florida State



7 • Luke Hill So. • IF • TR Baton Rouge, La. Arizona State



8 • Bo Gatlin Sr. • IF • 1L Oxford, Miss. Meridian CC



9 • Ethan Lege Sr. • IF • 1L Abbeville, La. Delgado CC



10 • Ethan Groff Sr. • OF • 1L Orlando, Fla. Tulane



12 • Campbell Smithwick Fr. • C • HS Oxford, Miss. Oxford



13 • Kyler Carmack So. • RHP • TR Cabot, Ark. Arkansas State



14 • Brayden Randle Fr. • IF • HS Rockwall, Texas Rockwall



16 • Drew Markle Fr. • IF/OF • HS Katy, Texas Tompkins



17 • John Kramer Jr. • OF • 2L Wildwood, Mo. Lafayette



Sr. • RHP • 4L
Ocean Springs, Miss.
Ocean Springs



19 • Liam Doyle So. • LHP • TR Derry, N.H. Coastal Carolina



20 • Jackson Ross Sr. • IF/OF • TR Lakeland, Fla. Florida Atlantic



21 • JT Quinn So. • RHP • 1L Tampa, Fla. Berkeley Prep



22 • Connor Spencer Sr.* • RHP • TR Hernando, Miss. SE Louisiana



23 • Josh Mallitz
Jr. • RHP • 2L
Tampa, Fla.
Tampa Jesuit



24 • Trenton Lyons
Fr. • C/UT • HS
Memphis, Tenn.
Christian Brothers



25 • Grayson Saunier So. • RHP • 1L Memphis, Tenn. Collierville



26 • Hunter Elliott
Jr. • LHP • 2L
Tupelo, Miss.
Tupelo



27 • Judd Utermark So. • IF • 1L Charlotte, N.C. Charlotte Christian



28 • Connor Chisolm Jr. • OF • JC Madison, Miss. Hinds CC



29 • Ryne Rodriguez
So. • LHP • JC
Fort Worth, Texas
Weatherford College



31 • Corey Braun Jr. • LHP • JC Seminole, Fla. Santa Fe College



32 • Gunnar Dennis Jr. • LHP • JC Pearl, Miss. Meridian CC



33 • Xavier Rivas Sr. • LHP • 1L Portage, Ind. Indianapolis



34 • Eli Berch So. • C • JC Bixby, Okla. Chipola College



35 • Will Furniss So. • IF • 1L Nacogdoches, Texas Nacogdoches



37 • Mason Morris So. • IF/RHP • 1L Tupelo, Miss. Tupelo



38 • Patrick Galle Fr. • RHP • RS Biloxi, Miss. Biloxi



39 • Gabe Smith Fr. • RHP • HS Edwardsville, III. Father McGivney Cath.



40 • Wes Mendes Fr. • LHP/OF • HS Tampa, Fla. Tampa Jesuit



43 • Cole Ketchum So. • RHP • 1L West Point, Miss. Heritage Academy



44 • Cole Tolbert
Jr. • RHP • 1L
Laurel, Miss.
Pearl River CC



45 • Mason Nichols
Jr. • RHP • 2L
Jackson, Miss.
Jackson Prep



46 • Brayden Jones So. • RHP • 1L Madison, Miss. Madison-Ridgeland



47 • Sam Tookoian So. • RHP • 1L Fresno, Calif. Buchanan



50 • Taylor Rabe Fr. • RHP • HS Greenville, S.C. Greenville Senior



51 • Hudson Calhoun Fr. • RHP • HS Tupelo, Miss. McCallie



52 • Hudson Mattox Fr. • RHP/UT • HS Grenada, Miss. Kirk Academy



54 • Austin Simmons
Fr. • LHP • HS
Pinecrest, Fla.
Pahokee



5 • Mike Bianco Head Coach 24th Season



15 • Carl Lafferty Assistant Coach 18th Season



30 • Mike Clement Assistant Coach 10th Season



36 • Chris Cleary Assistant Coach 6th Season

