MSFC-405-Abstract

NTREES Testing and Operations Status

Abstract.

Nuclear Thermal Rockets or NTR's have been suggested as a propulsion system option for vehicles traveling to the moon or Mars. These engines are capable of providing high thrust at specific impulses at least twice that of today's best chemical engines. The performance constraints on these engines are mainly the result of temperature limitations on the fuel coupled with a limited ability to withstand chemical attack by the hot hydrogen propellant. To operate at maximum efficiency, fuel forms are desired which can withstand the extremely hot, hostile environment characteristic of NTR operation for at least several hours. The simulation of such an environment would require an experimental device which could simultaneously approximate the power, flow, and temperature conditions which a nuclear fuel element (or partial element) would encounter during NTR operation. Such a simulation would allow detailed studies of the fuel behavior and hydrogen flow characteristics under reactor like conditions to be performed. Currently, the construction of such a simulator has been completed at the Marshall Space Flight Center, and will be used in the future to evaluate a wide variety of fuel element designs and the materials of which they are fabricated. This present work addresses the operational status of the Nuclear Thermal Rocket Element Environmental Simulator or NTREES and some of the design considerations which were considered prior to and during its construction.

MSFC-405-Presentation



Joint Propulsion Conference - 2007



ER24/Nuclear Systems Branch

NTREES Testing and Operations Status

Bill Emrich – NASA Marshall Space Flight Center



Nuclear Thermal Rocket Element Environmental Simulator (NTREES) Overview




ER24/Nuclear Systems Branch

A key technology element in Nuclear Thermal Propulsion is the development of fuel materials and components which can withstand extremely high temperatures while being exposed to flowing hydrogen. NTREES provides a cost effective method for rapidly screening of candidate fuel components with regard to their viability for use in NTR systems

- The NTREES is designed to mimic the conditions (minus the radiation) to which nuclear rocket fuel elements and other components would be subjected to during reactor operation.
- The NTREES consists of a water cooled ASME code stamped pressure vessel and its associated instrumentation coupled with inductive heaters to simulate the heat provided by the fission process.
- The NTREES has been designed to allow hydrogen gas to be injected into internal flow passages of a test article mounted in the chamber.


Numerous laboratory upgrades in 4205/110 have been required to support the operation of NTREES. These modifications include the installation of a cooling water system, a power distribution system consisting of switch panels and transformers, and a propellant gas feed/exhaust system.






The NTREES system has been reviewed and approved by the MSFC Radiation Safety Officer (RSO) and has been licensed by the NRC to handle Depleted Uranium

- The Operating Procedures have been approved by the RSO
- Filters have been installed on all vent lines (0.3 μ m) to capture DU particles which escape the test element
- A mass spectrometer on the vent line monitors the exhaust for traces of U²³⁸ (DU)



MSFC License Application Authorizing use of Depleted Uranium in 4205/110




NRC License allowing MSFC To Possess Up to 27.3 kg of Depleted Uranium

	RC =0911 2744	U.S. NUCLEAR REGULATORY COM WISSION		PAGE 3 at 6 :348E Conner Namher 01-06571-10 Dodet of Refrance Number 030-03876		
		MATERIALS LICENSE SUPPLEMENTARY SHEET				
			_		Amendme	art No. 42
ð.	Byonodiact, source nuclear material	e, antor grasial	7.	Chemical endfor physical	il farm	 Maxim an amount that doesees may possess at any coattime under the license
ĸ	Americium 24	1		Sealed sources (Am Model AMC.2084; M Agricultural Compar 2722;871/soli5ps Pri Jabbraiory Model Al	lonsanto ly Model Scucta	K. No single source to exceed the maximum activity specified in the certificate of registration issued by the U.S. Nuclear Regulatory Commission or an Agreement Stake
L,	Americium 24	1 STA	- Alle	Folis (AEA Model AJ	им.1001H)	1. No single source to exceed the maximum activity specified in the certificate of rogistration issued by the U.S. Nuclear Rogulatory Commission or an Agreement State
M	Curium 244	1. 1. 1. 1. 1. 1. 1. 1. 1. 1. 1. 1. 1. 1	A. S. A.	Fol às plated aguros Protocel Laboratoris AF-244-Car AF-210	r (leatops is Models C)	M. No single source to exceed th Inaximum activity specified in the certificate of registration issued by the U.S. Nuccear Regulatory Commission or an Agreement State
N.	Depleted Uran	lum ⁴		Unseeled sputtes (p pellets and ceramics		N. 27.3 clograms
9.	Authorized up	b :		19. 19. A.		
A.	Possession an	d storage only o	TICNE	iometicals awaiting i	Japonal.	
9.	Through N.	Research an	d devai	porrent as defined in	10 CFR 30	14.
-				CONDITIONS		
10.	L'censed mate Space Flight C	nial may be used lenter, Huntsville	i or stor Alaba	red only a: the license ma.	e's facilitie:	s located at George C. Marshall



General Description:

- Water cooled ASME coded test vessel rated for 1050 psi
- GN₂ (facility) and GH₂ (trailer) gas supply systems
- Vent system (combined GN₂/GH₂ flow)
- 50kW RF power supply with induction coil
- Water cooling system (test chamber, exhaust mixer and RF system)
- Control & Data Acquisition implemented via LabView program
- Extensive H₂ leak detection system
- Data acquisition system consists of a pyrometer suite for axial temperature measurements and a mass spectrometer
- "Fail Safe" design



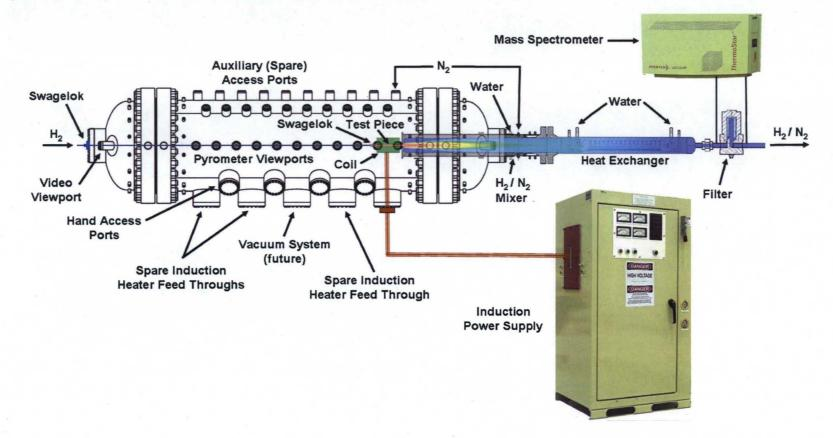
NTREES Layout – Laboratory Hardware Test Chamber and RF System



ER24/Nuclear Systems Branch

Key components on test chamber setup:


- 50 kW RF power supply (NTREES is sized to accommodate up to 4 MW of RF power)
- Exhaust mixer system and heat exchanger to cool and dilute hot hydrogen flow
- Backpressure control instrumentation, valves, and filters
- Mass spectrometer on vent gas system
- Pyrometers to measure test specimen surface temperatures





NTREES Facility in the PRDL









NTREES Facility in the PRDL

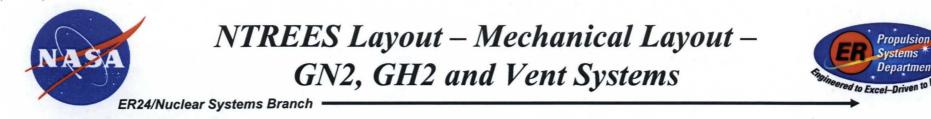






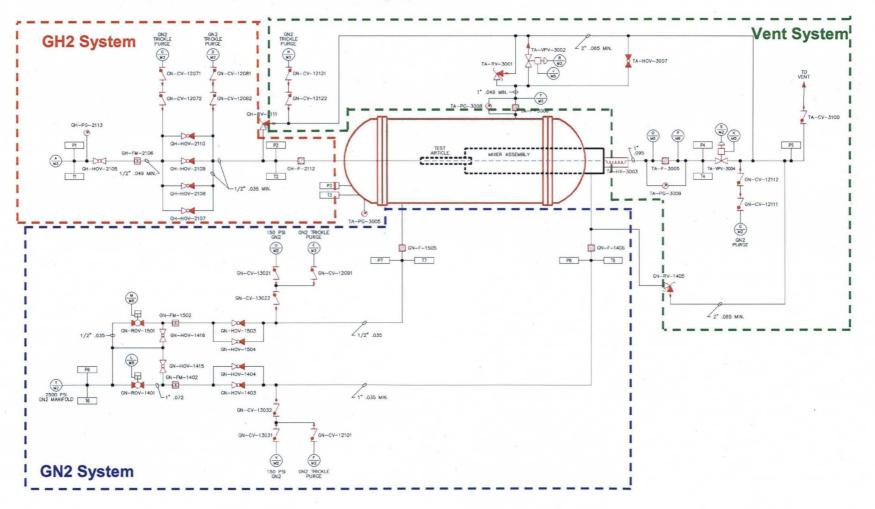






Includes Nitrogen, Hydrogen, and Vent systems

- All components and layout are ASME certified
- Main chamber is ASME code stamped

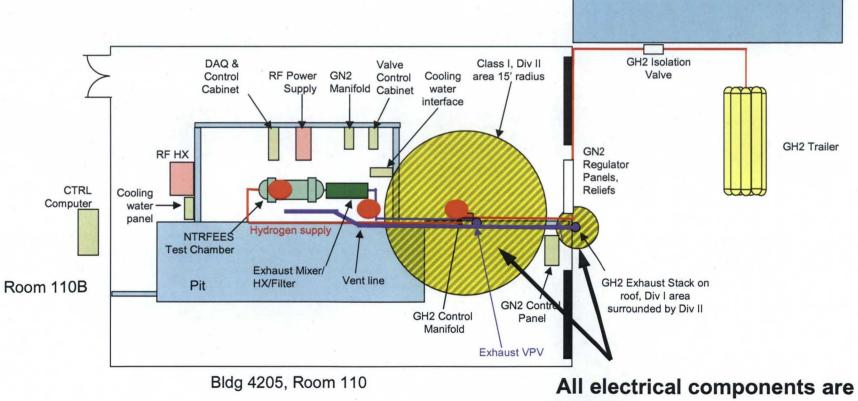







Primary hardware items placed on laboratory floor:


- Hazardous Classification of areas around GH₂ panels and external vent
- Hydrogen supply from trailer (external); only hooked up during tests
- H2 detectors strategically located



explosion proof in these zones

Fenced Area Behind Lab 109

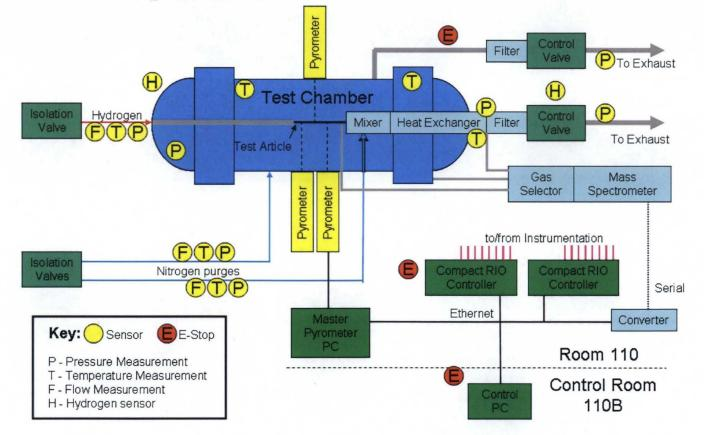







Provides the following

- System monitoring with 7 RTD's, 8 pressure transducers, & 3 flowmeters
- Active system to monitor and control test operations
- Automatically shuts down the system when anomalous conditions or redline cuts are detected (e.g. pressure too high or too low, over temperature, high H₂ concentration, low N₂ flow, etc.)

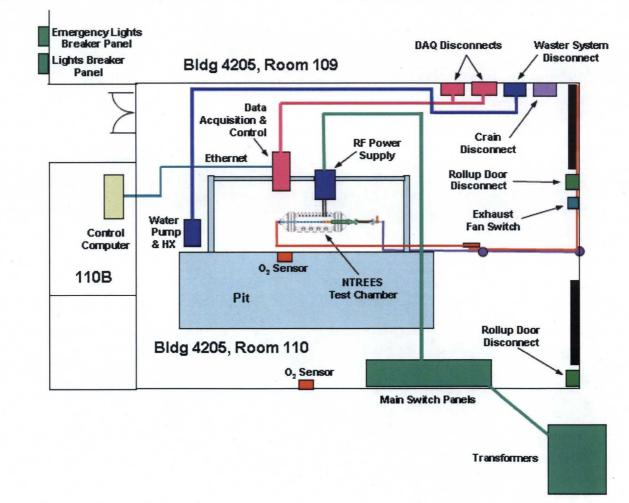






A number of power system panels are located in room 110

- Some power system panels feed the NTREES system (e.g. water, DAQ, etc.)
- All other panels will be locked out during testing (e.g. lights, crane, etc.)








Lab has capability of providing up to 5 MW of power for induction heating

- Two 2.5MW Transformers
- High power switch gear
- High power conduit going to opposite side of room



Switch Panel

Transformers



NTREES Operation – Safety Controls



- Fail-Safe Components
 - Relief valves on pressurized equipment
 - High pressure gas supply lines with fail-closed valves (loss of power/pneumatics)
 - Back pressure control valves (vent)
 - 1. Proportional control for chamber and test article pressure
 - 2. Fail open
 - 3. Pneumatically controlled, safer for GH₂ environment
- Emergency Shutdown
 - Actively set to safe condition by real-time controllers
 - Real-time controllers operation includes:
 - 1. Termination of RF Power
 - 2. Closing of GH₂ supply valve
 - 3. Opening of outlet vent valves to relieve chamber and test article pressure
- Emergency Shutdown Criteria include:
 - Any room/chamber GH₂ sensor exceeding limit
 - Loss of cooling water flow
 - Any E-Stop button activated (pressed)
 - Watchdog timeout (both controllers monitor each other)
 - Chamber pressure or delta pressure (too high or erratic behavior)
 - Pressure (too low) in chamber sampling stream (GH₂ sensor location)







- The NTR Element Environmental Simulator is complete and will allow fuel elements or other components to be tested in a hot hydrogen environment with or without internal heat generation and enables:
 - High temperature (> 3000 K) operation in flowing hydrogen
 - A wide range of instrumentation for monitoring test article behavior under extreme conditions
 - High pressure operation up to 1050 psi
 - Close personnel access during operation resulting from forced cooling of the chamber
- Due to a lack of funding, the NTREES facility is currently sitting in a standby condition pending future authorization to proceed to testing





The NTR Element Environmental Simulator is operational at MSFC and is available to begin testing fuel materials and other components under prototypical NTR operating conditions