

ProSafe® Next-Gen Edge Managed Switches

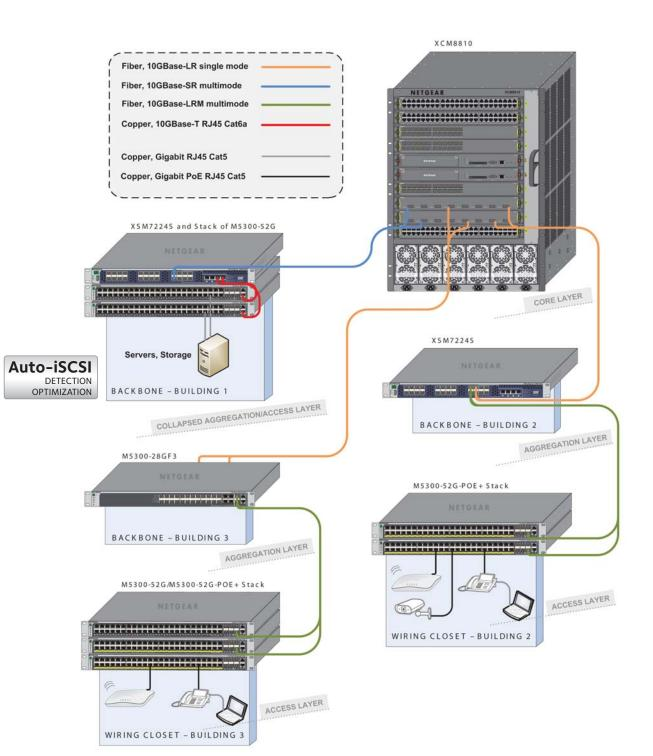
Unmatched Gigabit performance and 10GBase-T scalability for virtualized servers, storage and sensitive audio/video deployments



The Next-Gen Edge M5300 series switches are NETGEAR top of the line Gigabit stackable fully managed switches for modern access layer in campus and enterprise networks with 10 Gigabit Ethernet backbone requirements. The M5300 series delivers pure line-rate performance for virtualization or convergence, without having to pay the exorbitant acquisition and maintenance costs associated by other networking vendors. NETGEAR Next-Gen Edge solutions combine the latest advances in hardware and software engineering for higher availability, stronger security, better scalability, and even more energy efficiency (1.5W per port line-rate traffic for 48+4 port versions). Like all NETGEAR products, the M5300 series delivers more functionality with less difficulty: operating software and system management features take the complexity out of delivering network services for virtualized servers, IP telephony, wireless deployments, and video surveillance infrastructures.

Why 10 Gigabit Ethernet for edge distribution of mid-sized networks?

- Mid-sized organizations, hospitals and schools have the same bandwidth needs as large enterprises
- With the wide adoption of virtualization, audio-videodata convergence, and rapid growth of bandwidth intensive applications, there is a continued demand for faster network connectivity
- The widespread deployment of Gigabit to the desktop is becoming a bottleneck for any network access layer
- 10 Gigabit Ethernet represents the solution to many of the scaling challenges presented by the edge of today's networks



Target Application

Get started today with NETGEAR M5300 series

The move toward deploying 10GbE closer to the network's edge makes sense given the current requirements of modern networks. Such high-performance connections are necessary to enable the following business-critical applications:

• Desktop and workstations data workload aggregation

- Bandwidth requirements among desktop users within organizations is increasing exponentially as workloads and associated applications require greater, more intense processing power
- For example, PC backup programs or desktop virtualization, without 10 Gigabit Ethernet, can slow overall network performance

• IP voice and video applications

- Bandwidth-rich IP voice and video applications stand to improve productivity and reduce costs
- Executives can use teleconferencing, for example, to build stronger relationships with geographically dispersed teams, speed up decisionmaking and reduce travel time
- Yet such media-rich applications can generate many megabytes of data in a very short amount of time, resulting in significant network bandwidth consumption

M5300 series intelligent switching solutions a Must

Key requirements for successful 10 Gigabit Ethernet deployments include:

• High performance backbone links

- In desktop switching environments, wire-speed performance with full QoS control for all 10/100/1000 interfaces is critical
- Switches that provide flexibility through the use of 10 Gigabit Ethernet Combo ports simplify integration with existing copper or fiber cabling

• Stacking capability for reduced management

- When switches function as a single stack, they are much easier to monitor and manage
- Stacking also adds network resiliency and allows for easier network scaling

• Vertical Industry-specific applications

- Many vertical industry-specific applications are extremely bandwidthintensive and require higher-speed connectivity
- For example, digital imaging applications used by the healthcare industry to enable procedures such as CAT scans and MRIs, or CAD and CAM programs used in the manufacturing industry, require more robust, powerful and real-time performance only possible over 10 Gigabit Ethernet connections

• In modern networks, key applications for 10 Gigabit Ethernet are:

- Low-cost aggregation of uplinks from Gigabit edge switches
- Edge switch stacking for easier management and resiliency
- Low-latency interconnect switching for servers and network storage
- Used as a foundation for virtualized applications in the server room

- High level of redundancy
 - Distributed link aggregation, redundant links and sub-second failover capabilities are essential to minimize downtime
 - They largely increase network reliability and availability

10 Gigabit Virtual Chassis hardware stacking technology and 10 Gigabit distributed link aggregation present an opportunity to scale both the entire network's performance and redundancy.

True, Virtual Chassis Stacking

NETGEAR Virtual Chassis stacking technology provides resilient network architecture: up to 8 independent switches are consolidated around a single management IP address, which simplifies network operations. Up to 384 Gigabit ports and 16 available 10 Gigabit uplinks per virtual chassis for unparallel density at this price point.

Each 5300 series joins the Virtual Chassis architecture with a 48 Gbps switching stack interconnect: when 8 members in the stack, overall stacking "backplane" performance is 384 Gbps full duplex.

Within the stack, a switch is elected as the "Master": the master is responsible for the control plane and forwarding/routing tables for the stack members. As for a Chassis switch, the control plane and the management plane are unified but each switch performs its local, line-rate switching and routing.


Automatic Unit Replacement guarantees stack members' smooth replacement without manual reconfiguration. Stack master redundancy is also automatic with sub-second failover. As for a Chassis switch, VLAN tagging, port mirroring and link aggregation are available from every port to every port across the stack.



Virtual Chassis Stacking Technology

Full Mesh Topology

- In full mesh toplogy (4 ports 10GbE used per switch), each 5300 can join the Virtual Chassis architecture with a switching stack interconnect of up to 88 Gbps
 - Overall stacking "backplane" performance can scale up to 704 Gpbs



Virtual Chassis Stacking Technology

The stack acts as a single switch in the network:

- One CLI and one web interface managing the virtual chassis
- The other switches in the network also "see" the stack as a virtual chassis
- The virtual chassis has only one configuration file, and VLANs/LAGs/Port mirroring are available across the member units as for "blades", similar to a typical modular chassis switch

NETGEAR Virtual Chassis stacking technology is flexible:


- M5300 series switches intelligently join the Virtual Chassis architecture with a 48Gbps switching stack interconnect, when using local AX742 stacking kits for dual ring topology
- 10 Gigabit copper (10GBase-T) and 10 Gigabit fiber (SFP+) are also available for distant M5300 series units – local and distant switches can join the same stack

NETGEAR Virtual Chassis stacking technology delivers a bi-directional, highly resilient topology:

- Higher throughput capacity with lower latency and jitter for VoIP and Multicast traffic
- Each switch in the stack understands the shortest path to forward traffic, bi-directionally both up and down
- Dual ring architecture (or better) ensures that if a switch fails within the stack, all others switches can still communicate with one another
- Automatic Unit Replacement (AUR) guarantees stack member's replacement without even a stack reboot or manual configuration
- Stack master redundancy is also automatic: with sub-second failover, the secondary master will take over and become the new master without any significant network interruption for the clients

Virtual Chassis functionality

- Within the stack, a switch is elected as the "Master": the master is responsible for the control plane and forwarding/routing tables for the stack members
- Simultaneously, another switch is selected as the "Secondary Master" for sub-second failover in the unlikely event the "Master" fails
- "Master" and "Secondary Master" unit can be manually selected within the stack, although the process is completely automatic by default for convenience



- As for a Chassis switch, the data plane, the control plane and the management plane are unified but each switch performs its local, line-rate switching and routing
- As for a Chassis switch, VLAN tagging, port mirroring and link aggregation are available from every port to every port across the stack

Distributed Link Aggregation

- Distributed trunking across the stack allows redundant uplinks without creating loops
- LACP automatic load-balancing and port failover ensure greater bandwidth network layers and maximize redundancy without spanning tree
- Active-active connections radically improve performance for servers at the same time
- NETGEAR true Virtual Chassis Stacking technology delivers resiliency, simplicity and better performance throughout the entire network

M5300 Series Features

Top of the line access layer for 10GbE backbones:

- Embedded 10 Gigabit 10GBase-T/SFP+ uplinks
- Virtual Chassis stacking technology
- Line-rate for virtualization and convergence
- Innovative multi-vendor Auto-iSCSI optimization
- Multi-vendor SIP, H323, SCCP protocol-based Auto-VoIP
- No hidden cost for 10 gigabit
- Including full mesh stacking, remote stacking and sub-second stack master failover
- Highest-end hardware platform with massive table size (32K MAC, 6K ARP/NDP, 4K VLANs etc..)
- For server/storage admins who don't know QoS strategies very well
- For rapid IP telephones zero-touch, zero-config deployments

NETGEAR Next-Gen Edge M5300 series key features:

- 24 and 48 Gigabit models, and one 24 Gigabit SFP fiber model
- Layer 2+ models with Layer 3 license upgrades available, or built-in Layer 3 models for the exact fit per application and best investment protection
- IPv4 routing in Layer 2+ package (static routing) and IPv4/IPv6 routing in Layer 3 package (dynamic routing)
- Enterprise-class L2/L3 tables with 32K MAC, 6K ARP/NDP, 4K VLANs, 12K route table size
- 4 or 24 uplink fiber (SFP) ports for Fast Ethernet or Gigabit optics
- 2 built-in uplink 10 Gigabit combo ports with either 10Gbase-T copper RJ45, or SFP+ fiber
- 2 additional uplink or stacking 10 Gigabit I/O bays for a large variety of modules and various 10 Gigabit installations
- Uplink capacity per switch is 4-port 10 Gigabit total, mixing 10GBase-T (RJ45), 10GBase-X (SFP+), 10GBase-CX4 (802.3ak) and 48 Gbps stacking ports

NETGEAR Next-Gen Edge M5300 series software features:

- Innovative multi-vendor Auto-iSCSI capabilities for easier virtualization optimization
- Automatic multi-vendor Voice over IP prioritization based on SIP, H323 and SCCP protocol detection
- Voice VLAN and LLDP-MED for automatic IP phones QoS and VLAN configuration
- Multi-hop RP multicast PIM routing advanced implementation for resilient video deployments
- Advanced classifier-based hardware implementation for L2 (MAC), L3 (IP) and L4 (UDP/TCP transport ports) security and prioritization
- Unidirectional Link Detection Protocol UDLD prevents forwarding anomalies
- IP Event Dampening reduces the effect of interface flaps on routing protocols

NETGEAR Next-Gen Edge M5300 series stacking features:

- True Virtual Chassis Stacking technology with up to 384 Gbps interconnect for network operations simplification
- Meshed stacking for multi-resiliency and advanced load balancing capabilities
- Up to 384 ports Gigabit and 16 available 10 Gigabit uplink ports per Virtual Chassis of 8 switches
- Highest availability with sub-second master failover for L2 and L3 seamless switching
- Investment protection: backward stacking capability with previous GSM72xxPS v1h1 and GSM73xxS v2h1 models

NETGEAR Next-Gen Edge M5300 series management features:

- DHCP/BootP innovative auto-installation including firmware and configuration file upload automation
- Industry standard SNMP, RMON, MIB, LLDP, AAA and sFlow implementation
- Selectable serial RS232 DB9 and Mini-USB port for management console
- Standard USB port for local storage, logs, configuration or image files
- Dual firmware image and configuration file for updates with minimum service interruption
- Industry standard command line interface (CLI) for IT admins used to other vendors commands
- Fully functional Web console (GUI) for IT admins who prefer an easy to use graphical interface

NETGEAR Next-Gen Edge M5300 series warranty and support:

- NETGEAR ProSafe Lifetime Hardware Warranty[†]
- Included ProSupport Lifetime 24x7 Advanced Technical Support*
- Included 3-Year Next Business Day Onsite Hardware Replacement**

Hardware at a Glance

		FROI									
Model name	10/100/1000 Base-T RJ45 ports	100/1000X Fiber SFP ports	100/1000/ 10GBase-T RJ45 ports	1000/ 10GBase-X Fiber SFP+ ports	Additional 10 Gigabit I/O bays	Modular PSU (hot-swap when RPS)	RPS connector	PoE budget	Management console	Storage (image, con- fig, log files)	Model number
M5300-28G	24	4 (shared)				1 (APS135W)	1 (RPS)	-			GSM7228S v1h1
M5300-52G	48	4 (shared)	2 built-in	2 (shared) built-in	2 modules	1 (APS135W)	1 (RPS)	-	1 x RS232 DB9, 1 x Mini-USB (selectable)	1 x USB	GSM7252S v1h1
M5300-28GF3	4 (shared)	24				1 (APS135W)	1 (RPS)	-	laciecionel		GSM7328FS v2h1



			THE OWNER WHEN THE OWNER		- H		0	In the Owner, State	10-14-18-18-	- 13 - 48 - 18 18				The second second
	- ala: ala: ala	and the second s	aller Teller	-	ten terten				seren marten		and the state of		CONTRACTOR OF THE OWNER.	
Part D											server a server a	second in succession	A CONTRACTOR OF THE OWNER OF THE	
-			descent in			and the second second		CARLES OF STREET			STATISTICS.			
1				-							and the second se	make a second	Statement Statement Statement	
2 2 2	and the second			-	in coming	nin nin	100 100 100	يولي يولو	min min	. In 16	ي بلير بلين	in the state of	STATISTICS AND ADDRESS OF ADDRESS OF	
			E	173 E.S. 875	B(2 \$23 B(2			100 ER ER	6 6 6 6	0000		10 13 13 13 13 13		ALC: NO TO BE

NETGEAR	PROSAFE M5300	-286F
L.		-

M5300-28G is a "24 + 4x10GbE" version, Layer 2+

• Upgradeable to Layer 3

M5300-52G is a "48 + 4x10GbE" version, Layer 2+

• Upgradeable to Layer 3

M5300-28GF3 is a "24 fiber + 4x10GbE" version, Layer 3

- M5300 series rear view with two I/O bays; RPS connector
- Management ports (DB9, mini-USB); storage port (USB)
- Each M5300 series ships with its installed modular PSU
- Spare PSU units are available for hot swap HA with RPS
- External Power Supply (EPS) available for PoE+ versions



Software at a Glance

		LAYER 2+ PACKAGE							LAYER 3 PACKAGE				
Model name	IPv4/IPv6 ACL and QoS	IPv4/IPv6 Multi- cast filtering	Auto-VolP Auto-iSCSI	VLANs	Convergence	IPv4 Static Routing	IPv6 Static Routing	IPv4 Dynam- ic Routing	IPv6 Dynamic Routing	IPv4/IPv6 Multicast Routing	Model number		
M5300-28G					LLDP-MED,		Layer 3 licence upgrade: GSM7228L-10000S				GSM7228S v1h1		
M5300-52G	L2, L3, L4,			Subnet, R. Protocol-based, 8			Layer	3 licence upgra	ıde: GSM7252L-10	0000S	GSM7252S v1h1		
M5300-28GF3	ingress, egress, 1 Kbps	Snooping and Proxy, Querier mode, MVR	Yes		RADIUS, 802.1X, PoE timer	(Port-based, Subnet, VLANs)	Yes (Port- based, Subnet, VLANs)	RIP, OSPF, VRRP, ECMP, Proxy ARP, Multinetting	OSPFv3 Configured 6to4 Automatic 6to4	Static routes, PIM-SM, PIM-DM	GSM7328FS v2h1		

Performance at a Glance

	TABLE SIZE										
Model name	Packet buffer	CPU	ACLs	MAC ARP/NDP VLANs DHCP server	Number of Routes (IPv4/ IPv6)	RIP/OSPF application route scaling	Static Routes	Multicast IGMP Group membership	IP Multicast Forwarding Entries	sFlow	Model number
M5300-28G	16 Mb	00014	2K	32K MAC 6K ARP/						32	GSM7228S v1h1
M5300-52G	32 Mb	800Mhz 512M RAM 128M Flash		NDP VLANs: 4K DHCP:16 pools 1,024 max leases	L3 route table size: 12,256	RIP: 512 OSPF: 12.256	5121174		1K IPv4 or 512 IPv4 256 IPv6	samplers 52 pollers 8 receivers	GSM7252S v1h1
M5300-28GF3	16 Mb	120/911031	egress								GSM7328FS v2h1


Accessories

RPS4000 RPS/EPS unit for up to 4 concurrent switches

Ordering information

- Americas, Europe: RPS4000-100NES
- Asia Pacific: RPS4000-100AJS
- Warranty: 5 years

- **RPS mode**: provide power backup for up to four switches concurrently - With same level of protection as with four dedicated, "one-to-one" RPS units
- EPS mode: provide supplemental PoE power up to four switches concurrently
 - Up to 2,880W shared PoE+ budget
 - When in EPS mode, RPS4000 supersedes each switch main PSU
 - Switch main PSU system powerreverts to redundant power supply (RPS) function



Front view

- RPS4000 is 1RU unit with four (4) empty slots
- Power modules (APS1000W) are sold separately
- APS1000W requirement depends on RPS, EPS, PoE application

Rear view

- Four (4) embedded RPS connectors
- Switch selectors for RPS/EPS power modes
- Switch selectors for power modules two-by-two bridging

Included:

- Four (4) RPS cables 60cm each (~2 ft)
- Rack mount kit
- Power cord

Accessories

I/O Modules for M5300 series rear bays

AX742 v1h3 24 Gbps Stacking Kit

Ordering information

- Worldwide: AX742
- Warranty: 5 years



AXC743 3m CX4 Cable

Ordering information

- Worldwide: AXC743-10000S
- Warranty: 5 years

AX743 SFP+ I/O Module

Ordering information

- Worldwide: AX743-10000S
- Warranty: 5 years

AX744 CX4 I/O Module

Ordering information

- Worldwide: AX744-10000S
- Warranty: 5 years



- AX742 is a bundle: 2 CX4 I/O modules AX744 + 1 stacking CX4 cable (1m 3.3 ft)
- One AX742 Stacking Kit per switch is required for dual ring topology
- Each module half-duplex speed is 12 Gbps (24 Gbps full duplex) with 1m cable
- Dual ring stacking interconnect is 48 Gbps per switch (384 Gbps per stack)
- When one AX742 kit per switch (two modules)
- Longer version of the stacking cable is available as an option (AXC743)
- 3 meter (9.8 ft) infiniband CX4 high quality cable with secured pull points (latch)
- Fully compliant with CX4 10-GbE (IEEE 802.3ak Type 10Gbase-CX4) standard
- Allows for longer stacking distances when used with AX742 Stacking Kit
- Half-duplex speed 10 Gbps (20 Gbps full duplex) per AX744 module
- 1 port 10 Gigabit SFP+ for M5300 series rear I/O bays
- Compliant with 10-GbE SFP+ fiber optics (GBICs) MSA
- Supports passive Direct Attach copper cables (10GSFP+Cu)
- Allows for distant (fiber) stacking or uplinks
- 1 port 10 Gigabit CX4 for M5300 series rear I/O bays
- Compliant with CX4 10GbE (IEEE 802.3ak Type 10Gbase-CX4) standard
- Allows for local (copper) stacking or uplinks

AX745 10GBase-T I/O Module

Ordering information

- Worldwide: AX745-10000S
- Warranty: 5 years



- 1 port 10 Gigabit RJ45 for M5300 series rear I/O bays
- Compliant with 10GBase-T (IEEE 802.3an-2006) standard
- Supports 100Mbps, 1000Mbps speeds
- Supports 10GbE speed up to 100m (328 ft) with Cat6A RJ45 or better
- Supports 10GbE speed up to 30m (98 ft) with legacy Cat6 RJ45
- Allows for local (copper) stacking or uplinks



Accessories

GBIC SFP Optics for M5300 series

Ordering information Worldwide: see table below	Multimode	Fiber (MMF)	Single mode Fiber (SMF)		
Warranty: 5 years	OM1 or OM2 62.5/125µm	ОМ3 50/125µm	9/125µm		
10 Gigabit SFP+	AXM763	AXM763	AXM762		
	10GBase-LRM long reach multimode 802.3aq - LC duplex connector	10GBase-LRM long reach multimode 802.3aq - LC duplex connector	10GBase-LR long reach single mode LC duplex connector		
e e e e e e e e e e e e e e e e e e e	up to 220m (722 ft)	up to 260m (853 ft)	up to 10km (6.2 miles)		
No. of the second se	AXM763-100005 (1 unit)	AXM763-10000S (1 unit)	AXM762-10000S (1 unit) AXM762P10-10000S		
		AXM761	(pack of 10 units)		
• Fits into M5300 series built-in SFP+ interface.	s	10GBase-SR short reach multimode LC duplex connector			
(front)		up to 300m (984 ft)			
• Fits into AX743 I/O modules SFP+ interface (rear)		AXM761-10000S (1 unit) AXM761P10-10000S (pack of 10 units)			
Gigabit SFP	AGM731F	AGM731F	AGM732F		
	1000Base-SX short range multimode LC duplex connector	1000Base-SX short range multimode LC duplex connector	1000Base-LX long range single mode LC duplex connector		
· ·	up to 275m (902 ft)	up to 550m (1,804 ft)	up to 10km (6.2 miles))		
• Fits into M5300 series SFP interfaces (front)	AGM731F (1 unit)	AGM731F (1 unit)	AGM732F (1 unit)		
Fast Ethernet SFP	AFM735	AFM735	AFM735		
25	100Base-FX IEEE 802.3 LC duplex connector	100Base-FX IEEE 802.3 LC duplex connector	100Base-FX IEEE 802.3 LC duplex connector		
	up to 2km (1.24 miles)	up to 2km (1.24 miles)	up to 2km (1.24 miles)		
• Fits into M5300 series SFP interfaces (front)	AFM735-10000S (1 unit)	AFM735-10000S (1 unit)	AFM735-10000S (1 unit)		

AGM734 1000Base-T Gigabit RJ45 SFP

Ordering information

- Worldwide: AGM734-10000S
- Warranty: 5 years

- 1 port Gigabit RJ45 for M5300-28GF3 (SFP ports)
- Supports only 1000Mbps full-duplex mode
- Up to 100m (328 ft) with Cat5 RJ45 or better
- Conveniently adds copper connectivity density to M5300-28GF3 fiber switch



© 2012 NETGEAR, Inc. NETGEAR, the NETGEAR Logo, Connect with Innovation, and ProSafe are trademarks and/or registered trademarks of NETGEAR, Inc. and/ or subsidiaries in the United States and/or other countries. Other brand names mentioned herein are for identification purposes only and may be trademarks of their respective holder (s). Information is subject to change without notice. All rights reserved.

+ 24x7 Lifetime Advanced Technical Support includes Remote Diagnostics performed by our technical experts for prompt resolution of technical issues.

** 3-year Next business day onsite hardware replacement support included: see http://onsite.netgear.com for coverage, availability and terms and conditions.

+ Lifetime warranty for product purchased after 05/01/2007. For product purchased before 05/01/2007, warranty is 5 years.