Overview

HP Z6 G4 Workstation



Front view

- 1. Integrated Front Handle
- 2. Front I/O module options
 - Premium (optional, shown here): power button, 2 USB 3.1 G1 Type-A, 2 USB 3.1 G2 Type-C[™] (Left-most Type A port has charging capability), Headset/Mic, Media Card Reader (optional).
 - Standard: power button, 4 USB 3.1 G1 Type-A (left-most Type A port has charging capability), Headset/Mic, Media Card Reader (optional).

- 3. 2 x 5.25" external bays
- 4. 1 Slim ODD bay



HP Z6 G4 Workstation

QuickSpecs

Overview




Internal view

- 5. Power supply: 1000W 90% efficient with 2 graphics power adapters
- 6. 6 DIMM slots: DDR4-2666 Registered RAM
- 7. Intel[®] Xeon[®] processor Scalable family
- 8. 2nd CPU & memory riser connector: adds 2nd CPU socket and (6) DIMM slots
- 9. PCIe slots: 2 PCIe G3 x16, 3 PCIe G3 x4, 1 PCIe G3 x8

- 10. 6 x 6Gb/s SATA ports
- 11. 2 PCIe G3 x4 M.2 for SSDs
- 12. 2 x 2.5"/3.5" internal drive bays
- 13. 2 x 5.25" external drive bays



Overview



Rear view

- 14. Rear handle
 - 15. Padlock loop
 - 16. Rear power button
 - Rear I/O (top to bottom): audio in/out, keyboard/mouse PS/2, 6 USB 3.1 G1 Type-A, 2 x 1GbE LAN ports

- 18. HP Dual Port 10GBase-T NIC module slot (optional)
- 19. Side panel barrel keylock (optional)
- 20. Kensington lock slot



HP Z6 G4 Workstation

Overview

Overview

Form Factor Operating Systems

Tower Preinstalled:

- Windows 11 Pro for Workstations²
- Windows 10 Pro for Workstations^{1,2}
- Ubuntu 20.04 LTS³
- HP Linux-ready (minimal OS ready for customer OS installation)
- Red Hat[®] Enterprise Linux[®] Desktop Workstation (Paper license with 1 year support; no preinstalled OS)

Supported:

- Red Hat Enterprise Linux Workstation 6, 7, 8⁴
- SUSE Linux Enterprise Desktop 12, 15⁴
- Ubuntu 16.04, 18.04, 20.04 LTS³

¹ Device comes with Windows 10 and a free Windows 11 upgrade or may be preloaded with Windows 11. Upgrade timing may vary by device. Features and app availability may vary by region. Certain features require specific hardware (see Windows 11 Specifications).

²Not all features are available in all editions or versions of Windows. Systems may require upgraded and/or separately purchased hardware, drivers, software or BIOS update to take full advantage of Windows functionality. Windows is automatically updated and enabled. High speed internet and Microsoft account required. ISP fees may apply and additional requirements may apply over time for updates. See http://www.windows.com.

³ Not all features are available in all editions or versions of Ubuntu. Systems may require upgraded and/or separately purchased hardware, drivers, software or BIOS to take full advantage of Ubuntu functionality. Ubuntu may be automatically updated. ISP fees may apply, and additional requirements may apply over time for updates.

⁴**Notes:** For detailed Linux[®] OS/hardware support information, see: http://www.hp.com/support/linux_hardware_matrix

Note: In accordance with Microsoft's support policy, HP does not support the Windows[®] 7 operating system on products configured with Intel[®] 7th Generation and forward processors.

Available Processors

Name	Cores	Speed Cache Speed Hyper- (MB) Speed Threading Bo		Intel® Turbo Boost Technology ¹	Supports Intel® DCPMM Technology ²	TDP (W)		
			Intel® Xeor	n® W Processo	ors			
Intel® Xeon® W-3275 processor	28	2.5 GHz	38.5	2933	Yes	4.4, 4.6	NO	205
Intel® Xeon® W-3265 processor	24	2.7 GHz	33	2933	Yes	4.4, 4.6	NO	205
Intel® Xeon® W-3245 processor	16	3.2 GHz	22	2933	YES	4.4, 4.6	NO	205
Intel® Xeon® W-3235 processor	12	3.3 GHz	19.25	2933	YES	4.4, 4.5	NO	180
Intel® Xeon® W-3225 processor	8	3.7 GHz	16.5	2666	YES	4.3, 4.4	NO	160
Intel® Xeon® W-3223 processor	8	3.5 GHz	16.5	2666	YES	4, 4.2	NO	160



Overview

		I	ntel® Xeon® S	Scalable Proce	ssors			
Intel® Xeon® Gold 6258R processor	28	2.7 GHz	38.50	2933	YES	4.0, 3.4	YES	205
Intel® Xeon® Gold 6248R processor	24	3.0 GHz	35.75	2933	YES	4.0, 3.9	YES	205
Intel® Xeon® Gold 6246R processor	16	3.4 GHz	35.75	2933	YES	4.1, 4.0	YES	205
Intel® Xeon® Gold 6244 processor	8	3.6 GHz	24.75	2933	YES	4.3, 4.4	YES	150
Intel® Xeon® Gold 6242R processor	20	3.1 GHz	35.75	2933	YES	4.1, 3.8	YES	205
Intel® Xeon® Gold 6242 processor	16	2.6 GHz	22	2933	YES	3.5, 3.9	YES	150
Intel® Xeon® Gold 6240R processor	24	2.4 GHz	35.75	2933	YES	4.0, 3.2	YES	165
Intel® Xeon® Gold 6240 processor	18	2.6 GHz	24.75	2933	YES	3.3, 3.9	YES	150
Intel® Xeon® Gold 6238R processor	28	2.2 GHz	38.5	2933	YES	4.0, 3.0	YES	165
Intel® Xeon® Gold 6234 processor	8	3.3 GHz	24.75	2933	YES	4.0, 4.0	YES	130
Intel® Xeon® Gold 6230R processor	26	2.1 GHz	35.75	2933	YES	4.0, 3.0	YES	150
Intel® Xeon® Gold 6226R processor	16	2.9 GHz	22	2933	YES	3.9, 3.6	YES	150
Intel® Xeon® Gold 6226 processor	12	2.7 GHz	19.25	2933	YES	3.5, 3.7	YES	125
Intel® Xeon® Gold 6136 processor	12	3.0 GHz	24.75	2666	YES	3.6, 3.7	NO	150
Intel® Xeon® Gold 6128 processor	6	3.4 GHz	19.25	2666	YES	3.7, 3.7	NO	115
Intel [®] Xeon [®] Gold 5222 processor	4	3.8 GHz	16.5	2666	YES	3.9, 3.9	YES	105
Intel® Xeon® Gold 5220R processor	24	2.2 GHz	35.75	2666	YES	4.0, 2.9	YES	150
Intel® Xeon® Gold 5218R processor	20	2.1GHz	27.5	2666	YES	4.0, 2.9	YES	125
Intel® Xeon® Gold 5218 processor	16	2.3 GHz	22	2666	YES	2.8, 3.9	YES	125
Intel® Xeon® Gold 5215 processor	10	2.5 GHz	13.75	2666	YES	3.0, 3.4	YES	85
Intel® Xeon® Gold 5118 processor	12	2.3 GHz	16.50	2400	YES	2.7, 3.2	NO	105
Intel® Xeon® Silver 4216 processor	16	2.1 GHz	22	2400	YES	2.7, 3.2	NO	100
Intel® Xeon® Silver 4215R processor	8	3.2 GHz	11	2400	YES	4.0, 3.6	YES	130
Intel® Xeon® Silver 4214R processor	12	2.4 GHz	16.5	2400	YES	3.0, 3.5	NO	100
Intel® Xeon® Silver 4214 processor	12	2.2 GHz	16.5	2400	YES	2.7, 3.2	NO	85
Intel® Xeon® Silver 4210R processor	10	2.4 GHz	13.75	2400	YES	2.9, 3.2	NO	100
Intel® Xeon® Silver 4210 processor	10	2.2 GHz	13.75	2400	YES	2.7, 3.2	NO	85



Overview

Intel® Xeon® Silver 4208 processor	8	2.1 GHz	11	2400	YES	2.5, 3.2	NO	85			
Intel® Xeon® Silver 4114 processor	10	2.2 GHz	13.75	2400	YES	2.5, 3.0	NO	85			
Intel® Xeon® Silver 4108 processor	8	1.8 GHz	11.00	2400	YES	2.1, 3.0	NO	85			
Intel® Xeon® Bronze 3206R processor	8	1.9 GHz	11.00	2133	YES	N/A	NO	85			
Intel® Xeon® Bronze 3204 processor	6	1.9 GHz	8.25	2133	YES	N/A	NO	85			
	¹ The specif one core m N/A.	Ill Z6G4 Intel® Xeon® CPUs Feature Intel® vPro™ Technology. The specifications shown in this column represent the following: (all core maximum turbo frequency, one core maximum turbo frequency). Processors that do not have turbo functionality are denoted as I/A. Intel® Data Center Persistent Memory Modules availability will be announced at a future date.									
Available Processors											
Disclaimers	numbers a within eac Multicore i software a frequency configurat performar	When ordering two processors, the second processor must be the same as the first. Intel processor numbers are not a measurement of higher performance. Processor numbers differentiate features within each processor family, not across different processor families. Multicore is designed to improve performance of certain software products. Not all customers or software applications will necessarily benefit from use of this technology. Performance and clock frequency will vary depending on application workload and your hardware and software configurations. Intel's numbering, branding and/or naming is not a measurement of higher performance.									
Color	Black										
Convertibility	No										
Expansion Slots (see system board section for more details)	Slot 0: Mechanica is installec		se with devic	ces that requ	ire only rear	bulkhead moun	ting or when 2	nd CPU riser			
	Slot 1: PCI Expres	ss Gen3 x4 - (PU with ope	en-ended cor	nnector*						
	Slot 2: PCI Expres	s Gen3 x16 -	CPU								
	Slot 3: PCI Expres	is Gen3 x4 - F	PCH with ope	en-ended cor	nnector*						
		ss Gen3 x8 – (n 2nd M.2 slo		en-ended co	nnector (slot	t converts to x4 e	electrical wher	n SSD is			
	Slot 5: PCI Expres	s Gen3 x16 -	CPU								
	Slot 6:										



Overview	
	PCI Express Gen3 x4 - PCH with open-ended connector*
	M.2 Slot 1: M.2 PCIe Gen 3 x4 - CPU up to 80mm storage devices
	M.2 Slot 2: M.2 PCIe Gen 3 x4 - CPU up to 80mm storage devices
	* Open-ended connector allows a greater bandwidth (e.g. x16) card to be installed physically into a lower bandwidth connector/slot.
Expansion Bays (see storage section for more details)	 2 internal 3.5" bays (with acoustic dampening rail assemblies pre-installed) 2 external 5.25" bays 3rd and 4th 3.5" HDD each occupy one external bay
	• 3rd and 4th 2.5" HDD/SSD occupy a single external bay within a 2:1 carrier)
	1 dedicated 9.5mm slim optical disk drive bay
Front I/O	 Base: Power button, 1 Headset audio port, 4 USB 3.1 G1 Type A (1 charging) Premium (optional): Power button, 1 Headset audio port, 2 USB 3.1 G2 Type C[™], 2 USB 3.1 G1 Type A (1 charging) Optional: SD reader
Internal I/O	1 USB 3.1 G1 (aka USB 3.0) single-port header, 1 USB 2.0 single-port header and 1 USB 2.0 dual-port header
Rear I/O	6 USB 3.1 G1 (aka USB 3.0) Type A ports, 2 1Gbe LAN ports (1x supporting Intel® AMT), Audio: 1 Line out, 1 Line in (Line in can be retasked as microphone), 1 PS/2 mouse port, 1 PS/2 keyboard port, 1 Rear power button Optional: 1 serial port (cable up to rear bulkhead)
Interfaces Supported	SD card reader (optional) 6-channel SATA interface (6 @ 6.0 Gb/s) 6 channels are eSATA configurable for use with eSATA CTO/AMO Kit (No hot plug / hot swap supported) USB 2.0, USB 3.1 G1 (aka USB 3.0), USB 3.1 G2 (optional)
On-board RAID Support	SATA RAID 0 Striped Array SATA RAID 1 Mirrored Array SATA RAID 5 Striped/Parity SATA RAID 10 Striped/Mirrored
Chassis Dimensions (H x W x D)	H: 17.5" (445mm) W: 6.65" (169mm) D: 18.3" (465mm)
Packaged Dimensions	H: 24" (610mm) W: 12.3" (313mm) D: 23.3" (593mm)
Palletization Profile	6 units x 3 layers = 18 units per pallet 1200x1000x1836mm (pallet included)
Rack Dimensions	4U
Weight	Exact weights depend upon configuration (System weight only). Minimum: 13.1 kg (29 lbs.) Standard: 13.6 kg (30.1 lbs.)



Overview

	Maximum: 23.9 kg (52.7 lbs.)
Temperature	Operating: 5° to 35°C (40° to 95°F) Non-operating: -40° to 60°C (-40° to 140°F)
	Note: Above 1524 m (5,000 feet) altitude, maximum operating temperature is reduced by 1° C (1.8° F) per 305 m (1,000 feet) elevation increase
Humidity	Operating: 10% to 85% relative humidity, non-condensing, 35° C maximum wet bulb Non-operating: 10% to 90% relative humidity, non-condensing, 35° C maximum wet bulb
Maximum Altitude (non- pressurized)	Operating: 3,048m (10,000ft) Non-operating: 9,144m (30,000ft)
	Note: Above 1524 m (5,000 feet) altitude, maximum operating temperature is reduced by 1° C (1.8° F) per 305 m (1,000 feet) elevation increase
Power Supply	1000 watts wide-ranging, active Power Factor Correction, 90% Efficient, with 2X 6-pin graphics power cables (graphics power cables are 6/8-pin convertible)
	The Z6 G4 1000W power supply efficiency report can be found at this link: https://plugloadsolutions.com/psu_reports/HP_D15-1K0P1A_1000W_ECOS%204838_Report.pdf
Workstation ISV Certifications	See the latest list of certifications at http://www8.hp.com/us/en/campaigns/workstations/industries-and-partners.html

Supported Components

Processors

	Factory Configured	Option Kit	Option Kit Part Number ¹	Support Notes
Intel® Xeon® W-3200 Series CPU				
Intel [®] Xeon [®] W-3275 2.5 2933 28C processor	Y	Ν		
Intel [®] Xeon [®] W-3265 2.7 2933 24C processor	Y	Ν		
Intel [®] Xeon [®] W-3245 3.2 2933 16C processor	Y	Ν		
Intel [®] Xeon [®] W-3235 3.3 2933 12C processor	Y	Ν		
Intel [®] Xeon [®] W-3225 3.7 2666 8C processor	Y	Ν		
Intel [®] Xeon [®] W-3223 3.5 2666 8C processor	Y	Ν		
Intel® Xeon® Scalable CPU				
Intel [®] Xeon [®] Gold 6258R processor	Y	Ν		
Intel [®] Xeon [®] Gold 6248R processor	Y	Ν		
Intel [®] Xeon [®] Gold 6246R processor	Y	Ν		
Intel [®] Xeon [®] Gold 6244 processor	Y	Y	5YT05AA	1
Intel [®] Xeon [®] Gold 6242R processor	Y	Ν		
Intel [®] Xeon [®] Gold 6242 processor	Y	Y	5YT04AA	1
Intel [®] Xeon [®] Gold 6240R processor	Y	Ν		
Intel [®] Xeon [®] Gold 6240 processor	Y	Y	5YT02AA	1
Intel [®] Xeon [®] Gold 6238R processor	Y	Ν		
Intel [®] Xeon [®] Gold 6234 processor	Y	Y	5YTOOAA	1
Intel [®] Xeon [®] Gold 6230R processor	Y	Y	9VA87AA	1
Intel [®] Xeon [®] Gold 6226R processor	Y	Y	9VA85AA	1
Intel [®] Xeon [®] Gold 6226 processor	Y	Y	5YS98AA	1
Intel [®] Xeon [®] Gold 6136 processor	Y	Y	1XM39AA	1
Intel [®] Xeon [®] Gold 6128 processor	Y	Y	1XM44AA	1
Intel [®] Xeon [®] Gold 5222 processor	Y	Y	5YS97AA	1
Intel [®] Xeon [®] Gold 5220R processor	Y	Y	8BC99AA/AT	1
Intel [®] Xeon [®] Gold 5218R processor	Y	Y	9VA83AA	1
Intel [®] Xeon [®] Gold 5218 processor	Y	Y	5YS95AA	1
Intel [®] Xeon [®] Gold 5215 processor	Y	Y	5YS94AA	1
Intel [®] Xeon [®] Gold 5118 processor	Y	Y	1XM45AA	1
Intel [®] Xeon [®] Silver 4216 processor	Y	Y	5YS93AA	1
Intel [®] Xeon [®] Silver 4215R processor	Y	Y	9VA81AA	1
Intel [®] Xeon [®] Silver 4214R processor	Y	Y	8BC96AA/AT	1
Intel [®] Xeon [®] Silver 4214 processor	Y	Y	5YS91AA	1
Intel [®] Xeon [®] Silver 4210R processor	Y	Y	8BC95AA	1
Intel [®] Xeon [®] Silver 4210 processor	Y	Y	5YS90AA	1
Intel [®] Xeon [®] Silver 4208 processor	Y	Y	5YS89AA	1
Intel [®] Xeon [®] Silver 4114 processor	Y	Y	1XM49AA	1
Intel [®] Xeon [®] Silver 4108 processor	Y	Y	1XM51AA	1
Intel [®] Xeon [®] Bronze 3206R processor	Y	Y	8BC93AA	1
Intel® Xeon® Bronze 3204 processor	Y	Y	5YS88AA	1

¹ Options kits available for second processor upgrade.





Supported Components

Disclaimers: When ordering two processors, the second processor must be the same as the first. Intel processor numbers are not a measurement of higher performance. Processor numbers differentiate features within each processor family, not across different processor families.

Note 1: Intel® DCPMM® (Data Center Persistent Memory) Supported.

Monitors / Displays	Factory Opti Configured Kit	
HP Z Display Z22n G2	Y	1JS05AA
HP Z Display Z23n G2	Y	1JS06AA
HP Z Display Z24i G2	Y	1JS08AA
HP Z Display Z24n G2	Y	1JS09AA
HP Z Display Z24nf G2	Y	1JS07AA
HP Z Display Z27n G2	Y	1JS10AA
HP Z Display Z27s (4K display)	Y	J3G07AA
Supported by all operating systems availab Screen size measured diagonally	le from HP	

Storage / Hard Drives

SAS Hard Drives	SAS Hard Drives for HP Workstations	Factory Configured	Option Kit	Option Kit Part Number	Support Notes
	HP 300GB 15k SAS SFF NOTE: SAS controller add-in card required	Y	Y	L5B74AA	

SATA Hard Drives		Factory Configured	Option Kit	Option Kit Part Number	Support Notes
	SATA (Serial ATA) Hard Drives for HP Workstations				
	500GB SATA 7200RPM 6Gb/s 3.5" HDD	Y	Y	LQ036AA	
	500GB SATA 7200RPM 6Gb/s OPAL2 SFF 3.5" HDD	Y	Y	D8N29AA	
	1TB SATA 7200RPM 3.5" HDD	Y	Y	LQ037AA	
	1TB SATA 7200RPM Ent 3.5" HDD	Y	Y	WOR10AA	
	2TB SATA 7200RPM HDD	Y	Y	QB576AA	
	2TB 7200RPM SATA 3.5in Enterprise	Y	Y	2Z274AA	
	4TB SATA 7200RPM Ent 3.5" HDD	Y	Y	K4T76AA	
	6TB SATA 7200RPM Ent 3.5" HDD	Y	Y	3DH90AA	
	8TB 7200RPM SATA 3.5in Enterprise NOTES:	Y	Y	2Z273AA	





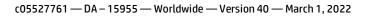
Supported Components

Up to (4) 3.5-inch 7200 rpm SATA drives: 500 GB, 1.0, 2.0, 4.0 TB; maximum system HDD storage: 16.0TB

Supported Components

SATA Solid State Drives		Factory Configured	Option Kit	Option Kit Part Number	Support Notes
	HP Solid State Drives (SSDs) for Workstations				
	HP 256GB SATA SSD	Y	Y	A3D26AA	
	HP 512GB SATA SSD	Y	Y	D8F30AA	
	HP 1TB SATA SSD	Y	Y	F3C96AA	
	HP 2TB SATA SSD	Y	Y	Y6P08AA/AT	
	HP 256GB SATA SED OPAL2 SSD	Y	Y	G7U67AA	
	HP 512GB SATA SED OPAL2 SSD	Y	Y	N8T26AA	
	HP 240GB SATA Enterprise SSD	Y	Y	T3U07AA	
	HP 480GB SATA Enterprise SSD	Y	Y	T3U08AA	
	HP 960GB 2.5in Enterprise SATA-3 SSD	Y	Y	1W6P8AA	
	1920GB 2.5in Enterprise SATA-3 SSD	Y	Y	1W6P9AA	

PCIe Solid State Drives	PCIe SSDs for HP Workstations	Factory Configured	Option Kit	Option Kit Part Number	Support Notes
		V	v		4
	HP Z Turbo Drive 256GB MLC Z4/Z6 G4 SSD Kit	Y	Y	1PD56AA	4
	HP Z Turbo Drive 512GB MLC Z4/Z6 G4 SSD Kit	Y	Y	1PD57AA/AT	4
	HP Z Turbo Drive 1TB MLC Z4/Z6 G4 SSD Kit	Y	Y	1PD58AA	4
	HP Z Turbo Drive 256GB TLC Z4/Z6 G4 SSD Kit	Y	Y	1PD59AA/AT	
	HP Z Turbo Drive 512GB TLC Z4/Z6 G4 SSD Kit	Y	Y	1PD60AA	
	HP Z Turbo Drive 1TB TLC Z4/Z6 G4 SSD Kit	Y	Y	1PD61AA	
	HP Z Turbo Drive 2TB TLC Z4/Z6 G4 SSD Kit	Y	Y	ЗКРЗ9АА	
	HP Z Turbo Drive 256GB Z4/Z6 G4 SED Kit	Ν	Ν	EOL	4
	HP Z Turbo Drive 512GB Z4/Z6 G4 SED Kit	Ν	Ν	EOL	4
	HP Z Turbo Drive 1TB TLC Z4/Z6 G4 SED Kit	Y	Y	6YT76AA	
	HP Z Turbo Drive 1TB TLC Z4/Z6 G4 SED Module	Y	Y	6YT79AA	
	HP Z Turbo 2TB SED OPAL2 TLC M.2 Z4/Z6 SSD	Y	Y	2Y7W6AA	
	HP 256GB M.2 2280 PCIe NVMe TLC SSD Z2/Z4/Z6 Kit	Y	Y	8PE68AA	3
	HP 512GB M.2 2280 PCIe NVMe TLC SSD Z2/Z4/Z6 Kit	Y	Y	8PE69AA	3
	HP 1TB M.2 2280 PCIe NVMe TLC SSD Z2/Z4/Z6 Kit	Y	Y	8PE70AA	3
	HP 256GB M.2 2280 PCIe NVMe TLC SSD Module	Ν	Y	8PE62AA	2
	HP 512GB M.2 2280 PCIe NVMe TLC SSD Module	Ν	Y	8PE63AA	2
	HP 1TB M.2 2280 PCIe NVMe TLC SSD Z2 Module	Ν	Y	8PE64AA	2
	HP 2TB PCIe NVME TLC M.2 Z4/6 G4 SSD	Y	Y	35F74AA	
	HP Z Turbo Drive Dual Pro				
	HP Z Turbo Drive Dual Pro 256GB TLC SSD	Y	Y	4YF60AA	3
	HP Z Turbo Drive Dual Pro 512GB TLC SSD	Y	Y	4YF61AA	3
	HP Z Turbo Drive Dual Pro 1TB TLC SSD	Υ	Y	4YF62AA	3





Supported Components

HP Z Turbo Drive Dual Pro 2TB TLC SSD	Y	Y	4YF63AA	3
HP 256GB M.2 2280 PCIe NVMe TLC SSD Dual Pro Kit	Y	Y	8PE74AA	3
HP 512GB M.2 2280 PCIe NVMe TLC SSD Dual Pro Kit	Y	Y	8PE75AA	3
HP 1TB M.2 2280 PCIe NVMe TLC SSD Dual Pro Kit	Y	Y	8PE76AA	3
HP Z Turbo Drive Quad Pro				
HP Z Turbo Drive Quad Pro 2x256GB PCIe TLC SSD	Y	Y	4YZ38AA	1
HP Z Turbo Drive Quad Pro 2x512GB PCIe TLC SSD	Y	Y	4YZ39AA	1
HP Z Turbo Drive Quad Pro 2x1TB PCIe TLC SSD	Y	Y	4YZ40AA	1
HP Z Turbo Drive Quad Pro 2x2TB PCIe TLC SSD	Y	Y	3KP42AA	
HP Z Turbo Drive Quad Pro 256GB SSD module	Ν	Y	N2N00AA	2
HP Z Turbo Drive Quad Pro 512GB SSD module	Ν	Y	N2N01AA	2
HP Z Turbo Drive Quad Pro 1TB SSD module	Ν	Y	T9J00AA	2
HP Z Turbo Drive Quad Pro 2TB SSD module	Ν	Y	3KP43AA	
Intel® 905p Series SSD (Optane SSD)				
Intel® Optane SSD 905p 280GB AiC**	Y	Y	2SC47AA	
Intel® Optane SSD 905p 480GB AiC**	Y	Y	2SC48AA	
Intel® Optane SSD 905p 380GB M.2 SSD Module	Y	Y	6LA66AA	

Note 1: Dual M.2 SSD modules plus carrier and heat sink Note 2: M.2 SSD module only, for Quad Pro or Dual Pro carrier Note 3: Single M.2 SSD module plus dual carrier and heat sink Note 4: These M.2 SSD kits and module are End of Life and no longer available. ** PCIe card installed in standard PCIe x4 slot

Hard Drive Controllers		Factory Configured	Option Kit	Option Kit Part Number	Support Notes
	SAS Controller				
	MicroSemi SmartHBA2100-4i4e SAS Controller	Y	Y	1FV90AA	

Graphics

	Factory Configured	Option Kit	Option Kit Part Number	Support Notes	Supported # of cards
Graphics Cable Adapters					
HP DisplayPort to VGA Adapter	Y	Y	AS615AA		
HP DisplayPort to HDMI Adapter	Y	Y	K2K92AA		
HP DisplayPort to Dual Link DVI Adapter	Y	Y	NR078AA		1
HP DisplayPort to DVI-D Adapter	Y	Y	FH973AA		1
HP DisplayPort to DVI-D Adapter (2-pack)	Y	Ν			1
HP DisplayPort to DVI-D Adapter (4-pack)	Y	Ν			1
HP DisplayPort to DVI-D Adapter (6-pack)	Y	Ν			1
NVIDIA [®] SLI 3-slot Graphics Connector	Y	Y	2YY85AA		1



Supported Components

Ν	Y	6FY13AA	2
Y	Y	6FY14AA	2
Y	Y	340L3AA	2
Y	Y	1ME43AA	2
Y	Y	3ME25AA	2
Y	Y	340K8AA	2
Y	Y	340K9AA	2
Y	Y	1ME01AA	3
Y	Y	1ME41AA	2
Y	Y	6YT67AA	2
Y	Y	6YT68AA	2
	Y Y Y Y Y Y Y Y	Y Y Y Y Y Y Y Y Y Y Y Y Y Y Y Y Y Y	Y Y 6FY14AA Y Y 340L3AA Y Y 340K8AA Y Y 340K8AA Y Y 340K9AA Y Y 1ME01AA Y Y 1ME41AA Y Y 6YT67AA

AMD Radeon™ Pro WX 3200 4GB Graphics	Y	Y	6YT68AA	2
NVIDIA [®] T1000 4 GB 4mDP Graphics	Y	Y	20X22AA/AT	2
NVIDIA RTX A2000 6 GB 4mDP Graphics	Y	Y	340L0AA	3
High End 3D				
NVIDIA [®] Quadro RTX 4000 8GB Graphics	Y	Y	5JV89AA	2
NVIDIA [®] RTX A4000 16 GB 4DP Graphics	Y	Y	20X24AA/AT	2
NVIDIA® RTX A4500 20 GB GDDR6 4DP Graphics	Y	Y	5S458AA/AT	2
AMD Radeon™ Pro W5500 8GB Graphics	Y	Y	9GC16AA/AT	2
AMD Radeon™ Pro W5700 8GB Graphics	Y	Y	9GC15AA/AT	1
Ultra High-End 3D				
NVIDIA [®] Quadro RTX 5000 16GB Graphics	Y	Y	5JH81AA	1
NVIDIA [®] RTX A5000 24 GB Graphics	Y	Y	20X23AA	2
NVIDIA [®] RTX A6000 48 GB 4DP Graphics	Y	Y	2S6U3AA	1
AMD Radeon Pro W6800 32 GB Graphics	Y	Y	340K7AA	1
NVIDIA [®] Quadro [®] Sync II	Y	Y	1WT20AA	

Memory		SL Processor	CL Processor	Factory Configured	Option Kit	Option Kit Part Number	Support Notes
	DDR4-2666 ECC Registered DIMMs						
	8GB (1x8GB) DDR4-2666 ECC Reg Memory	Y	Ν	Y	Y	1XD84AA	1,2
	16GB (1x16GB) DDR4-2666 ECC Reg Memory	Y	Ν	Ν	Y	1XD85AA	1,2
	32GB (1x32GB) DDR4-2666 ECC Reg Memory	Y	Ν	Ν	Y	1XD86AA	1,2
	DDR4-2933 ECC Registered DIMMs						
	8GB (1x8GB) DDR4-2933 ECC Reg Memory	Y	Y	Y	Y	5YZ56AA	1,2
	16GB (1x16GB) DDR4-2933 ECC Reg Memory	Ν	Y	Ν	Y	5YZ54AA	1,2
	32GB (1x32GB) DDR4-2933 ECC Reg Memory	Ν	Y	Ν	Y	5YZ55AA	1,2
	64GB (1x64GB) DDR4-2399 ECC Reg Memory	Ν	Y	Ν	Y	5YZ57AA	1,2

SL Processor: Are processors formerly known as Intel[®] Skylake that are sold under the model name Intel[®] Xeon[®] SP: Platinum 8100, Gold 6100, Gold 5100, Silver 4100 and Bronze 3100 Family

Option Option Kit Part Support

Supported Components

CL Processor: Are processors formerly known as Intel[®] Cascade Lake that are sold under the model name Intel[®] Xeon[®] SP: Platinum 8200, Gold 6200, Gold 5200, Silver 4200 and Bronze 3200 Family

NOTES:

1: For details on the supported memory configurations on the HP Z6 G4 Workstation, please refer to the System Technical Specifications - System Board section of this document.

Each processor supports up to 6 channels of DDR4 memory. To realize full performance at least 1 DIMM must be inserted into each channel.

With single-processor configurations, 6 DIMM slots are available. 6 additional DIMM slots are available with the 2nd CPU & Memory Module.

The CPUs determine the speed at which the memory is clocked. If a 2400MT/s capable CPU is used in the system, the maximum speed the memory will run at is 2400MT/s, regardless of the specified speed of the memory.

The Z6 G4 is designed to work ONLY with DDR4 memory. The system will not work with DDR3 memory.

2: Z6 G4 configurations that include a 2nd CPU require the HP Z6 Memory Cooling Solution, which is available both CTO (2JA81AV) and AMO (2HW44AA). Z6 G4 configurations that include greater than 32GB total system memory require the HP Z6 Memory Cooling Solution, which is available both CTO (2JA81AV) and AMO (2HW44AA).

NOTE: Factory-configured CTO (xxxxxAV) and aftermarket AMO (xxxxxAA, xxxxAT) HP memory part numbers designated as "2666" may ship with "2933" or "3200" speed memory components. Similarly, HP Memory part numbers designated as "2933" may ship with "3200" speed memory. This does not affect HP part number availability, nor does it affect system performance or operation. All hardware configurations currently supporting HP memory part numbers designated as "2666" or 2933 have been fully qualified to work with fast speed memory and are fully supported by HP under standard support terms.

NVDIMM Memory

,		Configured	Kit	Number	Notes
	Intel® Optane™ DC Persistent Memory (DCPMM)				
	128GB (1x128GB) DC Persistent Memory Module	Y	Y	9NH78AA	1
	256GB (2x128GB) DC Persistent Memory Configuration	Y	Ν		1
	512GB (4x128GB) DC Persistent Memory Configuration	Y	Ν		1,2

Factory

NOTE 1: Supported only with Xeon 82xx, 62xx, 52xx and 4215/4215R processors.

- a. Available as factory configured in Memory Mode or Storage Mode.
- b. Systems configured with DCPMM memory will operate the memory subsystem at 2666 MT/s.
- c. Operating System Support:
 - i. Windows 11 Pro for Workstations with all updates applied
 - ii. Windows 10 Pro for Workstations v1903 or later with all updates applied.
 - iii. Linux OS support may be found in the Linux Hardware Support Matrix.
- d. Detailed setup, security and support information may be found in the Intel[®] Optane[™] DC Persistent Memory: Configuration and Setup on HP Z6 G4 and Z8 G4 Workstation_white paper.
- e. DCPMM solutions require additional DRAM memory to be included in the solution:
 - i. Systems configured with DCPMM in Memory Mode will include DRAM memory to be used as cache. The amount of included DRAM memory is based on an 8:1 DCPMM to DRAM capacity ratio.
 - ii. Systems configured with DCPMM in Storage Mode will require DRAM System Memory to be ordered separately.
 - iii. DCPMM Memory will report approximately 2% less than advertised capacity .
- f. Total Memory (DCPMM + DRAM) per processor must be <= 1TB or 2TB per dual processor system.



Supported Components

- i. When configured in memory mode, additional DRAM does not count against maximum processor memory.
- g. Maximum number of DCPMM modules in a Z6G4 is 4 per processor.
- h. Customer is responsible for additional required DRAM when adding DCPMM modules in Memory Mode.
- i. HP Z6G4 configured with some AMD Graphics are limited to 1TB of total DCPMM and DRAM memory. See AMD Graphics specifications for details.

NOTE 2: Requires 2nd processor option.

Multimedia and Audio Devices



Supported Components

Multimedia and Audio Devices

	Option Kit			
	Factory Configured Option Kit	Part Number	Support Notes	
Integrated Realtek HD ALC221 Audio	Y N			

Optical and Removable Storage

	Factory Configured	Option Kit	Option Kit Part Number	Support Notes
HP SlimTray Optical Drives				
HP 9.5mm Slim Blu Ray Disc Writer	Y	Y	K3R65AA	
HP 9.5mm Slim DVD ROM	Y	Y	K3R63AA	
HP 9.5mm Slim DVD Writer	Y	Y	K3R64AA	
HP Half Height Optical Drives				
HP HH DVD Writer (16X RW DVD-R)	Ν	Y	4AR67AA	
HP SD Card Reader				
HP SD 4 Card Reader	Y	Y	YOL99AA	
HDD Frame/Carriers				
HP DX175 Removable HDD Carrier	Ν	Y	1ZX72AA	
HP DX175 Removable HDD Frame/Carrier	Ν	Y	1ZX71AA	
NVMe Frame/Carrier				
HP QX310 Removable NVMe Frame/Carrier w/PCIe card	Y	Ν	8GQ89AA/AT	
HP QX310 Removable Carrier only	Ν	Y	8GQ91AA/AT	

Actual speeds may vary. No support for DVD-RAM (DVD Writer). Does not permit copying of commercially available DVD movies or other copyright protected materials. Intended for creation and storage of your original material and other lawful uses. Double Layer discs can store more data than single layer discs. However, double-layer discs burned with this drive may not be compatible with many existing single-layer DVD drives and players.

With Blu-ray, certain disc, digital connection, compatibility and/or performance issues may arise, and do not constitute defects in the product. Flawless playback on all systems is not guaranteed. In order for some Blu-ray titles to play, they may require a DVI or HDMI digital connection and your display may require HDCP support. HD-DVD movies cannot be played on this workstation.

Option Kit Factory Part Configured Option Kit Number Support Notes HP i350-T2 PCIe Dual Port Gigabit NIC Υ Υ V4A91AA Intel[®] i350-T4 PCIe 4-Port Gigabit NIC Υ W8X25AA Ν Intel® Ethernet I210-T1 PCIe x1 Gb NIC Υ Υ E0X95AA Aquantia® NBASE-T 5GbE PCIe NIC Ν Υ 1PM63AA Υ γ HP Dual Port 10GBase-T NIC Module 1QL49AA Intel® 8265 802.11 a/b/g/n/ac + BT PCIe WLAN Ν Υ 1QL48AA

Networking and Communications



Supported Components

Intel [®] X550-T2 10GbE Dual Port NIC	Y	Y	1QL46AA	
Intel [®] X710-DA2 10GbE SFP+ Dual Port NIC	Y	Y	1QL47AA	1
HP 10GbE SFP+ SR Transceiver	Y	Y	C3N53AA	
Intel® Wi-Fi 6 AX200 & BT PCIe	Ν	Y	7CE01AA	1
Intel AX210 Wi-Fi 6e non-vPro +Bluetooth 5.2 External Antenna WLAN	Ν	Y	340L7AA	
Allied Telesis AT-2914SX/LC-901 1GB LC Fiber NIC Note 1: Windows 7 is NOT supported	Y	Y	1C7Q2AA	

Racking and Physical Security



Supported Components

Racking and Physical Security

	Factory Configured	Option Kit	Option Kit Part Number	Support Notes
HP Z4/Z6 Side Panel Barrel Keylock	Y	Ν		
HP Solenoid Lock / Hood Sensor	Y	Ν		
HP Z4/Z6 Depth Adjustable Fixed Rail Rack Kit	Ν	Y	2HW42AA	
HP Z2 Mini/Z2 TWR/Z4/Z6 Dept Adj Fixed Rail Rack Kit		Y	2A8Y5AA	
HP Keyed Cable Lock 10mm	Ν	Υ	T1A62AA	

Input Devices

	Factory Configured	Option Kit	Option Kit Part Number	Support Notes
HP Wireless Business Slim Keyboard and Mouse	Y	Y	N3R88AA	
Business Slim PS/2 Wired Keyboard	Y	Y	N3R86AA	
USB Business Slim Wired Keyboard	Y	Y	N3R87AA	
USB Premium Wired Keyboard	Y	Y	Z9N40AA	
USB Wired SmartCard CCID Keyboard	Y	Y	E6D77AA	
HP Optical USB Mouse	Y	Y	QY777AA	
HP PS/2 Mouse	Y	Y	QY775AA	
HP USB Hardened Mouse	Y	Y	P1N77AA	
HP Creator 935 Black Wireless Mouse	Ν	Y	1D0K8AA	
HP Wired 320M Mouse	Y	Y	9VA80AA	

Other Hardware

	Factory Configured	Option Kit	Option Kit Part Number	Support Notes
HP ENERGY STAR [®] Certified Configuration	Y			
HP Z Premium Front I/O 2xUSB-A 2xUSB-C	Y	Y	1XM32AA	
HP Z6 G4 Memory Cooling Solution	Y	Y	2HW44AA	Note 1
HP Internal USB Port Kit	Ν	Y	EM165AA	Note 2
HP eSATA 2 port PCI Bulkhead Kit	Y	Y	GM110AA	
HP Serial Port Adapter	Y	Y	PA716A	
HP Workstation Mouse Pad	Y			

Note 1: Z6 G4 configurations that include a 2nd CPU require the HP Z6 Memory Cooling Solution, which is available both CTO (2JA81AV) and AMO (2HW44AA). Z6 G4 configurations that include greater than 32GB total system memory require the HP Z6 Memory Cooling Solution, which is available both CTO (2JA81AV) and AMO (2HW44AA).

Note 2: The HP Internal USB Port kit has a single USB 2.0 type A connector.



Supported Components

Application Software		Factory Configured	Option Kit	Option Kit Part Number	Support Notes					
	Sobey Video Editing SW	Y	Ν							
	HP ZCentral Remote Boost	Ν	Ν							
	Data Science Stack	Y	Ν		1, 2					
	WSL2/Ubuntu Data Science Stack	Y	Ν		1, 3					
	*Not all Application Software for Z Desktop Workstations is included with purchase. Note 1: Only available with NVIDIA graphics cards selections. Note 2: Only available with Ubuntu 20.04 LTS preinstall. Note 3: Only available with Windows 10 Pro for Workstations or Windows 11 Pro for Workstations.									



Supported Components

Operating Systems		Support Notes
	Windows 11 Pro for Workstations	Note 4,1
	Windows 10 Pro for Workstations	Note 3,4,1
	Ubuntu 20.04 LTS	Note 2
	HP Linux [®] Installer Kit	Note 2
	Red Hat® Enterprise Linux® (RHEL) Workstation - Paper License (1yr)	Note 2,5
	 NOTE 1: Available with Windows Subsystem for Linux® (WSL2). NOTE 2: For detailed Linux® OS/hardware support information, see: http://www.hp.com/support/linux_hardware_matrix NOTE 3: Device comes with Windows 10 and a free Windows 11 upgrade or may b Windows 11. Upgrade timing may vary by device. Features and app availability may Certain features require specific hardware (see Windows 11 Specifications). NOTE 4: Not all features are available in all editions or versions of Windows. Syste upgraded and/or separately purchased hardware, drivers, software or BIOS update advantage of Windows functionality. Windows is automatically updated and enable internet and Microsoft account required. ISP fees may apply and additional require over time for updates. See http://www.windows.com. NOTE 5: This second OS must be ordered with the HP Linux® Installer Kit as the fire 	ay vary by region. Ems may require te to take full led. High speed ements may apply

System Board

System Board	
System Board Form	Main System Board:
Factor	24 x 31 cm
	9.6 x 12.2 inches
	2nd CPU/Memory Board (optional):
	14.9 x 29.2 cm
	5.85 x 11.50 inches
Processor Socket	FCLGA3647 (Socket P)
	1st CPU on system board
	2nd CPU on optional 2nd CPU/Memory Module
CPU Bus Speed	UPI: Up to 10.4GT/second, depending on processor
Chipset	Intel [®] C622 Chipset
Super I/O Controller	Nuvoton SIO15
Memory Expansion Slots	6 on system board (CPU0) + 6 on optional 2nd CPU/Memory Module (CPU1)
Memory Type Supported	DDR4 R-DIMM (Registered), ECC: 8GB, 16GB, 32GB, and 64GB

Memory Modes	NUMA (Non-Uniform Memory Architecture), Memory Node Interleave
Memory Speed	2133MT/s, 2400MHz, 2666MT/s, and 2933MT/s
Supported	

Available Memory Configurations:

			Single Pi	ocessor			
		Top Slots		В	ottom Slo	ts	
Capacity	DIMM1	DIMM2	DIMM3	DIMM4	DIMM5	DIMM6	Perf Rating
8 GB	8 GB						Fair
16 GB	8 GB					8 GB	Good
24 GB	8 GB	8 GB	8 GB				Better
32 GB	8 GB		8 GB	8 GB		8 GB	Better
32 GD	16 GB					16 GB	Good
48 GB	8 GB	8 GB	8 GB	8 GB	8 GB	8 GB	Best
40 GD	16 GB	16 GB	16 GB				Better
64 GB	16 GB		16 GB	16 GB		16 GB	Better
04 GB	32 GB					32 GB	Good
96 GB	16 GB	16 GB	16 GB	16 GB	16 GB	16 GB	Best
90 GB	32 GB	32 GB	32 GB				Better
128 GB	32 GB		32 GB	32 GB		32 GB	Better
192 GB	32 GB	32 GB	32 GB	32 GB	32 GB	32 GB	Best
256 GB	64 GB		64 GB	64 GB		64 GB	Better
384 GB	64 GB	64 GB	64 GB	64 GB	64 GB	64 GB	Best

Dual Processor

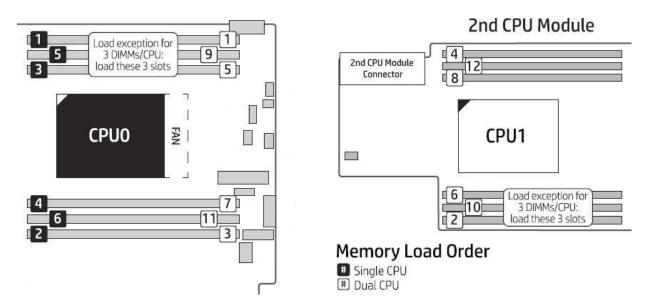
		CPU 0 CPU 1											
	Top Slots			Во	ttom Slo	ots		Fop Slot	s	Во	ttom Slo	ots	
Capacity	DIMM 1	DIMM 2	DIMM 3	DIMM 4	DIMM 5	DIMM 6	DIMM 1	DIMM 2	DIMM 3	DIMM 4	DIMM 5	DIMM 6	Rating
16 GB	8 GB						8 GB						Fair
32 GB	8 GB					8 GB	8 GB					8 GB	Good
48 GB	8 GB	8 GB	8 GB				8 GB	8 GB	8 GB				Better
64 CP	8 GB		8 GB	8 GB		8 GB	8 GB		8 GB	8 GB		8 GB	Better
64 GB	16 GB					16 GB	16 GB					16 GB	Good
06.60	8 GB	8 GB	8 GB	8 GB	8 GB	8 GB	8 GB	8 GB	8 GB	8 GB	8 GB	8 GB	Best
96 GB	16 GB	16 GB	16 GB				16 GB	16 GB	16 GB				Better
128 GB	16 GB		16 GB	16 GB		16 GB	16 GB		16 GB	16 GB		16 GB	Better
120 00	32 GB					32 GB	32 GB					32 GB	Good
192 GB	16 GB	16 GB	16 GB	16 GB	16 GB	16 GB	16 GB	16 GB	16 GB	16 GB	16 GB	16 GB	Best
192 GB	32 GB	32 GB	32 GB				32 GB	32 GB	32 GB				Better
256 GB	32 GB		32 GB	32 GB		32 GB	32 GB		32 GB	32 GB		32 GB	Better
200 UD	64 GB					64 GB	64 GB					64 GB	Best
204 CP	32 GB	32 GB	32 GB	32 GB	32 GB	32 GB	32 GB	32 GB	32 GB	32 GB	32 GB	32 GB	Better
384 GB	64 GB	64 GB	64 GB				64 GB	64 GB	64 GB				Best
512 GB	64 GB		64 GB	64 GB		64 GB	64 GB		64 GB	64 GB		64 GB	Fair
768 GB	64 GB	64 GB	64 GB	64 GB	64 GB	64 GB	64 GB	64 GB	64 GB	64 GB	64 GB	64 GB	Good



System Technical Specifications

Memory Loading Order:

Load Order for Single and Dual Processor Configuration



Maximum MemorySupports up to 768 GB DDR4-2933 ECC RAM* (transfer rates up to 2933MT/s) and 384 GB DDR4-2666 ECC
RAM (transfer rates up to 2666MT/s).

Memory Configuration (Supported)

- Only Registered ECC DIMMs are supported.
- Do not install memory modules into memory slots if corresponding processor is not installed.
- Dual processor configurations with memory modules installed for only one processor is not supported.

NotesFor systems installed with Microsoft Windows 7 (Ultimate, Enterprise or Pro), the maximum accessible
system memory is 192GB

*768 GB configuration requires 2 CPUs configuration.

NVDIMM Memory

Intel® Optane™ DC Persistent Memory is available factory configured in the following capacities:

- 128GB (1x128GB) Single Processor Configuration
- 256GB (2x128GB) Single Processor Configuration
- 512GB (4x128GB) Dual Processor Configuration

NOTES:

- a. Supported only with Xeon 82xx, 62xx, 52xx and 4215/4215R processors.
- b. Available as factory configured in Memory Mode or Storage Mode.
- c. Systems configured with DCPMM memory will operate the memory subsystem at 2666 MT/s.
- d. Operating System Support:
 - i. Windows 11 Pro for Workstations with all updates applied.
 - ii. Windows 10 Pro for Workstations v1903 or later with all updates applied.
 - iii. Linux OS support may be found in the Linux Hardware Support Matrix.
- e. Detailed setup, security and support information may be found in the Intel[®] Optane[™] DC Persistent Memory: Configuration and Setup on HP Z6 G4 and Z8 G4 Workstation white paper.
- f. DCPMM solutions require additional DRAM memory to be included in the solution:



System Technical Specifications

- Systems configured with DCPMM in Memory Mode will include DRAM memory to be used as cache. The amount of included DRAM memory is based on an 8:1 DCPMM to DRAM capacity ratio.
- ii. Systems configured with DCPMM in Storage Mode will require DRAM System Memory to be ordered separately.
- iii. DCPMM Memory will report approximately 2% less than advertised capacity.
- g. Total Memory (DCPMM + DRAM) per processor must be <= 1TB or 2TB per dual processor system.
 - When Configured in Memory Mode, additional DRAM does not count against maximum processor memory.
 - ii. Maximum number of DCPMM modules in a Z6G4 is 4 per processor.
- h. Customer is responsible for additional required DRAM when adding DCPMM modules in Memory Mode.
- i. HP Z6G4 configured with some AMD Graphics are limited to 1TB of total DCPMM and DRAM memory. See AMD Graphics specifications for details.

PCI Express Connectors Slot 0:

Mechanical-only, for use with devices that require only rear bulkhead mounting or when 2nd CPU riser is installed

Slot 1:

PCI Express Gen3 x4 - CPU with open-ended connector*

Slot 2:

PCI Express Gen3 x16 - CPU

Slot 3:

PCI Express Gen3 x4 - PCH with open-ended connector*

Slot 4:

PCI Express Gen3 x8 – CPU with open-ended connector (slot converts to x4 electrical when SSD is installed in 2nd M.2 slot)*

Slot 5:

PCI Express Gen3 x16 - CPU

Slot 6:

PCI Express Gen3 x4 - PCH with open-ended connector*

M.2 Slot 1: M.2 PCIe Gen 3 x4 - CPU up to 80mm storage devices

M.2 Slot 2: M.2 PCIe Gen 3 x4 - CPU up to 80mm storage devices

* Open-ended connector allows a greater bandwidth (e.g. x16) card to be installed physically into a lower bandwidth connector/slot.

Supported Drive Interfaces	SATA	6 SATA @6Gb/s, supports RAID 0, 1, 5, & 10
	Serial Attached SCSI	Requires Optional PCIe card
	Factory Configured RAID	SATA RAID 0 Striped Array SATA RAID 1 Mirrored Array SATA RAID 10 Striped/Mirrored



System Technical Specifications

Notes: Factory integrated Intel[®] SATA RAID is Microsoft Windows only. External SATA (eSATA) Supported on all SATA ports configurable with optional eSATA* cable kit * hot plug / hot swap not supported with eSATA Network Controller Integrated Intel® Supports the following management functionalities: Intel® AMT11.2, TXT, DASH I219LM GbE LAN 1.1, WOL, VLAN, and PXE 2.1 Integrated Intel X722 Data rates supported: 1000 Mb/s for 1GbE Compliance IEEE 802.1as/1588v2, 802.1p, 802.1Q, 802.3, 802.3ab, 802.3az, 802.3x Up to 16 UDP/TCP programmable filters Bus architecture: PCIe 3.0 **UEFI and PXE Boot ROM support** Intel iWARP Support (RDMA) Network transfer rates: 1000BASE-T (full-duplex) 2000 Mb/s Management capabilities: WOL (Excluding Max Power Savings), auto MDI crossover, PXE, Quad Hash filtering, RSS, Advanced cable diagnostics USB Connector(s) Front Front I/O Entry: 4 USB 3.1 Gen1 (Left-most Port has Charging Capability) Front I/O Premium: 2x USB 3.1 Gen1, 2x USB 3.1 Gen2 Type-C[™] (Left-most Port has Charging Capability) Charging Ports provide 1.5 Amps @ 5 Volts • Standard USB Type A Ports provide 900mA @ 5 Volts USB Type C Ports provide 3 Amps @ 5 Volts and adhere to the Power Delivery 3.0 specification. Rear 6 USB 3.1 G1 Type A Internal 1 USB 3.1 G1 single-port header 1 USB 2.0 single-port header 1x USB 2.0 dual-port header Integrated Graphics No **HD Integrated Audio** Realtek ALC221 **Flash ROM** Yes **CPU Fan Header** One for each CPU socket Rear Chassis Fan Header Yes **Front PCI Fan Header** Yes CMOS Battery Holder -Yes Lithium Trusted Platform Module (TPM) 2.0 (Infineon SLB 9670) Integrated Trusted Platform Module **Common Criteria EAL4+ Certified** FIPS 140-2 Certified (firmware v7.85) TPM Certified products list: https://trustedcomputinggroup.org/membership/certification/tpm-certifiedproducts/ **Power Supply Headers** Yes

Power Switch, Power LED Yes & Hard Drive LED Header Clear Password Jumper Yes



-			
Serial Port	1 internal header		
Parallel Port	No		
Keyboard/Mouse	USB or PS/2		
Hood Lock Header	Yes		
Hood Sensor Header	Yes		
Memory Fan	1 Memory Fan Header pe	r CPU	
AUX IN (audio)	No		
Z6 Required Power Sup	ply Info		
Power Supply		1000W 90% Efficie	nt, Custom PSU
rower Suppry		(Wide Ranging,	Active PFC)
Operating Voltage Rang	je	90–269	VAC
Rated Voltage Range		100-127 VAC	118 VAC
Naleu vollaye nanye		200-240 VAC	
Rated Line Frequency		50-60 Hz	400 Hz
Operating Line Frequen	cy Range	47-66 Hz	393-407 Hz
		12 A @ 100-127 VAC	
Rated Input Current		6.3 A @ 200-240 VAC	12A @ 118 VAC
Heat Dissipation		Typical = 246	57 btu/hr
(Configuration and softwa	ire dependent)	Maximum = 41	112 btu/hr
Power Supply Fan		80x25 mm vari	iable speed
ENERGY STAR [®] Qualifie (Configuration depende		Yes	
		Yes, 90% E	fficient
00 DI LIC® Compliant		The Z6 G4 1000W power supply efficient	ncy report can be found at this link:
80 PLUS [®] Compliant		https://plugloadsolutions.co	m/psu_reports/HP_D15-
		1K0P1A_1000W_ECOS%	204838_Report.pdf
FEMP Standby Power Co		Yes	
(<1W in S5 – Power Off)			
EuP Compliant @ 230V (<0.5 W in S5 – Power O)ff)	Yes	
CECP Compliant @ 220	-		
(<4W in S3 – Suspend to		Yes; Configuratio	on dependent
Power Consumption in s	sleep mode		
	STAR®) – Suspend to RAM	<= 20	W
(S3) (Instantly Available PC)		-	
Built-in Self Test LED		Yes	
Surge Tolerant Full Ran	aina Power Sunnly		
(withstands power surg		Yes	
Sensor Header		Integrated in Front User Interface (Power	r Switch, Power LED, HDD LED,
		Speaker) Cable	
Integrated Gigabit Ethe	rnet	Integrated Intel [®] I219LM GbE LAN	
Clear CMOS Button		Yes	



System Technical Specifications

System Configuration

Example Z6 G4	Processor	1x Intel Xeon	1x Intel Xeon 3104 (Six-core)						
Configuration #1	Memory	1x 8GB DDR4-2666 (Registered DIMM)							
	Graphics	1x NVIDIA Qua	dro P400						
	Disks / Optical	1x 500GB SAT	A 7200 ; 1x Slin	n DVD-ROM SA	ATA				
	Power Supply	1000W 90% c	ustom PSU						
	Other	NA							
		11	5 VAC	230	VAC	100	VAC		
Energy Consumption		LAN Enabled	LAN Disabled	LAN Enabled	LAN Disabled	LAN Enabled	LAN Enabled		
	Windows Idle (SO)	54	.109	54.	586	54.	906		
	Windows Busy Typ(SO)	94.256		94.	94.275		94.043		
	Windows Busy Max (SO)	95.992		95.268		95.643			
	Sleep (S3)	6.219	6.205	6.319	6.306	6.334	6.239		
	Off (S5)	3.354	3.343	3.521	3.341	3.350	3.342		
	Zero Power Mode (ErP)	0.	209	0.388		0.195			
		115	5 VAC	230 VAC		100 VAC			
Heat Dissipation		LAN Enabled	LAN Disabled	LAN Enabled	LAN Enabled	LAN Disabled	LAN Enabled		
(Btu/hr)	Windows Idle (SO)	184	1.619	186	.247	187.339			
	Windows Busy Typ(SO)	321	.601	321	.666	320	.875		
	Windows Busy Max (SO)	327	7.524	325	.054	326.334			
1	Sleep (S3)	21.219	21.171	21.561	21.516	21.611	21.287		
1	Off (S5)	11.444	11.406	12.014	11.399	11.430	11.403		
	Zero Power Mode (ErP)	0.	713	1.3	323	0.0	565		

Example Z6 G4	Processor	1x Intel Xeon 4108 (Eight-core)									
Configuration #2	Memory	4x 8GB DDR4-2666 (Registered DIMM)									
	Graphics	1x NVIDIA Quadro P2000									
	Disks / Optical	2x 1TB SATA 7	7200 ; 1x Slim D	VDRW SATA							
	Power Supply	1000W 90% c	ustom PSU								
	Other	NA	NA								
Energy Consumption		115	5 VAC	230	VAC	100	VAC				
(Watts)		LAN Enabled	LAN Disabled	LAN Enabled	LAN Disabled	LAN Enabled	LAN Enabled				
	Windows Idle (SO)	61.661		61.531		61.354					
	Windows Busy Typ(SO)	168.665		167.375		166.535					
	Windows Busy Max (SO)	166.097		163.682		169.674					
	Sleep (S3)	7.231	7.177	7.229	7.217	7.324	7.248				
	Off (S5)	3.376	3.366	3.527	3.512	3.354	3.350				
	Zero Power Mode (ErP)	0.211		0.3	86	0.195					
		115	5 VAC	230 VAC		100 VAC					
Heat Dissipation		LAN Enabled	LAN Disabled	LAN Enabled	LAN Enabled	LAN Disabled	LAN Enabled				
(Btu/hr)	Windows Idle (SO)	210	210.387		.944	209.340					



Windows Busy Typ(SO)	575.485 576.959		571.084 575.543		568.217 578.928	
Windows Busy Max (SO)						
Sleep (S3)	24.672	24.488	24.665	24.624	24.989	24.730
Off (S5)	11.519	11.484	12.034	11.983	11.443	11.430
Zero Power Mode (ErP)	0.720		1.317		0.665	

Example Z6 G4	Processor	1x Intel Xeon	6136 (Twelve-c	ore)						
Configuration #3	Memory	6x 8GB DDR4	-2666 (Register	red DIMM)						
ENERGY STAR	Graphics	1x NVIDIA Qua	adroP4000							
QUALIFIED	Disks/Optical	2x 1TB SATA 7200; 1x Slim DVDRW SATA								
	Power Supply	1000W 90% c	ustom PSU							
	Other	NA								
Energy Consumption		115	5 VAC	230	VAC	100	VAC			
(Watts)		LAN Enabled	LAN Disabled	LAN Enabled	LAN Disabled	LAN Enabled	LAN Enabled			
	Windows Idle (SO)	79	.074	79.	109	79.	938			
	Windows Busy Typ(SO)	324.975		317	317.991		327.451			
	Windows Busy Max (SO)	328.268		320.296		329.668				
	Sleep (S3)	7.847	7.756	7.878	7.826	7.931	7.852			
	Off (S5)	3.353	3.348	3.535	3.489	3.373	3.355			
	Zero Power Mode (ErP)	0.206		0.386		0.196				
		115	5 VAC	230	VAC	100 VAC				
Heat Dissipation		LAN Enabled	LAN Disabled	LAN Enabled	LAN Enabled	LAN Disabled	LAN Enabled			
(Btu/hr)	Windows Idle (SO)	269	9.801	269	.920	272.748				
	Windows Busy Typ(SO)	110	8.815	1084	1.985	1117.262				
	Windows Busy Max (SO)	112	0.051	1092	2.850	1124	1.827			
1	Sleep (S3)	26.774	26.463	26.880	26.702	27.061	26.791			
1	Off (S5)	11.441	11.426	12.061	11.904	11.509	11.447			
1	Zero Power Mode (ErP)	0.	703	1.3	17	0.6	569			

Example Z6 G4	Processor	2x Intel Xeon 8160 (Dual 24-core)						
Configuration #4	Memory	12x 32GB DDF	12x 32GB DDR4-2666 (Registered DIMM)					
	Graphics	2x NVIDIA Qua	2x NVIDIA Quadro P5000					
	Disks / Optical	4x 2TB SATA 7	4x 2TB SATA 7200 ; 1x Slim DVDRW SATA					
	Power Supply	1000W 90% c	1000W 90% custom PSU					
	Other	NA						
Energy Consumption		115 VAC		230 VAC		100 VAC		
(Watts)		LAN Enabled	LAN Disabled	LAN Enabled	LAN Disabled	LAN Enabled	LAN Enabled	
	Windows Idle (SO)	112.	388	115	.635	112	.102	
	Windows Busy Typ(SO)	512.368		490.165		526.905		
	Windows Busy Max (SO)	698.	548	673	.465	706	.461	
	Sleep (S3)	14.208	13.833	14.698	14.487	15.176	13.886	



System Technical Specifications

	Off (S5)	3.511	3.418	3.575	3.570	3.509	3.412
	Zero Power Mode (ErP)	0.2	87	0.3	887	0.2	272
		115	VAC	230	VAC	100	VAC
Heat Dissipation (Btu/hr)		LAN Enabled	LAN Disabled	LAN Enabled	LAN Enabled	LAN Disabled	LAN Enabled
	Windows Idle (SO)	383.	469	394	.547	382	.492
	Windows Busy Typ(SO)	1748	.120	1672	2.443	1797	7.800
	Windows Busy Max (SO)	2383	.446	2297	7.863	2410).445
	Sleep (S3)	48.478	47.198	50.150	49.430	51.781	47.379
	Off (S5)	11.980	11.662	12.198	12.181	11.973	11.642
	Zero Power Mode (ErP)	0.9	79	1.3	821	0.9	928

NOTE: Power consumption measurements do not take advantage of the Intel Turbo Boost Technology. As a result, power consumption measurements may be higher.

DECLARED NOISE EMISSIONS

System Configuration (Entry level)	Processor Info	Intel [®] Xeon [®] Gold 6130 processor 2.1GHz 12C CPU
	Memory Info	24GB (3x8GB) DDR4-2666 ECC Memory RDIMMs
	Graphics Info	1-NVIDIA [®] Quadro [®] P400 2GB
	Disks/Optical	1-500GB SATA 7200RPM 3.5" HDD / 1-HP 9.5mm Slim Blu Ray Disc Writer
	Power Supply	1000 W

Declared Noise Emissions (in accordance with ISO 7779 and ISO 9296)		Sound Power (LWAd, bels)	Deskside Sound Pressure (LpAm, decibels)
	Idle	3.3	15
	Hard drive Operating (random reads)	3.5	18

System Configuration (Mid-range)	Processor Info	Intel [®] Xeon [®] Platinum 8168 processor 2.7GHz 24C CPU
	Memory Info	96GB (6x16GB) DDR4-2666 ECC Memory RDIMMs
	Graphics Info	1-NVIDIA [®] Quadro [®] P6000 24GB
	Disks/Optical	2-4TB 6Gb/s 7200RPM SATA HDD / 1-HP 9.5mm Slim Blu Ray Disc Writer
	Power Supply	1000 W

Declared Noise Emissions (in accordance with ISO 7779 and ISO 9296)		Sound Power (LWAd, bels)	Deskside Sound Pressure (LpAm, decibels)
	Idle	3.8	23
	Hard drive Operating (random reads)	3.9	23



System Technical Specifications

System Configuration (High end)	Processor Info	2-Intel [®] Xeon [®] Gold 6136 processor 3.0GHz 12C CPU
	Memory Info	192GB (12x16GB) DDR4-2666 ECC Memory RDIMMs
	Graphics Info	1-NVIDIA [®] Quadro [®] P6000 24GB
	Disks/Optical	2-4TB 6Gb/s 7200RPM SATA HDD / 1-HP 9.5mm Slim Blu Ray Disc Writer
	Power Supply	1000 W

Declared Noise Emissions (in accordance with ISO 7779 and ISO 9296)		Sound Power (LWAd, bels)	Deskside Sound Pressure (LpAm, decibels)
	Idle	3.8	23
	Hard drive Operating (random reads)	3.9	24

ENVIRONMENTAL DATA

Environmental Requirements	Temperature	Operating: 5° to 35° C (40° to 95° F) Non-operating: -40° to 60° C (-40° to 140° F)
	Humidity	Operating: 10% to 85% RH, non-condensing, 35° C maximum wet bulb Non-operating: 10% to 90% RH, non-condensing, 35° C maximum wet bulb
	Maximum Altitude	Operating: 3,048 m (10,000 feet)
		Above 1524 m (5,000 feet) altitude, the maximum operating temperature is reduced by 1° C (1.8° F) for every 305 m (1,000 feet) increase in elevation
		Non-operating: 9,144 m (30,000 feet)
	Shock (non-repetitive)	Operating: ½-sine: 40g, 2-3ms (~62 cm/sec) Non-operating: ½-sine: 160 cm/s, 2-3ms (~105g) square: 422 cm/s, 20g
		Vibration Operating random: 0.5g (rms), 5-300 Hz, up to 0.0025g²/Hz Non-operating random: 2.0g (rms), 5-500 Hz, up to 0.0150 g²/Hz

Physical Security and Serviceability

Access Panel	Tool-less Includes system board and memory information.
Optical Drive	Tool-less, no carrier or rails required
Hard Drives	Tool-less Optional 5.25" external bay carriers
Expansion Cards	Tool-less
Processor Socket	1st socket on main system board. 2nd socket on optional 2nd CPU/Memory Module.
Blue User Touch Points	Yes, on primary serviceable components.
Color-coordinated Cables and Connectors	Yes



Memory	Tool-less
System Board	Torx T15 screws
System Board	2nd CPU/Memory Module: Tool-less
Front of Computer LEDs	Dual Color Power/Failure LED = Yes
From of Computer LEDS	HDD Activity LED = Yes
	HDD ACIMITY LED – TES
Configuration Record SW	Yes
-	
Over-Temp Warning on	Yes, at POST screen on reboot
Screen	
Restore CD/DVD Set	Yes, restores the computer to its original factory shipping image; can be obtained via HP Support.
Dual Function Front Powe	r Yes, also acts as a reset switch when held for 4 seconds.
Switch	
Padlock Support	Yes
Cable Lock Support	Kensington Cable Lock (optional): Prevents entire system theft and system access. 3mm x 7mm slot at
••	rear of system
Universal Chassis Clamp	No
Lock Support	
Solenoid Lock and Hood	Access Panel Solenoid Lock: Yes (optional). Activated remotely to prevent system entry.
Sensor	Access Panel Intrusion Sensor: Yes (optional).
Removable Media	Yes, user can prevent the workstation from writing to or booting from removable media.
Write/Boot Control	res, user can prevent the workstation non writing to or booting non removable media.
•	Vec. exercises an unsuch aviand environ from beating up the mentatories
Power-On Password	Yes, prevents an unauthorized person from booting up the workstation
Setup Password	Yes, prevents an unauthorized person from changing the workstation configuration
3.3V Aux Power LED on	Yes
System PCA	
NIC LEDs (integrated)	Yes
(Green & Amber)	
CPUs and Heatsinks	CPU heatsink removal requires a T-30 Torx screwdriver.
Power Supply Diagnostic	Yes
LED	
Front Power Button	Yes
Rear Power Button	Yes
Front Power LED	Yes, white (normal), red (fault)
Front Hard Drive Activity	Yes, white
LED	
Front ODD Activity LED	Yes on device
Internal Speaker	Yes
internal Speaker	
System/Emergency ROM	Recovers corrupted system BIOS.
Flash Recovery	Recovers contupled system blos.
Cooling Solutions	Air cooled forced convection
-	
Power Supply Fans	1 - 80 mm x 80 mm x 25 mm (non-serviceable)
CPU Heatsink Fan	1st CPU: 1 - 80mm
	Optional 2nd CPU: 1 - 60mm x 25mm
Memory Fan	Front memory fan: 1 – 80mm x 25mm
	Memory duct blower: 1 – 90mm x 25mm
	2nd CPU/Memory Module: 1 - 60mm x 25mm



Chassis Fans	Front chassis fan : 1 - 120mm x 25mm Rear chassis fan: 1 - 120mm x 25mm
HP Vision Diagnostics Offline Edition	HP PC Hardware Diagnostics (UEFI) enables hardware level testing outside the operating system on many components. The diagnostics can be invoked by pressing ESC then F2 upon the PC reboot, and is available as a download from HP Support.
Access Panel Key Lock ACPI-Ready Hardware	Yes, side panel barrel keylock (optional from the factory only) Advanced Configuration and Power Management Interface (ACPI).
	 Allows the system to wake from a low-power mode. Controls system power consumption, making it possible to place individual cards and peripherals in a low-power or powered-off state without affecting other elements of the system
Trusted Platform Module Chip	Integrated Infineon TPM 2.0. TCG and FIPS 140-2 Certified
Integrated Chassis Handles	Yes, Front handle and dedicated rear recess
Power Supply	Requires T15 Torx or flat blade screwdriver
PCIe Card Retention	Yes, tool-less
	Rear (all) Middle (full-height cards)
	Front (full-length cards with extender)
Flash ROM	Yes
Diagnostic Power Switch LED on board	Yes
Clear Password Jumper	Yes
Clear CMOS Button	Yes
CMOS Battery Holder	Yes
DIMM Connectors	Yes
DIOC	
BIOS	
BIOS 32-bit Services	Standard BIOS 32-bit Service Directory Proposal v0.4
PCI 3.0 Support	Full BIOS support for PCI Express through industry standard interfaces.
ATAPI	ATAPI Removable Media Device BIOS Specification Version 1.0.
BBS	BIOS Boot Specification v1.01.
WMI Support	WMI is Microsoft's implementation of Web-Based Enterprise Management (WBEM) for Windows. WMI is fully compliant with the Distributed Management Task Force (DMTF) Common Information Model (CIM) and WBEM specifications.
BIOS Boot Spec 1.01+	Provides more control over how and from what devices the workstation will boot.
BIOS Power On	Users can define a specific date and time for the system to power on.
ROM Based Computer Setup Utility (F10)	Review and customize system configuration settings controlled by the BIOS.
System/Emergency ROM	Recovers system BIOS in corrupted Flash ROM.
Flash Recovery with Video	
Replicated Setup	Saves BIOS settings to USB flash device in human readable file (HpSetup.txt).
	BiosConfigurationUtility.exe utility can then replicate these settings on machines being deployed
SMBIOS	without entering Computer Configuration Utility (F10 Setup). System Management BIOS 2.8, for system management information.
Boot Control	Disables the ability to boot from removable media on supported devices.
Memory Change Alert	Alerts management console if memory is removed or changed.
Thermal Alert	Monitors the temperature state within the chassis. Three modes:



	 NORMAL - normal temperature ranges. ALERTED - excessive temperatures are detected. Raises a flag so action can be taken to avoid shutdown or provide for a smoother system shutdown. SHUTDOWN - excessive temperatures are encountered. Automatically shuts down the computer without warning before hardware component damage occurs.
Remote ROM Flash	Provides secure, fail-safe ROM image management from a central network console.
ACPI (Advanced Configuration and Power Management Interface)	Allows the system to enter and resume from low power modes (sleep states). Enables an operating system to control system power consumption based on the dynamic workload. Makes it possible to place individual cards and peripherals in a low-power or powered-off state without affecting other elements of the system. Supports ACPI 5.0 for full compatibility with 64-bit operating systems.
Ownership Tag	A user-defined string stored in non-volatile memory that is displayed in the BIOS splash screen.
Remote Wakeup/Remote Shutdown	System administrators can power on, restart, and power off a client computer from a remote location.
Instantly Available PC (Suspend to RAM - ACPI sleep state S3)	Allows for very low power consumption with quick resume time.
Remote System Installation via F12 (PXE 2.1) (Remote Boot from Server)	Allows a new or existing system to boot over the network and download software, including the operating system.
ROM revision levels	Reports the system BIOS revision level in Computer Configuration Utility (F10 Setup). Version is available through an industry standard interface (SMBIOS and WMI) so that management SW applications can use and report this information.
System board revision level	Allows management SW to read revision level of the system board. Revision level is digitally encoded into the HW and cannot be modified.
Start-up Diagnostics (Power-on Self-Test)	Assesses system health at boot time with selectable levels of testing.
Auto Setup when new hardware installed	System automatically detects addition of new hardware.
Keyboard-less Operation	The system can be booted without a keyboard.
Localized ROM Setup	Common BIOS image supports System Configuration Utility (F10 Setup) menus in 14 languages with local keyboard mappings.
Asset Tag	The user or MIS to set a unique tag string in non-volatile memory.
Per-slot Control	Allows I/O slot parameters (option ROM enable/disable, bus latency) to be configured individually.
Adaptive Cooling	Control parameters are set according to detected hardware configuration for optimal acoustics.
Pre-boot Diagnostics	(Pre-video) critical errors are reported via beeps and blinks on the power LED.
Industry Standard Specification Support	
Industry Standard	Revision Supported by the BIOS
UEFI Specification Revision	
ACPI ATA (IDE)	Advanced Configuration and Power Management Interface, Version 5.0
CD Boot	AT Attachment 6 with Packet Interface (ATA/ATAPI-6), Revision 3b "El Torito" Bootable CD-ROM Format Specification Version 1.0
EDD	- Enhanced Disk Drive Specification Version 1.1
	- BIOS Enhanced Disk Drive Specification Version 3.0
EHCI	Enhanced Host Controller Interface for Universal Serial Bus, Revision 1.0
PCI	PCI Local Bus Specification, Revision 2.3
	PCI Power Management Specification, Revision 1.1
	PCI Firmware Specification, Revision 3.0, Draft .7
PCI Express	PCI Express Base Specification, Revision 2.0 PCI Express Base Specification, Revision 3.0



PMM	POST Memory Manager Specification, Version 1.01
SATA	Serial ATA Specification, Revision 1.0a
	Serial ATA 3 Gb/s: Serial ATA Specification, Revision 2.5
	Serial ATA 6 Gb/s: Serial ATA Specification, Revision 3.0
SPD	PC SDRAM Serial Presence Detect (SPD) Specification, Revision 1.2B
ТРМ	Trusted Platform Module (TPM) 2.0 (Infineon SLB 9670)
	Common Criteria EAL4+ Certified
	FIPS 140-2 Certification
	TCG TPM Certified products list:
	http://www.trustedcomputinggroup.org/certification/tpm-certified-products/
UHCI	Universal Host Controller Interface Design Guide, Revision 1.1
USB	Universal Serial Bus Revision 1.1 Specification
	Universal Serial Bus Revision 2.0 Specification
	Universal Serial Bus Revision 3.1 Specification
SMBIOS	System Management BIOS Reference Specification, Version 2.8
	External BIOS simulator found at: http://csrsml.itcs.hp.com/

Social and Environmental Responsibility

Eco-Label Certifications & This product has received or is in the process of being certified to the following approvals and may be labeled with one or more of these marks:

- ENERGY STAR[®] (energy-saving features available on selected configurations-Windows only)
- US Federal Energy Management Program (FEMP)
- China Energy Conservation Program
- The ECO declaration (TED)
- TCO Certified configurations available*

*TCO Certified configurations available when ENERGY STAR configurations are selected with a USB Type-C[®] connector. ENERGY STAR available with a combination of high-performance CPU's, high-performance GPU's and select memory configurations.

The Z6 G4 is registered EPEAT[®] Silver in the US and Canada. EPEAT[®] registration varies by country. See http://www.epeat.net for registration status by country. Search keyword generator on HP's 3rd party option store for solar generator accessories at http://www.hp.com/go/options The battery in this product complies with EU Directive 2006/66/EC Battery mass: 3g Battery type: Lithium Metal

The battery in this product does not contain:

- Mercury greater than 5ppm by weight
- Cadmium greater than 10ppm by weight
- Lead greater than 40ppm by weight

Restricted Material Usage This product meets the material restrictions specified in HP's General Specification for the Environment.

HP Inc. is committed to compliance with all applicable environmental laws and regulations, including the European Union Restriction of Hazardous Substances (RoHS) Directive. HP's goal is to exceed compliance obligations by meeting the requirements of the RoHS Directive on a worldwide basis



Batteries

Low Halogen Statement	This product is low halogen except for power cords, external cables and peripherals. Service parts obtained after purchase may not be low halogen.
End-of-Life Management and Recycling	(Note: optional low-halogen power cables are available for some countries in Europe) HP Inc. offers end-of-life HP product return and recycling programs in many geographic areas. To recycle your product, please go to: http://www.hp.com/recycle or contact your nearest HP sales office. Products returned to HP will be recycled, recovered or disposed of in a responsible manner. This
HP Inc. Corporate Environmental Information	product is greater than 90% recyclable by weight when properly disposed of at end of life. For more information about HP's commitment to the environment: n Sustainability Report
	Eco-label certifications: http://www.hp.com/hpinfo/globalcitizenship/environment/productdesign/ecolabels.html
	ISO 14001 certificate:
Additional Information	 http://www.hp.com/hpinfo/globalcitizenship/environment/operations/envmanagement.html This HP product is designed to comply with the Waste Electrical and Electronic Equipment (WEEE) Directive – 2002/96/EC. Product Disassembly Instructions
	 Plastic parts weighing over 25 grams used in the product are marked per ISO 11469 and ISO1043.
Packaging	HP Workstation product packaging meets the HP's General Specification for the Environment
	 Does not contain restricted substances listed in HP Standard 011-1 General Specification for the Environment Does not contain ozone-depleting substances (ODS) Does not contain heavy metals (lead, mercury, cadmium or hexavalent chromium) in excess of
	 100 ppm sum total for all heavy metals listed Maximizes the use of post-consumer recycled content materials in packaging materials All packaging material is recyclable All packaging material is designed for ease of disassembly Reduced size and weight of packages to improve transportation fuel efficiency
	 Plastic packaging materials are marked according to ISO 11469 and DIN 6120 standards formatting A multi-unit eco packaging option is available to institutional customers that uses less packaging material or has a lower volume footprint than conventional single-unit packaging.
	Please contact your sales representative for additional details.
Packaging Materials Internal External	Cushions and plastic bags made of low density polyethylene (LDPE). Outer carton, accessories carton, and insert made of corrugated paper board.
Manageability Industry Standard Specifications	This product meets the following industry standard specifications for manageability functionality:
	DASH 1.1 (via Intel [®] LAN on motherboard)
Intel® Active Management Technology (AMT)	Intel® Active Management Technology (AMT) 11.2x
	An advanced set of remote management features and functionality providing IT administrators the latest and most effective tools to remotely discover, heal, and protect networked client systems regardless of the system's health or power state. AMT 11.2x includes the following advanced management functions:



System Technical Specifications

	 Power Management (on, off, reset, graceful shutdown, sleep and hibernate) Support in Max Power Savings (Shutdown and Hibernate Modes) Hardware Inventory (includes BIOS and firmware revisions)
	Hardware Alerting
	Agent Presence
	System Defense Filters
	Serial Over LAN (SOL)
	USB Redirect (Media Redirection)
	 ME Wake-on-LAN (WOL), even with Maximum Power Savings Enabled
	DASH 1.1 compliance
	IPv6 Support
	 Fast Call for Help - a client inside or outside the firewall may initiate a call for help via BIOS screen, periodic connections, or alert triggered connection
	• Remote Scheduled Maintenance - pre-schedule when the system connects to the IT or service provider console for maintenance.
	 Remote Alerts - automatically alert IT or service provider if issues arise
	• Access Monitor - Provides oversight into Intel [®] AMT actions to support security requirements
	PC Alarm Clock
	Microsoft NAP Support
	Host Base set-up and configuration
	Management Engine (ME) firmware roll back
	Local Time Sync to UTC
	 Remote Memory Dump Command – Creates memory dump for debug
Intel® vPro™ Technology	The HP Z6 G4 Workstation supports Intel [®] vPro™ technology when configured as outlined below:
	Intel [®] Xeon [®] processor Scalable Family
	Intel® C622 chipset
	• Intel [®] I219LM GbE LAN
Remote Manageability Software Solutions	The HP Z6 G4 Workstation is supported on the following remote manageability software consoles:
	 LANDesk Management Suite (HP recommended solution)
	Microsoft System Center Configuration Manager
	HP Client Automation Enterprise
	For questions or support for manageability needs, please visit
Sustem Software Manager	http://www.hp.com/go/clientmanagement For questions or support for SSM, please visit: http://www.hp.com/go/ssm
Service, Support, and	On-site Warranty and Service (Note 1): Three-years, limited warranty and service offering delivers on-
Warranty	site, next business-day (Note 2) service for parts and labor and includes free telephone support (Note 3)
Warrancy	8am - 5pm. Global coverage (Note 2) ensures that any product purchased in one country and
	transferred to another, non-restricted country will remain fully covered under the original warranty and
	service offering. 24/7 operation will not void the HP warranty.
	NOTE 1: Terms and conditions may vary by country. Certain restrictions and exclusions apply.
	NOTE 2: On-site service may be provided pursuant to a service contract between HP and an authorized
	HP third-party provider, and is not available in certain countries. Global service response times are
	based on commercially reasonable best effort and may vary by country.
	NOTE 3: Technical telephone support applies only to HP-configured, HP and HP-qualified, third-party
	hardware and software. Toll-free calling and 24x7 support service may not be available in some
	countries.
	HP Care Pack Services extend service contracts beyond the standard warranties. Service starts from date of bardware purchase. To choose the right level of convice for your HP product, use the HP Care
	date of hardware purchase. To choose the right level of service for your HP product, use the HP Care Pack Services Lookup Tool at: http://www.hp.com/go/lookuptool. Additional HP Care Pack Services



System Technical Specifications

information by product is available at: http://www.hp.com/hps/carepack. Service levels and response times for HP Care Packs may vary depending on your geographic location.

Product Change Notification

- Program to proactively communicate Product Change Notifications (PCNs) and Customer Advisories by email to customers, based on a user-defined profile.
- PCNs provide advance notification of hardware and software changes to be implemented in the factory providing time to plan for transition.
- Customer Advisories provide concise, effective problem resolution, greatly reducing the need to call technical support.



Stable & Consistent Offerings

Global Series SKUs	As part of its commitment to hardware, software, and solution innovation, HP is proud to introduce this breakthrough platform configuration stability to HP Workstation customers. HP Stable & Consistent Offerings are built on the foundation of a carefully chosen set of hardware and software designed and tested to work with all HP Z Workstation platforms through their end of life. These components and their corresponding HP Workstation platform compatibility are outlined in this section.			
Stable & Consistent Offerings				
Processors	Product #	Offering		
	2DL32AV	Intel® Xeon® Gold 6128 processor		
	2DL32AV, 1XM44AA	Intel [®] Xeon [®] Gold 6128 2 nd processor		
	2DL22AV	Intel [®] Xeon [®] Silver 4114 processor		
	2DL22AV, 1XM49AA	Intel [®] Xeon [®] Silver 4114 2nd processor		
	2DL18AV	Intel [®] Xeon [®] Silver 4108 processor		
	2DL18AV, 1XM51AA	Intel® Xeon® Silver 4108 2 nd processor		
Hard Drives	Product #	Offering		
	Z5H22AV, LQ037AA	1TB SATA 7200 RPM 3.5" HDD		
Graphics	Product #	Offering		
	2TF08AA	AMD Radeon™ Pro WX 3100 4GB Graphics		
Memory	Product #	Offering		
	TBD	TBD		
Optical and Removable	Product #	Offering		
Storage	TBD	TBD		



Technical Specifications - Processors

Intel® Xeon® W-3200 Series CPU

Intel® Xeon® W-3275 2.5 2933 28C processor Intel® Xeon® W-3265 2.7 2933 24C processor Intel[®] Xeon[®] W-3245 3.2 2933 16C processor Intel[®] Xeon[®] W-3235 3.3 2933 12C processor Intel® Xeon® W-3225 3.7 2666 8C processor Intel® Xeon® W-3223 3.5 2666 8C processor Intel[®] Xeon[®] Scalable CPU Intel[®] Xeon[®] Gold 6258R processor Intel[®] Xeon[®] Gold 6248R processor Intel[®] Xeon[®] Gold 6246R processor Intel[®] Xeon[®] Gold 6244 processor Intel[®] Xeon[®] Gold 6242R processor Intel[®] Xeon[®] Gold 6242 processor Intel[®] Xeon[®] Gold 6240R processor Intel[®] Xeon[®] Gold 6240 processor Intel[®] Xeon[®] Gold 6238R processor Intel[®] Xeon[®] Gold 6234 processor Intel[®] Xeon[®] Gold 6230R processor Intel[®] Xeon[®] Gold 6226R processor Intel[®] Xeon[®] Gold 6226 processor Intel[®] Xeon[®] Gold 6136 processor Intel[®] Xeon[®] Gold 6128 processor Intel[®] Xeon[®] Gold 5222 processor Intel[®] Xeon[®] Gold 5220R processor Intel[®] Xeon[®] Gold 5218R processor Intel[®] Xeon[®] Gold 5218 processor Intel[®] Xeon[®] Gold 5215 processor Intel® Xeon® Gold 5118 processor Intel[®] Xeon[®] Silver 4216 processor Intel[®] Xeon[®] Silver 4215R processor Intel® Xeon® Silver 4214R processor Intel[®] Xeon[®] Silver 4214 processor Intel[®] Xeon[®] Silver 4210R processor Intel[®] Xeon[®] Silver 4210 processor Intel[®] Xeon[®] Silver 4208 processor Intel[®] Xeon[®] Silver 4114 processor Intel[®] Xeon[®] Silver 4108 processor Intel® Xeon® Bronze 3206R processor Intel[®] Xeon[®] Bronze 3204 processor



STORAGE/HARD DRIVES

•	HP SAS (Serial Attached		Capacity	300GB	
	SCSI) Hard Drives for HP		Height	5.9 in; 15 cm	
	Workstations		Width	Media Diameter	3.5 in; 8.9 cm
			Interface	12Gb/s SAS	
			Synchronous Transfer Rate (Maximum)	Up to 1200 MB/s (SAS s	ingle port)*
			Buffer	128MB	
			Seek Time (typical reads, includes controller overhead, including settling)	Average	2.0ms *
			Rotational Speed	15K rpm	
			Operating Temperature	41° to 131° F (5° to 55°	C)
			*Actual performance may	vary.	

CATA (Corial ATA) Uard		Conseilu	500GB		
SATA (Serial ATA) Hard Drives for HP	500GB SATA 7200 rpm 6Gb/s 3.5" HDD	Capacity Height	1 in; 2.54 cm		
Workstations		Width	Media Diameter	2 E in: 8 0 cm	
		width	Physical Size	3.5 in; 8.9 cm 4 in; 10.17 cm	
		Interface	Serial ATA (6.0Gb/s), N		
		Synchronous Transfer	Up to 600MB/s*	LQ enabled	
		Rate (Maximum)			
		Buffer	16MB		
		Seek Time (typical reads, includes controller	Single Track	2 ms*	
		overhead, including	Average	11 ms*	
		settling)	Full Stroke	21 ms*	
		Rotational Speed	7,200 rpm		
		Logical Blocks	976,773,168		
		Operating Temperature	41° to 131° F (5° to 55°	C)	
		*Actual performance may	vary.		
	1TB SATA 7200 rpm	Capacity	1TB		
	6Gb/s 3.5" HDD	Height	1 in; 2.54 cm		
		Width	Media Diameter	3.5 in; 8.9 cm	
			Physical Size	4 in; 10.17 cm	
		Interface	Serial ATA (6.0Gb/s), NCQ enabled		
		Synchronous Transfer Rate (Maximum)	Up to 600 MB/s*		
		Buffer	64MB		
		Cache	Adaptive		
		Seek Time (typical reads,	Single Track	2 ms*	
		includes controller overhead, including	Average	11 ms*	
		settling)	Full Stroke	21 ms*	
		Rotational Speed	7,200 rpm		
		Operating Temperature	re 41° to 131° F (5° to 55° C)		
		*Actual performance may	vary.		
	2.0TB SATA 7200 rpm	Capacity	2.0TB		
	6Gb/s 3.5" HDD CMR	Height	1 in; 2.54 cm		
		Width	Media Diameter	3.5 in; 8.9 cm	
			Physical Size	4 in; 10.17 cm	
		Interface	Serial ATA (6.0 Gb/s), N	CQ Enabled	
		Synchronous Transfer Rate (Maximum)	Up to 600 MB/s*		
		Buffer	64MB		
		Seek Time (typical reads,	Single Track	1.0 ms*	
		includes controller	Average	11 ms*	
		overhead, including	Full Stroke	18 ms*	
		settling) Rotational Speed	7,200 rpm		
		Notational Speed	7,200 i pili		



	Logical Blocks	3,907,029,168	
	Operating Temperature	41° to 131° F (5° to 55°	C)
	*Actual performance may	vary.	
2.0TB SATA 7200 rpm 6Gb/s 3.5" HDD SMR	Capacity	2.0TB	
000/53.5 HUU SMK	Height	1 in; 2.54 cm	
	Width	Media Diameter	3.5 in; 8.9 cm
		Physical Size	4 in; 10.17 cm
	Interface	Serial ATA (6.0 Gb/s), N	CQ Enabled
	Synchronous Transfer Rate (Maximum)	Up to 600 MB/s*	
	Buffer	64MB	
	Seek Time (typical reads,	Single Track	1.2 ms*
	includes controller	Average	12 ms*
	overhead, including settling)	Full Stroke	21 ms*
	Rotational Speed	7,200 rpm	
	Logical Blocks	3,907,029,168	
	Operating Temperature	41° to 140° F (5° to 60°	C)
	*Actual performance may	vary.	
3.0TB SATA 7200 rpm	Capacity	3.0TB	
6Gb/s 3.5" HDD	Height	1 in; 2.54 cm	
	Width	Media Diameter	3.5 in; 8.9 cm
		Physical Size	4.0 in; 10.17 cm
	Interface	Serial ATA (6.0Gb/s), NC	Q enabled
	Synchronous Transfer Rate (Maximum)	Up to 6.0 Gb/s*	
	Buffer	64MB	
	Seek Time (typical reads,	Single Track	0.6 ms*
	includes controller	Average	11 ms*
	overhead, including settling)	Full Stroke	Not Specified*
	Rotational Speed	7,200 rpm	
	Operating Temperature	41° to 140° F (5° to 60°	C)
	*Actual performance may	vary.	

1TB SATA 7200 rpm	Capacity	1TB		
6Gb/s 3.5" HDD (Enterprise Class)	Protocol	SATA		
(Enterprise Class)	Form Factor	3.5"		
	Controller	AHCI		
	Reliability (MTBF)	2.0M hours		
	Rated Power On Hours	8760/yr		
	Annualized Failure Rate (based on Rated POH)	<0.62%		
	Rated for 24/7/365 operation	YES 1 in; 2.54 cm		
	Physical Size (Height)			
	Physical Size (Width)	4 in; 10.17 cm		
	Media Diameter	3.5 in; 8.9 cm		
	Interface	Serial ATA (6Gb/s), NCQ enabled		
	Synchronous Transfer Rate (Maximum)	Up to 600MB/s*		
	Buffer	128MB		
	Seek Time (typical reads,	Single Track	0.32ms*	
	includes controller	Average	7.45ms*	
	overhead, including settling)	Full Stroke	14.2ms*	
	Operating Temperature	41° to 140° F (5° to 60° (<u>_</u>)	
	Performance	Sequential Read	up to 226MB/s*	
		Sequential Write	up to 226MB/s*	
	Enterprise Class Features *Actual performance may			
	Actual performance may	vaiy.		

囫

	4TB SATA 7200 rpm	Capacity	4TB	
	6Gb/s 3.5" HDD (Enterprise Class)	Height	0.275 in; 0.7 cm	
		Width	Media Diameter	2.5 in; 6.36 cm
			Physical Size	2.75 in; 6.99 cm
		Interface	Serial ATA (6Gb/s), NCQ	enabled
		Synchronous Transfer Rate (Maximum)	Up to 600MB/s*	
		Buffer	128MB	
		Seek Time (typical reads,	Single Track	0.7ms*
		includes controller	Average	8.5ms*
		overhead, including settling)	Full Stroke	15.7ms*
		Rotational Speed	7,200 rpm	
		Operating Temperature	32° to 140° F (0° to 60° (<u>(</u>)
		*Actual performance may	vary.	
	500GB SATA 7.2K SED SFF HDD	Capacity Height	500GB 0.275 in; 0.7 cm	
		Width	Media Diameter	2.5 in; 6.36 cm
			Physical Size	2.75 in; 6.99 cm
		Interface	Serial ATA (6Gb/s)	
		Synchronous Transfer Rate (Maximum)	Up to 600MB/s*	
		Buffer	32MB	
		Seek Time (typical reads,	Single Track	1ms*
		includes controller	Average	4.2ms*
		overhead, including settling)	Full Stroke	25ms (typical)*
		Rotational Speed	7,200 rpm	
		Operating Temperature	32° to 140° F (0° to 60° (<u>(</u>)
		*Actual performance may	vary.	

SATA SSDs for HP Workstations	HP 256GB SATA 6Gb/s SSD	Capacity	256GB	
WUIKSLALIUNS	220	Protocol	SATA	
		Form Factor	2.5"	
		Controller	AHCI	
		NAND Type	3D TLC	
		Endurance	192TBW (TB Written)	
		Reliability (MTTF)	1.5M hours	
		Physical Size (Height)	0.28 in; 0.7 cm	
		Physical Size (Width)	2.5 in; 6.36 cm	
		Interface	SATA 6Gb/s	
		Synchronous Transfer Rate (Maximum)	Up to 600MB/s*	
		Operating Temperature	32° to 158° F (0° to 70°	° C)
		Performance	Sequential Read	530MB/s (max)*
			Sequential Write	500MB/s (max)*
			Random Read	95K IOPS (max)*
			Random Write	83K IOPS (max)*
		*Actual performance may	vary.	
	HP 256GB SATA 6Gb/s SED Opal 2 SSD	Capacity	256GB	
		Protocol	SATA	
		Form Factor	2.5"	
		Controller	AHCI	
		NAND Type	3D TLC	
		Endurance	192TBW (TB Written)	
		Reliability (MTTF)	1.5M hours	
		Physical Size (Height)	0.28 in; 0.7 cm	
		Physical Size (Width)	2.5 in; 6.36 cm	
		Interface	6Gb/s SATA	
		Synchronous Transfer Rate (Maximum)	Up to 550MB/s (Seque	ntial Read)*
		Operating Temperature	32° to 158° F (0° to 70°	° C)
		Performance	Sequential Read	530MB/s*
			Sequential Write	500 MB/s*
			Random Read	95K IOPS*
			Random Write	83K IOPS*
		Self-Encrypting Drive Support	OPAL 2	
		*Actual performance may	vary.	
	HP 512GB SATA 6Gb/s	Capacity	512GB	
	SSD	Protocol	SATA	
		Form Factor	2.5"	
		Controller	AHCI	
		NAND Type	3D TLC	
		Endurance	388TBW (TB Written)	



		4	
	Reliability (MTTF)	1.5M hours	
	Physical Size (Height)	0.28 in; 0.7 cm	
	Physical Size (Width)	2.5 in; 6.36 cm	
	Interface	SATA 6Gb/s	
	Synchronous Transfer Rate (Maximum)	Up to 550MB/s (Sequen	itial Read)*
	Operating Temperature	32° to 158° F (0° to 70°	C)
	Performance	Sequential Read	530 MB/s*
		Sequential Write	500 MB/s*
		Random Read	95K IOPS*
		Random Write	83K IOPS*
	*Actual performance may v	/ary.	
HP 512GB SATA SED SSD	Capacity	512GB	
	Protocol	SATA	
	Form Factor	2.5"	
	Controller	AHCI	
	NAND Type	3D TLC	
	Endurance	388TBW (TB Written)	
	Reliability (MTTF)	1.5M hours	
	Physical Size (Height)	0.28 in; 0.7 cm	
	Physical Size (Width)	2.5 in; 6.36 cm	
	Interface	SATA 6Gb/s	
	Synchronous Transfer	Up to 600MB/s*	
	Rate (Maximum)		
	Operating Temperature	32° to 158° F (0° to 70°	C)
	Performance	Sequential Read	530 MB/s*
		Sequential Write	500 MB/s*
		Random Read	95K IOPS*
		Random Write	83K IOPS*
	Self-Encrypting Drive Support	OPAL 1 and 2	
	*Actual performance may v	/ary.	
HP 1TB SATA 6Gb/s SSD	Capacity	1TB	
	Protocol	SATA	
	Form Factor	2.5"	
	Controller	AHCI	
	NAND Type	3D TLC	
	Endurance	400TBW (TB Written)	
	Reliability (MTTF)	1.5M hours	
	Physical Size (Height)	0.28 in; 0.7 cm	
	Physical Size (Width)	2.5 in; 6.36 cm	
	Interface	SATA 6Gb/s	
	Synchronous Transfer	Up to 550MB/s (Sequer	itial Read)*
	Rate (Maximum)		
	Operating Temperature	32° to 158° F (0° to 70°	C)



	Performance	Sequential Read Sequential Write Random Read Random Write	530 MB/s* 500 MB/s* 95K IOPS* 83K IOPS*	
	*Actual performance may v	/ary.		
HP 2TB SATA 6Gb/s SSD	Capacity	2TB		
	Protocol	SATA		
	Form Factor	2.5"		
	Controller	AHCI		
	NAND Type	3D TLC		
	Endurance	400TBW (TB Written)		
	Reliability (MTTF)	1.5M hours		
	Physical Size (Height)	0.28 in; 0.7 cm		
	Physical Size (Width)	2.5 in; 6.36 cm		
	Interface	SATA 6Gb/s		
	Synchronous Transfer Rate (Maximum)	Up to 550MB/s (Sequential Read)*		
	Operating Temperature	32° to 158° F (0° to 70°	C)	
	Performance	Sequential Read	530 MB/s*	
		Sequential Write	500 MB/s *	
		Random Read	95K IOPS*	
		Random Write	83K IOPS*	
	*Actual performance may v	/ary.		
HP Enterprise Class	Capacity	240GB		
240GB SATA SSD	Protocol	SATA		
	Form Factor	2.5"		
	Controller	AHCI		
	NAND Type	3D TLC		
	Endurance	2,200TBW (TB Written)		
	Reliability (MTTF)	2.0M hours		
	Physical Size (Height)	0.28 in; 0.7 cm		
	Physical Size (Width)	2.5 in; 6.36 cm		
	Interface	6Gb/s SATA		
	Synchronous Transfer Rate (Maximum)	Up to 600MB/s*		
	Operating Temperature	32° to 158° F (0° to 70°	C)	
	Performance	Sequential Read	540 MB/s*	
		Sequential Write	310 MB/s*	
		Random Read	93K IOPS*	
		Random Write	48K IOPS*	
	Enterprise Class Features	High Endurance NAND Power Loss Protection End-to-End Data Protection	ction	
	*Actual performance may v			



		c ii	10050	
	HP Enterprise Class 480GB SATA SSD	Capacity	480GB	
		Protocol	SATA	
		Form Factor	2.5"	
		Controller	AHCI	
		NAND Type	3D TLC	
		Endurance	4,400TBW (TB Written)	
		Reliability (MTTF)	2.0M hours	
		Physical Size (Height)	0.28 in; 0.7 cm	
		Physical Size (Width)	2.5 in; 6.36 cm	
		Interface	6Gb/s SATA	
		Synchronous Transfer Rate (Maximum)	Up to 600MB/s*	
		Operating Temperature	32° to 158° F (0° to 70°	C)
		Performance	Sequential Read	540 MB/s*
			Sequential Write	460 MB/s*
			Random Read	93K IOPS*
			Random Write	74K IOPS*
		Enterprise Class Features	High Endurance NAND Power Loss Protection End-to-End Data Protect	rtion
		*Actual performance may v		
		Actual performance may v	iaiy.	
Performance PCIe SSDs	HP Z Turbo Drive 256GB	Capacity	256GB	
for HP Workstations	M.2 2280 TLC SSD	Protocol	PCIe	
		Form Factor	M.2	
		Controller	NVMe	
		NAND Type	3D TLC	
		SED Support	Opal 2	
		Endurance	200TB	
		Reliability (MTBF)	1.5M hours	
		Interface	PCI Express 3.0 x4 elect	trical x4 physical
		Operating Temperature	32° to 158° F (0° to 70°	
		Performance	Sequential Read	3500 MB/s *
			Sequential Write	2200 MB/s *
			Random Read	240K IOPS *
			Random Write	480K IOPS *
		*Actual performance may v		
	HP ZTurbo Drive 512GB	Capacity	512GB	
	M.2 2280 TLC SSD	Protocol	PCIe	
		Form Factor	M.2	
		Controller	NVMe	
		NAND Type	3D TLC	
		SED Support	Opal 2	
		Endurance	300TB	



	Reliability (MTBF)	1.5M hours		
	Interface	-	0 x4 electrical x4 physical	
	Operating Temperature	32° to 158° F (0° to 70°		
	Performance	Sequential Read	3500 MB/s*	
		Sequential Write	2900 MB/s*	
		Random Read	460 K IOPS*	
		Random Write	500K IOPS*	
	*Actual performance may	/ary.		
HP ZTurbo Drive 1TB M.2	Capacity	1TB		
2280 TLC SSD	Protocol	PCIe		
	Form Factor	M.2		
	Controller	NVMe		
	NAND Type	3D TLC		
	SED Support	Opal 2		
	Endurance	400TB		
	Reliability (MTBF)	1.5M hours		
	Interface	PCI Express 3.0 x4 electrical x4 physical		
	Operating Temperature	32° to 158° F (0° to 70° C)		
	Performance	Sequential Read	3500 MB/s*	
		Sequential Write	3000 MB/s*	
		Random Read	580K IOPS*	
		Random Write	500K IOPS*	
	*Actual performance may	vary.		
HP ZTurbo Drive 2TB M.2	Capacity	2TB		
2280 TLC SSD	Protocol	PCIe		
	Form Factor	M.2		
	Controller	NVMe		
	NAND Type	3 D TLC		
	SED Support	Opal 2		
	Endurance	500TB		
	Reliability (MTTF)	1.5M hours		
	Interface	PCI Express 3.0 x4 elec	trical x4 physical	
	Operating Temperature	32° to 158° F (0° to 70°	C)	
	Performance	Sequential Read	3300 MB/s*	
		Sequential Write	2400 MB/s*	
		Random Read	500K IOPS*	
		Random Write	440K IOPS*	
	*Actual performance may	vary.		
HP Z Turbo Drive Quad	Capacity	512GB		
Pro 2x256GB PCIe TLC	Protocol	PCIe		
SSD				

ΗP Pro SSD

Form Factor

PCIe Card, Full Height PCIe Slot

Controller	NVMe		
NAND Type	3D TLC		
SED Support	Opal 2		
Endurance	200TB		
Reliability (MTBF)	1.5M hours		
Interface	PCIe Gen3 x4 architecture		
Operating Temperature	32° to 158° F (0° to 70° C)		
Performance	Sequential Read	3500 MB/s*	
	Sequential Write	2200 MB/s*	
	Random Read	240K IOPS*	
	Random Write	480K 10PS*	
+ A stud - suferman as more	12/21		

*Actual performance may vary.

HP Z Turbo Drive Quad Pro 2x512GB PCIe TLC SSD

Capacity	1TB		
Protocol	PCle		
Form Factor	PCIe Card, Full Height F	Cle Slot	
Controller	NVMe		
NAND Type	3D TLC		
SED Support	Opal 2		
Endurance	300TB		
Reliability (MTBF)	1.5M hours		
Interface	PCIe Gen3 x4 architect	ure	
Operating Temperature	32° to 158° F (0° to 70°	C)	
Performance	Sequential Read	3500 MB/s*	
	Sequential Write	2900 MB/s*	
	Random Read	460 K IOPS*	
	Random Write	500K IOPS*	

*Actual performance may vary.

HP Z Turbo Drive Quad Pro	Capacity	2ТВ	
2x1TB PCIe TLC SSD	Protocol	PCIe	
	Form Factor	PCIe Card, Full Height P	Cle Slot
	Controller	NVMe	
	NAND Type	3D TLC	
	SED Support	Opal 2	
	Endurance	400TB	
	Interface	PCI Express 3.0 x4 elect	trical x4 physical
	Operating Temperature	32° to 158° F (0° to 70°	C)
	Performance	Sequential Read	3500 MB/s*
		Sequential Write	3000 MB/s*
		Random Read	580K IOPS*
		Random Write	500K IOPS*

*Actual performance may vary.



Technical Specifications - Hard Drives

HP Z Turbo Drive Dual Pro	Capacity	256GB	
256GB SSD	Protocol	PCIe	
	Form Factor	M.2 in Half-height, half-length card	
	Controller	NVMe	
	NAND Type	3D TLC	
	Endurance	200TBW (TB Written)	
	Reliability (MTBF)	1.5M hours	
	Interface	PCI Express 3.0 x4 electrical x4 physica	
	Operating Temperature	32° to 158° F (0° to 70° C)	
	Performance	Sequential Read	3500 MB/s*
		Sequential Write	2200 MB/s*
		Random Read	240K IOPS*
		Random Write	480K IOPS*

*Actual performance may vary.

HP Z Turbo Drive Dual Pro	Capacity	512GB	
512GB SSD	Protocol	PCIe	
	Form Factor	M.2 in Half-height, half	-length card
	Controller	NVMe	
	NAND Type	3D TLC	
	Endurance	300TBW (TB Written)	
	Reliability (MTBF)	1.5M hours	
	Interface	PCI Express 3.0 x4 elect	rical x4 physical
	Operating Temperature	32° to 158° F (0° to 70°	C)
	Performance	Sequential Read	3500 MB/s*
		Sequential Write	2900 MB/s*
		Random Read	460 K IOPS*
		Random Write	500K IOPS*
	*Actual porformanco may	(Dru	

*Actual performance may vary.

HP Z Turbo Drive Dual Pro	Capacity	1TB	
1TB SSD	Protocol	PCIe	
	Form Factor	M.2 in Half-height, half-	-length card
	Controller	NVMe	5
	NAND Type	3D TLC	
	Endurance	400TBW (TB Written)	
	Reliability (MTBF)	1.5M hours	
	Interface	PCI Express 3.0 x4 elect	rical x4 physical
	Operating Temperature	32° to 158° F (0° to 70° (C)
	Performance	Sequential Read	3500 MB/s*
		Sequential Write	3000 MB/s*
		Random Read	580K IOPS*
		Random Write	500K IOPS*
	*Actual performance may v	arv.	





HP Z6 G4 Workstation

Technical Specifications - Hard Drives

	HP Z Turbo Drive Dual Pro	Capacity	2TB	
	2TB SSD	Protocol	PCIe	
		Form Factor	M.2 in Half-height, half-	-length card
		Controller	NVMe	
		NAND Type	3D TLC	
		Endurance	500TBW (TB Written)	
		Reliability (MTBF)	1.5M hours	
		Interface	PCI Express 3.0 x4 elect	rical x4 physical
		Operating Temperature	32° to 158° F (0° to 70°	C)
		Performance	Sequential Read	3500 MB/s*
			Sequential Write	3000 MB/s *
			Random Read	600K IOPS*
			Random Write	500K IOPS*
		*Actual performance may v	/ary.	
ainstream PCIe SSDs for	HP 256GB M.2 2280 TLC	Capacity	256GB	
P Workstations	SSD	Protocol	PCIe	
		Form Factor	M.2	
		Controller	NVMe	
		NAND Type	3D TLC	
		Endurance	200TB	
		Reliability (MTBF)	1.5M hours	
		Interface	PCI Express 3.0 x4 elect	rical x4 physical
		Operating Temperature	32° to 158° F (0° to 70°	C)
		Performance	Sequential Read	3100 MB/s *
			Sequential Write	1400 MB/s *
			Random Read	200 K IOPS *
			Random Write	320 K IOPS *
		*Actual performance may v	/ary.	
	HP 512GB M.2 2280 TLC	Capacity	512GB	
	SSD	Protocol	PCIe	
		Form Factor	M.2	
		Controller	NVMe	
		NAND Type	3D TLC	
		Endurance	300TB	
		Reliability (MTBF)	1.5M hours	
		Interface	PCI Express 3.0 x4 elect	rical x4 physical
		Operating Temperature	32° to 158° F (0° to 70°	C)
		Performance	Sequential Read	3300 MB/s*
			Sequential Write	2500 MB/s*
			Random Read	225 K IOPS*
			Random Write	430 K IOPS*
		*Actual performance may v	/ary.	



Ma HP

Technical Specifications - Hard Drives

HP 1TB M.2 2280 TLC SSD	Capacity	1TB	
	Protocol	PCIe	
	Form Factor	M.2	
	Controller	NVMe	
	NAND Type	3D TLC	
	Endurance	400TB	
	Reliability (MTBF)	1.5M hours	
	Interface	PCI Express 3.0 x4 elect	rical x4 physical
	Operating Temperature	32° to 158° F (0° to 70°	C)
	Performance	Sequential Read	3300 MB/s*
		Sequential Write	2500 MB/s*
		Random Read	400 K IOPS*
		Random Write	440 K IOPS*

*Actual performance may vary.

HP 2TB M.2 2280 TLC SSD	Capacity	2TB	
	Protocol	PCIe	
	Form Factor	M.2	
	Controller	NVMe	
	NAND Type	3D TLC	
	Endurance	500TB	
	Reliability (MTBF)	1.5M hours	
	Interface	PCI Express 3.0 x4 elect	trical x4 physical
	Operating Temperature	32° to 158° F (0° to 70°	C)
	Performance	Sequential Read	3300 MB/s*
		Sequential Write	2700 MB/s*
		Random Read	430 K IOPS*
		Random Write	500 K IOPS*

*Actual performance may vary.

Intel [®] 905p Series AIC PCIe	Intel® 905p Series AIC
SSD	280GB PCIe SSD

Capacity	280GB		
Protocol	PCIe		
Form Factor	PCIe Card, Half Height		
Controller	NVMe		
NVM Type	3DXPoint		
Endurance	5.11 PBW (PB Written)		
Reliability (MTBF)	1.6M hours		
Operating Temperature	32° to 185° F (0° to 85°	C)	
Performance	Sequential Read	2730 MB/s*	
	Sequential Write	2280 MB/s*	
	Random Read	587K IOPS*	
	Random Write	559K IOPS*	

*Actual performance may vary.

Capacity

480GB



	Intel® 905p Series AIC 480GB PCIe SSD	Protocol Form Factor Controller NVM Type Endurance Reliability (MTBF) Operating Temperature Performance	PCIe PCIe Card, Half Height NVMe 3DXPoint 8.76 PBW (PB Written) 1.6M hours 32° to 185° F (0° to 85° Sequential Read Sequential Write Random Read Random Write	C) 2710 MB/s* 2280 MB/s* 582K IOPS* 561K IOPS*
		*Actual performance may	vary.	
Intel® Optane™ DC	Intel® Optane™ DC	Capacity	128GB	
•	Persistent Memory 128GB Module	Protocol	DDR-T	
		Form Factor	DDR4	
		Controller	NVMe	
		NVM Type	3DXPoint	
		Endurance	292 PBW (256B Sequer 91 PBW (64B Sequentia	
		Reliability (MTBF)	2M hours	
		Operating Temperature	32° to 185° F (0° to 85°	C)
		Performance	Sequential Read	6800 MB/s*
			Sequential Write	1850 MB/s*
		*Actual performance may	y vary.	



Technical Specifications - Hard Drive Controllers

HARD DRIVE CONTROLLERS

Microsemi	PCI Bus	8 lanes, PCI Express 3.0	
SmartHBA2100-4i4e SAS	RAID Levels	Offers Integrated RAID (0, 1, and 10)	
Card	PCI Data Burst Transfer Rate	Half Duplex x8, PCIe, 8000 MB/s	
	SAS Bandwidth	Half Duplex	1200 MB/s per lane
	PCI Card Type	3.3V Add-in Card	
	PCI Voltage	12 V ± 10%	
	PCI Power	9.8W typical, Airflow min 200 LFM	
	Bracket	Full height and low profile	
	Certification Level	PCI Express 3.0 compliant	
	SAS Processor	Microsemi SmartIOC 2100 SAS IO Cont	troller
	Internal Connectors	One x4 internal mini-SASHD (SFF-86	43)
	External Connectors	One x4 external mini-SASHD (SFF-864	14)
	Maximum Number of SCSI Devices	256 Non-RAID SAS/SATA devices	
	LED Indicators	Connector for Drive Activity Light NOTE: RAID 5 is not supported on Mice RAID Card	roSemi 2100-4i4e 8-port SAS 12Gb/s

Technical Specifications - Graphics

GRAPHICS

NVIDIA® Quadro® P400 Form Factor Dimensions: 2.713" H x 5.7" L	
2GB Graphics Single Slot, Low Profile Cooling: Active Weight: 129 grams	
Graphics Controller NVIDIA® Quadro® P400 Graphics Card GPU: 256 NVIDIA® CUDA® cores Max Power: 30 Watts	
Bus Type PCI Express 3.0 x16	
MemorySize: 2 GB GDDR5, 2000 MHzMemory Interface: 64-bitMemory Bandwidth: 32 GB/s	
Connectors 3mDP Outputs	
Maximum Resolution DisplayPort™ 1.4: - up to 3x 5120 x 2880 x 24 bpp @ 60Hz - supports Multi-Stream Transport (MST)	
Image Quality Features 10-bit internal display processing pipeline 10-bit scan-out support	
Display Output 3 mDP Connectors	
Shading Architecture Full Microsoft DirectX [®] 12 Shader Model 5.1	
Supported Graphics APIs OpenGL® 4.5 DirectX® 12 Vulkan™ 1.0 API support includes: CUDA C, CUDA C++, DirectCompute, OpenCL™	
Available Graphics Drivers Windows 11 Windows 10 Windows 7 Professional 64-bit Linux®	
HP qualified drivers may be preloaded or available from th Web site: http://welcome.hp.com/country/us/en/support.html	ne HP support
Notes	
NVIDIA® Quadro® P620Form FactorDimensions: 2.713" H x 5.7" L2GB GraphicsSingle Slot, Low Profile Cooling: Active Weight: 129 grams	
Graphics Controller NVIDIA® Quadro® P620 Graphics Card GPU: 512 CUDA cores Max Power: 40 Watts	
Bus Type PCI Express 3.0 x16	
MemorySize: 2 GB GDDR5, 2000 MHzMemory Interface: 128-bit	



Connectors4mDP Outputs *Maximum ResolutionDisplayPort™ 1.4: - up to 4x 5120 x 2880 x 24 bpp @ 60Hz - supports Multi-Stream Transport (MST)Image Quality Features10-bit internal display processing pipeline 10-bit scan-out supportDisplay Output4 mDP ConnectorsShading ArchitectureFull Microsoft DirectX 12 Shader Model 5.1Supported Graphics APIs Vulkan 1.0 API support includes: CUDA C, CUDA C++, DirectCompute , OpenCLAvailable Graphics DriversWindows 11 Windows 10 Windows 7 Professional	
 - up to 4x 5120 x 2880 x 24 bpp @ 60Hz - supports Multi-Stream Transport (MST) Image Quality Features 10-bit internal display processing pipeline 10-bit scan-out support Display Output 4 mDP Connectors Shading Architecture Full Microsoft DirectX 12 Shader Model 5.1 Supported Graphics APIs OpenGL 4.5 DirectX 12 Vulkan 1.0 API support includes: CUDA C, CUDA C++, DirectCompute , OpenCL Available Graphics Drivers Windows 11 Windows10 	
10-bit scan-out support Display Output 4 mDP Connectors Shading Architecture Full Microsoft DirectX 12 Shader Model 5.1 Supported Graphics APIs OpenGL 4.5 DirectX 12 Vulkan 1.0 API support includes: CUDA C, CUDA C++, DirectCompute , OpenCL Available Graphics Drivers Windows 11 Windows10	
Shading Architecture Full Microsoft DirectX 12 Shader Model 5.1 Supported Graphics APIs OpenGL 4.5 DirectX 12 Vulkan 1.0 API support includes: CUDA C, CUDA C++, DirectCompute , OpenCL Available Graphics Drivers Windows 11 Windows10	
Supported Graphics APIs OpenGL 4.5 DirectX 12 Vulkan 1.0 API support includes: CUDA C, CUDA C++, DirectCompute , OpenCL Available Graphics Drivers Windows 11 Windows10	
DirectX 12 Vulkan 1.0 API support includes: CUDA C, CUDA C++, DirectCompute , OpenCL Available Graphics Drivers Windows 11 Windows10	
Windows10	
Linux®	
HP qualified drivers may be preloaded or available from the HP support Web site:	rt
http://welcome.hp.com/country/us/en/support.html	
Notes *P620 only have mini-DisplayPort™ (mDP) video ports.	
Factory Configured (Z4 G4/ Z6 G4/ Z8 G4 Workstations): No adapters included	
After market option kit:Two mDP-to-DP Adapters included	
Additional mDP-to-DP Adapters are available as Factory Configuration or Option Kit accessories:	n or
 2MY05AA - HP miniDP-to-DP Adapter Cables 2KW87A6 - HP (Bulk 12) miniDP-to-DP Adapter Cables 	les

NVIDIA® T400 2GB Graphics	Form Factor	Dimensions: 2.713" H x 6.137" L Single Slot, Low Profile Weight: 124g
	Graphics Controller	NVIDIA® T400 Graphics Card GPU: 384 CUDA cores Power: 30 Watts Cooling: Active
	Bus Type	PCI Express 3.0 x16
	Memory	Size: 2 GB GDDR6 Memory Interface: 64-bit Memory Bandwidth: 80 GB/s
	Connectors	3x mDP
	Maximum Resolution	3x 5120 x 2880 x 24 bpp @ 60Hz



Technical Specifications - Graphics		
	Supported Graphics APIs Available Graphics Drivers	OpenGL 4.5 DirectX 12 Vulkan 1.0 API support includes: CUDA, OpenCL 1.x Windows 11
		Windows 10 Linux
		HP qualified drivers may be preloaded or available from the HP support Web site: http://welcome.hp.com/country/us/en/support.html
NVIDIA® T600 4GB Graphics	Form Factor	Dimensions: 2.713" H x 6.137" L Single Slot, Low Profile Weight: 130g
	Graphics Controller	NVIDIA® T600 Graphics Card GPU: 640 CUDA cores Power: 40 Watts Cooling: Active
	Bus Type	PCI Express 3.0 x16
	Memory	Size: 4 GB GDDR6 Memory Interface: 128-bit Memory Bandwidth: 160 GB/s
	Connectors	4x mDP
	Maximum Resolution	4x 5120 x 2880 x 24 bpp @ 60Hz
	Supported Graphics APIs	OpenGL 4.5 DirectX 12 Vulkan 1.0 API support includes: CUDA C, CUDA C++, DirectCompute , OpenCL
	Available Graphics Drivers	Windows 11 Windows 10 Linux
		HP qualified drivers may be preloaded or available from the HP support Web site: http://welcome.hp.com/country/us/en/support.html
NVIDIA® Quadro® P1000 4GB Graphics	Form Factor	Dimensions:2.713" H x 5.7" L Single Slot, Low Profile Cooling: Active Weight: 129 grams
	Graphics Controller	NVIDIA [®] Quadro [®] P1000 Graphics Card GPU: 640 NVIDIA [®] CUDA [®] cores Max Power: 47 Watts
	Bus Type	PCI Express 3.0 x16
	Memory	Size: 4 GB GDDR5, 2500 MHz



		Memory Interface: 128-bit memory interface
	Connectore	Memory Bandwidth: 80 GB/s memory bandwidth
	Connectors Maximum Resolution	4mDP Outputs
	Maximum Resolution	DisplayPort™ 1.4: - up to 4x 5120 x 2880 x 24 bpp @ 60Hz
		- supports Multi-Stream Transport (MST)
	Image Quality Features	10-bit internal display processing pipeline 10-bit scan-out support
	Display Output	4 mDP Connectors
	Shading Architecture	Full Microsoft DirectX [®] 12 Shader Model 5.1
	Supported Graphics APIs	OpenGL [®] 4.5 DirectX [®] 12 Vulkan [™] 1.0 API support includes: CUDA C, CUDA C++, DirectCompute , OpenCL [™]
	Available Graphics Drivers	Windows 11 Windows 10 Windows 7 Professional Linux®
		HP qualified drivers may be preloaded or available from the HP support Web site:
		http://welcome.hp.com/country/us/en/support.html
	Notes	
[®] P2000	Form Factor	Dimensions: 4.4"Hx7.9"L Single Slot Cooling: Active
		Weight: 260 grams
	Graphics Controller	NVIDIA® Quadro® P2000 Graphics Card Power: 75 Watts
	Bus Type	PCI Express 3.0 x16
	Bus Type Memory	
		PCI Express 3.0 x16 Size: 5GB GDDR5 Memory Bandwidth: 140 GB/s
	Memory	PCI Express 3.0 x16 Size: 5GB GDDR5 Memory Bandwidth: 140 GB/s Memory Width: 160-bit
	Memory	PCI Express 3.0 x16 Size: 5GB GDDR5 Memory Bandwidth: 140 GB/s Memory Width: 160-bit 4x DisplayPort™ 1.4 Factory Configured Option: No adapter included with card After Market Option: No video cable adapter included Additional DVI to VGA, DisplayPort™ to VGA, DisplayPort™ to DVI, and DisplayPort™ to Dual-Link DVI adapters available as accessories. DisplayPort™: - up to 5120 x 2880 x 24 bpp @ 60Hz
	Memory Connectors	PCI Express 3.0 x16 Size: 5GB GDDR5 Memory Bandwidth: 140 GB/s Memory Width: 160-bit 4x DisplayPort™ 1.4 Factory Configured Option: No adapter included with card After Market Option: No video cable adapter included Additional DVI to VGA, DisplayPort™ to VGA, DisplayPort™ to DVI, and DisplayPort™ to Dual-Link DVI adapters available as accessories. DisplayPort™:
	Memory Connectors	PCI Express 3.0 x16 Size: 5GB GDDR5 Memory Bandwidth: 140 GB/s Memory Width: 160-bit 4x DisplayPort™ 1.4 Factory Configured Option: No adapter included with card After Market Option: No video cable adapter included Additional DVI to VGA, DisplayPort™ to VGA, DisplayPort™ to DVI, and DisplayPort™ to Dual-Link DVI adapters available as accessories. DisplayPort™: - up to 5120 x 2880 x 24 bpp @ 60Hz - supports High Bit Rate 2 (HBR2) and Multi-Stream Transport (MST) DP 1.3



NVIDIA® Quadro® 5GB Graphics

		- up to 1920 x 1200 x 32 bpp @ 60Hz
		HDMI 2.0 (requires DP to HDMI adapter): 5120 x 2880 x 24 bpp @ 60Hz
	Image Quality Features	12-bit internal display pipeline (hardware support for 12-bit scanout on supported panels, applications and connection)
		Stereoscopic 3D display support including NVIDIA® 3D Vision™ technology, NVIDIA® Mosaic and nView.
	Display Output	Maximum number of displays - 4 direct attached monitors
		Maximum number of monitors across all available Quadro P2000 outputs is 4.
	Shading Architecture	Shader Model 5.1
	Supported Graphics APIs	OpenGL [®] 4.5 DirectX [®] 12
		API support includes: CUDA C, CUDA C++, DirectCompute 5.0, OpenCL™, Java, Python, and Fortran
	Available Graphics Drivers	software Windows 11
		Windows 10
		Windows 7 Professional Linux [®] - Full OpenGL [®] implementation, complete with NVIDIA [®] and ARB extensions
		HP qualified drivers may be preloaded or available from the HP support Web site: http://welcome.hp.com/country/us/en/support.html
	Notes	nep, / welcomenip.com/country/us/en/supportantine
NVIDIA® Quadro® P2200 5GB Graphics	Form Factor	Dimensions: 4.4"H x 7.9"L Single Slot, Full Height Weight: 260 grams
	Graphics Controller	NVIDIA® Quadro® P2200 Graphics Card GPU: 1280 CUDA cores
		Power: 75 Watts Cooling: Active
	Bus Type	PCI Express 3.0 x16
	Memory	Size: 5GB GDDR5X Memory Bandwidth: 200 GB/s Memory Width: 160-bit
	Connectors	4x DisplayPort™ 1.4
		Factory Configured Option: No adapter included with card After Market Option: No video cable adapter included



Maximu	m Resolution	Additional DVI to VGA, DisplayPort [™] to VGA, DisplayPort [™] to DVI, and DisplayPort [™] to Dual-Link DVI adapters available as accessories. DisplayPort [™] : - up to 5120 x 2880 x 24 bpp @ 60Hz - supports High Bit Rate 2 (HBR2) and Multi-Stream Transport (MST) DP 1.3 & 1.4 ready.
		DL-DVI(I) output: - up to 2560 x 1600 x 32 bpp @ 60 Hz
		Single Link-DVI(I) output: - up to 1920 x 1200 x 32 bpp @ 60Hz
		HDMI 2.0 (requires DP to HDMI adapter): 5120 x 2880 x 24 bpp @ 60Hz
lmage Q	uality Features	12-bit internal display pipeline (hardware support for 12-bit scanout on supported panels, applications and connection)
		Stereoscopic 3D display support including NVIDIA® 3D Vision™ technology, NVIDIA® Mosaic and nView.
Display (Output	Maximum number of displays - 4 direct attached monitors
		Maximum number of monitors across all available NVIDIA® Quadro® P2200 outputs is 4.
Shading	Architecture	Shader Model 5.1
-	ed Graphics APIs	OpenGL [®] 4.5 DirectX [®] 12
		API support includes: CUDA C, CUDA C++, DirectCompute 5.0, OpenCL™, Java, Python, and Fortran software
Available	e Graphics Drivers	Windows 11 Windows 10
		Windows 7 Professional
		Linux [®] - Full OpenGL [®] implementation, complete with NVIDIA [®] Quadro [®] and ARB extensions
		HP qualified drivers may be preloaded or available from the HP support Web site:
N .		http://welcome.hp.com/country/us/en/support.html
Notes		 Quadro P2200 offered as Factory Configured Option does not include a video cable adapter. Video cable adapters must be ordered separately. Quadra P2200 offered as an After Market Option does not include
		2. Quadro P2200 offered as an After Market Option does not include video cables. Video cable adapters must be ordered separately.
AMD Radeon™ Pro WX Form Fa	ctor	Low-Profile Single Slot (2.75 "H x 6.6" L)
3200 4GB Graphics Graphics	5 Controller	Radeon [™] Pro WX 3200 Graphics Card GPU: 640 Stream Processors organized into 8 Compute Units Power: 56 Watts Cooling: Active



Memory	4GB GDDR5 memory Memory Bandwidth: 96 GB/s Memory Width: 128 bit	
Connectors	4x Mini DisplayPort™ 1.4 – HDR ready connectors with HBR3 and MST support.	
	Factory Configured: No adapters included After market option kit: One mDP-to-DP cable adapters included	
	Additional Mini DisplayPort™-to-DisplayPort™, DisplayPort™-to-VGA or DisplayPort™-to-DVI adapters are available as Factory Configuration or Option Kit accessories.	
Maximum Resolution	5K support @ 60Hz • 1x single-cable 5K monitor, or 2x dual-cable 5K monitors 4x 4K support @ 60Hz	
Image Quality Features	Advanced support for 8-bit and 10-bit per RGB color component. High bandwidth scaler for high quality up and downscaling	
Display Output	4 full physical DP1.3 HBR3 / DP1.4 HDR outputs FreeSync support	
GPU Architecture	Polaris	
Supported Graphics APIs	DirectX°12 OpenGL° 4.6 OpenCL™ 2.0 Vulkan™ 1.0	
Available Graphics Drivers	Windows 11 Windows 10 Linux® 64-bit (selected Enterprise distributions)	
	HP qualified drivers may be preloaded or available from the HP support Web site: http://welcome.hp.com/country/us/en/support.html	
Notes	 HDR content requires that the system be configured with a fully HDR-ready content chain, including: graphics card, monitor/TV, graphics driver and application. Video content must be graded in HDR and viewed with an HDR-ready player. Windowed mode content requires operating system support. AMD PowerTune and AMD ZeroCore Power are technologies offered by certain FirePro[™] and Radeon[™] Pro products, which are designed to intelligently manage GPU power consumption 	
	 in response to certain GPU load conditions. As of September 2016, certified for DisplayPort[™] 1.4 HBR3 and ready for DisplayPort[™] 1.4 HDR based on independent verification by DisplayPort[™] testing authority. HDR content requires that the system be configured with a fully HDR- ready content chain, including: graphics card, monitor/TV, graphics driver and application. Video content must be graded in HDR and viewed with an HDR-ready player. Windowed mode content requires operating system support. 	



NVIDIA® T1000 4GB Graphics	Form Factor	Dimensions: 2.713" H x 6.137" L Single Slot Weight: xx
	Graphics Controller	NVIDIA® T1000 Graphics Card Power: 50W
		Cooling: Active
	Bus Type	PCI Express 3.0 x16
	Memory	Size: 4GB GDDR6 Memory Bandwidth: Up to 160 GB/s Memory Width: 128-bit
	Connectors	4x mini DisplayPort™ 1.4a
	Maximum Resolution	7680 x 4320 @ 120Hz
	Display Output	Maximum number of displays: 4 displays
	Architecture	NVIDIA [®] Turing™
	Supported Graphics APIs	xx
	Available Graphics Drivers	Windows 11
		Windows 10
		Windows 8.1
		Windows 7 Professional Linux [®] - Full OpenGL [®] implementation, complete with NVIDIA [®] Quadro [®] and
		ARB extensions
		HP qualified drivers may be preloaded or available from the HP support
		Web site:
		http://welcome.hp.com/country/us/en/support.html
NVIDIA® RTX A2000 6GB	Form Factor	Dimensions: 2.713" H x 6.6" L
Graphics		Dual slot, half-height
		Weight: 295 grams (without extender)
	Graphics Controller	NVIDIA® RTX A2000 Graphics Card
		Power: 70W Cooling: Active
	Bus Type	PCI Express 4.0 x16
	Memory	Size: 6GB GDDR6
	remory	Memory Bandwidth: Up to 288 GB/s
		Memory Width: 192-bit
	Connectors	4x mini-DisplayPort™ 1.4a
	Maximum Resolution	Up to 4x 5120 x 2880 x 24bpp @ 60Hz
	Architecture	NVIDIA® Ampere™
	Supported Graphics APIs	CUDA, OpenCL™ 1.x
	Available Graphics Drivers	
		Windows 10 Linux® 64-bit (selected Enterprise distributions)
		HP qualified drivers may be preloaded or available from the HP support
		Web site:
		http://welcome.hp.com/country/us/en/support.html
	Notes	 RTX A2000 offered as Factory Configured Option does not include a video cable adapter. Video cable adapters must be ordered separately as AMO:



Technical Specificati	ions - Graphics	
		 a. 2MY05AA - HP Single miniDP-to-DP Adapter Cable b. 2KW87A6 - HP (Bulk 12) miniDP-to-DP Adapter Cables 2. Two mDP-to-DP adapters are included with the RTX A2000 when it is ordered as an AMO kit.
NVIDIA® Quadro® RTX 4000 8GB Graphics	Form Factor	Full-Height Single Slot (4.4" Height x 9.5" Length) Weight: 550 grams / 1.21 lbs
	Graphics Controller	NVIDIA® Quadro® RTX 4000 Graphics GPU: 2304 NVIDIA® CUDA® Parallel Processing Cores Power: 160 Watts Cooling: Active
	Memory	8GB GDDR6 memory Memory Bandwidth: Up to 416 GB/s Memory Width: 384 bit
	Connectors	3x DP 1.4a and VirtualLink Quadro Sync connector (compatible with Quadro II Sync) One 8-pin auxiliary power connector
		Factory configured option: No video cable adapter included with card.
		After market option Kit: No video cable adaptor included with card.
		DVI to VGA, DisplayPort™ to VGA, DisplayPort™ to DVI, and DisplayPort™ to Dual-Link DVI adapters available as accessories.
	Maximum Resolution	7680x4320 @ 60Hz
	Image Quality Features	Advanced support for 8-bit, 10-bit, and 12-bit per RGB color component. HDCP 2.2 support over DisplayPort [™] , DVI, and HDMI connectors NVIDIA [®] 3D Vision [™] and other 3D stereo technologies NVIDIA [®] Mosaic and nView
	Display Outputs ¹	3x DP 1.4a and VirtualLink (7680x4320 @ 60Hz)
	Supported Graphics APIs	DirectX®12, OpenGL® 4.5, OpenCL™ 1.0, Vulkan™ 1.0 Developer API support includes: CUDA C, CUDA C++, DirectCompute 5.0, OpenCL™, Java, Python, and Fortran
	Available Graphics Drivers	Windows 11 Windows 10 Windows 7



Technical Specificati	ions - Graphics	
		Linux [®] 64-bit
		HP qualified drivers may be preloaded or available from the HP support Web site: http://welcome.hp.com/country/us/en/support.html
	Notes	1- Supports up to a total of 4 displays
NVIDIA® Quadro® RTX 5000 16GB Graphics	Form Factor	Full-Height Dual Slot (4.4" Height x 10.5" Length) Weight: 1050 grams / 2.31 lbs
	Graphics Controller	NVIDIA® Quadro® RTX 5000 Graphics GPU: 3072 NVIDIA® CUDA® Parallel Processing Cores Power: 265 Watts Cooling: Active
	Memory	16GB GDDR6 memory Memory Bandwidth: Up to 448 GB/s Memory Width: 384 bit
	Connectors	4x DP 1.4a and VirtualLink Quadro Sync connector (compatible with Quadro II Sync) One 8-pin + 6-pin auxiliary power connector
		Factory configured option: No video cable adapter included with card.
		After market option Kit: No video cable adaptor included with card.
		DVI to VGA, DisplayPort™ to VGA, DisplayPort™ to DVI, and DisplayPort™ to Dual-Link DVI adapters available as accessories.
	Maximum Resolution	7680x4320 @ 60Hz
	Image Quality Features	Advanced support for 8-bit, 10-bit, and 12-bit per RGB color component. HDCP 2.2 support over DisplayPort™, DVI, and HDMI connectors NVIDIA® 3D Vision™ and other 3D stereo technologies NVIDIA® Mosaic and nView
	Display Outputs ¹	4x DP 1.4a and VirtualLink (7680x4320 @ 60Hz)
	Supported Graphics APIs	DirectX®12, OpenGL® 4.5, OpenCL™ 1.0, Vulkan™ 1.0 Developer API support includes: CUDA C, CUDA C++, DirectCompute 5.0, OpenCL™, Java, Python, and Fortran



Technical Specifications - Graphics		
	Available Graphics Drivers	Windows 11 Windows 10 Windows 7 Linux® 64-bit
	Notes	HP qualified drivers may be preloaded or available from the HP support Web site: http://welcome.hp.com/country/us/en/support.html 1- Supports up to a total of 4 displays
NVIDIA® RTX A4000 16GB Graphics	Form Factor	Full-Height Single Slot (4.4" Height x 9.5" Length)
	Graphics Controller	NVIDIA® RTX A4000 Graphics GPU: 6144 NVIDIA® CUDA® Parallel Processing Cores Power: 140 Watts Cooling: Active
	Memory	16GB GDDR6 memory Memory Bandwidth: Up to 448 GB/s Memory Width: 256 bit
	Connectors	4x DP One 6-pin auxiliary power connector
		Factory configured option: No video cable adapter included with card.
		After market option Kit: No video cable adaptor included with card.
		DVI to VGA, DisplayPort™ to VGA, DisplayPort™ to DVI, and DisplayPort™ to Dual-Link DVI adapters available as accessories.
	Maximum Resolution	7680x4320 @ 60Hz
	Display Outputs ¹	4x DP
	Supported Graphics APIs	DirectX®12, OpenGL® 4.5, OpenCL™ 1.0, Vulkan™ 1.0 Developer API support includes: CUDA C, CUDA C++, DirectCompute 5.0, OpenCL™, Java, Python, and Fortran
	Available Graphics Drivers	Windows 11 Windows 10 Linux [®] 64-bit
		HP qualified drivers may be preloaded or available from the HP support Web site:

http://welcome.hp.com/country/us/en/support.html



NVIDIA® RTX A4500 20GB Graphics	Form Factor	Full-Height Dual Slot (4.4" Height x 10.5" Length)
	Graphics Controller Memory	NVIDIA® RTX A4500 Graphics GPU: 7168 NVIDIA® CUDA® Parallel Processing Cores Power: 200 Watts Cooling: Active 20GB GDDR6 memory Memory Bandwidth: Up to 640 GB/s Memory Width: 320 bit
	Connectors	4x DP One 8-pin auxiliary power connector
		Factory configured option: No video cable adapter included with card. After market option Kit: No video cable adaptor included with card.
		DVI to VGA, DisplayPort™ to VGA, DisplayPort™ to DVI, and DisplayPort™ to Dual-Link DVI adapters available as accessories.
	Maximum Resolution	7680x4320@60Hz
	Display Outputs ¹	4x DP
	Supported Graphics APIs	DirectX®12, OpenGL® 4.5, OpenCL™ 1.0, Vulkan™ 1.0 Developer API support includes: CUDA C, CUDA C++, DirectCompute 5.0, OpenCL™, Java, Python, and Fortran
	Available Graphics Drivers	Windows 11 Windows 10
		Linux [®] 64-bit
		Linux® 64-bit HP qualified drivers may be preloaded or available from the HP support Web site: http://welcome.hp.com/country/us/en/support.html
NVIDIA® RTX A5000 24GB Graphics	Form Factor	HP qualified drivers may be preloaded or available from the HP support Web site:
	Form Factor Graphics Controller	HP qualified drivers may be preloaded or available from the HP support Web site: http://welcome.hp.com/country/us/en/support.html Full-Height Dual Slot (4.4" Height x 10.5" Length)



	Memory Bandwidth: Up to 768GB/s ECC Memory (disabled by default)
Connectors	DP (x4) with HDR support One 8-pin auxiliary power connector
	After market option Kit: no power adapter included with card.
	DisplayPort™ to VGA, DisplayPort™ to DVI (single-link and dual- link), and DisplayPort™ to HDMI adapters available as accessories.
Maximum Resolution	DisplayPort™ 1.4a: 7680x4320 @ 120Hz
Display Outputs	4x DP1.4a HDR2 outputs (up to 7680x4320 @ 120Hz)
GPU Architecture	NVIDIA [®] Ampere™
Supported Graphics APIs	DirectX®12, OpenGL® 4.5 Developer API support includes: CUDA C, CUDA C++, DirectCompute 5.0, OpenCL™, Java, Python, and Fortran
Available Graphics Drivers	Windows 11 Windows 10 Windows 7
	HP qualified drivers may be preloaded or available from the HP support Web site:
	http://welcome.hp.com/country/us/en/support.html
	Factory Configured (Z4/Z6/Z8 G4 Workstation): No adapters included
	After market option kit: No adapters included

NVIDIA® RTX™ A6000 48GB Graphics	Form Factor	Full-Height Dual Slot (4.4" Height x 10.5" Length) Weight: 1230 grams / 2.71 lbs (with extender)
	Graphics Controller	NVIDIA® RTX™ A6000 Graphics GPU: 10752 NVIDIA® CUDA® Parallel Processing Cores Power: 300 Watts Cooling: Active
	Memory	48GB GDDR6 memory ECC optional Memory Bandwidth: Up to 768 GB/s Memory Width: 384 bit
	Connectors	4x DP 1.4a Quadro Sync II connector



AMD Radeon™ Pro

W5500 8GB

	Ampere NVLink® Stereo Sync Requires 8-pin CPU auxiliary power
Maximum Resolution	5120x2880 @ 60Hz (up to 4 displays)
Display Outputs	4x DP 1.4 (7680x4320 @ 60Hz)
Supported Graphics APIs	DirectX°12, OpenGL° 4.6, OpenCL™ 1.0, Vulkan™ 1.0 Developer API support includes: CUDA C, CUDA C++, DirectCompute 5.0, OpenCL™, Java, Python, and Fortran™
Available Graphics Drivers	Windows 11 Windows 10 Linux® 64-bit
	HP qualified drivers may be preloaded or available from the HP support Web site: http://welcome.hp.com/country/us/en/support.html
Form Factor	Full-Height Single Slot
Graphics Controller	Architecture: RDNA GPU: 1408 Stream Processors organized into 22 Compute Units Power: 125W Cooling: Active
Memory	8GB GDDR6 memory Memory Bandwidth: up to 224 GB/s Memory Interface: 128-bit
Display Output	Max Displays: 4 Video Outputs: 4x DisplayPort™ 1.4
	Factory Configured: No video cable adapter included After market option kit: No video cable adapter included
	Additional DisplayPort™-to-VGA or DisplayPort™-to-DVI adapters are available as Factory Configuration or Option Kit accessories.
Maximum Resolution	7690 x 4320 resolution @ 60Hz
Software API Support	DirectX [®] : 12 OpenGL [®] : 4.6, OpenCL [™] : 2.0 Vulkan [™] 1.1



	Available Graphics Drivers	HP qualified drivers may be preloaded or available from the HP support Web site: http://welcome.hp.com/country/us/en/support.html
AMD Radeon™ Pro W5700 8GB	Form Factor	Full-Height Double Slot
	Graphics Controller	Architecture: RDNA GPU: 2304 Stream Processors organized into 36 Compute Units Power: 205W Cooling: Active
	Memory	8GB GDDR6 memory Memory Bandwidth: up to 448 GB/s Memory Interface: 256-bit
	Display Output	Max Displays: 6 Video Outputs: 5x Mini-DisplayPort™ 1.4 and 1x USB-C
		Factory Configured: No video cable adapter included After market option kit: No video cable adapter included
		Additional DisplayPort™-to-VGA or DisplayPort™-to-DVI adapters are available as Factory Configuration or Option Kit accessories.
	Maximum Resolution	7690 x 4320 resolution @ 60Hz
	Software API Support	DirectX°: 12 OpenGL° : 4.6, OpenCL™ : 2.0 Vulkan™ 1.1
	Available Graphics Drivers	HP qualified drivers may be preloaded or available from the HP support Web site: http://welcome.hp.com/country/us/en/support.html
AMD Radeon™ Pro W6800 32GB	Form Factor	Full-Height Double Slot
	Graphics Controller	Architecture: RDNA 2 GPU Cores: 3840 Power: 261W Cooling: Active fan heatsink



	Memory	32GB GDDR6 memory
	THE PROPERTY AND A DESCRIPTION OF THE PR	ECC Capable: Yes
		Memory Bandwidth: up to 512 GB/s
		Memory Interface: 256-bit
	Display Output	 Max Displays: 6 Video Output: 6x Mini-DisplayPort™ 1.4 with DSC Display Configurations: SK Resolution: 6x @ 5120 x 2880 resolution @ 60Hz 8K Resolution: 2x @ 7680 x 4320 resolution @60Hz HDR Support: Yes BK Support: Yes Notes: W6800 only has mini-DisplayPort™ (mDP) video ports Configure-to-order must specify AV options to add any required mDP-to-DP Adapters Two mDP-to-DP Adapters are included in the RTX A2000 AMO kits
		 If more mDP-to-DP Adapters are needed, Adapters can be ordered separately as AMO: 2MY05AA - HP Single miniDP-to-DP Adapter Cable 2KW87A6 - HP (Bulk 12) miniDP-to-DP Adapter Cables
	Bus Type	PCI Express x16 Gen4
	Software API Support	DirectX [®] : 12 OpenGL [®] : 4.6, OpenCL™ : 2.1 Vulkan: 1.2
	Available Graphics Drivers	Windows 11 Windows 10
		HP qualified drivers may be preloaded or available from the HP support Web site:
		http://welcome.hp.com/country/us/en/support.html
AMD Radeon™ Pro W5500 8GB	Form Factor	Full-Height Single Slot
	Graphics Controller	Architecture: RDNA GPU: 1408 Stream Processors organized into 22 Compute Units Power: 125W Cooling: Active
	Memory	8GB GDDR6 memory Memory Bandwidth: up to 224 GB/s Memory Interface: 128-bit



Technical Specifications - Graphics		
	Display Output	Max Displays: 4 Video Outputs: 4x DisplayPort™ 1.4
		Factory Configured: No video cable adapter included After market option kit: No video cable adapter included
		Additional DisplayPort™-to-VGA or DisplayPort™-to-DVI adapters are available as Factory Configuration or Option Kit accessories.
	Maximum Resolution	7690 x 4320 resolution @ 60Hz
	Software API Support	DirectX®: 12 OpenGL® : 4.6, OpenCL™ : 2.0 Vulkan™ 1.1
	Available Graphics Drivers	HP qualified drivers may be preloaded or available from the HP support Web site: http://welcome.hp.com/country/us/en/support.html
AMD Radeon™ Pro W5700 8GB	Form Factor	Full-Height Double Slot
	Graphics Controller	Architecture: RDNA GPU: 2304 Stream Processors organized into 36 Compute Units Power: 205W Cooling: Active
	Memory	8GB GDDR6 memory Memory Bandwidth: up to 448 GB/s Memory Interface: 256-bit
	Display Output	Max Displays: 6 Video Outputs: 5x Mini-DisplayPort™ 1.4 and 1x USB-C
		Factory Configured: No video cable adapter included After market option kit: No video cable adapter included
		Additional DisplayPort™-to-VGA or DisplayPort™-to-DVI adapters are available as Factory Configuration or Option Kit accessories.
	Maximum Resolution	7690 x 4320 resolution @ 60Hz
	Software API Support	DirectX®: 12 OpenGL® : 4.6, OpenCL™ : 2.0



Technical Specifications - Graphics		
		Vulkan™ 1.1
	Available Graphics Drivers	HP qualified drivers may be preloaded or available from the HP support Web site: http://welcome.hp.com/country/us/en/support.html
AMD Radeon™ Pro W6800 32GB	Form Factor	Full-Height Double Slot
	Graphics Controller	Architecture: RDNA 2 GPU Cores: 3840 Power: 261W Cooling: Active fan heatsink
	Memory	32GB GDDR6 memory ECC Capable: Yes Memory Bandwidth: up to 512 GB/s Memory Interface: 256-bit
	Display Output	Max Displays: 6 Video Output: 6x Mini-DisplayPort™ 1.4 with DSC Display Configurations: 5K Resolution: 6x @ 5120 x 2880 resolution @ 60Hz 8K Resolution: 2x @ 7680 x 4320 resolution @60Hz
		HDR Support: Yes 8K Support: Yes
		 Notes: W6800 only has mini-DisplayPort[™] (mDP) video ports Configure-to-order must specify AV options to add any required mDP-to-DP Adapters Two mDP-to-DP Adapters are included in the RTX A2000 AMO kits If more mDP-to-DP Adapters are needed, Adapters can be ordered separately as AMO: 2MY05AA - HP Single miniDP-to-DP Adapter Cable 2KW87A6 - HP (Bulk 12) miniDP-to-DP Adapter Cables
	Bus Type	PCI Express x16 Gen4
	Software API Support	DirectX [®] : 12 OpenGL [®] : 4.6, OpenCL™ : 2.1 Vulkan: 1.2
	Available Graphics Drivers	Windows 11 Windows 10
		HP qualified drivers may be preloaded or available from the HP support Web site:



Technical Specifications - Graphics

http://welcome.hp.com/country/us/en/support.html



OPTICAL AND REMOVABLE STORAGE

HP 9.5mm Slim DVD Writer	Description Mounting Orientation Interface Type Dimensions (WxHxD) Supported Media Types	9.5mm height, tray-load Either horizontal or vertical SATA/ATAPI 128 x 9.5 x 127mm DVD+R DVD+RW DVD+R DL DVD-R DL DVD-R DVD-RW	
		CD-R CD-RW	
	Disc Capacity Maximum Data Transfer	DVD-ROM Full Stroke DVD Full Stroke CD CD ROM Read	8.5 GB DL or 4.7 GB standard < 200 ms (seek) < 200 ms (seek) CD-ROM, CD-R Up to 24X
	Rates		CD-RW Up to 24X
		DVD ROM Read	DVD+RW Up to 8X DVD-RW Up to 8X DVD+R DL Up to 8X DVD-R DL Up to 8X DVD-ROM Up to 8X DVD-ROM DL Up to 8X DVD+R Up to 8X DVD-R Up to 8X
	Power	Source	SATA DC power receptacle
		DC Power Requirements	5 VDC ± 5%-100 mV ripple p-p
		DC Current	5 VDC -< 800 mA typical, <1600 mA maximum
	Operating Environmental	Temperature	41° to 122° F (5° to 50° C)
	(all conditions non-	Relative Humidity	10% to 80%
	condensing)	Maximum Wet Bulb Temperature	84° F (29° C)
	Operating Systems Supported	Windows 11, Windows 10, Windows Red Hat® Enterprise Linux®(RHEL) SUSE Linux® Enterprise Desktop 10	WS4**, 5, 6 Desktop/Workstation
		* No driver is required for this devic operating system.	e. Native support is provided by the
	Kit Contents	HP SATA DVD Writer drive, installat	ion guide.
HP 9.5mm Slim DVD-ROM Drive	Description	9.5mm height, tray-load	
	Mounting Orientation	Either horizontal or vertical	
	Interface Type	SATA / ATAPI	



	Dimensions (WxHxD) Disc Capacity	128 x 9.5 x 127mm DVD-ROM	Single layer: Up to 4.7 GB Double layer: Up to 8.5 GB
	Access Times	DVD-ROM Single Layer CD-ROM Mode 1	< 110 ms (typical) < 110 ms (typical)
	Power	Full Stroke DVD Full Stroke CD Source	< 230 ms (typical) < 220 ms (typical) SATA DC power receptacle
		DC Power Requirements DC Current	5 VDC ± 5%-100 mV ripple p-p 5 VDC – <800mA typical, < 1600 mA maximum
	Operating Environmental (all conditions non- condensing)	Temperature Relative Humidity Maximum Wet Bulb Temperature	41° to 122° F (5° to 50° C) 10% to 80% 84° F (29° C)
	Operating Systems Supported	Windows 11, Windows 10, Windows Red Hat® Enterprise Linux®(RHEL) V SUSE Linux® Enterprise Desktop 10	VS4**, 5, 6 Desktop/Workstation
		No driver is required for this device. operating system.	Native support is provided by the
	Kit Contents	9.5mm Slim DVD-ROM Drive, 5.25" data/power cable, installation guide	ODD Bay adapter/carrier, slim SATA e
HP HH DVD Writer (16X RW	Description	HP Half Height DVD Writer	
DVD-R)	Mounting Orientation	Either Horizontal or vertical	
	Mounting Orientation Interface Type	SATA	
	Mounting Orientation Interface Type Dimensions (WxHxD) Supported Media Types	SATA 146x42x165mm DVD+R DVD+RW DVD+R DL DVD-R DL DVD-R DVD-R DVD-RW CD-R CD-R	
	Mounting Orientation Interface Type Dimensions (WxHxD)	SATA 146x42x165mm DVD+R DVD+RW DVD+R DL DVD-R DL DVD-R DVD-RW CD-R	8.5 GB DL or 4.7 GB standard 145ms (seek) 120ms (seek)
	Mounting Orientation Interface Type Dimensions (WxHxD) Supported Media Types	SATA 146x42x165mm DVD+R DVD+RW DVD+R DL DVD-R DL DVD-R DVD-RW CD-R CD-RW DVD-RW Full Stroke DVD	145ms (seek)



	Power Operating Environmental (all conditions non- condensing) Operating Systems Supported	Source DC Power Requirements DC Current Temperature Relative Humidity Windows 11, Windows 10, Windows Enterprise Linux WS4**,5,6 Deskto No driver is required for this device operating system.	p/Workstation. , Native support is provided by
	Kit Contents	HP SATA DVD Writer drive, Installat	ion guide.
HP 9.5mm Slim BDXL Blu- Ray Writer	Description Mounting Orientation Interface Type Dimensions (WxHxD) Supported Media Types	9.5mm height, tray-load Either horizontal or vertical SATA/ATAPI 128 x 9.5 x 127mm BD-ROM BD-R BD-RE DVD+R DVD+R DVD+RW DVD+R DL DVD-R DL DVD-R DVD-RW	
		CD-R CD-RW	
	Disc Capacity	DVD-ROM Blu-ray Full Stroke DVD Full Stroke CD Blu-ray	8.5 GB DL or 4.7 GB standard 25 GB (single-layer) 50 GB (dual-layer) 100/128 GB (BDXL) < 230 ms (seek) < 220 ms (seek) < 230 ms (seek) (Full Stroke Blu-ray)
		Startup Time	(Time to drive ready from tray loading) BD-ROM (SL/DL) 25S / 28S BD-R (SL/DL) 25S / 28S BD-RE (SL/DL) 25S / 28S DVD-ROM (SL/DL) 18S / 18S DVD-R (SL/DL) 25S / 25S DVD-RW 25S DVD+RW 25S



			CD-ROM 15S	
	Maximum Data Transfer Rates	CD ROM Read	CD-ROM, CD-R Up to 24X CD-RW Up to 24X	
		DVD ROM Read	DVD+RW Up to 8X DVD-RW Up to 8X DVD+R DL Up to 8X DVD-R DL Up to 8X DVD-ROM Up to 8X DVD-ROM DL Up to 8X DVD+R Up to 8X DVD-R Up to 8X	
		Blu-ray	BD-ROM Up to 6X BD-ROM DL Up to 6X BD-R Up to 6X BD-R DL Up to 6X BD-R Up to 6X BD-RE SL/DL Up to 6X	
	Power	Source	SATA DC power receptacle	
		DC Power Requirements	5 VDC ± 5%-100 mV ripple p-p	
		DC Current	5 VDC -900 mA typical, 2000mA maximum	
	Operating Environmental	Temperature	41° to 122° F (5° to 50° C)	
	(all conditions non-	Relative Humidity	10% to 80%	
	condensing)	Maximum Wet Bulb Temperature	84° F (29° C)	
	Operating Systems Supported	Windows 11, Windows 10, Windows 7 Professional 64-bit Red Hat® Enterprise Linux® (RHEL) 6, 7 Desktop/Workstation SUSE Linux® Enterprise Desktop 12		
		No driver is required for this device. Native support is provided by the operating system.		
	Kit Contents	9.5mm Slim BDXL Blu-Ray Writer, SATA data/power cable, installatio	5.25" ODD Bay adapter/carrier, slim n guide	
		do not constitute defects in the pro is not guaranteed. In order for som require a DVI or HDMI digital conne	nd/or performance issues may arise, and oduct. Flawless playback on all systems	
HP SD Card Reader	Description	Supports hardware ECC (Error Corr Supports hardware CRC (Cyclic Red Supports SD 4-bit parallel transfer	lundancy Check) function	
	Interface Type	USB 3.1 GEN 1 High-speed interfac		
	Dimensions (WxHxD)		15 mm) Fits conveniently in the Front IO	
	Supported Media Types	Secure Digital Card (SD) Secure Digital High Capacity (SDHC SD Extended Capacity Memory Card		



	SD Ultra High Speed II(SD UHSII)
	These additional media types are supported with a card adapter. Memory Stick Micro (M2) miniSD miniSD High Capacity Micro SD Memory Card (MicroSD) Micro SD High Capacity Memory Card (MicroSDHC)
	Test Parameters/Conditions - Power applied, unit operating on system ±5%
Operating Systems Supported	Windows 11, Windows 10
	No driver is required for this device. Native support is provided by the operating system.
Kit Contents	Media card reader
Approvals	USB-IF, WHQL, Compliant with USB Mass Storage Class Bulk only Transport Specification Rev. 1.0,
	Compliant Intel® Front Panel I/O Connectivity Design Guide V. 1.3, FCC, CE, BSMI, C-Tick, VCCI, MIC, cUL, TUVT
Weight	0.35 lbs. (0.16 kg)



Technical Specifications - Controller Cards

CONTROLLER CARDS

HP Thunderbolt-3 Dual	Data Transfer Rate	Supports up to 40 Gb/s (40,000 Mb/s)
Port2 PCle 1-port I/O Card	Devices Supported	Thunderbolt™, Thunderbolt™ 2 and Thunderbolt™ 3 certified for Windows devices
	Bus Type	PCIe card, full height PCIe slots
	Ports	Two Thunderbolt™ 3 external USB type-C output connectors (Rear) Two full size DisplayPort input connectors (Rear)
	Internal Connectors	One 2x5-Pin header connector
	System Requirements	Windows 11, Windows 10 Professional, available dedicated PCH PCIe slot.
	Temperature - Operating	50° to 131° F (10° to 55° C)
	Temperature – Storage	-22° to 140° F (-30° to 60° C)
	Relative Humidity - Operating	20% to 80%
	Compliances	FCC Part 15B, cULus 60950, CE Mark EN55022B(1995)/EN55024-1998 STD, Taiwan BSMI CNS13438, Korea MIC
	Operating Systems Supported	Windows 11, Windows 10 Professional.
	Kit Contents	HP Thunderbolt™ 3 Dual Port PCIe I/O Card, 2- DisplayPort cables, GPIO (General-Purpose Input/Output) cables, Installation documentation and warranty card.

*Maximum speed requires DisplayPort[™] and PCIe aggregation.



NETWORKING AND COMMUNICATIONS

Integrated Intel® I219LM	Connector Controller Data Rates Supported Boot ROM Support Connect Speed LED Indicators	RJ-45 Intel® I219LM 10/100/1000 Mbps PXE, UEFI Link/Activity LED • Off = No link • Blinking = Activity Speed LED • Off = 10Mbps • Amber = 100Mbps • Green = 1000Mbps
	Management Capabilities	Intel [®] Active Management Technology™ 11
Integrated Intel® X722 for 1GbE	Connector Controller Data Rates Supported Boot ROM Support Connect Speed LED Indicators	1 RJ-45 Intel® X722 for 1GbE 1000 Mbps PXE, UEFI Link/Activity LED • Off = No link • Blinking = Activity Speed LED • Off = No Link • Green = 1000Mbps
	Management Capabilities	-
HP Z Dual 10GbE Network Module	Networking Interface System Interface Networking Speeds Supported Cabling (up to 100m)	2 RJ-45 Cabled from Dedicated Rear I/O Slot 1Gbps, 10Gbps Cat5e (or higher) for 1Gbps
	Power Consumption (active-typical) Physical Dimensions Connect Speed LED Indicators Operating Temperature	Cat6a (or higher) for 10Gbps 5.5W at 1Gbps 11.2W at 10Gbps 0.875 in x 3 in x 2.75 in Link/Activity LED • Off = No link • Blinking = Activity Speed LED • Amber = 1Gbps • Green = 10Gbps 0 °C to 55 °C (32 °F to 131 °F)
Intel® I210-T1	Networking Interface	1 RJ-45



	-	
	System Interface	PCI Express 2.1 x1
	Networking Speeds Supported	10Mbps, 100Mbps, 1Gbps
	Cabling (up to 100m)	Cat3 (or higher) for 10Mbps Cat5 (or higher) for 100Mbps Cat5e (or higher) for 1Gbps
	Power Consumption (active-typical)	0.81W
	Physical Dimensions	Length: 6.7cm (2.64 inches) (Bracket) Width: 1.8cm (0.709 inches) Full-height end bracket: 12.07cm (4.755 inches) Low-profile end bracket: 8cm (3.15 inches)
	Connect Speed LED Indicators	Link/Activity LED • Off = No link • Blinking = Activity Speed LED • Off = 10Mbps • Green = 100Mbps • Amber = 1Gbps
	Operating Temperature Hardware Certifications	0 °C to 55 °C (32 °F to 131 °F) USA: FCC B, EU: UL CE, Japan: VCCI, Taiwan: BSMI, Australia/New Zealand: CTICK, Korea: KCC, Canada: ICES-003/NMB-003
Intel® I350-T2	Networking Interface	2 RJ-45
Intel® I350-T2	Networking Interface Svstem Interface	
Intel® 1350-T2	Networking Interface System Interface Networking Speeds Supported	2 RJ-45 PCI Express 2.1 x4 10Mbps, 100Mbps, 1Gbps
Intel® 1350-T2	System Interface Networking Speeds	PCI Express 2.1 x4
Intel® 1350-T2	System Interface Networking Speeds Supported	PCI Express 2.1 x4 10Mbps, 100Mbps, 1Gbps Cat3 (or higher) for 10Mbps Cat5 (or higher) for 100Mbps
Intel® 1350-T2	System Interface Networking Speeds Supported Cabling (up to 100m) Power Consumption	PCI Express 2.1 x4 10Mbps, 100Mbps, 1Gbps Cat3 (or higher) for 10Mbps Cat5 (or higher) for 100Mbps Cat5e (or higher) for 1Gbps
Intel® 1350-T2	System Interface Networking Speeds Supported Cabling (up to 100m) Power Consumption (active-typical)	PCI Express 2.1 x4 10Mbps, 100Mbps, 1Gbps Cat3 (or higher) for 10Mbps Cat5 (or higher) for 100Mbps Cat5e (or higher) for 1Gbps 4.4W Length: 13.54cm (5.33 inches) Width: 6.89 (2.71 inches) Full-height end bracket: 12.0cm (4.725 inches)



Technical Specifications - Networking and Communications		
	Hardware Certifications	USA: FCC B, EU: UL CE, Japan: VCCI, Taiwan: BSMI, Australia/New Zealand: CTICK, Korea: KCC, Canada: ICES-003/NMB-003
Intel® 1350-T4	Networking Interface System Interface	4 RJ-45 PCI Express 2.1 x4
	Networking Speeds Supported	10Mbps, 100Mbps, 1Gbps
	Cabling (up to 100m)	Cat3 (or higher) for 10Mbps Cat5 (or higher) for 100Mbps Cat5e (or higher) for 1Gbps
	Power Consumption (active-typical)	5W
	Physical Dimensions	Length: 13.54cm (5.33 inches) Width: 6.89 (2.71 inches) Full-height end bracket: 12.0cm (4.725 inches) Low-profile end bracket: 7.92cm (3.117 inches)
	Connect Speed LED Indicators	Link/Activity LED • Off = No link • Blinking = Activity Speed LED • Off = 10Mbps • Green = 100Mbps • Amber = 1Gbps
	Operating Temperature Hardware Certifications	0 °C to 55 °C (32 °F to 131 °F) USA: FCC B, EU: UL CE, Japan: VCCI, Taiwan: BSMI, Australia/New Zealand: CTICK, Korea: KCC, Canada: ICES-003/NMB-003
Aquantia® AQN-108	Networking Interface System Interface Networking Speeds Supported Cabling (up to 100m)	RJ-45 PCI Express 3 x1 100Mbps, 1Gbps, 2.5Gbps, 5Gbps Cat5e (or higher) for all speeds
	Power Consumption (active-typical)	3.5W at 5Gbps, 3.0W at 2.5Gbps
	Physical Dimensions	3.72 in x 3.18 in (without bracket)



Allied Telesis	Network Interface	1Gb LC Fiber 850 nm
		Australia/New Zealand: CTICK, Korea: KCC, Canada: ICES-003/NMB-003
		Japan: VCCI, Taiwan: BSMI,
	Hardware Certifications	USA: FCC B, EU: UL CE,
	Operating Temperature	0 °C to 55 °C (32 °F to 131 °F)
		 Off = No link Amber = <10Gbps Green = 10Gbps
		Blinking = Activity Speed LED
	Indicators	Off = No link Plinking = Astivity
	Connect Speed LED	Link/Activity LED
	Physical Dimensions	11.2W at 10Gbps 5.2 in x 2.7 in (without bracket)
	Power Consumption (active-typical)	3.9W at 100Mbps 5.5W at 1Gbps 11.2W at 10Gbps
	Cabling (up to 100m)	Cat5 (or higher) for 100Mbps Cat5e (or higher) for 1Gbps, 2.5Gbps, or 5Gbps Cat6a (or higher) for 10Gbps
	Supported	
	System Interface Networking Speeds	PCI Express 3 x4 100Mbps, 1Gbps, 2.5Gbps, 5Gbps, 10Gbps
Intel® X550-T2	Networking Interface	2 x RJ-45
		Canada: ICES-003/NMB-003
		Australia/New Zealand: CTICK, Korea: KCC,
		Taiwan: BSMI,
		EU: UL CE, Japan: VCCI,
	Hardware Certifications	USA: FCC B,
	Operating Temperature	0 °C to 55 °C (32 °F to 131 °F)
		• Green = 5Gbps
		• Amber = <5Gbps
		• Off = No link
		Blinking = Activity Speed LED
	Indicators	• Off = No link
	Connect Speed LED	Link/Activity LED

Allied Telesis AT-2914SX/LC-901 1GB LC Fiber NIC Network Interface System Interface Networking Speeds Supported 1Gb LC Fiber 850 nm PCIeG2 x1, Half Height, Half Length 1000Base-X (1Gbps)



囫

Technical Specifications - Networking and Communications

	Cabling	50/125 μm (core/cladding) multimode fiber optic cable up to 500m
		62.5/125 μm (core/cladding) multimode fiber optic cable up to 220m
	Power Consumption (active- typical) Physical Dimensions Connect Speed LED Indicators Operating Temperature Hardware Certifications	1.5 Watts
		8.8 cm x 6.9 cm (3.5 in x 2.7 in) ON: 1Gbps Link OFF: Link down
		-25°C to 70°C (-13°F to 158°F) IEEE 802.1p (Quality of Service), IEEE 802.1Q (VLANs), IEEE 802.2 (LLC), IEEE 802.3ac (MAC), IEEE 802.3x (Flow control auto-negotiation), IEEE 802.3z (1000 Base-X), IEEE 802.3ad (Link aggregation) RoHS, UL, FCC/EN55022 Class A, TUV, EN55024, CE, C-TICK, VCCI
Intel® X710-DA2	Networking Interface	2 SFP+ Ports for LC SFP+ Transceivers
10GBASE-SR Converged	System Interface	PCI Express 3.0 x8
Network Adapter	Networking Speeds Supported	1Gbps, 10Gbps
	Cabling	LC fiber optic cabling with LC SFP+ Transceivers
	Power Consumption (active-typical)	4.3W
	Physical Dimensions	6.578 in x 2.703 in
	Connect Speed LED Indicators	Link/Activity LED Off = No link Blinking = Activity Speed LED Off = 10Mbps Green = 100Mbps
		• Amber = 1 Gbps
	Operating Temperature	0 °C to 55 °C (32 °F to 131 °F)
	Hardware Certifications	USA: FCC B, EU: UL CE, Japan: VCCI, Taiwan: BSMI, Australia/New Zealand: CTICK, Korea: KCC, Canada: ICES-003/NMB-003
	Note: Windows 7 is NOT s	upported
10GbE SFP+ SR	Connector Type	LC
Transceiver	Cable Type	62.5/125um or 50/125um (core/cladding), graded-index, low metal content, multimode fiber optic, complying with ITU-T G.651 and ISO/IEC 793-2 Type A1b or A1a, respectively.
	Cable Length	2-300m
	Wavelength	850nm
	Form Factor	SFP+
	Physical Dimensions	0.47(h) x 0.54(w) x 2.19(d) inches



	Operating Temperature Operating Humidity	OC to 45C (32F to 113F) O% to 85%, noncondensing
Intel® 8265 WLAN	Networking Speeds	802.11ac MU-MIMO (up to 867 Mbps) Bluetooth 4.2
	IEEE WLAN Standard	IEEE 802.11a/b/g/n/ac, 802.11d, 802.11e, 802.11h, 802.11i, 802.11w; 802.11r, 802.11k, 802.11v pending
	Bluetooth	4.2
	System Interface	PCI Express 2.1 x1
	Antenna	2x2



Summary of Changes

SUMMARY OF CHANGES

Date of change:	Version History:		Description of change:
	From v1 to v2	Added	HP DisplayPort to HDMI Adapter, HP DisplayPort to VGA Adapter, NVIDIA SLI
			3-slot Graphics Connector and NVIDIA Quadro Sync II to Graphics section
			and Microsemi 3152-8i SAS ROC RAID Controller
		Changed	Graphics, Storage / Hard Drives and Memory sections, changed Front and
			internal view info on the Overview section, changed Operating Systems
			section, changed System Board section, Physical Security and Serviceability
Nevershaw 20, 2017	F	A 4 4 4 4	sections
November 29, 2017	From v2 to v3	Added	Processors, hard drives and graphics to offerings, added Declared Noise
January 20, 2010	From v2 to v4	Domourd	Emissions information
January 30, 2018 March 27, 2018	From v3 to v4 From v4 to v5	Removed Added	NVIDIA SLI Graphics Connectors from Graphics Cable Adapters section Intel Xeon processors added
April 16, 2018	From v5 to v6	Removed	RAID 5
August 13, 2018	From v6 to v7	Added	
August 15, 2016		Changed	Footnote to Networking and Communications section Processors section and Operating Systems section
September 4, 2018	From v7 to v8	Removed	HP IEEE 1394b FireWire PCIe Card
September 6, 2018	From v8 to v9	Removed	Microsemi 3152-8i SAS ROC RAID Controller
September 21, 2018	From v9 to v10	Added	Intel Optane SSD 905p AiC 280GB & 480GB
September 26, 2018	From v10 to v11	Changed	NVIDIA Quadro P6000 Graphics specs
April 8, 2019	From v11 to v12	Added	New Intel Xeon Processors and graphics, added HP DX175 Removable HDD
April 0, 2015		Audeu	Carrier into the HDD Frame/Carriers section
		Changed	Storage / Hard Drives, Memory sections and format changes
May 15, 2019	From v12 to v13	Added	NVIDIA Quadro RTX 8000 48GB Graphics
		Changed	External BIOS simulator link on Physical Security and Serviceability section
		Removed	Intel 9260 WLAN
June 12, 2019	From v13 to v14	Changed	Storage section
July 7, 2019	From v14 to v15	Added	Intel Xeon W Processors
July 15, 2019	From v15 to v16	Changed	Corrected Intel 905p Series AIC 480GB PCIe SSD
August 1, 2019	From v16 to v17	Changed	Processors Matrix
September 1, 2019	From v17 to v18	Added	Footnote to Memory section, Added Optane 905P 380GB M.2 SSD Module,
			HP Z Turbo Drive 1TB SED TLC Z4/Z6 G4 SSD Kit & module to Storage
			section, Added Intel® Wi-Fi 6 AX200 & BT PCIe to Networking section
October 26, 2019	From v18 to v19	Changed	Graphics section
November 1, 2019	From v19 to v20	Added	NVDIMM Memory sections, Added HP QX310 Removable NVMe
			Frame/Carrier w/PCIe card to Optical and Removable Storage section
January 2, 2020	From v20 to v21	Changed	Storage section
February 26, 2020	From v21 to v22	Added	New Intel Xeon Processors
		Changed	Overview, PCIe Solid State Drives sections
April 2, 2020	From v22 to v23	Changed	Processors and NVDIMM Memory sections
July 18, 2020	From v23 to v24	Changed	Processors, Graphics section
January 5, 2021	From v24 to v25	Changed	Processors, Memory, Graphics, Racking and Physical Security, Operating
			Systems and Hard Drives sections
February 1, 2021	From v25 to v26	Changed	NETWORKING AND COMMUNICATIONS section
March 1, 2021	From v26 to v27	Changed	Overview section
April 13, 2021	From v27 to v28	Changed	Processors, Graphics and Social and Environmental Responsibility sections
May 1, 2021	From v28 to v29	Changed	Graphics section
June 1, 2021	From v29 to v30	Changed	Memory and Graphics sections
July 1, 2021	From v30 to v31	Changed	Graphics section
August 1, 2021	From v31 to v32	Changed	Graphics section
September 1, 2021	From v32 to v33	Changed	Input Devices and Graphics sections
October 1, 2021	From v33 to v34	Changed	Graphics and System Board sections



Summary of Changes

November 1, 2021	From v34 to v35	Changed	Processors and Graphics sections
December 1, 2021	From v35 to v36	Changed	Operating Systems, Graphics, Networking and Communications and Input Devices sections
December 15, 2021	From v36 to v37	Changed	OPERATING SYSTEM and Social and Environmental Responsibility sections
January 1, 2022	From v37 to v38	Changed	Graphics, OPERATING SYSTEM and Application Software sections
February 1, 2022	From v38 to v39	Changed	Input Devices section
March 1, 2022	From v39 to v40	Changed	Graphics, Social and Environmental Responsibility sections



© 2022 HP Development Company, L.P. The information contained herein is subject to change without notice. The only warranties for HP products and services are set forth in the express warranty statements accompanying such products and services. Nothing herein should be construed as constituting an additional warranty. HP shall not be liable for technical or editorial errors or omissions contained herein. Intel, Xeon, and Thunderbolt are trademarks of Intel Corporation in the U.S. and other countries. Microsoft and Windows are U.S. registered trademarks of Microsoft Corporation. Red Hat is a registered trademark of Red Hat, Inc. in the United States and other countries. Firewire is a trademark of Apple Inc. Linux[®] is the registered trademark of Linus Torvalds in the U.S. and other countries. Bluetooth is a trademark of its proprietor used by HP Inc. under license.

